









**BUFFALO BILLS** 



MIAMI DOLPHINS



NEW ENGLAND PATRIOTS



NORTH



**BALTIMORE RAVENS** 







CLEVELAND BROWNS PITTSBURGH STEELERS

SOUTH



**HOUSTON TEXANS** 



INDIANAPOLIS COLTS



JACKSONVILLE JAGUARS TENNESSEE TITANS



**WEST** 



DENVER BRONCOS





KANSAS CITY CHIEFS LAS VEGAS RAIDERS LOS ANGELES CHARGERS





**EAST** 



DALLAS COWBOYS



**NEW YORK GIANTS** 



PHILADELPHIA EAGLES



WASHINGTON COMMANDERS

**NORTH** 



**CHICAGO BEARS** 



**DETROIT LIONS** 



**GREEN BAY PACKERS** 



MINNESOTA VIKINGS

SOUTH



ATLANTA FALCONS



**CAROLINA PANTHERS** 





NEW ORLEANS SAINTS TAMPA BAY BUCCANEERS

WEST



ARIZONA CARDINALS



LOS ANGELES RAMS



SAN FRANCISCO 49ERS SEATTLE SEAHAWKS





#### NATIONAL FOOTBALL LEAGUE

345 Park Avenue; New York, N.Y. 10154; (212) 450-2000; www.NFL.com; @NFL345 @NFL

Copyright © 2023 by the National Football League. All rights reserved. The information in this publication has been compiled for use by the news media to aid in reporting of the games and teams of the National Football League. No part of this book may be reproduced or transmitted in any form or by any means, electronic or mechanical, including photocopying, recording, or by any information storage and retrieval system, without permission in writing from the National Football League.

A National Football League Book.

Cover photo: Super Bowl LVII Most Valuable Player Patrick Mahomes of the Kansas City Chiefs.

Compiled by the NFL Communications Department and Santo Labombarda, Elias Sports Bureau.

Edited by Michael Signora, Zak Gilbert, Sam Drexler, Cody Enos and Reilly Romanko of NFL Communications Department. Layout by Zak Gilbert.

Cover photography by AP Photo/Doug Benc.

Design by NFL Creative.

Statistics by Elias Sports Bureau.

Produced by the NFL Communications Department.

Printed in the United States of America.

All information in the printed version is as of May 31, 2023.



# INDEX

2-point conversion results, annually	Defensive Rookies of Year		Man of Year, Walter Payton NFL	
3 points or fewer, games decided by, annually 306	Deficits, largest overcome, NFL history	.309	Mexico games, all-time	.516
3 wins, single opponent, same season308	Denver Broncos		Miami Dolphins	.109
7 points or fewer, games decided by, annually 306	Detroit Lions	171	Milestones, upcoming, 2023	22
8 points or fewer, games decided by, annually 306	Divisional playoff summaries, 2022, AFC		Minnesota Vikings	100
			Minutesold Vikings	.109
10 wins or more, teams, missed playoffs 307	Divisional playoff summaries, 2022, NFC	.506	Missed field goal returns, longest	.503
60 points or more, team scoring, NFL game297	Divisional playoffs, 2023	10	Monday Night Football record book	.514
100-reception seasons, all-time	Divisional playoffs, results, AFC	.502	Monday Night Football records, W-L	.512
100-yard receiving games, most, 2022 255	Divisional playoffs, results, NFC	.504	Month, Records by, W-L, last 10 years	.295
100-yard rushing games, most, 2022	Draft summary, 2023	34	Most Valuable Players, all-time	524
	Draft tie-breaking procedures		Nationally televised games, 2023	
200-yard rushing games, all-time				
250-yard receiving games, all-time617	Draft, 2024		Negotiation period, free agents, 2024	
300 combined net yards, game, all-time 620	Draft, first-round selections, all-time, by team	.530	New England Patriots	
300 scrimmage yards, game, all-time621	Draft, location history	.529	New Orleans Saints	.195
300-yard passing games, most, 2022	Draft, No. 1 overall selections, all-time		New York Giants	
400-yard passing games, all-time	Draft, No. 1 overall selections, by position	529	New York Jets	
1,000-yard receiving seasons, all-time 604	Draft, number of rounds, all-time	E20	Non-division winners in Super Bowl	
1,000-yard rushing seasons, all-time 582	Draft, underclassman eligibility, 2023		Offensive Players of Year	.526
2,000 combined net yards, season, all-time618	Draft, underclassmen history	37	Offensive Rookies of Year	.526
2,000 scrimmage yards, season, all-time620	Drives, game-winning, by quarterback	.304	Officials, roster, 2023, alphabetical	.690
4,000-yard passing seasons, all-time 594	Fall League Meeting, 2023	19	Officials, roster, 2023, numerical	.692
Active and inactive player limits	Fewest passing yds. allowed, yearly leaders	658	Officials, roster, 2023, positional	
	Fewest points allowed, yearly leaders		Offseason workout program, 2024	
Active coaches' career records				
Active statistical leaders, 2023	Fewest rushing yards allowed, yearly leaders		Oldest and youngest players, 2022	
All-Pro Teams, 2022	Fewest yards allowed, yearly leaders	.656	Oldest individual NFL records	
All-time leaders, combined yards	Field goals, yearly leaders	.631	Opening-kickoff games, results	.517
All-time leaders, completions	Fifth-Year Options	21	Opponents, future, 2024-30	12
All-time leaders, interceptions	First overall draft choices, all-time	528	Outstanding performers	582
All-time leaders, kickoff returns			Overtime games, 2022/annually	2002
	First-round selections, all-time, by team		Overtime games languations with	200
All-time leaders, passer rating, career	Flexible scheduling, 2023		Overtime games, longest streaks without	
All-time leaders, passing yards622	Fourth-quarter/OT game-winning drives, QB	.304	Overtime games, longest, by minutes	.300
All-time leaders, punt returns	Franchise Player designation period, 2024	20	Overtime games, most in season, team	.299
All-time leaders, punting	Franchise W-L records, all-time	329	Overtime games, scoring summary, all-time .	300
All-time leaders, receiving	Free agency movement history		Overtime games, shortest	300
			Overtime James t place	200
All-time leaders, receptions	Free agency signing periods, 2024	ZI	Overtime, longest plays	.300
All-time leaders, rushing	Free agent negotiation period		Overtime procedures	.301
All-time leaders, sacks	Future opponents, by team, 2024-30	12	Overtime results breakdown, all-time	.299
All-time leaders, scrimmage yards 625	Future schedules, NFL	12	Paid attendance, 2022	.253
All-time leaders, touchdown passes	Future Super Bowls	495	Paid attendance, year-by-year, NFL	
All-time leaders, touchdowns	Game-winning drives, quarterbacks	304	Passer rating, all-time category leaders	303
Annual Lagrage Macting 2024				
Annual League Meeting, 2024	Giveaway-takeaway ratios, 2022		Passer rating, career leaders, all-time	
Arizona Cardinals	Giveaway-takeaway, last 10 years/all-time	.296	Passer rating, highest postseason	
Atlanta Falcons	Green Bay Packers	.177	Passer rating, top 25 single-season	.302
Attendance, 2022	Hall of Fame, enshrinees by year	.351	Passer rating, yearly statistical leaders	.636
Attendance, highest single-game, NFL	Hall of Fame, Pro Football	334	Passers, active statistical leaders	
Attendance highest season by team 220				
Attendance, highest, season, by team	Hall of Fame, roster of members		Passing TD, yearly statistical leaders	
Attendance, highest, season, NFL	Head coaches' career records		Passing yards, all-time leaders	
Attendance, highest, weekend, NFL330	Highest-scoring games, by franchise		Passing yards, team, yearly leaders	.653
Attendance, paid, year-by-year, NFL	History of pro football	.353	Passing yds. allowed, fewest, yearly leaders .	.658
Awards, NFL/Associated Press, 2022 251	Home records, W-L, last 10 years		Past standings, year-by-year, NFL	.376
Awards, NFL/Associated Press, all-time 524	Home records, W-L, since 1970 merger	292	Payton, Walter, NFL Man of Year	523
	Honors, 2022	251	Philadelphia Eagles	
Away records, W-L, last 10 years295			Dhodadhila Lagies	.207
Away records, W-L, league, by season	Houston Texans		Physically Unable to Perform	
Away records, W-L, since 1970 merger 293	Important Dates, 2023-24		Pittsburgh Steelers	.127
Baltimore Ravens	Inactive players, limits	40	Players of Week/Month, 2022	.251
Buffalo Bills	Indianapolis Colts	79	Playoff appearances, most by team	.305
Bye weeks, records after, W-L	Individual leaders, last 10 years		Playoff seeding, year-by-year	
Carolina Panthers	Individual statistics, 2022, field goals	268	Playoff teams, .500 or below	308
Challenges, coach, procedures	Individual statistics, 2022, included statistics, 2022, interceptions		Playoff tie-breaking procedures	
Championship Game summary, 2022, AFC 499	Individual statistics, 2022, passing		Playoffs schedule, 2023	
Championship Game summary, 2022, NFC501	Individual statistics, 2022, receiving		Playoffs, career statistical leaders	.311
Championship Games, 2023	Individual statistics, 2022, rushing		Points by quarter, 2022	
Championship Games, Results, AFC/AFL 498	Individual statistics, 2022, sacks	.287	Points, most by franchise, game	.290
Championship Games, Results, NFC/NFL 500	Individual statistics, 2022, scoring	.262	Points, most in NFL weekend, all-time	.332
Chicago Bears	Injured Reserve, Designated for Return		Postseason game summaries, 2022	497
Chronology of professional football	Instant replay history		Postseason overtime games	
Cincinnati Bengals	Instant replay procedures		Postseason records	
Cleveland Browns61	Interceptions, active statistical leaders		Postseason statistical leaders, all-time	
Close games, annual, league	Interceptions, individual leaders, all-time	.624	Preseason results and standings, 2022	
Close games, records, W-L, by team, 2022 307	Interceptions, yearly statistical leaders		Preseason schedule, 2023	
Club leaders, 2022	Interconference games, 2022/annually		Pro Football Hall of Fame	
Coaches' career records30	International games, results, NFL		Punt returners, active statistical leaders	
Coaches' challenge procedures	Jacksonville Jaguars	85	Punt returns, individual leaders, all-time	
Coaches of Year, all-time	Kansas City Chiefs	91	Punt returns, yearly statistical leaders	.043
Coin-toss results, overtime	Kickoff game results	.517	Punters, active statistical leaders	
Coldest NFL games on record	Kickoff returners, active statistical leaders		Punting, individual leaders, all-time	.624
College, Players drafted by, 2023	Kickoff returns, individual leaders, all-time	.626	Punting, yearly statistical leaders	.649
Combine, 2024	Kickoff returns, yearly statistical leaders		Quarter, points by, 2022	.308
Combined yards, individual leaders, all-time, 624	Kickoff weekend records, W-L, all-time	203	Quarter, points by, 2022	261
Comphack Dlayers of Voor	Lac Vogac Daidore	.273	Datings Daccor all time leaders	201
Comeback Players of Year	Las Vegas Raiders	7/	Ratings, Passer, all-time leaders	.502
Comebacks, deficits overcome, NFL history309	League Meeting, Annual, 2024	27	Ratings, television, 2022	.330
Comebacks, game-winning drives by QB304	League Year, 2024	21	Rebound teams, worst-to-first	.304
Commissioner history, NFL	London games, all-time		Receiving yards, all-time leaders	.622
Completions, all-time leaders	Longest overtime games, by minutes		Receiving yards, yearly statistical leaders	.641
Completions, all-time leaders	Longest postseason games, by length of game		Receiving, active statistical leaders	. 28
Cutdown dates, 2023	Longest returns, missed field goal		Receptions, individual leaders, all-time	
Dallac Courbous 145	Loc Appolos Chargors	102	Receptions, yearly statistical leaders	620
Dallas Cowboys	Los Angeles Chargers	103	Decords all time and combined not colo	.039
Deterrise, team, yearry statistical leaders 656	Los Angeles Rams	.103	Records, all-time, ind., combined net yds	.502
Defensive Players of Year526	Losing records, teams with, in playoffs	.308	Records, all-time, ind., yds. from scrimmage .	.554



# INDEX

Records, all-time, individual, fumbles	560	Records, W-L, month, by, last 10 years	.295	Super Bowl host cities, all-time	.495
Records, all-time, individual, interceptions by .	554	Records, W-L, opponent, by, all-time	.407	Super Bowl LVI summary	.497
Records, all-time, individual, kickoff returns		Records, W-L, overtime		Super Bowl LVII, Arizona	
Records, all-time, individual, passing	548	Records, W-L, postseason, all-time	.673	Super Bowl MVPs	.495
Records, all-time, individual, punt returns		Records, W-L, quarterbacks, active		Super Bowl records	
Records, all-time, individual, punting		Records, W-L, Sunday Night Football		Super Bowl results, all-time	
Records, all-time, individual, receiving		Records, W-L, Super Bowl		Super Bowl, composite standings	495
Records, all-time, individual, rushing		Referees, 2023		Super Bowl, future sites and dates	105
Records, all-time, individual, sacks		Replay history		Super Bowl, non-division winners in	
		Doplay officials 2022	401	Takanyaya/aiyanyaya 2022	241
Records, all-time, individual, scoring	D42	Replay officials, 2023	20	Takeaways/giveaways, 2022	201
Records, all-time, individual, service		Replay procedures	38	Takeaways/giveaways, last 10 years/all-time .	.290
Records, all-time, Monday Night Football		Reserve list procedures		Tampa Bay Buccaneers	.225
Records, all-time, team, championships		Restricted free agency signing period, 2024 .	21	Team statistics, 2022	
Records, all-time, team, defense		Results, 2022, postseason	.244	Team statistics, 2022, field goals	
Records, all-time, team, first downs		Results, 2022, preseason	.241	Team statistics, 2022, interceptions	.285
Records, all-time, team, fumbles	575	Results, 2022, regular season, AFC teams	.242	Team statistics, 2022, passing	.275
Records, all-time, team, games lost	565	Results, 2022, regular season, NFC teams	.243	Team statistics, 2022, rushing	.273
Records, all-time, team, games won	564	Results, 2022, week-by-week	.245	Team statistics, 2022, sacks	.286
Records, all-time, team, kickoff returns		Results, Championship Games, AFC/AFL		Team statistics, 2022, scoring	.266
Records, all-time, team, net yards gained		Results, Championship Games, NFC/NFL		Teams in Super Bowl contention	
Records, all-time, team, passing		Results, Divisional playoffs, AFC	.502	Team-vsteam results, all-time	
Records, all-time, team, penalties	577	Results, Divisional playoffs, NFC		Television ratings, 2022	
Records, all-time, team, punt returns		Results, international games, all-time		Television, national games, 2023	11
Records, all-time, team, punting		Results, kickoff game	517	Temperature, coldest NFL games	
Records, all-time, team, rushing		Results, season-opening game		Ten best performances, 2022	
		Results, Super Bowl, all-time		Ten wins or more, teams that missed playoffs	
Records, all-time, team, scoring					
Records, all-time, team, tie games		Results, team-vsteam, all-time		Tennessee Titans	.133
Records, all-time, team, turnovers		Results, Thanksgiving Day		Thanksgiving Day results, all-time	.018
Records, all-time, Thanksgiving Day		Results, Wild Card playoffs, AFC		Thanksgiving Day, record book	
Records, oldest NFL	297	Results, Wild Card playoffs, NFC		Three wins, single opponent, same season	
Records, overtime, single-game		Retired uniform numbers by club		Three-sack games, most, 2022	
Records, postseason, ind., combined net yds .		Returners, active statistical leaders	29	Tie-breaking procedures, playoffs/draft	32
Records, postseason, individual, fumbles	679	Returning from Injured Reserve	40	Timeline, pro football	.353
Records, postseason, individual, INT by	677	Reviewable plays		Top 51 Rule	21
Records, postseason, individual, kickoff ret		Road records, W-L, last 10 years	.295	Touchdown passes, all-time leaders	
Records, postseason, individual, passing		Road records, W-L, league, by season		Touchdowns, individual leaders, all-time	
Records, postseason, individual, punt returns .		Road records, W-L, since 1970 merger	293	Touchdowns, yearly statistical leaders	
Records, postseason, individual, punting		Rookies of Month, 2022	251	Trades, 2022-23	
Records, postseason, individual, receiving	676	Rookies of Year		Trading deadline, 2023	
Records, postseason, individual, rushing		Roster limits		Turnaround teams, first-place finishes	204
Records, postseason, individual, sacks		Roster of officials, NFL, 2023		Turnover ratios, 2022	
Records, postseason, individual, scoring		Roster reduction dates, 2023		Turnover ratios, last 10 years/all-time	
Records, postseason, individual, service		Rotation, scheduling, NFL		Two-point conversion results	
Records, postseason, team, championships	680	Rozelle Trophy/Super Bowl MVPs	.495	Underclassman declaration date, 2024	20
Records, postseason, team, first downs		Rushers, active statistical leaders		Underclassmen drafted, 2023	
Records, postseason, team, fumbles		Rushing yds. allowed, fewest, yearly leaders	.65/	Unrestricted free agency signing period, 2024	
Records, postseason, team, games	680	Rushing, individual leaders, all-time	.623	Victories, coaches with 100 career	31
Records, postseason, team, interceptions by .	686	Rushing, team, yearly statistical leaders	.652	Waiver system	40
Records, postseason, team, kickoff returns	687	Rushing, yearly statistical leaders	.634	Walter Payton NFL Man of Year	.523
Records, postseason, team, net yards gained .	684	Sacks, active statistical leaders	29	Washington Commanders	.231
Records, postseason, team, passing	684	Sacks, individual leaders, all-time		Week 1 records, W-L, all-time	
Records, postseason, team, penalties	688	Sacks, most, game, 2022		What to look for, 2023	22
Records, postseason, team, punt returns		Sacks, yearly statistical leaders		Wild Card games, 2023	
Records, postseason, team, punting		San Francisco 49ers		Wild Card playoff summaries, 2022, AFC	
Records, postseason, team, rushing		Schedule, NFL, 2023		Wild Card playoff summaries, 2022, NFC	509
Records, postseason, team, scoring		Scheduling formula, NFL		Wild Card playoffs, results, AFC	
Records, postseason, team, turnovers		School, players drafted by, 2023	37	Wild Card playoffs, results, NFC	
Records, Super Bowl, ind., combined net yds .	664	Scorers, active statistical leaders	27	Wild Card teams in Super Bowl	307
Records, Super Bowl, individual, fumbles		Scoring defense, team, yearly leaders		Winning streaks, longest	301
Records, Super Bowl, Individual, INT by		Scoring offense, team, yearly leaders		Winning streams, longest	21
Records, Super Bowl, individual, kickoff ret		Scoring, highest NFL weekends, all-time		Worst-to-first teams	
Records, Super Bowl, individual, passing Records, Super Bowl, individual, punt returns .		Scoring, individual leaders, all-time Scoring, yearly statistical leaders		Yardage, single-game, highs/lows, last 10 yrs Yards allowed, fewest, yearly leaders	.27U
Decords Super Bowl, individual, punting	442	Scouting, yearly Statistical leaders	.027		
Records, Super Bowl, individual, punting		Scouting Combine, 2024		Yards gained, team, yearly leaders	.000
Records, Super Bowl, individual, receiving		Scrimmage yards, active statistical leaders		Yearly leaders, field goals	
Records, Super Bowl, individual, rushing		Scrimmage yards, individual leaders, all-time		Yearly leaders, interceptions	.047
Records, Super Bowl, individual, sacks		Season-opening records, W-L, all-time		Yearly leaders, kickoff returns	.045
Records, Super Bowl, individual, scoring		Seattle Seahawks		Yearly leaders, passer rating	.036
Records, Super Bowl, individual, service		Shortest overtime games, all-time		Yearly leaders, passing TDs	.638
Records, Super Bowl, team, first downs		Site priorities, playoffs	10	Yearly leaders, passing yds. allowed, fewest.	
Records, Super Bowl, team, fumbles	671	Spring League Meeting, 2024	21	Yearly leaders, punt returns	.643
Records, Super Bowl, team, games		Standings, 2022, preseason	.241	Yearly leaders, punting	.649
Records, Super Bowl, team, interceptions by .		Standings, 2022, regular season, final		Yearly leaders, receiving yards	.641
Records, Super Bowl, team, kickoff returns		Standings, 2022, week-by-week		Yearly leaders, receptions	.639
Records, Super Bowl, team, net yards gained	667	Standings, Championship Games, AFC/AFL .	.498	Yearly leaders, rushing	.634
Records, Super Bowl, team, passing	668	Standings, Championship Games, NFC/NFL	.501	Yearly leaders, rushing yds. allowed, fewest .	.657
Records, Super Bowl, team, penalties	671	Standings, interconference games, all-time	.522	Yearly leaders, sacks	.650
Records, Super Bowl, team, punt returns		Standings, NFL, year-by-year		Yearly leaders, scoring	.627
Records, Super Bowl, team, punting		Standings, postseason, all-time		Yearly leaders, team, passing yards	.653
Records, Super Bowl, team, rushing		Standings, Super Bowl		Yearly leaders, team, rushing	
Records, Super Bowl, team, scoring	665	Starting quarterback W-L records		Yearly leaders, team, scoring defense	655
Records, Super Bowl, team, turnovers		Statistical team leaders, 2022		Yearly leaders, team, scoring offense	
Records, W-L, bye weeks, after		Statistics, individual, 2022		Yearly leaders, team, yards gained	650
Records, W-L, franchises since 1970 merger .		Statistics, team, 2022	256	Yearly leaders, touchdowns	620
Records, W-L, franchises since 1770 merger .		Streaks, longest winning		Yearly leaders, touchdowns	656
Records, W-L, franchises, annually		Sudden-death, modified, procedures	301	Youngest and oldest players, 2022	207
Records, W-L, franchises, last 10 years	294	Sunday Night Football records, W-L		roungest and blacst players, 2022	.2//
Records, W-L, interconference games	522	Super Bowl champions that missed playoffs .	307		
Records, W-L, Monday Night Football		Super Bowl contention, teams in	305		







#### **2023 SCHEDULE AND NOTE CALENDAR** All times Eastern. All dates and times subject to change Thursday, Aug. 3 NFL/Hall of Fame Game at Canton, Ohio New York Jets \_\_\_\_\_ vs. Cleveland \_\_\_\_\_ NBC 8:00 PRESEASON/WEEK 1 Thursday, Aug. 10 Houston \_\_\_\_ at New England \_\_\_ 7:00 Minnesota \_\_\_\_\_ at Seattle \_\_\_\_\_ 10:00 Friday, Aug. 11 Green Bay \_\_\_\_ at Cincinnati \_ 7:00 New York Giants \_\_\_\_ at Detroit \_\_\_ 7:00 Atlanta \_\_\_\_ at Miami \_\_\_\_ 7:00 Pittsburgh \_\_\_\_\_ at Tampa Bay \_\_\_\_\_ 7:00 Washington \_\_\_\_\_ at Cleveland \_\_\_\_\_ 7:30 Denver \_\_\_\_ at Arizona \_\_\_\_ 10:00 Saturday, Aug. 12 Indianapolis \_\_\_\_\_ at Buffalo \_\_\_\_\_ 1:00 Tennessee \_\_\_\_\_ at Chicago \_\_\_\_\_ 1:00 New York Jets \_\_\_\_ at Carolina \_\_\_ 4:00 Jacksonville \_\_\_\_\_ at Dallas \_\_\_\_\_ 5:00 Philadelphia \_\_\_\_\_ at Baltimore \_\_\_ 7:00 Los Angeles Chargers \_\_\_\_\_ at Los Angeles Rams \_\_\_\_\_ 9:00 Sunday, Aug. 13 Kansas City \_\_\_\_\_ at New Orleans \_\_\_\_\_ 1:00 San Francisco \_\_\_\_\_ at Las Vegas \_\_\_\_ Thursday, Aug. 17 Cleveland \_\_\_\_ at Philadelphia \_\_\_ PRESEASON/WEEK 2 7.30 Friday, Aug. 18 Carolina \_\_\_\_ at New York Giants \_\_\_\_ 7:00 Cincinnati \_\_\_\_ at Atlanta \_\_\_\_ Saturday, Aug. 19 Jacksonville \_\_\_ at Detroit \_\_\_\_ 7:30 1:00 Miami \_\_\_\_ at Houston \_\_\_\_ 4:00 Buffalo \_\_\_\_\_ at Pittsburgh \_\_\_\_ 6:30 Chicago \_\_\_\_\_ at Indianapolis \_\_\_\_ Tampa Bay \_\_\_\_ at New York Jets \_\_\_\_ 7:30 Kansas City \_\_\_\_\_ at Arizona \_\_\_\_ New England \_\_\_\_ at Green Bay \_\_\_\_ 8:00 8:00 Tennessee \_\_\_\_\_ at Minnesota \_\_\_\_\_ Denver \_\_\_\_ at San Francisco \_\_\_\_ Las Vegas \_\_\_\_\_ at Los Angeles Rams \_\_\_\_\_ 9:00 Dallas \_\_\_\_ at Seattle \_\_\_\_ 10:00 Sunday, Aug. 20 New Orleans \_\_\_\_\_ at Los Angeles Chargers \_\_\_\_ 7:05 Monday, Aug. 21 Baltimore \_\_\_\_\_ at Washington \_\_\_\_\_ ESPN 8:00 Thursday, Aug. 24 Pittsburgh \_\_\_\_\_ at Atlanta \_ PRESEASON/WEEK 3 Friday, Aug. 25 Detroit \_\_\_\_\_ at Carolina \_\_\_\_ New England \_\_\_\_\_ at Tennessee \_ 8.15 Los Angeles Chargers \_\_\_\_\_ at San Francisco \_\_\_\_\_ 10:00 Saturday, Aug. 26 Buffalo \_\_\_\_\_ at Chicago \_\_\_\_\_ 1:00 Seattle \_\_\_\_ at Green Bay \_\_\_ Cleveland \_\_\_\_\_ at Kansas City \_\_\_\_\_ Arizona \_\_\_\_\_ at Minnesota \_ 1.00 New York Jets \_\_\_\_\_ at New York Giants \_\_\_\_\_ 6:00 Cincinnati \_\_\_\_\_ at Washington \_\_\_\_\_ 6:05 Miami \_\_\_\_ at Jacksonville \_\_\_\_ 7:00 Baltimore \_\_\_\_\_ at Tampa Bay \_\_\_\_\_ 7:00 Las Vegas \_\_\_\_ at Dallas \_\_\_\_ 8:00 Los Angeles Rams \_\_\_\_ at Denver \_\_\_\_ 9:00 FOX 8:00 Sunday, Aug. 27 Houston \_\_\_\_\_ at New Orleans \_\_\_\_\_





#### 2023 SCHEDULE AND NOTE CALENDAR Thursday, Sept. 7 Detroit\_\_\_\_at Kansas City\_\_\_ NBC 8:20 Sunday, Sept. 10 Carolina\_\_\_\_at Atlanta\_\_\_ 1:00 FOX Houston\_\_\_\_at Baltimore\_\_\_\_ 1:00 CBS Cincinnati\_\_\_\_at Cleveland\_ 1.00 CBS Jacksonville\_\_\_at Indianapolis\_\_\_ Tampa Bay\_\_\_at Minnesota\_\_\_ 1:00 FOX 1:00 CBS Tennessee\_\_\_\_at New Orleans\_\_\_ CBS San Francisco\_\_\_\_at Pittsburgh\_\_\_\_ 1:00 FOX Arizona\_\_\_\_at Washington\_\_\_\_ FOX 1.00 Green Bay\_\_\_\_at Chicago\_\_\_\_ Las Vegas\_\_\_\_at Denver\_\_\_\_ 4:25 FOX 4:25 CBS Miami\_\_\_\_at Los Angeles Chargers\_\_\_ 4:25 CBS Philadelphia\_\_\_\_at New England\_\_\_\_ 4:25 CBS Los Angeles Rams\_\_\_\_at Seattle\_\_\_\_ 4:25 FOX Dallas\_\_\_\_at New York Giants\_\_\_\_ Monday, Sept. 11 Buffalo\_\_\_at New York Jets\_\_\_\_ 8:20 NBC 8:15 ESPN/ABC WEEK 2 Thursday, Sept. 14 Minnesota\_\_\_\_at Philadelphia\_\_\_\_ 8:15 Prime Video Sunday, Sept. 17 Green Bay\_\_\_\_at Atlanta\_\_\_\_ 1:00 FOX Las Vegas\_\_\_\_at Buffalo\_\_ 1.00 CBS Baltimore\_\_\_\_at Cincinnati\_\_\_\_ 1.00 CBS Seattle\_\_\_\_at Detroit\_\_\_\_ FOX Indianapolis\_\_\_\_at Houston\_ 1:00 FOX Kansas City\_\_\_\_at Jacksonville\_\_\_\_ 1:00 CBS Chicago\_\_\_\_at Tampa Bay\_\_\_\_ 1:00 FOX CBS Los Angeles Chargers\_\_\_\_at Tennessee\_\_\_\_ 1:00 New York Giants\_\_\_\_at Arizona\_\_\_\_ FOX 4:05 FOX San Francisco\_\_\_\_at Los Angeles Rams\_\_\_ 4.05 New York Jets\_\_\_\_at Dallas\_\_\_\_ 4:25 CBS Washington\_\_\_\_at Denver\_\_\_ 4.25 **CBS** Miami\_\_\_\_at New England\_\_\_\_ 8.20 NBC Monday, Sept. 18 New Orleans\_\_\_\_at Carolina\_\_\_\_ 7:15 **ESPN** Cleveland\_\_\_\_at Pittsburgh\_\_\_\_ 8:15 ABC Thursday, Sept. 21 New York Giants\_\_\_\_at San Francisco\_\_\_\_ WEEK 3 8:15 Prime Video Sunday, Sept. 24 Indianapolis\_\_\_\_at Baltimore\_\_\_\_ 1:00 CBS Tennessee\_\_\_\_at Cleveland\_\_\_\_ 1:00 CBS Atlanta\_\_\_\_at Detroit\_\_\_\_ 1:00 FOX New Orleans\_\_\_\_at Green Bay\_\_\_\_ FOX 1.00 Houston\_\_\_\_at Jacksonville\_\_\_\_ 1.00 FOX Denver\_\_\_\_at Miami\_\_\_\_ 1:00 CBS Los Angeles Chargers\_\_\_\_at Minnesota\_\_\_\_ 1:00 FOX New England\_\_\_\_at New York Jets\_\_\_\_ 1:00 CBS Buffalo\_\_\_\_at Washington\_\_\_\_ 1:00 CBS Carolina\_\_\_\_at Seattle\_\_\_\_ CBS 4.05 Dallas\_\_\_\_at Arizona\_\_\_ 4:25 FOX Chicago\_\_\_\_at Kansas City\_\_\_\_ 4:25 FOX Pittsburgh\_\_\_at Las Vegas\_\_\_ Monday, Sept. 25 Philadelphia\_\_\_at Tampa Bay\_\_\_ NBC. 8.20 7.15 ABC Los Angeles Rams\_\_\_\_at Cincinnati\_\_\_ 8:15 **ESPN** WEEK 4 Thursday, Sept. 28 Detroit\_\_\_\_at Green Bay\_\_\_\_ 8:15 Prime Video 9:30a ESPN+ Sunday, Oct. 1 Atlanta\_\_\_\_vs. Jacksonville\_\_\_\_(London) Miami \_\_\_\_at Buffalo\_\_\_\_ 1:00 CBS Minnesota\_\_\_\_at Carolina\_\_ FOX 1.00 Denver\_\_\_\_at Chicago\_\_\_\_ CBS Baltimore\_\_\_\_at Cleveland\_\_\_\_ 1:00 **CBS** Pittsburgh\_\_\_\_at Houston\_\_\_ 1:00 CBS Los Angeles Rams\_\_\_\_at Indianapolis\_\_\_\_ 1:00 FOX FOX Tampa Bay\_\_\_\_at New Orleans\_\_\_\_ 1.00 Washington\_\_\_\_at Philadelphia\_\_\_\_ FOX Cincinnati\_\_\_\_at Tennessee\_\_\_\_ 1:00 FOX Las Vegas\_\_\_\_at Los Angeles Chargers\_\_\_\_ 4:05 CBS New England\_\_\_\_at Dallas\_\_\_\_ 4:25 FOX FOX Arizona\_\_\_\_at San Francisco\_\_ 4.25 Kansas City\_\_\_\_at New York Jets\_\_\_ 8:20 NBC Monday, Oct. 2 Seattle\_\_\_\_at New York Giants\_\_\_\_ **ESPN** 8:15







en Date: Sunday, Oct veland, Los Angeles Chargers, ittle, Tampa Bay	. 5 Chicagoat Washington	8:15 Pr 9:30a 1:00 1:00 1:00 1:00 1:00	NFL FC FC CE
attle, Tampa Bay	Carolinaat Detroit Tennesseeat Indianapolis New York Giantsat Miami New Orleansat New England Baltimoreat Pittsburgh Cincinnatiat Arizona	1:00 1:00 1:00	FC CE
	Tennesseeat Indianapolis New York Giantsat Miami New Orleansat New England Baltimoreat Pittsburgh_ Cincinnatiat Arizona	1:00 1:00	CE
	New York Giantsat Miami New Orleansat New England Baltimoreat Pittsburgh Cincinnatiat Arizona	1:00	
	New Orleansat New England Baltimoreat Pittsburgh Cincinnatiat Arizona		
	Baltimoreat Pittsburgh Cincinnatiat Arizona	1.00	FC
	Cincinnatiat Arizona		CE
		1:00	CE
		4:05	FC
	Philadelphiaat Los Angeles Rams	4:05	FC
	New York Jetsat Denver Kansas City at Minnesota	4:25	CI
	Dallasat San Francisco	4:25 8:20	CE *NE
Monday, Oct	. 9 Green Bayat Las Vegas	8:15	ESF
monday, oct	at Lus Vogus	0.10	LOI
	12 Denverat Kansas City	8:15 Pr	
en Date: Sunday, Oct.	15 Baltimorevs. Tennessee(London)	9:30a	NF
een Bay, Pittsburgh	Washingtonat Atlanta	1:00	C
	Minnesotaat Chicago	1:00	F
	Seattleat Cincinnati	1:00	C
	San Franciscoat Cleveland	1:00	F(
	New Orleansat Houston	1:00	F
	Indianapolisat Jacksonville	1:00	C
	Carolinaat Miami	1:00	C
	Detroitat Tampa Bay	1:00	F
	New Englandat Las Vegas	4:05	С
	Arizonaat Los Angeles Rams	4:25	F
	Philadelphiaat New York Jets	4:25	F!
Monday Oct	New York Giantsat Buffalo 16 Dallasat Los Angeles Chargers	8:20 8:15	*N ES
Monday, oct.	To Daliasat £037tilgeles enargers	0.10	
	19 Jacksonvilleat New Orleans	8:15 Pr	
	22 Detroitat Baltimore	1:00	F
olina, Cincinnati, Dallas,	Las Vegasat Chicago	1:00	F
uston, New York Jets, Tennessee	Clevelandat Indianapolis	1:00	C
	Buffaloat New England	1:00	C
	Washingtonat New York Giants	1:00	C
	Atlantaat Tampa Bay	1:00	F
	Pittsburghat Los Angeles Rams	4:05	F
	Arizonaat Seattle	4:05	F
	Green Bayat Denver	4:25	C
	Los Angeles Chargersat Kansas City Miami at Philadelphia		C *N
Monday Oct	23 San Franciscoat Minnesota	8:20 8:15	ES
Worlday, Oct.	23 Sali Fidilciscoat Willinesota	0.10	ES
	26 Tampa Bayat Buffalo	8:15 Pr	ime Vi
Sunday, Oct.	29 Houstonat Carolina	1:00	F
	Los Angeles Ramsat Dallas	1:00	F
	Minnesotaat Green Bay	1:00	F
	New Orleansat Indianapolis	1:00	F
	New Englandat Miami	1:00	C
	New York Jetsat New York Giants	1:00	C
	Jacksonvilleat Pittsburgh	1:00	C
	Atlantaat Tennessee	1:00	C
	Philadelphiaat Washington	1:00	F
	Clevelandat Seattle	4:05	F
	Baltimoreat Arizona	4:25	C
	Kansas Cityat Denver	4:25	C
	Cincinnatiat San Francisco	4:25	*NI
Monday Oct	Chicagoat Los Angeles Chargers 30 Las Vegas at Detroit	8:20 8:15	*N ES
ivioriuay, Oct.	oo Las vegasat Delitit	0.10	LJ





	2023 \$	SCHEDULE AND NOTE CA	LEI	NDAR
WEEK 9	Thursday, Nov. 2	Tennesseeat Pittsburgh		Prime Video
Open Date:	Sunday, Nov. 5	Miamivs. Kansas City(Frankfurt)	9:30a	a NFLN
Denver, Detroit,	•	Minnesotaat Atlanta	1:00	FOX
Jacksonville, San Francisco		Seattleat Baltimore	1:00	CBS
·		Arizonaat Cleveland	1:00	CBS
		Los Angeles Ramsat Green Bay	1:00	FOX
		Tampa Bayat Houston	1:00	CBS
		Washingtonat New England	1:00	FOX
			1:00	CBS
		Chicagoat New Orleans		
		Indianapolisat Carolina	4:05	CBS
		New York Giantsat Las Vegas	4:25	FOX
		Dallasat Philadelphia	4:25	FOX
		Buffaloat Cincinnati	8:20	*NBC
	Monday, Nov. 6	Los Angeles Chargersat New York Jets	8:15	ESPN
WEEK 10		Carolinaat Chicago		Prime Video
Open Date:		Indianapolisvs. New England(Frankfurt)	9:30a	a NFLN
Kansas City, Los Angeles Rams,	<i>y,</i> –	Clevelandat Baltimore	1:00	FOX
Miami, Philadelphia		Houstonat Cincinnati	1:00	CBS
, i illudoipillu		San Franciscoat Jacksonville	1:00	FOX
		New Orleansat Minnesota	1:00	FOX
		Green Bayat Pittsburgh	1:00	CBS
		Tennesseeat Tampa Bay	1:00	CBS
		Atlantaat Arizona	4:05	CBS
		Detroitat Los Angeles Chargers	4:05	CBS
		New York Giantsat Dallas	4:25	FOX
		Washingtonat Seattle	4:25	FOX
		New York Jetsat Las Vegas	8:20	*NBC
	Monday, Nov. 13	Denverat Buffalo	8:15	ESPN
WEEK 11	Thursday, Nov. 16	Cincinnatiat Baltimore	8:15	Prime Video
Open Date:		Dallasat Carolina	1:00	FOX
Atlanta, Indianapolis,	ouriday, 1404. 17	Pittsburghat Cleveland	1:00	CBS
New England, New Orleans		Chicagoat Detroit	1:00	FOX
new England, New Orleans		Chicagoat Detroit		
		Los Angeles Chargersat Green Bay	1:00	FOX
		Arizonaat Houston	1:00	CBS
		Tennesseeat Jacksonville	1:00	CBS
		Las Vegasat Miami	1:00	CBS
		New York Giantsat Washington	1:00	FOX
		Tampa Bayat San Francisco	4:05	FOX
		New York Jetsat Buffalo	4:25	CBS
		Seattleat Los Angeles Rams	4:25	CBS
		Minnesotaat Denver	8:20	*NBC
	Monday, Nov. 20	Philadelphiaat Kansas City		ESPN/ABC
	<u> </u>			
WEEK 12	i nursaay, Nov. 23	Green Bayat Detroit Washington at Dallas	12:30 4:30	FOX CBS
TI AT				
INFL	e.,	San Franciscoat Seattle	8:20	NBC
		Miamiat New York Jets		Prime Video
CHINGONIA	Sunday, Nov. 26	New Orleansat Atlanta		FOX
THINITION		Pittsburghat Cincinnati	1:00	CBS
Jen Miller		Jacksonvilleat Houston	1:00	CBS
//		Tampa Bayat Indianapolis	1:00	CBS
U		New Englandat New York Giants	1:00	FO
		Carolinaat Tennessee	1:00	FOX
		Los Angeles Ramsat Arizona	4:05	FO
		Clevelandat Denver	4:05	FOX
		Kansas Cityat Las Vegas	4:25	CBS
		Buffaloat Philadelphia	4:25	CBS
		Baltimoreat Los Angeles Chargers	8:20	*NBC
	Monday, Nov. 27	Chicagoat Minnesota	8:15	*ESPN







WEEK 13 Open Date: Baltimore, Buffalo, Chicago, Las Vegas, Minnesota, New York Giants		Seattleat Dallas Los Angeles Chargersat New England		*Prime Vide
Baltimore, Buffalo, Chicago,		FO2 MINES CHAINES ALINEM LIMBOUR	1:00	CB:
	<b>J</b> .	Detroitat New Orleans	1:00	FO
		Atlantaat New York Jets	1:00	FO
,,		Arizonaat Pittsburgh	1:00	CB
		Carolinaat Tampa Bay	1:00	CB
		Indianapolisat Tennessee	1:00	CB
		Miamiat Washington	1:00	FO
		Denverat Houston	4:05	CB
		Cleveland at Los Angeles Rams	4:25	FO
		San Franciscoat Philadelphia	4:25	FO
		Kansas Cityat Green Bay	8:20	*NB
	Monday, Dec. 4	Cincinnatiat Jacksonville	8:15	*ESP
WEEK 14	Thursday, Dec. 7	New Englandat Pittsburgh	8:15	*Prime Vide
Open Date:	Sunday, Dec. 10	Tampa Bayat Atlanta	1:00	CB
Arizona, Washington		Los Angeles Ramsat Baltimore	1:00	FO
		Detroitat Chicago	1:00	FO
		Indianapolisat Cincinnati	1:00	CB
		Jacksonvilleat Cleveland	1:00	CB
		Carolinaat New Orleans	1:00	FO
		Houston at New York Jets	1:00	CB
		Minnesota at Las Vegas	4:05	FO
		Seattleat San Francisco	4:05	FC
		Buffaloat Kansas City	4:25	CE
		Denverat Los Angeles Chargers	4:25	CE
		Philadelphiaat Dallas	8:20	*NB
	Monday Doc 11	Tennesseeat Miami	8:15	*ESP
	Worlday, Dec. 11	Green Bayat New York Giants	8:15	*AB
VEEK 15	Thursday Doc 14	Los Angeles Chargersat Las Vegas	0.15	*Prime Vide
WEEK 15	•	0 0	1:00	NFL
	Saturday, Dec. 16	TBD#	4:30	NFL
		TBD#	8:15 #TDD	NFL #TD
		Atlantaat Carolina	#TBD	#TB
		Minnesotaat Cincinnati	#TBD	#TB
		Chicagoat Cleveland	#TBD	#TB
		Denverat Detroit	#TBD	#TB
	0 1 5 4=	Pittsburghat Indianapolis	#TBD	#TB
	Sunday, Dec. 17	Tampa Bayat Green Bay	1:00	FO
		New York Jetsat Miami	1:00	CB
		New York Giantsat New Orleans	1:00	FO
		Houstonat Tennessee	1:00	CB
		San Franciscoat Arizona	4:05	CE
		Washingtonat Los Angeles Rams	4:05	CB
		Dallasat Buffalo	4:25	FO
		Philadelphiaat Seattle	4:25	FO
		Baltimoreat Jacksonville	8:20	*NB
	Monday, Dec. 18	Kansas Cityat New England	8:15	*ESP
VEEK 16	<b>J</b> .	New Orleansat Los Angeles Rams		*Prime Vide
	Saturday, Dec. 23	Cincinnatiat Pittsburgh	4:30	NB
		Buffaloat Los Angeles Chargers	8:00	Peacoo
	Sunday, Dec. 24	Indianapolisat Atlanta	1:00	FO
		Green Bayat Carolina	1:00	FO
		Clevelandat Houston	1:00	CB
		Detroitat Minnesota	1:00	FO
		Washingtonat New York Jets	1:00	CE
		Seattleat Tennessee	1:00	CE
		Jacksonvilleat Tampa Bay	4:05	CE
		Arizonaat Chicago	4:25	FC
		Dallas at Miami	4:25	FC
		New England at Denver	8:15	NFL
			0.10	INIL
	Monday Dec 25	Las Venas at Kansas City	1.00	CB
	Monday, Dec. 25	Las Vegasat Kansas City New York Giantsat Philadelphia	1:00 4:30	CB FO



	2023 \$	SCHEDULE AND NOTE C	ALEN	IDAR
WEEK 17				Prime Video
WEEK I/		New York Jetsat Cleveland		ESPN/ABC
		Detroitat Dallas Miami at Baltimore	1:00	CBS
	Sunday, Dec. 31		1:00	CBS
		New Englandat Buffalo Atlanta at Chicago	1:00	CBS
		Tennessee at Houston	1:00	FOX
		Las Vegas at Indianapolis	1:00	CBS
		Carolina at Jacksonville	1:00	CBS
		Los Angeles Ramsat New York Giants		FOX
		Arizona at Philadelphia	1:00	FOX
		New Orleansat Tampa Bay	1:00	FOX
		San Franciscoat Washington	1:00	FOX
		Pittsburgh at Seattle	4:05	FOX
		Los Angeles Chargersat Denver	4:05	CBS
		Cincinnatiat Kansas City	4:25	CBS
		Green Bay at Minnesota	8:20	*NBC
		Green Bayat willinesota	0.20	1100
WEEK 18	Saturday, Jan. 6, or Sunday, Jan. 7	Seattleat Arizona	^TBD	^TBD
		Pittsburghat Baltimore	^TBD	^TBD
		Tampa Bayat Carolina	^TBD	^TBD
		Clevelandat Cincinnati	^TBD	^TBD
		Minnesotaat Detroit	^TBD	^TBD
		Chicagoat Green Bay	^TBD	^TBD
		Houstonat Indianapolis	^TBD	^TBD
		Denverat Las Vegas	^TBD	^TBD
		Kansas Cityat Los Angeles Chargers		^TBD
		Buffaloat Miami	^TBD	^TBD
		New York Jetsat New England	^TBD	^TBD
		Atlantaat New Orleans	^TBD	^TBD
		Philadelphiaat New York Giants	^TBD	^TBD
		Los Angeles Ramsat San Francisco	^TBD	^TBD
		Jacksonvilleat Tennessee	^TBD	^TBD
		Dallasat Washington	^TBD	^TBD

- \* In 2006, the NFL implemented a "flexible scheduling" procedure for Sunday Night Football. Flexible scheduling ensured quality matchups on Sunday night in all weeks and gave surprise teams a chance to play their way onto primetime. For the 2023 season, flexible scheduling will be expanded to include Monday Night Football, as well as Thursday Night Football on a trial basis. Please note that the NFL is continuously reviewing its scheduling procedures to ensure exciting and meaningful games are available for viewing by the largest number of fans and so further changes to flexible scheduling could be implemented in the future.
- \* Flexible scheduling is in effect during the following windows (the "Flex Scheduling Windows"):
  - ► For Sunday Night Football, it may be used up to twice between Weeks 5-10, and at the NFL's discretion during Weeks 11-17:
  - For Monday Night Football, it may be used at the NFL's discretion in Weeks 12-17;
  - ► For Thursday Night Football, it may be used up to twice between Weeks 13-17.
- \* During the Flex Scheduling Windows, the games initially scheduled for Sunday Night Football (on NBC), Monday Night Football (ESPN or ABC), and Thursday Night Football (Amazon Prime Video) are tentatively scheduled and subject to change. Only Sunday afternoon games (or those listed as TBD) are eligible to be moved to Sunday night, Monday night, or Thursday night, in which case the initially scheduled Sunday, Monday, or Thursday night game would be moved to Sunday afternoon. Sunday afternoon games may also be moved between 1:00 p.m. and 4:05 p.m. or 4:25 p.m. ET.
- During the Flex Scheduling Windows, only Sunday afternoon or TBD games are subject to being moved into the Sunday night. Monday, or Thursday night window. The game that has been tentatively scheduled for Sunday Night Football, Monday Night Football, or Thursday Night Football during the Flex Scheduling Windows will generally be listed at 8:20 p.m. ET, 8:15 p.m. ET, and 8:15 p.m. ET, respectively. The majority of games on Sundays will typically be listed at 1:00 p.m. ET during the Flex Scheduling Windows except for games played in Pacific or Mountain time zones, which will be listed at 4:05 or 4:25 p.m. ET. For Sunday Night Football in Weeks 5-13 and for Monday Night Football in Weeks 12-17, the NFL will decide (after consultation with CBS, FOX, NBC, and ESPN) and announce no later than 12 days in advance of the game, which game will be played on Sunday night and which game will be played on Monday night. For Sunday Night Football in Weeks 14-17, the flexible scheduling decision will generally be made no later than six days prior to the game. For Thursday Night Football in Weeks 13-17, the flexible scheduling decision will be made no later than 28 days prior to the game.
- # In Week 15, three of five designated matchups will be played on Saturday with the remainder to be determined. Specific dates and start times for the designated Week 15 matchups will be determined and announced at a later date during the season.
- As in prior seasons, for Week 18, the final weekend of the season, the scheduling of the Saturday, Sunday afternoon, and the Sunday night games is not assigned. The schedule for Week 18 will be announced no later than six days prior to that week's Saturday game (Jan. 6, 2024).



### 2023 POSTSEASON SCHEDULE & SITE PRIORITIES

#### Super Wild Card Weekend

Site Priorities

The No. 1 seed in each conference will receive the only bye. Using NFL tie-breaking procedures, the remaining division champions in each conference will be seeded 2, 3 and 4, followed by the next three teams per conference seeded 5, 6 and 7. Wild Card games will feature the 2 seed hosting the 7 seed, the 3 seed hosting the 6 seed and the 4 seed hosting the 5 seed. There are no restrictions on intra-division games.





 at ———
at
ut-



at
at
at



#### Divisional Playoff Saturday and Sunday, Games

Site Priorities

In each conference, the division champion with the highest won-lost-tied percentage during the regular season will play host to the lowest-seeded Wild Card survivor. The other two Wild Card winners play in the other game, with the team with the higher seed playing host. There are no restrictions on intra-division games.

Jan. 20-21, 2024



American Football Conference

National Football Conference

American Football Conference



National Football Conference

#### Championship Games

Site Priorities

The home teams will be the surviving playoff winners with the highest seeds. A team that did not win its division cannot play host unless two teams that did not win their divisions are in the game.

Sunday, Jan. 28, 2024



American Football Conference

National Football Conference



#### **Pro Bowl Games**

Skills competitions, dates, times, television and locations for the week TBD.

Sunday, Feb. 4, 2024

American Football Conference vs. National Football Conference



#### Super Bowl LVIII

This season, the AFC champion will serve as the designated home team and have the choice of uniform color. CBS will televise the game.

Sunday, Feb. 11, 2024 Super Bowl LVIII; Allegiant Stadium; Las Vegas, Nev.







# NATIONALLY TELEVISED GAMES

	NATIONALLY TELEVISED G
Thursday, Sept. 7	Detroit at Kansas City (NBC)
Sunday, Sept. 10	Dallas at New York Giants (NBC)
Monday, Sept. 11	Buffalo at New York Jets (ESPN/ABC)
Thursday, Sept. 14	Minnesota at Philadelphia (Prime Video)8:15
Sunday, Sept. 17	Miami at New England (NBC)8:20
Monday, Sept. 18	New Orleans at Carolina (ESPN)
Monday, Sept. 18	Cleveland at Pittsburgh (ABC)
Thursday, Sept. 21	New York Giants at San Francisco (Prime Video)
Sunday, Sept. 24	Pittsburgh at Las Vegas (NBC)8:20
Monday, Sept. 25	Philadelphia at Tampa Bay (ABC)
Monday, Sept. 25	Los Angeles Rams at Cincinnati (ESPN)
Thursday, Sept. 28	Detroit at Green Bay (Prime Video)
0.1.0.1.1	Alle terre to terre till to terre (ECDM.)
Sunday, Oct. 1	Atlanta vs. Jacksonville in London (ESPN+)
Sunday, Oct. 1	Kansas City at New York Jets (NBC)
Monday, Oct. 2	Seattle at New York Giants (ESPN)
Thursday, Oct. 5	Chicago at Washington (Prime Video)
Sunday, Oct. 8 Sunday, Oct. 8	Dallas at San Francisco (NBC)*
Monday, Oct. 9	Green Bay at Las Vegas (ESPN)
Thursday, Oct. 12	Denver at Kansas City (Prime Video)
Sunday, Oct. 15	Baltimore vs. Tennessee in London (NFLN)
Sunday, Oct. 15	New York Giants at Buffalo (NBC)*
Monday, Oct. 16	Dallas at Los Angeles Chargers (ESPN)
Thursday, Oct. 19	Jacksonville at New Orleans (Prime Video)
Sunday, Oct. 22	Miami at Philadelphia (NBC)*
Monday, Oct. 23	San Francisco at Minnesota (ESPN)
Thursday, Oct. 26	Tampa Bay at Buffalo (Prime Video)8:15
Sunday, Oct. 29	Chicago at Los Angoles Chargers (NRC)*
Monday, Oct. 30	Chicago af Los Angeles Chargers (NBC)*
Monday, Oct. 90	Las vogas at Botton (EST 14)
Thursday, Nov. 2	Tennessee at Pittsburgh (Prime Video)
Sunday, Nov. 5	Miami vs. Kansas City in Frankfurt (NFLN)
Sunday, Nov. 5	Buffalo at Cincinnati (NBC)*8:20
Monday, Nov. 6	Los Angeles Chargers at New York Jets (ESPN)
Thursday, Nov. 9	Carolina at Chicago (Prime Video)
Sunday, Nov. 12	Indianapolis vs. New England in Frankfurt (NFLN)
Sunday, Nov. 12	New York Jets at Las Vegas (NBC)*8:20
Monday, Nov. 13	Denver at Buffalo (ESPN)
Thursday, Nov. 16	Cincinnati at Baltimore (Prime Video)
Sunday, Nov. 19	Minnesota at Denver (NBC)*
Monday, Nov. 20	Philadelphia at Kansas Citý (ESPN/ABC)
Thursday, Nov. 23	Green Bay at Detroit on Thanksgiving (FOX)
Thursday, Nov. 23	Washington at Dallas on Thanksgiving (CBS)
Thursday, Nov. 23	San Francisco at Seattle on Thanksgiving (NBC)
Friday, Nov. 24	Miami at New York Jets (Prime Video)
Sunday, Nov. 26	Baltimore at Los Angeles Chargers (NBC)*8:20
Monday, Nov. 27	Chicago at Minnesota (ESPN)*
Thursday, Nov. 30	Chicago at Minnesota (ESPN)*
C. I. D. O	(ALDO)*
Sunday, Dec. 3	Kansas City at Green Bay (NBC)*
Monday, Dec. 4	Cincinnati at Jacksonville (ESPIN)"
Thursday, Dec. 7	New England at Pittsburgh (Prime Video)*
Sunday, Dec. 10	Philadelphia at Dallas (NBC)*
Monday, Dec. 11	Tennessee at Miami (ESPN)* 8:15 Green Bay at New York Giants (ABC)* 8:15
Monday, Dec. 11	Los Angeles Chargers at Las Vegas (Prime Video)*
Thursday, Dec. 14	
Saturday, Dec. 16	(Teams TBD) (NFLN)
Saturday, Dec. 16 Saturday, Dec. 16	(Teams TBD) (NFLN)       4:30         (Teams TBD) (NFLN)       8:15
Sunday, Dec. 17	Baltimore at Jacksonville (NBC)*
Monday, Dec. 18	Kansas City at New England (ESPN)*
Thursday, Dec. 21	New Orleans at Los Angeles Rams (Prime Video)*
Saturday, Dec. 23	Cincinnati at Pittsburgh (NBC)
Saturday, Dec. 23	Buffalo at Los Angeles Chargers
Sunday, Dec. 24	New England at Denver (NFLN)
Monday, Dec. 25	Las Vegas at Kansas City on Christmas (CBS)
Monday, Dec. 25	New York Giants at Philadelphia on Christmas (FOX)4:30
Monday, Dec. 25	Baltimore at San Francisco on Christmas (ABC)
Thursday, Dec. 28	New York Jets at Cleveland (Prime Video)*
Saturday, Dec. 30	Detroit at Dallas (ESPN/ABC)
Sunday, Dec. 31	Green Bay at Minnesota (NBC)*8:20
Saturday, Jan. 6	(Teams TBD) (ESPN/ABC)*
Saturday, Jan. 6	(Teams TBD) (ESPN/ABC)*
Sunday, Jan. 7	(Teams TBD) (NBC)*
All times ET and PM unle	ess otherwise notated; *—The NFL again will utilize "flexible scheduling" in 2023
	<u> </u>





Under the NFL scheduling formula, every team plays 17 games as follows:

- Home and away against its three division opponents (six games).
   The four teams from another division within its conference on a
- rotating, three-year cycle (four games).
- The four teams from a division in the other conference on a rotating, four-year cycle (four games).
- Two intraconference opponents based on the prior year's standings (two games). These games match a first-place team against the first-place teams in the two same-conference divisions the team is not scheduled to play that season. The second-place, third-place and fourth-place teams in a conference are matched in the same way each year.
- One interconference opponent based on the prior year's standings on a rotating four-year cycle (one game). These games match a first-place team from one division against a first-place team in an opposite-conference division that the team is not scheduled to play that season. The second-place, third-place and fourth-place teams in each division are matched in the same way each year. The home conference for this game will rotate.

#### Arizona Cardinals

- 2024 Home: L.A. Rams, San Francisco, Seattle, Chicago, Detroit, New England, N.Y. Jets, AFCW TBD, NFCE TBD. Away: L.A. Rams, San Francisco, Seattle, Buffalo, Green Bay, Miami, Minnesota, NFCS TBD.
- 2025 Home: L.A. Rams, San Francisco, Seattle, Atlanta, Carolina, Jacksonville, Tennessee, NFCN TBD. Away: L.A. Rams, San Francisco, Seattle, Houston, Indianapolis, New Orleans, Tampa Bay, AFCN TBD, NFCF TBD
- 2026 Home: L.A. Rams, San Francisco, Seattle, Denver, Las Vegas, Philadelphia, Washington, AFCE TBD, NFCN TBD. Away: L.A. Rams, San Francisco, Seattle, Dallas, Kansas City, L.A. Chargers, N.Y. Giants, NFCS TBD.
- 2027 Home: L.A. Rams, San Francisco, Seattle, Cleveland, Green Bay, Minnesota, Pittsburgh, NFCS TBD. Away: L.A. Rams, San Francisco, Seattle, Baltimore, Chicago, Cincinnati, Detroit, AFCS TBD, NFCE TBD.
- 2028 Home: L.A. Rams, San Francisco, Seattle, Buffalo, Miami, New Orleans, Tampa Bay, AFCW TBD, NFCE TBD. Away: L.A. Rams, San Francisco, Seattle, Atlanta, Carolina, New England, N.Y. Jets, NFCN TBD.
- 2029 Home: L.A. Rams, San Francisco, Seattle, Dallas, Houston, Indianapolis, N.Y. Giants, AFCN TBD, NFCS TBD. Away: L.A. Rams, San Francisco, Seattle, Jacksonville, Philadelphia, Tennessee, Washington, NFCN TBD.
- 2030 Home: L.A. Rams, San Francisco, Seattle, Chicago, Detroit, Kansas City, L.A. Chargers, NFCE TBD. Away: L.A. Rams, San Francisco, Seattle, Denver, Green Bay, Las Vegas, Minnesota, AFCE TBD, NFCS TBD.

#### Atlanta Falcons

- 2024 Home: Carolina, New Orleans, Tampa Bay, Dallas, Kansas City, L.A. Chargers, N.Y. Giants, AFCN TBD, NFCW TBD. Away: Carolina, New Orleans, Tampa Bay, Denver, Las Vegas, Philadelphia, Washington, NFCN TBD.
- 2025 Home: Carolina, New Orleans, Tampa Bay, Buffalo, L.A Rams, Miami, Seattle, NFCE TBD. Away: Carolina, New Orleans, Tampa Bay, Arizona, New England, N.Y. Jets, San Francisco, AFCS TBD, NFCN TBD.
- 2026 Home: Carolina, New Orleans, Tampa Bay, Baltimore, Chicago, Cincinnati, Detroit, AFCW TBD, NFCW TBD. Away: Carolina, New Orleans, Tampa Bay, Cleveland, Green Bay, Minnesota, Pittsburgh, NFCE TBD.
- 2027 Home: Carolina, New Orleans, Tampa Bay, Jacksonville, Philadelphia, Tennessee, Washington, NFCN TBD. Away: Carolina, New Orleans, Tampa Bay, Dallas, Houston, Indianapolis, N.Y. Giants, AFCE TBD, NFCW TBD.
- 2028 Home: Carolina, New Orleans, Tampa Bay, Arizona, Denver, Las Vegas, San Francisco, AFCN TBD, NFCN TBD. Away: Carolina, New Orleans, Tampa Bay, Kansas City, L.A. Chargers, L.A. Rams, Seattle, NFCE TBD.
- 2029 Home: Carolina, New Orleans, Tampa Bay, Green Bay, Minnesota, New England, N.Y. Jets, AFCS TBD, NFCE TBD. Away: Carolina, New Orleans, Tampa Bay, Buffalo, Chicago, Detroit, Miami, NFCW TBD.
- 2030 Home: Carolina, New Orleans, Tampa Bay, Cleveland, Dallas, N.Y. Giants, Pittsburgh, NFCW TBD. Away: Carolina, New Orleans, Tampa Bay, Baltimore, Cincinnati, Philadelphia, Washington, AFCW TBD, NFCN TBD.

#### Baltimore Ravens

- 2024 Home: Cincinnati, Cleveland, Pittsburgh, Denver, Las Vegas, Philadelphia, Washington, AFCE TBD. Away: Cincinnati, Cleveland, Pittsburgh, Dallas, Kansas City, L.A. Chargers, N.Y. Giants, AFCS TBD, NFCS TBD.
- 2025 Home: Cincinnati, Cleveland, Pittsburgh, Chicago, Detroit, New England, N.Y. Jets, AFCS TBD, NFCW TBD. Away: Cincinnati, Cleveland, Pittsburgh, Buffalo, Green Bay, Miami, Minnesota, AFCW TBD.
- 2026 Home: Cincinnati, Cleveland, Pittsburgh, Jacksonville, New Orleans, Tampa Bay, Tennessee, AFCW TBD. Away: Cincinnati, Cleveland, Pittsburgh, Atlanta, Carolina, Houston, Indianapolis, AFCE TBD, NFCE TBD.
- 2027 Home: Cincinnati, Cleveland, Pittsburgh, Arizona, Kansas City, L.A. Chargers, San Francisco, AFCS TBD, NFCN TBD. Away: Cincinnati, Cleveland, Pittsburgh, Denver, Las Vegas, L.A. Rams, Seattle, AFCE TBD.
- 2028 Home: Cincinnati, Cleveland, Pittsburgh, Buffalo, Dallas, Miami, N.Y. Giants, AFCW TBD. Away: Cincinnati, Cleveland, Pittsburgh, New England, N.Y. Jets, Philadelphia, Washington, AFCS TBD, NFCS TBD.
- 2029 Home: Cincinnati, Cleveland, Pittsburgh, Green Bay, Houston, Indianapolis, Minnesota, AFCE TBD. Away: Cincinnati, Cleveland, Pittsburgh, Chicago, Detroit, Jacksonville, Tennessee, AFCW TBD, NFCW TBD.
- 2030 Home: Cincinnati, Cleveland, Pittsburgh, Atlanta, Carolina, Denver, Las Vegas, AFCE TBD, NFCE TBD. Away: Cincinnati, Cleveland, Pittsburgh, Kansas City, L.A. Chargers, New Orleans, Tampa Bay, AFCS TBD.

#### Buffalo Bills

- 2024 Home: Miami, New England, N.Y. Jets, Arizona, Jacksonville, San Francisco, Tennessee, AFCW TBD. Away: Miami, New England, N.Y. Jets, Houston, Indianapolis, L.A. Rams, Seattle, AFCN TBD, NFCN TBD.
- 2025 Home: Miami, New England, N.Y. Jets, Baltimore, Cincinnati, New Orleans, Tampa Bay, AFCW TBD, NFCE TBD. Away: Miami, New England, N.Y. Jets, Atlanta, Carolina, Cleveland, Pittsburgh, AFCS TBD.
- 2026 Home: Miami, New England, N.Y. Jets, Chicago, Detroit, Kansas City, L.A. Chargers, AFCN TBD. Away: Miami, New England, N.Y. Jets, Denver, Green Bay, Las Vegas, Minnesota, AFCS TBD, NFCW TBD.
- 2027 Home: Miami, New England, N.Y. Jets, Houston, Indianapolis, Philadelphia, Washington, AFCN TBD, NFCS TBD. Away: Miami, New England, N.Y. Jets, Dallas, Jacksonville, N.Y. Giants, Tennessee, AFCW TBD.
- 2028 Home: Miami, New England, N.Y. Jets, Cleveland, L.A. Rams, Pittsburgh, Seattle, AFCS TBD. Away: Miami, New England, N.Y. Jets, Arizona, Baltimore, Cincinnati, San Francisco, AFCW TBD, NFCN TBD.
- 2029 Home: Miami, New England, N.Y. Jets, Atlanta, Carolina, Denver, Las Vegas, AFCS TBD. Away: Miami, New England, N.Y. Jets, Kansas City, L.A. Chargers, New Orleans, Tampa Bay, AFCN TBD, NFCE TBD.
- 2030 Home: Miami, New England, N.Y. Jets, Green Bay, Jacksonville, Minnesota, Tennessee, AFCW TBD, NFCW TBD. Away: Miami, New England, N.Y. Jets, Chicago, Detroit, Houston, Indianapolis, AFCN TBD.

### Carolina Panthers

- 2024 Home: Atlanta, New Orleans, Tampa Bay, Dallas, Kansas City, L.A. Chargers, N.Y. Giants, AFCN TBD, NFCW TBD. Away: Atlanta, New Orleans, Tampa Bay, Denver, Las Vegas, Philadelphia, Washington, NFCN TBD
- 2025 Home: Atlanta, New Orleans, Tampa Bay, Buffalo, L.A. Rams, Miami, Seattle, NFCE TBD. Away: Atlanta, New Orleans, Tampa Bay, Arizona, New England, N.Y. Jets, San Francisco, AFCS TBD, NFCN TBD.
- 2026 Home: Atlanta, New Orleans, Tampa Bay, Baltimore, Chicago, Cincinnati, Detroit, AFCW TBD, NFCW TBD. Away: Atlanta, New Orleans, Tampa Bay, Cleveland, Green Bay, Minnesota, Pittsburgh, NFCE TBD.
- 2027 Home: Atlanta, New Orleans, Tampa Bay, Jacksonville, Philadelphia, Tennessee, Washington, NFCN TBD. Away: Atlanta, New Orleans, Tampa Bay, Dallas, Houston, Indianapolis, N.Y. Giants, AFCE TBD, NFCW TBD.
- 2028 Home: Atlanta, New Orleans, Tampa Bay, Arizona, Denver, Las Vegas, San Francisco, AFCN TBD, NFCN TBD. Away: Atlanta, New Orleans, Tampa Bay, Kansas City, L.A. Chargers, L.A. Rams, Seattle, NFCE TBD.
- 2029 Home: Atlanta, New Orleans, Tampa Bay, Green Bay, Minnesota, New England, N.Y. Jets, AFCS TBD, NFCE TBD. Away: Atlanta, New Orleans, Tampa Bay, Buffalo, Chicago, Detroit, Miami, NFCW TBD.
- 2030 Home: Atlanta, New Orleans, Tampa Bay, Cleveland, Dallas, N.Y. Giants, Pittsburgh, NFCW TBD. Away: Atlanta, New Orleans, Tampa Bay, Baltimore, Cincinnati, Philadelphia, Washington, AFCW TBD, NFCN TBD.



#### Chicago Bears

- 2024 Home: Detroit, Green Bay, Minnesota, Jacksonville, L.A. Rams, Seattle, Tennessee, AFCE TBD, NFCS TBD. Away: Detroit, Green Bay, Minnesota, Arizona, Houston, Indianapolis, San Francisco, NFCE TBD.
- 2025 Home: Detroit, Green Bay, Minnesota, Cleveland, Dallas, N.Y. Giants, Pittsburgh, NFCS TBD. Away: Detroit, Green Bay, Minnesota, Baltimore, Cincinnati, Philadelphia, Washington, AFCW TBD, NFCW TBD.
- 2026 Home: Detroit, Green Bay, Minnesota, New England, New Orleans, N.Y. Jets, Tampa Bay, AFCS TBD, NFCE TBD. Away: Detroit, Green Bay, Minnesota, Atlanta, Buffalo, Carolina, Miami, NFCW TBD.
- 2027 Home: Detroit, Green Bay, Minnesota, Arizona, Kansas City, L.A. Chargers, San Francisco, NFCE TBD. Away: Detroit, Green Bay, Minnesota, Denver, Las Vegas, L.A. Rams, Seattle, AFCN TBD, NFCS TBD.
- 2028 Home: Detroit, Green Bay, Minnesota, Houston, Indianapolis, Philadelphia, Washington, AFCE TBD, NFCW TBD. Away: Detroit, Green Bay, Minnesota, Dallas, Jacksonville, N.Y. Giants, Tennessee, NFCS TBD.
- 2029 Home: Detroit, Green Bay, Minnesota, Atlanta, Baltimore, Carolina, Cincinnati, AFCW TBD, NFCW TBD. Away: Detroit, Green Bay, Minnesota, Cleveland, New Orleans, Pittsburgh, Tampa Bay, NFCE TBD.
- 2030 Home: Detroit, Green Bay, Minnesota, Buffalo, L.A. Rams, Miami, Seattle, NFCS TBD. Away: Detroit, Green Bay, Minnesota, Arizona, New England, N.Y. Jets, San Francisco, AFCS TBD, NFCE TBD.

#### Cincinnati Bengals

- 2024 Home: Baltimore, Cleveland, Pittsburgh, Denver, Las Vegas, Philadelphia, Washington, AFCE TBD. Away: Baltimore, Cleveland, Pittsburgh, Dallas, Kansas City, L.A. Chargers, N.Y. Giants, AFCS TBD, NFCS TBD.
- 2025 Home: Baltimore, Cleveland, Pittsburgh, Chicago, Detroit, New England, N.Y. Jets, AFCS TBD, NFCW TBD. Away: Baltimore, Cleveland, Pittsburgh, Buffalo, Green Bay, Miami, Minnesota, AFCW TBD.
- 2026 Home: Baltimore, Cleveland, Pittsburgh, Jacksonville, New Orleans, Tampa Bay, Tennessee, AFCW TBD. Away: Baltimore, Cleveland, Pittsburgh, Atlanta, Carolina, Houston, Indianapolis, AFCE TBD, NFCF TBD
- 2027 Home: Baltimore, Cleveland, Pittsburgh, Arizona, Kansas City, L.A. Chargers, San Francisco, AFCS TBD, NFCN TBD. Away: Baltimore, Cleveland, Pittsburgh, Denver, Las Vegas, L.A. Rams, Seattle, AFCE TBD.
- 2028 Home: Baltimore, Cleveland, Pittsburgh, Buffalo, Dallas, Miami, N.Y. Giants, AFCW TBD. Away: Baltimore, Cleveland, Pittsburgh, New England, N.Y. Jets, Philadelphia, Washington, AFCS TBD, NFCS TBD.
- 2029 Home: Baltimore, Cleveland, Pittsburgh, Green Bay, Houston, Indianapolis, Minnesota, AFCE TBD. Away: Baltimore, Cleveland, Pittsburgh, Chicago, Detroit, Jacksonville, Tennessee, AFCW TBD, NFCW TBD.
- 2030 Home: Baltimore, Cleveland, Pittsburgh, Atlanta, Carolina, Denver, Las Vegas, AFCE TBD, NFCE TBD. Away: Baltimore, Cleveland, Pittsburgh, Kansas City, L.A. Chargers, New Orleans, Tampa Bay, AFCS TBD.

#### Cleveland Browns

- 2024 Home: Baltimore, Cincinnati, Pittsburgh, Dallas, Kansas City, L.A. Chargers, N.Y, Giants, AFCE TBD. Away: Baltimore, Cincinnati, Pittsburgh, Denver, Las Vegas, Philadelphia, Washington, AFCS TBD, NFCS TBD
- 2025 Home: Baltimore, Cincinnati, Pittsburgh, Buffalo, Green Bay, Miami, Minnesota, AFCS TBD, NFCW TBD. Away: Baltimore, Cincinnati, Pittsburgh, Chicago, Detroit, New England, N.Y. Jets, AFCW TBD.
- 2026 Home: Baltimore, Cincinnati, Pittsburgh, Atlanta, Carolina, Houston, Indianapolis, AFCW TBD. Away: Baltimore, Cincinnati, Pittsburgh, Jacksonville, New Orleans, Tampa Bay, Tennessee, AFCE TBD, NFCE TBD.
- 2027 Home: Baltimore, Cincinnati, Pittsburgh, Denver, Las Vegas, L.A. Rams, Seattle, AFCS TBD, NFCN TBD. Away: Baltimore, Cincinnati, Pittsburgh, Arizona, Kansas City, L.A. Chargers, San Francisco, AFCE TBD.
- 2028 Home: Baltimore, Cincinnati, Pittsburgh, New England, N.Y. Jets, Philadelphia, Washington, AFCW TBD. Away: Baltimore, Cincinnati, Pittsburgh, Buffalo, Dallas, Miami, N.Y. Giants, AFCS TBD, NFCS TBD.
- 2029 Home: Baltimore, Cincinnati, Pittsburgh, Chicago, Detroit, Jacksonville, Tennessee, AFCE TBD. Away: Baltimore, Cincinnati, Pittsburgh, Green Bay, Houston, Indianapolis, Minnesota, AFCW TBD, NFCW TBD.

2030 — Home: Baltimore, Cincinnati, Pittsburgh, Kansas City, L.A. Chargers, New Orleans, Tampa Bay, AFCE TBD, NFCE TBD. Away: Baltimore, Cincinnati, Pittsburgh, Atlanta, Carolina, Denver, Las Vegas, AFCS TBD.

#### **Dallas Cowboys**

- 2024 Home: N.Y. Giants, Philadelphia, Washington, Baltimore, Cincinnati, New Orleans, Tampa Bay, AFCS TBD, NFCN TBD. Away: N.Y. Giants, Philadelphia, Washington, Atlanta, Carolina, Cleveland, Pittsburgh, NFCW TBD
- 2025 Home: N.Y. Giants, Philadelphia, Washington, Green Bay, Kansas City, L.A. Chargers, Minnesota, NFCW TBD. Away: N.Y. Giants, Philadelphia, Washington, Chicago, Denver, Detroit, Las Vegas, AFCE TBD, NFCS TBD.
- 2026 Home: N.Y. Giants, Philadelphia, Washington, Arizona, Jacksonville, San Francisco, Tennessee, AFCN TBD, NFCS TBD. Away: N.Y. Giants, Philadelphia, Washington, Houston, Indianapolis, L.A. Rams, Seattle. NFCN TBD.
- 2027 Home: N.Y. Giants, Philadelphia, Washington, Atlanta, Buffalo, Carolina, Miami, NFCW TBD. Away: N.Y. Giants, Philadelphia, Washington, New England, New Orleans, N.Y. Jets, Tampa Bay, AFCW TBD, NFCN TBD.
- 2028 Home: N.Y. Giants, Philadelphia, Washington, Chicago, Cleveland, Detroit, Pittsburgh, AFCS TBD, NFCS TBD. Away: N.Y. Giants, Philadelphia, Washington, Baltimore, Cincinnati, Green Bay, Minnesota, NFCW TBD.
- 2029 Home: N.Y. Giants, Philadelphia, Washington, Denver, Las Vegas, L.A. Rams, Seattle, AFCE TBD, NFCN TBD. Away: N.Y. Giants, Philadelphia, Washington, Arizona, Kansas City, L.A. Chargers, San Francisco, NFCS TBD.
- 2030 Home: N.Y. Giants, Philadelphia, Washington, Houston, Indianapolis, New Orleans, Tampa Bay, NFCN TBD. Away: N.Y. Giants, Philadelphia, Washington, Atlanta, Carolina, Jacksonville, Tennessee, AFCN TBD, NFCW TBD.

#### Denver Broncos

- 2024 Home: Kansas City, Las Vegas, L.A. Chargers, Atlanta, Carolina, Cleveland, Pittsburgh, AFCS TBD. Away: Kansas City, Las Vegas, L.A. Chargers, Baltimore, Cincinnati, New Orleans, Tampa Bay, AFCE TBD, NFCW TBD.
- 2025 Home: Kansas City, Las Vegas, L.A. Chargers, Dallas, Jacksonville, N.Y. Giants, Tennessee, AFCN TBD, NFCN TBD. Away: Kansas City, Las Vegas, L.A. Chargers, Houston, Indianapolis, Philadelphia, Washington, AFCE TBD.
- 2026 Home: Kansas City, Las Vegas, L.A. Chargers, Buffalo, L.A. Rams, Miami, Seattle, AFCS TBD. Away: Kansas City, Las Vegas, L.A. Chargers, Arizona, New England, N.Y. Jets, San Francisco, AFCN TBD. NFCS TBD.
- 2027 Home: Kansas City, Las Vegas, L.A. Chargers, Baltimore, Chicago, Cincinnati, Detroit, AFCE TBD, MFCE TBD. Away: Kansas City, Las Vegas, L.A. Chargers, Cleveland, Green Bay, Minnesota, Pittsburgh, AFCS TBD.
- 2028 Home: Kansas City, Las Vegas, L.A. Chargers, Houston, Indianapolis, New Orleans, Tampa Bay, AFCE TBD. Away: Kansas City, Las Vegas, L.A. Chargers, Atlanta, Carolina, Jacksonville, Tennessee, AFCN TBD, NFCW TBD.
- 2029 Home: Kansas City, Las Vegas, L.A. Chargers, New England, N.Y. Jets, Philadelphia, Washington, AFCN TBD. Away: Kansas City, Las Vegas, L.A. Chargers, Buffalo, Dallas, Miami, N.Y. Giants, AFCS TBD, NFCN TBD.
- 2030 Home: Kansas City, Las Vegas, L.A. Chargers, Arizona, Cleveland, Pittsburgh, San Francisco, AFCS TBD, NFCS TBD. Away: Kansas City, Las Vegas, L.A. Chargers, Baltimore, Cincinnati, L.A. Rams, Seattle, AFCE TBD.

#### **Detroit Lions**

- 2024 Home: Chicago, Green Bay, Minnesola, Jacksonville, L.A. Rams, Seattle, Tennessee, AFCE TBD, NFCS TBD. Away: Chicago, Green Bay, Minnesola, Arizona, Houston, Indianapolis, San Francisco, NFCE TBD.
- 2025 Home: Chicago, Green Bay, Minnesota, Cleveland, Dallas, N.Y. Giants, Pittsburgh, NFCS TBD. Away: Chicago, Green Bay, Minnesota, Baltimore, Cincinnati, Philadelphia, Washington, AFCW TBD, NFCW TBD.



- 2026 Home: Chicago, Green Bay, Minnesola, New England, New Orleans, N.Y. Jets, Tampa Bay, AFCS TBD, NFCE TBD. Away: Chicago, Green Bay, Minnesola, Atlanta, Buffalo, Carolina, Miami, NFCW TBD.
- 2027 Home: Chicago, Green Bay, Minnesota, Arizona, Kansas City, L.A. Chargers, San Francisco, NFCE TBD. Away: Chicago, Green Bay, Minnesota, Denver, Las Vegas, L.A. Rams, Seattle, AFCN TBD, NFCS TBD.
- 2028 Home: Chicago, Green Bay, Minnesota, Houston, Indianapolis, Philadelphia, Washington, AFCE TBD, NFCW TBD. Away: Chicago, Green Bay, Minnesota, Dallas, Jacksonville, N.Y. Giants, Tennessee, NFCS TBD.
- 2029 Home: Chicago, Green Bay, Minnesota, Atlanta, Baltimore, Carolina, Cincinnati, AFCW TBD, NFCW TBD. Away: Chicago, Green Bay, Minnesota, Cleveland, New Orleans, Pittsburgh, Tampa Bay, NFCE TBD.
- 2030 Home: Chicago, Green Bay, Minnesota, Buffalo, L.A. Rams, Miami, Seattle, NFCS TBD. Away: Chicago, Green Bay, Minnesota, Arizona, New England, N.Y. Jets, San Francisco, AFCS TBD, NFCE TBD.

#### **Green Bay Packers**

- 2024 Home: Chicago, Detroit, Minnesota, Arizona, Houston, Indianapolis, San Francisco, AFCE TBD, NFCS TBD. Away: Chicago, Detroit, Minnesota, Jacksonville, L.A. Rams, Seattle, Tennessee, NFCE TBD.
- 2025 Home: Chicago, Detroit, Minnesota, Baltimore, Cincinnati, Philadelphia, Washington, NFCS TBD. Away: Chicago, Detroit, Minnesota, Cleveland, Dallas, N.Y. Giants, Pittsburgh, AFCW TBD, NFCW TBD.
- 2026 Home: Chicago, Detroit, Minnesota, Atlanta, Buffalo, Carolina, Miami, AFCS TBD, NFCE TBD. Away: Chicago, Detroit, Minnesota, New England, New Orleans, N.Y. Jets, Tampa Bay, NFCW TBD.
- 2027 Home: Chicago, Detroit, Minnesota, Denver, Las Vegas, L.A. Rams, Seattle, NFCE TBD. Away: Chicago, Detroit, Minnesota, Arizona, Kansas City, L.A. Chargers, San Francisco, AFCN TBD, NFCS TBD.
- 2028 Home: Chicago, Detroit, Minnesota, Dallas, Jacksonville, N.Y. Giants, Tennessee, AFCE TBD, NFCW TBD. Away: Chicago, Detroit, Minnesota, Houston, Indianapolis, Philadelphia, Washington, NFCS TBD.
- 2029 Home: Chicago, Detroit, Minnesota, Cleveland, New Orleans, Pitts-burgh, Tampa Bay, AFCW TBD, NFCW TBD. Away: Chicago, Detroit, Minnesota, Atlanta, Baltimore, Carolina, Cincinnati, NFCE TBD.
- 2030 Home: Chicago, Detroit, Minnesota, Arizona, New England, N.Y. Jets, San Francisco, NFCS TBD. Away: Chicago, Detroit, Minnesota, Buffa-Io, L.A. Rams, Miami, Seattle, AFCS TBD, NFCE TBD.

#### **Houston Texans**

- 2024 Home: Indianapolis, Jacksonville, Tennessee, Buffalo, Chicago, Deltroit, Miami, AFCN TBD. Away: Indianapolis, Jacksonville, Tennessee, Green Bay, Minnesota, New England, N.Y. Jets, AFCW TBD, NFCF TRD.
- 2025 Home: Indianapolis, Jacksonville, Tennessee, Arizona, Denver, Las Vegas, San Francisco, AFCE TBD, NFCS TBD. Away: Indianapolis, Jacksonville, Tennessee, Kansas City, L.A. Chargers, L.A. Rams, Seattle, AFCN TBD.
- 2026 Home: Indianapolis, Jacksonville, Tennessee, Baltimore, Cincinnati, Dallas, N.Y. Giants, AFCE TBD. Away: Indianapolis, Jacksonville, Tennessee, Cleveland, Philadelphia, Pittsburgh, Washington, AFCW TBD, MECN TBD.
- 2027 Home: Indianapolis, Jacksonville, Tennessee, Atlanta, Carolina, New England, N.Y. Jets, AFCW TBD, NFCW TBD. Away: Indianapolis, Jacksonville, Tennessee, Buffalo, Miami, New Orleans, Tampa Bay, AFCN TRD
- 2028 Home: Indianapolis, Jacksonville, Tennessee, Green Bay, Kansas City, L.A. Chargers, Minnesola, AFCN TBD. Away: Indianapolis, Jacksonville, Tennessee, Chicago, Denver, Detroit, Las Vegas, AFCE TBD, NFCE TBD.
- 2029 Home: Indianapolis, Jacksonville, Tennessee, Cleveland, L.A. Rams, Pittsburgh, Seattle, AFCW TBD. Away: Indianapolis, Jacksonville, Tennessee, Arizona, Baltimore, Cincinnati, San Francisco, AFCE TBD, NFCS TRD.
- 2030 Home: Indianapolis, Jacksonville, Tennessee, Buffalo, Miami, Philadelphia, Washington, AFCN TBD, NFCN TBD. Away: Indianapolis, Jacksonville, Tennessee, Dallas, New England, N.Y. Giants, N.Y. Jets, AFCW TBD.

#### Indianapolis Colts

- 2024 Home: Houston, Jacksonville, Tennessee, Buffalo, Chicago, Detroit, Miami, AFCN TBD. Away: Houston, Jacksonville, Tennessee, Green Bay, Minnesota, New England, N.Y. Jets, AFCW TBD, NFCE TBD.
- 2025 Home: Houston, Jacksonville, Tennessee, Arizona, Denver, Las Vegas, San Francisco, AFCE TBD, NFCS TBD. Away: Houston, Jacksonville, Tennessee, Kansas City, L.A. Chargers, L.A. Rams, Seattle, AFCN TBD.
- 2026 Home: Houston, Jacksonville, Tennessee, Baltimore, Cincinnati, Dallas, N.Y. Giants, AFCE TBD. Away: Houston, Jacksonville, Tennessee, Cleveland, Philadelphia, Pittsburgh, Washington, AFCW TBD, NFCN TBD.
- 2027 Home: Houston, Jacksonville, Tennessee, Atlanta, Carolina, New England, N.Y. Jets, AFCW TBD, NFCW TBD. Away: Houston, Jacksonville, Tennessee, Buffalo, Miami, New Orleans, Tampa Bay, AFCN TBD.
- 2028 Home: Houston, Jacksonville, Tennessee, Green Bay, Kansas City, L.A. Chargers, Minnesota, AFCN TBD. Away: Houston, Jacksonville, Tennessee, Chicago, Denver, Detroit, Las Vegas, AFCE TBD, NFCE TBD.
- 2029 Home: Houston, Jacksonville, Tennessee, Cleveland, L.A. Rams, Pittsburgh, Seattle, AFCW TBD. Away: Houston, Jacksonville, Tennessee, Arizona, Baltimore, Cincinnati, San Francisco, AFCE TBD, NFCS TBD
- 2030 Home: Houston, Jacksonville, Tennessee, Buffalo, Miami, Philadel-phia, Washington, AFCN TBD, NFCN TBD. Away: Houston, Jacksonville, Tennessee, Dallas, New England, N.Y. Giants, N.Y. Jets, AFCW TBD.

#### Jacksonville Jaguars

- 2024 Home: Houston, Indianapolis, Tennessee, Green Bay, Minnesola, New England, N.Y. Jets, AFCN TBD. Away: Houston, Indianapolis, Tennessee, Buffalo, Chicago, Detroit, Mlami, AFCW TBD, NFCE TBD.
- 2025 Home: Houston, Indianapolis, Tennessee, Kansas City, L.A. Chargers, L.A. Rams, Seattle, AFCE TBD, NFCS TBD. Away: Houston, Indianapolis, Tennessee, Arizona, Denver, Las Vegas, San Francisco, AFCN TBD.
- 2026 Home: Houston, Indianapolis, Tennessee, Cleveland, Philadelphia, Pittsburgh, Washington, AFCE TBD. Away: Houston, Indianapolis, Tennessee, Baltimore, Cincinnati, Dallas, N.Y. Giants, AFCW TBD, NFCN TBD.
- 2027 Home: Houston, Indianapolis, Tennessee, Buffalo, Mlami, New Orleans, Tampa Bay, AFCW TBD, NFCW TBD. Away: Houston, Indianapolis, Tennessee, Atlanta, Carolina, New England, N.Y. Jets, AFCN TBD.
- 2028 Home: Houston, Indianapolis, Tennessee, Chicago, Denver, Detroit, Las Vegas, AFCN TBD. Away: Houston, Indianapolis, Tennessee, Green Bay, Kansas City, L.A. Chargers, Minnesota, AFCE TBD, NFCF TBD.
- 2029 Home: Houston, Indianapolis, Tennessee, Arizona, Baltimore, Cincinnati, San Francisco, AFCW TBD. Away: Houston, Indianapolis, Tennessee, Cleveland, L.A. Rams, Pittsburgh, Seattle, AFCE TBD, NFCS TBD.
- 2030 Home: Houston, Indianapolis, Tennessee, Dallas, New England, N.Y. Giants, N.Y. Jets, AFCN TBD, NFCN TBD. Away: Houston, Indianapolis, Tennessee, Buffalo, Miami, Philadelphia, Washington, AFCW TBD.

#### Kansas City Chiefs

- 2024 Home: Denver, Las Vegas, L.A. Chargers, Ballimore, Cincinnati, New Orleans, Tampa Bay, AFCS TBD. Away: Denver, Las Vegas, L.A. Chargers, Atlanta, Carolina, Cleveland, Pittsburgh, AFCE TBD, NFCW TBD.
- 2025 Home: Denver, Las Vegas, L.A. Chargers, Houston, Indianapolis, Philadelphia, Washington, AFCN TBD, NFCN TBD. Away: Denver, Las Vegas, L.A. Chargers, Dallas, Jacksonville, N.Y. Glants, Tennessee, AFCE TBD.
- 2026 Home: Denver, Las Vegas, L.A. Chargers, Arizona, New England, N.Y. Jets, San Francisco, AFCS TBD. Away: Denver, Las Vegas, L.A. Chargers, Buffalo, L.A. Rams, Miami, Seattle, AFCN TBD, NFCS TBD.
- 2027 Home: Denver, Las Vegas, L.A. Chargers, Cleveland, Green Bay, Minnesota, Pittsburgh, AFCE TBD, NFCE TBD. Away: Denver, Las Vegas, L.A. Chargers, Baltimore, Chicago, Cincinnati, Detroit, AFCS TBD.
- 2028 Home: Denver, Las Vegas, L.A. Chargers, Atlanta, Carolina, Jack-sonville, Tennessee, AFCE TBD. Away: Denver, Las Vegas, L.A. Chargers, Houston, Indianapolis, New Orleans, Tampa Bay, AFCN TBD. NECW TBD.



- 2029 Home: Denver, Las Vegas, L.A. Chargers, Buffalo, Dallas, Miami, N.Y. Giants, AFCN TBD. Away: Denver, Las Vegas, L.A. Chargers, New England, N.Y. Jets, Philadelphia, Washington, AFCS TBD, NFCN TBD.
- 2030 Home: Denver, Las Vegas, L.A. Chargers, Baltimore, Cincinnati, L.A. Rams, Seattle, AFCS TBD, NFCS TBD. Away: Denver, Las Vegas, L.A. Chargers, Arizona, Cleveland, Pittsburgh, San Francisco, AFCE TBD.

#### Las Vegas Raiders

- 2024 Home: Denver, Kansas City, L.A. Chargers, Atlanta, Carolina, Cleveland, Pittsburgh, AFCS TBD. Away: Denver, Kansas City, L.A. Chargers, Baltimore, Cincinnati, New Orleans, Tampa Bay, AFCE TBD, NECW TBD.
- 2025 Home: Denver, Kansas City, L.A. Chargers, Dallas, Jacksonville, N.Y. Giants, Tennessee, AFCN TBD, NFCN TBD. Away: Denver, Kansas City, L.A. Chargers, Houston, Indianapolis, Philadelphia, Washington, AFCE TBD.
- 2026 Home: Denver, Kansas City, L.A. Chargers, Buffalo, L.A. Rams, Miami, Seattle, AFCS TBD. Away: Denver, Kansas City, L.A. Chargers, Arizona, New England, N.Y. Jets, San Francisco, AFCN TBD, NFCS TBD.
- 2027 Home: Denver, Kansas City, L.A. Chargers, Baltimore, Chicago, Cincinnati, Detroit, AFCE TBD, NFCE TBD. Away: Denver, Kansas City, L.A. Chargers, Cleveland, Green Bay, Minnesota, Pittsburgh, AFCS TBD.
- 2028 Home: Denver, Kansas City, L.A. Chargers, Houston, Indianapolis, New Orleans, Tampa Bay, AFCE TBD. Away: Denver, Kansas City, L.A. Chargers, Atlanta, Carolina, Jacksonville, Tennessee, AFCN TBD, NFCW TBD.
- 2029 Home: Denver, Kansas City, L.A. Chargers, New England, N.Y. Jets, Philadelphia, Washington, AFCN TBD. Away: Denver, Kansas City, L.A. Chargers, Buffalo, Dallas, Miami, N.Y. Giants, AFCS TBD, NFCN TBD.
- 2030 Home: Denver, Kansas City, L.A. Chargers, Arizona, Cleveland, Pittsburgh, San Francisco, AFCS TBD, NFCS TBD. Away: Denver, Kansas City, L.A. Chargers, Baltimore, Cincinnati, L.A. Rams, Seattle, AFCE TBD.

### Los Angeles Chargers

- 2024 Home: Denver, Kansas City, Las Vegas, Baltimore, Cincinnati, New Orleans, Tampa Bay, AFCS TBD. Away: Denver, Kansas City, Las Vegas, Atlanta, Carolina, Cleveland, Pittsburgh, AFCE TBD, NFCW TBD.
- 2025 Home: Denver, Kansas City, Las Vegas, Houston, Indianapolis, Philadelphia, Washington, AFCN TBD, NFCN TBD. Away: Denver, Kansas City, Las Vegas, Dallas, Jacksonville, N.Y. Giants, Tennessee, AFCE TBD.
- 2026 Home: Denver, Kansas City, Las Vegas, Arizona, New England, N.Y. Jets, San Francisco, AFCS TBD. Away: Denver, Kansas City, Las Vegas, Buffalo, L.A. Rams, Miami, Seattle, AFCN TBD, NFCS TBD.
- 2027 Home: Denver, Kansas City, Las Vegas, Cleveland, Green Bay, Minnesota, Pittsburgh, AFCE TBD, NFCE TBD. Away: Denver, Kansas City, Las Vegas, Baltimore, Chicago, Cincinnati, Detroit, AFCS TBD.
- 2028 Home: Denver, Kansas City, Las Vegas, Atlanta, Carolina, Jack-sonville, Tennessee, AFCE TBD. Away: Denver, Kansas City, Las Vegas, Houston, Indianapolis, New Orleans, Tampa Bay, AFCN TBD, NFCW TBD.
- 2029 Home: Denver, Kansas City, Las Vegas, Buffalo, Dallas, Miami, N.Y. Giants, AFCN TBD. Away: Denver, Kansas City, Las Vegas, New England, N.Y. Jets, Philadelphia, Washington, AFCS TBD, NFCN TBD.
- 2030 Home: Denver, Kansas City, Las Vegas, Baltimore, Cincinnati, L.A. Rams, Seattle, AFCS TBD, NFCS TBD. Away: Denver, Kansas City, Las Vegas, Arizona, Cleveland, Pittsburgh, San Francisco, AFCE TBD.

#### Los Angeles Rams

- 2024 Home: Arizona, San Francisco, Seattle, Buffalo, Green Bay, Miami, Minnesota, AFCW TBD, NFCE TBD. Away: Arizona, San Francisco, Seattle, Chicago, Detroit, New England, N.Y. Jets, NFCS TBD.
- 2025 Home: Arizona, San Francisco, Seattle, Houston, Indianapolis, New Orleans, Tampa Bay, NFCN TBD. Away: Arizona, San Francisco, Seattle, Atlanta, Carolina, Jacksonville, Tennessee, AFCN TBD, NFCE TBD.
- 2026 Home: Arizona, San Francisco, Seattle, Dallas, Kansas City, L.A. Chargers, N.Y. Giants, AFCE TBD, NFCN TBD. Away: Arizona, San Francisco, Seattle, Denver, Las Vegas, Philadelphia, Washington, NFCS TBD.

- 2027 Home: Arizona, San Francisco, Seattle, Baltimore, Chicago, Cincinnati, Detroit, NFCS TBD. Away: Arizona, San Francisco, Seattle, Cleveland, Pittsburgh, Green Bay, Minnesota, AFCS TBD, NFCE TBD.
- 2028 Home: Arizona, San Francisco, Seattle, Atlanta, Carolina, New Engalnd, N.Y. Jets, AFCW TBD, NFCE TBD. Away: Arizona, San Francisco, Seattle, Buffalo, Miami, New Orleans, Tampa Bay, NFCN TBD.
- 2029 Home: Arizona, San Francisco, Seattle, Jacksonville, Philadelphia, Tennessee, Washington, AFCN TBD, NFCS TBD. Away: Arizona, San Francisco, Seattle, Dallas, Houston, Indianapolis, N.Y. Giants, NFCN TBD.
- 2030 Home: Arizona, San Francisco, Seattle, Denver, Green Bay, Las Vegas, Minnesota, NFCE TBD. Away: Arizona, San Francisco, Seattle, Chicago, Detroit, Kansas City, L.A. Chargers, AFCE TBD, NFCS TBD.

#### Miami Dolphins

- 2024 Home: Buffalo, New England, N.Y. Jets, Arizona, Jacksonville, San Francisco, Tennessee, AFCW TBD. Away: Buffalo, New England, N.Y. Jets, Houston, Indianapolis, L.A. Rams, Seattle, AFCN TBD, NFCN TBD.
- 2025 Home: Buffalo, New England, N.Y. Jets, Baltimore, Cincinnati, New Orleans, Tampa Bay, AFCW TBD, NFCE TBD. Away: Buffalo, New England, N.Y. Jets, Atlanta, Carolina, Cleveland, Pittsburgh, AFCS TBD.
- 2026 Home: Buffalo, New England, N.Y. Jets, Chicago, Detroit, Kansas City, L.A. Chargers, AFCN TBD. Away: Buffalo, New England, N.Y. Jets, Denver, Green Bay, Las Vegas, Minnesota, AFCS TBD, NFCW TBD.
- 2027 Home: Buffalo, New England, N.Y. Jets, Houston, Indianapolis, Philadelphia, Washington, AFCN TBD, NFCS TBD. Away: Buffalo, New England, N.Y. Jets, Dallas, Jacksonville, N.Y. Giants, Tennessee, AFCW TBD.
- 2028 Home: Buffalo, New England, N.Y. Jets, Cleveland, L.A. Rams, Pitts-burgh, Seattlle, AFCS TBD. Away: Buffalo, New England, N.Y. Jets, Arizona, Baltimore, Cincinnati, San Francisco, AFCW TBD, NFCN TBD.
- 2029 Home: Buffalo, New England, N.Y. Jets, Allanta, Carolina, Denver, Las Vegas, AFCS TBD. Away: Buffalo, New England, N.Y. Jets, Kansas City, L.A. Chargers, New Orleans, Tampa Bay, AFCN TBD, NECF TBD
- 2030 Home: Buffalo, New England, N.Y. Jels, Green Bay, Jacksonville, Minnesota, Tennessee, AFCW TBD, NFCW TBD. Away: Buffalo, New England, N.Y. Jels, Chicago, Detroit, Houston, Indianapolis, AFCN TBD.

#### Minnesota Vikings

- 2024 Home: Chicago, Detroit, Green Bay, Arizona, Houston, Indianapolis, San Francisco, AFCE TBD, NFCS TBD. Away: Chicago, Detroit, Green Bay, Jacksonville, L.A. Rams, Seattle, Tennessee, NFCE TBD.
- 2025 Home: Chicago, Detroit, Green Bay, Baltimore, Cincinnati, Philadelphia, Washington, NFCS TBD. Away: Chicago, Detroit, Green Bay, Cleveland, Dallas, N.Y. Giants, Pittsburgh, AFCW TBD, NFCW TBD.
- 2026 Home: Chicago, Detroit, Green Bay, Atlanta, Buffalo, Carolina, Miami, AFCS TBD, NFCE TBD. Away: Chicago, Detroit, Green Bay, New England, New Orleans, N.Y. Jets, Tampa Bay, NFCW TBD.
- 2027 Home: Chicago, Detroit, Green Bay, Denver, Las Vegas, L.A. Rams, Seattle, NFCE TBD. Away: Chicago, Detroit, Green Bay, Arizona, Kansas City, L.A. Chargers, San Francisco, AFCN TBD, NFCS TBD.
- 2028 Home: Chicago, Detroit, Green Bay, Dallas, Jacksonville, N.Y. Giants, Tennessee, AFCE TBD, NFCW TBD. Away: Chicago, Detroit, Green Bay, Houston, Indianapolis, Philadelphia, Washinqton, NFCS TBD.
- 2029 Home: Chicago, Detroit, Green Bay, Cleveland, New Orleans, Pitts-burgh, Tampa Bay, AFCW TBD, NFCW TBD. Away: Chicago, Detroit, Green Bay, Atlanta, Baltimore, Carolina, Cincinnati, NFCE TBD.
- 2030 Home: Chicago, Detroit, Green Bay, Arizona, New England, N.Y. Jels, San Francisco, NFCS TBD. Away: Chicago, Detroit, Green Bay, Buffalo, L.A. Rams, Miami, Seattle, AFCS TBD, NFCE TBD.

### New England Patriots

- 2024 Home: Buffalo, Miami, N.Y. Jets, Houston, Indianapolis, L.A. Rams, Seattle, AFCW TBD. Away: Buffalo, Miami, N.Y. Jets, Arizona, Jacksonville, San Francisco, Tennessee, AFCN TBD, NFCN TBD.
- 2025 Home: Buffalo, Miami, N.Y. Jets, Atlanta, Carolina, Cleveland, Pittsburgh, AFCW TBD, NFCE TBD. Away: Buffalo, Miami, N.Y. Jets, Baltimore, Cincinnati, New Orleans, Tampa Bay, AFCS TBD.
- 2026 Home: Buffalo, Miami, N.Y. Jets, Denver, Green Bay, Las Vegas, Minnesota, AFCN TBD. Away: Buffalo, Miami, N.Y. Jets, Chicago, Detroit, Kansas City, L.A. Chargers, AFCS TBD, NFCW TBD.



- 2027 Home: Buffalo, Miami, N.Y. Jets, Dallas, Jacksonville, N.Y. Giants, Tennessee, AFCN TBD, NFCS TBD. Away: Buffalo, Miami, N.Y. Jets, Houston, Indianapolis, Philadelphia, Washington, AFCW TBD.
- 2028 Home: Buffalo, Miami, N.Y. Jets, Arizona, Baltimore, Cincinnati, San Francisco, AFCS TBD. Away: Buffalo, Miami, N.Y. Jets, Cleveland, L.A. Rams, Pittsburgh, Seattle, AFCW TBD, NFCN TBD.
- 2029 Home: Buffalo, Miami, N.Y. Jets, Kansas City, L.A. Chargers, New Orleans, Tampa Bay, AFCS TBD. Away: Buffalo, Miami, N.Y. Jets, Atlanta, Carolina, Denver, Las Vegas, AFCN TBD, NFCE TBD.
- 2030 Home: Buffalo, Miami, N.Y. Jets, Chicago, Detroit, Houston, Indianapolis, AFCW TBD, NFCW TBD. Away: Buffalo, Miami, N.Y. Jets, Green Bay, Jacksonville, Minnesola, Tennessee, AFCN TBD.

#### **New Orleans Saints**

- 2024 Home: Atlanta, Carolina, Tampa Bay, Denver, Las Vegas, Philadel-phia, Washington, AFCN TBD, NFCW TBD. Away: Atlanta, Carolina, Tampa Bay, Dallas, Kansas City, L.A. Chargers, N.Y. Giants, NFCN TBD.
- 2025 Home: Atlanta, Carolina, Tampa Bay, Arizona, New England, N.Y. Jets, San Francisco, NFCE TBD. Away: Atlanta, Carolina, Tampa Bay, Buffalo, L.A. Rams, Miami, Seattle, AFCS TBD, NFCN TBD.
- 2026 Home: Atlanta, Carolina, Tampa Bay, Cleveland, Green Bay, Minnesota, Pittsburgh, AFCW TBD, NFCW TBD. Away: Atlanta, Carolina, Tampa Bay, Baltimore, Chicago, Cincinnati, Detroit, NFCE TBD.
- 2027 Home: Atlanta, Carolina, Tampa Bay, Dallas, Houston, Indianapolis, N.Y. Giants, NFCN TBD. Away: Atlanta, Carolina, Tampa Bay, Jacksonville, Philadelphia, Tennessee, Washington, AFCE TBD, NFCW TBD.
- 2028 Home: Atlanta, Carolina, Tampa Bay, Kansas City, L.A. Chargers, L.A. Rams, Seattle, AFCN TBD, NFCN TBD. Away: Atlanta, Carolina, Tampa Bay, Arizona, Denver, Las Vegas, San Francisco, NFCE TBD.
- 2029 Home: Atlanta, Carolina, Tampa Bay, Buffalo, Chicago, Detroit, Miami, AFCS TBD, NFCE TBD. Away: Atlanta, Carolina, Tampa Bay, Green Bay, Minnesota, New England, N.Y. Jets, NFCW TBD.
- 2030 Home: Atlanta, Carolina, Tampa Bay, Baltimore, Cincinnati, Philadelphia, Washington, NFCW TBD. Away: Atlanta, Carolina, Tampa Bay, Cleveland, Dallas, N.Y. Giants, Pittsburgh, AFCW TBD, NFCN TBD.

#### New York Giants

- 2024 Home: Dallas, Philadelphia, Washington, Baltimore, Cincinnati, New Orleans, Tampa Bay, AFCS TBD, NFCN TBD. Away: Dallas, Philadelphia, Washington, Atlanta, Carolina, Cleveland, Pittsburgh, NFCW TBD.
- 2025 Home: Dallas, Philadelphia, Washington, Green Bay, Kansas City, L.A. Chargers, Minnesota, NFCW TBD. Away: Dallas, Philadelphia, Washington, Chicago, Denver, Detroit, Las Vegas, AFCE TBD, NFCS TBD.
- 2026 Home: Dallas, Philadelphia, Washington, Arizona, Jacksonville, San Francisco, Tennessee, AFCN TBD, NFCS TBD. Away: Dallas, Philadelphia, Washington, Houston, Indianapolis, L.A. Rams, Seattle, NFCN TBD.
- 2027 Home: Dallas, Philadelphia, Washington, Atlanta, Buffalo, Carolina, Miami, NFCW TBD. Away: Dallas, Philadelphia, Washington, New England, New Orleans, N.Y. Jets, Tampa Bay, AFCW TBD, NFCN TBD.
- 2028 Home: Dallas, Philadelphia, Washington, Chicago, Cleveland, Detroit, Pittsburgh, AFCS TBD, NFCS TBD. Away: Dallas, Philadelphia, Washington, Baltimore, Cincinnati, Green Bay, Minnesota, NFCW TBD.
- 2029 Home: Dallas, Philadelphia, Washington, Denver, Las Vegas, L.A. Rams, Seattle, AFCE TBD, NFCN TBD. Away: Dallas, Philadelphia, Washington, Arizona, Kansas City, L.A. Chargers, San Francisco, NFCS TBD.
- 2030 Home: Dallas, Philadelphia, Washington, Houston, Indianapolis, New Orleans, Tampa Bay, NFCN TBD. Away: Dallas, Philadelphia, Washington, Atlanta, Carolina, Jacksonville, Tennessee, AFCN TBD, NFCW TBD.

#### New York Jets

- 2024 Home: Buffalo, Miami, New England, Houston, Indianapolis, L.A. Rams, Seattle, AFCW TBD. Away: Buffalo, Miami, New England, Arizona, Jacksonville, San Francisco, Tennessee, AFCN TBD, NFCN TBD.
- 2025 Home: Buffalo, Miami, New England, Atlanta, Carolina, Cleveland, Pittsburgh, AFCW TBD, NFCE TBD. Away: Buffalo, Miami, New England, Baltimore, Cincinnati, New Orleans, Tampa Bay, AFCS TBD.

- 2026 Home: Buffalo, Miami, New England, Denver, Green Bay, Las Vegas, Minnesota, AFCN TBD. Away: Buffalo, Miami, New England, Chicago, Detroit, Kansas City, L.A. Chargers, AFCS TBD, NFCW TBD.
- 2027 Home: Buffalo, Miami, New England, Dallas, Jacksonville, N.Y. Giants, Tennessee, AFCN TBD, NFCS TBD. Away: Buffalo, Miami, New England, Houston, Indianapolis, Philadelphia, Washington, AFCW TBD.
- 2028 Home: Buffalo, Miami, New England, Arizona, Baltimore, Cincinnati, San Francisco, AFCS TBD. Away: Buffalo, Miami, New England, Cleveland, L.A. Rams, Pittsburgh, Seattle, AFCW TBD, NFCN TBD.
- 2029 Home: Buffalo, Miami, New England, Kansas City, L.A. Chargers, New Orleans, Tampa Bay, AFCS TBD. Away: Buffalo, Miami, New England, Atlanta, Carolina, Denver, Las Vegas, AFCN TBD, NFCE TBD.
- 2030 Home: Buffalo, Miami, New England, Chicago, Detroit, Houston, Indianapolis, AFCW TBD, NFCW TBD. Away: Buffalo, Miami, New England, Green Bay, Jacksonville, Minnesota, Tennessee, AFCN TBD.

#### Philadelphia Eagles

- 2024 Home: Dallas, N.Y. Giants, Washington, Atlanta, Carolina, Cleveland, Pittsburgh, AFCS TBD, NFCN TBD. Away: Dallas, N.Y. Giants, Washington, Baltimore, Cincinnati, New Orleans, Tampa Bay, NFCW TBD.
- 2025 Home: Dallas, N.Y. Giants, Washington, Chicago, Denver, Detroit, Las Vegas, NFCW TBD. Away: Dallas, N.Y. Giants, Washington, Green Bay, Kansas City, L.A. Chargers, Minnesota, AFCE TBD, NFCS TBD.
- 2026 Home: Dallas, N.Y. Giants, Washington, Houston, Indianapolis, L.A. Rams, Seattle, AFCN TBD, NFCS TBD. Away: Dallas, N.Y. Giants, Washington, Arizona. Jacksonville. San Francisco. Tennessee. NFCN TBD.
- 2027 Home: Dallas, N.Y. Giants, Washington, New England, New Orleans, N.Y. Jets, Tampa Bay, NFCW TBD. Away: Dallas, N.Y. Giants, Washington, Atlanta, Buffalo, Carolina, Miami, AFCW TBD, NFCN TBD.
- 2028 Home: Dallas, N.Y. Giants, Washington, Baltimore, Cincinnati, Green Bay, Minnesota, AFCS TBD, NFCS TBD. Away: Dallas, N.Y. Giants, Washington, Chicago, Cleveland, Detroit, Pittsburgh, NFCW TBD.
- 2029 Home: Dallas, N.Y. Giants, Washington, Arizona, Kansas City, L.A. Chargers, San Francisco, AFCE TBD, NFCN TBD. Away: Dallas, N.Y. Giants, Washington, Denver, Las Vegas, L.A. Rams, Seattle, NFCS TBD.
- 2030 Home: Dallas, N.Y. Giants, Washington, Atlanta, Carolina, Jack-sonville, Tennessee, NFCN TBD. Away: Dallas, N.Y. Giants, Washington, Houston, Indianapolis, New Orleans, Tampa Bay, AFCN TBD, NFCW TBD.

### Pittsburgh Steelers

- 2024 Home: Baltimore, Cincinnati, Cleveland, Dallas, Kansas City, L.A. Chargers, N.Y. Giants, AFCE TBD. Away: Baltimore, Cincinnati, Cleveland, Denver, Las Vegas, Philadelphia, Washington, AFCS TBD, NFCS TBD.
- 2025 Home: Baltimore, Cincinnati, Cleveland, Buffalo, Green Bay, Miami, Minnesota, AFCS TBD, NFCW TBD. Away: Baltimore, Cincinnati, Cleveland, Chicago, Detroit, New England, N.Y. Jets, AFCW TBD.
- 2026 Home: Baltimore, Cincinnati, Cleveland, Atlanta, Carolina, Houston, Indianapolis, AFCW TBD. Away: Baltimore, Cincinnati, Cleveland, Jacksonville, New Orleans, Tampa Bay, Tennessee, AFCE TBD, NFCE TBD.
- 2027 Home: Baltimore, Cincinnati, Cleveland, Denver, Las Vegas, L.A. Rams, Seattle, AFCS TBD, NFCN TBD. Away: Baltimore, Cincinnati, Cleveland, Arizona, Kansas City, L.A. Chargers, San Francisco, AFCE TBD.
- 2028 Home: Baltimore, Cincinnati, Cleveland, New England, N.Y. Jets, Philadelphia, Washington, AFCW TBD. Away: Baltimore, Cincinnati, Cleveland, Buffalo, Dallas, Miami, N.Y. Giants, AFCS TBD, NFCS TBD.
- 2029 Home: Baltimore, Cincinnati, Cleveland, Chicago, Detroit, Jacksonville, Tennessee, AFCE TBD. Away: Baltimore, Cincinnati, Cleveland, Green Bay, Houston, Indianapolis, Minnesota, AFCW TBD, NFCW TBD.
- 2030 Home: Baltimore, Cincinnati, Cleveland, Kansas City, L.A. Chargers, New Orleans, Tampa Bay, AFCE TBD, NFCE TBD. Away: Baltimore, Cincinnati, Cleveland, Atlanta, Carolina, Denver, Las Vegas, AFCS TBD.



#### San Francisco 49ers

- 2024 Home: Arizona, L.A. Rams, Seattle, Chicago, Detroit, New England, N.Y. Jets, AFCW TBD, NFCE TBD. Away: Arizona, L.A. Rams, Seattle, Buffalo, Green Bay, Miami, Minnesota, NFCS TBD.
- 2025 Home: Arizona, L.A. Rams, Seattle, Atlanta, Carolina, Jacksonville, Tennessee, NFCN TBD. Away: Arizona, L.A. Rams, Seattle, Houston, Indianapolis, New Orleans, Tampa Bay, AFCN TBD, NFCE TBD.
- 2026 Home: Arizona, L.A. Rams, Seattle, Denver, Las Vegas, Philadelphia, Washington, AFCE TBD, NFCN TBD. Away: Arizona, L.A. Rams, Seattle, Dallas, Kansas City, L.A. Chargers, N.Y. Giants, NFCS TBD.
- 2027 Home: Arizona, L.A. Rams, Seattle, Cleveland, Green Bay, Minnesota, Pittsburgh, NFCS TBD. Away: Arizona, L.A. Rams, Seattle, Baltimore, Chicago, Cincinnati, Detroit, AFCS TBD, NFCE TBD.
- 2028 Home: Arizona, L.A. Rams, Seattle, Buffalo, Miami, New Orleans, Tampa Bay, AFCW TBD, NFCE TBD. Away: Arizona, L.A. Rams, Seattle, Atlanta, Carolina, New England, N.Y. Jets, NFCN TBD.
- 2029 Home: Arizona, L.A. Rams, Seattle, Dallas, Houston, Indianapolis, N.Y. Giants, AFCN TBD, NFCS TBD. Away: Arizona, L.A. Rams, Seattle, Jacksonville, Philadelphia, Tennessee, Washington, NFCN TBD.
- 2030 Home: Arizona, L.A. Rams, Seattle, Chicago, Detroit, Kansas City, L.A. Chargers, NFCE TBD. Away: Arizona, L.A. Rams, Seattle, Denver, Green Bay, Las Vegas, Minnesota, AFCE TBD, NFCS TBD.

#### Seattle Seahawks

- 2024 Home: Arizona, L.A. Rams, San Francisco, Buffalo, Green Bay, Miami, Minnesota, AFCW TBD, NFCE TBD. Away: Arizona, L.A. Rams, San Francisco, Chicago, Detroit, New England, N.Y. Jets, NFCS TBD.
- 2025 Home: Arizona, L.A. Rams, San Francisco, Houston, Indianapolis, New Orleans, Tampa Bay, NFCN TBD. Away: Arizona, L.A. Rams, San Francisco, Atlanta, Carolina, Jacksonville, Tennessee, AFCN TBD. NFCE TBD.
- 2026 Home: Arizona, L.A. Rams, San Francisco, Dallas, Kansas City, L.A. Chargers, N.Y. Giants, AFCE TBD, NFCN TBD. Away: Arizona, L.A. Rams, San Francisco, Denver, Las Vegas, Philadelphia, Washington, NFCS TBD.
- 2027 Home: Arizona, L.A. Rams, San Francisco, Baltimore, Chicago, Cinclinnati, Detroit, NFCS TBD. Away: Arizona, L.A. Rams, San Francisco, Cleveland, Green Bay, Minnesota, Pittsburgh, AFCS TBD, NFCE TBD.
- 2028 Home: Arizona, L.A. Rams, San Francisco, Atlanta, Carolina, New England, N.Y. Jets, AFCW TBD, NFCE TBD. Away: Arizona, L.A. Rams, San Francisco, Bulfalo, Miami, New Orleans, Tampa Bay, NFCN TBD
- 2029 Home: Arizona, L.A. Rams, San Francisco, Jacksonville, Philadelphia, Tennessee, Washington, AFCN TBD, NFCS TBD. Away: Arizona, L.A. Rams, San Francisco, Dallas, Houston, Indianapolis, N.Y. Giants, NFCN TBD.
- 2030 Home: Arizona, L.A. Rams, San Francisco, Denver, Green Bay, Las Vegas, Minnesola, NFCE TBD. Away: Arizona, L.A. Rams, San Francisco, Chicago, Detroit, Kansas City, L.A. Chargers, AFCE TBD, NFCS TBD.

### Tampa Bay Buccaneers

- 2024 Home: Atlanta, Carolina, New Orleans, Denver, Las Vegas, Philadelphia, Washington, AFCN TBD, NFCW TBD. Away: Atlanta, Carolina, New Orleans, Dallas, Kansas City, L.A. Chargers, N.Y. Giants, NFCN TBD.
- 2025 Home: Atlanta, Carolina, New Orleans, Arizona, New England, N.Y. Jets, San Francisco, NFCE TBD. Away: Atlanta, Carolina, New Orleans, Buffalo, L.A. Rams, Miami, Seattle, AFCS TBD, NFCN TBD.
- 2026 Home: Atlanta, Carolina, New Orleans, Cleveland, Green Bay, Minnesota, Pittsburgh, AFCW TBD, NFCW TBD. Away: Atlanta, Carolina, New Orleans, Baltimore, Chicago, Cincinnati, Detroit, NFCE TBD.
- 2027 Home: Atlanta, Carolina, New Orleans, Dallas, Houston, Indianapolis, N.Y. Giants, NFCN TBD. Away: Atlanta, Carolina, New Orleans, Jacksonville, Philadelphia, Tennessee, Washington, AFCE TBD, NFCW TBD.
- 2028 Home: Atlanta, Carolina, New Orleans, Kansas City, L.A. Chargers, L.A. Rams, Seattle, AFCN TBD, NFCN TBD. Away: Atlanta, Carolina, New Orleans, Arizona, Denver, Las Vegas, San Francisco, NFCE TBD.

- 2029 Home: Atlanta, Carolina, New Orleans, Buffalo, Chicago, Detroit, Miami, AFCS TBD, NFCE TBD. Away: Atlanta, Carolina, New Orleans, Green Bay, Minnesota, New England, N.Y. Jets, NFCW TBD.
- 2030 Home: Atlanta, Carolina, New Orleans, Baltimore, Cincinnati, Philadel-phia, Washington, NFCW TBD. Away: Atlanta, Carolina, New Orleans, Cleveland, Dallas, N.Y. Giants, Pittsburgh, AFCW TBD, NFCN TBD.

#### Tennessee Titans

- 2024 Home: Houston, Indianapolis, Jacksonville, Green Bay, Minnesota, New England, N.Y. Jets, AFCN TBD. Away: Houston, Indianapolis, Jacksonville, Buffalo, Chicago, Detroit, Miami, AFCW TBD, NFCE TBD.
- 2025 Home: Houston, Indianapolis, Jacksonville, Kansas City, L.A. Chargers, L.A. Rams, Seattle, AFCE TBD, NFCS TBD. Away: Houston, Indianapolis, Jacksonville, Arizona, Denver, Las Vegas, San Francisco, AFCN TBD.
- 2026 Home: Houston, Indianapolis, Jacksonville, Cleveland, Philadelphia, Pittsburgh, Washington, AFCE TBD. Away: Houston, Indianapolis, Jacksonville, Baltimore, Cincinnati, Dallas, N.Y. Giants, AFCW TBD, NFCN TBD
- 2027 Home: Houston, Indianapolis, Jacksonville, Buffalo, Miami, New Orleans, Tampa Bay, AFCW TBD, NFCW TBD. Away: Houston, Indianapolis, Jacksonville, Atlanta, Carolina, New England, N.Y. Jets, AFCN TBD.
- 2028 Home: Houston, Indianapolis, Jacksonville, Chicago, Denver, Detroit, Las Vegas, AFCN TBD. Away: Houston, Indianapolis, Jacksonville, Green Bay, Kansas City, L.A. Chargers, Minnesota, AFCE TBD, NFCF TBD
- 2029 Home: Houston, Indianapolis, Jacksonville, Arizona, Baltimore, Cincinnati, San Francisco, AFCW TBD. Away: Houston, Indianapolis, Jacksonville,
- Cleveland, L.A. Rams, Pittsburgh, Seattle, AFCE TBD, NFCS TBD.
  2030 Home: Houston, Indianapolis, Jacksonville, Dallas, New England, N.Y.
  Giants, N.Y. Jets, AFCN TBD, NFCN TBD. Away: Houston, Indianapolis, Jacksonville, Buffalo, Miami, Philadelphia, Washinqton, AFCW TBD.

### Washington Commanders

- 2024 Home: Dallas, N.Y. Giants, Philadelphia, Atlanta, Carolina, Cleveland, Pittsburgh, AFCS TBD, NFCN TBD. Away: Dallas, N.Y. Giants, Philadelphia, Baltimore, Cincinnati, New Orleans, Tampa Bay, NFCW TBD.
- 2025 Home: Dallas, N.Y. Giants, Philadelphia, Chicago, Denver, Detroit, Las Vegas, NFCW TBD. Away: Dallas, N.Y. Giants, Philadelphia, Green Bay, Kansas City, L.A. Chargers, Minnesota, AFCE TBD, NFCS TBD.
- 2026 Home: Dallas, N.Y. Giants, Philadelphia, Houston, Indianapolis, L.A. Rams, Seattle, AFCN TBD, NFCS TBD. Away: Dallas, N.Y. Giants, Philadelphia, Arizona, Jacksonville, San Francisco, Tennessee, NFCN TBD.
- 2027 Home: Dallas, N.Y. Giants, Philadelphia, New England, New Orleans, N.Y. Jets, Tampa Bay, NFCW TBD. Away: Dallas, N.Y. Giants, Philadelphia. Atlanta. Buffalo. Carolina. Miami. AFCW TBD. NFCN TBD.
- 2028 Home: Dallas, N.Y. Giants, Philadelphia, Baltimore, Cincinnati, Green Bay, Minnesota, AFCS TBD, NFCS TBD. Away: Dallas, N.Y. Giants, Philadelphia, Chicago, Cleveland, Detroit, Pittsburgh, NFCW TBD.
- 2029 Home: Dallas, N.Y. Giants, Philadelphia, Arizona, Kansas City, L.A. Chargers, San Francisco, AFCE TBD, NFCN TBD. Away: Dallas, N.Y. Giants, Philadelphia, Denver, Las Vegas, L.A. Rams, Seattle, NFCS TBD.
- 2030 Home: Dallas, N.Y. Giants, Philadelphia, Atlanta, Carolina, Jack-sonville, Tennessee, NFCN TBD. Away: Dallas, N.Y. Giants, Philadelphia, Houston, Indianapolis, New Orleans, Tampa Bay, AFCN TBD, NFCW TBD.





#### JUNE

June 1 Deadline for Prior Club to send "June 1 Tender" to its unsigned Restricted Free Agents who received a Qualifying Offer for a Right of First Refusal Only in order for such player to be subject to the CBA's "June 15 Tender" provision.

June 2 For any player removed from the Club's roster or whose contract is assigned via waivers or trade on or after June 2, any unamortized Signing Bonus amounts for future years will be included fully in Team Salary at the start of the 2024 Leaque Year.

June 15 Deadline for Club to withdraw higher Qualifying Offer to Restricted Free Agents and still retain exclusive negotiating rights by substituting lower "June 15 Tender" of one-year contract at 110 percent of the player's prioryear Paragraph 5 Salary (with all other terms of his prior-year contract carried forward unchanged).

Late June Rookie Readiness Program to be held at individual Clubs.

#### JULY

July 17+ At 4:00 p.m., New York time, deadline for any Club that designated a Franchise Player to sign such player to a multiyear contract or extension. After this date, the player may sign only a one-year contract with his Prior Club for the 2023 season, and such contract cannot be extended until after the Club's last regular season game (+ — date adjusted to July 17 because July 15 occurs on a weekend in 2023).

Beginning on July 17+, or on the first day any Club begins its training camp, whichever is earlier, and concluding at 4:00 p.m., New York time, on the day of the roster reduction to 53 players, players in the Reserve List categories of Drafted: Unsigned, Exclusive Rights, First Refusal Rights, Unrestricted Free Agents with an individually negotiated Right of First Refusal, Franchise, and Transition will not count against the overall 90-player limit (+ — date adjusted to July 17 because July 15 occurs on a weekend in 2023).

Mid-July Clubs are permitted to open preseason training camp for Rookies (defined as a player who has never signed a Player Contract with an NFL Club in a prior League Year) beginning seven days prior to the Club's mandatory reporting date for Veteran players. A Club's preseason training camp will be deemed to have officially opened on the designated reporting date for all Rookies.

Clubs may require First-Year Players (defined as a player who signed a Player Contract with any NFL Club in a prior League Year, but who does not have a pension-credited season) to report on the designated reporting date for all Rookies, or at any time thereafter, including, but not limited to, the designated reporting date for Veteran quarterbacks and injured players, or the designated reporting date for all other Veteran players.

Mid-July Veteran quarterbacks and "injured players" (as defined in CBA Article 21, Section 6) may be required to report to the Club's preseason training camp no earlier than five days immediately prior to the mandatory reporting

date for all other Veteran players, provided the Club has already opened (or simultaneously opens) its official preseason training camp for all Rookies.

Beginning on the date that the first training camp opens for Rookies through the last business day prior to the Super Bowl, all tryouts and visits will be reported to Clubs on the Personnel Notice.

July 24+ At 4:00 p.m., New York time, Signing Period ends for Transition Players with outstanding tenders. After this date and until 4:00 p.m., New York time, on the Tuesday following the 10th weekend of the regular season, Prior Club has exclusive negotiating rights (+ — date adjusted to July 24 because July 22 occurs on a weekend in 2023).

At 4:00 p.m., New York time, on July 22 (or the first scheduled day of the first NFL training camp [July 19 in 2023], whichever is later) signing period ends for Unrestricted Free Agents to whom a "UFA Tender" was made by Prior Club. After this date and until 4:00 p.m., New York time, on the Tuesday following the 10th weekend of the regular season, Prior Club has exclusive negotiating rights.

#### **AUGUST**

- Aug. 1 Deadline for all Clubs to conduct physical examinations pursuant to CBA Article 45, Section 2(c) to determine a player's eligibility for the 2023 IP Benefit.
- Aug. 3 NFL/Hall of Fame Game, Cleveland Browns vs. New York Jets (Tom Benson Stadium; Canton, Ohio).
- Aug. 3-6 Hall of Fame Weekend (Canton, Ohio).
- Aug. 8 If a Drafted Rookie has not signed with his Club by this date, he cannot be traded to any other Club in 2023 and may sign a Player Contract only with the drafting Club until the day of the Draft in the 2024 Leaque Year.
- Aug. 10-13 First Preseason Weekend.
- Aug. 12-16 Each Club has until five days prior to its second preseason game to provide any tendered but unsigned Exclusive Rights Player or Restricted Free Agent with written notice of the Club's intent to place the player on the Exempt List if the player fails to report at least the day before the Club's second preseason game. Such notice must also be sent to the NFLPA.

Once such notice has been provided, the Club must place the player on the Exempt List. While on the Exempt List, the player will not be entitled to compensation for up to three regular-season games, depending upon the date the player reports to the Club.

Any such player who fails to report prior to the deadline will be ineligible to play or receive compensation for at least three games (preseason or regular season) from the time that he reports.

- Aug. 24-27 Final Preseason Weekend.
- Aug. 29 Prior to 4:00 p.m., New York time, Clubs must reduce rosters to a maximum of 53 players on the Active/Inactive List.





- Aug. 29 Simultaneously with the roster reduction to 53 players, Clubs that have players in the categories of Active/Physically Unable to Perform or Active/Non-Football Injury or Illness must select one of the following options: Place player on Reserve/Physically Unable to Perform or Reserve/Non-Football Injury or Illness, whichever is applicable; terminate or request waivers with the designation of Failed Physical or Non-Football Injury or Illness, whichever is applicable; request waivers; terminate contract; trade contract; or continue to count the player on the Active List. Players who are on the Reserve List or Exempt List and are not counting against the 90-player limit will begin to count against the 90-player limit.
- Aug. 30 Claiming period for players placed on waivers at the roster reduction expires at 12:00 noon, New York time.

Upon receipt of the subsequent Personnel Notice, Clubs may establish a Practice Squad of 16 players. Clubs participating in the International Player Pathway Program may sign one additional international player to a Practice Player Contract. No Club, including the player's Prior Club, will be permitted to sign a player to a Practice Player Contract until all Clubs have received simultaneous notification via the above Personnel Notice that such player's prior NFL Player Contract has been terminated via the waiver system.

Beginning at 4:00 p.m., New York time, any player on Reserve/Injured, Reserve/Non-Football Injury or Illness, or Practice Squad/Injured during the regular season or postseason, may be designated for return later in the season, subject to the applicable procedures.

#### **SEPTEMBER**

- Sept. 3 Final day of preseason training camp for all Clubs, as defined in CBA Article 23, Section 10.
- Sept. 4-9 In accordance with the Personnel (Injury) Report Policy, each Club is required to file a Practice Report with the NFL Communications department by 4:00 p.m., New York time, (or as soon as possible after the completion of practice) every Thursday, Friday and Saturday for a regular-season Monday game; Monday, Tuesday and Wednesday for a Thursday game; Tuesday, Wednesday and Thursday for a Friday game; Tuesday, Wednesday and Thursday for a Saturday game; and Wednesday, Thursday and Friday for a Sunday game. Each Club must also file a weekly regular-season Game Status Report with the NFL Communications department by 4:00 p.m., New York time (or as soon as possible after the completion of practice) on Wednesday for a Thursday game, Thursday for a Friday game, Friday for a Sunday game, Saturday for a Monday game, and Thursday for a Saturday game. An update must be reported if there is any change in a player's condition after the initial Game Status Report is filed.
- Sept. 6 At 4:00 p.m., New York time, deadline for all NFL Player Contracts, Practice Player Contracts, tender offers, and miscellaneous amounts to fit within each Club's 2023 Salary Cap, in anticipation of the midnight expiration of the Top 51 Rule.
- Sept. 7 At 12:00 a.m., New York time, the Top 51 Rule expires for all NFL Clubs.

- Sept. 7, 10-11 First week of regular-season games.
- Sept. 8, 11-12 Beginning on these dates, any player with at least four previous pension-credited seasons who is released from his Club's Active List or Inactive List (or from his Club's Reserve/Injured List if placement occurred after the Club's first regular-season game) is entitled to claim Termination Pay after the end of the regular season, subject to the terms and conditions of CBA Article 30.

#### **OCTOBER**

- Oct. 2-3 Beginning on the day after a Club's fourth regularseason game (including any bye week), it is permitted to begin practicing players on Reserve/Physically Unable to Perform and Reserve/Non-Football Injury or Illness (if the player failed his preseason physical due to a nonfootball injury or illness) for a period not to exceed 21 days. Players may be activated during the 21-day practice period, or prior to 4:00 p.m., New York time, on the day after the conclusion of the 21-day period.
- Oct. 15 Deadline for any player claiming the 2023 Injury Protection benefit to file a grievance.
- Oct. 17-18 Fall League Meeting (InterContinental New York Barclay; New York, N.Y.).
- Oct. 31 All trading ends for 2023 at 4:00 p.m., New York time.

#### **NOVEMBER**

- Nov. 1 Players with at least four previous pension-credited seasons are subject to the waiver system for the remainder of the regular season and postseason.
- Nov. 6 Any increase in a player's 2023 Salary from a renegotiation or extension that is received by the Management Council after 4:00 p.m., New York time, on this day, will be treated as Signing Bonus, and prorated over the entire term of the Player Contract, including 2023.
- Nov. 14 At 4:00 p.m., New York time, signing period ends for Franchise Players eligible to receive Offer Sheets.

Prior to 4:00 p.m., New York time, deadline for Clubs to sign their unsigned Franchise and Transition Players, including Franchise Players eligible to receive Offer Sheets until this date. If still unsigned after this date, such players are prohibited from playing in NFL in 2023.

Prior to 4:00 p.m., New York time, deadline for Clubs to sign their Unrestricted Free Agents to whom the "UFA Tender" was made. If still unsigned after this date, such players are prohibited from playing in NFL in 2023.

Prior to 4:00 p.m., New York time, deadline for Clubs to sign their Restricted Free Agents, including those to whom the "June 1 Tender" was made. If such players remain unsigned after this date, they are prohibited from playing in NFL in 2023.

- Nov. 29, Deadline at 4:00 p.m., New York time, on the last
- Dec. 2-3 business day prior to a Club's Week 13 game for reinstatement of players in Reserve List categories of Retired, Did Not Report, and Exclusive Rights, and of players who were placed on Reserve/Left Squad in a previous season.





#### **DECEMBER**

- Dec. 12 NFL Management Council Labor Seminar (The Las Colinas Resort; Irving, Texas).
- Dec. 12-13 Special League Meeting/Front Office Accelerator (The Las Colinas Resort; Irving, Texas).
- Dec. 15 Deadline for all Clubs to submit their individual lists of players who received, or filed a grievance for, the Basic or Extended Injury Protection Benefit for 2023 season.

#### **JANUARY**

- Jan. 6-7 Final week of regular-season games.
- Jan. 8 During the period beginning the Monday following the final regular-season weekend through the conclusion of the final postseason game, assignments of player contracts will be deferred until the first business day after the Super Bowl. Terminations of player contracts will occur at the expiration of the claiming period.

A Club participating in playoffs may sign players whose contracts have been terminated to its Active/Inactive List, Practice Squad (if applicable), or Reserve/Future List. A Club whose season has concluded may sign such players to its Reserve/Future List only.

Clubs may begin signing free-agent players for 2024.

College Football Playoff National Championship Game (NRG Stadium; Houston, Texas).

Earliest permissible date for Clubs to renegotiate or extend the Rookie Contract of a Drafted Rookie who was selected in any round of the 2021 College Draft or any Undrafted Rookie who signed in 2022. Any permissible renegotiated or extended Player Contract will not be considered a Rookie Contract and will not be subject to the rules that limit Rookie Contracts.

Clubs may exercise fifth-year options for players selected in the first round of the 2021 Draft.

Prior to 4:00 p.m., New York time, Clubs must provide the Management Council with written notice, signed by the individual Club's owner, indicating the amount, if any, of the Club's 2023 League Year Salary Cap Room to be credited to the Club's 2024 Team Salary.

- Jan. 10 Beginning at 4:00 p.m., New York time, on the Wednesday following the final regular-season weekend, rosters are frozen for Clubs participating in the postseason with limited exceptions.
- Jan. 13-15 Super Wild Card Weekend.
- Jan. 15 Deadline for college players who are underclassmen to apply for Special Eligibility. A list of underclassmen who have been approved for entry into the 2024 College Draft will be sent to Clubs on Jan. 19.
- Jan. 20-21 Divisional Playoff Games.
- Jan. 28 AFC & NFC Championship Games.
- Jan. 31 Deadline for any player claiming the Extended Injury Protection Benefit for the 2024 season based on a 2022

injury or 2023 Club-authorized offseason surgery to notify his former Club in writing.

#### **FEBRUARY**

- Feb. 1 Deadline for non-playoff Clubs to submit their individual lists of Physician-Certified 2023 Basic Injury Protection Benefit Candidates to the Management Council.
- Feb. 1-4\* Pro Bowl Games (tentative dates; site TBD).
- Feb. 11 Super Bowl LVIII (Allegiant Stadium; Las Vegas, Nev.).
- Feb. 12 Waiver system begins for 2024. With certain exceptions, a 24-hour claiming period will be in effect through the entire year; however, waiver requests made on Friday and Saturday of each week will expire at 4:00 p.m., New York time, on the following Monday. Players with at least four previous pension-credited seasons whom a Club desires to terminate are not subject to the waiver system until the day after the trading deadline.

Beginning the first business day after the Super Bowl through the opening of the first training camp for Rookies in 2024, Clubs must report all tryouts and visits to the League office; however, such transactions will not be reported to other Clubs.

- Feb. 15 Deadline for playoff Clubs to submit their individual lists of Physician-Certified 2023 Basic Injury Protection Benefit Candidates to the Management Council.
- Feb. 20 Beginning this date through at 4:00 p.m., New York time on March 5, Clubs may designate Franchise or Transition Players.
- Feb. 27- NFL Scouting Combine
- March 4 (Lucas Oil Stadium; Indianapolis, Ind.).

#### MARCH

March 5 Prior to 4:00 p.m., New York time, deadline for Clubs to designate Franchise or Transition Players.

College Pro Days Begin. Workouts of a school's Pro Day-eligible players during the days leading up to Pro Day activities are prohibited. Private dinners, meetings, interviews are permitted.

- March 5- Draft-Eligible Facility Visits Begin. Clubs are permitted
- April 17 30 non-local players for physical exams/visits; no onfield workouts.
- March 5- Video or telephone interviews with draft-eligible players
  April 24 begin. Clubs are permitted three video or telephone
  interviews per player, no longer than one hour in length.
- March 6 Deadline for Clubs whose final game of the 2023 regular season is Saturday, Jan. 6 (60 days after final regularseason game), to conduct physical examinations pursuant to CBA Article 45, Section 7(a) for players claiming the Extended Injury Protection Benefit for 2024.
- March 7 Deadline for Clubs whose final game of the 2023 regular season is Sunday, Jan. 7 (60 days after final regular-season game), to conduct physical examinations pursuant to CBA Article 45, Section 7(a) for players claiming the Extended Injury Protection Benefit for 2024.

-



March 11-13 Negotiation Period. During the period beginning at 12:00 noon, New York time, on March 11 and ending at 3:59:59 p.m., New York time, on March 13, Clubs are permitted to contact, and enter into contract negotiations with, the certified agents of players who will become Unrestricted Free Agents upon the expiration of their 2023 Player Contracts at 4:00 p.m., New York time, on March 13.

During the above two-day negotiating period, a prospective UFA who is not represented by an NFLPA Certified Contract Advisor ("Unrepresented Player") is permitted to communicate directly with a new Club's front-office officials (excluding the Head Coach and other members of the Club's coaching staff) regarding contract negotiations. The Club is responsible for confirming the player's status as an Unrepresented Player.

No prospective Unrestricted Free Agent is permitted to execute a contract with a new Club until 4:00 p.m., New York time, on March 13.

March 13 End/Start of League Year. Deadline at 3:59:59 p.m., New York Time, for Clubs to exercise individually negotiated options for 2024 on all players who have option clauses in their 2023 contracts, subject to any earlier deadline specified in a player's contract.

Prior to 4:00 p.m., New York time, Clubs must submit Qualifying Offers to their Restricted Free Agents with expiring contracts to retain a Right of First Refusal/Compensation.

Prior to 4:00 p.m., New York time, Clubs must submit a Minimum Salary Tender to retain exclusive negotiating rights to their players with expiring 2023 contracts who have fewer than three Accrued Seasons of free agency credit.

Top 51 Rule is in effect. All Clubs must be under the 2024 Salary Cap prior to 4:00 p.m., New York time.

All 2023 NFL player contracts will expire at 4:00 p.m., New York time.

The 2024 League Year and Free Agency signing period begin at 4:00 p.m., New York time.

The first day of the 2024 League Year will end at 11:59:59 p.m., New York time, on March 13. Clubs will receive a Personnel Notice that will include all transactions submitted to the League office during the period between 4:00 p.m., New York time, and 11:59:59 p.m., New York time, on March 13.

Trading period for 2024. Trading begins at  $4:00\ p.m.$ , New York time, after expiration of all 2023 contracts.

Commencing at 4:00 p.m., New York time, Clubs may designate up to two Player Contracts that, if terminated on or prior to June 1, 2024, and if not renegotiated after Jan. 7, 2024, shall be treated as if terminated on June 2, subject to the further requirements of CBA Article 13, Section 6(b)(ii)(1).

March 21 Deadline for all Clubs to submit their individual lists of Physician-Certified Candidates for the 2024 Extended Injury Protection Benefit.

March 24-27 Annual League Meeting (Ritz-Carlton Orlando, Grande Lakes; Orlando, Fla.).

March 31 Deadline for Clubs to meet 2024 funding requirements for guaranteed or deferred compensation in NFL Player Contracts and contracts for non-player Club employees.

#### APRIL

April 1 Clubs that hired a new Head Coach after the end of the 2023 regular season may begin offseason workout programs.

April 15 Clubs with returning Head Coaches may begin offseason workout programs.

April 17 Deadline for Clubs to time, test, visit, interview or conduct a physical examination with a draft-eligible player at its Club facility.

April 19 Deadline for Restricted Free Agents to sign Offer Sheets.

April 24 Deadline for Prior Club to exercise Right of First Refusal to Restricted Free Agents who signed offer sheets.

Deadline for Clubs to time, test, visit, interview (including video and phone calls), or conduct a physical examination with a draft-eligible player at any location.

April 25-27 Annual Selection Meeting/NFL Draft (Detroit, Mich.).

April 29 Deadline for Prior Club to send "April 29 Tender" to its unsigned Unrestricted Free Agents. If the player has not signed a Player Contract with a Club by July 22 or the first scheduled day of the first NFL training camp, whichever is later, he may negotiate or sign a Player Contract from that date until the Tuesday following the 10th weekend of the regular season, at 4:00 p.m., New York time, only with his Prior Club.

#### MAY

May 2 Deadline for Clubs to exercise Fifth-Year Option for players selected in the first round of the 2021 Draft.

May 3-6 or Clubs may elect to hold their one three-day rookie mini-May 10-13 from Friday through Sunday or Saturday through Monday on one of the two weekends following the Draft.

May 13 Rookie Football Development Programs begin.

May 16-19\* NFLPA Rookie Premiere (TBD).

May 20-22 Spring League Meeting/Coach Accelerator (Loews Vanderbilt Hotel; Nashville, Tenn.).

May 31 Deadline for all Clubs to conduct physical examinations pursuant to CBA Article 45, Section 7(c) for players claiming Extended Injury Protection Benefit for 2024 season.

\*Tentative dates



DAVANTE ADAMS, Las Vegas, needs 100 receptions to become the third player ever to accomplish the feat in four-or-more consecutive seasons, joining Antonio Brown (six, 2013-18) and Marvin Harrison (four, 1999-2002). Stefon Diggs can also accomplish the feat in '23.

Needs 1,350 receiving yards to become the third player ever to reach the mark in four-or-more consecutive seasons, joining Julio Jones (six from 2014-19) and Marvin Harrison (four from 1999-2002). *Justin Jefferson can also accomplish the feat in '23*.

Needs 1,500 receiving yards to become the first player ever to reach the mark in three consecutive seasons. *Justin Jefferson can also* accomplish the feat in '23.

Needs 100 receptions, 1,000 receiving yards and 10 touchdown receptions to join Marvin Harrison (1999-2002) as the only players ever to reach those marks in four consecutive seasons.

JOSH ALLEN, Buffalo, needs 35 touchdown passes to become the first player ever with at least 35 in four consecutive seasons. *Patrick Mahomes can also accomplish the feat in '23*. Allen also:

Needs 4,000 passing yards and 30 touchdown passes to become the second player ever to reach those marks in four consecutive seasons, joining Drew Brees (nine from 2008-16). Patrick Mahomes can also accomplish the feat in '23.

Needs 29 combined passing and rushing touchdowns to surpass Patrick Mahomes (204 combined touchdowns) for the most by a player in his first six seasons in NFL history. Allen has 176 combined passing and rushing touchdowns (138 passing, 38 rushing).

Needs six rushing touchdowns to become the first quarterback ever with at least six in each of his first six seasons, and surpass Steve Young (43) for the second-most rushing touchdowns by a quarterback in NFL history. Only Cam Newton (75) has more.

MARK ANDREWS, Baltimore, needs 1,243 receiving yards to surpass Rob Gronkowski (5,555) for the most ever by a tight end in his first six seasons. Andrews has 4,313 receiving yards in his first five seasons. Andrews also:

Needs six touchdown receptions to become the fourth tight end ever with at least 40 in his first six seasons, joining Rob Gronkowski (65), Jimmy Graham (53) and Antonio Gates (51). Andrews has 34 touchdown receptions in his first five seasons.

Needs 50 receptions, 700 receiving yards and five touchdown receptions to become the fourth tight end in NFL history to reach those marks in five-or-more consecutive seasons, joining Antonio Gates (eight from 2004-11), Tony Gonzalez (six from 1999-2004) and Travis Kelce (six from 2017-22, active streak).

NICK BOSA, San Francisco, can become the fourth player since 1982 to lead the NFL in sacks in consecutive seasons, joining Mark Gastineau (1983-84), T.J. Watt (2020-21) and Reggie White (1987-88). Bosa led the league with 18.5 sacks in 2022. Bosa also:

Can become the third player since 1982 with at least 15 sacks in three of his first five NFL seasons, joining J.J. Watt and Reggie White. Bosa had 18.5 in 2022 and 15.5 in 2021.

Can join Reggie White (1986-88) as the only players since 1982 with at least 15 sacks in three consecutive NFL seasons. *Myles Garrett can also accomplish the feat in '23*.

A.J. BROWN, Philadelphia, needs 50 receptions, 850 receiving yards and five touchdown receptions to become the fifth player ever to reach those marks in each of his first five seasons, joining Gary Clark, A.J. Green, T.Y. Hilton and Randy Moss. Brown also:

Needs three games with at least 150 receiving yards to tie Jerry Rice (10 games) for the second-most such games ever by a player in his first five seasons. Only Lance Alworth (12 games) has more. Brown has seven such games in four seasons.

JOE BURROW, Cincinnati, needs 4,000 passing yards and 30 touchdown passes to join Dan Marino as the only players ever to reach those marks in three of their first four seasons. *Justin Herbert can also accomplish the feat in '23*. Burrow also:

Needs 33 touchdown passes to surpass Patrick Mahomes (114) for the second-most ever by a player in his first four seasons. Only Dan Marino (142) has more.

Needs one game with at least 400 passing yards to surpass Patrick Mahomes (five) and Matthew Stafford (five) for the second-most such games ever by a player in his first four seasons. Only Dan Marino (seven) has more. Burrow has four such games in his first three seasons.

DEREK CARR, New Orleans, needs 4,778 passing yards to become the third player ever with 40,000 passing yards in his first 10 seasons, joining Matt Ryan (41,796) and Peyton Manning (41,626). Carr has 35,222 passing yards in nine seasons. Carr also:

Needs 3,000 passing yards to become the third player ever to reach the mark in each of his first 10 seasons, joining Peyton Manning and Russell Wilson.

Needs 299 completions to join Matt Ryan (3,630) as the only players ever with at least 3,500 in their first 10 seasons. Carr has 3,201 career completions.

**JA:MARR CHASE**, Cincinnati, needs 80 receptions and 1,000 receiving yards to become the fourth player ever to reach those marks in each of his first three seasons, joining Odell Beckham Jr., Justin Jefferson and Michael Thomas. Chase also:

Needs three games with at least 125 receiving yards to become the fourth player ever with 10 such games in his first three seasons, joining Justin Jefferson (14), Odell Beckham Jr. (13) and Randy Moss (12). Chase has seven such games in his first two seasons.

**NICK CHUBB**, Cleveland, needs 950 rushing yards and eight rushing touchdowns to become the third player ever to reach those marks in each of his first six seasons, joining Adrian Peterson and LaDainian Tomlinson.

BRANDIN COOKS, Dallas, needs 1,000 receiving yards to become the first player ever to record at least 1,000 in a season for five different franchises.

AMARI COOPER, Cleveland, needs five touchdown receptions to become the fourth player ever to reach the mark in each of his first nine seasons, joining Marques Colston, Marvin Harrison and Don Hutson.

KIRK COUSINS, Minnesota, needs 25 touchdown passes to become the fifth player ever to reach the mark in nine consecutive seasons, joining Peyton Manning (13), Drew Brees (11), Philip Rivers (11) and Tom Brady (10).

STEFON DIGGS, Buffalo, needs 100 receptions to become the third player ever to reach the mark in four consecutive seasons, joining Antonio Brown (six from 2013-18) and Marvin Harrison (four from 1999-2002). Davante Adams can also accomplish the feat in 23. Diggs also:

Needs 100 receptions and 10 touchdown receptions to become the fourth player ever to reach those marks in three consecutive seasons, joining Marvin Harrison (four from 1999-2002), Davante Adams (three from 2020-22, active streak) and Antonio Brown (three from 2014-16).

Needs 97 receptions to become the fourth player ever with 800 receptions in his first nine seasons, joining Marvin Harrison (845), Antonio Brown (837) and Torry Holt (805).



# AARON DONALD, Los Angeles Rams, needs 10 tackles for loss to become the first player since 2008 to reach the mark in each of his first 10 seasons, Donald also:

Needs 13 tackles for loss to surpass J.J. Watt (172) for the most by a player in his first 10 seasons since 2008.

AUSTIN EKELER, Los Angeles Chargers, needs 1,500 scrimmage yards and 15 scrimmage touchdowns to become the fifth player ever to reach those marks in three consecutive seasons, joining LaDainian Tomlinson (six from 2002-07), Shaun Alexander (five from 2001-05), Terrell Davis (three from 1996-98) and Jerry Rice (three from 1993-95). Ekeler also:

Needs 15 scrimmage touchdowns to join Priest Holmes as the only undrafted players in the common-draft era to reach that mark in three career seasons.

Needs 1,500 scrimmage yards to join Arian Foster as the only undrafted players in the common-draft era to reach that mark in four career seasons.

Needs six scrimmage touchdowns to surpass Arian Foster (68) for the second-most by an undrafted running back in the common-draft era. Only Priest Holmes (94) has more. Ekeler has 63 career touchdowns.

Needs five touchdown receptions to become the first running back ever to reach the mark in four career seasons. *Christian McCaffrey can also accomplish the feat in '23*.

Needs 100 receptions to join Christian McCaffrey as the only running backs ever to record 100 in multiple seasons.

MIKE EVANS, Tampa Bay, needs 1,000 receiving yards to join Jerry Rice (11 from 1986-96) as the only players ever with 1,000 in 10 consecutive seasons. Evans also:

Needs 60 receptions to become the first player ever to reach the mark in each of his first 10 seasons.

JUSTIN FIELDS, Chicago, needs 437 rushing yards to become the third quarterback ever with 2,000 in his first three seasons, joining Lamar Jackson (2,906) and Cam Newton (2,032). Fields also:

Needs 1,000 rushing yards to join Lamar Jackson (2019-20) as the only quarterbacks ever with 1,000 rushing yards in multiple seasons.

Needs one game with at least 100 rushing yards to surpass Russell Wilson (four) for the third-most such games by a QB in the Super Bowl era. Only Lamar Jackson (12) and Michael Vick (10) have more.

**SAUCE GARDNER**, New York Jets, needs 20 passes defensed to become the third player since 2000 to reach the mark in each of his first two seasons, joining Marcus Peters and Marcus Trufant.

MYLES GARRETT, Cleveland, needs 10 sacks to become the fourth player since 1982 with 10 in six of his first seven NFL seasons, joining Von Miller, DeMarcus Ware and Reggie White. Garrett also:

Needs 10.5 sacks in his first 16 games to become the fourth player since 1982 with 85 in his first 100 NFL games, joining Reggie White (105), J.J. Watt (87.5) and DeMarcus Ware (85). Garrett has 74.5 sacks in 84 career games.

JARED GOFF, Detroit, needs to begin his season with 79 pass attempts without an interception to surpass Aaron Rodgers (402) for the longest streak ever of consecutive pass attempts without an interception. Goff finished the 2022 regular season with 324 consecutive pass attempts without an interception.

**DERRICK HENRY**, Tennessee, needs 10 rushing touchdowns to become the third player in NFL history to reach the mark in six consecutive seasons, joining LaDainian Tomlinson (nine) and Adrian Peterson (seven). Henry also:

Needs one game with 200 rushing yards to surpass Adrian Peterson (six) and O.J. Simpson (six) for the most such games all-time.

### WHAT TO LOOK FOR IN 2023

Needs 1,500 rushing yards to become the fifth player in NFL history to reach the mark in four career seasons, joining Barry Sanders (five), Eric Dickerson (four), Edgerrin James (four) and Walter Payton (four).

JUSTIN HERBERT, Los Angeles Chargers, needs 4,000 passing yards to become the first player ever to accomplish the feat in each of his first four seasons. Herbert also:

Needs 2,330 passing yards to surpass Peyton Manning (16,418) for the most ever by a player in his first four seasons. Herbert has 14,089 passing yards in his first three seasons.

Needs 243 passing yards in his first game to surpass Matthew Stafford (14,331) for the second-most ever by a player in his first 50 career games. Only Patrick Mahomes (15,370) has more.

Needs 77 completions to surpass Ryan Tannehill (1,392) for the most ever by a player in his first four seasons. Herbert has 1,316 completions in his first three seasons.

Needs 30 touchdown passes to join Dan Marino as the only players ever to reach the mark in three of their first four seasons.

Needs 21 touchdown passes to surpass Patrick Mahomes (114) for the second-most ever by a player in his first four seasons. Only Dan Marino (142) has more. Herbert has 94 touchdown passes in his first three seasons.

Needs five games with 300 passing yards to surpass Patrick Mahomes (26) and Kurt Warner (26) for the most ever by a player in his first four seasons. Herbert has 22 in his first three seasons.

TEE HIGGINS, Cincinnati, needs 65 receptions, 900 receiving yards and six touchdown receptions to become the third player ever to reach those marks in each of his first four seasons, joining A.J. Green and Randy Moss.

TYREEK HILL, Miami, needs six touchdown receptions to become the fifth player ever to reach the mark in each of his first eight seasons, joining Larry Fitzgerald, Marvin Harrison, Don Hutson and Randy Moss. Hill also:

Needs 110 receptions to become the third player ever to reach the mark in three consecutive seasons, joining Antonio Brown (three from 2013-15) and Wes Welker (three from 2007-09).

Needs one game with 10 receptions and 150 receiving yards to tie Antonio Brown (10), Andre Johnson (10), Julio Jones (10) and Jerry Rice (10) for the most ever. Hill has nine such games in his career.

AIDAN HUTCHINSON, Detroit, needs 5.5 sacks to become the first player since 1982, when the individual sack became an official statistic, to reach 15 career sacks and three career interceptions in his first two seasons.

**DEANDRE HOPKINS** needs 97 receptions to become the second player ever with 950 in his first 11 seasons, joining Marvin Harrison (1,022). Hopkins has 853 receptions in his first 10 seasons.

JALEN HURTS, Philadelphia, needs 10 rushing touchdowns to join Cam Newton as the only quarterbacks ever with 10 in three career seasons. Hurts also:

Needs four rushing touchdowns to become the third quarterback ever with 30 in his first four seasons, joining Cam Newton (33) and Josh Allen (31). Hurts has 26 rushing touchdowns in three seasons.

Needs three rushing touchdowns in his first five games to surpass Cam Newton (28) for the most ever by a quarterback in his first 50 career games.

Needs three games with at least two rushing touchdowns to surpass Cam Newton (10) for the most ever by a quarterback. Hurts has eight such career games.



LAMAR JACKSON, Baltimore, needs 563 rushing yards to become the third quarterback ever with 5,000 career, joining Michael Vick (6,109) and Cam Newton (5,628). Jackson enters 2023 with 4,437 career rushing yards. Russell Wilson (4,966) can also join that group in 23. Jackson also:

Needs 500 rushing yards to become the first quarterback ever with to reach the mark in each of his first six seasons, and the fourth quarterback to do it in six career seasons, joining Cam Newton (seven), Randall Cunningham (six) and Michael Vick (six).

Needs eight games with 50 rushing yards to surpass Michael Vick (54) for the most such games ever by quarterback. Jackson enters the season with 47 in his career.

**JOSH JACOBS**, Las Vegas, needs 1,200 scrimmage yards and seven touchdowns to become the fifth player ever to reach those marks in each of his first five seasons, joining Ezekiel Elliott, Randy Moss, LaDainian Tomlinson and Ricky Watters.

**JUSTIN JEFFERSON**, Minnesota, needs 688 receiving yards to surpass Michael Thomas (5,512) for the most ever by a player in his first four seasons. Jefferson has 4,825 in his first three years. Jefferson also:

Needs 1,250 receiving yards to become the first player ever to accomplish the feat in each of his first four seasons.

Needs 1,500 receiving yards to become the third player ever to reach the mark in three consecutive seasons. *Davante Adams can also accomplish the feat in '23.* 

Needs 175 receiving yards in his first two games to tie Lance Alworth (52 games) as the fastest player ever to reach 5,000 career.

Needs 76 receptions to become the third player ever with at least 400 in his first four seasons, joining Michael Thomas (470) and Jarvis Landry (400).

Needs 85 receptions to join Michael Thomas as the only players ever to accomplish the feat in each of their first four seasons. Jefferson has 324 receptions in his first three years.

Needs 105 receptions to become the fifth player ever to reach the mark in three consecutive seasons, joining Antonio Brown (four from 2013-16), Larry Fitzgerald (three from 2015-17), Jerry Rice (three from 1994-96) and Wes Welker (three from 2007-09). Tyreek Hill can also accomplish the feat in 23.

Needs 125 receptions to become the third player ever to reach the mark in consecutive seasons, joining Antonio Brown (2014-15) and Michael Thomas (2018-19).

Needs seven touchdown receptions to become the fourth player in NFL history to reach that mark in each of his first four seasons, joining Joey Galloway, Bob Hayes and Randy Moss.

Needs six games with 100 receiving yards to tie Randy Moss (30) for the most ever by a player in his first five seasons (Jefferson is entering his fourth year in the NFL). Jefferson already holds the record (24) for the most such games by a player over his first four years.

Needs three games with 150 receiving yards to surpass Lance Alworth (10) for the most ever by a player in his first four seasons. Jefferson has eight such games in his first three seasons.

**DIONTAE JOHNSON**, Pittsburgh, needs 85 receptions to become the fourth player ever to reach the mark in four of his first five seasons, joining Jimmy Graham (four), Brandon Marshall (four) and Michael Thomas (four). Johnson also:

Needs 110 receptions to become the third player ever to reach 450 career in his first five seasons, joining Michael Thomas (510) and Jarvis Landry (481).

Needs seven games with at least five receptions to become the fourth player ever with 50 such games in his first five seasons, joining Jarvis Landry (58), Michael Thomas (56) and Cooper Kupp (52).

CAMERON JORDAN, New Orleans, needs seven sacks to become the fourth player since 1982 to record at least seven in 12 consecutive NFL seasons, joining Reggie White (14 from 1985-98), Chris Doleman (13 from 1987-99) and John Randle (12 from 1991-2002).

ALVIN KAMARA, New Orleans, needs 54 receptions to surpass Roger Craig (483) for the most ever by a running back in his first seven seasons. Kamara has 430 in six seasons. Christian McCaffrey (442) can also surpass Craig this season. Kamara also:

Needs 22 receptions in his first 12 games to surpass Roger Craig (451) for the most ever by a running back in his first 100 games. Christian McCaffrey (442 in 75 games) can also surpass Craig this year.

Needs 594 receiving yards in his first 12 games to surpass Marshall Faulk (4,346) for the most ever by a running back in his first 100 games. Christian McCaffrey (3,756 in 75 games) can also surpass Craig this year.

Needs three touchdown receptions and one rushing touchdown to become the third player ever with 50 career rushing touchdowns and 25 career touchdown receptions, joining Marshall Faulk and Lenny Moore. Christian McCaffrey can also accomplish the feat in '23.

TRAVIS KELCE, Kansas City, needs 1,498 receiving yards to surpass Antonio Gates (11,841) for the third most by a tight end in NFL history. Only Tony Gonzalez (15,127), and Jason Witten (13,046) have more. Kelce has 10,344 career receiving yards. Kelce also:

Needs two receptions to surpass Shannon Sharpe (815) for the fourth-most by a tight end in NFL history. Only Tony Gonzalez (1,325), Jason Witten (1,228) and Antonio Gates (955) have more. Kelce has 814 career receptions.

Needs 90 receptions to become the third player ever to reach the mark in six consecutive seasons, joining Antonio Brown (six from 2013-18) and Torry Holt (six from 2002-07).

Needs 80 receptions to become the fourth player ever to reach the mark in eight consecutive seasons, joining Torry Holt (eight from 2000-07), Marvin Harrison (eight from 1999-06) and Jerry Rice (eight from

Needs five touchdown receptions to become the fourth tight end ever to reach the mark in seven consecutive seasons, joining Antonio Gates (nine from 2004-12), Tony Gonzalez (eight from 2006-13) and Greg Olsen (eight from 2008-15). Also, with five touchdown receptions, kelce would become the third tight end ever to reach the mark in nine career seasons, joining Tony Gonzalez (14) and Antonio Gates (12).

Needs six touchdown receptions to surpass Jason Witten (74) for the fifth-most by a tight end in NFL history. Only Antonio Gates (116), Tony Gonzalez (111), Rob Gronkowski (92) and Jimmy Graham (85) have more. Kelce has 69 career touchdown receptions.

Needs nine touchdown receptions to become the third tight end ever to reach the mark in four consecutive seasons, joining Antonio Gates (four from 2004-07) and Jimmy Graham (four from 2011-14).

Needs 10 touchdown receptions to become the fourth tight end ever to reach the mark in four career seasons, joining Rob Gronkowski (five), Antonio Gates (four) and Jimmy Graham (four).

**GEORGE KITTLE**, San Francisco, needs 55 receptions and 746 receiving yards to become the fourth tight end ever to reach 450 receptions and 6,000 receiving yards within his first seven seasons, joining Antonio Gates, Jimmy Graham and Travis Kelce. Kittle has 395 receptions for 5,254 yards in his first six years. Kittle also:

Can become the fifth tight end ever to reach 6,000 receiving yards within his first seven career seasons, joining Travis Kelce (6,465), Jimmy Graham (6,280), Antonio Gates (6,223) and Rob Gronkowski (6,095). Kittle has 5,254 career receiving yards in six years.

Can become the fourth tight end ever to reach 500 receiving yards in each of his first seven seasons, joining Rob Gronkowski (first 11 seasons), Ozzie Newsome (eight) and Keith Jackson (seven).



Can become the second tight end ever to reach 150 receiving yards in five career games, joining Shannon Sharpe (six). *Kittle and Travis Kelce each have four such games*.

CEEDEE LAMB, Dallas, needs 70 receptions to become the fourth player ever to reach the mark in each of his first four seasons, joining Alvin Kamara, Jarvis Landry and Michael Thomas. *Justin Jefferson can also accomplish the feat in '23*. Lamb also:

Needs 90 receptions to become the third player ever to reach 350 within his first four seasons, joining Michael Thomas (470) and Jarvis Landry (400). Lamb has 260 receptions in his first three seasons. *Justin Jefferson can also accomplish the feat in '23*.

TREVOR LAWRENCE, Jacksonville, needs 317 completions to surpass Andrew Luck (1,062) for the second-most ever by a player in his first three seasons. Only Justin Herbert (1,316) has more. Lawrence has 746 completions in his first two seasons. Lawrence also:

Needs 350 completions to join Justin Herbert as the only players ever to reach the mark in each of their first three seasons.

PATRICK MAHOMES, Kansas City, needs 5,202 passing yards to surpass Peyton Manning (29,442) for the most ever by a player in his first seven seasons. Mahomes has 24,241 passing yards in his first six years. Mahomes also:

Needs 5,000 passing yards to become the second player ever to reach the mark in three career seasons, joining Drew Brees (five).

Needs 4,500 passing yards to become the third player ever to reach the mark in four consecutive seasons, joining Drew Brees (seven from 2010-16) and Matt Ryan (five from 2012-16).

Needs 4,000 passing yards to join Peyton Manning as the only players ever to reach the mark in six of their first seven seasons.

Needs 40 touchdown passes to become the third player ever to reach the mark in three career seasons, joining Tom Brady (three) and Aaron Rodgers (three).

Needs  $^3$ 5 touchdown passes to become the first player to reach the mark in four straight seasons, and become the third player ever to do so in five career seasons, joining Tom Brady (six) and Aaron Rodgers (six). Josh Allen can also accomplish the feat for the fourth-straight season.

Needs 29 touchdown passes to surpass Dan Marino (220) for the most ever by a player in his first seven seasons. Mahomes has 192 touchdown passes in his first six seasons.

Needs one game with four touchdown passes to surpass Dan Marino (16) for the most ever by a player in his first seven seasons. Mahomes has 16 such games in his first six seasons.

Needs two games with 400 passing yards to surpass Dan Marino (10 games) for the most ever by a player in his first seven seasons. Mahomes has nine such games in his first six seasons.

CHRISTIAN MCCAFFREY, San Francisco, can become the fourth running back ever with four career seasons with 1,000 rushing yards and 500 receiving yards, joining Marshall Faulk (five), Tiki Barber (four) and Thurman Thomas (four). McCaffrey accomplished the feat in 2018, 2019 and 2022. McCaffrey also:

Needs 80 receptions to join Marshall Faulk as the only running backs in NFL history with five such career seasons. *McCaffrey and Alvin Kamara each have reached 80 in four career seasons*.

Needs 42 receptions to surpass Roger Craig (483) for the most by a running back in his first seven seasons. McCaffrey has 442 career.

Needs 244 receiving yards to become the third running back to reach 4,000 within his first seven seasons, joining Marshall Faulk (4,682) and Roger Craig (4,241). McCaffrey has 3,756 career.

Needs five touchdown receptions to become the first running back to reach the mark in four seasons during a career. McCaffrey, Austin

Ekeler and Alvin Kamara each have three career seasons with five-ormore touchdown receptions.

TERRY MCLAURIN, Washington, needs 50 receptions and 900 receiving yards to become the fourth player ever to reach those marks in each of his first five seasons, joining Mike Evans, A.J. Green and Randy Moss.

DK METCALF, Seattle, needs 900 receiving yards and five touchdown receptions to become the third player ever to reach those marks in each of his first five seasons, joining A.J. Green and Randy Moss

VON MILLER, Buffalo, needs eight sacks to become the third player since 2000 with at least eight sacks in 11 seasons, joining Julius Peppers and Terrell Suggs.

KYLER MURRAY, Arizona, needs 296 rushing yards and two rushing touchdowns to become the third quarterback ever to reach 2,500 rushing yards and 25 rushing touchdowns within his first five seasons, joining Josh Allen and Cam Newton. Murray has 2,204 rushing yards and 23 rushing touchdowns in his first four years. Murray also:

Needs 796 rushing yards to become the fourth quarterback ever to reach 3,000 within his first five seasons, joining Lamar Jackson (4,437), Cam Newton (3,207) and Josh Allen (3,087).

CHRIS OLAVE, New Orleans, needs 13 games with 50 receiving yards to become the third player ever with 25 such games within his first two seasons, joining Justin Jefferson (26) and Michael Thomas (26). Olave had 12 such games in his rookie season.

FOYESADE OLUOKUN, Jacksonville, can become the first player since 2000 to lead the league in tackles in three consecutive seasons.

MICAH PARSONS, Dallas, needs 13 sacks to become the second player since 1982 to reach the mark in each of his first three NFL seasons, joining Reggie White.

DAK PRESCOTT, Dallas, needs 57 passing yards within his first three games to become the second player ever to reach 25,000 passing and 1,500 rushing yards within his first 100 games, joining Aaron Rodgers. Prescott has 24,943 passing yards and 1,642 rushing yards in 97 career games. Prescott also:

Needs six rushing touchdowns to become the fourth quarterback ever with six in four different seasons, joining Cam Newton (six seasons), Josh Allen (five) and Otto Graham (four).

BROCK PURDY, San Francisco, needs two touchdown passes and a victory in his first 2023 start to become the first quarterback ever to accomplish those feats in each of his first six regular-season starts. Purdy finished his rookie regular season with at least two touchdown passes and a win in each of his five starts. Purdy also:

Can become the first quarterback ever with a passer rating of 95-orhigher in each of his first six regular-season starts.

JAMES ROBINSON, New England, needs five scrimmage touchdowns to become the first undrafted player in the common-draft era to reach the mark in each of his first four seasons.



AARON RODGERS, New York Jets, needs 4,386 passing yards to surpass Philip Rivers (63,440) for the sixth-most in NFL history. Rodgers has 59,055 career. Rodgers also:

Needs 3,500 passing yards to tie Drew Brees (14 seasons) and Brett Favre (14) for the third-most such seasons ever. Only Tom Brady (20) and Peyton Manning (16) have more.

Needs 34 touchdown passes to surpass Brett Favre (508) for the fifth-most ever. Rodgers has 475 career touchdown passes.

Needs 30 touchdown passes to tie Tom Brady (nine seasons), Brett Favre (nine) and Peyton Manning (nine) for the second-most such seasons ever. Only Drew Brees (10) has more.

Needs 25 touchdown passes to tie Drew Brees (14 seasons) for the third-most such seasons ever. Only Tom Brady (17) and Peyton Manning (16) have more.

Needs 25 touchdown passes within his first 13 games to surpass Peyton Manning (244 games) as the fastest ever to reach 500 career touchdown passes. Rodgers has 475 touchdown passes in 230 games.

**DEEBO SAMUEL**, San Francisco, can join Charley Taylor as the only players ever to reach 4,000 receiving yards and 1,000 rushing yards within their first five seasons. Samuel has 3,230 receiving yards and 782 rushing yards in his first four years.

**JUSTIN SIMMONS**, Denver, needs five interceptions to join Darren Sharper (2000-03) as the only players since 2000 to reach the mark in four consecutive seasons.

MATTHEW STAFFORD, Los Angeles Rams, needs 525 passing yards within his first nine games to surpass Peyton Manning (52,606) for the third-most ever by a player in his first 200 games, and needs 2,268 passing yards within his first nine games to surpass Matt Ryan (54,349) for second-most. Only Drew Brees (55,439) has more over a player's first 200 NFL contests. Stafford has 52,082 passing yards in 191 career games. Stafford also:

Needs 4,942 passing yards to surpass Eli Manning (57,023) for the 10th-most in NFL history.

Needs 10 touchdown passes to surpass Fran Tarkenton (342) for the 11th-most in NFL history, and 34 to surpass Eli Manning (366) for 10th-most. Stafford has 333 career touchdown passes.

AMON-RA ST. BROWN, Detroit, needs 104 receptions to become the fourth player ever to reach 300 career within his first three seasons, joining Justin Jefferson (324), Michael Thomas (321) and Christian McCaffrey (303). St. Brown has 196 receptions in his first two seasons. St. Brown also:

Needs 90 receptions and 900 receiving yards to become the third player ever to reach those marks in each of his first three seasons, joining Odell Beckham Jr. and Michael Thomas.

Needs nine games with at least eight receptions to surpass Justin Jefferson (19) for the most such games ever by a player in his first three seasons. St. Brown has 11 such games in his first two seasons.

ADAM THIELEN, Carolina, needs 66 receptions to become the fifth undrafted player in the common-draft era with 600 career receptions, joining Antonio Gates (955), Wes Welker (903), Rod Smith (849) and Danny Amendola (617). Thielen also:

Needs 818 receiving yards to become the fifth undrafted player in the common-draft era with 7,500 career, joining Antonio Gates (11,841), Rod Smith (11,389), Wes Welker (9,924) and Drew Pearson (7,822).

**JUSTIN TUCKER**, Baltimore, needs two 50-yard field goals to surpass Sebastian Janikowski (58) for the second-most in NFL history. Only Matt Prater (71) has more. Tucker enters the season with 57 career made field goals of at least 50 yards.

JAYLEN WADDLE, Miami, needs 75 receptions and 1,000 receiving yards to become the fourth player ever to reach those marks in each of his first three seasons, joining Odell Beckham Jr., Justin Jefferson and Michael Thomas. Ja'Marr Chase can also join that group this season.

BOBBY WAGNER, Seattle, needs 100 tackles to become the first player since 2000 to reach the mark in each of his first 12 seasons, and can join London Fletcher (14 consecutive seasons from 2000-13) as the only players since 2000 with at least 100 tackles in 12 straight years.

**DENZEL WARD**, Cleveland, needs 10 passes defensed and two interceptions to become the first player since at least 2000 to reach those marks in each of his first six seasons.

T.J. WATT, Pittsburgh, needs 8.5 sacks to surpass Aaron Donald (85.5) for the third-most by a player in his first seven NFL seasons since 1982. Only Reggie White (110) and DeMarcus Ware (99.5) have more. Watt has 77.5 sacks in six seasons. Watt also:

Needs 10.5 sacks within his first 13 games to surpass J.J. Watt (87.5) for the second-most by a player in his first 100 NFL games since 1982. Only Reggie White (105) has more. Watt has 77.5 sacks in 87 NFL games.

Needs three games with at least two sacks to surpass Richard Dent (23) and Simeon Rice (23) for the second-most such games by a player in his first seven NFL seasons since 1982. Only Reggie White (30) has more

**GARRETT WILSON**, New York Jets, needs 80 receptions and 1,000 receiving yards to become the fifth player ever to reach those marks in each of his first two seasons, joining Odell Beckham Jr., Ja'Marr Chase, Justin Jefferson and Michael Thomas.

RUSSELL WILSON, Denver, needs 21 touchdown passes to surpass Dan Marino (328) for the second-most ever by a player in his first 12 seasons. Only Peyton Manning (366) has more. Wilson has 308 touchdown passes in his first 11 seasons. Wilson also:

Needs 3,000 passing yards to join Peyton Manning as the only players ever to reach the mark in each of their first 12 seasons.

Needs four rushing touchdowns to become the fourth player ever to reach 300 career touchdown passes and 30 career rushing touchdowns, joining John Elway, Aaron Rodgers and Fran Tarkenton. Wilson has 308 touchdown passes and 26 rushing touchdowns.

Needs 34 rushing yards to become the third quarterback ever with 5,000 career, joining Michael Vick (6,109) and Cam Newton (5,628). Wilson has 4,966 rushing yards.





1	,000-	or-more attempts										
		·				Pct.			Pct.	Had	Pct.	Rating
			Yrs.	Att.	Comp.	Comp.	Yards	TD	TD	Int.	Int.	Pts.
	1.	Patrick Mahomes	6	2,993	1,985	66.3	24,241	192	6.4	49	1.6	105.7
	2.	Aaron Rodgers	18	7,660	5,001	65.3	59,055	475	6.2	105	1.4	103.6
	3.	Deshaun Watson	5	1,918	1,285	67.0	15,641	111	5.8	41	2.1	102.3
	4.	Joe Burrow	3	1,530	1,044	68.2	11,774	82	5.4	31	2.0	100.4
	5.	Russell Wilson	11	5,218	3,371	64.6	40,583	308	5.9	98	1.9	100.2
	6.	Jimmy Garoppolo	9	1,726	1,167	67.6	14,289	87	5.0	42	2.4	99.6
	7.	Dak Prescott	7	3,283	2,185	66.6	24,943	166	5.1	65	2.0	97.8
	8.	Kirk Cousins	11	4,866	3,249	66.8	37,140	252	5.2	105	2.2	97.8
	9.	Lamar Jackson	5	1,655	1,055	63.7	12,209	101	6.1	38	2.3	96.7
-	10.	Justin Herbert	3	1,966	1,316	66.9	14,089	94	4.8	35	1.8	96.2
'	11.	Tua Tagovailoa	3	1,078	708	65.7	8,015	52	4.8	23	2.1	95.0
-	12.	Matt Ryan	15	8,464	5,551	65.6	62,792	381	4.5	183	2.2	93.6
-	13.	Jared Goff	7	3,502	2,250	64.2	25,854	155	4.4	70	2.0	92.8
-	14.	Kyler Murray	4	1,971	1,316	66.8	13,848	84	4.3	41	2.1	92.5
-	15.	Josh Allen	5	2,566	1,604	62.5	18,397	138	5.4	60	2.3	92.2
-	16.	Jalen Hurts	3	1,040	648	62.3	7,906	44	4.2	19	1.8	92.2
-	17.	Ryan Tannehill	10	4,534	2,914	64.3	33,265	212	4.7	108	2.4	91.9

64.6

63.2

66.4

62.6

62.6

61.4

62.5

61.3

### TOP ACTIVE SCORERS

Derek Carr

Matthew Stafford

Marcus Mariota

Carson Wentz

Jameis Winston

Tyrod Taylor

Andy Dalton

Teddy Bridgewater

18.

20.

21.

22.

23.

24.

25.

TOP ACTIVE PASSERS

(number in parentheses represents 2-point conversions scored)

4,958

7,128

2,067

2,095

3,284

1,550

5,396

2,835

8

8

12

12

8

3,201

4,508

1,372

1,312

2,056

3,374

1,738

952

		Yrs.	TD	FG	PAT	TP
1.	Robbie Gould	18	0	447	620	1,961
2.	Mason Crosby	16	0	395	733	1,918
3.	Matt Prater	16	0	373	555	1,674
4.	Nick Folk	15	0	353	458	1,517
5.	Justin Tucker	11	0	363	413	1,502
6.	Ryan Succop	14	0	320	470	1,430
7.	Graham Gano	13	0	313	376	1,315
8.	Greg Zuerlein	11	0	294	367	1,249
9.	Brandon McManus	9	0	223	277	946
10.	Randy Bullock	10	0	211	285	918
11.	Jason Myers	8	0	195	280	865
12.	Chris Boswell	8	0	202	249	855
13.	Cairo Santos	9	0	185	251	806
14.	Dustin Hopkins	8	0	190	221	791
15.	Wil Lutz	6	0	165	286	781
16.		6	0	164	271	763
	Jake Elliott	6	0	138	226	640
	Ka'imi Fairbairn	6	0	148	185	629
19.	Daniel Carlson	5	0	143	168	597
20.	Jason Sanders	5	1	126	175	559
21.		9	87	0	0(4)	530
22.	Mike Evans	9	82	0	0(4)	500
	Derrick Henry	7	81	0	0(2)	490
24.	Ezekiel Elliott	7	80	0	0(4)	488
25.	Younghoe Koo	5	0	122	120	486

### TOP ACTIVE SCORERS (TOUCHDOWNS)

217

333

75

92

151

60

244

139

4.4

4.7

3.6

4.4

4.6

3.9

4.5

4.9

99

169

47

54

66

26

144

96

2.0

2.4

2.3

2.6

2.0

1.7

2.7

3.4

35,222

52,082

15,120

15,656

22,129

10,794

38,150

21,840

		Yrs.	Rush	Rec.	Ret.	Tot.
1.	Davante Adams	9	0	87	0	87
2.	Mike Evans	9	0	81	1	82
3.	Derrick Henry	7	78	3	0	81
4.	Ezekiel Elliott	7	68	12	0	80
5.	Tyreek Hill	7	7	63	6	76
6.	Mark Ingram	12	65	10	0	75
7.	Alvin Kamara	6	49	22	1	72
	Travis Kelce	10	2	69	1	72
9.	DeAndre Hopkins	10	0	71	0	71
10.	Julio Jones	12	0	63	1	64
11.	Austin Ekeler	6	34	29	0	63
12.	Aaron Jones	6	43	17	0	60
	Christian McCaffrey	6	38	22	0	60
14.	Stefon Diggs	8	0	59	0	59
15.	David Johnson	8	39	18	1	58
	Marvin Jones	10	0	58	0	58
	Tyler Lockett	8	1	54	3	58
18.	Randall Cobb	12	0	53	4	57
	Latavius Murray	9	55	2	0	57
	Adam Thielen	9	1	55	1	57
21.	Amari Cooper	8	0	55	0	55
22.	T.Y. Hilton	11	0	53	1	54
23.	Keenan Allen	10	0	52	1	53
24.	Nick Chubb	5	48	4	0	52
	James Conner	6	44	8	0	52
	Dalvin Cook	6	47	5	0	52



91.8

90.9

90.5

89.3

89.3

88.2

87.6

87.5





		ISTIC	AL 15						
OP ACTIVE RUSHERS					TOP ACTIVE PASS RECEIVE	/ERS			
1. Derrick Henry 2. Ezekiel Elliott 3. Mark Ingram 4. Nick Chubb 5. Latavius Murray 6. Dalvin Cook 7. Joe Mixon 8. Aaron Jones 9. Alvin Kamara 0. Russell Wilson 1. Josh Jacobs 2. Christian McCaffrey 3. Leonard Fournette 4. Lamar Jackson 5. Saquon Barkley 6. David Johnson 7. Kareem Hunt 8. Kenyan Drake 9. Jonathan Taylor 0. James Conner 1. Giovani Bernard 2. Austin Ekeler	Yrs. 7 7 12 5 9 6 6 6 11 4 6 6 5 5 8 6 7 3 6 10 6	1,750 1,881 1,817 1,210 1,481 1,282 1,314 1,035 1,135 901 1,072 1,025 1,132 727	Yards 8,335 8,262 8,111 6,341 6,252 5,993 5,378 5,284 4,740 4,740 4,740 4,478 4,437 4,447 4,071 4,025 3,866 3,841 3,836 3,783 3,783	TD 78 68 65 48 55 47 40 43 49 26 40 38 34 24 29 39 31 33 34 44 22 34	1. Julio Jones 2. DeAndre Hopkins 3. Travis Kelce 4. Keenan Allen 5. Davante Adams 6. Jarvis Landry 7. Stefon Diggs 8. Mike Evans 9. Zach Ertz 10. T.Y. Hilton 11. Brandin Cooks 12. Randall Cobb 13. Robert Woods 14. Tyreek Hill 15. Amari Cooper 16. Cole Beasley 17. Marvin Jones 18. Adam Thielen 19. Tyler Lockett 20. Allen Robinson 21. Michael Thomas 22. Cooper Kupp	Yrs. 12 10 10 10 9 9 8 9 10 11 9 12 10 7 8 11 10 9 8 9 6 6	No. 903 853 814 796 769 713 703 683 630 625 623 598 595 556 542 534 533 528 526 508	Yards 13,629 11,298 10,344 9,287 7,870 8,812 10,425 7,247 9,812 8,616 7,585 7,604 8,340 8,236 5,744 7,386 6,682 7,100 6,748 6,174 6,239	
2. Austin Ekeler 3. Miles Sanders 4. Jamaal Williams 5. David Montgomery	6 4	739 915 915	3,708 3,652 3,609	20 30 26	23. Kyle Rudolph 24. Tyler Boyd Chris Godwin	12 7 6	482 446 446	6,329 4,773 5,333 5,666	5 2 3
OP ACTIVE SCRIMMA	GE YARDS LE	ADERS			TOP ACTIVE INTERCEPTO	RS			
1. Julio Jones 2. DeAndre Hopkins 3. Ezekiel Elliott 4. Mike Evans 5. Travis Kelce 6. Mark Ingram 7. T.Y. Hilton 8. Davante Adams 9. Derrick Henry 0. Keenan Allen 1. Tyreek Hill 2. Stefon Diggs 3. Brandin Cooks 4. Alvin Kamara 5. Christian McCaffrey 6. Amari Cooper 7. Robert Woods 8. Jarvis Landry 9. Randall Cobb 0. Dalvin Cook 1. Latavius Murray 2. Marvin Jones 3. Tyler Lockett 4. Nick Chubb 5. Zach Ertz	10 7 8,2 9 10 12 8,1 11 9 7 8,3 10 1 7 7 8 1 9 3 6 5,1 6 4,7 8 10 5 9 2 12 3 6 5,9 9 6,2 10 1	63 13,629 12 11,298 62 2,336 610 10,425 14 10,344 111 2,125 55 9,812 -1 9,637 35 1,244 07 9,287 51 8,340 57 8,812 59 8,616 35 3,753 26 3,756 41 8,236 07 7,604 39 7,870 64 7,585 93 1,794 52 1,501 48 7,386 65 7,100	Total 13,792 11,310 10,598 10,435 10,358 10,236 9,867 9,636 9,579 9,394 9,091 8,969 8,925 8,888 8,482 8,277 8,111 8,109 7,949 7,787 7,534 7,365 7,331 7,251	TD 63 71 80 81 71 75 53 87 81 52 70 55 42 43 53 52 45	<ol> <li>Patrick Peterson Harrison Smith</li> <li>Tashaun Gipson Marcus Peters</li> <li>Stephon Gilmore Tyrann Mathieu</li> <li>Xavien Howard</li> <li>Kevin Byard Justin Simmons</li> <li>Darius Slay</li> <li>Casey Hayward J.C. Jackson</li> <li>Jordan Poyer</li> <li>Quandre Diggs Duron Harmon</li> <li>Chris Harris Micah Hyde</li> <li>Kareem Jackson</li> <li>Minkah Fitzpatrick Kyle Fuller Jalen Ramsey Logan Ryan Marcus Williams</li> <li>James Bradberry Rodney McLeod</li> </ol>	Yrs. 12 11 11 10 7 7 10 11 5 10 8 10 12 10 13 5 8 7 10 6 7 11	No. 34 34 32 29 29 28 27 27 26 25 24 23 23 22 22 20 19 19 19 18 18	Yards 409 498 732 822 496 379 254 333 403 383 349 220 175 363 301 508 228 384 383 199 208 198 294 145 181	T





				N	FL	ACTIVE STATIS	STICA	L LE	ADE	RS		
TOP ACTIVE PUNT RETURNERS TOP ACTIVE PUNTERS												
0-or-more punt returns						50-or-more punts; leaders ba	sed on gross	average				
•	Yrs.	No.	Yards	Avg.	TD	·	Yrs.	No.	Avg.	LG		
<ol> <li>Devin Duvernay</li> </ol>	3	46	596	13.0	0	<ol> <li>Ryan Stonehouse</li> </ol>	1	90	53.1	74		
Gunner Olszewski	4	74	889	12.0	1	2. Jack Fox	3	176	49.0	70		
3. Braxton Berrios	4	67	767	11.4	0	<ol><li>Jake Camarda</li></ol>	1	79	48.8	74		
4. Tyreek Hill	7	88	1,005	11.4	4	<ol><li>Tommy Townsend</li></ol>	3	142	47.6	76		
5. Nyheim Hines	5	89	1,015	11.4	2	Michael Dickson	5	362	47.6	69		
6. Jamal Agnew	6	110	1,136	10.3	4	6. AJ Cole	4	234	47.5	74		
7. Jakeem Grant	6	119	1,228	10.3	4	7. Ryan Wright	1	73	47.4	73		
8. Kalif Raymond	6	97	963	9.9	1	Cameron Johnston	5	379	47.2	69		
Ray-Ray McCloud	5	114	1,123	9.9	0	Blake Gillikin	2	160	47.0	68		
0. T.Y. Hilton	11	49	482	9.8	1	10. Logan Cooke	5	339	47.0	72		
DeAndre Carter	5	108	1,062	9.8	0	11. Tress Way	9	653	47.0	79		
Diontae Spencer	3	68	667	9.8	1	12. Corliss Waitman	2	103	46.9	63		
Deonte Harty	4	77	752	9.8	1	13. Johnny Hekker	11	808	46.9	78		
Hunter Renfrow	4	70	680	9.7	0	14. Andy Lee	19	1,466	46.7	82		
5. Trent Taylor	5	89	863	9.7	0	15. Bryan Anger	11	784	46.6	83		
Brandon Powell	4	49	470	9.6	1	16. Thomas Morstead	14	798	46.5	70		
7. Jaelon Darden	2	52	487	9.4	0	17. Sam Martin	10	650	46.2	72		
8. Patrick Peterson	12	195	1,816	9.3	4	18. Corey Bojorquez	5	279	46.1	82		
		95			3		1	66				
9. Micah Hyde	10		884	9.3		19. Trenton Gill			46.0	63		
Randall Cobb	12	98	903	9.2	2	20. Jordan Stout	1	57	45.9	69		
Pharoh Cooper	7	102	936	9.2	0	21. Jake Bailey	4	222	45.9	71		
Desmond King	6	101	918	9.1	2	22. Brett Kern	15	1,006	45.9	7		
3. Jarvis Landry	9	98	884	9.0	1	23. Riley Dixon	7	512	45.8	7		
Mecole Hardman	4	62	555	9.0	1	24. Jamie Gillan	4	230	45.5	71		
5. Isaiah McKenzie	6	58	518	8.9	1	25. Braden Mann	3	206	45.4	72		
OP ACTIVE KICKOFF RET	JRNERS	5				TOP ACTIVE QUARTERBA	CK SACKER	S				
of more kickon returns	Yrs.	No.	Yards	Avg.	TD			Yrs.		No		
Cordarrelle Patterson	10	266	7,836	29.5	9	Von Miller		11		123.5		
Kene Nwangwu	2	53	1,499	28.3	3	Cameron Jordan		12		115.5		
Isaiah Rodgers	3	61	1,645	27.0	1	Chandler Jones		11		112.0		
Keisean Nixon	4	41	1,043	26.7	1	Justin Houston		12		111.5		
Brandon Wilson	5	58	1,542	26.6	2	Aaron Donald		9		103.0		
Andre Roberts	13	260	6,751	26.0	3	Robert Quinn		12		102.0		
7. Jarvis Landry	9	50	1,292	25.8	0	7. Carlos Dunlap		13		100.		
Devin Duvernay	3	64	1,637	25.6	2	8. Calais Campbell		15		99.		
		107	2,721	25.4	2	· ·		13		94.		
9. Jamal Agnew	6	75				Jason Pierre-Paul     Khalil Maak		9				
Deonte Harty     Dendall Cabb	4		1,907	25.4	0 1	10. Khalil Mack		12		84.		
Randall Cobb     Tulon Looks	12	76	1,926	25.3		11. Cameron Heyward				78.		
2. Tyler Lockett	8	127	3,188	25.1	2	12. T.J. Watt		6		77.		
Steven Sims	4	52	1,295	24.9	1	13. Myles Garrett		6		74.		
Braxton Berrios	4	67	1,667	24.9	1	14. Ndamukong Suh		13		71.		
5. Alex Erickson	7	110	2,729	24.8	0	15. Danielle Hunter		7		71.		
6. Tremon Smith	5	94	2,323	24.7	1	16. Brandon Graham		13		70.		
7. Ameer Abdullah	8	142	3,487	24.6	0	17. Mario Addison		12		68.		
Jakeem Grant	6	110	2,699	24.5	2	18. Jerry Hughes		13		67.		
Tony Pollard	4	63	1,500	23.8	1	<ol><li>Fletcher Cox</li></ol>		11		65.		
0. Pharoh Cooper	7	128	3,018	23.6	1	Chris Jones		7		65.		
1. Kenyan Drake	7	41	964	23.5	1	Yannick Ngakoue		7		65.		
<ol><li>Chris Moore</li></ol>	7	46	1,080	23.5	0	22. Matthew Judon		7		62.		
<ol><li>Richie James</li></ol>	4	47	1,081	23.0	1	23. Joey Bosa		7		60.		
Boston Scott	5	58	1,334	23.0	0	24. Frank Clark		8		58.		
5. DeeJay Dallas	3	45	1,034	23.0	0	25. Preston Smith		8		58.		



## **COACHES RECORDS**

ACTIVE COACHES' CAREER RECORDS (Order Based on Career Victories)

Start of 2023 Season															
		Regular Season					Post	tseaso	on	Career					
Coach	Team(s)		Won			Pct.	Won	Lost	Pct.	Won	Lost	fied	Pct.		
Bill Belichick	Cleveland Browns, New England Patriots	28	298	152	0	.662	31	13	.705	329	165	0	.666		
Andy Reid	Philadelphia Eagles, Kansas City Chiefs	24	247	138	1	.641	22	16	.579	269	154	1	.636		
Pete Carroll	New York Jets, New England Patriots,														
	Seattle Seahawks	17	161	112	1	.589	11	11	.500	172	123	1	.583		
Mike Tomlin	Pittsburgh Steelers	16	163	93	2	.636	8	9	.471	171	102	2	.625		
Mike McCarthy	Green Bay Packers, Dallas Cowboys	16	155	97	2	.614	11	10	.524	166	107	2	.607		
Sean Payton	New Orleans Saints, Denver Broncos	15	152	89	0	.631	9	8	.529	161	97	0	.624		
John Harbaugh	Baltimore Ravens	15	147	95	0	.607	11	9	.550	158	104	0	.603		
Ron Rivera	Carolina Panthers, Washington Commanders		98	90	2	.521	3	5	.375	101	95	2	.515		
Sean McVay	Los Angeles Rams	6	60	38	0	.612	7	3	.700	67	41	0	.620		
Sean McDermott	Buffalo Bills	6	62	35	0	.639	4	5	.444	66	40	0	.623		
Kyle Shanahan	San Francisco 49ers	6	52	46	0	.531	6	3	.667	58	49	0	.542		
Doug Pederson	Philadelphia Eagles, Jacksonville Jaguars	6	51	45	1	.531	5	3	.625	56	48	1	.538		
Mike Vrabel	Tennessee Titans	5	48	34	0	.585	2	3	.400	50	37	0	.575		
Matt LaFleur	Green Bay Packers	4	47	19	0	.712	2	3	.400	49	22	0	.690		
Frank Reich	Indianapolis Colts, Carolina Panthers	5	40	33	1	.547	1	2	.333	41	35	1	.539		
Todd Bowles	Miami Dolphins, New York Jets														
	Tampa Bay Buccaneers	6	34	50	0	.405	0	1	.000	34	51	0	.400		
Zac Taylor	Cincinnati Bengals	4	28	36	1	.438	5	2	.714	33	38	1	.465		
Kevin Štefanski	Cleveland Browns	3	26	24	0	.520	1	1	.500	27	25	0	.519		
Nick Sirianni	Philadelphia Eagles	2	23	11	0	.676	2	2	.500	25	13	0	.658		
Brandon Staley	Los Angeles Chargers	2	19	15	0	.559	0	1	.000	19	16	0	.543		
Dan Campbell	Miami Dolphins, Detroit Lions	3	17	28	1	.380	0	0		17	28	1	.380		
Josh McDaniels	Denver Broncos, Las Vegas Raiders	3	17	28	0	.378	0	0		17	28	0	.378		
Dennis Allen	Oakland Raiders, New Orleans Saints	4	15	38	0	.283	0	0		15	38	0	.283		
Arthur Smith	Atlanta Falcons	2	14	20	0	.412	0	0		14	20	0	.412		
Kevin O'Connell	Minnesota Vikings	1	13	4	0	.765	0	1	.000	13	5	0	.722		
Robert Saleh	New York Jets	2	11	23	0	.324	0	0		11	23	0	.324		
Brian Daboll	New York Giants	1	9	7	1	.559	1	1	.500	10	8	1	.553		
Mike McDaniel	Miami Dolphins	1	9	8	0	.529	0	1	.000	9	9	0	.500		
Matt Eberflus	Chicago Bears	1	3	14	0	.176	0	0		3	14	0	.176		
Jonathan Gannon	Arizona Cardinals	0	0	0	0		0	0		0	0	0			
Shane Steichen	Indianapolis Colts	0	0	0	0		0	0		0	0	0			



DeMeco Ryans

Houston Texans

0.1	ACUES MITH 44	OO CAREER VICTORIES (Order Based on	Carc	or \figure	orioc)			OAC	<i>7</i> 111			50	112	
	of 2023 Season	OO CAREER VICTORIES (Order Based on												
		_ ,,		Regula					seaso			Car		
	Coach	* *		Won			Pct.	Won				Lost		
	Don Shula	Baltimore Colts, Miami Dolphins	33		156		.677	19		.528		173	6	
	Bill Belichick	Cleveland Browns, New England Patriots			152		.662	31		.705		165	0	
	George Halas	Chicago Bears	40	318			.682	6		.667	324	151	31	
	Tom Landry	Dallas Cowboys	29		162		.607	20		.556	270	178	6	
	Andy Reid	Philadelphia Eagles, Kansas City Chiefs	24	247	138	1	.641	22	16	.579	269	154	1	
Ö.	Eari (Curiy) Lambeau	Green Bay Packers, Chicago Cardinals,	22	22/	100	22	/ 21	2	2	/00	220	104	22	
7	Charle Nall	Washington Redskins	33				.631	3		.600			22	
	Chuck Noll	Pittsburgh Steelers	23	193	148	1	.566	16	8	.667	209	156	1	
0.	ividity Scribiterineinei	Cleveland Browns, Kansas City Chiefs, Washington Redskins, San Diego Chargers	21	200	124	1	412	_	12	270	205	120	1	
Ω	Dan Reeves	Denver Broncos, New York Giants,	21	200	126	- 1	.613	5	13	.278	205	139	- 1	
7.	Dall Reeves	Atlanta Falcons	23	190	165	2	.535	11	0	.550	201	174	2	
Λ	Chuck Knox	Los Angeles Rams, Buffalo Bills	23	170	100	2	.555	- 11	7	.550	201	1/4	2	
U.	CHUCK KHOX	Seattle Seahawks	22	186	1/17	1	.558	7	11	.389	103	158	1	
1	Bill Parcells	New York Giants, New England Patriots,	22	100	147		.550	,	- 11	.307	173	130	'	
1.	Dili i dicciis	New York Jets, Dallas Cowboys	19	172	130	1	.569	11	8	.579	183	138	1	
2	Tom Coughlin	Jacksonville Jaguars, New York Giants	20	170	150		.531	12		.632	182		0	
	Mike Shanahan	Los Angeles Raiders, Denver Broncos,	20	170	100	U	.001	12	,	.002	102	107	U	
Ο.	Wilke Shahahah	Washington Redskins	20	170	138	0	.552	8	6	.571	178	144	0	
	Jeff Fisher	Houston/Tennessee Oilers, Tennessee Titans,	20	170	100	·	.002	0	Ü	.071	170		O	
	0011 1 101101	St. Louis/Los Angeles Rams	22	173	165	1	.512	5	6	.455	178	171	1	
5.	Mike Holmgren	Green Bay Packers, Seattle Seahawks	17	161	111		.592	13		.542		122	0	
	Pete Carroll	New York Jets, New England Patriots,	•			-							-	
		Seattle Seahawks	17	161	112	1	.589	11	11	.500	172	123	1	
7.	Joe Gibbs	Washington Redskins	16	154	94		.621	17		.708	171	101	0	
	Mike Tomlin	Pittsburgh Steelers	16	163	93		.636	8		.471	171	102	2	
9.	Paul Brown	Cleveland Browns, Cincinnati Bengals	21	166	100	6	.624	4	8	.333	170	108	6	
0.	Bud Grant	Minnesota Vikings	18	158	96	5	.621	10	12	.455	168	108	5	
1.	Mike McCarthy	Green Bay Packers, Dallas Cowboys	16	155	97	2	.614	11	10	.524	166	107	2	
2.	Bill Cowher	Pittsburgh Steelers	15	149	90	1	.623	12	9	.571	161	99	1	
	Sean Payton	New Orleans Saints, Denver Broncos	15	152	89	0	.631	9	8	.529	161	97	0	
4.	John Harbaugh	Baltimore Ravens	15	147	95	0	.607	11	9	.550	158	104	0	
5.	Marv Levy	Kansas City Chiefs, Buffalo Bills	17	143	112	0	.561	11	8	.579	154	120	0	
6.	Steve Owen	New York Giants	23	151	100	17	.602	2	8	.200	153	108	17	
7.	Tony Dungy	Tampa Bay Buccaneers, Indianapolis Colts	13	139	69	0	.668	9	10	.474	148	79	0	
8.	John Fox	Carolina Panthers, Denver Broncos,												
		Chicago Bears		133			.520	8		.533		130	0	
	Hank Stram	Kansas City Chiefs, New Orleans Saints	17	131	97		.574	5		.625	136	100	10	
	Weeb Ewbank	Baltimore Colts, New York Jets	20	130			.502	4		.800	134	130	7	
	Marvin Lewis	Cincinnati Bengals		131	122		.518	0		.000	131	129	3	
	Mike Ditka	Chicago Bears, New Orleans Saints	14	121	95	0	.560	6	6	.500	127	101	0	
4.	Dick Vermeil	Philadelphia Eagles, St. Louis Rams,		400	400				-		401			
_	Con Mann	Kansas City Chiefs	15	120			.524	6		.545			0	
	Jim Mora	New Orleans Saints, Indianapolis Colts	15	125	106		.541	0		.000	125	112	0	
	George Seifert	San Francisco 49ers, Carolina Panthers	11	114	62	U	.648	10	5	.667	124	67	0	
1.	Sid Gillman	Los Angeles Rams,	10	100	00	7	FF0	4	-	1/7	100	104	-	
0	Inn County	Los Angeles/San Diego Chargers, Houston Oilers	18	122	99	/	.552	1	5	.167	123	104	7	
ŏ.	Jon Gruden	Oakland/Las Vegas Raiders,		44-	440	_		_			400	44.	_	
0	C All	Tampa Bay Buccaneers		117			.511	5		.556		116	0	
9.	George Allen	Los Angeles Rams, Washington Redskins	12	116	47	5	.712	2	7	.222	118	54	5	
	Norv Turner	Washington Redskins, Oakland Raiders,	1 -	111	100		400			F00	110	107		
1	Donnio C	San Diego Chargers		114			.483	4		.500		126	1	
	Dennis Green	Minnesota Vikings, Arizona Cardinals	13	113	94		.546	4		.333	117	102	0	
	Don Coryell	St. Louis Cardinals, San Diego Chargers	14	111	83		.572	3		.333	114	89	1	
	John Madden	Oakland Raiders	10	103	32	/	.759	9	/	.563	112	39	7	
4.	ray (Buudy) Parker	Chicago Cardinals, Detroit Lions,	15	104	75	0	E01	າ	1	750	107	74	0	
_	Vince Lamberd	Pittsburgh Steelers Croon Pay Packers Washington Podskins	15	104	75		.581	3		.750	107	76	9	
Э.	Vince Lombardi	Green Bay Packers, Washington Redskins	10	96	34	b	.739	9	I	.900	105	35	6	
	Tom Flores	Oakland/Los Angeles Raiders Seattle Seahawks	12	97	87	0	E27	0	2	727	105	90	0	
	Dill Walch	San Francisco 49ers	10	97	59		.527 .609	8 10		.727 .714	105	63	0	
7		2011 110110120 47812	ΙU	92							102		1	
	Bill Walsh Ron Rivera	Carolina Panthers, Washington Commanders	12	98	90	າ	.521	3	5	.375	101	95	2	



### **TIE-BREAKING PROCEDURES**

The following procedures will be used to break standings ties for postseason playoffs and to determine regular-season schedules. Note: Tie games count as one-half win and one-half loss for both clubs.

#### TO BREAK A TIE WITHIN A DIVISION

If, at the end of the regular season, two or more clubs in the same division finish with the best won-lost-tied percentage, the following steps will be taken until a champion is determined:

#### TWO CLUBS

- Head-to-head (best won-lost-tied percentage in games between the clubs).
- 2. Best won-lost-tied percentage in games played within the division.
- 3. Best won-lost-tied percentage in common games.
- Best won-lost-tied percentage in games played within the conference.
- 5. Strength of victory in all games.
- 6. Strength of schedule in all games.
- Best combined ranking among conference teams in points scored and points allowed in all games.
- 8. Best combined ranking among all teams in points scored and points allowed in all games.
- 9. Best net points in common games.
- Best net points in all games.
- 11. Best net touchdowns in all games.
- 12. Coin toss.

#### THREE-OR-MORE CLUBS

(Note: If two clubs remain tied after one-or-more clubs are eliminated during any step, tiebreaker restarts at Step 1 of two-club format. If three clubs remain tied after a fourth club is eliminated during any step, tiebreaker restarts at Step 1 of three-club format.)

- Head-to-head (best won-lost-tied percentage in games among the clubs).
- Best won-lost-tied percentage in games played within the division.
- 3. Best won-lost-tied percentage in common games.
- Best won-lost-tied percentage in games played within the conference.
- 5. Strength of victory in all games.
- 6. Strength of schedule in all games.
- Best combined ranking among conference teams in points scored and points allowed in all games.
- 8. Best combined ranking among all teams in points scored and points allowed in all games.
- 9. Best net points in common games.
- 10. Best net points in all games.
- Best net touchdowns in all games.
- 12. Coin toss.

#### TO BREAK A TIE FOR THE WILD CARD TEAM

If necessary to break ties to determine the three Wild Card clubs from each conference, the following steps will be taken:

- A. If all the tied clubs are from the same division, apply division tiebreaker.
- B. If the tied clubs are from different divisions, apply the following steps:

#### TWO CLUBS

- 1. Head-to-head, if applicable.
- Best won-lost-tied percentage in games played within the conference.
- Best won-lost-tied percentage in common games, minimum of four.
- 4. Strength of victory in all games.
- 5. Strength of schedule in all games.
- Best combined ranking among conference teams in points scored and points allowed in all games.
- Best combined ranking among all teams in points scored and points allowed in all games.
- 8. Best net points in conference games.
- 9. Best net points in all games.
- 10. Best net touchdowns in all games.
- Coin toss.

### THREE-OR-MORE CLUBS

(Note: If two clubs remain tied after one-or-more clubs are eliminated during any step, tiebreaker restarts at Step 1 of two-club format. If three clubs remain tied after a fourth club is eliminated during any step, tiebreaker restarts at Step 2 of three-club format.)

- Apply division tiebreaker to eliminate all but highest-ranked club in each division prior to proceeding to Step 2. The original seeding within a division upon application of the division tiebreaker remains the same for all subsequent applications of the procedure that are necessary to identify the two Wild Card participants.
- Head-to-head sweep (apply only if one has defeated each of the others, or one club has lost to each of the others).
- Best won-lost-tied percentage in games played within the conference.
- Best won-lost-tied percentage in common games, minimum of four.
- 5. Strength of victory in all games.
- 6. Strength of schedule in all games.
- Best combined ranking among conference teams in points scored and points allowed in all games.
- Best combined ranking among all teams in points scored and points allowed in all games.

(Continued on next page)



### **TIE-BREAKING PROCEDURES**

- Best net points in conference games.
- Best net points in all games.
- Best net touchdowns in all games.
- Coin toss.

When the first Wild Card team has been identified, the procedure is repeated to name the second and third Wild Card (i.e., eliminate all but the highest-ranked club in each division prior to proceeding to Step 2). In situations in which three teams from the same division are involved in the procedure, the original seeding of the teams remains the same for subsequent applications of the tiebreaker if the top-ranked team in that division qualifies for a Wild Card berth.

#### OTHER TIE-BREAKING PROCEDURES

- 1. Only one club advances to the playoffs in any tie-breaking step. Remaining tied clubs revert to the first step of the applicable division or Wild Card tiebreakers. As an example, if two clubs remain tied in any tiebreaker step after all other clubs have been eliminated, the procedure reverts to Step 1 of the two-club format to determine the winner. When one club wins the tiebreaker, all other clubs revert to Step 1 of the applicable two-club or three-club format.
- In comparing records against common opponents among tied teams, the best won-lost-tied percentage is the deciding factor since teams may have played an unequal number of games.
- To determine home-field priority among division winners, apply Wild Card tiebreakers.
- To determine home-field priority for Wild Card qualifiers, apply division tiebreakers (if teams are from the same division) or Wild Card tiebreakers (if teams are from different divisions).
- 5. To determine the best combined ranking among conference teams in points scored and points allowed, add a team's position in the two categories, and the lowest score wins. For example, if Team A is first in points scored and second in points allowed, its combined ranking is "3." If Team B is third in points scored and first in points allowed, its combined ranking is "4." Team A then wins the tiebreaker. If two teams are tied for a position, both teams are awarded the ranking as if they held it solely. For example, if Team A and Team B are tied for first in points scored, each team is assigned a ranking of "1" in that category, and if Team C is third, its ranking will still be "3."

#### TIE-BREAKING PROCEDURE FOR SELECTION MEETING

- Clubs not participating in the playoffs shall select in the first through 18th positions in reverse-standings order.
- Clubs participating in the playoffs shall select according to the following procedures:
- (A) The losers of the Wild Card games shall select in the 19th through 24th positions based on won-loss-tied percentage in reverse-standings order.
- (B) The losers of the Divisional playoff games shall select in the 25th through 28th positions based on won-loss-tied percentage in reverse-standings order.
- (C) The losers of the Conference Championship Games shall select 29th and 30th based on won-loss-tied percentage in reverse-standings order.
- (D) The winner of the Super Bowl game shall select last and the Super Bowl loser will select next-to-last.
- If ties exist in any grouping, such ties shall be broken by figuring the aggregate won-lost-tied percentage of each involved club's regular-season opponents and awarding preferential selection order to the club that faced the schedule of teams with the lowest aggregate won-lost-tied percentage.
- If ties still exist, apply the Divisional, Conference or Interconference tie-breaking methods, whichever is applicable.
- (A) For Divisional or Conference ties, use the procedures on the previous page.
- (B) For Interconference ties, use the following procedures:
  - (i) Ties involving TWO teams from different conferences will be broken by (a) head-to-head meeting; (b) best won-lost-tied percentage in common games, minimum of four, (c) strength of victory in all games, (d) best combined ranking ammes, (e) best net points stored and points allowed in all games, (e) best net points in all games, (f) best net touchdowns in all games, and finally (g) coin toss.
- (ii) Ties involving THREE-OR-MORE clubs from different conferences will be broken by applying (a) divisional tiebreakers to determine the lowest-ranked team in a division, (b) conference tiebreakers to determine the lowest-ranked team within a conference, and (c) interconference tiesbreakers to determine the lowestranked team in the league. The process will be repeated until the draft order has been established.

After the selection order for the first round of the draft has been determined, clubs originally involved in two-club ties will alternate positions from round to round. In the cases of ties that originally involved three-or-more clubs, the club at the top of a tied segment in a given round will move to the bottom of the segment for the next round, while all other clubs in the segment move up one place. This rotation will continue throughout the draft.



D	RAFT LIST FOR 2023			
	Annual NFL Draft, April 27-29, 2023; Kansas City, Mo. npensatory selection; #Underclassmen who did not graduate		5.# Sewell, NoahLB Oregon 1 from NE through BAL	148
	ZONA CARDINALS			165
1.	Johnson, Paris T Ohio State	6	7. Bell, Travis DT Kennesaw State 2	218
2.#	from LAR through DET Ojulari, B.J LB LSU	41	7. + Williamson, KendallDB Stanford 2	258
	from TEN	41	CINCINNATI BENGALS	
3.#	Williams, Garrett DB Syracuse from TEN	72	1 ! ?!- ?	28 60
3.	Wilson, Michael WR Stanford from PHI	94		95
4.	Gaines, Jon	122	4. Jones, CharlieWR Purdue 1	131 163
5.	Tune, ClaytonQB Houston from DEN through DET	139	6. Iosivas, AndreiWR Princeton 2	206 217
5. +	Pappoe, Owen LB Auburn reacquired through DET	168	from KC	246
6.	Clark, Kei'TrelDB Louisville	180		
	Stills, DanteDT West Virginia	213		74
	ANTA FALCONS Robinson, BijanRB Texas	8	from NYJ 3. + Ika, Siaki	98
2.	Bergeron, MatthewG Syracuse	38	4. Jones, Dawand	111
3.	from LV through IND Harrison, Zach DE Ohio State	75	4. McGuire, Isaiah DE Missouri 1 from MIN	126
4.#	Phillips, Clark	113	5. Thompson-Robinson, DorianQB UCLA 1	140
7.	Hellams, DeMarcco DB Alabama from LV	224	from LAR 5. # Mitchell, Cameron DB Northwestern 1	142
7.	Gwyn, Jovaughn	225		190
BAI	TIMORE RAVENS		DALLAS COWBOYS	
1.	Flowers, ZayWR Boston College	22		26
3. 4.	Simpson, TrentonLB Clemson Robinson, TaviusLB Mississippi	86 124		58 90
5.	Kelly, Kyu Blu	157		129
6.	Aumavae-Laulu, Sala T Oregon	199		169
7.	Vorhees, Andrew	229	6. Scott, EricDB Southern Mississippi 1 from CHI through MIA & KC	178
	IIIIII GEE			212
BUI 1.	FFALO BILLS Kincaid, DaltonTE Utah	25	7. Brooks, Jalen	244
1.	from NYG through JAC	23	DENVER BRONCOS	
2.	Torrence, O'Cyrus	59		63
3. 5.	Williams, Dorian LB Tulane Shorter, Justin	91 150	from KC through DET  3.# Sanders, Drew LB Arkansas	67
7.	from WAS Broeker, Nick	230	from IND	83
<b>,</b> ,,	from NYJ through TB, HOU, PHI & HOU	252	from SÉA	
7.#+	Austin, Alex	252	reacquired through DET	183
CAI	ROLINA PANTHERS		7. + Forsyth, Alex	257
1.	Young, Bryce QB Alabama	1	DETROIT LIONS	
2.	from CHI Mingo, Jonathan WR Mississippi	39	DETROIT LIONS  1.# Gibbs, Jahmyr	12
3.	Johnson, D.JLB Oregon	80	from CLE through HOU & ARI	12
4.	from PIT Zavala, Chandler	114	1. Campbell, Jack LB Iowa	18
5.	Robinson, Jammie	145	from ARI	34
СНІ	CAGO BEARS		2.# Branch, Brian	45
1.	Wright, Darnell T Tennessee from NO through PHI	10		68
2.#	Dexter, GervonDT Florida from BAL	53		96
2.	Stevenson, Tyrique DB Miami (Fla.) from JAC	56	5. Sorsdal, Colby	152 219
3. 4.	Pickens, ZacchDT South Carolina Johnson, RoschonRB Texas	64 115	from HOU through MIN & PHI	
4.#	from NO Scott, Tyler	133		
	from PHI			



					DRAFT LI	ST FOR 202	23
	EEN BAY PACKERS	0.110	13	4. l	_acy, Tyler	DE Oklahoma State	130
	Van Ness, Lukas LB Id			5. /	from BUF Abdullah, Yasir	B Louisville	136
2.	Musgrave, Luke TE C from CLE through NYJ	•	42	5.# .	from CHI Johnson, Antonio	OB Texas A&M	160
2.	Reed, JaydenWR N from TB	Michigan State	50	6.#\	from NYG Washington, Parker	WR Penn State	185
3.#	Kraft, Tucker TE S Wooden, Colby DT A		78 116	6. I	from NYJ Braswell, Christian	OB Rutgers	202
5. 5.	Clifford, Sean	Penn State	149 159		Hallett, Erick from PHI		208
6.	from JAC through ATL & DET Brooks, Karl DT B		179	7. I	Hodges, Cooper from CAR	G Appalachian State	226
١.	from HOU through TB	Ü		7.	Johasek, Raymond	NT North Carolina	227
6.	Carlson, Anders		207	7. I	from NO Parish, Derek	RB Houston	240
	Valentine, Carrington DB K Nichols, Lew		232 235		from BAL through NYG		
7.	from DET through LAR Johnson, AnthonyDB Id	owa State	242		ISAS CITY CHIEFS Anudike-Uzomah, Felix	DE Kansas State	31
7.+	from JAC DuBose, Grant	N. Carolina-Charlotte	256	2. I	Rice, Rashee	WR Southern Methodist	55
но	USTON TEXANS			3. 1	Morris, Wanya from CIN	Γ Oklahoma	92
	Stroud, C.JQB C Anderson, WillDE A		2	4. (	Conner, Chamarri from DET through MIN	OB Virginia Tech	119
2.	from ARI Scruggs, Juice		62		Thompson, B.J		166 194
	from PHI Dell, NathanielWR H				from DET		
3.	from LAR through DEN		69		Jones, Nic	DB Ball State	250
4.	Horton, Dylan DE T from LV		109	1. \	VEGAS RAIDERS  Wilson, Tyree		7
5.+	To'oTo'o, Henry LB A from LAR		167	2.# [	Mayer, Michael from IND	IE Notre Dame	35
6.	Patterson, Jarrett	Notre Dame	201		Young, Byron		70 100
6.	Hutchinson, Xavier WR Io from BUF	owa State	205	4. I	from KC through NYG Bennett, Jakorian	OB Maryland	104
7.#	Hill, Brandon	Pittsburgh	248		from HOU O'Connell, Aidan		135
IND	DIANAPOLIS COLTS			5. + 5	from NE Smith, Christopher	OB Georgia	170
1.#	Richardson, Anthony QB F		4 44		from GB through NYJ Burney, Amari	•	203
	Brents, Julius				from NYG through HOU		
	Downs, JoshWR N		79	7. \$	Silvera, Nesta Jade from NE	OT Arizona State	231
4.	Freeland, Blake T B Adebawore, Adetomiwa DT N		106 110	LOS	ANGELES CHARGER	S	
5.	from TEN through ATL Rush, Darius	South Carolina	138		Johnston, Quentin		21 54
5.	Scott, Daniel		158		Tuipulotu, Tuli Henley, Daiyan		85
_	from MIN		410		Davis, Derius		125
5.	Mallory, Will TE N from BUF	Alami (Fla.)	162	5. I	McFadden, Jordan	OT Boise State	156 200
5. +	Hull, EvanRB N from DAL	Vorthwestern	176	7. [	reacquired through CHI Duggan, Max	QB TCU	239
6. +	Leo, Titus DE V from MIN	Vagner	211		ANGELES RAMS		
7.#	Jones, Jaylon DB T		221		Avila, Steve	G TCU	36
7.	Witt, Jake	Northern Michigan	236		Young, Byron		77
	CKSONVILLE JAGUARS				Turner, Kobie from NYG		89
1.#	Harrison, Anton	Oklahoma	27	4.	Bennett, Stetson	QB Georgia	128
2.#	Strange, Brenton TE P from SF through CAR & CHI	Penn State	61	5. I	Hampton, Nick from DAL through HOU	B Appalachian State	161
3. # 4.	Bigsby, Tank		88 121	5. + 1	McClendon, Warren from LV through HOU	Γ Georgia	174
	from TB	-		5. + /	Allen, Davisfrom TB	TE Clemson	175
				1			





D	RAFT LIST FOR 20	023					
5. + 6.	Nacua, Puka		177 182	Hawkins, Tre from KC	DB	Old Dominion	209
6.	Mathis, Ochaun LB No from TEN		189	Riley, Jordon			243 254
6.#+	Evans, Zach	lississippi	215	EW YORK JETS			
7. 7.	Evans, EthanP W Taylor, JasonDB O		223 234	McDonald, Will from GB	DE	Iowa State	15
7. +	from PIT  Johnson, DesjuanDT To	oledo	259	# Tippmann, Joe	T	Wisconsin Pittsburgh	43 120
MI	from HOU  AMI DOLPHINS			from PIT through NE # Abanikanda, Israel Barnes, Zaire	RB		143 n 184
2.#	Smith, CamDB So		51	from LV through NE		•	
6.	Achane, DevonRB Te Higgins, ElijahTE St		84 197	Bernard-Converse, Jarri from DAL through LV		LSU	204
7.	Hayes, Ryan T M	lichigan	238	Kuntz, Zack from ARI through LV		Old Dominion	220
	NNESOTA VIKINGS Addison, Jordan	outhorn California	23	HILADELPHIA EAG	IFS		
	Blackmon, Mekhi		102	# Carter, Jalen from CAR through C	DT	Georgia	9
4.	Ward, JayDB LS from KC		134	Smith, Nolan	LB		30 65
	Roy, Jaquelin		141	from HOU Brown, Sydney	DB	Illinois	66
5.	Hall, JarenQB Br from SF		164	from ARI # Ringo, Kelee		Georgia	105
7.#	McBride, DeWayne RB Al from DEN through SF	iabama-Birmingnam	1222	from ARI through HC # McKee, Tanner from NO through HC	QB	Stanford	188
	W ENGLAND PATRIOTS Gonzalez, Christian DB Offrom PIT	regon	17	from NO through HC Ojomo, Moro from KC through DE	DT	Texas	249
2. 3.	White, KeionDE G Mapu, MarteLB Sa		46 76	TTSBURGH STEEL # Jones, Broderick		Georgia	14
4.	from CAR Andrews, Jake	roy	107	from NE  # Porter, Joey	DB	Penn State	32
4.	from LAR Ryland, Chad	laryland	112	from CHI Benton, Keeanu Washington, Darnell			49 93
4. 5.	Sow, Sidy		117 144	from SF through CAI  # Herbig, Nick	R		132
6.#	from ATL through LV Boutte, Kayshon		187	from SF through CAI	R		241
6.	from CAR Baringer, Bryce P M		192	from MIN through DI + Anderson, Spencer	ΞN		251
6. + 6. +	Douglas, Demario		210 214	from LAR			
7.	from LV Bolden, Isaiah	ackson State	245	AN FRANCISCO 49 Brown, Ji'Ayir from MIN		Penn State	87
	•			+ Moody, Jake			99
	W ORLEANS SAINTS Bresee, BryanDT Cl	lemson	29	+ Latu, Cameron Luter, Darrell			101 155
2.	from SF through MIA & DEN Foskey, Isaiah DE No	otre Dame	40	from MIA + Beal, Robert	DE	Coorgia	173
3. #	Miller, Kendre RB TG	CU	71	+ Winters, Dee	LB	TCU	216
4.	Saldiveri, Nick	old Dominion	103	Willis, Brayden			247 253
4.	Haener, Jake QB Fr from JAC		127	+ Graham, Jalen	LB	Purdue	255
5. 6.	Howden, JordanDB M Perry, A.TWR W from PIT through DEN		146 195	EATTLE SEAHAWK Witherspoon, Devon from DEN		Illinois	5
NE	W YORK GIANTS			# Smith-Njigba, Jaxon Hall, Derick			20 37
	Banks, Deonte	laryland	24	from DEN			
2. 3.#	from JAC Schmitz, John Michael C M Hyatt, Jalin		57 73	Charbonnet, Zach # Bradford, Anthony from DEN			52 108
	from CLE through HOU & LAR Gray, Eric		172	Young, Cameron	NT	Mississippi State	123
5. ⊤	Gray, Elic	Marionia	174				





				DRAFT	LIS	T FO	R 20	23
5.#	Morris, Mike	DE Michigan	151	TENNESSEE TITANS	_	N. II		-1
5.	from PIT Oluwatimi, Olusegun	C Michigan	154	1.# Skoronski, Peter			tern	1
5. 6.	Reed, Jerrick		198	from HOU through ARI	QD	Remucky		J
7.	McIntosh, Kenny		237	3. Spears, Tyjae	RB	Tulane		8
		3		from DET through ARI				
				5. Whyle, Josh				14
	MPA BAY BUCCANE		10	6. Duncan, Jaelyn	T	Maryland		18
1.# 2.	Kancey, Calijah		19 48	from ATL 7. Dowell, Colton	W/P	Tannassa	o Martin	22
۷.	Mauch, Cody from DET through GB	G INUITII DAKUIA SIAIE	: 40	7. Dowell, Collott	V I I	Termiesse	C-IVIAI IIII	22
3.	Diaby, YaYa	LB Louisville	82	WASHINGTON COMMA	NDE	RS		
5.	Dennis, SirVocea		153	1.# Forbes, Emmanuel			oi State	1
5. +	Durham, Payne	TE Purdue	171	2. Martin, Jartavius				4
	from LAR	55.1/	404	3. + Stromberg, Ricky				9
6.	Hayes, Josh	DB Kansas State	181	4. Daniels, Braeden		Utah		11
6.	from IND Palmer, Trey	WP Nahraska	191	5. Henry, K.J		Ciemson		13
υ.	from GB through LAR, H		171	6. Rodriguez, Chris		Kentucky		19
6.	Ramirez, Jose		196	7. Jones, Andre			-Lafayette	
		J						
			PLAYE	RS DRAFTED—2023				
	POSITION:	BY COLLEGE:	40	6			RS WITH	
	nsive Backs	Alabama		Syracuse		MAININ		
	Receivers	Georgia		Tulane	ELI	GIBILIT	Y SELEC	J I EI
	packers	Michigan		Wake Forest				In To
	nsive Ends	Clemson		Arizona State	Year	Eligible*		
	ning Backs19	Florida		Ball State	1990	28	18	5
	les18	LSU		Baylor1	1991	23	19	1
Guar	rds	Ohio State	6	Boston College 1	1992	30	21	5
	t Ends	Oregon	6	Bowling Green	1993	34	24	5
	terbacks	Penn State		California	1994	31	25	6
	ers	Pittsburgh		Central Michigan 1	1995 1996	33 24	22 16	2
	e Tackles	Auburn		Florida State	1997	34	25	6
	ers	Oklahoma		Georgia Tech	1998	32	19	3
ı unı	010	Purdue		Jackson State1	1999	35	22	5
ΒY	CONFERENCE:	South Carolina		Kennesaw State 1	2000	26	20	4
Sout	heastern62	Stanford		Liberty1	2001	36	27	5
	en55	Tennessee		Louisiana-Lafayette 1	2002	37	26	2
	ttic Coast32	Texas		Missouri	2003 2004	45 41	32 35	5 5
	2	Houston		New Mexico	2004	49	37	4
	rican Athletic10	lowa		North Carolina State 1	2006	48	33	6
	erence USA	Kansas State		North Dakota State 1	2007	40	29	5
	pendent)	Mississippi		Northern Michigan 1	2008	53	39	4
	Ámerican7	North Carolina		Princeton1	2009	46	41	5
	ntain West5	Northwestern		Rutgers1	2010	53	46	5
	Belt	Southern California		Sacramento State	2011	56	43	8
	ouri Valley2	UCLA		San Jose State	2012 2013	65 73	44 52	8
	Sky	Brigham Young Cincinnati		South Alabama	2013	102	61	6
iy c	South	Iowa State		Southern Methodist 1	2015	84	55	6
	t Lakes Intercollegiate1	Kentucky		Southern Mississippi 1	2016	107	70	8
		Louisville		Stephen F. Austin	2017	103	67	8
Iorth	neast1	Miami (Fla.)		Tennessee-Martin1	2018	119	70	5
	Valley	Michigan State	3	Texas Tech1	2019	135	73	7
	h Atlantic	Minnesota		Toledo	2020	115	72	6
	hland1	Notre Dame		Troy1	2021	128 100	100 69	9
oult	hwestern Athletic 1	Old Dominion		Virginia1	2022 2023	82	69 74	7
		Texas A&M Utah		Virginia Tech	2023	UZ	, 4	- 1
		Wisconsin		Washington State 1	*Plavi	ers who fuli	filled their (	deare
		Appalachian State		West Virginia		ements wit		
		Arkansas		Western Kentucky 1		e-football e		
		Boise State	2	Western Michigan1	eligibi	le for select	tion are inc	dude
		Eastern Michigan	2	William & Mary1				
		Mississippi State		Wingate1				
		Nebraska						
		Oklahoma State Oregon State						



#### **INSTANT REPLAY**

The NFL uses a system of Instant Replay Review to aid officiating. The following procedures will be used:

Coach Challenges: In each game, a team will be permitted two challenges that will initiate Instant Replay reviews. The Head Coach can initiate a challenge by throwing a red flag onto the field of play before the next legal snap or kick. Each challenge requires an available team timeout. A team that is out of timeouts, or has used all its available challenges, may not attempt to initiate a challenge. If a challenge is unsuccessful, the team will be charged a timeout. If a team is successful on both of its challenges, it is allowed a third challenge, but a fourth challenge will not be permitted.

The Head Coach may challenge on-field rulings identified in the Reviewable Plays section below, except for those plays that only the Replay Official can challenge. If a team initiates a challenge when it is not permitted to do so, it will be charged a timeout. The penalty for initiating a challenge when a team has exhausted its timeouts is a loss of 15 yards.

Replay Official Request for Review: Only the Replay Official or the Senior Vice President of Officiating or his or her designee may challenge a play that 1) begins after the two-minute warning of each half, 2) happens throughout any overtime period, 3) happens when points are scored by either team, 4) is a Try attempt (successful or unsuccessful), or 5) in which the final on-field ruling includes:

- · An interception by an opponent;
- A fumble or backward pass recovered by an opponent or that goes out of bounds through the opponent's end zone;
- A possession by the kicking team at the end of any free kick or scrimmage kick down;
- A play in which the offense failed to reach the line to gain on fourth down; or
- A disqualification of a player.

Such plays can be challenged only by the Replay Official or the Senior Vice President of Officiating or his or her designee, including when a foul is committed on the play that, if accepted, would negate the on-field ruling.

There is no limit to the number of Replay Reviews that may be initiated by the Replay Official. The Replay Official may only challenge a play until the next legal snap or kick.

Replay Reviews: All Replay Reviews will be conducted by the Senior Vice President of Officiating or his or her designee. Reviews are conducted in consultation with the Replay Official and the Referee, who will have access to a field-level video monitor. An on-field ruling will be changed only when the Senior Vice President of Officiating or his or her designee determines that clear and obvious video evidence warrants a change.

A replay-review decision must be made within 60 seconds from when video is sent to the hand-held, field-level device.

All reviewable aspects of the play may be examined and are subject to reversal, even if not identified in a coach's challenge or if not the specific reason for a Replay Official's request for review.

**Reviewable Plays**: The Replay System will cover the following play situations:

- A. Plays involving possession.
- B. Plays involving touching of either the ball or the ground.
- C. Plays governed by the goal line.
- Plays governed by the boundary lines.
- Plays governed by the line of scrimmage.
- F. Plays governed by the line to gain.
- G. Number of players on the field, even when a foul is not called.
- H. Game administration:
  - Penalty enforcement.
  - b. Proper down.
  - c. Spot of a foul.
  - d. Status of the game clock.
- Disqualification of a player for football and non-football acts.
- J. Other reviewable plays:
  - Direction of a pass.
  - b. Illegal forward pass
  - c. Field goal or Try attempt.
  - d. Illegal forward handoff.
  - e. Ball touching a foreign object.

When the on-field ruling results in a dead ball (e.g., score, down by contact, incomplete pass, etc.), and following replay review, it is determined that possession was lost before the ball should have been ruled dead, possession can be awarded to a player who clearly recovers a loose ball in the immediate continuing action. When the on-field ruling is an incomplete pass and there is no clear recovery, the ball will be awarded to the team last in possession at the spot where it lost possession. A loose ball that touches out of bounds is deemed a clear recovery by the player who last possessed the ball. A preliminary ruling by on-field officials of which team recovered the ball can also constitute a clear recovery.

When a ruling is changed in replay, the game clock will be reset to the time when the ball should have been declared dead and the clock status is determined by rule. The game clock is not reset if the on-field ruling is not changed in replay.

When a changed ruling after the two-minute warning results in a game clock that would start before the snap, the clock is reset to the time when the play should have ended, and the clock will run for 10 seconds from the reset time. If less than 10 seconds remain in the half or the game, the half or the game is over. Either team may use a team timeout to avoid the 10-second runoff.



# **INSTANT REPLAY**

#### **INSTANT REPLAY HISTORY**

From 1986-91, a limited system of Instant Replay was used on a year-by-year basis. Replay also was experimented with during the 1996 and 1998 preseasons.

For the 1999 season, the NFL introduced a system of Referee Replay Review to aid officiating. That system was extended on a one-year basis for the 2000 season and then approved for the next three years through 2003. The system was extended on a five-year basis in March 2004 and was later installed permanently in March 2007.

Following are the results of the different systems:

#### REGULAR SEASON, 1986-91

		Plays Closely	
Year	Games	Reviewed	Reversals
1986	224	374	38
1987	210	490	57
1988	224	537	53
1989	224	492	65
1990	224	504	73
1991	224	570	90
TOTAL	1,330	2,967	376

#### PRESEASON, 1996 & 1998

Year	Games	Plays Closely Reviewed	Reversals
1996	10	13	3
1998	10	10	3
TOTAL	20	23	6

REGULAR SEASON, 1999-2022

		Total Replay	Coaches	Total Replay
Year	Games	Stoppages	Challenges	Reversals
1999	248	195	133	57
2000	248	247	179	84
2001	248	258	191	89
2002	256	294	208	94
2003	256	255	184	66
2004	256	283	233	88
2005	256	295	223	92
2006	256	311	237	107
2007	256	327	250	122
2008	256	315	229	117
2009	256	328	228	126
2010	256	361	252	133
2011	256	390	209	172
2012	256	435	157	170
2013	256	423	183	185
2014	256	439	165	151
2015	256	415	201	176
2016	256	345	168	149
2017	256	429	182	196
2018	256	349	156	172
2019	256	417	217	196
2020	256	364	148	198
2021	272	279	131	158
2022	271	283	131	164
TOTAL	6,151	8,037	4,595	3,262

Information on these two pages as of May 2023





#### **WAIVER & PERSONNEL INFORMATION**

The waiver system is a procedure by which player contracts or NFL rights to players are made available by a club to other clubs in the league. During the procedure, the 31 other clubs either file claims to obtain the players or waive the opportunity to do so-thus the term "waiver." Claiming clubs are assigned players on a priority based on the inverse of won-and-lost standing. The claiming period is 24 hours from the first business day after the Super Bowl through the conclusion of the regular season. If a player passes through waivers unclaimed, he becomes a free agent. All waivers are no recall and no withdrawal. Under the Collective Bargaining Agreement, from the beginning of the waiver system each year through the trading deadline, any veteran who has acquired four years of pension credit is not subject to the waiver system if the club desires to release him. After the trading deadline, such players are subject to the waiver system.

#### **ACTIVE/INACTIVE LIST**

The Active/Inactive List is the principal status for players participating for a club. It consists of all players under contract who are eligible for preseason, regular-season and postseason games. Clubs are permitted to open training camp with no more than 90 players under contract and thereafter must meet a mandatory roster reduction prior to the season-opener. Clubs will be permitted an Active List of 47 players (or 48 players if teams carry eight offensive linemen) and an Inactive List of five or six players to complete their 53-player rosters for each regular-season and postseason game. A club that does not carry three quarterbacks on its 47/48-player Active List is permitted to designate one quarterback from its Inactive List as its emergency Third Quarterback. A Third Quarterback can be activated during a game if the club's first two quarterbacks are disqualified, injured or undergoing a medical examination. In addition, each club is permitted to elevate two players from its Practice Squad each week to increase its roster to 54 or 55 players. An emergency Third Quarterback may not be an elevated Practice Squad player.

#### PRACTICE SQUAD

Clubs are permitted to establish Practice Squads of up to 16 players who are eligible to participate in practice, but these players remain free agents and are eligible to sign with any other team.

#### PRESEASON ROSTER DATES, 2023

Aug. 29	Roster reduction	to 53 players
Aug. 30	Teams establish	practice squads

In addition to the squad limits described above, the overall roster limit of 90 players remains in effect throughout the regular season and postseason. The overall limit is applicable to players on a team's Active, Inactive and certain exempt lists, players on the Practice Squad, and players on the Reserve List as Injured, Physically Unable to Perform, Non-Football Illness/Injury, and Suspended by Club.

#### **RESERVE LIST**

The Reserve List is a status for players who, for reasons of injury, retirement, military service, or other circumstances, are not immediately available for participation with a club. Except for eight players who must be Designated for Return, players on Reserve/Injured are not eligible to practice or return to the Active/Inactive List in the same season that they are placed on Reserve. Players in the category of Reserve/Retired, Reserve/Did Not Report or Reserve/Exclusive Rights, and players who were placed in the category of Reserve/Left Squad in a previous season, may not be reinstated after a club's Week 13 game. No reinstatement may occur in the last five weeks of the regular season through the postseason.

#### ANNUAL ACTIVE PLAYER LIMITS

2023	**^47
2020-22	^47
2011-19	46
1991-2010	**45
1985-90	45
1983-84	49
1982	†45-49
1978-81	45
1975-77	43
1974	47
1964-73	40
1963	37
1961-62	36
1960	38
1959	36
1957-58	35
1951-56	33
1949-50	32
1948	
1947	*35-34
1945-46	33
1943-44	28
1940-42	33
1938-39	30
1936-37	25
1935	24
1930-34	20
1926-29	
1925	

- \* 35 for first three games
- † 45 for first two games
  \*\* Plus a third quarterback
- ^ 48 if activating eight offensive linemen

AMERICAN FOOTBALL LEAGUE	Limit
1966-69	40
1965	38
1964	34
1962-63	33
1960-61	35

#### NFL FREE AGENCY MOVEMENT

The following chart details veteran free agents who signed with new teams:

THE	The following chart details veteral free agents who signed with fiew teams.							
	Unrestricted	Restricted	Transition	Franchise	TOTALS			
1993	108	8	4	1	121			
1994	121	7	4	0	132			
1995	171	6	2	0	179			
1996	100	4	2	0	106			
1997	86	2	2 2 2 1	0	90			
1998	112	4		2	119			
1999	115	2	1	0	118			
2000	107	4	0	0	111			
2001	93	4	0	0	97			
2002	130	1	0	0	131			
2003	111	5	1	0	117			
2004	124	1	1	0	126			
2005	104	3	0	0	107			
2006	149	4	1	0	154			
2007	126	4	0	0	130			
2008	132	3	0	0	135			
2009	128	0	0	0	128			
2010	51	1	0	0	52			
2011	163	0	0	0	163			
2012	143	0	0	0	143			
2013	165	0	0	0	165			
2014	159	1	0	0	160			
2015	141	0	1	0	142			
2016	128	2 2 3	0	0	130			
2017	169	2	0	0	171			
2018	172		0	0	175			
2019	155	0	0	0	155			
2020	169	0	0	0	169			
2021	188	0	0	0	188			
2022	193	0	0	0	193			
2023	214	0	0	0	214			








# The AFC

Baltimore Ravens	
Buffalo Bills	49
Cincinnati Bengals	
Cleveland Browns	61
Denver Broncos	67
Houston Texans	73
Indianapolis Colts	79
Jacksonville Jaguars	85
Kansas City Chiefs	91
Las Vegas Raiders	97
Los Angeles Chargers	
Miami Dolphins	109
New England Patriots	115
New York Jets	121
Pittsburgh Steelers	127
Tennessee Titans	133











**American Football Conference North Division** 

1 Winning Drive Owings Mills, MD 21117 Telephone: (410) 701-4000

Team Colors: Black, Purple, Metallic Gold

#### 2023 SCHEDULE

**PRESEASON** 

Aug. 12	rilliaucipilia	.7.00	LIAI
Aug. 21	at Washington		
Aug. 26	at Tampa Bay	.7:00	PΜ
REGUL#	AR SEASON		
Sept. 10	Houston	.1:00	PΜ
Sept. 17	at Cincinnati	.1:00	PM
Sept. 24	Indianapolis	.1:00	PΜ
Oct. 1	at Cleveland	.1:00	PM
Oct. 8	at Pittsburgh	.1:00	PΜ
Oct. 15	vs. Tennessee (London).	.9:30	ΑM
Oct. 22	Detroit	.1:00	PΜ
Oct. 29	at Arizona	.4:25	PΜ
Nov. 5	Seattle		
Nov. 12	Cleveland		
Nov. 16	Cincinnati (Thu)	.8:15	PΜ
Nov. 26	at L.A. Chargers	.8:20	PM
	BYE		
Dec. 10	L.A. Rams		
Dec. 17	at Jacksonville		
Dec. 25	at San Francisco (Mon)	.8:15	PΜ
Dec. 31	Miami	.1:00	PΜ
TBD	Pittsburgh		
	s ET; During the Flex Sch		
Windo	ows, the games initially sc	hedui	ed

subject to change. Stadium: M&T Bank Stadium 1101 Russell Street Baltimore, MD 21230

for Sunday Night Football, Monday

Night Football, and Thursday Night

Football are tentatively scheduled and

Opened: 1998 Capacity: 70,745 Playing Surface: Grass

Training Camp:

1 Winning Drive Owings Mills, MD 21117

#### CLUB OFFICIALS

Owner: Steve Bisciotti President: Sashi Brown Executive Vice President & General Manager: Eric DeCosta Executive Vice President: Ozzie Newsome

Senior Advisor to the General Manager:

Pat Moriarty
Chief Medical Officer: Dr. Andrew Tucker
Senior Vice President of Ravens Media:
Michelle Andres

Senior Vice President of Marketing: Brad Downs Senior Vice President/General Counsel: Brandon Etheridge

Senior Vice President of Finance/Chief Financial Officer: Jeff Goering Senior Vice President of Ticket Sales &

Operations: Baker Koppelman Senior Vice President of People, Culture & Inclusion: Elizabeth Mearman

Senior Vice President/Chief Sales Officer: Kevin Rochlitz

Senior Vice President of Stadium

Operations: Rich Tamayo Senior Vice President of Communications: Chad Steele

Vice President of Suite Sales & Service: Theresa Abato

Vice President of Corporate Sales & Suites: Aaron Cline

Vice President of Stadium Operations: John Cline Vice President of Finance: Jim Coller Vice President of Community Relations:

Heather Darney Senior Video Operations Advisor: Jon Dubé Vice President of Football Video

Operations: Mark Bienvenu Vice President of Team Travel: Joan Fennekohl Vice President of Operations: Simon Gelan Vice President of Public Relations: Patrick Gleason

Vice President of Client Services: Kate Kasabula Vice President of Information Technology: Asheesh Kinra

Vice President of Broadcasting &

Gameday Productions: Jay O'Brien Vice President of Security: Craig Singleterry Director of Player Personnel: Joe Hortiz Director of Player Personnel: George Kokinis Vice President of Football Administration: Nick Matteo

Director of College Scouting: David Blackburn Assistant Director of Player Personnel: Mark Azevedo

Senior Player Personnel Executive: Vincent Newsome

Director of Research & Development: David McDonald

National Scout: Andrew Raphael Scouts: Houegnon 'Q' Attenoukon, Brandon Berning, Joey Cleary, Corey Frazier, Patrick McDonough, Chas Stallard, Bobby Vega, Kevin Weidl

Scouting Research & Development Manager: Steve Clagett
Manager, Player Evaluations & Analytics:
Corey Krawiec
Manager of Data and Decision Science:

Derrick Yam
Chief of Staff to the GM: Jenn Hoffman Director of Player Engagement: Jameel McClain Senior Advisor to Player Engagement: O.J. Brigance

Strength and Conditioning Coordinator: Scott Elliott

Head Certified Athletic Trainer: Adrian Dixon Head Equipment Manager: Kenico Hines Director of Football Research: Scott Cohen Head Groundskeeper (UAPC): Bryan Filkins Head Groundskeeper

(M&T Bank Stadium): Sean Kauffman

#### COACHING HISTORY

(259-202-1)

Records include postseason games Ted Marchibroda ......16-31-1 1996-98 1999-2007 Brian Billick.....85-67-0 2008-John Harbaugh......158-104-0

#### PAID ATTENDANCE, 2022

Home 547,190 Away 592,056 Total 1,139,246 Single-game home record, 71,547 (1/15/12) Single-season home record,

#### 2023 DRAFT CHOICES

613,640 (2021)

·	23 DRALL CIL	Oic	,_3
2d	Name	Pos	College
1	Zay Flowers	WR	Boston College
3	Trenton Simpson	LB	Clemsor
4	Tavius Robinson	LB	Mississipp
5	Kyu Blu Kelly	DB	Stanford
6	Sala Aumavae-Laulu	Τ	Oregor
7	Andrew Vorhees	G S	outhern California





2022 TEAN	1 RECORD
-----------	----------

REGULAR SEASON (10-7)								
Date	Opponent		Result					
Sept. 11	at N.Y. Jets	W	24-9					
Sept. 18	MIAMI	L	38-42					
Sept. 25	at New England	W	37-26					
Oct. 2	BUFFALO	L	20-23					
Oct. 9	CINCINNATI	W	19-17					
Oct. 16	at N.Y. Giants	L	20-24					
Oct. 23	CLEVELAND	W	23-20					
Oct. 27	at Tampa Bay	W	27-22					
Nov. 7	at New Orleans	W	27-13					
Nov. 20	CAROLINA	W	13-3					
Nov. 27	at Jacksonville	L	27-28					
Dec. 4	DENVER	W	10-9					
Dec. 11	at Pittsburgh	W	16-14					
Dec. 17	at Cleveland	L	3-13					
Dec. 24	ATLANTA	W	17-9					
Jan. 1	PITTSBURGH	L	13-16					
Jan. 8	at Cincinnati	L	16-27					

PU313EA3UN (U-1)							
Date	Opponent	Resul					
Jan. 15	at Cincinnati	L 17-2					

### SCORE BY PERIODS

Team	66	118	80	86	0 —	350
Opponents	46	86	55	128	0 —	315

#### **2022 TEAM STATISTICS**

	Team	Opp.
Total First Downs	337	323
Rushing	167	91
Passing	149	206
Penalty	21	26
3rd Down: Made/Att	91/218	73/209
3rd Down Pct.	41.7	34.9
4th Down: Made/Att	8/20	15/24
4th Down Pct.	40.0	62.5
Possession Avg.	31:10	28:50
Total Net Yards	5760	5513
Avg. Per Game	338.8	324.3
Total Plays	1052	1047
Avg. Per Play	5.5	5.3
Net Yards Rushing	2720	1566
Avg. Per Game	160.0	92.1
Total Rushes	526	406
Net Yards Passing	3040	3947
Avg. Per Game	178.8	232.2
Sacked/Yards Lost	38/162	48/305
Gross Yards	3202	4252
Att./Completions	488/300	593/394
Completion Pct.	61.5	66.4
Had Intercepted	13	14
Punts/Average	57/45.9	68/46.8
Net Punting Avg.	57/40.9	68/41.6
Penalties/Yards	82/678	79/650
Fumbles/Ball Lost	21/8	19/11
Touchdowns	34	32
Rushing	14	11
Passing	19	20
Returns	1	1

#### 2022 INDIVIDUAL STATISTICS

ZUZZ IIVD	2022 INDIVIDUAL STATISTICS											
PASSING	Att	Cmp	Yds	Cmp%	Yds/Att	TD	TD%	Int	Int%	LG	Sk/Lost	Rtng
L.Jackson	326	203	2242	62.3	6.88	17	5.2	7	2.1	75t	26/114	91.1
Huntley	112	75	658	67.0	5.88	2	1.8	3	2.7	40	7/34	77.2
Brown	49	22	302	44.9	6.16	0	0.0	2	4.1	47	5/14	48.2
Proche	1	0	0	0.0	0.00	0	0.0	1	100.0		0/0	0.0
Team	488	300	3202	61.5	6.56	19	3.9	13	2.7	75t	38/162	82.5
Opponents	593	394	4252	66.4	7.17	20	3.4	14	2.4	60t	48/305	88.7

	TD	TD	TD	TD			
SCORING	Tot	Rul	Rec	Rt	PAT FGS	Saf	Pts
Tucker	0	0	0	0	31/32 37/43	0	142
Andrews	5	0	5	0		0	32
Drake	5	4	1	0		0	30
Duvernay	5	1	3	1		0	30
Dobbins	3	2	1	0		0	18
Edwards	3	3	0	0		0	18
L.Jackson	3	3	0	0		0	18
Likely	3	0	3	0		0	18
Bateman	2	0	2	0		0	12
Oliver	2	0	2	0		0	12
Robinson	2	0	2	0		0	12
Huntley	1	1	0	0		0	8
Team	34	14	19	1	31/32 37/43	0	350
Opponents	32	11	20	1	28/29 31/38	0	315
2-Pt Conv:	Andı	ews	, Hu	ıntle	ey. Team 2-2.		
Opponents	1-3.						

RUSHING	No.	Yds	Avg	LG	TD
L.Jackson	112	764	6.8	79t	3
Dobbins	92	520	5.7	44	2
Drake	109	482	4.4	40	4
Edwards	87	433	5.0	37	3

Hill	49	262	5.3	34	0
Huntley	43	137	3.2	14	1
Duvernay	12	84	7.0	18	1
Davis	8	18	2.3	10	0
Ricard	7	16	2.3	5	0
Andrews	3	8	2.7	4	0
Isabella	1	1	1.0	1	0
Brown	3	-5	-1.7	-1	0
Team	526	2720	5.2	79t	14
Opponents	406	1566	3.9	31	11

RECEIVING	No.	Yds	Avg	LG	TD
Andrews	73	847	11.6	36	5
Robinson	48	458	9.5	31	2
Duvernay	37	407	11.0	31	3
Likely	36	373	10.4	34	3
Drake	17	89	5.2	15	1
Bateman	15	285	19.0	75t	2
Oliver	14	149	10.6	40	2
Hill	12	58	4.8	15	0
Ricard	11	74	6.7	19	0
D.Jackson	9	153	17.0	62	0
Proche	8	62	7.8	12	0
Dobbins	7	42	6.0	20	1
Kolar	4	49	12.3	15	0

Wallace	4	33	8.3	12	0
Watkins	3	119	39.7	47	0
Davis	2	4	2.0	7	0
Team	300	3202	10.7	75t	19
Opponents	394	4252	10.8	60t	20

. ,	20	0.1		2.1	001	10/00		00.7
II	NTERC	EPTIC	ONS	No.	Yds	Avg	LG	TD
Ν	1.Willia	ms		4	33	8.3	33	0
Н	lumphr	еу		3	26	8.7	26	0
C	)ueen			2	11	5.5	11	0
S	mith			1	19	19.0	19	0
Р	eters			1	8	8.0	8	0
Н	louston			1	5	5.0	5	0
Р	ierre-P	aul		1	3	3.0	3	0
В	ynes			1	0	0.0	0	0
Ī	eam			14	105	7.5	33	0
C	)ppone	nts		13	62	4.8	27	0

PUNTING	No.	Yds	Avg	Net	ТВ	In20	LG	В
Stout	57	2618	45.9	40.9	7	26	69	0
Team	57	2618	45.9	40.9	7	26	69	0
Onnononte	60	2100	16.0	11.6	7	22	76	_

PUNT						
RETURNS	Ret	FC	Yds	Avg	LG	TD
Duvernay	16	18	190	11.9	46	0
Proche	4	2	24	6.0	9	0
Team	20	20	214	10.7	46	0
Opponents	22	20	149	6.8	18	0

KICKOFF					
RETURNS	No.	Yds	Avg	LG	TD
Duvernay	15	383	25.5	103t	1
Hill	10	247	24.7	56	0
Boyle	1	14	14.0	14	0
Ricard	1	15	15.0	15	0
Team	27	659	24.4	103t	1
Opponents	26	552	21.2	47	0

FIELD GOALS	1-19	20-29	30-39	40-49	50+
Tucker	0/0	13/13	11/11	4/5	9/14
Team	0/0	13/13	11/11	4/5	9/14
Opponents	0/0	7/7	15/16	5/9	4/6

SACKS	No.
Houston	.9.5
Campbell	5.5
Madubuike	5.5
Queen	5.0
Humphrey	3.0
Oweh	3.0
Pierre-Paul	.3.0
Bowser	2.0
Hamilton	2.0
Smith	.2.0
Bynes	.1.0
Copeland	.1.0
Jones	.1.0
Ojabo	.1.0
Peters	.1.0
Urban	.1.0
B.Washington	1.0
Stephens	.0.5





#### 2023 COACHING STAFF

John Harbaugh, Head Coach

Pro Career: Super Bowl-winning head coach John Harbaugh enters his 16th season at the helm in Baltimore. He has led the Ravens to a playoff berth in 10 (2008-12, 2014, 2018-20, 2022) of his 15 full seasons, and in 2012, captured the franchise's second Super Bowl championship. Under Harbaugh's guidance, Baltimore is one of five teams with at least 10 playoff berths in the past 15 seasons, joining New England (12), Green Bay (11), Kansas City (10) and Seattle (10). Harbaugh has also led the Ravens to playoff berths in four (2018-20, 2022) of the past five seasons, producing the league's thirdmost regular-season victories (53, tied with Buffalo and Green Bay) during that span. In 2019, Harbaugh became the first Ravens coach to win Associated Press NFL Coach of the Year, leading the Ravens to the AFC's No. 1 playoff seed and a franchise-best 14-2 record. Baltimore also won a franchise-record 12-straight games to close out the regular season. In 2018, Baltimore (10-6) captured the AFC North Division title, earning a Wild Card berth. In 2014, the Ravens posted a 10-6 record en route to capturing a 30-17 victory at Pittsburgh in the Wild Card round. In 2012 the Ravens seized the franchise's second Super Bowl championship. Baltimore topped the Colts in the Wild Card round and followed that by earning a Divisional Round victory over top-seeded Denver before advancing to Super Bowl XLVII with a win in the AFC Championship Game at New England. In the Super Bowl in New Orleans, the Ravens bested the San Francisco 49ers, 34-31. In his initial season with the team (2008), Harbaugh led Baltimore to an 11-5 record and a berth in the AFC Championship Game. Baltimore set an NFL record that season for most total wins (13) by a team with both a rookie head coach and a rookie starting quarterback (Joe Flacco). Harbaugh spent his first 10 NFL seasons (1998-2007) with the Philadelphia Eagles. He was the team's secondary coach in 2007, after nine seasons as its special teams coordinator. In 2001, he was voted the NFL's Special Teams Coach of the Year by his peers. Career record: 158-104.

Background: Played defensive back at Miami (Ohio) from 1980-83, earning a degree in political science. Coached collegiately at Western Michigan (1984-86), Pittsburgh (1987), Morehead State (1988), Cincinnati (1989- 1996), and Indiana (1997).

Personal: Born in Perrysburg, Ohio, on Sept. 23, 1962, Harbaugh and his wife, Ingrid, have a daughter, Alison. Son of longtime college coach Jack. His brother, Jim, head coach at Michigan, played for the Ravens in 1998. John's brother-in-law, Tom Crean, a longtime college head basketball coach, is married to the brothers' sister. Joani.

#### ASSISTANT COACHES

Danny Breyer, offensive quality control; June 2, 1990; Cincinnati, Ohio. Attended Akron. No college or pro playing experience. College coach: Illinois 2009, Akron 2010-12, Indiana 2013. Pro coach: Tampa Bay Buccaneers 2016-18, Atlanta Falcons 2020-22. Joined Ravens in 2023.

Randy Brown, special teams/specialists; born July 30, 1967; Mariton, N.J. Kicker Catawba 1985-88. No pro playing experience. Pro coach: Chicago Bears 1998-2000, Philadelphia Eagles 2004-05. Joined Ravens in 2008.

Joe D'Alessandris, offensive line; born April 29, 1954; Aliquippa, Pa. Guard Western Carolina 1972-76. No pro playing experience. College coats, Western Carolina 1977-78, Livingston 1979-83, Memphis 1984-85, Tennessee-Chattanooga 1986-89, Samford 1993, Texas A&M 1994, Pittsburgh 1996, Duke 1997-2001, Georgia Tech 2002-07. Pro coach: Ottawa Rough Riders (CFL) 1990, Birmingham Fire (WLAF) 1991-92, Memphis Pharaohs (AFL) 1995, Kansas City Chiefs 2008-09, Buffalo Bills 2010-12, San Diego Chargers 2013-15. Joined Ravens in 2017.

Mike Devlin, assistant offensive line; born Nov. 16, 1969; Blacksburg, Va. Guard Iowa 1990-93. Pro guard and center Buffalo Bills 1993-95, Arizona Cardinals 1996-99. College coach: Toledo 2004-05. Pro coach: Arizona Cardinals 2000-03. New York Jets 2006-14, Houston Texans 2015-20. Joined Ravens in 2022.

Kerry Dixon, assistant quarterbacks; born May 16, 1982; Houston, Texas. Quarterback Baylor 2000-01, Hampton 2002-03. College coach: Morgan State 2007, Texas Southern 2008, Stillman 2009, Montana State 2010-11, Florida Atlantic 2012-13, Florida International 2014, Florida 2015-17, Toledo 2018, Georgia Tech 2019-21. Joined Ravens in 2022.

George Godsey, tight ends; born Jan. 1, 1979; Tampa, Fla. Quarterback Georgia Tech 1998-2001. Pro quarterback Tampa Storm (AFL) 2003. College coach: Central Florida 2004-10. Pro coach: New England Patriols 2011-13, Houston Texans 2014-16, Detroit Lions 2017-18, Miami Dolphins 2019-21. Joined Ravens in 2022.

Chris Hewitt, pass game coordinator/secondary; born July 22, 1974; Kingston, Jamaica. Defensive back Cincinnali 1993-96. Pro defensive back New Orleans Saints 1997-99. College coach: Notre Dame 2003, Rutgers 2004-11. Pro coach: Joined Ravens in 2012.

Chris Horton, special teams coordinator; born Dec. 29, 1984; Los Angeles, Calif. Safety UCLA 2003-07. Pro safety Washington 2008-11, New York Giants 2012. Pro coach: Seattle Seahawks 2013. Joined Ravens in 2014.

Greg Lewis, wide receivers; born Feb. 12, 1980; Chicago, III. Wide receiver Illinois 1999-2002. Pro wide receiver Philadelphia Eagles 2003-08, Minnesola Vikings 2009-10. College coach: San Diego State 2012, San Jose State 2013, Pittsburgh 2014. Pro coach: New Orleans Saints 2015, Philadelphia Eagles 2016, Kansas City Chiefs 2017-22. Joined Ravens in 2023.

Mike Macdonald, defensive coordinator; born June 26, 1987; Boston, Mass. Attended Georgia. No college or pro playing experience. College coach: Georgia 2011-13, Michigan 2021. Pro coach: Baltimore Ravens 2014-20. Rejoined Ravens in 2022.

Tee Martin, quarterbacks; born June 25, 1978; Mobile, Ala. Quarterback Tennessee 1996-99. Pro quarterback Pittsburgh Steelers 2001, Oakland Raiders 2003. College coach: Morehouse College 2006, New Mexico 2009, Kentucky 2010-11, Southern California 2012-18, Tennessee 2019-20. Pro coach: Joined Rayens in 2021.

Todd Monken, offensive coordinator; born Feb. 5, 1966; Wheaton, III. Ouarterback Knox College 1987-89. No pro playing experience. College coach: Grand Valley State 1989-90, Notre Dame 1991-92, Eastern Michigan 1993-99, Louisiana Tech 2000-01, Oklahoma State 2002-04 and 2011-12, LSU 2005-06, Southern Miss 2013-15, Georgia 2020-22. Pro coach Jacksonville Jaguars 2007-10, Tampa Bay Buccaneers 2016-18, Cleveland Browns 2019, Joined Ravens in 2023.

Zachary Orr, inside linebackers; born June 9, 1992; Fairfax, Va. Linebacker North Texas 2011-14. Pro linebacker Baltimore Ravens 2014-16. Pro coach: Baltimore Ravens 2017-20. Jacksonville Jaquars 2021. Rejoined Ravens in 2022.

Matt Robinson, defensive quality control; born Dec. 31, 1991; Columbia, Md. Linebacker/defensive back Maryland 2010-14. Pro linebacker Jacksonville Jaguars 2015. College coach: Maryland 2019-20. Pro coach: Joined Ravens in 2021

Chuck Smith, outside linebackers; born Dec. 21, 1969; Athens, Ga. Linebacker Northeastern Oklahoma A&M 1988-89, Tennessee 1990-91. Pro linebacker Atlanta Falcons 1992-99, Carolina Panthers 2000. College coach: Tennessee 2010. Pro coach: New York Jets 2009. Joined Ravens in 2023.

Daniel Stern, defensive quality control; born Jan. 11, 1994; Baltimore, Md. Attended Yale. No college or pro playing experience. No college coaching experience. Pro coach: Joined Ravens in 2016.

Travis Switzer, offensive quality control; born Nov. 10, 1992; Lancaster, Pa. Center Akron 2011-14. No pro playing experience. No college coaching experience. Pro coach: Joined Ravens in 2017.

Willie Taggart, running backs; born Aug. 27, 1976; Bradenton, Fla. Quarterback Western Kentucky. College coach: Western Kentucky 1999-2006, 2010-12, Stanford 2007-09, South Florida 2013-16, Oregon 2017, Florida State 2018-19, Florida Atlantic 2020-22. Pro coach: Joined Ravens in 2023





Anthony Weaver, assistant head coach/defensive line; born July 28, 1980; Killeen, Texas. Defensive end Notre Dame 1998-2001. Pro defensive end Baltimore Ravens 2002-05, Houston Texans 2006-08. College coach: Florida 2010, North Texas 2011. Pro coach: New York Jets 2012, Buffalo Bills 2013, Cleveland Browns 2014-15, Houston Texans 2016-20. Joined Ravens in 2021.

T.J. Weist, special teams; born June 25, 1965; Bay City, Mich. Wide receiver Alabama 1985-87. No pro playing experience. College coach: Alabama 1988-90, Michigan 1990-93 and 2015, Southern Illinois 1994-96, Tulsa 1996-97, Indiana 1997-2001,

Western Kentucky 2002-09, Cincinnati 2010-13, Connecticut 2013, South Florida 2016. Pro coach: Joined Ravens in 2018.

Keith Williams, assistant wide receivers; born June 18, 1971; Lima, Ohio. Wide receiver San Diego State 1991-93. Pro wide receiver Washington Redskins 1994, Frankfurt Galaxy (WLAF) 1995, Saskatchewan Roughriders (CFL) 1995-96. College coach: Solano College 2000, San Jose State 2001-04, San Jose City College 2005-08, Fresno State 2009-11, Tulane 2012-14, Nebraska 2015-17. Pro coach: San Antonio Commanders (AAF) 2019. Joined Ravens in 2021.

Dennard Wilson, defensive backs; born March 31, 1982; Upper Marlboro, Md. Defensive back Maryland 2000-03. Pro defensive back Washington Redskins 2004. College coach: Maryland 2007-08. Pro coach: Chicago Bears 2008-11, St. Louis Rams 2012-15, Los Angeles Rams 2016, New York Jets 2017-20, Philadelphia Eagles 2021-22. Joined Ravens in 2023.

#### **RECORD HOLDERS**

INDIVIDUAL RECORD	S—CAREER
Rushing (Yds.)	Jamal Lewis, 2000-06
Passing (Yds.)	Joe Flacco, 2008-18
Passing (TDs)	Joe Flacco, 2008-18212
Receiving (No.)	Derrick Mason, 2005-10
Receiving (Yds.)	Derrick Mason, 2005-10 5,777
Interceptions	Ed Reed, 2002-1261
Punting (Avg.)	Sam Koch, 2006-21
Punt Return (Avg.)	Jermaine Lewis, 1996-2001
Kickoff Return (Avg.)	Jacoby Jones, 2012-14
Field Goals	Justin Tucker, 2012-22
Touchdowns (Tot.)	Jamal Lewis, 2000-06
Points	Justin Tucker, 2012-221,502
*Sacks	Terrell Suggs, 2003-18

#### INDIVIDUAL RECORDS—SINGLE SEASON

Rushing (Yds.)	Jamal Lewis, 2003	,066
Passing (Yds.)	Joe Flacco, 2016	,317
Passing (TDs)	Lamar Jackson, 2019	36
Receiving (No.)	Mark Andrews, 2021	.107
Receiving (Yds.)	Mark Andrews, 2021	,361
Interceptions	Ed Reed, 2004, 2008	9
Punting (Avg.)	Sam Koch, 2018	47.4
Punt Return (Avg.)	Jermaine Lewis, 2000	16.1
Kickoff Return (Avg.)	Jacoby Jones, 2012	30.7
Field Goals	Justin Tucker, 2013, 2016	38
Touchdowns (Tot.)	Ray Rice, 2011	15
	Mark Ingram II, 2019	
Points	Justin Tucker, 2022	
*Sacks	Elvis Dumervil, 2014	

#### INDIVIDUAL RECORDS—SINGLE GAME

INDIVIDUAL RECORD	3—SINGLE GAIVIL
Rushing (Yds.)	Jamal Lewis, 9-14-03
Passing (Yds.)	Lamar Jackson, 10-11-21
Passing (TDs)	Tony Banks, 9-10-00 5
	Joe Flacco 10-12-145
	Lamar Jackson, 9-8-19, 11-25-19, 12-12-19 5
Receiving (No.)	Priest Holmes, 10-11-9813
	Steve Smith, Sr., 9-27-15
Receiving (Yds.)	Qadry Ismail, 12-12-99258
Interceptions	Many times
•	Last time by Marcus Williams, 9-18-22
Field Goals	Justin Tucker, 12-16-13 6
Touchdowns (Tot.)	Marcus Robinson, 11-23-03 4
Points	Marcus Robinson, 11-23-03
*Sacks	Michael McCrary, 11-8-98 4.0
	Peter Boulware, 1-7-02 4.0

<sup>\*</sup>Sacks became an official statistic in 1982





						NFL			′22 (	Games/
No.	Name	Pos.	Ht.	Wt.	Birthdate		College	Hometown	How Acq.	Starts
15	Agholor, Nelson	WR	6-0	198	5/24/93	9	Southern California	Tampa, Fla.	UFA(NE)-23	16/7*
89	Andrews, Mark	TE	6-5	247	6/9/95	6	Oklahoma	Scottsdale, Ariz.	D3b-18	15/15
5	Armour-Davis, Jalyn	CB	6-1	195	3/9/99	2	Alabama	Mobile, Ala.	D4b-22	4/1
7	Bateman, Rashod	WR	6-1	197	11/29/99	3	Minnesota	Tifton, Ga.	D1a-21	6/5
3	Beckham Jr., Odell	WR	5-11	198	11/5/92	9	LSU	New Orleans, La.	FA-23	0/0*
94	Blackson, Angelo	DT	6-4	315	11/14/92	9	Auburn	Bear, Del.	FA-23	15/4*
54	Bowser, Tyus	OLB	6-3	242	5/23/95	7	Houston	Tyler, Texas	D2-17	9/4
66	Cleveland, Ben	G	6-6	370	8/25/98	3	Georgia	Toccoa, Ga.	D3a-21	9/1
27	Dobbins, J.K.		5-10	212	12/17/98	4	Ohio State	La Grange, Texas	D2-20	8/8
13	Duvernay, Devin	WR	5-11	202	9/12/97	4	Texas	Sachse, Texas	D3b-20	14/13
35	Edwards, Gus		6-1	238	4/13/95	6	Rutgers	Staten Island, N.Y.	FA-18	9/4
77	Faalele, Daniel		6-8	380	9/11/99	2	Minnesota	Melbourne, Australia	D4a-22	16/1
14	Hamilton, Kyle		6-4	221	3/16/01	2	Notre Dame	Atlanta, Ga.	D1a-22	16/4
40	Harrison, Malik		6-3	259	5/3/98	4	Ohio State	Columbus, Ohio	D3c-20	17/8
43	Hill, Justice		5-10	200	11/14/97	5	Oklahoma State	Tulsa, Okla.	D4a-19	15/0
44	Humphrey, Marlon		6-0	205	8/7/96	7	Alabama	Hoover, Ala.	D1-17	17/17
2	Huntley, Tyler		6-1	204	2/3/98	4	Utah	Hallandale Beach, Fla.	FA-20	6/4
83	Isabella, Andy	WR		188	11/18/96	5	Massachusetts	Mayfield, Ohio	FA-22	5/0*
8	Jackson, Lamar		6-2	230	7/1/97	6	Louisville	Pompano Beach, Fla.	D1b-18	12/12
17	Johnson, Josh		6-3	198	5/15/86	9	San Diego	Oakland, Calif.	FA-23	2/0*
98	Jones, Travis		6-4	334	10/15/99	2	Connecticut	New Haven, Conn.	D3-22	15/3
90 88			6-6	250		2	lowa State	Norman, Okla.	D3-22 D4c-22	2/0
	Kolar, Charlie				10/2/99	2				
80	Likely, Isaiah		6-4	241	4/18/00		Coastal Carolina	Cambridge, Mass.	D4e-22	16/2
64	Linderbaum, Tyler		6-2	305	4/7/00	2	Iowa	Solon, Iowa	D1b-22	17/17
92	Madubuike, Justin		6-3	293	11/17/97	4	Texas A&M	McKinney, Texas	D3a-20	17/16
65	Mekari, Patrick		6-4	305	8/13/97	5	California	Westlake Village, Calif.	FA-19	16/4
46	Moore, Nick		6-2	253	9/12/92	3	Georgia	Snellville, Ga.	FA-20	17/0
78	Moses, Morgan		6-6	320	3/3/91	10	Virginia	North Chesterfield, Va.	UFA(NYJ)-22	
28	Mullen, Trayvon		6-2	200	9/20/97	5	Clemson	Coconut Creek, Fla.	FA-23	9/0*
61	Mustipher, Sam		6-2	332	8/13/96	4	Notre Dame	Owings Mills, Md.	FA-23	17/16*
90	Ojabo, David	OLB		255	5/17/00	2	Michigan	Aberdeen, Scotland	D2-22	2/0
99	Oweh, Odafe	OLB		257	12/15/98	3	Penn State	Howell, N.J.	D1b-21	17/6
53	Phillips, Del'Shawn		6-2	230	9/10/96	4	Illinois	Highland Park, Mich.	FA-22	16/0
58	Pierce, Michael		6-0	355	6/11/92	7	Samford	Daphne, Ala.	FA-22	3/3
10	Proche II, James		5-11	191	9/21/96	4	Southern Methodist	Dallas, Texas	D6-20	15/0
6	Queen, Patrick		6-0	237	8/13/99	4	LSU	Ventress, La.	D1-20	17/17
42	Ricard, Patrick		6-3	305	5/27/94	7	Maine	Spencer, Mass.	FA-17	17/16
51	Ross, Josh		6-0	229	10/31/99	2	Michigan	Southfield, Mich.	FA-22	2/0
25	Seymour, Kevon		6-0	188	11/30/93	6	Southern California	Pasadena, Calif.	FA-21	14/0
74	Sharpe, David		6-6	346	10/21/95	5	Florida	Jacksonville, Fla.	FA-21	0/0
76	Simpson, John		6-4	324	8/19/97	4	Clemson	Charleston, S.C.	FA-22	11/2*
0 t	- Smith, Roquan	ILB	6-1	232	4/8/97	6	Georgia	Montezuma, Ga.	T(Chi)-22	17/17*
79	Stanley, Ronnie	Т	6-6	315	3/18/94	8	Notre Dame	Las Vegas, Nev.	D1-16	11/11
21	Stephens, Brandon	DB	6-1	215	12/29/97	3	Southern Methodist	Plano, Texas	D3b-21	15/4
26	Stone, Geno	S	5-11	209	4/19/99	4	Iowa	New Castle, Pa.	FA-21	17/7
11	Stout, Jordan	Р	6-3	214	4/8/98	2	Penn State	Cedar Bluff, Va.	D4d-22	17/0
87	Thomas, Mike	WR	6-1	197	8/16/94	8	Southern Mississippi	Chicago, III.	FA-22	10/2*
9	Tucker, Justin	Κ	6-1	184	11/21/89	12	Texas	Austin, Texas	FA-12	17/0
97	Urban, Brent	DE	6-7	309	5/5/91	10	Virginia	Mississauga, Ontario, Canada	UFA(Chi)-22	16/0
16	Wallace, Tylan	WR	5-11	198	5/13/99	3	Oklahoma State	Fort Worth, Texas	D4-21	9/0
29	Washington, Ar'Darius		5-8	176	2/11/99	2	TCU	Shreveport, La.	FA-21	3/0
96	Washington, Broderick		6-2	314	4/12/96	4	Texas Tech	Longview, Texas	D5-20	17/9
57	Welch, Kristian		6-3	242	5/24/98	4	lowa	Iola, Wis.	FA-20	17/0
22	Williams, Damarion "Pepe			180	7/15/98	2	Houston	Miami, Fla.	D4f-22	14/0
32	Williams, Marcus		6-1	207	8/9/96	7	Utah	Corona, Calif.	UFA(NO)-22	10/10

Agholor played 16 games with New England; Beckham last active with Los Angeles Rams in '21; Blackson played 15 games with Chicago; Isabella played three games with Arizona and two with Baltimore; Johnson played two games with San Francisco; Mullen played eight games with Arizona and one with Dallas; Mustipher played 17 games with Chicago; Simpson played 11 games with Las Vegas; Smith played eight games with Chicago and nine with Baltimore; Thomas played 10 games with Cincinnati; Ya-Sin played 11 games with Las Vegas.

West Virginia

Temple

Wisconsin

Philadelphia, Pa.

Waukesha, Wis.

Decatur, Ga.

FA-21

FA-23

FA-21

41 Worley, Daryl

23 Ya-Sin, Rock

70 Zeitler, Kevin



CB 6-1 205

CB 5-11 192

G 6-4 339

2/22/95

5/23/96

8/3/90 12

5

8/1

11/9\*

15/15

t - Ravens traded for Smith (CHI).



Players lost through unrestricted free agency (two): TE Josh Oliver (MIN, 17 games in '22); G Ben Powers (DEN, 17).

Also played with Ravens in '22—OLB Jeremiah Attaochu (one game), TE Nick Boyle (12), ILB Josh Bynes (seven), DE Calais Campbell (14), S Chuck Clark (17), C/G Trystan Colon (six), OLB Brandon Copeland (three), RB Mike Davis (eight), RB Kenyan Drake (12), CB Kyle Fuller (one), OLB Justin Houston (14), DeSean Jackson (seven), T Jar'Wuan James (one), OLB Devon Kennard (two), ILB A.J. Klein (two), NT Isaiah Mack (two), OLB Steven Means (two), CB Marcus Peters (13), OLB Jason Pierre-Paul (14), WR Demarcus Robinson (17), OLB Julian Stanford (one), WR Binjimen Victor (two), WR Sammy Watkins (three), WR Raleigh Webb (two).

#### FIRST-YEAR ROSTER

١	FIRST-YEAR RUS	IER						
	Name	Pos.	Ht.	Wt.	Birthdate	College	Hometown	How Acq.
	Amos, Jaquan	S	6-0	196	11/4/98	Ball State	Philadelphia, Pa.	FA
	Aumavae-Laulu, Malaesala	T	6-5	322	5/25/99	Oregon	Hilo, Hawaii	D6
	Black, Tarik (1)	WR	6-3	213	2/10/98	Texas	Hamden, Conn.	FA
	Botts, Trey	DT	6-2	284	4/22/99	Colorado State-Pueblo	Aurora, Colo.	FA
	Bridges, Shemar (1)	WR	6-4	208	12/26/97	Fort Valley State	Jacksonville, Fla.	FA-22
	Brown, Anthony (1)	QB	6-1	228	7/27/98	Oregon	Cliffwood, N.J.	FA-22
	Caesar, Kaieem	DT	6-2	318	11/9/98	Ohio	Cache, Okla.	FA
	Demus Jr., Dontay	WR	6-3	218	9/26/00	Maryland	Washington, D.C.	FA
	Doss, TyKeem	G	6-5	378	9/25/99	Southern Mississippi	Aliceville, Ala.	FA
	Flowers, Zay	WR	5-9	182	9/11/00	Boston College	Fort Lauderdale, Fla.	D1
	Guidone, Jake	G	6-3	299	5/5/99	Connecticut	Westwood, Mass.	FA
	Hamm, Malik	OLB	6-3	246	8/26/00	Lafayette	Baltimore, Md.	FA
	Henderson, Nolan	QB	5-11	202	6/26/98	Delaware	Smyrna, Del.	FA
	Kelly, Kyu Blu	CB	6-0	192	5/22/01	Stanford	Las Vegas, Nev.	D5
	Kipper, Brandon	T	6-6	318	9/16/98	Oregon State	Caldwell, Idaho	FA
	Lucien, Jeremy	CB	6-1	199	5/12/00	Vanderbilt	Moore Township, Pa.	FA
	Manning, Tashawn	G	6-3	326	5/23/98	Kentucky	Apopka, Fla.	FA
	Mason, Ben (1)	FB/TE	6-3	258	5/25/99	Michigan	Newtown, Conn.	FA-22
	Mayfield Jr., Corey	CB	5-10	190	9/9/99	Texas-San Antonio	Terrell, Texas	FA
	Mitchell, Keaton	RB	5-8	186	1/17/02	East Carolina	McDonough, Ga.	FA
	Moon, Jeremiah (1)	OLB	6-5	247	8/18/98	Florida	Hoover, Ala.	FA-22
	Nichols, Rayshad (1)	DT	6-2	305	7/9/99	Stephen F. Austin	Bridge City, La.	FA-22
	Robinson, Tavius	OLB	6-6	258	1/3/99	Mississippi	Guelph, Ontario, Canada	D4
	Ryan, Sean	WR	6-3	198	1/21/99	Rutgers	Brooklyn, N.Y.	FA
	Sanders, Kelle	OLB	6-4	246	2/16/99	Alabama-Birmingham	Lacey, Wash.	FA
	Simpson, Trenton	ILB	6-2	234	6/14/01	Clemson	Charlotte, N.C.	D3
	Thomas, Jaylon	OL	6-3	304	3/31/00	Southern Methodist	Lubbock, Texas	FA
	Vokolek, Travis	TE	6-6	260	6/4/98	Nebraska	Springfield, Mo.	FA
	Vorhees, Andrew	G	6-6	310	1/21/99	Southern California	Kingsburg, Calif.	D7
	Walker, Brian	TE	6-4	233	1/7/99	Shepherd	Clarksburg, Md.	FA
	Wright, Owen	RB	5-9	214	2/28/99	Monmouth	Bethesda, Md.	FA

The term <u>NFL Rookie</u> is defined as a player who is in his first season of professional football and has not been on the roster of another professional football team for any regular-season or postseason games. A <u>Rookie</u> is designated by an "R" on NFL rosters. Players who have been active in another professional football league or players who have NFL experience, including either preseason training camp or being on an Active List or Inactive List, or on Reserve/Injured or Reserve/Physically Unable to Perform for fewer than six regular-season games, are termed <u>NFL First-Year Players</u>. An <u>NFL First-Year Player</u> is designated by a "1" on NFL rosters. Thereafter, a player is credited with an additional year of experience for each season in which he accumulates six games on the Active List or Inactive List, or on Reserve/Injured or Reserve/Physically Unable to Perform.

Log on to www.baltimoreravens.com for an up-to-date roster.







#### **American Football Conference East Division**

One Bills Drive

Orchard Park, NY 14127-2296 Telephone: (716) 648-1800

Team Colors: Royal, Red, White and Navy

#### 2023 SCHEDULE

PRESEASON
-----------

Aug. 12	Indianapolis	1:00 PM
Aug. 19	at Pittsburgh	6:30 PM
Aug. 26	at Chicago	1:00 PM

REGULAR SEASON						
Sept. 11	at N.Y. Jets (Mon)	8:15 PM				
Sept. 17	Las Vegas	1:00 PM				
Sept. 24	at Washington	1:00 PM				
Oct. 1	Miami	1:00 PM				
Oct. 8	vs. Jacksonville (London)	9:30 AM				
Oct. 15	N.Y. Giants					
Oct. 22	at New England					
Oct. 26	Tampa Bay (Thu)	8:15 PM				
Nov. 5	at Cincinnati	8:20 PM				
Nov. 13	Denver (Mon)	8:15 PM				
Nov. 19	N.Y. Jets	4:25 PM				
Nov. 26	at Philadelphia	4:25 PM				
	BYE					
Dec. 10	at Kansas City	4:25 PM				
Dec. 17	Dallas	4:25 PM				
Dec. 23	at L.A. Chargers (Sat)	8:00 PM				
Dec. 31	New England	1:00 PM				
TBD	at Miami					
	s ET; During the Flex Sch					
	ows, the games initially so					
	nday Night Football, Mon					
Night	Football, and Thursday N					

Football are tentatively scheduled and

Stadium: Highmark Stadium One Bills Drive Orchard Park, NY 14127-2296

Opened: 1973 Capacity: 71,621

subject to change.

Playing Surface: A-Turf Titan

Training Camp: One Bills Drive

Orchard Park, NY 14127-2296

#### **CLUB OFFICIALS**

Owner/CEO: Terry Pegula Owner/President: Kim Pegula General Manager: Brandon Beane EVP/Chief Operating Officer: Ron Raccuia Sr. Advisor to GM/Football Operations: Jim Overdorf

VP of Communications: Derek Boyko VP of Security: Chris Clark VP of Ticket Sales and Service: Chris Colleary

General Counsel: Kathryn D'Angelo VP of Finance: Josh Dziurlikowski VP of Human Resources: Barb Evans VP of Information Technology: Dan Evans VP of Community Relations:

Gretchen Geitter VP Operations and Guest Experience: Andy Major

VP Media & Content: Jeff Matthews VP of Marketing: Jordan McCarren VP of Football Administration: Kevin Meganck

#### COACHING HISTORY

(481-515-8)

Records include postseason games					
1960-61	Buster Ramsey	11-16-1			
1962-65	Lou Saban	38-18-3			
1966-68	Joe Collier*	13-17-1			
1968	Harvey Johnson	1-10-1			
1969-70	John Rauch	7-20-1			
1971	Harvey Johnson	1-13-0			
1972-76	Lou Saban**	32-29-1			
1976-77	Jim Ringo	3-20-0			
1978-82	Chuck Knox	38-38-0			
1983-85	Kay Stephenson***	10-26-0			
1985-86	Hank Bullough****	4-17-0			
1986-97	Marv Levy	123-78-0			
1998-2000	Wade Phillips	29-21-0			
2001-03	Gregg Williams	17-31-0			
2004-05	Mike Mularkey	14-18-0			
2006-09	Dick Jauron#	24-33-0			
2009	Perry Fewell	3-4-0			
2010-12	Chan Gailey	16-32-0			
2013-14	Doug Marrone	15-17-0			
2015-16	Rex Ryan##	15-16-0			
2016	Anthony Lynn	0-1-0			
2017-	Sean McDermott	66-40-0			
*Dalaacad	after two games in 1049				

Released after two games in 1968 \*\*Resigned after five games in 1976

\*\*\*Released after four games in 1985 \*\*\*\*Released after nine games in 1986

#Released after nine games in 2009 ##Released after 15 games in 2016

## PAID ATTENDANCE, 2022

Home 537,731 Away 540,926 Total 1,078,657 Single-game home record, 80,368 (10/4/92)

Single-season home record, 635,889 (1991)

#### **2023 DRAFT CHOICES**

Rd	Name	Pos	College
1	Dalton Kincaid	TE	Utah
2	O'Cyrus Torrence	G	Florida
3	Dorian Williams	LB	Tulane
5	Justin Shorter	WR	Florida
7	Nick Broeker	G	Mississippi
7	Alex Austin	DB	Oregon State





REGULA	REGULAR SEASON (13-3)						
Date	Opponent	Result					
Sept. 8	at L.A. Rams	W 31-10					
Sept. 19	TENNESSEE	W 41-7					
Sept. 25	at Miami	L 19-21					
Oct. 2	at Baltimore	W 23-20					
Oct. 9	PITTSBURGH	W 38-3					
Oct. 16	at Kansas City	W 24-20					
Oct. 30	GREEN BAY	W 27-17					
Nov. 6	at N.Y. Jets	L 17-20					
Nov. 13	MINNESOTA (OT)	L 30-33					
Nov. 20	CLEVELAND	W 31-23					
Nov. 24	at Detroit	W 28-25					
Dec. 1	at New England	W 24-10					
Dec. 11	N.Y. JETS	W 20-12					
Dec. 17	MIAMI	W 32-29					
Dec. 24	at Chicago	W 35-13					
Jan. 8	NEW ENGLAND	W 35-23					

## POSTSEASON (1-1)

Jan. 15	MIAMI	W	34-31
Jan. 22	CINCINNATI	L	10-27

#### SCORE BY PERIODS

 Team
 95
 154
 107
 99
 0 —
 455

 Opponents
 79
 80
 47
 77
 3 —
 286

#### **2022 TEAM STATISTICS**

	Team	Орр.
Total First Downs	367	313
Rushing	128	103
Passing	212	181
Penalty	27	29
3rd Down: Made/Att	97/193	78/208
3rd Down Pct.	50.3	37.5
4th Down: Made/Att	7/13	19/33
4th Down Pct.	53.8	57.6
Possession Avg.	29:35	30:25
Total Net Yards	6361	5106
Avg. Per Game	397.6	319.1
Total Plays	1037	997
Avg. Per Play	6.1	5.1
Net Yards Rushing	2232	1673
Avg. Per Game	139.5	104.6
Total Rushes	430	387
Net Yards Passing	4129	3433
Avg. Per Game	258.1	214.6
Sacked/Yards Lost	33/162	40/288
Gross Yards	4291	3721
Att./Completions	574/361	570/362
Completion Pct.	62.9	63.5
Had Intercepted	14	17
Punts/Average	46/46.7	63/46.4
Net Punting Avg.	46/41.3	63/41.0
Penalties/Yards	92/709	89/754
Fumbles/Ball Lost	24/13	24/10
Touchdowns	53	32
Rushing	15	10
Passing	35	21
Returns	3	1

50

#### **2022 INDIVIDUAL STATISTICS**

PASSING	Att	Cmp	Yds	Cmp%	Yds/Att	TD	TD%	Int	Int%	LG	Sk/Lost	Rtng
Allen	567	359	4283	63.3	7.55	35	6.2	14	2.5	98t	33/162	96.6
Keenum	7	2	8	28.6	1.14	0	0.0	0	0.0	5	0/0	39.6
Team	574	361	4291	62.9	7.48	35	6.1	14	2.4	98t	33/162	95.8
Opponents	570	362	3721	63.5	6.53	21	3.7	17	3.0	67t	40/288	82.1

DIINIT

	TD	TD	TD	TD				
SCORING	Tot	Rul	Rec	Rt	PAT	FG	Saf	Pts
Bass	0	0	0	0	48/50	27/31	0	129
Diggs	11	0	11	0			0	66
Allen	7	7	0	0			0	44
Davis	7	0	7	0			0	42
Knox	6	0	6	0			0	36
Singletary	6	5	1	0			0	36
McKenzie	5	1	4	0			0	30
Hines	3	0	1	2			0	18
Cook	3	2	1	0			0	18
Shakir	1	0	1	0			0	8
J.Brown	1	0	1	0			0	6
Gilliam	1	0	1	0			0	6
Milano	1	0	0	1			0	6
Morris	1	0	1	0			0	6
Oliver	0	0	0	0			1	2
Team	53	15	35	3	48/50	27/31	2	455
Opponents	32	10	21	1	27/28	21/28	1	286
2-Pt Conv:	Aller	ı, Sl	hakii	: Te	am 2	3. Opp	one	nts
1-4.								

Opponents	32 10	21	1 27/28 21/28	1 286
2-Pt Conv: A	Allen, St	hakir.	Team 2-3. Oppo	nents
1-4.				

RUSHING	No.	Yds	Avg	LG	TD
Singletary	177	819	4.6	33t	5
Allen	124	762	6.1	44	7
Cook	89	507	5.7	33	2
Moss	17	91	5.4	43	0
McKenzie	9	55	6.1	18	1
D.Johnson	2	4	2.0	4	0
Keenum	5	0	0.0	4	0
Hines	6	-3	5	3	0
Diggs	1	-3	-3.0	-3	0
Team	430	2232	5.2	44	15
Opponents	387	1673	4.3	81t	10
RECEIVING	No.	Yds	Avg	LG	TD
Diggs	108	1429	13.2	53t	11
Davis	48	836	17.4	98t	7

48 517 10.8 45

6

0

Diggs Davis Knox

KNOX	48	517	10.8	45	b
McKenzie	42	423	10.1	30	4
Singletary	38	280	7.4	22	1
Cook	21	180	8.6	41	1
Shakir	10	161	16.1	31	1
Morris	8	84	10.5	26	1
Gilliam	8	69	8.6	14	1
Moss	7	27	3.9	8	0
Crowder	6	60	10.0	16	0
Hines	5	53	10.6	21	1
Kumerow	4	64	16.0	39	0
Hodgins	4	41	10.3	26	0
Beasley	2	18	9.0	9	0
J.Brown	1	42	42.0	42t	1
Sweeney	1	7	7.0	7	0
Team	361	4291	11.9	98t	35
Opponents	362	3721	10.3	67t	21

INTERCEPTIONS	No.	Yds	Avg	LG	TD
Poyer	4	6	1.5	6	0
Milano	3	84	28.0	43t	1
Jackson	2	13	6.5	11	0
Elam	2	0	0.0	0	0
Benford	1	35	35.0	35	0
Basham	1	21	21.0	21	0
Edmunds	1	4	4.0	4	0
T.Johnson	1	2	2.0	2	0
J.Johnson	1	0	0.0	0	0
White	1	0	0.0	0	0
Team	17	165	9.7	43t	1
Opponents	14	175	12.5	39	0

PUNTING	No.	Yds	Avg	Net	ТВ	In20	LG	В
Martin	45	2146	47.7	41.3	5	16	67	1
Team	46	2146	46.7	41.3	5	16	67	1

104111			1017		•		0,	
Opponents	63	2921	46.4	41.0	3	21	69	0

PUNI						
RETURNS	Ret	FC	Yds	Avg	LG	TD
Hines	16	11	153	9.6	28	0
Crowder	9	4	100	11.1	20	0
Shakir	3	3	23	7.7	17	0
T.Jones	1	0	0	0.0	0	0
Team	29	18	276	9.5	28	0
Opponents	16	13	145	9.1	41	0

KICKOFF					
RETURNS	No.	Yds	Avg	LG	TD
Hines	19	554	29.2	101t	2
D.Johnson	7	157	22.4	43	0
McKenzie	6	144	24.0	42	0
Crowder	1	17	17.0	17	0
T.Jones	1	2	2.0	2	0
Lewis	1	0	0.0	0	0
Shakir	1	34	34.0	34	0
Team	36	908	25.2	101t	2
Opponents	48	970	20.2	40	0

FIELD					
GOALS	1-19	20-29	30-39	40-49	50+
Bass	0/0	4/4	11/13	10/11	2/3
Team	0/0	4/4	11/13	10/11	2/3
Opponents	0/0	6/7	7/9	3/5	5/7
SACKS					No.
V.Miller					0.8

V.IVIIIIGI
Rousseau
Epenesa
Lawson
Oliver
Basham2.0
D.Jones
Hamlin
Milano
Phillips
Dodson
Edmunds
Settle1.0
Team
Opponents

2023 NFL Record & Fact Book



#### 2023 COACHING STAFF

Sean McDermott, Head Coach

Pro Career: McDermott was named Buffalo's 19th head coach on Jan. 11, 2017. He enters his seventh season as Buffalo's head coach and his 25th season in the NFL ranks. McDermott joined the Bills after spending six seasons as the defensive coordinator of the Carolina Panthers. In his first year in Buffalo, McDermott led the Bills to their first playoff berth since 1999 with a 9-7 record. He became the third coach in Bills history to earn a playoff berth in his first season at the helm, joining Joe Collier (1966) and Wade Phillips (1998). The 2017 Bills also won six home games for the first time since 1999. In his second year in Buffalo, McDermott led the Bills to the NFL's second-ranked defense. McDermott led the Bills back to the playoffs in 2019. as the team recorded its first 10-win season since 1999. In 2020, he led the Bills to the AFC Championship Game for the first time since 1994. Career record: 66-40.

Background: An all-Atlantic 10 Conference choice at safety for William & Mary as a senior in 1997, McDermott graduated with a degree in finance and began his coaching career as a graduate assistant at his alma mater in 1998. No pro playing experience.

**Personal**: Born March 21, 1974. He and his wife, Jamie, have three children.

#### ASSISTANT COACHES

Bobby Babich, linebackers; born July 30, 1983; Tulsa, Okla. Cornerback North Dakota State 2002-05. No pro playing experience. College coach: Kent State 2006, Eastern Illinois 2007-10, Edinboro 2016, Florida International 2016. Pro coach: Carollina Panthers 2011-12, Cleveland Browns 2013-15. Joined Bills in 2017.

Rob Boras, tight ends; born Sept. 30, 1970; Glen Ellyn, Ill. Center DePauw 1988-91. No pro playing experience. College coach: DePauw 1992-93, Texas 1994-97, Benedictine (head coach) 1998, Nevada-Las Vegas 1999-2003. Pro coach: Chicago Bears 2004-09, Jacksonville Jaguars 2010-11, St. Louis/Los Angeles Rams 2012-16. Joined Bills in 2017

Joe Brady, quarterbacks; born Sept. 23, 1989; Pembroke Pines, Fla. Wide receiver William & Mary 2009-12. No pro playing experience. College coach: William & Mary 2013-14, Penn State 2015-16, LSU 2019. Pro coach: New Orleans Saints 2017-19, Carolina Panthers 2020-21. Joined Bills in 2022.

John Butler, defensive backs/passing game coordinator; born April 3, 1973, Abington, Pa. Defensive back Catholic University 1991-94. No pro playing experience. College coach: Catholic University

1995-96, Texas 1997-98, Midwestern State 1999-2000, Texas State 2001-02, Harvard 2003-06, Minnesota 2007-10, South Carolina 2011, Penn State 2012-13. Pro coach: Houston Texans 2014-17 Joined Bills in 2018

Eric Ciano, head strength and conditioning; born Aug. 8, 1973; Waltham, Mass. Offensive lineman Springfield (Mass.) College 1993-97. No pro playing experience. College coach: Tennessee 1997-99 and 2002-04, Louisiana Tech 2000-02, Georgia Tech 2005-09. Pro coach: Joined Bills in 2010.

Joe Danna, safeties; born April 3, 1977; Midland, Mich. Wide receiver Central Michigan 1994-98. No pro playing experience. College coach: Central Michigan 1999-2000, Georgia 2001, Central Michigan 2002-05, Georgia Southern 2006, James Madison 2007. Pro coach: Atlanta Falcons 2008-97 and 2012-14, Miami Dolphins 2010-11, New York Jets 2015-16, Jacksonville Jaguars 2017-21, Houston Texans 2022. Joined Bills in 2023.

Ken Dorsey, offensive coordinator; born April 22, 1981; Orinda, Calif. Quarterback: Miami (Fla.) 1999-2002. Pro quarterback: San Francisco 49ers 2003-05, Cleveland Browns 2006-08, Toronto Argonauts (CFL) 2010. Pro scout: Carolina Panthers 2011-12. Pro coach: Carolina Panthers 2013-17, Joined Bills in 2019.

Jaylon Finner, defensive quality control; born May 28, 1993; Houston, Texas. Defensive back Rice 2011-15. No pro playing experience. College coach: Rice 2016-17, Ball State 2018-19, Texas A&M-Commerce 2019-21. Pro coach: Joined Bills in 2022.

Austin Gund, offensive assistant/offensive line; born July 1, 1993; Washington, D.C. Offensive lineman Richmond 2011-14. No pro playing experience. College coach: Delaware 2017, Belhaven (Miss.) 2018-19, Wake Forest 2010-21. Pro coach: Joined Bills in 2022.

Cory Harkey, assistant special teams; born June 17, 1990; Chicago, Ill. Tight end UCLA 2008-11. Pro tight end St. Louis/Los Angeles Rams 2012-16. College coach: Azusa Pacific 2019-20, Tennessee State 2021. Pro coach: Green Bay Packers 2019, Los Angeles Rams 2019. Joined Bills in 2022.

Adam Henry, wide receivers; born April 27, 1972; Beaumont, Texas. Wide receiver McNeese State 1990-93. Pro wide receiver New Orleans Saints 1994-96. College coach: McNeese State 1997-2006, LSU 2012-14, Indiana 2022. Pro coach: Oakland Raiders 2007-11, San Francisco 49ers 2015, New York Giants 2016-17, Cleveland Browns 2018-19, Dallas Cowboys 2020-21. Joined Bills in 2023

Al Holcomb, senior defensive assistant; born Oct. 22, 1970; Queens, N.Y. Attended West Virginia. No college or pro playing experience. College coach: Temple 1995-96, Colby 1997, Bloomsburg 1998-2003, Kutztown 2004-05, Lafayette 2006-08. Pro coach: New York Giants 2009-12, Carolina Panthers 2013-17, Arizona Cardinals 2018, Cleveland Browns 2019, Carolina Panthers 2020-22 Joined Bills in 2023.

Aaron Kromer, offensive line; born April 30, 1967; Sandusky, Ohio. Tackle Miami (Ohio) 1986-89. No pro playing experience. College coach: Miami (Ohio) 1990-98, Northwestern 1998-2000. Pro coach: Oakland Raiders 2001-04, Tampa Bay Buccaneers 2005-07, New Orleans Saints 2008-12 (Interim head coach for six games in 2012), Chicago Bears 2013-14, Buffalo Bills 2015-16, Los Angeles Rams 2017-20. Rejoined Bills in 2022.

Marc Lubick, assistant wide receivers/game management; born Nov. 13, 1977; Bozeman, Mont. Safety Montana State 1996-99. No pro playing experience. College coach: Colorado State 2000-02 and 2005-09, Vanderbilt 2014. Pro coach: St. Louis Rams 2003-04, Houston Texans 2010-13, Denver Broncos 2015-16. Joined Bills in 2017.

Mike Shula, senior offensive assistant; born June 3, 1965; Baltimore, Md. Quarterback Alabama 1984-86. Pro quarterback Tampa Bay Buccaneers 1987. College coach: Alabama (head coach) 2003-06. Pro coach: Tampa Bay Buccaneers 1987-90, Miami Dolphins 1991-92 and 2000-02, Chicago Bears 1993-95, Tampa Bay Buccaneers 1996-99, Jacksonville Jaguars 2007-10, Carolina Panthers 2011-17, New York Giants 2018-19, Denver Broncos 2020-21. Joined Bills in 2022.

Kyle Shurmur, offensive quality control; born Nov. 6, 1996; East Lansing, Mich. Quarterback Vanderbilt 2015-18. Pro quarterback Kansas City Chiefs 2019, Cincinnati Bengals 2020, Washington Football Team 2021. Pro coach: Joined Bills in 2022.

Kelly Skipper, running backs: born July 25, 1967; Brawley, Calif. Running back Fresno State 1984-88. No pro playing experience. College coach: Fresno State 1989-97, UCLA 1988-2002, Washington State 2003-06. Pro coach: Oakland Raiders 2007-14, Jacksonville Jaguars 2015-16. Joined Bills in 2017.

Matthew Smiley, special teams coordinator; born Oct. 2, 1978; Hoopeston, III. Wide receiver Illinois 1997-2001. No pro playing experience. College





coach: Dartmouth 2005-06, Eureka 2007-08, Eastern Illinois 2009-11, Charleston Southern 2012. Pro coach: Jacksonville Jaguars 2013-16. Joined Bills in 2017.

Eric Washington, senior defensive assistant/defensive line; born Oct. 29, 1969; Shreveport, La. Tight end Grambling State 1989-90. No pro playing experience. College coach. Texas A&M 1997, Ohio 2001-03, Northwestern 2004-07. Pro coach: Chicago Bears 2008-10, Carolina Panthers 2011-19. Joined Bills in 2020.

Marcus West, assistant defensive line; born Nov. 6, 1983; Amory, Miss. Defensive lineman Memphis 2002-05. Pro defensive lineman Indianapolis Colts 2006, Amsterdam Admirals (NFL Europe) 2007, Hamilton Tiger-Cats (CFL) 2007. College coach: Wartburg 2008, Chattanooga 2009-15, Austin Peay 2016-17, Minnesota 2018, Charlotte 2019-21. Pro coach: Joined Bills in 2022.

Matt Worswick, director team administration; born May 6, 1991; Glen Cove, N.Y. Attended Marquette. No college or pro playing experience. Pro coach: Carolina Panthers (football operations assistant) 2016. Joined Bills in 2017.

#### **RECORD HOLDERS**

INDIVIDUAL RECORD	S—CAREER
Rushing (Yds.)	Thurman Thomas, 1988-99
Passing (Yds.)	Jim Kelly, 1986-96
Passing (TDs)	Jim Kelly, 1986-96
Receiving (No.)	Andre Reed, 1985-99
Receiving (Yds.)	Andre Reed, 1985-99
Interceptions	George (Butch) Byrd, 1964-70 40
Punting (Avg.)	Colton Schmidt, 2014-18
Punt Return (Avg.)	Roscoe Parrish, 2005-1112.0
Kickoff Return (Avg.)	O.J. Simpson, 1969-77
Field Goals	Steve Christie, 1992-2000
Touchdowns (Tot.)	Andre Reed, 1985-99
	Thurman Thomas, 1988-99
Points	Steve Christie, 1992-2000 1,011
*Sacks	Bruce Smith, 1985-99**171.0

INDIVIDUAL REC	CORDS—SI	NGLE SEASON
----------------	----------	-------------

Rushing (Yds.) Passing (Yds.) Passing (TDs)	O.J. Simpson, 1973
Receiving (No.)	Stefon Diggs, 2020127
Receiving (Yds.)	Stefon Diggs, 2020
Interceptions	Billy Atkins, 1961
	Tom Janik, 1967
Punting (Avg.)	Corey Bojorquez, 2020
Punt Return (Avg.)	Leodis McKelvin, 2012
Kickoff Return (Avg.)	Terrence McGee, 2005
Field Goals	Dan Carpenter, 2014
Touchdowns (Tot.)	O.J. Simpson, 1975
Points	Tyler Bass, 2020141
*Sacks	Bruce Smith, 1990

#### INDIVIDUAL RECORDS—SINGLE GAME

INDIVIDUAL RECORD	5—SINGLE GAME
Rushing (Yds.)	O.J. Simpson, 11-25-76 273
Passing (Yds.)	Drew Bledsoe, 9-15-02463
Passing (TDs)	Jim Kelly, 9-8-916
Receiving (No.)	Andre Reed, 11-20-94
Receiving (Yds.)	Lee Evans, 11-19-06265
nterceptions	Many times
	Last time by Nate Clements, 10-20-02
Field Goals	Steve Christie, 10-20-02 6
	Tyler Bass, 10-25-20, 11-20-226
Touchdowns (Tot.)	Cookie Gilchrist, 12-8-63 5
Points	Cookie Gilchrist, 12-8-63
'Sacks	Mario Williams, 9-15-13 4.5

\*Sacks became an official statistic in 1982 \*\*NFL Record





		_				NFL				'22 Games
No. 17	Name	Pos. QB			Birthdate	Exp. 6	College	Hometown Firebaugh, Calif.	How Acq.	Starts 16/16
9	Allen, Josh Allen, Kyle	QB		237 210	5/21/1996 3/8/1996	5	Wyoming Houston	Scottsdale, Ariz.	D1a-18 UFA(Hou)-23	2/2
51	Ankou, Eli		6-3	325	6/8/1994	6	UCLA	Ottawa, Ontario, Canada	FA-21	0/0
5	Barkley, Matt	QB		234	9/8/1990	10	Southern California	Santa Ana, Calif.	FA-22	0/0
55	Basham, Boogie		6-3		12/16/1997	3	Wake Forest	Roanoke, Va.	D2-21	15/0
2	Bass, Tyler		5-10	183		4	Georgia Southern	Columbia, S.C.	D6-20	16/0
71	Bates, Ryan	G/C			2/14/1997	5	Penn State	Warminster, Pa.	T(Phi)-19	15/15
47	Benford, Christian		6-1	205	9/21/2000	2	Villanova	Randallstown, Md.	D6b-22	9/5
43	Bernard, Terrel	LB	6-1	224	5/7/1999	2	Baylor	La Porte, Texas	D3-22	16/1
65	Boettger, Ike	G	6-6	313	10/5/1994	6	Iowa	Cedar Falls, Iowa	W(KC)-18	1/0
94	Broughton, Cortez	DT	6-2	293	9/2/1996	3	Cincinnati	Warner Robins, Ga.	FA-22	0/0
79	Brown, Spencer		6-8	311	2/28/1998	3	Northern Iowa	Lenox, Iowa	D3-21	14/14
96	Bryant, Brandin		6-4		9/16/1993	2	Florida Atlantic	Omaha, Neb.	FA-22	4/0
4	Cook, James		5-11		9/25/1999	2	Georgia	Miami, Fla.	D2-22	16/0
82	Coulter, Isaiah	WR		198	9/18/1998	2	Rhode Island	Brandywine, Md.	FA-23	0/0
13	Davis, Gabe	WR		225	3/1/1999	4	Central Florida	Sanford, Fla.	D4-20	15/15
73	Dawkins, Dion		6-5		4/26/1994	7	Temple	Rahway, N.J.	D2b-17	15/15
14	Diggs, Stefon	WR			11/29/1993	9	Maryland	Gaithersburg, Md.	T(Min)-20	16/16
53 72	Dodson, Tyrel Doyle, Tommy		6-0 6-8	320	6/25/1998	4	Texas A&M Miami (Ohio)	Franklin, Tenn.	FA-19 D5-21	16/3 1/0
76	Edwards, David		6-6	308	5/6/1998 3/20/1997	5 5	Wisconsin	Edina, Minn. Downers Grove, III.	FA-23	4/4
24	Elam, Kaiir		6-1	191	5/5/2001	2	Florida	Riviera Beach, Fla.	D1-22	13/6
57	Epenesa, A.J.		6-6		9/15/1998	4	lowa	Edwardsville, III.	D2-20	15/2
69	Ferguson, Reid		6-2		3/24/1994	7	LSU	Buford, Ga.	FA-16	16/0
98	Ford, Poona		5-11		11/19/1995	6	Texas	Hilton Head, S.C.	FA-23	17/16
41	Gilliam, Reggie		6-0		8/20/1997	4	Toledo	Galloway, Ohio	FA-20	15/4
3	Hamlin, Damar		6-0	200		3	Pittsburgh	McKees Rock, Pa.	D6b-21	15/13
22	Harris, Damien		5-11		2/11/1997	5	Alabama	Berea, Ky.	UFA(NE)-23	11/9
11	Harty, Deonte	WR		170	12/4/1997	5	Assumption	Baltimore, Md.	UFA(NO)-23	11/4
0 t-	- Hines, Nyheim	RB	5-9	196	11/12/1996	6	North Carolina State	Garner, N.C.	T(Ind)-22	8/4
45	Howard, Travin	LB	6-1	219	5/10/1996	5	TCU	Longview, Texas	FA-23	1/0
23	Hyde, Micah	S	6-0	197	12/31/1990	11	lowa	Fostoria, Ohio	FA-17	2/2
30	Jackson, Dane	CB	5-11	180	11/29/1996	4	Pittsburgh	Coraopolis, Pa.	D7-20	15/14
81	Johnson, KeeSean	WR			10/9/1996	3	Fresno State	Palo Alto, Calif.	FA-22	0/0
7	Johnson, Taron		5-11		7/27/1996	6	Weber State	Sacramento, Calif.	D4-18	16/15
59	Jonathan, Kingsley		6-4		4/28/1998	2	Syracuse	Baltimore, Md.	FA-22	1/0
92	Jones, DaQuan		6-4		12/27/1991	10	Penn State	Johnson City, N.Y.	FA-22	16/16
52	Klein, A.J.		6-1		7/30/1991	11	Iowa State	Appleton, Wis.	W(Chi)-22	10/2
88	Knox, Dawson		6-4		11/14/1996	5	Mississippi	Brentwood, Tenn.	D3b-19	15/15
90 39	Lawson, Shaq		6-3		6/17/1994	8 4	Clemson Buffalo	Central, S.C.	FA-22 FA-19	15/6
62	Lewis, Cam Mancz, Greg		5-9 6-4		4/13/1997 4/23/1992	8	Toledo	Detroit, Mich.	FA-19 FA-22	13/1 1/0
	- Marlowe, Dean		6-1		7/25/1992	7	James Madison	Cincinnati, Ohio Queens, N.Y.	T(Atl)-22	12/2
8	Martin, Sam		6-1		2/27/1990	11	Appalachian State	Fayetteville, Ga.	FA-22	16/0
44	Matakevich, Tyler		6-1		12/22/1992	8	Temple	East Haven, Conn.	FA-20	16/0
66	McGovern, Connor		6-5		11/3/1997	5	Penn State	Larksville, Pa.	FA-23	15/15
58	Milano, Matt		6-0		7/28/1994	7	Boston College	Orlando, Fla.	D5a-17	15/15
40	Miller, Von		6-3	250		13	Texas A&M	Desoto, Texas	FA-22	11/11
85	Morris, Quintin	TE	6-2	252	1/21/1999	2	Bowling Green	Richmond, Texas	FA-21	14/1
60	Morse, Mitch	С	6-6	305	4/21/1992	9	Missouri	Austin, Texas	FA-19	13/13
28	Murray, Latavius	RB	6-3	230	1/18/1990	10	Central Florida	Nedrow, N.Y.	FA-23	13/7
33	Neal, Siran	CB	6-0	206	8/4/1994	6	Jacksonville State	Eufaula, Ala.	D5a-18	16/0
91	Oliver, Ed	DT	6-1	287	12/12/1997	5	Houston	Houston, Texas	D1-19	13/13
19	Patmon, Dezmon	WR		225	8/6/1998	3	Washington State	San Diego, Calif.	FA-22	1/0
97	Phillips, Jordan		6-6	341	9/21/1992	9	Oklahoma	Towanda, Kan.	FA-22	12/1
21	Poyer, Jordan		6-0	191	4/25/1991	11	Oregon State	Astoria, Ore.	FA-17	12/12
77	Quessenberry, David	T/G		310		6	Wake Forest	Waldorf, Md.	FA-22	16/3
28	Rapp, Taylor		6-0		12/22/1997	5	Washington	Bellingham, Wash.	UFA(LAR)-23	16/16
49	Ray, Shane		6-3		5/18/1993	4	Missouri	Roeland Park, Kan.	FA-23	0/0
50	Rousseau, Greg		6-6	266	4/5/2000	3	Miami	Hialeah, Fla.	D1-21	13/13
99	Settle, Tim		6-3	313	7/11/1997	6	Virginia Tech	Manassas, Va.	FA-22	15/2
10	Shakir, Khalil	WR		190	2/3/2000	2	Boise State	Murrieta, Calif.	D5-22	14/2
16	Sherfield, Trent	WR			2/25/1996	5	Vanderbilt	Danville, III.	UFA(Mia)-23	17/4
54 93	Spector, Baylon		6-0		10/20/1998	2	Clemson Tennessee	Calhoun, Ga. Havelock, N.C.	D7-22	6/0
7.7	Vickers, Kendal	υl	6-3	295	5/23/1995	3	1611162266	HAVEIUCK, IV.C.	FA-23	8/0





- \* K.Allen played two games with Houston; Coulter last active with Chicago in '21; Edwards played four games with the Los Angeles Rams; Ford played 17 games with Seattle; Harris played 11 games with New England; Harty played 11 games with New Orleans; Howard played one game with the Los Angeles Rams; McGovern played 15 games with Dallas; Murray played one game with New Orleans and 12 with Denver; Rapp played 16 games with L.A. Rams; Ray last active with Denver in '18; Sherfield played 17 games with Miami; Vickers played eight games with Las Vegas.
- t Bills traded for Hines (IND) and Marlowe (ATL).

Players lost through unrestricted free agency (six): WR Jamison Crowder (NYG, four games in '22); LB Tremaine Edmunds (CHI, 13); S Jaquan Johnson (LV, 16); QB Case Keenum (HOU, two); RB Devin Singletary (HOU, 16); TE Tommy Sweeney (NYG, five).

Also played with Bills in '22—WR Cole Beasley (four games), WR John Brown (three), OL Bobby Hart (15), RB Duke Johnson (one), RB Taiwan Jones (16), DE Mike Love (one), OL Rodger Saffold (16), OL Greg Van Roten (16).

IRST	- A D	VC T	ED

JILIX						
Pos.	Ht.	Wt.	Birthdate	College	Hometown	How Acq.
T	6-5	305	10/3/1999	UCLA	Fontana, Calif.	FA-22
S	6-2	206	1/3/1997	Brigham Young	Stansbury, Utah	FA
CB	6-1	191	5/22/2001	Oregon State	Long Beach, Calif.	D7
RB	6-0	222	7/14/1999	Central Florida	Sidney, Ohio	FA
G	6-4	305	10/7/2000	Mississippi	Springfield, III.	D7
DE	6-4	275	2/19/1998	South Dakota	San Diego, Calif.	W(Ind)
DT	6-0	302	10/30/2000	Alabama	Pinson, Ala.	FA
TE	6-7	251	7/15/1998	Central Missouri	Webb City, Mo.	FA-22
T	6-5	306	10/15/1998	Florida	Tampa, Fla.	FA
CB	6-2	190	9/2/1997	Buffalo	Dallas, Texas	FA-22
OL	6-6	325	12/22/1998	Michigan State	Park Ridge, III.	FA
WR	5-11	195	12/2/1998	Oklahoma State	Arlington, Texas	FA
TE	6-3	246	10/18/1999	Utah	Las Vegas, Nev.	D1
S	6-0	205	6/24/1998	Alabama	Sachse, Texas	FA-22
CB	6-0	202	3/22/2000	North Carolina	Norcross, Ga.	FA-22
RB	5-10	206	6/16/1999	Fresno State	Atherton, Calif.	FA
WR	6-4	211	8/18/1999	San Diego State	Lewisville, Texas	FA
WR	6-4	229	4/17/2000	Florida	Monmouth Junction, N.J.	D5
WR	6-1	195	4/7/1999	Arizona State	Moreno Valley, Calif.	FA
G	6-5	330	1/20/2000	Florida	Greensburg, La.	D2
T	6-6	307	3/22/1998	Connecticut	Wayne, N.J.	FA-22
WR	6-1	210	5/13/1999	South Alabama	Spanish Fort, Ala.	FA
LB	6-1	228	6/28/2001	Tulane	Indian Land, S.C.	D3
TE	6-4	250	6/21/2000	Cetntral Michigan	Petoskey, Mich.	FA
	Pos.  T S CB RB G DE DT TE T CB OL WR TE S CB RB WR WR WR WR UR WR UR WR UR	Pos. Ht.  T 6-5 S 6-2 CB 6-1 RB 6-0 G 6-4 DE 6-4 DT 6-0 TE 6-7 T 6-5 CB 6-2 OL 6-6 WR 5-11 TE 6-3 S 6-0 CB 6-0 CB 6-0 WR 6-4 WR 6-4 WR 6-1 G 6-5 T 6-6 WR 6-1 LB 6-1	Pos. Ht. Wt.  T 6-5 305 S 6-2 206 CB 6-1 191 RB 6-0 222 G 6-4 305 DE 6-4 275 DT 6-0 302 TE 6-7 251 T 6-5 306 CB 6-2 190 OL 6-6 325 WR 5-11 195 TE 6-3 246 S 6-0 205 CB 6-0 202 RB 5-10 206 WR 6-4 211 WR 6-4 229 WR 6-1 195 G 6-5 330 T 6-6 307 WR 6-1 105	Pos. Ht. Wt. Birthdate T 6-5 305 10/3/1999 S 6-2 206 1/3/1997 CB 6-1 191 5/22/2001 RB 6-0 222 7/1/4/1999 G 6-4 305 10/7/2000 DE 6-4 275 2/19/1998 DT 6-0 302 10/30/2000 TE 6-7 251 7/15/1998 CB 6-2 190 9/2/1997 OL 6-6 325 12/22/1998 WR 5-11 195 12/2/1998 TE 6-3 246 10/18/1999 S 6-0 205 6/24/1998 CB 6-0 202 3/22/2000 RB 5-10 206 6/16/1999 WR 6-4 211 8/18/1999 WR 6-4 229 4/17/2000 WR 6-1 195 4/7/1999 G 6-5 330 1/20/2000 T 6-6 307 3/22/1998 WR 6-1 105 5/13/1999 UR 6-1 210 5/13/1999 UR 6-1 210 5/13/1999 UR 6-1 105 5/13/1999 UR 6-1 210 5/13/1999 UR 6-1 228 6/28/2001	Pos.         Ht.         Wt.         Birthdate         College           T         6-5         305         10/3/1999         UCLA           S         6-2         206         1/3/1997         Brigham Young           CB         6-1         191         5/22/2001         Oregon State           CB         6-1         191         5/22/2001         Oregon State           CB         6-1         191         5/22/2000         Mississippi           G         6-4         305         10/7/2000         Mississippi           DE         6-4         275         2/19/1998         South Dakota           DT         6-0         302         10/30/2000         Alabama           TE         6-7         251         7/15/1998         Central Missouri           T         6-5         306         10/15/1998         Florida           CB         6-2         190         9/2/1997         Buffalo           OL         6-6         325         12/2/2/1998         Michigan State           WR         5-11         195         12/2/1998         Oklahoma State           TE         6-3         246         10/18/1999         Habama	Pos.         Ht.         Wt.         Birthdate         College         Hometown           T         6-5         305         10/3/1999         UCLA         Fontana, Calif.           S         6-2         206         1/3/1997         Brigham Young         Stansbury, Utah           CB         6-1         191         5/22/2001         Oregon State         Long Beach, Calif.           RB         6-0         222         7/14/1999         Central Florida         Sidney, Ohio           G         6-4         305         10/7/2000         Mississisppi         Springfield, III.           DE         6-4         275         2/19/1998         South Dakota         San Diego, Calif.           DT         6-0         302         10/30/2000         Alabama         Pinson, Ala.           TE         6-7         251         7/15/1998         Central Missouri         Webb City, Mo.           T         6-5         306         10/15/1998         Florida         Tampa, Fla.           CB         6-2         190         9/2/1997         Buffalo         Dallas, Texas           OL         6-6         325         12/2/1998         Oklahoma State         Park Ridge, III.           WR<

The term <u>NFL Rookle</u> is defined as a player who is in his first season of professional football and has not been on the roster of another professional football team for any regular-season or postseason games. A <u>Rookle</u> is designated by an "R" on NFL rosters. Players who have been active in another professional football league or players who have NFL experience, including either preseason training camp or being on an Active List or Inactive List, or on Reserve/Injured or Reserve/Physically Unable to Perform for fewer than six regular-season games, are termed <u>NFL First-Year Players</u>. An <u>NFL First-Year Player</u> is designated by a "1" on NFL rosters. Thereafter, a player is credited with an additional year of experience for each season in which he accumulates six games on the Active List or Inactive List, or on Reserve/Injured or Reserve/Physically Unable to Perform

Log on to www.buffalobills.com for an up-to-date roster.







#### **American Football Conference North Division**

1 Paycor Stadium Cincinnati, OH 45202-3492 Telephone: (513) 621-3550

Ticket Office: (513) 621-TDTD (8383)

Team Colors: Black, Orange and White

#### **2023 SCHEDULE** PRESEASON

Aug. 11	Green Bay7:00	PM
Aug. 18	at Atlanta7:30	PM
Aug. 26	at Washington6:05	PM

#### DECLII AD SEASON

REGULF	AK SEASUN	
Sept. 10	at Cleveland	1:00 PM
Sept. 17	Baltimore	1:00 PM
Sept. 25	L.A. Rams (Mon)	8:15 PM
Oct. 1	at Tennessee	1:00 PM
Oct. 8	at Arizona	4:05 PM
Oct. 15	Seattle	1:00 PM
	BYE	
Oct. 29	at San Francisco	4:25 PM
Nov. 5	Buffalo	8:20 PM
Nov. 12	Houston	
Nov. 16	at Baltimore (Thu)	8:15 PM
Nov. 26	Pittsburgh	1:00 PM
Dec. 4	at Jacksonville (Mon)	8:15 PM
Dec. 10	Indianapolis	1:00 PM
TBD	Minnesota	
Dec. 23	at Pittsburgh (Sat)	4:30 PM
Dec. 31	at Kansas City	4:25 PM

TBD Cleveland.....TBI
\*All times ET; During the Flex Scheduling Windows, the games initially scheduled for Sunday Night Football, Monday Night Football, and Thursday Night Football are tentatively scheduled and subject to change.

Stadium: Paycor Stadium 1 Paycor Stadium Cincinnati, OH 45202-3492

Opened: 2000 Capacity: 65,515 Playing Surface:

Twenty-Four/Seven synthetic turf system

Training Camp:

Paycor Stadium Cincinnati, OH 452022

#### **CLUB OFFICIALS**

President: Mike Brown Executive Vice President: Katie Blackburn Vice President - Player Personnel:

Paul Brown

Vice President: Troy Blackburn Director of Strategy and Engagement: Elizabeth Blackburn

Senior Manager of Digital Strategy:

Caroline Blackburn

Director of Player Personnel: Duke Tobin Director of Operations: Jeff Brickner Director of Security: Mark Herren Chief Financial Officer: John Helmle

Chief Business Officer: Brian Sells Chief Partnership Officer: Lacy Ekert Managing Director of Paycor Stadium:

Steve Johnson Director of Stadium and Event Operations: Duane Haring

Director of Fan Acquisition and

Development: Payton Phillips Director of Ticket Operations: Tim Kelly Senior Director of Technology: Jake Kiser Director of Communications: Emily Parker Director of Media Relations: P.J. Combs Director of Content: Seth Tanner Bengals.com Senior Writer: Geoff Hobson Director of Corporate Partnerships:

Ryan Holmes

Director of Player Relations: Eric Ball Director of Community Engagement: Kristen Hawkins

Director of Sports Medicine/

Head Athletic Trainer: Matt Summers Chief of Coaching Staff: Doug Rosfeld Equipment Manager: Adam Knollman Video Director: Travis Brammer

### COACHING HISTORY

(395-479-5)

Records include postseason games										
1968-75	Paul Brown	55-59-1								
1976-78	Bill Johnson*	18-15-0								
1978-79	Homer Rice	8-19-0								
1980-83	Forrest Gregg	34-27-0								
1984-91	Sam Wyche	64-68-0								
1992-96	Dave Shula**	19-52-0								
1996-2000	Bruce Coslet***	21-39-0								
2000-02	Dick LeBeau	12-33-0								
2003-18	Marvin Lewis	.131-129-3								
2019-	Zac Taylor	33-38-1								

- \* Resigned after five games in 1978
- \*\* Released after seven games in 1996
- \*\*\* Resigned after three games in 2000

#### PAID ATTENDANCE, 2022

Home 447,991 Away 615,414 Total 1.063.405

Single-game home record,

65,041 (9/29/22)

Single-season home record, 522,586 (2021)

#### **2023 DRAFT CHOICES**

Rd	Name	Pos	College
1	Myles Murphy	DE	Clemson
2	DJ Turner II	CB	Michigan
3	Jordan Battle	S	Alabama
4	Charlie Jones	WR	Purdue
5	Chase Brown	RB	Illinois
6	Andrei Iosivas	WR	Princeton
6	Brad Robbins	P	Michigan
7	DJ Ivey	CB	Miami (Fla.)





#### 2022 TEAM RECORD

REGULAR SEASON (12-4)									
Date	Opponent	Result							
Sept. 11	PITTSBURGH (OT)	L 20-23							
Sept. 18	at Dallas	L 17-20							
Sept. 25	at N.Y. Jets	W 27-12							
Sept. 29	MIAMI	W 27-15							
Oct. 9	at Baltimore	L 17-19							
Oct. 16	at New Orleans	W 30-26							
Oct. 23	ATLANTA	W 35-17							
Oct. 31	at Cleveland	L 13-32							
Nov. 6	CAROLINA	W 42-21							
Nov. 20	at Pittsburgh	W 37-30							
Nov. 27	at Tennessee	W 20-16							
Dec. 4	KANSAS CITY	W 27-24							
Dec. 11	CLEVELAND	W 23-10							
Dec. 18	at Tampa Bay	W 34-23							
Dec. 24	at New England	W 22-18							
Jan. 8	BALTIMORE	W 27-16							

POSTSEASON (2-1)									
Date	Opponent	Result							
Jan. 15	BALTIMORE	W 24-17							
Jan. 22	at Buffalo	W 27-10							
Jan. 29	at Kansas City	L 20-23							

#### SCORE BY PERIODS

Team	94	139	85	100	0 —	418
Opponents	52	128	72	67	3 —	322

#### 2022 TEAM STATISTICS

	Team	Opp.
Total First Downs	357	295
Rushing	96	102
Passing	221	173
Penalty	40	20
3rd Down: Made/Att	95/206	84/212
3rd Down Pct.	46.1	39.6
4th Down: Made/Att	3/12	9/23
4th Down Pct.	25.0	39.1
Possession Avg.	31:55	28:05
Total Net Yards	5768	5371
Avg. Per Game	360.5	335.7
Total Plays	1053	996
Avg. Per Play	5.5	5.4
Net Yards Rushing	1528	1706
Avg. Per Game	95.5	106.6
Total Rushes	399	407
Net Yards Passing	4240	3665
Avg. Per Game	265.0	229.1
Sacked/Yards Lost	44/280	30/163
Gross Yards	4520	3828
Att./Completions	610/418	559/329
Completion Pct.	68.5	58.9
Had Intercepted	12	13
Punts/Average	59/45.4	63/47.5
Net Punting Avg.	59/39.9	63/41.1
Penalties/Yards	81/623	100/832
Fumbles/Ball Lost	11/6	21/11
Touchdowns	50	32
Rushing	14	12
Passing	35	17
Returns	1	3

#### **2022 INDIVIDUAL STATISTICS**

Passing	Att	Cmp	Yds	Cmp%	Yds/Att	TD	TD%	Int	Int%	LG	Sk/Lost	Rtng
Burrow	606	414	4475	68.3	7.38	35	5.8	12	2.0	60t	41/259	100.8
Allen	3	3	22	100.0	7.33	0	0.0	0	0.0	13	1/0	97.2
Boyd	1	1	23	100.0	23.00	0	0.0	0	0.0	23	1/12	118.8
Chase	0	0	0			0		0			1/9	
Team	610	418	4520	68.5	7.41	35	5.7	12	2.0	60t	44/280	101.0
Opponents	559	329	3828	58.9	6.85	17	3.0	13	2.3	75t	30/163	80.1

Opportents		JJ	,	JZ 7	302	0 .	10.7		
	TD	TD	TD	TD					
SCORING	Tot	Rul	Rec	Rt	PAT	FG	Saf	Pts	
McPherson	0	0	0	0	40/44	24/29	0	112	
Chase	9	0	9	0			0	54	
Mixon	9	7	2	0			0	54	
Higgins	7	0	7	0			0	44	
Perine	6	2	4	0			0	36	
Boyd	5	0	5	0			0	32	
Burrow	5	5	0	0			0	30	
Irwin	4	0	4	0			0	24	
Hurst	2	0	2	0			0	12	
Evans	1	0	1	0			0	6	
Ossai	1	0	0	1			0	6	
Wilcox	1	0	1	0			0	6	
Mik.Thomas	0	0	0	0			0	2	
Team	50	14	35	1	40/44	24/29	0	418	
Opponents	32	12	17	3	26/29	34/40	0	322	
2-Pt Conv: L	Воуц	d, Hi	iggir	1S, I	Mik.Th	omas.	Teal	m 3-	
6. Opponen	ts 1	-3.							

RUSHING	No.	Yds	Avg	LG	TD
Mixon	210	814	3.9	40	7
Perine	95	394	4.1	29	2
Burrow	75	257	3.4	23	5
T.Williams	6	30	5.0	16	0
Taylor	4	15	3.8	9	0
Irwin	1	11	11.0	11	0
Chase	5	8	1.6	6	0
Allen	3	-1	3	2	0
Team	399	1528	3.8	40	14
Opponents	407	1706	4.2	44t	12

CHASE	0	0	1.0	0	U
Allen	3	-1	3	2	0
Team	399	1528	3.8	40	14
Opponents	407	1706	4.2	44t	12
RECEIVING	No.	Yds	Avg	LG	TD
Chase	87	1046	12.0	60t	9
Higgins	74	1029	13.9	59t	7
Mixon	60	441	7.4	35	2
Boyd	58	762	13.1	60t	5
Hurst	52	414	8.0	29	2
Perine	38	287	7.6	32	4
Wilcox	17	139	8.2	19	1
Irwin	15	231	15.4	45t	4
Taylor	6	62	10.3	34	0
Evans	3	38	12.7	26	1
Mik.Thomas	2	38	19.0	33	0
T.Williams	2	30	15.0	24	0
Asiasi	2	5	2.5	6	0
D.Sample	2	-2	-1.0	2	0
Team	418	4520	10.8	60t	35
Opponents	329	3828	11.6	75t	17

INTERCEPTIONS	No.	Yds	Avg	LG	TD	
Bell	4	56	14.0	46	0	
Bates	4	28	7.0	16	0	
Pratt	2	3	1.5	3	0	
L.Wilson	1	41	41.0	41	0	
Hilton	1	5	5.0	5	0	
Flowers	1	0	0.0	0	0	
Team	13	133	10.2	46	0	
Onnonents	12	119	99	69t	2	

PUNTING	No.	Yds	Avg	Net	ТВ	In20	LG	В
Huber	31	1340	43.2	37.4	1	9	63	0
Chrisman	28	1338	47.8	42.6	2	13	65	0
Team	59	2678	45.4	39.9	3	22	65	0
Opponents	63	2991	47.5	41.1	3	18	71	0

#### PUNT

RETURNS	Ret	FC	Yds	Avg	LG	TD
Taylor	33	19	340	10.3	27	0
Team	33	19	340	10.3	27	0
Opponents	25	20	266	10.6	56	0

# KICKOFF

KIOKOTT					
RETURNS	No.	Yds	Avg	LG	TD
T.Williams	16	356	22.3	42	0
Evans	10	211	21.1	29	0
Taylor	2	15	7.5	9	0
Asiasi	1	14	14.0	14	0
Team	29	596	20.6	42	0
Opponents	37	792	21.4	66	0

#### FIELD

GOALS	1-19	20-29	30-39	40-49	50+
McPherson	1/1	5/6	4/4	9/13	5/5
Team	1/1	5/6	4/4	9/13	5/5
Opponents	0/0	10/10	9/10	7/7	8/13

SACKS	No.
Hendrickson	.8.0
Hubbard	.6.5
Ossai	.3.5
B.Hill	.3.0
L.Wilson	.2.5
C.Sample	
Tupou	.2.0
Bell	.1.0
Pratt	
Carter	.0.5
Team	30.0
Opponents	44.0





#### 2023 COACHING STAFF

Zac Taylor, Head Coach

Pro Career: Zac Taylor is in his fifth season as head coach of the Cincinnati Bengals, after being named the 10th head coach in team history on Feb. 4, 2019. In 2022, his fourth season as head coach, Taylor guided the Bengals to team records in regular-season wins (12) and consecutive wins (eight) on the way to capturing their second consecutive AFC North Division title. He led Cincinnati to a 10-7 record, an AFC North title, AFC conference championship and berth in Super Bowl LVI in the 2021 season. Taylor came to Cincinnati after two seasons with the L.A. Rams, where he served as assistant wide receivers coach in 2017 and quarterbacks coach in '18. With Taylor on staff, the Rams won the NFC West in 2018 and advanced to Super Bowl LIII. Taylor broke into NFL coaching in 2012 with the Dolphins as assistant quarterbacks coach. He was elevated to quarterbacks coach from 2013-15. He spent the final five games of 2015 as the Dolphins' interim offensive coordinator and primary play caller. Career record: 33-38-1. Background: Taylor played quarterback at Wake Forest (2002-03), Butler County (Kan.) CC (2004) and Nebraska (2005-06). As a senior in 2006. Taylor was named Big 12 Offensive Player of the Year after passing for 3,197 yards and leading the Cornhuskers to a 9-3 record, an appearance in the Big 12 Championship Game and a berth in the Cotton Bowl. He was inducted into the Nebraska Football Hall of Fame in 2017. He joined the Tampa Bay Buccaneers as a college free agent in 2007, but was waived prior to the start of training camp. Later that year, he joined the Winnipeg Blue Bombers of the Canadian Football League, where he spent one season (did not play). Taylor coached collegiate-Iv at Texas A&M (2008-11) and Cincinnati (2016). Personal: Taylor was born on May 10, 1983, in Norman, Okla. He earned a bachelor's degree in communication studies from Nebraska in 2006. He and his wife, Sarah, have four children -Brooks, Luke, Emma Claire and Milly. Sarah Taylor is the daughter of former Green Bay Packers and Texas A&M head coach Mike Sherman. Taylor's father, Sherwood, was a defensive back and captain at Oklahoma (1976-79). Sherwood Taylor later served as an assistant coach at Oklahoma and Kansas State. Taylor's brother, Press, played quarterback at Marshall and is currently the offensive coordinator for the Jacksonville Jaguars.

#### ASSISTANT COACHES

Lou Anarumo, defensive coordinator; born Aug. 18, 1966; Staten Island, N.Y. Attended Wagner. No pro playing experience. College coach: U.S. Merchant Marine Academy 1989-90 and 1992-94, Wagner 1990, Syracuse 1990-91, Harvard 1995-2000, Marshall 2001-03, Purdue 2004-11. Pro coach: Miami Dolphins 2012-17, New York Giants 2018. Joined Bengals in 2019.

Colt Anderson, assistant special teams, born Oct. 25, 1985; Butte, Mont. Defensive back Montana 2004-08. Pro defensive back: Minnesota Vikings 2009, Philadelphia Eagles 2010-13, Indianapolis Colts 2014-15, Buffalo Bills 2016-17. Pro coach: Joined Bengals in 2020

James Bettcher, linebackers; born May 27, 1978; Lakeville, Ind. Offensive lineman St. Francis (Ind.) 1999-2002. No pro playing experience. College coach: St. Francis (Ind.) 2003-05, Bowling Green 2006, North Carollina 2007-09, Ball State 2010, New Hampshire 2011. Pro coach: Indianapolis Colts 2012, Arizona Cardinals 2013-17, New York Giants 2018, San Francisco 49ers 2021. Joined Bengals in 2022.

Joey Boese, strength and conditioning; born Feb. 28, 1980; Chicago, III. Defensive back Wisconsin 1998-2001. Pro defensive back Calgary Stampeders (CFL) 2003-06. College coach: Texas A&M 2008-11, Fresno State 2012-15, Illinois 2016-18. Joined Bengals in 2019.

Charles Burks, secondary/comerbacks; born Sept. 21, 1987; Laredo, Texas. Cornerback East Central 2008-10. No pro playing experience. College coach: East Central 2011, West Texas A&M 2012, Texas A&M-Commerce 2013, Southeastern Oklahoma State 2014-18. Pro coach: Miami Dolphins 2019-21. Joined Bengals in 2022

Brian Callahan, offensive coordinator; born June 10, 1984; Champaign, III. Quarterback UCLA 2002-05. No pro playing experience. College coach: UCLA 2006-07. Pro coach: Denver Broncos 2010-15, Detroit Lions 2016-17, Oakland Raiders 2018. Joined Bengals in 2019.

James Casey, tight ends; born Sept. 22, 1984; Fort Worth, Texas. Tight end Rice 2007-08. Pro tight end/fullback Houston Texans 2009-12, Philadelphia Eagles 2013-14, Denver Broncos 2015. College coach: Houston 2016-18. Pro coach: Joined Bengals in 2019.

Louie Cioffi, defensive quality control; born Sept. 21, 1973; Oueens, N.Y. Attended State University of New York at Stony Brook. No college or pro playing experience. College coach: C.W. Post 1995-96, Southeastern Louisiana 2018. Pro coach: New York Jets 1993-94, Cincinnati Bengals 1997-2010, Arizona Cardinals 2011-12, Cleveland Browns 2013 and 2016, Tennessee Titans 2014-15, Atlanta Legends (AAF) 2019, D.C. Defenders (XFL) 2020. Re-joined Bengals in 2021.

Mark Duffner, senior defensive assistant; born July 19, 1953; Annandale, Va. Defensive lineman William & Mary 1972-74. No pro playing experience. College coach: Ohio State 1975-76, Cincinnati 1977-80, Holy Cross 1981-91 (head coach 1986-91), Maryland 1992-96 (head coach). Pro coach: Cincinnati Bengals 1997-2002, Green Bay Packers 2003-05, Jacksonville Jaguars 2006-13, Miami Dolphins 2014-15, Tampa Bay Buccaneers 2016-18. Re-joined Bengals in 2019.

Derek Frazier, assistant offensive line; born Feb. 8, 1974; Fort Collins, Collo. Offensive line Northern Colorado 1993-96. No pro playing experience. College coach: Nichols 1998-2000, Adams State 2001-02, Fresno State 2003-04 and 2006-11, Northern Arizona 2005, Colorado State 2012-14, Central Michigan 2015-18, Wyoming 2021. Pro coach: New York Jets 2019-20. Joined Bengals in 2022.

Justin Hill, running backs; born Sept. 9, 1988; Dallas, Texas. Running back/linebacker Rice 2007-10. No pro playing experience. College coach: lowa State 2011, Baylor 2012-14, Tulsa 2015-20. Pro coach: Joined Bengals in 2021.

Marion Hobby, defensive line; born Nov. 7, 1966; Birmingham, Ala. Defensive end Tennessee 1986-89. Pro defensive end New England Patriots 1990-92. College coach: Tennessee-Martin 1996, Louisiana-Lafayette 1996-97, Tennessee 1998, Mississippi 1999-2004, Duke 2008-10, Clemson 2011-16. Pro coach: New Orleans Saints 2006-07, Jacksonville Jaguars 2017-18, Miami Dolphins 2019-20. Joined Bengals in 2021.

Todd Hunt, assistant strength and conditioning; born Feb. 11, 1992; Stamford, Conn. Defensive end Fresno State 2012-15. No pro playing experience. College coach: Fresno State 2016-17, Illlinois 2018. Pro coach: Joined Bengals in 2019.

Fredi Knighten, offensive assistant; born May 14, 1994; Kenosha, Wis. Quarterback Arkansas State 2012-15. No pro playing experience. College coach: Maryland 2016-17, Florida State 2018, Massachusetts 2019-20, Utah State 2021. Pro coach: Joined Bengals in 2022.

Jordan Kovacs, assistant linebackers; born June 12, 1990; Curlice, Ohio. Safety Michigan 2009-12. Pro safety Miami Dolphins 2013-15. College coach: Michigan 2017-18. Pro coach: Joined Bengals in 2019.

Brad Kragthorpe, assistant quarterbacks; born March 2, 1992; Flagstaff, Ariz. Ouarterback Idaho State 2011, LSU 2012-15. No pro playing experience. College coach: Utah State 2016-17, LSU 2018. Pro coach: Joined Bengals in 2019.

Robert Livingston, secondary/safeties; born Nov. 29, 1985; Hendersonville, N.C. Safety William & Mary 2007-09. No pro playing experience. College coach: Furman 2010, Vanderbilt 2011. Pro coach: Joined Bengals (in player personnel) in 2012.

Dan Pitcher, quarterbacks; born Jan. 13, 1987; Cortland, N.Y. Quarterback Cortland State 2008-11. No pro playing experience. College coach: Cortland State 2012. Pro coach: Joined Bengals in 2016.





Frank Pollack, offensive line/run game coordinator; born Nov. 5, 1967; Camp Springs, Md. Offensive tackle/guard Northern Arizona 1985-89. Pro tackle/guard San Francisco 49ers 1990-97. College coach: Northern Arizona 2005-06. Pro coach: Houston Texans 2007-11, Oakland Raiders 2012, Dallas Cowboys 2013-17, Cincinnati Bengals 2018, New York Jets 2019-20. Re-joined Bengals in 2021.

Darrin Simmons, assistant head coach/special teams coordinator; born April 9, 1973; Elkhart, Kan. Punter Kansas 1993-95. No pro playing experience. College coach: Kansas 1996, Minnesota 1997. Pro coach: Baltimore Ravens 1998, Carolina Panthers 1999-2002. Joined Bengals in 2003.

Garrett Swanson, assistant strength and conditioning: born June 24, 1994; Riverside, Calif. Punter/kicker Fresno State 2012-15. Pro punter Arizona Cardinals 2016. College coach: Illinois 2017-18. Pro coach: Joined Bengals in 2019.

Troy Walters, wide receivers, born Dec. 15, 1976; Bloomington, Ind. Wide receiver Stanford 1995-99. Pro wide receiver Minnesota Vikings 2000-01, Indianapolis Colts 2002-05, Arizona Cardinals 2006, Detroit Lions 2007. College coach: Indiana State 2009, Texas A&M 2010-11, North Carolina State 2012, Colorado 2013-15, Central Florida 2016-17, Nebraska 2018-19. Pro coach: Joined Bengals in 2020.

#### **RECORD HOLDERS**

INDIVIDUAL RECORD	S—CAREER
Rushing (Yds.)	Corey Dillon, 1997-2003 8,061
Passing (Yds.)	Ken Anderson, 1971-86
Passing (TDs)	Andy Dalton, 2011-19
Receiving (No.)	Chad Johnson, 2001-10
Receiving (Yds.)	Chad Johnson, 2001-10 10,783
Interceptions	Ken Riley, 1969-83
Punting (Avg.)	Kevin Huber, 2009-20
Punt Return (Avg.)	Adam Jones, 2010-17
Kickoff Return (Avg.)	Brandon Wilson, 2017-21
Field Goals	Jim Breech, 1980-92225
Touchdowns (Tot.)	Pete Johnson, 1977-83
Points	Jim Breech, 1980-92
*Sacks	Carlos Dunlap, 2010-2082.5

## INDIVIDUAL RECORDS—SINGLE SEASON

Rushing (Yds.)	Rudi Johnson, 2005
Passing (Yds.)	
	Joe Burrow, 2021
Passing (TDs)	Joe Burrow, 2022
Receiving (No.)	T.J. Houshmandzadeh, 2007 112
Receiving (Yds.)	Ja'Marr Chase, 2021
Interceptions	Deltha O'Neal, 2005
Punting (Avg.)	Kevin Huber, 2020
Punt Return (Avg.)	Lemar Parrish, 1974
Kickoff Return (Avg.)	Adam Jones, 2014
Field Goals	Mike Nugent, 2011
Touchdowns (Tot.)	Carl Pickens, 1995
Points	Mike Nugent, 2011
*Sacks	Trey Hendrickson, 2021

#### INDIVIDUAL RECORDS—SINGLE GAME

INDIVIDUAL RECOR	DO-SINGLE GAIVIL
Rushing (Yds.)	Corey Dillon, 10-22-00
Passing (Yds.)	Joe Burrow, 12-26-21
Passing (TDs)	Carson Palmer, 9-16-07
Receiving (No.)	Carl Pickens, 10-11-98
Receiving (Yds.)	Ja'Marr Chase, 1-2-22
Interceptions	Many times
	Last time by Leon Hall, 12-21-08
Field Goals	Shayne Graham, 11-11-07
Touchdowns (Tot.)	Joe Mixon, 11-6-22
Points	Joe Mixon, 11-6-2230
*Sacks	Antwan Odom, 9-20-09 5.0

\*Sacks became an official statistic in 1982





No. name	202	23 VETERAN	ROS	TER							_
177   Alernijl, Hakkeem   OT   6-4   315   128/1997   4   Adomist, Cal   LS   6-2   238   79/1998   2   Pilisburgh   Pil		Name	D	114	18/4	District.		0-11	Hamadanii	11 A	'22 Games/
Age											
26 Asisal, Devin   TE 63 200   673/1999   2   Toledo   Toledo, Ohio   D5-22   1.00		•									
Beache, Jone   TE   6-3   260   BA141997   7   Colorado   San Jose, Calif.   W(NE)   22   22   Awuzie, Chichobe   CB   6-0   202   52/16/1998   4   Melrigan State   Brook Park, Ohio   W(Phi) 21   108	I							3	J .		
22 Awyzie, Chidobe   CB 6-0 202   51/24/1998   7 Colorado   San Jose, Calif   UFA(Dall)-21   1200   151   151   151   151   151   152   151   152   151   152   151   152   151   152   151   152   151   152   151   152   151   152   151   152   151   152   151   152   151   152   151   152   151   152   151   152   151   151   151   152   151											
49   Bachle, Joe   LB   6-2   235   22/61/99   4   Michigan State   Brook Park, Ohlo   WiPhi)-21   106   156   Balley, Markus   LB   6-0   235   37/1997   4   Purdue   Columbus, Ohlo   D7-20   16/1   258   Basham, Tarell   DE   6-4   266   S26/1996   2   Penn State   Kiltanning, Pa   FA-22   0   16/1   26/1											
Separate   Columbus Chic   C											
Separation   Tarell   DE   6-4   266   32/81/994   2   Pern State   Ettannign, Pa.   Decision   Pa.   Deci								9		. ,	
22 Brownes, Nick   TE 64 260 5726/1996   2 Penn State   Kitlanning, Pa   Californ, Pa   D.216   1614    28 Brown, Ben   C 6-5 312 5/19/1998   2 Mississippi   Vicksburg, Miss.   FA.22   0.0   29 Burown, Joe   08 64 215 12/10/1996   4 LSU   Miles, Ohio   D.12   1616    20 Campan, Jackson GO/1 6-5 322 12/20/2003   3 Center, Zach   DT 6-4 290   4/7/1999   2 Florida   Tampa, Fla.   D.3-22   16/16   29 Carter, Zach   DT 6-4 290   4/7/1999   2 Florida   Tampa, Fla.   D.3-22   16/96   21 Calses, Jawlar   WR 6-0 201 3/10/2003   1 SU   Mediarie, La.   D.1-21   12/12   24 Chrisman, Drue   P 6-3 211   6/30/1997   2 Ohio State   Lawrenceburg, Ind.   FA.22   15/95   25 Davis, Jalen   C 8 5-10 190   20/2/1996   4 Ulah State   Lawrenceburg, Ind.   FA.22   15/95   25 Davis, Gallier, Alewen LB 6-2 228   9/1/1997   4 Applicable hardstel   Lawrenceburg, Ind.   FA.22   15/95   26 Evans, Chris   HB 5-11 215   10/5/1997   3 Michigan   D.4-20   Indianapolis, Ind.   D.6b-21   12/07   27 Evans, Chris   HB 5-11 215   10/5/1997   3 Michigan   Pineville, La.   UFA(Ari)-23   11/33   28 Gunter, Jeff   DT 6-3 311   4/20/1995   5 Oklahoma   Pineville, La.   UFA(Ari)-23   11/33   29 Hill, Dax   S 6-0 191   9/29/2000   2 Mississippi   4 Stanford   Apopka, Fla.   UFA(NO)-21   15/15   24 Hillton, Mike   C 8 5-7 184   3/19/1997   4 Stanford   Aburbard, Sam   DE 6-5 299   11/2/1997   2 Georgia   Warner Robins, Ga.   D6-21   11/07   11/08, Oklahoma   D7-4 20   16/16   24 Hillton, Mike   C 8 5-7 19 19   2 Propriet   4 Stanford   Aburbard, Sam   DE 6-5 299   11/19/1994   5 North Carolinas State   Cinchinan, Chris   Aburbard, Sam   DE 6-5 299   11/19/1994   5 North Carolinas State   Cinchinan, Chris   Aburbard, Sam   DE 6-5 299   11/19/1994   5 North Carolinas State   Cinchinan, Chris   Carden, Tenn   FA-22   10/19/1994   14/19/1994   14/19/1994   14/19/1994   14/1994   14/1994   14/1994   14/19994   14/19994   14/19994   14/19994   14/19994   14/19994   14/19994   14/19994   14/19994   14/19994   14/19994   14/19994   14/19994   14/19994   14/19994		•									
82 Brown, Ben									*		
2											
75   Brown, Orlando, Jr. OT 6-8   345   52/1996   6   Oklahoma   Baltimore, Md   UFA(KC)-23   17/17		, ,									
9 Burrow, Joe									•		-
6										. ,	
27   Cariman, Jackson G/OT   6-5   322   1/22/2000   3   Clemson   Fairfield, Ohio   D2-21   5   16/9     5   Carter, Zach   DT   6-4   290   4/7/1999   2   Florida   Tampa, Fla.   D3-22   16/9     6   Chrisman, Drue   P   6-3   211   6/30/1997   2   Ohio State   Lawrenceburg, Lia.   D1-21   12/12     7   Collins, Latel   OT   6-4   314   7/26/1993   9   ESU   Baton Rouge, La.   FA-22   15/15     7   Collins, Latel   OT   6-4   314   7/26/1993   9   ESU   Baton Rouge, La.   FA-22   15/15     8   Davis, Jalen   CB   5-10   190   2/2/1996   4   Utah State   La Mesa, Calif.   FA-20   13/0     9   Davis-Gaither, Akeem LB   6-2   228   9/21/1997   4   Appalachian State   Indianapolis, Ind.   D66-21   12/0     16   Ford, Cody   OT   6-3   329   12/28/1996   5   Oklahoma   Pineville, La.   UFA/(Ari)-23   11/3     9   Gunter, Leff   D6   6-4   263   6/11/999   2   Coastal Carolina   Pineville, La.   UFA/(Ari)-23   11/3     9   Hendrickson, Trey   DE   6-4   270   12/5/1994   7   Florida Atlantic   Apopka, Fla.   UFA/(NO)-21   15/15     9   Hill, BaJ.   DT   6-3   311   4/20/1995   6   North Carolina State   Oakboro, N.C.   T(NYG)-21   16/16     3   Hill, Trey   C   6-4   335   13/23/2000   3   Georgia   Tusa, Okla.   D1-22   15/2     14   Hubbard, San   DE   6-5   265   6/2/19/1995   6   Oklo State   Cincinnati, Ohio   D3a-18   15/15     16   Irwin, Trenton   WR   6-2   200   12/10/1995   5   Stanford   Valencia, Calif.   FA-20   11/0     16   Irwin, Trenton   WR   6-2   200   12/10/1995   5   North Carolina State   Oakboro, N.C.   T(NYG)-21   14/4     17   Morgan, Stanley   WR   6-0   205   9/7/1996   5   Oklahoma   North Carolina State   Oakboro, N.C.   T(NYG)-21   14/4     18   Mison, Janner   TE   6-5   259   11/2/1999   4   Southern Airkansas   Caraden, Tenn.   FA-22   11/0     19   Seman, Stanley   WR   6-0   205   9/7/1996   5   Oklahoma   North Carolina State   Valencia, Calif.   FA-20   10/0     19   Seman, Stanley   WR   6-0   205   9/7/1996   5   Oklahoma   Northern Milnois   Northern Milnois   Northern Mi											
95   Carter, Zach											
Chase, Ja'Marr WR 6-0 201 3/1/2000 3 LSU Metairie, La.											
A Chrisman, Drue							_				
Tocollins, La'el											
35   Davis, Jalen   CB   5-10   190   2/2/1996   4   Ulah State   La Mesa, Callf   FA-20   13/0											
Davis-Gailher, Akeem LB   6-2   228   9/21/1997   4   Appalachian State   Thomasville, N.C.   D4-20   16/1											
Evans, Chris											
Ford, Cody											
93 Gunler, Jeff DE 6-4 263 6/11/999 2 Coastal Carolina Durham, N.C. D7-22 10/0 91 Hendrickson, Trey DE 6-4 270 12/5/1994 7 Florida Atlantic Apopka, Fla. UFA(NO)-21 15/15 85 Higgins, Tee WR 6-4 219 1/18/1999 4 Clemson Oak Ridge, Tenn. D2-20 16/14 92 Hill, B.J. DT 6-3 311 4/20/1995 6 North Carolina State Oakboro, N.C. T(NYG)-21 16/16 16/16 11/18 11/19 C 6-4 335 1/23/2000 3 Georgia Warner Robins, Ga. D6a-21 11/0 17/19 Hilton, Mike CB 5-9 184 3/9/1994 7 Mississippi Fayetteville, Ga. UFA(Pit)-21 14/4 194 Hubbard, Sam DE 6-5 265 6/29/1995 6 Ohio State Cincinnati, Ohio D3a-18 15/15 116 Invin, Trenton WR 6-2 200 12/10/1995 4 Stanford Valencia, Calif. FA-19 9/2 16 Invin, Trenton WR 6-2 200 12/10/1995 4 Stanford Valencia, Calif. FA-19 9/2 17/2 Jones, Keandre LB 6-3 220 9/24/1997 2 Maryland Olney, Md. FA-20 10/0 184 Karras, Ted C 6-4 310 3/15/1993 8 Illinois Indianapolis, Ind. UFA(NC)-22 16/16 185 Ossai, Joseph DE 6-4 263 4/12/21/1996 5 Nebraska New Orleans, La. D5-21 16/0 185 Ossai, Joseph DE 6-3 25 9/7/1999 3 Florida For Payne, Ala. D5-21 16/0 187 Morgan, Stanley WR 6-0 205 9/7/1999 3 Florida For Payne, Ala. D5-21 16/0 188 Reader, DJ DT 6-3 335 7/1/1994 8 Clemson Greensboro, N.C. UFA(NO)-20 10/10 189 Sample, Cram TE 6-5 25 4/16/1996 5 North Carolina State High Point, N.C. D3-19 15/15 189 Reader, DJ DT 6-3 375 7/11/1999 3 Tulane Snellville, Ga. D4a-21 16/16 189 Sample, Cram TE 6-5 25 4/16/1996 5 North Carolina State High Point, N.C. D3-19 15/15 189 Sample, Cram TE 6-5 25 4/16/1996 5 North Carolina State High Point, N.C. D3-19 15/15 189 Sample, Drew TE 6-5 25 4/16/1996 5 North Carolina State High Point, N.C. D3-19 15/15 19 Siemian, Trevor OB 6-3 220 12/26/1991 9 Northern Elinionis Green Bay, Wis. W(Hou)-22 11/0 19 Siemian, Trevor OB 6-3 220 12/26/1991 9 Northern Elinionis Creen Bay, Wis. W(Hou)-22 11/0 19 Turtle, Jay DT 6-3 305 7/25/1999 3 Southern California Augusta, Ga. D4c-21 16/16 19 Turtle, Jay DT 6-3 305 7/25/1999 5 Southern California Satte Fairfax, Va. UFA(LAR)-23 16/16 19 Turtle, Jay DT 6-3 305 7/25/1999 5 Southe											
Hendrickson, Trey   DE   6-4   270   12/5/1994   7   Florida Atlantic   Apopka, Fla.   UFA(NO)-21   15/15		. ,								. ,	
85         Higgins, Tee         WR         6-4         219         1/18/1999         4         Clemson         Oak Ridge, Tenn.         D2-20         16/14           92         Hill, Dax         S         6-0         191         9/29/2000         2         Michigan         Tusa, Okta         D1-22         15/2           63         Hill, Trey         C         6-4         335         1/23/2000         3         Georgia         Warner Robins, Ga.         D6a-21         11/0           21         Hillton, Mike         CB         5-9         184         39/91994         7         Mississippi         Fayetteville, Ga.         UFA(Pil)-21         14/4           44         Hubbard, Sam         DE         6-5         265         6/29/1999         6         Ohlo State         Cincinnati, Ohio         D3a-18         15/15           87         Hudson, Tanner         TE         6-5         239         11/12/1994         4         Southern Arkansas         Camden, Tenn.         FA-22         11/0           16         Invin, Trenton         WR         6-2         200         12/10/1995         4         Stanford         Valencia, Calif.         FA-19         9/2         Georgia Southern         Sumler, Sc.C.											
92 Hill, B.J. DT 6-3 311 4/20/1995 6 North Carolina State 2 Oakboro, N.C. T(NYG)-21 16/16 23 Hill, Dax 5 6-0 191 9/29/2000 2 Michigan Tuisa, Okla. D1-22 15/2 15/2 34 Hill, Trey C 6-4 335 1/23/2000 3 Georgia Warner Robins, Ga. D6a-21 11/0 21 Hilton, Mike CB 5-9 184 3/9/1994 7 Mississippi Fayetteville, Ga. UFA(Pit)-21 14/4 94 Hubbard, Sam DE 6-5 265 6/29/1995 6 Ohio State Cincinnati, Ohio D3a-18 15/15 14/4 10/4 10/4 10/4 14/4 Southern Arkansas Camden, Tenn. FA-22 11/0 16 Irwin, Trenton WR 6-2 200 12/10/1995 4 Stanford Valencia, Calif. FA-19 9/2 5-0 Johrson, Raymond, III DE 6-3 264 12/2/1997 2 Georgia Southern Sumter, S.C. FA-22 0 1/0 Jones, Keandre LB 6-3 260 9/24/1997 2 Maryland Olney, Md. FA-20 1/0 Jones, Sidney, IV CB 6-0 181 5/21/1996 6 Washington West Covina, Calif. UFA(LV)-23 10/2 Jones, Sidney, IV CB 6-0 181 5/21/1996 6 Washington West Covina, Calif. UFA(LV)-23 10/2 McPherson, Evan K 5-11 185 7/21/1999 3 Florida Fort Payne, Ala. D5-21 16/0 Maryland Olney, Md. FA-20 17/0 Morgan, Stanley WR 6-0 205 9/71/1996 5 Nebraska New Orleans, La. FA-19 14/0 Morgan, Stanley WR 6-0 205 9/71/1996 5 Nebraska New Orleans, La. FA-19 14/0 Sample, Cam DE 6-3 272 9/20/1999 5 North Carolina State High Point, N.C. UFA(Hou)-20 10/10 Sample, Cam DE 6-3 272 9/20/1999 3 Tulane Smith, D-Ante OT 6-5 309 6/9/1998 5 Alabama New Orleans, La. UFA(Mn)-23 16/16 Siemian, Trevor OB 6-3 270 12/26/1991 9 Northwestern Orlando, Fla. FA-22 10/9 7 Siemian, Trevor OB 6-3 120 12/26/1991 9 Northwestern Orlando, Fla. FA-21 10/17 Siemian, Trevor OB 6-3 120 12/26/1991 9 Northwestern Orlando, Fla. FA-21 10/17 Siemian, Trevor OB 6-3 10/17/1999 5 Northern Illinois Green Bay, Mis. W(Hou)-22 14/0 Siemian, Trevor OB 6-3 10/17/1999 1 Northwestern Orlando, Fla. FA-21 10/17/1991 1 Northwestern Orlando, Fla. FA-21 10/17/1999 1 Northwestern Orlando, Fla. FA-21											
Hill, Dax		55									
63         Hill, Trey         C         6-4         335         1/23/2000         3         Georgia         Warner Robins, Ga.         D6a-21         11/0           21         Hillton, Mike         CB         5-9         184         3/9/1994         7         Mississippi         Fayetteville, Ga.         UFA(Pit)-21         14/4           87         Hudson, Tanner         TE         6-5         239         11/12/1994         4         Southern Arkansas         Camden, Tenn.         FA-22         11/0           16         Invin, Trenton         WR         6-2         200         12/10/1995         4         Southern Arkansas         Camden, Tenn.         FA-22         11/0           56         Johnson, Raymond, Ill         DE         6-3         264         12/2/1997         2         Georgia Southern         Sumter, S.C.         FA-22         0           47         Jones, Sidney, IV         CB         6-0         181         5/21/1996         6         Washington         West Covina, Calif.         UFA(LV)-23         10/2           24         Jones, Sidney, IV         CB         6-0         181         5/21/1996         6         Washington         West Covina, Calif.         UFA(EV)-23         10/2											
Hilton, Milke											
94         Hubbard, Sam         DE         6-5         265         6/29/1995         6         Ohio Stafe         Cincinnati, Ohio         D3a-18         15/15           87         Hudson, Tanner         TE         6-5         239         11/12/1994         4         Southern Arkansas         Camden, Tenn.         FA-22         11/0           16         Irwin, Trenton         WR         6-2         200         12/10/1995         4         Stanford         Valencia, Calif.         FA-19         9/2           56         Johnson, Raymond, III         DE         6-3         264         12/2/1997         2         Georgia Southern         Sumter, S.C.         FA-22         0           47         Jones, Standre         LB         6-3         220         9/24/1997         2         Maryland         Olney, Md         FA-20         1/0           24         Jones, Standre, IV         CB         6-0         181         5/21/1996         6         Washington         West Covina, Calif.         UFA(LV)-23         10/2           24         Jones, Sidney, IV         KB         6-1         120         7/21/1999         3         Florida         Fort Payne, Ala.         D5-21         16/16           24								•			
Hudson, Tanner											
16         Irwin, Trenton         WR         6-2         200         12/10/1995         4         Stanford         Valencia, Calif.         FA-19         9/2           56         Johnson, Raymond, Ill         DE         6-3         264         12/2/1997         2         Georgia Southern         Sumter, S.C.         FA-22         0           47         Jones, Keandre         LB         6-3         220         9/24/1997         2         Maryland         Olney, Md.         FA-20         1/0           24         Jones, Sidney, IV         CB         6-0         181         5/21/1996         6         Washington         West Covina, Calif.         UFA(LV)-23         10/2           64         Karras, Ted         C         6-4         310         3/15/1993         8         Illinois         Indianapolis, Ind.         UFA(LV)-23         10/2           28         Mixon, Joe         HB         6-1         220         7/24/1996         7         Oklahoma         Oakley, Calif.         D2-17         14/14           17         Morgan, Stanley         WR         6-0         205         9/17/196         5         North Carolina State         High Point, N.C.         D3-19         15/15           50	1										
56         Johnson, Raymond, III         DE         6-3         264         12/2/1997         2         Georgia Southern         Sumter, S.C.         FA-22         0           47         Jones, Keandre         LB         6-3         220         9/24/1997         2         Maryland         Olney, Md.         FA-20         1/0           24         Jones, Sidney, IV         CB         6-0         181         5/21/1996         6         Washington         West Covina, Calif.         UFA(NE)-23         10/2           46         Karras, Ted         C         6-4         310         3/15/1993         8         Illinois         Indianapolis, Ind.         UFA(NE)-22         16/16           2         McPherson, Evan         K         5-11         185         7/21/1999         3         Florida         Fort Payne, Ala.         D5-21         16/0           28         Mixon, Joe         HB         6-1         220         7/24/1996         7         Oklahoma         Oakley, Calif.         D2-17         14/14           17         Morgan, Slanley         WR         6-0         205         9/7/1996         5         Nebraska         New Orleans, La.         FA-19         14/0           58         Oss											11/0*
47         Jones, Keandre         LB         6-3         220         9/24/1997         2         Maryland         Olney, Md.         FA-20         1/0           24         Jones, Sidney, IV         CB         6-0         181         5/21/1996         6         Washington         West Covina, Calif.         UFA(LV)-23         10/2           64         Karras, Ted         C         6-4         310         3/15/1993         8         Illinois         Indianapolis, Ind.         UFA(NE)-22         16/16           2         McPherson, Evan         K         5-11         185         7/21/1999         3         Florida         Fort Payne, Ala.         D5-21         16/16           2         Mixon, Joe         HB         6-1         220         7/24/1996         7         Oklahoma         Oakley, Calif.         D2-17         14/14           17         Morgan, Stanley         WR         6-0         205         9/7/1996         5         Nebraska         New Orleans, La.         FA-19         14/0           58         Ossai, Joseph         DE         6-4         263         4/12/2000         3         Texas         Ketu Ijanikin, Lagos, Nigeria         D3-21         16/0           57         Pa											9/2
24         Jones, Sidney, IV         CB         6-0         181         5/21/1996         6         Washington         West Covina, Calif.         UFA(IV)-23         10/2           64         Karras, Ted         C         6-4         310         3/15/1993         8         Illinois         Indianapolis, Ind.         UFA(IV)-23         16/16           2         McPherson, Evan         K         5-11         185         7/21/1999         3         Florida         Fort Payne, Ala.         D5-21         16/16           28         Mixon, Joe         HB         6-1         220         7/24/1996         7         Oklahoma         Oakley, Calif.         D2-17         14/14           17         Morgan, Slanley         WR         6-0         205         9/7/1996         5         Nebraska         New Orleans, La.         FA-19         14/0           58         Ossai, Joseph         DE         6-4         263         4/12/2000         3         Texas         Ketu Ijanikin, Lagos, Nigeria         D3-21         16/0           57         Pratt, Germaine         LB         6-3         250         5/21/1996         5         North Carolina State         High Point, N.C.         D3-19         15/15								•			0*
64         Karras, Ted         C         6-4         310         3/15/1993         8         Illinois         Indianapolis, Ind.         UFA(NE)-22         16/16           2         McPherson, Evan         K         5-11         185         7/21/1999         3         Florida         Fort Payne, Ala.         D5-21         16/0           28         Mixon, Joe         HB         6-1         220         7/24/1996         7         Oklahoma         Oakley, Calif.         D2-17         14/14           17         Morgan, Stanley         WR         6-0         205         9/17/1996         5         Nebraska         New Orleans, La.         FA-19         14/0           58         Ossai, Joseph         DE         6-4         263         4/12/2000         3         Texas         Ketu Ijanikin, Lagos, Nigeria         D3-21         16/0           57         Pratt, Germaine         LB         6-3         250         5/21/1996         5         North Carolina State         High Point, N.C.         D3-19         15/15           98         Reader, DJ         DT         6-3         232         2/21/1999         3         Tulane         Snelville, Ga.         D4a-21         16/0           95								,	,		
2         McPherson, Evan         K         5-11         185         7/21/1999         3         Florida         Fort Payne, Ala.         D5-21         16/0           28         Mixon, Joe         HB         6-1         220         7/24/1996         7         Oklahoma         Oakley, Callif.         D2-17         14/14           17         Morgan, Stanley         WR         6-0         205         9/7/1996         5         Nebraska         New Orleans, La.         FA-19         14/0           58         Ossai, Joseph         DE         6-4         263         4/12/2000         3         Texas         Ketu Ijanikin, Lagos, Nigeria         D3-21         14/0           57         Pratt, Germaine         LB         6-3         250         5/21/1996         5         North Carolina State         High Point, N.C.         D3-19         15/15           98         Reader, DJ         DT         6-3         335         7/1/1994         8         Clemson         Greensboro, N.C.         UFA(Hou)-20         10/10           96         Sample, Drew         TE         6-5         255         4/16/1996         5         Washington         Bellevue, Wash.         D2-19         2/2           74 <t< td=""><td></td><td></td><td></td><td></td><td></td><td></td><td></td><td></td><td></td><td>. ,</td><td>10/2*</td></t<>										. ,	10/2*
28         Mixon, Joe         HB         6-1         220         7/24/1996         7         Oklahoma         Oakley, Calif.         D2-17         14/14           17         Morgan, Stanley         WR         6-0         205         9/7/1996         5         Nebraska         New Orleans, La.         FA-19         14/0           58         Ossai, Joseph         DE         6-4         263         4/12/2000         3         Texas         Ketu Ijanikin, Lagos, Nigeria         D3-21         16/0           57         Pratt, Germaine         LB         6-3         250         5/21/1996         5         North Carolina State         High Point, N.C.         D3-19         15/15           98         Reader, DJ         DT         6-3         327         9/20/1999         3         Tulane         Snellville, Ga.         D4-21         16/1           89         Sample, Cam         DE         6-3         272         9/20/1999         3         Tulane         Snellville, Ga.         D4-21         16/1           49         Sample, Drew         TE         6-5         255         4/16/1996         5         Washington         Bellevue, Wash.         D2-19         2/2           74         Schaping, Ma											
17         Morgan, Stanley         WR         6-0         205         9/7/1996         5         Nebraska         New Orleans, La.         FA-19         14/0           58         Ossai, Joseph         DE         6-4         263         4/12/2000         3         Texas         Ketu Ijanikin, Lagos, Nigeria         D3-21         16/0           57         Pratt, Germaine         LB         6-3         250         5/21/1996         5         North Carolina State         High Point, N.C.         D3-19         15/15           98         Reader, DJ         DT         6-3         325         7/1/1994         8         Clemson         Greensboro, N.C.         UFA(Hou)-20         10/10           96         Sample, Cam         DE         6-3         272         9/20/1999         3         Tulane         Snellville, Ga.         D4a-21         16/1           89         Sample, Drew         TE         6-5         255         4/16/1996         5         Washington         Bellevue, Wash.         D2-19         2/2           74         Scharping, Max         G         6-6         325         8/10/1996         5         Northern Illinois         Green Bay, Wis.         W(Hou)-22         14/0           33									,		
58         Ossai, Joseph         DE         6-4         263         4/12/2000         3         Texas         Ketu Ijanikin, Lagos, Nigeria         D3-21         16/0           57         Pratt, Germaine         LB         6-3         250         5/21/1996         5         North Carolina State         High Point, N.C.         D3-19         15/15           98         Reader, DJ         DT         6-3         335         7/1/1994         8         Clemson         Greensboro, N.C.         UFA(Hou)-20         10/10           96         Sample, Cam         DE         6-3         272         9/20/1999         3         Tulane         Snellville, Ga.         D4a-21         16/1           89         Sample, Drew         TE         6-5         255         4/16/1996         5         Washington         Bellevue, Wash.         D2-19         2/2           74         Scharping, Max         G         6-6         325         8/10/1996         5         Northern Illinois         Green Bay, Wis.         W(Hou)-22         14/0           33         Scott, Nick         S         5-11         200         5/17/1995         5         Penn State         Fairfax, Va.         UFA(LRR)-23         16/16           19 <td></td> <td></td> <td></td> <td></td> <td></td> <td></td> <td></td> <td></td> <td>J.</td> <td></td> <td></td>									J.		
57         Pratt, Germaine         LB         6-3         250         5/21/1996         5         North Carolina State         High Point, N.C.         D3-19         15/15           98         Reader, DJ         DT         6-3         335         7/1/1994         8         Clemson         Greensboro, N.C.         UFA(Hou)-20         10/10           96         Sample, Cam         DE         6-3         272         9/20/1999         3         Tulane         Snellville, Ga.         D4-21         16/1           89         Sample, Drew         TE         6-5         255         4/16/1996         5         Washington         Bellevue, Wash.         D2-19         2/2           74         Scharping, Max         G         6-6         325         8/10/1996         5         Northern Illinois         Green Bay, Wis.         W(Hou)-22         14/0           33         Scott, Nick         S         5-11         200         5/17/1995         5         Penn State         Fairfax, Va.         UFA(LAR)-23         16/16           19         Siemian, Trevor         QB         6-3         220         12/26/1999         9         Northwestern         Orlando, Fla.         FA-23         2/1           70		,									
98         Reader, DJ         DT         6-3         335         7/1/1994         8         Clemson         Greensboro, N.C.         UFA(Hou)-20         10/10           96         Sample, Cam         DE         6-3         272         9/20/1999         3         Tulane         Snellville, Ga.         D4a-21         16/1           89         Sample, Drew         TE         6-5         255         4/16/1996         5         Washington         Bellevue, Wash.         D2-19         2/2           74         Scharping, Max         G         6-6         325         8/10/1996         5         Northern Illinois         Green Bay, Wis.         W(Hou)-22         14/0           33         Scott, Nick         S         5-11         200         5/17/1995         5         Penn State         Fairfax, Va.         UFA(LAR)-23         16/16           19         Siemian, Trevor         QB         6-3         220         12/26/1991         9         Northwestern         Orlando, Fla.         FA-23         2/1           70         Smith, D-Ante         OT         6-5         309         6/9/1998         3         East Carolina         Augusta, Ga.         D4c-21         1/0           81         Smith,							-		, , ,		
96         Sample, Cam         DE         6-3         272         9/20/1999         3         Tulane         Snellville, Ga.         D4a-21         16/1           89         Sample, Drew         TE         6-5         255         4/16/1996         5         Washington         Bellevue, Wash.         D2-19         2/2           74         Scharping, Max         G         6-6         325         8/10/1996         5         Northern Illinois         Green Bay, Wis.         W(Hou)-22         14/0           33         Scott, Nick         S         5-11         200         5/17/1995         5         Penn State         Fairfax, Va.         UFA(LAR)-23         16/16           19         Siemian, Trevor         D8         6-3         320         12/26/1991         9         Northwestern         Orlando, Fla.         FA-23         22/1           70         Smith, D-Ante         OT         6-5         309         6/9/1998         3         East Carolina         Augusta, Ga.         D4c-21         1/0           81         Smith, Irv, Jr.         TE         6-2         240         8/9/1998         5         Alabama         New Orleans, La.         UFA(Min)-23         8/1           11         Tay											
89         Sample, Drew         TE         6-5         255         4/16/1996         5         Washington         Bellevue, Wash.         D2-19         2/2           74         Scharping, Max         G         6-6         325         8/10/1996         5         Northern Illinois         Green Bay, Wis.         W(Hou)-22         14/0           33         Scott, Nick         S         5-11         200         5/17/1995         5         Penn State         Fairfax, Va.         UFA(LAR)-23         16/16           19         Siemian, Trevor         QB         6-3         220         12/26/1991         9         Northwestern         Orlando, Fla.         FA-23         2/1           70         Smith, D-Ante         OT         6-5         309         6/9/1998         3         East Carolina         Augusta, Ga.         D4c-21         1/0           81         Smith, Irv, Jr.         TE         6-2         240         8/9/1998         5         Alabama         New Orleans, La.         UFA(Min)-23         8/1           11         Taylor-, Frent         WR         5-8         181         4/30/1994         6         Louisiana Tech         Shreveport, La.         FA-21         16/1           29											
74         Scharping, Max         G         6-6         325         8/10/1996         5         Northern Illinois         Green Bay, Wis.         W(Hou)-22         14/0           33         Scott, Nick         S         5-11         200         5/17/1995         5         Penn State         Fairfax, Va.         UFA(LAR)-23         16/16           19         Siemian, Trevor         QB         6-3         220         12/26/1991         9         Northwestern         Orlando, Fla.         FA-23         2/1           70         Smith, D-Ante         OT         6-5         309         6/9/1998         3         East Carolina         Augusta, Ga.         D4c-21         1/0           81         Smith, Irv, Jr.         TE         6-2         240         8/9/1998         5         Alabama         New Orleans, La.         UFA(Min)-23         8/1           11         Taylor-Britt, Cam         CB         5-8         181         4/30/1994         6         Louisiana Tech         Shreveport, La         FA-21         16/1           29         Taylor-Britt, Cam         CB         5-11         202         10/15/1999         2         Nouthern California         Pasadena, Calif.         FA-22         0           <							-				
33         Scott, Nick         S         5-11         200         5/17/1995         5         Penn State         Fairfax, Va.         UFA(LAR)-23         16/16           19         Siemian, Trevor         QB         6-3         220         12/26/1991         9         Northwestern         Orlando, Fla.         FA-23         2/1           70         Smith, D-Ante         OT         6-5         309         6/9/1998         3         East Carolina         Augusta, Ga.         D4c-21         1/0           81         Smith, Irv, Jr.         TE         6-2         240         8/9/1998         5         Alabama         New Orleans, La.         UFA(Min)-23         8/1           11         Taylor, Trent         WR         5-8         181         4/30/1994         6         Louisiana Tech         Shreveport, La.         FA-21         16/1           29         Taylor-Britt, Cam         CB         5-11         202         10/15/1999         2         Nebraska         Montgomery, Ala.         D2-22         10/9           39         Tell, Marvell, III         CB         6-2         198         8/2/1996         2         Southern California         Pasadena, Calif.         FA-22         0           31		1 1						5			
19         Siemian, Trevor         QB         6-3         220         12/26/1991         9         Northwestern         Orlando, Fla.         FA-23         2/1           70         Smith, Dr. Ante         OT         6-5         309         6/9/1998         3         East Carolina         Augusta, Ga.         D4c-21         1/0           81         Smith, Irv, Jr.         TE         6-2         240         8/9/1998         5         Alabama         New Orleans, La.         UFA(Min)-23         8/1           11         Taylor, Frent         WR         5-8         181         4/30/1994         6         Louisiana Tech         Shreven, La.         FA-21         16/1           29         Taylor-Britt, Cam         CB         5-11         202         10/15/1999         2         Nebraska         Montgomery, Ala.         D2-22         10/9           39         Tell, Marvell, III         CB         6-2         198         8/2/1996         2         Southern California         Pasadena, Calif.         FA-22         0           31         Thomas, Michael J.         S         5-11         192         3/17/1990         10         Stanford         Houston, Texas         FA-21         16/0           97									,		
70         Smith, D-Ante         OT         6-5         309         6/9/1998         3         East Carolina         Augusta, Ga.         D4c-21         1/0           81         Smith, Irv, Jr.         TE         6-2         240         8/9/1998         5         Alabama         New Orleans, La.         UFA(Min)-23         8/1           11         Taylor, Frent         WR         5-8         181         4/30/1994         6         Louislana Tech         Shreveport, La.         FA-21         16/1           29         Taylor-Britt, Cam         CB         5-11         202         10/15/1999         2         Nebraska         Montgomery, Ala.         D2-22         10/9           31         Thomas, Michael J.         S         5-11         192         3/17/1990         10         Stanford         Houston, Texas         FA-21         16/0           97         Tufele, Jay         DT         6-3         305         7/25/1999         3         Southern California         Salt Lake City, Ulah         W(Jac)-22         7/2           68         Tupou, Josh         DT         6-3         340         5/2/1994         6         Colorado         Long Beach, Calif.         FA-17         11/6           67			-				-			. ,	
81         Smith, Irv, Jr.         TE         6-2         240         8/9/1998         5         Alabama         New Orleans, La.         UFA(Min)-23         8/1           11         Taylor, Trent         WR         5-8         181         4/30/1994         6         Louisiana Tech         Shreveport, La.         FA-21         16/1           29         Taylor-Britt, Cam         C8         5-1         202         10/15/1999         2         Nebraska         Montgomery, Ala.         D2-22         10/9           39         Tell, Marvell, III         C8         6-2         198         8/2/1996         2         Southern California         Pasadena, Calif.         FA-22         0           31         Thomas, Michael J.         S         5-11         192         3/17/1990         10         Stanford         Houston, Texas         FA-21         16/0           97         Tufele, Jay         DT         6-3         305         7/25/1999         3         Southern California         Salt Lake City, Utah         W(Jac)-22         7/2           68         Tupou, Josh         DT         6-3         340         5/2/1994         6         Colorado         Long Beach, Calif.         FA-17         11/6											2/1*
11         Taylor, Trent         WR         5-8         181         4/30/1994         6         Louisiana Tech         Shreveport, La.         FA-21         16/1           29         Taylor-Britt, Cam         CB         5-11         202         10/15/1999         2         Nebraska         Montgomery, Ala.         D2-22         10/9           39         Tell, Marvell, III         CB         6-2         198         8/2/1996         2         Southern California         Pasadena, Calif.         FA-22         0           31         Thomas, Michael J.         S         5-11         192         3/17/1990         10         Stanford         Houston, Texas         FA-21         16/0           97         Tufele, Jay         DT         6-3         305         7/25/1999         3         Southern California         Salt Lake City, Utah         W(Jac)-22         7/2           68         Tupou, Josh         DT         6-3         340         5/2/1994         6         Colorado         Long Beach, Calif.         FA-17         11/6           67         Volson, Cordell         G         6-6         6315         7/20/1998         2         North Dakota State         Balfour, N.D.         D4-22         16/16									•		
29         Taylor-Britt, Cam         CB         5-11         202         10/15/1999         2         Nebraska         Montgomery, Ala.         D2-22         10/9           39         Tell, Marvell, III         CB         6-2         198         8/2/1996         2         Southern California         Pasadena, Calif.         FA-22         0           31         Thomas, Michael J.         S         5-11         192         3/17/1990         10         Stanford         Houston, Texas         FA-21         16/0           97         Tufele, Jay         DT         6-3         305         7/25/1999         3         Southern California         Salt Lake City, Utah         W(Jac)-22         7/2           68         Tupou, Josh         DT         6-3         340         5/2/1994         6         Colorado         Long Beach, Calif.         FA-17         11/6           67         Volson, Cordell         G         6-6         315         7/20/1998         2         North Dakota State         Balfour, N.D.         D4-22         16/16           73         Williams, Jonah         OT         6-5         312         11/17/1997         5         Texas A&M         Houston, Texas         D6a-19         8/0			. –				-			. ,	8/1*
39         Tell, Marvell, III         CB         6-2         198         8/2/1996         2         Southern California         Pasadena, Calif.         FA-22         0           31         Thomas, Michael J.         S         5-11         192         3/17/1990         10         Stanford         Houston, Texas         FA-21         16/0           97         Tufele, Jay         DT         6-3         305         7/25/1999         3         Southern California         Salt Lake City, Utah         W(Jac)-22         7/2           68         Tupou, Josh         DT         6-3         340         5/2/1994         6         Colorado         Long Beach, Calif.         FA-17         11/6           67         Volson, Cordell         G         6-6         315         7/20/1998         2         North Dakota State         Balfour, N.D.         D4-22         16/16           73         Williams, Jonah         OT         6-5         312         11/17/1997         5         Alabama         Folsom, Calif.         D1-19         16/16           32         Williams, Trayveon         HB         5-8         206         10/18/1997         5         Texas A&M         Houston, Texas         D6a-19         8/0		, .									
31         Thomas, Michael J.         S         5-11         192         3/17/1990         10         Stanford         Houston, Texas         FA-21         16/0           97         Tufele, Jay         DT         6-3         305         7/25/1999         3         Southern California         Salt Lake City, Utah         W(Jac)-22         7/2           68         Tupou, Josh         DT         6-3         340         5/2/1994         6         Colorado         Long Beach, Calif.         FA-17         11/6           67         Volson, Cordell         G         6-6         315         7/20/1998         2         North Dakota State         Balfour, N.D.         D4-22         16/16           73         Williams, Jonah         OT         6-5         312         11/17/1997         5         Alabama         Folsom, Calif.         D1-19         16/16           32         Williams, Trayveon         HB         5-8         206         10/18/1997         5         Texas A&M         Houston, Texas         D6a-19         8/0											
97         Tufele, Jay         DT         6-3         305         7/25/1999         3         Southern California         Salt Lake City, Utah         W(Jac)-22         7/2           68         Tupou, Josh         DT         6-3         340         5/2/1994         6         Colorado         Long Beach, Calif.         FA-17         11/6           67         Volson, Cordell         G         6-6         315         7/20/1998         2         North Dakota State         Balfour, N.D.         D4-22         16/16           73         Williams, Jonah         OT         6-5         312         11/17/1997         5         Alabama         Folsom, Calif.         D1-19         16/16           32         Williams, Trayveon         HB         5-8         206         10/18/1997         5         Texas A&M         Houston, Texas         D6a-19         8/0											0*
68 Tupou, Josh DT 6-3 340 5/2/1994 6 Colorado Long Beach, Calif. FA-17 11/6 67 Volson, Cordell G 6-6 315 7/20/1998 2 North Dakota State Balfour, N.D. D4-22 16/16 73 Williams, Jonah OT 6-5 312 11/17/1997 5 Alabama Folsom, Calif. D1-19 16/16 32 Williams, Trayveon HB 5-8 206 10/18/1997 5 Texas A&M Houston, Texas D6a-19 8/0											
67         Volson, Cordell         G         6-6         315         7/20/1998         2         North Dakota State         Balfour, N.D.         D4-22         16/16           73         Williams, Jonah         OT         6-5         312         11/17/1997         5         Alabama         Folsom, Calif.         D1-19         16/16           32         Williams, Trayveon         HB         5-8         206         10/18/1997         5         Texas A&M         Houston, Texas         D6a-19         8/0											
73         Williams, Jonah         OT 6-5         312         11/17/1997         5         Alabama         Folsom, Calif.         D1-19         16/16           32         Williams, Trayveon         HB         5-8         206         10/18/1997         5         Texas A&M         Houston, Texas         D6a-19         8/0		1 1									
32 Williams, Trayveon HB 5-8 206 10/18/1997 5 Texas A&M Houston, Texas D6a-19 8/0											16/16
bb Wilson, Logan LB 6-2 245 7/8/1996 4 Wyoming Casper, Wyo. D3-20 15/15							-				
	55	wilson, Logan	LB	6-2	245	//8/1996	4	wyoming	Casper, Wyo.	D3-20	15/15





\* Anderson missed '22 season because of injury; Basham played two games with Dallas and five with Tennessee; Bowers last active with Las Vegas in '21; B.Brown missed '22 season because of injury; O.Brown played 17 games with Kansas City; Ford played 11 games with Arizona; Hudson played 11 games with New York Giants; Johnson last active with New York Giants in '21; S.Jones played three games with Seattle and seven with Las Vegas; Scott played 16 games with Los Angeles Rams; Siemian played two games with Chicago; I.Smith played eight games with Minnesota; Tell last active with Indianapolis in '19.

Players lost through unrestricted free agency (four): Jessie Bates (ATL, 16 games in '22); Vonn Bell (CAR, 16); Hayden Hurst (CAR, 13); Samaje Perine (DEN, 16).

Also played with Bengals in '22—Brandon Allen (one game), Eli Apple (15), Tre Flowers (15), Clark Harris (one), Kevin Huber (nine), Clay Johnston (16), Mike D. Thomas (10), Mitchell Wilcox (16).

#### **FIRST-YEAR ROSTER**

FIRST-YEAR RUSTER										
	Name	Pos.	Ht.	Wt.	Birthdate	College	Hometown	How Acq.		
	Battle, Jordan	S	6-1	210	12/14/2000	Alabama	Fort Lauderdale, Fla.	D3		
	Brown, Chase	HB	5-10	211	3/21/2000	Illinois	London, Ontario, Canada	D5		
	Brooks, Larry	S	6-0	204	9/30/2000	Tulane	Fort Worth, Texas	FA		
	Browning, Jake (1)	QB	6-2	209	4/11/1996	Washington	Folsom, Calif.	FA-21		
	Carney, Owen (1)	DE	6-2	252	2/8/1999	Illinois	Miami, Fla.	FA-22		
	Carter, Malachi	WR	6-2	191	3/15/2000	Georgia Tech	Lawrenceville, Ga.	FA		
	Cochran, Devin (1)	OT	6-7	310	7/17/1998	Georgia Tech	Athens, Ga.	FA-22		
	Corker, Yusuf (1)	S	6-0	197	12/26/1998	Kentucky	McDonough, Ga.	FA-22		
	Davis, Domenique (1)	DT	6-2	326	2/28/1996	North Carolina-Pembroke	Laurinburg, N.C.	FA-22		
	George, Allan (1)	CB	5-11	191	7/16/1999	Vanderbilt	Andalusia, Ala.	FA-22		
	Gilliam, Nate (1)	G	6-5	300	7/6/1997	Wake Forest	Knoxville, Tenn.	FA-22		
	Heyward, Shaka	LB	6-3	238	4/19/2000	Duke	Dacula, Ga.	FA		
	Hippenhammer, Mac	WR	5-11	177	11/5/1998	Miami (Ohio)	Fort Wayne, Ind.	FA		
	Iosivas, Andrei	WR	6-3	205	10/15/1999	Princeton	Honolulu, Hawaii	D6a		
	Ivey, DJ	CB	6-1	192	2/25/2000	Miami (Fla.)	Florida City, Fla.	D7		
	Jackson, Shedrick	WR	6-1	195	10/20/1999	Auburn	Hoover, Ala.	FA		
	Jones, Charlie	WR	6-0	183	10/29/1998	Purdue	Deerfield, III.	D4		
	Kirkland, Jaxson	G	6-7	328	7/30/1998	Washington	Portland, Ore.	FA		
	Lassiter, Kwamie, II (1)	WR	5-11	185	1/21/1998	Kansas	Chandler, Ariz.	FA-22		
	Maxwell, Devonnsha	DT	6-2	297	5/5/1999	Tennessee-Chattanooga	Valdosta, Ga.	FA		
	Moody, Jaylen	LB	6-0	222	11/6/1998	Alabama	Conway, S.C.	FA		
	Murphy, Myles	DE	6-5	270	1/3/2002	Clemson	Marietta, Ga.	D1		
	Murray, Tyler	LB	6-1	226	2/15/1999	Memphis	Jacksonville, Fla.	FA		
	Pesefea, Tautala	DT	6-3	314	6/25/2000	Arizona State	Sacramento, Calif.	FA		
	Robbins, Brad	Р	6-1	205	10/6/1998	Michigan	Westerville, Ohio	D6b		
	Saylors, Jacob	HB	5-10	199	3/8/2000	East Tennessee State	Jasper, Tenn.	FA		
	Trahan, Christian	TE	6-2	256	10/22/1998	Houston	Sulphur, La.	FA		
	Turner, DJ	CB	5-11	180	11/9/2000	Michigan	Suwanee, Ga.	D2		
	Tyler, Calvin, Jr.	HB	5-8	208	9/23/1998	Utah State	Beaumont, Texas	FA		

The term <u>NFL Rookie</u> is defined as a player who is in his first season of professional football and has not been on the roster of another professional football team for any regular-season or postseason games. A <u>Rookie</u> is designated by an 'R' on NFL rosters. Players who have been active in another professional football league or players who have NFL experience, including either preseason training camp or being on an Active List, or on Reserve/Injured or Reserve/Physically Unable to Perform for fewer than six regular-season games, are termed <u>NFL First-Year Players</u>. An <u>NFL First-Year Player</u> is designated by a "1" on NFL rosters. Thereafter, a player is credited with an additional year of experience for each season in which he accumulates six games on the Active List or Inactive List, or on Reserve/Injured or Reserve/Physically Unable to Perform.









#### **American Football Conference North Division**

76 Lou Groza Blvd. Berea, OH 44017 Telephone: (440) 891-5000

Team Colors: Brown, Orange and White

#### **2023 SCHEDULE**

DECLII AD SEASON

DDECEACON

PKESE	ASON	
Aug. 3	vs. N.Y. Jets (Canton)	M9 00:8
	Washington	

Aug. 11	Washington	7:30 PN
Aug. 17	at Philadelphia	7:30 PN
Aug. 26	at Kansas City	1:00 PN

REGULF	AK SEASUN	
Sept. 10	Cincinnati	1:00 PM
Sept. 18	at Pittsburgh (Mon)	8:15 PM
Sept. 24	Tennessee	1:00 PM
Oct. 1	Baltimore	1:00 PM
	BYE	
Oct. 15	San Francisco	1:00 PM
Oct. 22	at Indianapolis	1:00 PM
Oct. 29	at Seattle	4:05 PM
Nov. 5	Arizona	1:00 PM
Nov. 12	at Baltimore	1:00 PM
Nov. 19	Pittsburgh	1:00 PM
Nov. 26	at Denver	4:05 PM
Dec. 3	at L.A. Rams	4:25 PM
Dec. 10	Jacksonville	1:00 PM
TBD	Chicago	TBD
Dec. 24	at Houston	1:00 PM

at Cincinnati.....TBD \*All times ET; During the Flex Scheduling Windows, the games initially scheduled for Sunday Night Football, Monday Night Football, and Thursday Night Football are tentatively scheduled and subject to change.

Dec. 28 N.Y. Jets (Thu).....8:15 PM

Stadium: Cleveland Browns Stadium 100 Alfred Lerner Way Cleveland, OH 44114

Opened: 1999 Capacity: 67,431 Playing Surface: Grass

#### Training Camp:

CrossCountry Mortgage Campus 76 Lou Groza Blvd. Berea, OH 44017

#### CLUB OFFICIALS

Managing and Principal Partner: Dee Haslam Managing and Principal Partner:

Jimmy Haslam

Partner: JW Johnson

Partner: Whitney Johnson Executive Vice President, Chief Operating Officer: David A. Jenkins

Chief Strategy Officer: Paul DePodesta General Manager & Executive Vice President, Football Operations: Andrew Berry

Assistant General Manager & Vice President of Player Personnel: Glenn Cook

Assistant General Manager & Vice President of Football Operations: Catherine Raiche Chief Commercial Officer: Eric Clouse Chief Financial Officer: Gregory Rush Chief Human Resource Officer:

Mike Nikolaus

Chief Communications Officer: Peter John-Baptiste

Chief Administrative Officer & General Counsel: Ted Tywang

Senior Vice President, Player Health & Development: Joe Sheehan

Senior Vice President, Operations: Phil Dangerfield

Vice President, Football Administration: Chris Cooper

Senior Executive/Coaching Executive: Bob Quinn

Vice President, Information Technology: Brandon Covert

Vice President, Research & Strategy:

Andrew Healy Vice President, Player Personnel Process & Development: Ken Kovash

Director, Player Engagement: Ron Brewer Director, Scouting Research: Mike Cetta Director, Football Information Systems: Bradley DeAngelis

Director, Security: John Frain Director, Research & Strategy: Dave Giuliani

Director of Football Operations: Tyler Hamblin

Director, High Performance: Shaun Huls Director, Equipment Operations:

Brad Melland Director, Business Operations:

Monica Lince Director, Football Communications: Dan Murphy

Director, Managing Partner Operations: Katie Murphy

Director, Administration: Will Black Video Director: Rob Pavlas

Director, Player Personnel: Dan Saganey Director, Football Administration: Taylor Young

Senior Advisor to the General Manager: Jimmy Raye III

#### COACHING HISTORY

(513-545-11)

Records inc	lude postseason games	
1950-62	Paul Brown	115-49-5
1963-70	Blanton Collier	79-38-2
1971-74	Nick Skorich	30-26-2
1975-77	Forrest Gregg*	18-23-0
1977	Dick Modzelewski	0-1-0
1978-84	Sam Rutigliano**	47-52-0
1984-88	Marty Schottenheimer	46-31-0
1989-90	Bud Carson***	12-14-1
1990	Jim Shofner	1-6-0
1991-95	Bill Belichick	37-45-0
1999-2000	Chris Palmer	5-27-0
2001-04	Butch Davis****	24-36-0
2004	Terry Robiskie	1-4-0
2005-08	Romeo Crennel	24-40-0
2009-10	Eric Mangini	10-22-0
2011-12	Pat Shurmur	9-23-0
2013	Rob Chudzinski	4-12-0
2014-15	Mike Pettine	10-22-0
2016-18	Hue Jackson#	3-36-1
2018	Gregg Williams	5-3-0
2019	Freddie Kitchens	6-10-0
2020-	Kevin Stefanski	27-25-0
*Resigned	after 13 games in 1977	

\*\*Released after eight games in 1984

\*\*\*Released after nine games in 1990 \*\*\*\*Resigned after 11 games in 2004 #Released after eight games in 2018

#### PAID ATTENDANCE, 2022

Home 526.209 Away 555,005 Total 1.081.214 Single-game home record, 85.073 (9/21/70)

Single-season home record, 620,496

#### **2023 DRAFT CHOICES**

Rd Name	Pos	College
3 Cedric Tillman	WR	Tennessee
3 Siaki Ika	DT	Baylor
4 Dawand Jones	Τ	Ohio State
4 Isaiah McGuire	DE	Missouri
5 Dorian Thompson-Robinson	QB	UCLA
5 Cameron Mitchell	DB I	Vorthwestern
6 Luke Wypler	С	Ohio State





#### **2022 TEAM RECORD**

REGULAR SEASON (7-10)									
Date	Opponent	Result							
Sept. 11	at Carolina	W 26-24							
Sept. 18	N.Y. JETS	L 30-31							
Sept. 22	PITTSBURGH	W 29-17							
Oct. 2	at Atlanta	L 20-23							
Oct. 9	L.A. CHARGERS	L 28-30							
Oct. 16	NEW ENGLAND	L 15-38							
Oct. 23	at Baltimore	L 20-23							
Oct. 31	CINCINNATI	W 32-13							
Nov. 13	at Miami	L 17-39							
Nov. 20	at Buffalo	L 23-31							
Nov. 27	TAMPA BAY (OT)	W 23-17							
Dec. 4	at Houston	W 27-14							
Dec. 11	at Cincinnati	L 10-23							
Dec. 17	BALTIMORE	W 13-3							
Dec. 24	NEW ORLEANS	L 10-17							
Jan. 1	at Washington	W 24-10							
Jan. 8	at Pittsburgh	L 14-28							

 SCORE BY PERIODS

 Team
 68
 97
 74
 116
 6
 361

 Opponents
 39
 127
 94
 121
 0
 381

#### **2022 TEAM STATISTICS**

Team	Opp.
350	329
142	129
182	166
26	34
88/231	85/215
38.1	39.5
23/42	8/18
54.8	44.4
31:31	28:29
5934	5631
349.1	331.2
1116	1041
5.3	5.4
2490	2295
146.5	135.0
532	488
3444	3336
202.6	196.2
44/266	34/211
3710	3547
540/335	519/315
62.0	60.7
12	11
61/48.5	64/46.0
61/41.0	64/40.1
102/865	88/714
15/9	26/9
42	42
19	22
19	20
4	0
	350 142 182 26 88/231 38.1 23/42 54.8 31:31 193 349.1 1116 5.3 2490 146.5 532 3444 2026 44/266 3710 540/335 62.0 12 61/48.5 61/41.0 102/865 15/9 42 19 19

#### 2022 INDIVIDUAL STATISTICS

2022 INDIVIDUAL STATISTICS												
PASSING	Att	Cmp	Yds	Cmp%	Yds/Att	TD	TD%	Int	Int%	LG	Sk/Lost	Rtng
Brissett	369	236	2608	64.0	7.07	12	3.3	6	1.6	55	24/160	88.9
Watson	170	99	1102	58.2	6.48	7	4.1	5	2.9	46t	20/106	79.1
Cooper	1	0	0	0.0	0.00	0	0.0	1	100.0		0/0	0.0
Team	540	335	3710	62.0	6.87	19	3.5	12	2.2	55	44/266	84.9
Opponents	519	315	3547	60.7	6.83	20	3.9	11	2.1	75t	34/211	85.2

	TD	TD	TD	TD				
SCORING	Tot	Ru	Rec	Rt	PAT	FG	Saf	Pts
York	0	0	0	0	35/37	24/32	0	107
Chubb	13	12	1	0			0	80
Cooper	9	0	9	0			0	54
Hunt	4	3	1	0			0	24
Njoku	4	0	4	0			0	24
Peoples-Jon	es 4	0	3	1			0	24
Brissett	2	2	0	0			0	12
Ward	2	0	0	2			0	12
Bryant	1	0	1	0			0	6
Fields	1	0	0	1			0	6
Schwartz	1	1	0	0			0	6
Watson	1	1	0	0			0	6
Team	42	19	19	4	35/37	24/32	0	361
Opponents	42	22	20	0	35/39	30/35	1	381
2-Pt Conv:	Chu	bb.	Tear	n 1	-3. Opj	poneni	ts 1-	3.

RUSHING	No.	Yds	Avg	LG	TD
Chubb	302	1525	5.0	41t	12
Hunt	123	468	3.8	24t	3
Brissett	49	243	5.0	22	2
Watson	36	175	4.9	21	1
Schwartz	4	57	14.3	31t	1
D.Johnson	4	17	4.3	7	0
Ford	8	12	1.5	9	0
Bryant	1	8	8.0	8	0
Peoples-Jones	1	2	2.0	2	0
Felton	1	-4	-4.0	-4	0
Woods	1	-5	-5.0	-5	0
Njoku	2	-8	-4.0	-2	0
Team	532	2490	4.7	41t	19
Opponents	488	2295	4.7	71	22

RECEIVING	No.	Yds	Avg	LG	TE
Cooper	78	1160	14.9	55	9
Peoples-Jones	61	839	13.8	42	3
Njoku	58	628	10.8	38	1
Hunt	35	210	6.0	24	1
Bryant	31	239	7.7	30	1
Chubb	27	239	8.9	26	1
Da.Bell	24	214	8.9	20	(
P.Brown	5	45	9.0	11	(
Woods	5	45	9.0	15	(
Schwartz	4	51	12.8	19	(
D.Johnson	3	7	2.3	7	(
Baldwin	2	25	12.5	15	(
Felton	2	8	4.0	5	(
Team	335	3710	11.1	55	19
Opponents	315	3547	11.3	75t	20

INTERCEPTIONS	No.	Yds	Avg	LG	TD
Delpit	4	36	9.0	40	0
Ward	3	0	0.0	0	0
Fields	1	16	16.0	16t	1
Jones	1	5	5.0	5	0
Green	1	0	0.0	0	0
J.Johnson	1	0	0.0	0	0
Team	11	57	5.2	40	1
Opponents	12	144	12.0	36	0

PUNTING No. Yds Avg Net TB In20 LG B 
 Bojorquez
 61
 2959
 48.5
 41.0
 7
 23
 76
 0

 Team
 61
 2959
 48.5
 41.0
 7
 23
 76
 0

 Opponents
 64
 2945
 46.0
 40.1
 4
 19
 69
 0

PUNT RETURNS	FC	Yds	Avg	LG	TD	
Peoples-Jones	18	10	223	12.4	76t	1
Felton	7	1	42	6.0	15	0
Rogers	4	4	18	4.5	7	0
Darden	2	1	15	7.5	10	0
Team	31	16	298	9.6	76t	1
Opponents	26	9	319	12.3	46	0

KICK RETURNS	No.	Yds	Avg	LG	TD
Ford	30	723	24.1	48	0
Rogers	8	170	21.3	28	0
Da.Bell	1	12	12.0	12	0
Felton	1	11	11.0	11	0
D.Johnson	1	27	27.0	27	0
Team	41	943	23.0	48	0
Opponents	29	648	22.3	50	0

#### FIELD

GOALS	1-19	20-29	30-39	40-49	50+
York	0/0	5/5	9/12	6/8	4/7
Team	0/0	5/5	9/12	6/8	4/7
Opponents	1/1	6/6	12/12	7/11	4/5

SACKS No.
Garrett16.0
Bryan
Jones2.5
Clowney
Elliott
Phillips
Emerson
Takitaki1.0
Thomas1.0
Winovich
Harrison
J.Johnson
Newsome
Togiai
Winfrey
<u>Team</u>
Opponents





#### 2023 COACHING STAFF

Kevin Stefanski, Head Coach

Pro Career: The 2020 NFL Coach of the Year, Kevin Stefanski enters his fourth season as the Cleveland Browns head coach after being named the 18th full-time head coach in franchise history by Managing and Principal Partners Dee and Jimmy Haslam on Jan. 13, 2020. Stefanski spent 14 seasons (2006-19) with the Minnesota Vikings and moved up the coaching ladder from assistant to the head coach to offensive coordinator. In his first season with the Browns. Stefanski led the team to its first playoff appearance since 2002 and first playoff victory in 26 years. He notched the most wins (11) by a first-year Browns head coach since Hall of Famer Paul Brown had 12 in the team's inaugural season in 1946. Stefanski's 11 regular-season wins were the most by any first-year head coach in 2020 and marked just the 11th time since 1970 a firstyear coach had won 11 or more games. He gained his first league experience with the Vikings in 2006 as an assistant to the head coach before transitioning to assistant quarterbacks coach from 2009-13. He also spent two seasons tutoring the tight ends (2014-15), one season as running backs coach (2016), two seasons guiding the guarterbacks (2017-18) and added the role of interim offensive coordinator for the remaining three games of the 2018 season. The Vikings promoted him to offensive coordinator in 2019. Career record: 27-25.

**Background:** Stefanski played defensive back at Pennsylvania (2000-04) and earned a bachelor's degree in communications.

Personal: Born April 8, 1982, Stefanski is a native of Philadelphia, Pa. He and his wife, Michelle, have two sons, Will and Gabe, and one daughter, Juliet.

#### ASSISTANT COACHES

Jeff Anderson, defensive quality control; born Sept. 30, 1992; Dixon, Calif. Quarterback Texas Southern (2012-13). No pro playing experience. College coach: Contra Costa 2014-16, Norther Colorado 2017, San Jose State 2018-19, Cal Poly 2020-21. Pro coach: Joined Browns in 2022.

Ephraim Banda, safeties; born Nov. 1, 1981; San Antonio, Texas. Safety Incarnate Word (2008-10). No pro playing experience. College coach: Incarnate Word 2011, Texas 2012-14, Mississippi State 2015, Miami (Fla.) 2016-20, Utah State 2021-22. Pro coach: Joined Browns in 2023.

Ben Bloom, defensive line; born Oct. 17, 1982; Wellesley, Mass. Offensive lineman Tufts 2001-04. No pro playing experience. College coach: Tufts 2005-07, Harvard 2008. Pro coach: Cleveland Browns 2009-10, Dallas Cowboys 2011-19. Rejoined Browns in 2020.

Stephen Bravo-Brown, assistant special teams; born May 1, 1991; North Lauderdale, Fla. Wide receiver South Florida (2010-13). No pro playing experience. College coach: Waldorf 2015, Wake Forest 2016-18, Missouri State 2019. Pro coach: ioined Browns in 2020.

Callie Brownson, assistant wide receivers; born Oct. 15, 1989; Alexandria, Va. No college playing experience. Pro safety/running back/slot receiver D.C. Divas (2010-17). College coach: Dartmouth 2018. Pro coach: Buffalo Bills 2019. Joined Browns in 2020.

Bill Callahan, offensive line; born July 31, 1956; Chicago, III. Quarterback Illinois Benedictine 1975-7. No pro playing experience. College coach: Illinois 1980-86, Northern Arizona 1987-88, Southern Illinois 1989, Wisconsin 1990-94, Nebraska (head coach) 2004-07. Pro coach: Philadelphia Eagles 1995-97, Oakland Raiders 1998-2003 (head coach 2002-03), New York Jets (2008-11), Dallas Cowboys 2012-14, Washington Redskins 2015-19. Joined Browns in 2020.

Josh Christovich, strength and conditioning assistant/sports science; born Aug. 27, 1990; Woodbridge, Va. No college or pro playing experience. College coach: James Madison 2010-13, East Tennessee State 2013-15, North Carolina State 2015-16. Pro coach: Joined Browns in 2016.

Jonathan Decoster, offensive assistant; born July 27, 1987; Hollywood, Fla. Offensive lineman Louisiana-Lafayette 2007-10. No pro playing experience. College coach: Nevada 2013-14, West Virginia State 2015-16, LSU 2017-19, Old Dominion 2020. Pro coach: joined the Browns in 2021.

Zach Dunn, defensive quality control; born March 15, 1995; Germantown, Ohio. Attended Bowling Green State. No college or pro playing experience. College coach: Bowling Green State 2016. Pro coach: Joined Browns in 2020.

Monty Gibson, strength and conditioning; born Jan. 7, 1971; San Angelo, Texas. Attended Angelo State. No college or pro playing experience. College coach: Texas A&M 2000-18. Pro coach: Joined Browns in 2018.

Ashton Grant, offensive assistant/quarterbacks; born Nov. 16, 1995; Manchester, Conn. Wide receiver Assumption 2014-17. No pro playing experience. College coach: Holy Cross 2019-20. Pro coach: Joined Browns in 2020.

Riley Hecklinski, coordinator, coaching logistics; born July 5, 1998; Anna Maria Island, Fla. Attended Indiana State. No college or pro pro playing experience. No college coaching experience. Pro coach: Injued Browns in 2023

Shaun Huls, director of high performance; born Oct. 22, 1970; Merrill, Iowa. Attended Nebraska. No college or pro playing experience. College coach: Nebraska 1996-2001, Nevada 2001-02, Hampton 2002-06. Pro coach: Philadelphia Eagles 2013-19. Joined Browns in 2020.

Larry Jackson, director of strength and conditioning; born Oct. 7, 1971; Rockdale, Texas. Defensive end Texas A&M 1991-94. Pro defensive end Denver Broncos 1995, Arizona Cardinals 1996, Miami Dolphins 1997, Barcelona Dragons (NFL Europe) 1998. College coach: Texas A&M 1998-2004 and 2012-16, Oklahoma 2004-05, Houston 2006-11. Pro coach: Los Angeles Chargers 2017. Joined Browns in 2018.

Dale Jones, strength and conditioning assistant; born Sept. 21, 1970; Warsaw, Ind. Attended Washburn. No college or pro playing experience. College coach: Southern Methodist 1997, North Texas 1997-98, Houston 2001-13, Texas A&M 2013-17, Notre Dame 2017. Pro coach: Joined Browns in 2018.

Brandon Lynch, cornerbacks; born Jan. 31, 1982; Augusta, Ga. Linebacker Middle Tennessee State 2000-03. Pro defensive back Tennessee Titans 2004, Indianapolis Colts 2005-06, Saskatchewan Roughriders (CFL) 2007-09. College coach: Lenoir-Rhyne 2011-13, Northern Iowa 2013-16, East Carolina 2017-19. Pro coach: Sacramento Mountain Lions (UFL) 2011. Joined Browns in 2020.

Evan Marcus, strength and conditioning assistant; born Jan. 2, 1968; Union, N.J. Offensive lineman Ithaca 1986-89. No pro playing experience. College coach: Arizona State 1991-92, Rutgers 1993, Maryland 1994, Texas 1995-97, Louisville 1998-99, Virginia 2003-06, 2011-13. Pro coach: Atlanta Falcons 2007, Miami Dolphins 2008-10, Minnesota Vikings 2014-15. Joined Browns in 2016.

T.C. McCartney, tight ends; born April 24, 1989; Boulder, Colo. Quarterback LSU 2007-10. No pro playing experience. College coach: LSU 2011 and 2016, Colorado 2012-13. Pro coach: Cleveland Browns 2014, San Francisco 49ers 2015 and 2017-18, Denver Broncos 2019. Rejoined Browns in 2000.

Stump Mitchell, run game coordinator/running backs: born March 15, 1959: Kingsland, Ga. Running back The Citadel 1977-80. Pro running back St. Louis/Phoenix Cardinals 1981-89, Kansas City Chiefs 1990, Arizona Rattlers (AFL) 1993. College coach: Morgan State 1995-98 (head coach 1996-98), Southern (head coach) 2010-12. Pro coach: San Antonio Riders (WLAF) 1991, Seattle Seahawks 1999-2007, Washington Redskins 2008-09, Arizona Cardinals 2013-16, New York Jets 2017. Joined Browns in 2019.

Bill Musgrave, senior offensive assistant; born Nov. 11, 1967; Grand Junction, Colo. Quarterback Oregon 1987-90. Pro quarterback San Francisco 49ers 1991-94, Denver Broncos 1995-96. College coach: Virginia 2001-02, California 2020-22. Procoach: Oakland Raiders 1997 and 2015-16, Philadelphia Eagles 1998 and 2014, Carolina Panthers 1999-2000, Jacksonville Jaguars 2003-



04, Washington Redskins 2005, Atlanta Falcons 2006-10. Minnesota Vikings 2011-13. Denver Broncos 2017-18. Joined Browns in 2023.

Chad O'Shea, pass game coordinator/wide receivers; born Dec. 18, 1972; Houston, Texas. Quarterback Marshall 1991-93. Houston 1994-95. No pro playing experience. College coach: Houston 1996-99, Southern Mississippi 2000-02. Pro coach: Kansas City Chiefs 2003-05, Minnesota Vikings 2006-08, New England Patriots 2009-18, Miami Dolphins 2019. Joined Browns in 2020.

Scott Peters, assistant offensive line: born Nov. 23. 1978; Pleasanton, Calif. Center Arizona State 1997-2000. Pro offensive lineman Philadelphia Eagles 2002, New York Giants 2003, San Francisco 49ers 2004, Carolina Panthers 2006, Arizona Cardinals 2007-09. No college coaching experience. Pro coach: Joined Browns in 2020.

Kevin Rogers, senior assistant/special projects; born Sept. 7, 1951; Brooklyn, N.Y. Linebacker William & Mary 1971-73. No pro playing experience. College coach: Ohio State 1977-78, William & Mary 1980-82 and 2013-16, Navy 1983-90, Syracuse 1991-98. Notre Dame 1999-2001. Virginia Tech 2002-05, Boston College 2011, Temple 2012. Pro coach: Minnesota Vikings 2006-10 Joined Browns in 2020

Jim Schwartz, defensive coordinator; born Aug. 28, 1974; Baltimore, Md. Linebacker Georgetown 1984-88. No pro playing experience. College coach: Maryland 1989, Minnesota 1990, North Carolina Central 1991, Colgate 1992. Pro coach: Baltimore Ravens 1996-98. Tennessee Titans 1999-2008, Detroit Lions (head coach) 2009-13, Buffalo Bills 2014, Philadelphia Eagles 2016-20, Tennessee Titans 2021-22. Joined Browns in 2023.

Jason Tarver, linebackers; born Aug. 28, 1974; Stanford, Calif. Defensive back West Valley JC 1994-95. No pro playing experience. College coach: West Valley 1996-97, UCLA 1998-2000, Stanford 2011, Vanderbilt 2018-19. Pro coach: San Francisco 49ers 2001-10 and 2015-17. Oakland Raiders 2012-14. Joined Browns in 2020.

Jordan Thomas, assistant defensive line; born Aug. 11, 1991; Redlands, Calif. Defensive lineman San Diego State 2010-13. No pro playing experience. College coach: Texas A&M-Kingsville 2017, San Diego State 2018-21. Pro coach: Joined Browns in 2022.

Alex Van Pelt, offensive coordinator; born May 1, 1970; Pittsburgh, Pa. Quarterback Pittsburgh 1989-92. Pro quarterback Buffalo Bills 1995-2003. College coach: Buffalo 2006. Pro coach: Frankfurt Galaxy (NFL Europe) 2005, Buffalo Bills 2005-09, Tampa Bay Buccaneers 2010-11, Green Bay Packers 2012-17, Cincinnati Bengals 2018-19. Joined Browns in 2020.

Bubba Ventrone, assistant head coach/special teams coordinator; born Oct. 21, 1982; Pittsburgh, Pa. Safety Villanova 2001-04. Pro safety New England Patriots 2005-06 and 2007-08, Cleveland Browns 2009-12, San Francisco 49ers 2013-14. No college coaching experience. Pro coach: New England Patriots 2015-17, Indianapolis Colts 2018-22. Joined Browns in 2023.

Nemo Washington, Bill Willis coaching fellow; born Sept. 5, 1994; Atlanta, Ga. Quarterback Bowie State 2015. No pro playing experience. College coach: Bowie State 2017 and 2019. West Virginia State 2018, Wheeling 2020-22. Pro coach: Joined Browns in 2023.

#### **RECORD HOLDERS**

INDIVIDUAL DECORDE CAREED

INDIVIDUAL RECORD	S—CAREER	
Rushing (Yds.)	Jim Brown, 1957-65	312
Passing (Yds.)	Brian Sipe, 1974-8323,	713
Passing (TDs)	Brian Sipe, 1974-83	154
Receiving (No.)	Ozzie Newsome, 1978-90	662
Receiving (Yds.)	Ozzie Newsome, 1978-90 7,9	980
Interceptions	Thom Darden, 1972-74, 1976-81	.45
Punting (Avg.)	Dave Zastudil, 2006-10 4	4.1
Punt Return (Avg.)	Travis Benjamin, 2012-15	
Kickoff Return (Avg.)	Greg Pruitt, 1973-81	6.3
Field Goals	Phil Dawson, 1999-2012	
Touchdowns (Tot.)	Jim Brown, 1957-65	
Points	Lou Groza, 1950-59, 1961-67	
*Sacks	Myles Garrett, 2017-22	4.5
INDIVIDUAL DECODE	C CINCLE CEACON	
INDIVIDUAL RECORD		
Rushing (Yds.)	Jim Brown, 1963	
Passing (Yds.)	Brian Sipe, 1980	
Passing (TDs)	Brian Sipe, 1980	
Receiving (No.)	Ozzie Newsome, 1983	
	Ozzie Newsome, 1984	
Docoiving (Vdc.)	Kellen Winslow, 2006	
Receiving (Yds.) Interceptions	Thom Darden, 1978	
interceptions	Anthony Henry, 2001	
Punting (Avg.)	Corey Bojorquez, 2022	
Punt Return (Avg.)	Leroy Kelly, 1965	
Kickoff Return (Avg.)	Billy Lefear, 1975	
Field Goals	Phil Dawson, 2008	
Touchdowns (Tot.)	Jim Brown, 1965	
Points	Jim Brown, 1965	

ΙΝΙΝΙΝΙΠΙΙΔΙ	RECORDS_	-SINGLE GAME	

INDIVIDUAL RECORDS—SINGLE GAME							
Rushing (Yds.)	Jerome Harrison, 12-20-09 286						
Passing (Yds.)	Josh McCown, 10-11-15						
Passing (TDs)	Frank Ryan, 12-12-64						
0.,	Bill Nelsen, 11-2-69						
	Brian Sipe, 10-7-79						
	Kelly Holcomb, 11-28-045						
	Derek Anderson, 9-16-07						
	Baker Mayfield, 10-25-20 5						
Receiving (No.)	Ozzie Newsome, 10-14-84						
•	Josh Gordon, 11-24-13						
Receiving (Yds.)	Josh Gordon, 12-1-13						
Interceptions	Many times						
	Last time by Anthony Henry, 11-18-01						
Field Goals	Phil Dawson, 11-5-06						
Touchdowns (Tot.)	Dub Jones, 11-25-51						
Points	Dub Jones, 11-25-51						
*Sacks	Myles Garrett, 9-26-21 4.5						

\*Sacks became an official statistic in 1982 \*\*NFL Record



\*Sacks



VFTFRAN	

	2023 VETERAN ROSTER  NFL '22 Games/										
	No.	Name	Pos.	Шŧ	\//t	Birthdate		College	Hometown	How Acg.	Starts
	40	Adams, Matthew		6-0	230	12/12/95	6 6	Houston	Missouri City, Texas	UFA(Chi)-23	10/3*
	84	Akins, Jordan		6-4	245	4/19/92	6	Central Florida	Locust Grove, Ga.	UFA(Hou)-23	15/3*
	37	Bell, D'Anthony	. –	6-1	211	10/17/96	2	West Florida	Covington, Ga.	FA-22	16/2
	18	Bell, David	WR		212	12/14/00	2	Purdue	Indianapolis, Ind.	D3c-22	16/3
	75	Bitonio, Joel	G	6-4	320	10/11/91	10	Nevada	Long Beach, Calif.	D2-14	17/17
	13	Bojorquez, Corey	P	6-0	217	9/13/96	6	New Mexico	Bellflower, Calif.	UFA(GB)-22	17/0
	88	Bryant, Harrison	TE	6-5	230	4/23/98	4	Florida Atlantic	Gray, Ga.	D4-20	17/9
	24	Chubb, Nick	RB	5-11	227	12/27/95	6	Georgia	Cedartown, Ga.	D2b-18	17/17
	78	Conklin, Jack	T	6-6	308	8/17/94	8	Michigan State	Plainwell, Mich.	UFA(Ten)-20	14/14
	2	Cooper, Amari	WR	6-1	211	6/17/94	9	Alabama	Miami, Fla.	T(Dal)-22	17/17
	16	Darden, Jaelon	WR	5-8	175	1/14/99	3	North Texas	Houston, Texas	W(TB)-22	14/0
	52	Deaton, Dawson		6-1	306	5/6/99	2	Texas Tech	Frisco, Texas	D7b-22	0/0
	22	Delpit, Grant		6-3	208	9/20/98	4	LSU	Houston, Texas	D2-20	17/16
	15	Dobbs, Joshua		6-3	220	1/26/95	7	Tennessee	Alpharetta, Ga.	UFA(Ten)-23	2/2*
	65	Dwumfour, Michael	DT		296	1/1/98	2	Rutgers	Scotch Plains, N.J.	FA-23	9/0*
	96	Elliott, Jordan		6-4	303	11/23/97	4	Missouri	Missouri City, Texas	D3a-20	17/17
	23	Emerson Jr, Martin		6-2	201	9/27/00	2	Mississippi State	Pensacola, Fla.	D3a-22	17/6
	25		RB/WR		190	7/16/98	3	UCLA	Memphis, Tenn.	D6-21	8/2
	42 70	Fields II, Tony		6-0	222	6/18/99	3	West Virginia	Las Vegas, Nev.	D5a-21	17/6
	34	Forbes, Drew Ford, Jerome		6-5 5-10	308 210	1/18/97 9/12/99	4	Southeast Missouri State Cincinnati	Tampa, Fla.	W(Det) -'22 D5-22	10/0 13/0
	27	Ford, Mike		6-0	195	12/4/95	6	Southeast Missouri State		UFA(Atl)-23	17/2*
	95	Garrett, Myles	DE		272	12/29/95	7	Texas A&M	Arlington, Texas	D1a-17	16/15
	19	Goodwin, Marquise	WR		185	11/19/90	11	Texas	Lubbock, Texas	UFA(Sea)-23	13/2*
	31	Graham Jr, Thomas		5-11	197	6/26/99	2	Oregon	Rancho Cucamonga, Calif.	FA-22	7/0
	9	Grant Sr., Jakeem	WR		170	10/30/92	8	Texas Tech	Athens, Texas	UFA(Chi)-22	0/0
	38	Green, AJ		6-2	198	6/9/98	3	Oklahoma State	DeSoto, Texas	FA-21	17/1
	59	Haeg, Joe	T	6-6	304	3/11/93	8	North Dakota State	Lake Shore, Minn.	FA-22	1/0
	53	Harris, Nick	С	6-1	293	11/13/98	4	Washington	Inglewood, Calif.	D5-20	0/0
	98	Hill, Trysten	DT	6-3	310	3/25/98	5	Central Florida	Live Oak, Fla.	UFA(Ari)-23	13/0*
	66	Hudson III, James		6-5	313	5/13/99	3	Cincinnati	Toledo, Ohio	D4a-21	17/3
	47	Hughlett, Charley		6-4	248	5/16/90	9	Central Florida	Tampa, Fla.	FA-14	17/0
	90	Hurst, Maurice	DT		290	5/9/95	5	Michigan	Canton, Mass.	UFA(SF)-23	2/0*
	92	Kamara, Sam		6-0	272	12/21/97	2	Stony Brook	Carteret, N.J.	FA-23	1/0
	41	Kelly Jr, John		5-10	208	10/4/96	3	Tennessee	Detroit, Mich.	FA-23	1/0
	51	Kunaszyk, Jordan		6-3	235	10/15/96	5 5	California	Sacramento, Calif.	FA-23	15/2
	67 7	Martin, Wes Mond, Kellen		6-3 6-3	315 217	5/9/96 6/22/99	3	Indiana Texas A&M	West Milton, Ohio San Antonio, Texas	UFA(Was)-23 W(Min)-22	6/0* 0/0
		Moore, Elijah		5-10	180	3/27/00	3	Mississippi	Fort Lauderdale, Fla.	T(NYJ) - 23	16/9*
	20	Newsome II, Greg		6-0	192	5/18/00	3	Northwestern	Chicago, III.	D1-21	15/15
	85	Njoku, David		6-4	246	7/10/96	7	Miami (Fla)	Cedar Grove, N.J.	D1c-17	14/14
	54	Okoronkwo, Ogbonnia		6-2	250	4/24/95	6	Oklahoma	Gainesville, Fla.	UFA(Hou)-23	17/8*
	28	Owusu-Koramoah, Jeremi			221	11/4/99	3	Notre Dame	Hampton, Va.	D2-21	11/10
	11	Peoples-Jones, Donovar	n WR	6-2	204	2/19/99	4	Michigan	Detroit, Mich.	D6-20	17/14
	50	Phillips, Jacob	LB	6-3	228	4/1/99	4	LSU	Nashville, Tenn.	D3b-20	7/4
	55	Pocic, Ethan		6-6	320	8/5/95	7	LSU	Lemont, III.	UFA(Sea)-22	13/13
	10	Schwartz, Anthony	WR		186	9/5/00	3	Auburn	Pembroke Pines, Fla.	D3-21	11/1
		Smith, Za'Darius	DE		275	9/8/92	9	Kentucky	Greenville, Ala.	T(Min)-23	16/16*
	44	Takitaki, Sione		6-1	238	6/8/95	5	Brigham Young	Fontana, Calif.	D3-19	12/8
	77	Teller, Wyatt		6-4	315	11/21/94	6	Virginia Tech	Bealeton, Va.	T(Buf)-19	15/15
	58	Thomas, Isaiah		6-5	266	12/3/98	2	Oklahoma	Tulsa, Okla.	D7a-22	10/0
	1	Thornhill, Juan		6-0	205	10/19/95	5	Virginia Objectote	Altavista, Va.	UFA(KC)-23	16/16*
	93 94	Togiai, Tommy		6-2 6-3	296 325	9/19/99 2/18/94	3 7	Ohio State Alabama	Pocatello, Idaho	D4b-21	12/2 13/13*
	94 5	Tomlinson, Dalvin Walker Jr, Anthony		6-3 6-1	235	2/18/94 8/8/95	7	Northwestern	McDonough, Ga. Miami, Fla.	UFA(Min)-23 UFA(Ind)-21	3/3
	21	Ward, Denzel		5-11	190	4/28/97	6	Ohio State	Macedonia, Ohio	D1b-18	3/3 14/14
	4	Watson, Deshaun		6-3	223	9/14/95	7	Clemson	Gainesville, Ga.	T(Hou)-22	6/6
	71	Wills Jr, Jedrick		6-4	307	5/17/99	4	Alabama	Lexington, Ky.	D1-20	17/17
	97	Winfrey, Perrion		6-4	290	8/15/00	2	Oklahoma	Maywood, III.	D4a-22	13/0
	12	Woods II, Michael	WR		204	3/19/00	2	Oklahoma	Magnolia, Texas	D6-22	10/0
	97	Wright, Alex		6-5	267	9/5/00	2	Alabama-Birmingham	•	D3b-22	17/5
	3	York, Cade	K	6-1	206	1/27/01	2	LSU	McKinney, Texas	D4b-22	17/0
- [											







- \* Adams played 10 games with Chicago; Akins played 10 games with Houston; Dobbs played two games with Tennessee; Dwumfour played seven games with Houston and two with San Francisco; M.Ford played 17 games with Atlanta; Goodwin played 13 games with Seattle; Hill played 13 games with Arizona; Hurst played tho games with San Francisco; Martin played six games with Washington; Moore played 16 games with the New York Jets; Okoronkwo played 17 games with Houston; Smith played 16 games with Minnesota; Thornhill played 16 games with Kansas City; Tomlinson played 13 games with Minnesota.
- t Cleveland traded for Moore (NYJ) and Smith (MIN).

Players lost through unrestricted free agency (eight): QB Jacoby Brissett (WAS, 17 games); TE Pharaoh Brown (IND, 13); DT Taven Bryan (IND, 16); LB Tae Davis (ATL, five); G Hjalte Froholdt (ARI, 17); RB D'Ernest Johnson (JAC, 15); CB Greedy Williams (PHI, 11); DE Chase Winovich (HOU, eight).

Also played with Browns in '22—LB Dakota Allen (four games), S Mike Brown (three), DE Jadeveon Clowney (12), TE Miller Forristall (four), S John Johnson (17), S Richard LeCounte (one), G Greg Mancz (one), DE Isaac Rochell (six), WR Chester Rogers (three).

			FP

FIRST-TEAR RUS	IEK						
Name	Pos.	Ht.	Wt.	Birthdate	College	Hometown	How Acq.
Baldwin, Daylen (1)	WR	6-2	212	11/24/99	Michigan	Southfield, Mich.	FA
Biggers, Caleb	CB	5-10	202	11/2/99	Boise State	Baltimore, Md.	FA
Bolden, Bubba (1)	S	6-2	200	5/28/99	Miami (Fla.)	Las Vegas, Nev.	FA
Diabate, Mohamoud	LB	6-4	225	5/18/01	Utah	Auburn, Ala.	FA
Greaney, Thomas	TE	6-6	250	8/16/98	Albany	Bedford, Mass.	FA
Hall, Hassan	RB	5-10	196	8/28/00	Georgia Tech	Atlanta, Ga.	FA
Harley Jr., Mike (1)	WR	5-10	180	12/13/97	Miami (Fla.)	Fort Lauderdale, Fla.	FA
Hickman, Ronnie	S	6-1	209	10/11/01	Ohio State	South Orange, N.J.	FA
Ika, Siaki	DT	6-3	335	11/8/00	Baylor	Salt Lake City, Utah	D3b
Jones, Dawand	T	6-8	374	8/6/01	Ohio State	Indianapolis, Ind.	D4a
Martin, Jeremiah	DE	6-3	265	7/10/00	Washington	San Bernardino, Calif.	FA
McCalister, Tanner	S	5-11	191	1/27/00	Ohio State	Rockwell, Texas	FA
McGuire, Isaiah	DE	6-4	268	7/27/01	Missouri	Tulsa, Okla.	D4b
Mitchell, Cameron	CB	5-11	191	9/8/01	Northwestern	Bolingbrook, III.	D5b
Mitchell-Paden, Zaire (1)	TE	6-5	257	8/20/99	Florida Atlantic	Rockville, Md.	FA
Phelps, Lonnie	DE	6-2	247	8/24/00	Kansas	Cincinnati, Ohio	FA
Thomas III, Charlie	LB	6-3	216	1/31/00	Georgia Tech	Thomasville, Ga.	FA
Thompson, Robinson, Dorian		6-2	203	11/14/99	UCLA	Las Vegas, Nev.	D5a
Tillman, Cedric	WR	6-3	215	4/19/00	Tennessee	Las Vegas, Nev.	D3a
Westry, Chris (1)	CB	6-4	200	7/10/97	Kentucky	Orange Park, Fla.	FA
Wheatley Jr., Tyrone (1)	T	6-6	320	2/4/97	Stony Brook	Buffalo, N.Y.	FA
Wypler, Luke	С	6-3	303	5/3/01	Ohio State	Montvale, N.J.	D6

The term <u>NFL Rookle</u> is defined as a player who is in his first season of professional football and has not been on the roster of another professional football team for any regular-season or postseason games. A <u>Rookle</u> is designated by an "R" on NFL rosters. Players who have been active in another professional football league or players who have NFL experience, including either preason training camp or being on an Active List, or on Reserve/Injured or Reserve/Physically Unable to Perform for fewer than six regular-season games, are termed <u>NFL First-Year Players</u>. An <u>NFL First-Year Player</u> is designated by a "1" on NFL rosters. Thereafter, a player is credited with an additional year of experience for each season in which he accumulates six games on the Active List or Inactive List, or on Reserve/Injured or Reserve/Physically Unable to Perform.







#### **DENVER BRONCOS**



#### American Football Conference West Division

13655 Broncos Parkway Englewood, CO 80112 Telephone: (303) 649-9000

Team Colors: Orange, Broncos Navy Blue and White

Aug. 11 at Arizona .....8:00 PM

#### 2023 SCHEDULE

**PRESEASON** 

		at San Francisco	
ı	Aug. 26	L.A. Rams	7:00 PM
		AR SEASON	
ı	Sept. 10	Las Vegas	2:25 PM
ı	Sept. 17	Washington	2:25 PM
	Sept. 24	at Miami	11:00 AM
	Oct. 1	at Chicago	11:00 AM
	Oct. 8	N.Y. Jets	2:25 PM
	Oct. 12	at Kansas City (Thu).	6:15 PM
	Oct. 22	Green Bay	2:25 PM
	Oct. 29	Kansas City	2:25 PM
		BYE	
	Nov. 13	at Buffalo (Mon)	6:15 PM
	Nov. 19	Minnesota	6:20 PM
	Nov. 26	Cleveland	2:05 PM
	Dec. 3	at Houston	2:05 PM
	Dec. 10	at L.A. Chargers	2:25 PM
	TBD	at Detroit	TBD
	Dec. 24	New England	6:15 PM
	Dec. 31	L.A. Chargers	2:25 PM
	TBD	at Las Vegas	TBD

"All times MT; During the Flex Scheduling Windows, the games initially scheduled for Sunday Night Football, Monday Night Football, and Thursday Night Football are lentatively scheduled and subject to change.

Stadium: Empower Field at Mile High 1701 Bryant Street Denver, CO 80204

Opened: 2001 Capacity: 76,125

Playing Surface: Kentucky Blue Grass

#### Training Camp:

Centura Health Training Center 13655 Broncos Parkway Englewood, CO 80112

#### **CLUB OFFICIALS**

Owner:

Walton-Penner Family Ownership Group CEO: Greg Penner President: Damani Leech General Manager: George Paton Head Coach: Sean Payton

#### FOOTBALL STAFF

Executive Director of Football Operations/ Special Advisor to GM: Kelly Kleine Assistant General Manager: Darren Mougey

Director of Player Personnel: Reed Burckhardt Director of Pro Personnel: A.J. Durso Director of College Scouting: Brian Stark Vice President of Football Administration: Rich Hurlado

Vice President of Football Operations & Compliance: Mark Thewes Vice President of Player Health

& Performance: Beau Lowery Head Athletic Trainer: Vince Garcia

#### **BUSINESS STAFF**

General Counsel: Tim Aragon Chief Commercial Officer: Dennis Moore Chief Communications Officer:

Patrick Smyth Chief Marketing Officer: Hailey Sullivan Chief Financial Officer: Justin Webster Stadium General Manager: Jay Roberts

#### **COACHING HISTORY**

(523-475-10)

Records include postseason games			
1960-61	Frank Filchock	7-20-1	
1962-64	Jack Faulkner*	9-22-1	
1964-66	Mac Speedie**	6-19-1	
1966	Ray Malavasi	4-8-0	
1967-71	Lou Saban***	20-42-3	
1971	Jerry Smith	2-3-0	
1972-76	John Ralston	34-33-3	
1977-80	Robert (Red) Miller	42-25-0	
1981-92	Dan Reeves	117-79-1	
1993-94	Wade Phillips	16-17-0	
1995-2008	Mike Shanahan	146-91-0	
2009-10	Josh McDaniels****	11-17-0	
2010	Eric Studesville	1-3-0	
2011-14	John Fox	49-22-0	
2015-16	Gary Kubiak	24-11-0	
2017-18	Vance Joseph	11-21-0	
2019-21	Vic Fangio	19-30-0	
2022	Nathaniel Hackett#	4-11-0	
2022	Jerry Rosburg	1-1-0	
2023-	Sean Payton	0-0-0	

\*Released after four games in 1964 \*\*Resigned after two games in 1966

\*\*\*Resigned after nine games in 1971 \*\*\*\*Released after 12 games in 2010 #Released after 15 games in 2022

#### PAID ATTENDANCE, 2022

Home 592,856 Away 618,192
Total 1,211,048
Single-game home record,
77,160 (11/9/09)
Single-season home record,
659,985 (2021)

#### 2023 DRAFT CHOICES

Rd	Name	Pos	College
2	Marvin Mims Jr.	WR	Oklahoma
3	Drew Sanders	LB	Arkansas
3	Riley Moss	DB	lowa
6	JL Skinner	S	Boise State
7	Alex Forsyth	С	Oregor





#### **DENVER BRONCOS** 2022 TEAM RECORD 2022 INDIVIDUAL STATISTICS Att Cmp Yds Cmp% Yds/Att TD TD% Int Int% LG Sk/Lost PASSING Rtna **REGULAR SEASON (5-12)** Wilson 483 292 3524 60.5 7.30 16 3.3 11 2.3 67t 55/368 84 4 483 60.2 Opponent Result 88 53 5 49 2 2.3 4 4.5 45 8/47 63.8 Date Rypien Sept. 12 at Seattle L 16-17 345 4007 60.4 3.2 15 2.6 67t 63/415 Team 7.02 18 81.2 Opponents 6.31 20 Sept 18 HOUSTON W 16-9 392 3819 64.8 3.3 15 2.5 63t 36/245 Sept. 25 SAN FRANCISCO W 11-10 Oct. 2 at Las Vegas L 23-32 Dulcich 2 0 2 0 0 12 INTERCEPTIONS No. Yds Avg LG TD INDIANAPOLIS (OT) L 9-12 Oct. 6 Gordon 2 2 0 0 0 Simmons 51 8.5 23 0 12 6 Oct. 17 at L.A. Chargers (OT) L 16-19 2 1 0 12 Sterns Mack 1 0 2 25 12.5 23 0 Oct 23 NY IFTS 9-16 2 0 Sutton 0 12 Jewell 21 10.5 21 0 W 21-17 Oct. 30 at Jacksonville Tomlinson 2 0 Surtain 2 0 0 12 2 -15 0 Λ -3 Nov. 13 at Tennessee L 10-17 Badie 1 0 1 0 0 Griffith 1.0 1 0 6 LAS VEGAS (OT) Nov. 20 L 16-22 B.Johnson 1 0 1 0 K.Williams 0 6 1 0 0.0 0 0 Nov. 27 at Carolina I 10-23 Okwuegbunam1 0 1 0 0 6 Browning 0 -6 -6.0 Dec 4 at Raltimore L 9-10 Saubert 1 0 1 0 0 Team 89 59 6 23 Dec. 11 KANSAS CITY L 28-34 Virail 1 0 1 0 0 6 Opponents 15 259 17.3 85t Dec. 18 ARIZONA W 24-15 Purcell 0 0 0 0 Dec. 25 at L.A. Rams L 14-51 29 11 18 0 25/27 28/36 1 287 PUNTING No. Yds Avg Net TB In20 LG B Team Jan. 1 at Kansas City L 24-27 Opponents 35 12 20 3 30/31 39/41 0 359 Waitman 96 4470 46.6 41.5 6 30 59 0 L.A. CHARGERS W 31-28 Jan 8 96 4470 46.6 41.5 6 30 59 0 2-Pt Conv: Murray. Team 1-2. Opponents 1-3. Opponents 85 4374 51.5 45.0 12 35 76 0 SCORE BY PERIODS RUSHING No. Yds Avg LG 55 97 43 92 0 — 287 Team Murray 703 PHINT 160 44 52 5 77 126 45 99 12 — 359 Opponents Gordon 90 318 3.5 17 2 RETURNS Ret FC Yds Avg LG TD 8.5 Wilson 55 277 5.0 Washington 32 14 271 19 3 30 0 2022 TEAM STATISTICS J.Williams 47 204 4.3 17 0 Hinton 3 2 37 12.3 17 0 Орр. Team Edmonds 26 125 48 25 B.Johnson 0 0.0 0 0 1 Total First Downs 324 300 Roone 24 102 13 18 Λ Swain 0 0 0.0 Λ 0 Rushing 105 109 Mack 16 84 5.3 17 Team 16 308 8.3 0 Passing 166 180 40 10.0 Opponents Jeudy 4 14 44 29 362 82 28 Penalty 29 35 Washington 30 6.0 19 3rd Down: Made/Att 67/230 75/220 Hamler 2 11.5 14 KICKOFF 23 0 3rd Down Pct. 29 1 34 1 RETURNS Hinton 2 13 6.5 13 0 No. Yds Avg LG TD 4th Down: Made/Att 12/24 9/14 Rypien 7 1.2 6 0 Washington 340 18.9 29 0 6 18 4th Down Pct. 50.0 64.3 Sutton 1 5 5.0 5 n Cleveland 2 18 9.0 10 0 Possession Avg. 29:29 30:31 Oziabo 3 4 1.3 4 0 Saubert 2 21 10.5 15 0 Total Net Yards 5527 5440 Badie 1 0 0.0 0 0 Mack 1 20 20.0 20 0 Avg. Per Game 325 1 320.0 Beck 0 0.0 Virgil 21 21.0 21 0 Total Plays 1078 1079 Team 444 1935 52 24 0 4.4 Team 420 17.5 29 Avg. Per Play 5.0 5.1 Opponents 438 1866 43 62t Opponents 445 21.2 32 0 Net Yards Rushing 1935 1866 Avg. Per Game 113.8 109.8 RECEIVING FIELD Avg I G TD Nο Yds Total Rushes 444 438 leudy 67 972 14.5 67t **GOALS** 1-19 20-29 30-39 40-49 50+ Net Yards Passing 3592 3574 Sutton 64 829 13.0 51 2 McManus 0/0 6/7 4/6 10/10 8/13 Avg. Per Game 211.3 210.2 Dulcich 33 411 125 39t 2 Team 0/0 6/7 4/6 10/10 8/13 Sacked/Yards Lost 63/415 36/245 Murray 26 124 4.8 15 0 Opponents 0/0 6/6 14/14 Gross Yards 4007 3819 Gordon 25 223 89 24 n Att./Completions 571/345 605/392 Hinton 24 311 13.0 35 0 SACKS Completion Pct. 60.4 64.8 J Williams 16 76 48 13 0 Had Intercepted 15 15 Saubert 15 148 9.9 25 96/46.6 Punts/Average 85/51 5 9.5 Okwueabunam 10 95 25t 1 Net Punting Avg. 96/41.5 85/45.0 Boone 9 96 107 34 0 Penalties/Yards 113/970 106/922 9 Tomlinson 79 8.8 18 2 Fumbles/Ball Lost 26/9 23/8 99 Mack 8 124 66t 1 Touchdowns 29 35 Hamler 7 165 23.6 55 Rushing 11 27 **Fdmonds** 6 61 10.2 0 Passing 18 20 B Johnson 6 42 7.0 12 1 Returns 0 Beck 5 69 13.8 27 Swain 4 74 18.5 52 0 Henningsen ......1.0 Washington 4 2 0.5 4 0 Virail 2 75 37.5 66t 1 Cleveland 14.0 0 28 16 Badie 1 24 24.0 24t 1 TD TD TD TD Ozigbo 1 3 3.0 3 0 SCORING Tot Ru Rec Rt PAT FG Saf Pts Wilson 1.0 0 McManus 0 0 0 0 25/27 28/36 0 109 Team 345 4007 11.6 67t 18 Jeudy. 6 0 6 0 0 36 Opponents 3819 97 5 5 0 0 0 32 Murray Wilson 3 3 0 0 0 18



2023 NFL Record & Fact Book



#### **DENVER BRONCOS**

#### 2023 COACHING STAFF

Sean Payton, Head Coach

Pro Career: Sean Payton enters his first season with the Denver Broncos after being named the 20th head coach in franchise history on Feb. 3, 2023. A 34-year coaching veteran with 24 seasons of NFL experience, Payton joins the Broncos after spending 15 years as New Orleans' head coach (2006-11, '13-21). While with the Saints, Payton accumulated a regular-season record of 152-89-0 and a 9-8 record in the playoffs. He also led the franchise to its first Super Bowl championship (Super Bowl XLIV) during the 2009 season along with making two NFC Championship Game appearances, winning seven NFC South Division titles and making nine playoff trips. With New Orleans, Payton helped lead an offense that ranked in the top 10 in each season from 2006-19. In his first season with the Saints in 2006, he received unanimous NFL Coach of the Year honors after leading the team to a 10-6 record. Prior to joining New Orleans, he spent three years on the Dallas Cowboys staff as assistant to the head coach & quarterbacks coach (2003-05). Payton got his first NFL offensive coordinator position with the New York Giants (2000-02) after spending one season as the team's quarterbacks coach (1999). He first entered the NFL with the Philadelphia Eagles as their quarterbacks coach (1997-98). Career record: 161-97-0.

Background: Attended Eastern Illinois (1983-86). Coached collegiately at Illinois (1996), Miami (Ohio) (1994-95), San Diego State (1988-89: 92-93) and Indiana State (1990-91). Had brief playing stops with the Chicago Bruins (AFL), Ottawa Rough Riders (CFL) and Chicago Bears in 1987.

Personal: Born Dec. 29, 1963, in San Mateo, Calif. Payton is married to Skylene. He has one daughter, Meghan, and one son, Connor.

#### ASSISTANT COACHES

Lou Ayeni, running backs; born Feb. 5, 1981; Woodbury, Minn. Running back/safety Northwestern 1999-2003. Pro safety Indianapolis Colls 2004-05, linebacker St. Louis Rams 2005-06. College coach: Northwestern 2008-09 and 2018-22, Toledo 2010-13, lowa State 2014-17. Pro coach: Joined Broncos in 2023.

Chris Banjo, assistant special teams; born Feb. 26, 1990; Sugar Land, Texas. Safety Southern Methodist 2008-11. Pro safety Jacksonville Jaguars 2013, Green Bay Packers 2013-16, New Orleans Saints 2016-18, Arizona Cardinals 2019-22. No college coaching experience. Pro coach: Joined Broncos in 2023.

Jamar Cain, pass rush specialist; born June 13, 1979; Sacramento, Calif. Defensive lineman Sacramento CC 1999-2000 and New Mexico State 2001-02. No pro playing experience. High school coach: John F. Kennedy High School 2003. College coach: Sacramento CC 2004, Ohio 2005, Misosot State 2006-08, Cal Poly 2009-12, Wyoming 2013, North Dakota State 2014-16, Fresno State 2017-18, Arizona State 2019, Oklahoma 2020-21, LSU 2022. Pro coach: Joined Broncos in 2023.

Keary Colbert, wide receivers; born May 21, 1982; Oxnard, Calif. Wide receiver Southern California 2000-03. Pro wide receiver Carolina Panthers 2004-07, Denver Broncos 2008, Seattle Seahawks 2008, Detroit Lions 2008, Kansas City Chiefs 2011. High school coach: Pace (Ga.) Academy 2012. College coach: Southern California 2010 and 2016-21, Georgia State 2013, Alabama 2014-15, Florida 2022. Pro coach: Joined Broncos in 2023.

Dan Dalrymple, head strength and conditioning; born Aug. 26, 1965; Cleveland, Ohio. Offensive lineman Miami (Ohio) 1983-86. No pro playing experience. College coach: Miami (Ohio) 1987-2005. Pro coach: New Orleans Saints 2006-21. Joined Broncos in 2023.

Marcus Dixon, defensive line; born Sept. 16, 1984; Rome, Ga. Defensive end Hampton 2004-07. Pro defensive lineman Dallas Cowboys 2008-09, New York Jets 2010-12, Kansas City Chiefs 2013, Tennessee Tilans 2014, British Columbia Lions (CFL) 2014. College coach: Hampton 2017-19. Pro coach: Los Angeles Rams 2021. Joined Broncos in 2022

Declan Doyle, tight ends; born March 6, 1996; Iowa City, Iowa. Attended Iowa Western CC and Iowa. No college or pro playing experience. College coach: Iowa 2016-18. Pro coach: New Orleans Saints 2019-22. Joined Broncos in 2023.

Zack Grossi, offensive quality control; born Sept. 25, 1989; Odessa, Fla. Quarterback Concord 2009- 12. No pro playing experience. College coach: Concord 2013, Hampton 2019, Southern 2020-21. Pro coach: Tampa Bay Buccaneers 2014-18. Joined Broncos in 2022.

Korey Jones, assistant strength and conditioning; born April 4, 1989; Fort Collins, Colo. Linebacker Garden City (Kan.) CC 2009-10, Wyoming 2011-12. Pro linebacker Arizona Cardinals 2013, British Columbia Lions (CFL) 2013-14, Green Bay Packers 2014, Florida Blacktips (FXFL) 2014, Edmonton Eskimos (CFL) 2015 and 2017-19, Saskatchewan Roughriders (CFL) 2016, Winnige Blue Bombers (CFL) 2019. No college coaching experience. Pro coach: Joined Broncos in 2020.

Vance Joseph, defensive coordinator; born Sept. 20, 1972; Marrero, La. Quarterback/running back Colorado 1990-94. Pro defensive back New York Jets 1995, Indianapolis Colts 1996. College coach: Colorado 2000-03, Bowling Green 2004. Pro coach: San Francisco 49ers 2005-10, Houston Texans 2011-13, Cincinnati Bengals 2014-15, Miami Dolphins 2016, Denver Broncos 2017-18 (head coach), Arizona Cardinals 2019-22. Rejoined Broncos in 2023.

Paul Kelly, assistant to head coach; born Aug. 13, 1996; San Diego, Calif. Attended Cal State Hayward. No college or pro playing experience. Pro coach: Oakland Raiders 1998-2003, Tampa Bay

Buccaneers 2004-09, Washington Redskins/ Football Club 2010-21. Joined Broncos in 2023.

Logan Kilgore, offensive quality control; born May 24, 1990; Rocklin, Calif. Quarterback Bakersfield College 2009 and Middle Tennessee State 2010-13. Pro Quarterback New Orleans Saints 2014, Toronto Argonauts (CFL) 2015-16, Hamilton Tiger-Cats (CFL) 2017, Edmonton Eskimos (CFL) 2019-20. High school coach: Isidore Newman (La.) High School 2022. College coach: Bakersfield College 2018, Arkansas State 2021. Pro coach: Joined Broncos in 2023.

Austin King, assistant offensive line; born April 11, 1981; Cincinnati, Ohio. Offensive lineman Northwestern 1999-02. Pro offensive lineman Tampa Bay Buccaneers 2003, Atlanta Falcons 2004-06. College coach: Toledo 2012-13, Syracuse 2014, Dayton 2015-19. Pro coach: Las Vegas Raiders 2020-21, Chicago Bears 2022. Joined Broncos in 2023.

Ben Kotwica, special teams coordinator; born Dec. 8, 1974; Tinley Park, III. Linebacker U.S. Military Academy 1993-96. No pro playing experience. College coach: U.S. Military Academy Prep School 2005-06 and 2021. Pro coach: New York Jets 2007-13, Washington Redskins 2014-18, Atlanta Falcons 2019-20, Minnesota Vikings 2022. Joined Broncos in 2003.

Joe Lombardi, offensive coordinator: born June 6, 1971; Seattle, Wash. Tight end Air Force 1990-93. No pro playing experience. College coach: Dayton 1996-98, Virginia Military Institute 1999, Bucknell 2000, Mercyhurst 2002-05. Pro coach: New York/New Jersey Hitmen (XFL) 2001, Altana Falcons 2006, New Orleans Saints 2007-13 and 2016-20, Detroit Lions 2014-15, Los Angeles Chargers 2021-22. Joined Broncos in 2023.

Addison Lynch, defensive quality control; born May 12, 1989; Boston, Mass. Safety Bryant 2007-11. No pro playing experience. College coach: Mississippi College 2011, Florida State 2012-17. Pro coach: Los Angeles Chargers 2018-20, Las Vegas Raiders 2021, Detroit Lions 2022. Joined Broncos in 2023.

Greg Manusky, inside linebackers; born Aug. 12, 1966; Wilkes-Barre, Pa. Linebacker Colgate 1984-87. Pro linebacker Washington Redskins 1988-90, Minnesota Vikings 1991-93, Kansas City Chiefs 1994-99. College coach: Kentucky 2020-21. Pro coach: Washington Redskins 2001 and 2016-19, San Diego Chargers 2002-06 and 2011, San Francisco 49ers 2007-10, Indianapolis Colts 2012-15, Minnesota Vikings 2022. Joined Broncos in 2023.

John Morton, pass game coordinator; born Sept. 24, 1969; Auburn Hills, Mich. Wide receiver Grand Rapids CC 1989-90, Western Michigan 1991-92. Pro wide receiver Toronto Argonauts (CFL) 1995-



# -

#### **DENVER BRONCOS**

95, Frankfurt Galaxy (NFLE) 1997. College coach: San Diego 2005, Southern California 2007-10. Pro coach: Oakland/Las Vegas Raiders 1997-2004 and 2019-21, New Orleans Saints 2006 and 2015-16, San Francisco 49ers 2011-14, New York Jets 2017, Detroit Lions 2022. Joined Broncos in 2023.

Christian Parker, defensive backs; born Dec. 23, 1991; Richmond, Va. Wide receiver Richmond 2009-12. No pro playing experience. College coach: Virginia State 2013-14, Norfolk State 2015-16, William & Mary 2017, Notre Day Packers 2019-20. Joined Broncos in 2021.

Isaac Shewmaker, defensive quality control; born Sept. 21, 1996; Lexington, Ky. Attended Alabama. No college or pro playing experience. College coach: Alabama 2016-19, Tennessee 2020. Pro coach: Los Angeles Chargers 2021-22. Joined Broncos in 2023.

Shaun Snee, assistant strength and conditioning; born Feb 1, 1989; Montrose, Pa. Attended East Stroudsburg. No college or pro playing experience. College coach: North Carolina State 2010, Pittsburgh 2012-13, Massachusetts 2014, Wisconsin 2015-22. Pro coach: Joined Broncos in 2003

Zach Strief, offensive line; born Sept. 22, 1983; Cincinnati, Ohio. Tackle Northwestern 2001-05. Pro tackle New Orleans Saints 2006-17. Pro coach: New Orleans Saints 2021-22. Joined Broncos in 2023.

Favian Upshaw, offensive quality control; born Jan. 8, 1994; Titusville, Fla. Quarterback Georgia Southern 2013-15. No pro playing experience. High school coach: Astronaut High School 2017. College coach: Savannah State 2020, Benedict College 2020, Tulane 2018-19 and 2022, Georgia Southern 2021. Pro coach: Joined Broncos in 2023.

Joe Vitt, senior defensive assistant; born Aug. 23, 1954; Syracuse, N.Y. Linebacker Towson State 1974-78. No pro playing experience. Pro coach: Baltimore Colts 1979-81, Seattle Seahawks 1982-91, Los Angeles Rams 1992-94, Philadelphia Eagles 1995-98, Green Bay Packers 1999, Kansas City Chiefs 2000-03, St. Louis Rams 2004-05 (head coach 11 games in 2005), New Orleans Saints 2006-16 (interim head coach 10 games in 2012), Miami Dolphins 2018, New York Jets 2019-20. Joined Broncos in 2023.

Davis Webb, quarterbacks; born Jan. 22, 1995; Prosper, Texas. Quarterback Texas Tech 2013-15, California 2016. Pro quarterback New York Giants 2017 and 2022, New York Jets 2018, Buffalo Bills 2019-21. No college coaching experience. Pro coach: Joined Broncos in 2023

Mike Westhoff, assistant head coach; born Jan. 10, 1948; Bethel Park, Pa. Linebacker Wyoming 1965, linebacker/center Wichita State 1967-69. No pro playing experience. College coach: Indiana 1974-75, Dayton 1976, Indiana State 1977, Northwestern 1978-80, TCU 1981. Pro coach: Baltimore/Indianapolis Colts 1982-84, Arizon Outlaws (USFL) 1985, Miami Dolphins 1986-2000, New York Jets 2001-12, New Orleans Saints 2017-18. Joined Broncos in 2023.

Michael Wilhoite, outside linebackers; born Dec. 7, 1986; Topeka, Kan. Safety/linebacker Washburn 2006-10. Pro linebacker Omaha Nighthawks (UFL) 2011, San Francisco 49ers 2011-16, Seattle Seahawks 2017. Pro coach: New Orleans Saints 2019-20, Los Angeles Chargers 2021-22. Joined Broncos in 2023.

#### **RECORD HOLDERS**

INDIVIDUAL RECORDS—CAREER

Rushing (Yds.)	Terrell Davis, 1995-2002 7,607
Passing (Yds.)	John Elway, 1983-98 51,475
Passing (TDs)	John Elway, 1983-98
Receiving (No.)	Rod Smith, 1995-2007
Receiving (Yds.)	Rod Smith, 1995-2007
Interceptions	Steve Foley, 1976-86
Punting (Avg.)	Britton Colquitt, 2010-15
Punt Return (Avg.)	Darrien Gordon, 1997-98
Kickoff Return (Avg.)	Trindon Holliday, 2012-13
Field Goals	Jason Elam, 1993-2007
Touchdowns (Tot.)	Rod Smith, 1995-2007
Points	Jason Elam, 1993-2007 1,786
*Sacks	Von Miller, 2011-21

### INDIVIDUAL RECORDS—SINGLE SEASON

INDIVIDUAL RECORD.	3—3INGLE 3EA3ON
Rushing (Yds.)	Terrell Davis, 19982,008
Passing (Yds.)	Peyton Manning, 2013 **5,477
Passing (TDs)	Peyton Manning, 2013**55
Receiving (No.)	Rod Smith, 2001
Receiving (Yds.)	Demaryius Thomas, 2014 1,619
Interceptions	Goose Gonsoulin, 1960
Punting (Avg.)	Britton Colquitt, 2011
Punt Return (Avg.)	Floyd Little, 1967
Kickoff Return (Avg.)	Bill Thompson, 1969
Field Goals	Jason Elam, 1995, 2001
Touchdowns (Tot.)	Terrell Davis, 1998
Points	Matt Prater, 2013
*Sacks	Von Miller, 201218.5

#### INDIVIDUAL RECORDS—SINGLE GAME

Rushing (Yds.)	Mike Anderson, 12-3-00
Passing (Yds.)	Jake Plummer, 10-31-04
Passing (TDs)	Peyton Manning, 9-5-13
Receiving (No.)	Brandon Marshall, 12-13-09 **21
Receiving (Yds.)	Demaryius Thomas, 10-5-14
Interceptions	Goose Gonsoulin, 9-18-60 **4
•	Willie Brown, 11-15-64 **4
	Deltha O'Neal, 10-7-01
Field Goals	Brandon McManus, 10-18-206
Touchdowns (Tot.)	Clinton Portis, 12-7-03 5
Points	Clinton Portis, 12-7-03
*Sacks	Karl Mecklenburg, 9-15-85, 12-1-85 4.0
	Simon Fletcher, 11-4-90 4.0
	Elvis Dumervil, 9-20-09
	2.11.0 24.11.01.11., 7 20 07 11.11.11.11.11.11.0

\*Sacks became an official statistic in 1982 \*\*NFL Record





202	3 VETERAN RO	3 I E	*			NFL				'22 Games/
No.	Name	Pos.	Ht	\//t	Birthdate		College	Hometown	How Acq.	Starts
45	Allen, Christopher	OLB			8/12/1998	2 2	Alabama	Baton Rouge, La.	FA-22	0/0
99	Allen, Zach		6-4		8/20/1997	5	Boston College	New Canaan, Conn.	UFA(Ari)-23	13/13*
75	Bailey, Quinn		6-6		10/18/1995	5	Arizona State	Gilbert, Ariz.	FA-19	8/1
34	Bassey, Essang				8/12/1998	4	Wake Forest	Columbus, Ga.	FA-20	14/0
72	Bolles, Garett		6-5		5/27/1992	7	Utah	Walnut Creek, Calif.	D1-17	5/5
42	Bonitto, Nik	OLB	6-3	240	9/26/1999	2	Oklahoma	Fort Lauderdale, Fla.	D2-22	15/1
56	Browning, Baron	OLB	6-3	240	2/19/1999	3	Ohio State	Fort Worth, Texas	D3b-21	14/8
20	Burton, Michael	FB	5-11	242	2/1/1992	9	Rutgers	Long Valley, N.J.	UFA(KC)-23	17/0*
11	Callaway, Marquez	WR	6-2	204	3/27/1998	4	Tennessee	Warner Robins, Ga.	UFA(NO)-23	14/3*
0	Cooper, Jonathon	OLB	6-4	257	1/8/1998	3	Ohio State	Gahanna, Ohio	D7b-21	14/9
28	Crockett, Damarea	RB	5-11	225	12/22/1997	3	Missouri	Little Rock, Ark.	FA-21	0/0
79	Cushenberry III, Lloyd		6-4		11/22/1997	4	LSU	Geismar, La.	D3b-20	8/8
6	DiNucci, Ben		6-3		11/24/1996	2	James Madison	Wexford, Pa.	FA-23	0/0*
19	Dixon, Riley		6-4		8/24/1993	8	Syracuse	Oneida, N.Y.	UFA(LAR)-23	17/0*
80	Dulcich, Greg		6-4		3/26/2000	2	UCLA	Glendale, Calif.	D3-22	10/6
73	Fleming, Cam		6-5	320	9/3/1992	10	Stanford	Fort Hood, Texas	UFA(NYG)-21	15/15
48	Fraboni, Mitchell		6-2		10/28/1996	2	Arizona State	Phoenix, Ariz.	FA-22	4/0
55	Fuller, Kyle		6-5	320	3/4/1994	7	Baylor	Duncanville, Texas	UFA(Sea)-23	17/0*
5	Gregory, Randy	OLB			11/23/1992	7	Nebraska	Jacksonville, Fla.	UFA(Dal)-22	6/3
50	Griffith, Jonas	ILB			1/27/1997	3	Indiana State	Louisville, Ky.	T(SF)-21	9/8
1 92	Hamler, KJ Harris, Jonathan	WR		178 295	7/8/1999	4	Penn State	Pontiac, Mich. Aurora, III.	D2-20 W(Chi)-19	7/0 8/4
92 91			6-5 6-3	293	8/4/1996 7/9/1999	2	Lindenwood Wisconsin	Menomonee Falls, Wis.		17/0
91	Henningsen, Matt Hinton, Kendall	WR			2/19/1997	4	Wake Forest	Durham, N.C.	FA-20	12/5
17	Humphrey, Lil'Jordan	WR			4/18/1998	5	Texas	Southlake, Texas	FA-20	6/2*
22	Jackson, Kareem				4/10/1988	14	Alabama	Macon, Ga.	UFA(Hou)-19	17/17
10	Jeudy, Jerry	WR			4/24/1999	4	Alabama	Deerfield Beach, Fla.	D1-20	15/14
47	Jewell, Josey	ILB			12/25/1994	6	lowa	Decorah, Iowa	D4a-18	13/13
89	Johnson, Brandon	WR			7/26/1998	2	Central Florida	Fort Lauderdale, Fla.	FA-22	7/0
93	Jones, D.J.		6-0		1/19/1995	7	Mississippi	Greenville, S.C.	UFA(SF)-22	15/15
26	Jones Jr., Tony				11/24/1997	4	Notre Dame	St. Petersburg, Fla.	UFA(Sea)-23	6/0*
62	Lancaster, Tyler		6-3		11/4/1994	5	Northwestern	Romeoville, III.	FA-23	0/0*
6	Locke, P.J.				2/12/1997	4	Texas	Beaumont, Texas	FA-19	16/0
84	Manhertz, Chris	TE	6-6	260	4/10/1992	8	Canisius	Bronx, N.Y.	UFA(Jac)-23	17/11*
27	Mathis, Damarri	CB	5-11	195	4/12/1999	2	Pittsburgh	Lakeland, Fla.	D4a-22	16/11
69	McGlinchey, Mike	T	6-8	310	1/12/1995	6	Notre Dame	Philadelphia, Pa.	UFA(SF)-23	17/17*
77	Meinerz, Quinn	G/C	6-3	320	11/15/1998	3	Wisconsin-Whitewater	Hartford, Wis.	D3a-21	13/13
85	Okwuegbunam, Albert	TE	6-5	258	4/25/1998	4	Missouri	Springfield, III.	D4-20	8/1
94	Patrick, Aaron	OLB	6-4	245	12/21/1996	3	Eastern Kentucky	Dayton, Ohio	FA-21	5/0
81	Patrick, Tim	WR			11/23/1993	6	Utah	San Diego, Calif.	FA-17	0/0
25	Perine, Samaje		5-11		9/16/1995	7	Oklahoma	Pflugerville, Texas	UFA(Cin)-23	16/2*
74	Powers, Ben		6-4		10/29/1996	5	Oklahoma	Wichita, Kan.	UFA(Bal)-23	17/17*
70	Prince, Isaiah		6-7		7/29/1997	5	Ohio State	Greenbelt, Md.	FA-23	0/0*
98	Purcell, Mike		6-3		4/20/1991	8	Wyoming	Highlands Ranch, Colo.		17/4
78	Sherman, Will		6-4		5/27/1999	3	Colorado	Raleigh, N.C.	FA-22	0/0
31	Simmons, Justin		6-2		11/19/1993	8	Boston College	Manassas, Va.	D3-16	12/12
49	Singleton, Alex	ILB			12/7/1993	5	Montana State	Thousand Oaks, Calif.	. ,	17/12
23	Smith, Tremon		5-11		7/20/1996	6	Central Arkansas	Anniston, Ala.	UFA(Hou)-23	17/2*
30	Sterns, Caden		6-1		11/2/1999	3	Texas	Cibolo, Texas	D5a-21	5/3
4	Stidham, Jarrett		6-3	215	8/8/1996	5	Auburn	Corbin, Ky.	UFA(LV)-23	5/2*
40 2	Strnad, Justin Surtain II, Pat	ILB	6-3 6-2		8/21/1996 4/12/2000	4	Wake Forest Alabama	Palm Harbor, Fla.	D5-20	17/0 17/17
								Plantation, Fla. Brenham, Texas	D1-21	
14 82 t-	Sutton, Courtland Trautman, Adam		6-4 6-5	253	10/10/1995 2/5/1997	6 4	Southern Methodist Dayton	Williamsburg, Mich.	D2-18 T(NO)-23	15/15 15/12*
32	Turner-Yell, Delarrin		o-o 5-11		12/16/1999	2	Oklahoma	Hempstead, Texas	D5a-22	14/0
96	Uwazurike, Eyioma		6-6	320	5/6/1998	2	Iowa State	Detroit, Mich.	D3a-22 D4b-22	8/0
15	Virgil, Jalen	WR			7/13/1998	2	Appalachian State	Lawrenceville, Ga.	FA-22	9/1
12	Washington, Montrell			170		2	Samford	Canton, Ga.	D5b-22	15/1
	Wattenberg, Luke		6-5		9/10/1997	2	Washington	Trabuco Canyon, Calif.		7/1
60						-		Junjon, Julin		., ,
	Williams, Javonte		5-10	220	4/25/2000	3	North Carolina	Wallace, N.C.	D2-21	4/4
60 33 21	Williams, Javonte Williams, K'Waun	RB	5-10 5-9		4/25/2000 7/12/1991	3 9	North Carolina Pittsburgh	Wallace, N.C. Paterson, N.J.	D2-21 UFA(SF)-22	4/4 14/8





### **DENVER BRONCOS**

- Z.Allen played 13 games with Arizona; Burton played 17 games with Kansas City; Callaway played 14 games with New Orleans; DiNucci last active with Dallas in '20; Dixon played 17 games with the Los Angeles Rams; Fuller played 17 games with Seattle; Humphrey played six games with New England; T.Jones played two games with New Orleans and four with Seattle; Lancaster last active with Green Bay in '21; Manhertz played 17 games with Jacksonville; McGlinchey played 17 games with San Francisco; Perine played 16 games with Cincinnati; Powers played 17 games with Baltimore; Prince last active with Cincinnati in '21; Smith played 17 games with Houston; Stidham played five games with Las Vegas; Trautman played 15 games with New Orleans.
- t Broncos traded for Trautman (NO).

Players lost through unrestricted free agency (six): T Calvin Anderson (NE, 14 games in '22); FB/TE Andrew Beck (HOU, 13); RB Mike Boone (HOU, 9); DE Dre'Mont Jones (SEA, 13); TE Eric Saubert (MIA, 17); DL DeShawn Williams (CAR, 17).

Also played with Broncos in '22—LS Jacob Bobenmoyer (13 games): OLB Bradley Chubb (eight); WR Tyrie Cleveland (six); CB Ronald Darby (five); RB Chase Edmonds (five); G Graham Glasgow (17); RB Melvin Gordon (10); S Anthony Harris (three); CB Lamar Jackson (three); ILB Harvey Langi (three); OLB Jake Martin (five); K Brandon McManus (17); G Netane Muti (one); CB Michael Ojemudia (four); RB Devine Ozigbo (four); CB Darius Phillips (nine); LB Wyatt Ray (three); QB Brett Rypien (four); WR Freddie Swain (three); TE Eric Tomlinson (17); OL Billy Turner (eight); P Corliss Waitman (17).

#### FIRST-YEAR ROSTER

FIRST-YEAR RU	SIEK						
Name	Pos.	Ht.	Wt.	Birthdate	College	Hometown	How Acq.
Adkins, Nate	TE	6-3	252	7/9/1999	South Carolina	Knoxville, Tenn.	FA
Badie, Tyler (1)	RB	5-8	194	2/7/1999	Missouri	New Orleans, La.	FA-22
Benson, Seth	ILB	6-0	232	7/27/1999	Iowa	Sioux Falls, S.D.	FA
Byrd, Henry	G	6-5	310	7/1/1999	Princeton	Nashville, Tenn.	FA
DiLauro, Christian (1)	T	6-6	300	11/11/1994	Illinois	Uniontown, Ohio	FA-22
Fry, Elliott (1)	K	6-0	170	12/12/1994	South Carolina	Frisco, Texas	FA-23
Forsyth, Alex	С	6-4	312	2/13/1999	Oregon	West Linn, Ore.	D7
Garcia, Elijah (1)	DL	6-5	302	3/11/1998	Rice	San Antonio, Texas	FA-22
Green, Art	CB	6-2	200	4/29/2000	Houston	Chesterfield, Mo.	FA
Grimes, Taylor	WR	5-11	188	3/26/2000	Incarnate Word	Godly, Texas	FA
Guarantano, Jarrett (1)	QB	6-3	219	11/14/1997	Washington State	Lodi, N.J.	FA-22
Haynes, Marcus	OLB	6-4	240	4/7/1998	Old Dominion	Bowie, Md.	FA
Hicks, Faion (1)	CB	5-10	192	9/2/1998	Wisconsin	Miami, Fla.	D7-22
Hood, Delonte (1)	CB	5-11	192	10/17/2000	Peru State	Washington, D.C.	FA-22
Incoom, Thomas	OLB	6-4	265	2/19/1999	Central Michigan	Stone Mountain, Ga.	FA
Jackson, Jordan (1)	DT	6-5	285	1/30/1998	Air Force	Jacksonville, Fla.	FA
Jacobs, Demontrey	T	6-6	315	11/22/1998	South Florida	Gonzales, La.	FA
Key, Devon (1)	DB	6-0	208	10/28/1997	Western Kentucky	Lexington, Ky.	FA-22
McLaughlin, Jaleel	RB	5-9	183	9/13/2000	Youngstown State	Raleigh, N.C.	FA
McMillian, JaQuan (1)	CB	5-10	183	6/4/2000	East Carolina	Winston-Salem, N.C.	FA-22
Mims Jr., Marvin	WR	5-11	184	3/19/2002	Oklahoma	Frisco, Texas	D2
Moss, Riley	DB	6-1	193	3/3/2000	lowa	Ankeny, Iowa	D3b
Mustipher, PJ	DT	6-4	318	11/10/1999	Penn State	Owings Mills, Md.	FA
Ndubuisi, Haggai (1)	DL	6-6	298	10/14/2000	(none)	Lagos, Nigeria	FA
Palczewski, Alex	T	6-6	315	8/3/1999	Illinois	Mount Prospect, III.	FA
Patrick, Jacques (1)	RB	6-2	239	1/7/1997	Florida State	Orlando, Fla.	FA
Sanders, Drew	LB	6-5	233	12/31/2000	Arkansas	Denton, Texas	D3a
Skinner, JL	S	6-4	220	4/16/2001	Boise State	San Diego, Calif.	D6
Thedford, Hunter (1)	T	6-6	260	4/15/1997	Utah	Comanche, Texas	FA-22
Wilborn, Ray (1)	LB	6-3	230	4/1/1997	Ball State	Chicago, III.	FA-22

The term <u>NFL Rookle</u> is defined as a player who is in his first season of professional football and has not been on the roster of another professional football team for any regular-season or postseason games. A <u>Rookle</u> is designated by an "R" on NFL rosters. Players who have been active in another professional football league or players who have NFL experience, including either preseason training camp or being on an Active List or lnactive List, or on Reserve/Injured or Reserve/Physically Unable to Perform for fewer than six regular-season games, are termed <u>NFL First-Year Players</u>. An <u>NFL First-Year Player</u> is designated by a "1" on NFL rosters. Thereafter, a player is credited with an additional year of experience for each season in which he accumulates six games on the Active List or Inactive List, or on Reserve/Injured or Reserve/Physically Unable to Perform.

Log on to www.denverbroncos.com for an up-to-date roster.







#### **American Football Conference South Division**

Two NRG Park Houston, TX 77054 Telephone: (832) 667-2000

Team Colors: Deep Steel Blue, Battle Red and Liberty White

#### 2023 SCHEDULE

PF	RES	EAS	ON
----	-----	-----	----

Aug. 10	at New England	6:00 PM
Aug. 19	Miami	3:00 PM
Aug. 27	at New Orleans	7:00 PM

REGULAR SEASON									
Sept. 10	at Baltimore	12:00 PM							
Sept. 17	Indianapolis	12:00 PM							
Sept. 24	at Jacksonville	12:00 PM							
Oct. 1	Pittsburgh	12:00 PM							
Oct. 8	at Atlanta	12:00 PM							
Oct. 15	New Orleans	12:00 PM							
	BYE								
Oct. 29	at Carolina	12:00 PM							
Nov. 5	Tampa Bay	12:00 PM							
Nov. 12	at Cincinnati	12:00 PM							
Nov. 19	Arizona	12:00 PM							
Nov. 26	Jacksonville	12:00 PM							
Dec. 3	Denver	3:05 PM							
Dec. 10	at N.Y. Jets	12:00 PM							
Dec. 17	at Tennessee	12:00 PM							
Dec. 24	Cleveland	12:00 PM							
Dec. 31	Tennessee	12:00 PM							
TDD		TDD							

TBD at Indianapolis ......TBD \*All times CT; During the Flex Scheduling Windows, the games initially scheduled for Sunday Night Football, Monday Night Football, and Thursday Night Football are tentatively scheduled and subject to change.

Stadium: NRG Stadium Houston, TX 77054 Opened: 2002 Capacity: 71,995

Playing Surface: Artificial Turf

Training Camp:

Houston Methodist Training Center 8799 Kirby Dr Houston, TX 77054

## **CLUB OFFICIALS**

**OWNERSHIP** 

Co-Founder and Senior Chair: Janice S. McNair Chairman and Chief Executive Officer: D. Cal McNair

#### **FOOTBALL OPERATIONS**

General Manager: Nick Caserio Head Coach: DeMeco Ryans Director of Football Technology and Decision Science: Tim Brog Director of Football Administration: Andrew Brown

Head Strength and Conditioning: Mike Eubanks

Director of Football Operations and Team Logistics: Clay Hampton Director of Team Wellness: Ladd Harris Director of Texans Health: Geoff Kaplan Director of Security and Facility

Operations: Brent Naccara Director of Player Care and Sports Medicine: Roland Ramirez Director of Team Development: Dylan Thompson

### **BUSINESS OPERATIONS**

President: Greg Grissom Executive Vice President, Business Affairs and General Counsel: Greg Kondritz Senior Vice President, Chief Financial Officer and Treasurer: Marilan Logan Senior Vice President, Operations and Event Management: Juan Rodriguez Senior Vice President, Ticketing and Event Services: John Schriever Senior Vice President, Marketing and Communications: Doug Vosik Senior Vice President, Business Analytics and Insights: Ben Wang

Vice President, Corporate Development: Jerry Angel Vice President, Texans Luxe: Brian George

Vice President, Human Resources: Anita Martin Vice President, Houston Texans Foundation:

Hannah McNair Vice President and Chief Information

General Manager, Lone Star Sports & Entertainment: David Fletcher

Officer: Jeff Schmitz

#### COACHING HISTORY

(146-201-1)

Records include postseason games									
2002-05	Dom Capers	18-46-0							
2006-13	Gary Kubiak*	63-66-0							
2013	Wade Phillips	0-3-0							
2014-20	Bill O'Brien**	54-52-0							
2020	Romeo Crennel	4-8-0							
2021	David Culley	4-13-0							
2022	Lovie Smith	3-13-1							
2023-	DeMeco Ryans	0-0							
* Released after 13 games in 2013									

\*\* Released after four games in 2020

# PAID ATTENDANCE, 2022

Home 521.980 Away 592.153 Total 1,114,153 Single-game home record, 72,025 (12/1/19) Single-season home record, 574,185 (2021)

#### **2023 DRAFT CHOICES**

ка	Name	Pos	College
1	C.J. Stroud	QB	Ohio State
1	Will Anderson	DE	Alabama
2	Juice Scruggs	C/G	Penn State
3	Nathaniel Dell	WR	Houston
4	Dylan Horton	DE	TCU
5	Henry To'oTo'o	LB	Alabama
6	Jarrett Patterson	C/G	Notre Dame
6	Xavier Hutchinson	WR	Iowa State
7	Brandon Hill	S	Pittsburgh





### **2022 TEAM RECORD**

REGULA	REGULAR SEASON (3-13-1)									
Date	Opponent	Result								
Sept. 11	INDIANAPOLIS (OT)	T 20-20								
Sept. 18	at Denver	L 9-16								
Sept. 25	at Chicago	L 20-23								
Oct. 2	L.A. CHARGERS	L 24-34								
Oct. 9	at Jacksonville	W 13-6								
Oct. 23	at Las Vegas	L 20-38								
Oct. 30	TENNESSEE	L 10-17								
Nov. 3	PHILADELPHIA	L 17-29								
Nov. 13	at N.Y. Giants	L 16-24								
Nov. 20	WASHINGTON	L 10-23								
Nov. 27	at Miami	L 15-30								
Dec. 4	CLEVELAND	L 14-27								
Dec. 11	at Dallas	L 23-27								
Dec. 18	KANSAS CITY (OT)	L 24-30								
Dec. 24	at Tennessee	W 19-14								
Jan. 1	JACKSONVILLE	L 3-31								
Jan. 8	at Indianapolis	W 32-31								

### SCORE BY PERIODS

Team 54 85 78 72 0 — 289 Opponents 88 127 80 119 6 — 420

### **2022 TEAM STATISTICS**

ZUZZ TEAW STA	11131103	
	Team	Opp.
Total First Downs	277	372
Rushing	90	150
Passing	159	196
Penalty	28	26
3rd Down: Made/Att	67/221	86/221
3rd Down Pct.	30.3	38.9
4th Down: Made/Att	13/26	13/21
4th Down Pct.	50.0	61.9
Possession Avg.	28:25	31:35
Total Net Yards	4820	6452
Avg. Per Game	283.5	379.5
Total Plays	1015	1134
Avg. Per Play	4.7	5.7
Net Yards Rushing	1476	2894
Avg. Per Game	86.8	170.2
Total Rushes	398	573
Net Yards Passing	3344	3558
Avg. Per Game	196.7	209.3
Sacked/Yards Lost	38/298	39/217
Gross Yards	3642	3775
Att./Completions	579/352	522/336
Completion Pct.	60.8	64.4
Had Intercepted	19	16
Punts/Average	88/48.1	73/47.4
Net Punting Avg.	88/42.6	73/40.8
Penalties/Yards	88/644	95/773
Fumbles/Ball Lost	22/9	30/11
Touchdowns	29	48
Rushing	7	25
Passing	20	15
Returns	2	8

### 2022 INDIVIDUAL STATISTICS

ZUZZ INDIVIDUAL STATISTICS													
PASSING	Att	Cmp	Yds	Cmp%	Yds/Att	TD	TD%	Int	Int%	LG	Sk/Lost	Rtng	
Mills	479	292	3118	61.0	6.51	17	3.5	15	3.1	58	31/244	78.8	
Allen	78	46	416	59.0	5.33	2	2.6	4	5.1	39	5/41	60.6	
Driskel	20	14	108	70.0	5.40	1	5.0	0	0.0	28t	2/13	99.6	
Burkhead	1	0	0	0.0	0.00	0	0.0	0	0.0		0/0	39.6	
Dorsett	1	0	0	0.0	0.00	0	0.0	0	0.0		0/0	39.6	
Team	579	352	3642	60.8	6.29	20	3.5	19	3.3	58	38/298	76.8	
Opponents	522	336	3775	64.4	7.23	15	2.9	16	3.1	54t	39/217	82.7	

	TD	TD	TD	TD				
SCORING	Tot	Rul	Rec	Rt	PAT	FG	Saf	Pts
Fairbairn	0	0	0	0	24/24	29/31	0	111
Akins	5	0	5	0			0	32
Pierce	5	4	1	0			0	30
Cooks	3	0	3	0			0	18
Burkhead	2	0	1	1			0	12
N.Collins	2	0	2	0			0	12
O.Howard	2	0	2	0			0	12
Mills	2	2	0	0			0	12
Ch.Moore	2	0	2	0			0	12
Quitoriano	2	0	2	0			0	12
Dorsett	1	0	1	0			0	6
Greenard	1	0	0	1			0	6
Ogunbowale	1	1	0	0			0	6
Rodgers	1	0	1	0			0	6
Lopez	0	0	0	0			1	2
Team	29	7	20	2	24/24	29/31	1	289
Opponents	48	25	15	8	44/45	28/32	0	420
2-Pt Conv: A	1 <i>tkir</i>	is. 7	eam	: 1	5. Opp	onent	s 2-2	2.

RUSHING	No.	Yds	Avg	LG	TD
Pierce	220	939	4.3	75t	4
Ogunbowale	42	123	2.9	11	1
Freeman	41	117	2.9	11	0
Mills	32	108	3.4	17t	2
Burkhead	26	80	3.1	9	0
Driskel	20	75	3.8	10	0
Allen	6	13	2.2	5	0
Cooks	2	7	3.5	5	0
Rodgers	2	7	3.5	4	0
Ch. Moore	3	3	1.0	3	0
Stewart	1	3	3.0	3	0
Benjamin	3	1	0.3	4	0
Team	398	1476	3.7	75t	7
Opponents	573	2894	5.1	62t	25

RECEIVING	No.	Yds	Avg	LG	TD
Cooks	57	699	12.3	44	3
Ch.Moore	48	548	11.4	52	2
Akins	37	495	13.4	46	5
N.Collins	37	481	13.0	58	2
Burkhead	37	204	5.5	17	1
Pierce	30	165	5.5	16	1
Dorsett	20	257	12.9	34	1
Ogunbowale	20	104	5.2	23	0
Jordan	14	128	9.1	20	0
Rodgers	12	154	12.8	37	1
O.Howard	10	145		26	2
Quitoriano	7	113	16.1	52	2
Brown	7	72	10.3	30	0
Freeman	6	33	5.5	9	0
Hairston	5	19	3.8	7	0
Schreck	2	6	3.0	6	0
Tyr.Johnson	1	8	8.0	8	0
Camp	1	7	7.0	7	0
Driskel	1	4	4.0	4	0
Team	352	3642	10.3	58	20
Opponents	336	3775	11.2	54t	15

INTERCEPTIONS	No.	Yds	Avg	LG	TD
Pitre	5	57	11.4	29	0
Smith	2	33	16.5	26	0
King	2	30	15.0	29	0
Kirksey	2	18	9.0	18	0
Greenard	1	39	39.0	39t	1
Nelson	1	33	33.0	33	0
C Harris	1	20	20.0	20	0
Hughes	1	14	14.0	14	0
Stingley	1	9	9.0	9	0
Team	16	253	15.8	39t	1
Opponents	19	315	16.6	73t	4

PUNTING	No.	Yds	Avg	Net	ТВ	In20	LG	В
Johnston	88	4229	48.1	42.6	4	37	67	0
Team	88	4229	48.1	42.6	4	37	67	0
Opponents	73	3458	47.4	40.8	6	28	70	0

PUNT RETURNS	SRet	FC	Yds	Avg	LG	TD
King	33	16	309	9.4	31	0
Smith	4	2	53	13.3	26	0
Team	37	18	362	9.8	31	0
Onnonents	45	22	401	8 9	76t	1

KICK RETURNS	No.	Yds	Avg	LG	Iυ
Smith	19	417	21.9	32	0
Ogunbowale	2	46	23.0	25	0
King	1	50	50.0	50	0
Team	22	513	23.3	50	0
Opponents	37	703	19.0	28	0

FIELD					
GOALS	1-19	20-29	30-39	40-49	50+
Fairbairn	0/0	7/7	7/8	9/10	6/6
Team	0/0	7/7	7/8	9/10	6/6
Opponents	0/0	10/10	4/4	8/10	6/8

SACKS	No.
Hughes	9.0
Okoronkwo	
M.Collins	3.5
R.Green	3.5
Cashman	3.0
Kirksey	3.0
Greenard	1.5
Addison	1.0
Hansen	1.0
C.Harris	1.0
Hinish	1.0
Ja.Johnson	1.0
Lopez	1.0
Nelson	1.0
Owens	1.0
Pitre	1.0
Stingley	1.0
Booker	0.5
Team	
O	20.0





#### 2023 COACHING STAFF

DeMeco Rvans, Head Coach

Pro Career: DeMeco Ryans was named the head coach of the Houston Texans on Jan. 31, 2023, becoming the sixth head coach in franchise history. Ryans served as the defensive coordinator for the San Francisco 49ers from 2021-22. Ryans owns six years of NFL experience, all with the 49ers. Ryans was named the 2022 Pro Football Writers of America Assistant Coach of the Year. Rvans helped lead the 49ers to the NFC Championship Game in both 2021 and 2022. He spent the previous three seasons (2018-20) as the team's inside linebackers coach and defensive quality control coach in 2017. As the defensive coordinator, his 2022 defense ranked first in total defense (300.6 yards/game), fewest points allowed (277) and fewest points allowed per game (16.3). San Francisco's defense allowed just 37 red-zone trips, fewest in the league. The 49ers also limited explosive plays, allowing the fewest plays of 10-or-more yards (168), while holding opponents to the fourth-fewest yards per play overall (4.98). Additionally, San Francisco allowed the second-fewest first downs (291) and first-down yards (4.69 yards) on the season. The defense added 20 interceptions, tied for the most in the NFL. Ryans guided a San Francisco defense that forced three-and-outs on 27.3 percent of their opportunities, fourth-highest in the NFL, while registering 44.0 sacks, tied for 10th in the league. In his first season as defensive coordinator in 2021, the 49ers defense allowed 310.0 total yards per game, ranking third in the NFL. San Francisco also surrendered the sixth-fewest passing yards per game (206.5). The 49ers saw eight players record an interception on the season, while forcing 22 fumbles, most in the NFL and most in a single season by the 49ers since 1994. In 2020, Ryans helped the defense rank fifth in total yards allowed per game (359.0) and seventh in rush defense (118.9). The previous year, Ryans helped guide San Francisco's second-ranked defense in total yards allowed per game (281.8), the fewest total yards allowed per game by the team since 1997 (250.8). The 49ers defense also ranked first in the NFL in forced fumbles (21) and sixth in takeaways (27).

Background: Originally selected in the second round (33rd overall) by the Houston Texans in the 2006 NFL Draft, Ryans played for Houston (2006-11) and the Philadelphia Eagles (2012-15). A 2011 Texans team captain for a squad that claimed the franchise's inaugural AFC South title and playoff berth, Ryans holds the Texans record for the most tackles by a rookie (156) and currently sits as the second-leading tackler in franchise history (636). During his 10-year playing career, Ryans was named AP Defensive Rookie of the Year and PFWA Rookie of the Year in 2006, first-team All-Pro in 2007 and was selected to the Pro Bowl in 2007 and 2009. He appeared in 140 career games (139 starts) and registered 970 tackles, 46 passes defensed, 13.5 sacks, seven forced fumbles, 10 fumble recoveries and seven interceptions. Ryans played linebacker at Alabama (2002-05). An All-America selection as a senior, he was also SEC Defensive Player of the Year and earned first-team All-SEC honors in 2005. Ryans also was selected as the 2005 Lott Trophy recipient for his combination of athletic excellence and off-field achievements and earned defensive MVP honors in the 2006 Cotton Bowl.

Personal: Born July 28, 1984, in Bessemer, Ala. He and his wife, Jamila, have one daughter, Xia, and two sons, MJ and Micah.

#### ASSISTANT COACHES

Stephen Adegoke, safeties; born Oct. 18, 1994; Snellville, Ga. Safety San Diego Mesa College 2014-15, Mississippi State 2016-18. No pro playing experience. College coach: Florida 2019-20, Michigan 2021. Pro coach: San Francisco 49ers 2022. Joined Texans in 2023.

Sean Baker, assistant special teams; born Nov. 6, 1988; Youngstown, Ohio. Defensive back Ball State 2008-11. Pro defensive back Tampa Bay Buccaneers 2012, Atlanta Falcons 2013-15, Indianapolis Colts 2015, Cleveland Browns 2016. College coach: Youngstown State 2017-19, LSU 2020. Pro coach: Joined Texans in 2021.

Danny Barrett, running backs: born Dec. 18, 1961; Boynton Beach, Fla. Quarterback Cincinnati 1979-82. Pro quarterback Calgary Stampeders (CFL) 1983-85, 1990-91 and 1996, Toronto Argonauts (CFL) 1985-88, British Columbia Lions (CFL) 1992-93 and 1998, Ottawa Rough Riders (CFL) 1994-95. College coach: Buffalo 2007-09, Central Florida 2011-15 (interim head coach four games 2015). Pro coach: Calgary Stampeders (CFL) 1997, British Columbia Lions (CFL) 1998-99, Saskatchewan Roughriders (CFL) 2000-06 (head coach), Miami Dolphins 2016-17. Joined Texans in 2018.

Ben Bolling, defensive assistant; born Dec. 9, 1992: Raleigh, N.C. Wide receiver Campbell 2012-15. No pro playing experience. College coach: Campbell 2016-20. Pro coach: Joined Texans in 2021

Matt Burke, defensive coordinator; born March 25, 1976; Hudson, Mass. Safety Dartmouth 1995-98. No pro playing experience. College coach: Bridgton 1998-99, Boston College 2000-02, Harvard 2003. Pro coach: Tennessee Titans 2004-08, Detroit Lions 2009-13, Cincinnati Bengals 2014-15, Miami Dolphins 2016-18, Philadelphia Eagles 2019-20, New York Jets 2021, Arizona Cardinals 2022. Joined Texans in 2023.

Jacques Cesaire, defensive line: born Aug. 30, 1980; Gardner, Mass. Defensive lineman Southern Connecticut State 1998-2002. Pro defensive lineman San Diego Chargers 2003-11. College coach: San Diego 2015-19. Pro coach: Buffalo Bills 2020-21. Jolned Texans in 2022.

Shane Day, senior offensive assistant; born Sept. 27, 1974; Manhattan, N.Y. Wide receiver Rhodes College/Kansas State 1994-99. No pro playing experience. High school coach: Auburn Riverside

2001-04. College coach: Michigan 2006, Connecticut 2012-13. Pro coach: San Francisco 49ers 2007-09/19-20, Chicago Bears 2010-11, Washington Redskins 2014-15, Miami Dolphins 2016-18, Los Angeles Chargers 2021-22. Joined Texans in 2023.

Jarrod James, offensive assistant; born Jan. 22, 1993; Goldsboro, N.C. Center North Carolina 2011-13. No pro playing experience. College coach: North Carolina 2014-17, Arkansas State 2018, Michigan State 2021. Pro coach: Los Angeles Wildcats (XFL) 2020. Joined Texans in 2022.

Jerrod Johnson, quarterbacks; born July 27, 1988; Humble, Texas. Quarterback Texas A&M 2006-10. High school coach: St. Thomas 2015-18. Pro coach: Indianapolis Colts 2020-21, Minnesota Vikings 2022. Joined Texans in 2023.

Chris Kiffin, linebackers; born Jan. 19, 1982; Tampa, Fla. Defensive tackle Colorado State 2000-04. No pro playing experience. College coach: Idaho 2005-06, Mississippi 2007 and 2012-16, Nebraska 2008-09, Southern California 2010, Arkansas State 2011, Florida Atlantic 2017, Pro coach: San Francisco 49ers 2018-19, Cleveland Browns 2002-22. Joined Texans in 2023.

Bill Lazor, senior offensive assistant; born June 14, 1972; Scranton, Pa. Quarterback Cornell 1991-93. No pro playing experience. College coach: Cornell 1994-2000, Buffalo 2001-02, Virginia 2010-12. Pro coach: Atlanta Falcons 2003, Washington Redskins 2004-07, Seattle Seahawks 2008-09, Philadelphia Eagles 2013, Miami Dolphins 2014-15, Cincinnati Bengals 2016-18, Chicago Bears 2020-21. Joined Texans in 2023.

Ben McDaniels, wide receivers/pass game coordinator; born June 6, 1980; Canton, Ohio. Quarterback Kent State 1999-2001. No pro playing experience. College coach: Minnesota 2004-05, Rutgers 2014-15, Michigan 2018-20. Pro coach: Denver Broncos 2009-10, Tampa Bay Buccaneers 2012-13, Chicago Bears 2016-17. Joined Texans in 2021.

DeNarius McGhee, offensive assistant; born June 12, 1991; McComb, Miss. Quarterback Montana State 2010-13. Pro quarterback Saskatchewan Roughriders (CFL) 2014. College coach: Florida Atlantic 2014, North Carolina State 2015-16, Montana State 2017-19. Pro coach: Joined Texans in 2020.

Ryan Milus, defensive assistant; born Sept. 19, 1990; Tacoma, Wash. No college or pro playing experience. High school coach: Hamilton 2016. College coach: Weber State 2017-18. Pro coach: Los Angeles Chargers 2020, Las Vegas Raiders 2021. Joined Texans in 2023.

Jake Moreland, tight ends; born Jan. 18, 1977; Milwaukee, Wis. Tight end Western Michigan 1996-



99. Pro tight end New York Jets 2000, Cleveland Browns 2001. College coach: Elmhurst 2003. St. Joseph's 2004, Western Michigan 2005-11 and 2017-20, Air Force 2012-14 and 2016, Syracuse 2015. Pro coach: New York Jets 2021, Denver Broncos 2022. Joined Texans in 2023.

Jake Olson, assistant to the coaches; born Aug. 16, 1993; Morris, III. No college or pro playing experience. College coach: Yale 2016-18, Kent State 2019-22. Pro coach: Joined Texans in 2023.

Cole Popovich, assistant offensive line; born Feb. 15, 1985; Oakhurst, Calif. Offensive line Fresno State 2004-07. No pro playing experience. High school coach: Franklin 2021. College coach: Los Angeles Valley 2011, Fresno State 2012, Utah State 2013, Minot State 2014-15, Troy 2022. Pro coach: New England Patriots 2015-20. Joined Texans in

Frank Ross, special teams coordinator; born July 24, 1987; Youngstown, Ohio. Wide receiver John Carroll 2007-10. No pro playing experience. College coach: John Carroll 2013-14. Pro coach: Indianapolis Colts 2018-20. Joined Texans in 2021.

Bobby Slowik, offensive coordinator; born June 9, 1987: Green Bay, Wis, Wide receiver Michigan Tech 2006-08. No pro playing experience. Pro coach: Washington Redskins 2011-13. San Francisco 49ers 2017-22. Joined Texans in 2023.

Chris Strausser, offensive line: born Dec. 4, 1963: Cleveland, Ohio. No college or pro playing experience. College coach: Menlo 1989. Oregon State 1990-91, Sonoma State 1992, Portland State 1993-94 and 2000, San Jose State 1995-96, Foothill 1997-99, Boise State 2001-05 and 2007-13, Washington 2014-16. Pro coach: Denver Broncos 2017-18, Indianapolis Colts 2019-22. Joined Texans in 2023.

Cory Undlin, defensive passing game coordinator; born June 29, 1971; Sauk Centre, Minn. Defensive back California Lutheran 1990-94. No pro playing career. College coach: California Lutheran 1998-2002, Fresno State 2003. Pro coach: New England Patriots 2004. Cleveland Browns 2005-08. Jacksonville Jaguars 2009-11, Philadelphia Eagles 2015-19, Detroit Lions 2020, San Francisco 49ers 2021-22. Joined Texans in 2023.

Dino Vasso, cornerbacks; born Nov. 8, 1987; Philadelphia, Pa. Defensive back New Hampshire 2006-10. No pro playing experience. College coach: Temple 2011, Missouri 2012. Pro coach: Kansas City Chiefs 2013-15, Philadelphia Eagles 2016-20. Joined Texans in 2021.

Leander Wallace, offensive quality control; born May 10, 1991; Tuscumbia, Ala. Attended North Alabama. No college or pro playing experience. High school coach: Halton High School 2015-16, Deshler High School 2017, Hewitt-Trussville High School 2018. No college coaching experience. Pro coach: Joined Texans in 2023.

Rod Wright, assistant offensive line; born July 31, 1984: Houston, Texas, Defensive lineman Texas 2002-05. Pro defensive lineman Miami Dolphins, Saskatchewan Roughriders (CFL), Dallas Vigilantes (AFL). College coach: Texas 2011-13, Sam Houston State 2014-17, East Carolina 2018, Texas-San Antonio 2019-21. Miami (Fla.) 2022. Pro coach: Joined Texans in 2023

#### **RECORD HOLDERS**

INDIVIDUAL	RECORDS-	-CAREER

Rushing (Yds.)	Arian Foster, 2009-15 6,472
Passing (Yds.)	Matt Schaub, 2007-13
Passing (TDs)	Matt Schaub, 2007-13
Receiving (No.)	Andre Johnson, 2003-14 1,012
Receiving (Yds.)	Andre Johnson, 2003-14
Interceptions	Johnathan Joseph, 2011-19
Punting (Avg.)	Shane Lechler, 2013-17
Punt Return (Avg.)	Jacoby Jones, 2007-11
Kickoff Return (Avg.	) Jerome Mathis, 2005-07
Field Goals	Kris Brown, 2002-09
Touchdowns (Tot.)	Arian Foster, 2009-15
Points	Kris Brown, 2002-09
*Sacks	J.J. Watt, 2011-20

### INDIVIDUAL RECORDS—SINGLE SEASON

Rushing (Yds.)	Arian Foster, 2010	1,616
Passing (Yds.)	Deshaun Watson, 2020	4,823
Passing (TDs)	Deshaun Watson, 2020	
Receiving (No.)	Andre Johnson, 2008	
	DeAndre Hopkins, 2018	
Receiving (Yds.)	Andre Johnson, 2012	1,598
Interceptions	Marcus Coleman, 2003	7
Punting (Avg.)	Shane Lechler, 2017	49.0
Punt Return (Avg.)	Keshawn Martin, 2012	12.1
Kickoff Return (Avg.)	André Davis, 2007	30.3
Field Goals	Ka'imi Fairbairn, 2018	37
Touchdowns (Tot.)	Arian Foster, 2010	18
Points	Ka'imi Fairbairn, 2018	150
*Sacks	J.J. Watt, 2012, 2014	20.5

### INDIVIDUAL RECORDS—SINGLE GAME

INDIVIDO/IL ILLOOILD	O ONTOLL OF WIL
Rushing (Yds.)	Arian Foster, 9-12-10
Passing (Yds.)	Matt Schaub, 11-18-12
Passing (TDs)	Ryan Fitzpatrick, 11-30-14 6
Receiving (No.)	Andre Johnson, 11-18-12 (OT)
	Will Fuller V, 10-6-19
Receiving (Yds.)	Andre Johnson, 11-18-12 (OT) 273
Interceptions	Glover Quin, 11-28-10
Field Goals	Randy Bullock, 12-21-14
Touchdowns (Tot.)	Ryan Moats, 11-1-09
	Arian Foster, 9-12-10, 10-23-11, 10-26-14 3
	Andre Johnson, 11-3-13
	Ben Tate, 12-1-13
	DeAndre Hopkins, 10-8-173
	Will Fuller V, 10-6-19
Points	Randy Bullock, 12-21-14
*Sacks	Connor Barwin, 11-27-11 4.0

\*Sacks became an official statistic in 1982





No.   Name	202	23 VETERAN I	ROS	ΓER							
25	No	Name	Pos	Ht	\/\/t	Rirthdate		College	Hometown		
14         Bachman, Alex         NR         6.0         190 Sey17996         2 Wake Forest         Westbake Village, Calif.         FA-22         0.0           56         Booker Mr, Thomas         DT         6.3         301 11/11/1999         2 Stanford         Elicott City, Md         DE-32         10/1           85         Brown, Noah         WR         6.2         215 1/6/1996         7 Ohlo State         Flanders, N.J.         UFA(Da)-23         16/13           96         Collins, Milek         DT         6.2         310 4/8/1995         5 Chinnani         Beden Praine, Mim.         TONY).22         16/13           90         Coursett, Byron         DF         6.3         300 5/25/1996         5 Maryland         Scffner, Fla.         FA-23         117/0*           90         Courset, Byron         DF         6.3         2018         Natural Alley         Scffner, Fla.         FA-23         17/0*           91         Courset, Byron         DF         6.3         1818         Maryland         Scffner, Fla.         FA-22         17/0*           92         Green, Kerryon         Scf         8.3         17/19997         S Wiscosins         Curtico, Ohlo         UFA/190-2/23         17/0           93         Fle	l										
47         Bock Andrew         Bocker Namew         Bocker Name         Bocker Name         UFAD@Ps/33         31.41           26         Booken Mike         BR         51 0 265 7819995         5 Clanicanal         Maccleriny, Fila         UFAD@ps/23         90           53         Cashman, Blake         LB         61 237 5101996         5 Minnesota         Eden Praire, Minn         TONY.) 22         1617           60         Collins, Micke         DT         63 30 (87)1999         5 Minnesota         Eden Praire, Minn         TONY.) 22         1617           70         Coulins, Nation         DT         63 300 (520)1999         3 Michigan         Brimingham, Aa         D3b-21         1007           70         Coulins, Nation         T         65 321 3121999         2 LSU         Manou, La         Da-22         50           8         Partica, Sobiol         CB         531 931996         2 LSU         Manou, La         Da-22         50           8         Fartica, Sobiol         CB         50 32 37 9319199         2 Minsour         Cuttice, Ohio         UHAQMay 23         30           8         Fartica, Sobiol         CB         50 37 9319199         2 Minsour         Memphis         Covingfort, Ga.         FA-2         16	l	,									
56	l								•		
28 Bonon, Milko         RB         510 205 / 180/1995         5 Chicinal         Maccleanty, Fila         UFA(Depl-23 of 190)         90           55 Grown, Noah         VR         62 22 15 / 16/1996         5 Minesota         Eden Prairle, Milm.         TMP(J)22 1 16/1           56 Collins, Milco         VR         64 215 3/19/1999         3 Michigan         Birmingham, Aa         D3b-21 10/7           60 Coulins, Nico         VR         64 215 3/19/1999         3 Michigan         Birmingham, Aa         D3b-21 10/7           76 Decluts, Austin         T         6-5 321 3/19/1999         2 LSU         Mannou, La         D6-22 50           15 Farbairn, Karlmi         K         6-0 183 1/29/1994         8 UCLA         Kallau, Hawaii         FA-6         17/0           16 Gilfills, Shapping         6-5 0 207 9/19/1997         2 Memphis         Covingion, Ga         FA-22 50         100           17 Gilfills, Shapping         6-6 0 207 9/19/1997         2 Memphis         Covingion, Ga         FA-22 10         100           20 Green, Kerney         6-6 233 3/15/2001         2 Teast AMA         Humble, Teas         D1-22 11/1         117           21 Harston, Tixia         B         5-1 225 11/19/1997         2 Learne AMA         Humble, Teas         D1-22 11/1         10											
53 Cashman, Blake   18 6-1 237 5/101996   5 Minnesota   Eden Prairie, Minn.   17(Y)-22   16/15	22		RB	5-10	205			Cincinnati	,		
10   Collins, Nallack   DT 6.2   310 48/1995   8   Nebraska   Karnasa Cilly, Mo.   UFA(U), 21   15/15	85	Brown, Noah	WR	6-2	215	1/6/1996	7	Ohio State	Flanders, N.J.	UFA(Dal)-23	16/13
12   Collins, Nico   WR 64   215 3/19/1999   3 Michigan   Birmingham, Ala.   D3b.21   1077	53	Cashman, Blake	LB	6-1	237	5/10/1996	5	Minnesota	Eden Prairie, Minn.	T(NYJ)-22	16/1
90   Cowart, Byron   DT   6-3   300   5/001996   5   Maryland   Seffrace, Fia.   Fa.2   1707   6   1706   1706   1706   1707	96	Collins, Maliek	DT		310	4/8/1995	8	Nebraska	Kansas City, Mo.	UFA(LV)-21	15/15
76         Declusius, Áuslin         T         65         32         32/19/1996         2         LISU Momou         Mamou         La         D6-22         5 170           15         Fairbairs, Karimi         K         6-0         183         12/91/994         8         UCLA         Kallus, Hawaii         FA-16         17/0           36         Frains, Cool         CB         5-1         193         94/19/99         2         Memphis         Corlar, Green         5-7         5-7           50         Green, Keryon         G         4-0         233         315/2001         2         Texas AM         Humble, Texas         D15-22         15/0           50         Green, Kengull         CB         6-1         28         325/51997         7         Central Michigan         Hilram, Ga         D3-20         84           44         Hariston, Troy         FB         5-11         258         15/19/998         2         Hillam, Ga         D3-20         20           48         Hariston, Jake         LB         6-1         226         11/6/2001         A Batham         Batham         Batham         Batham         Batham         Batham         Batham         Batham         Batham	l								9 '		
18								,			
15 Fairbairn, Karlmi         K         6.0         13 1 329/1994         8         UCLA         Kallus, Hawaii         FA-16         17/0           38 Francis, Cobi         CB         CRO         967.99         2         Memphis         Covinging.         FA-16         17/0           59 Green, Gernord         6         4.323 3152001         2         Texas AM         Hurble, Texas         D15-22         15/1           50 Green, Gernord         6         3.26 3 525/1907         7         Central Michigan         Hilam, Ca         D3-20         84           64 Griffin, Shaquill         B         61 28 5 128/1998         2         Central Michigan         Hilam, Ca         D3-20         84           84 Haris, Christian         B         61 225 6 17/62001         2         Allabama         Bloth Rough, M.Y         FA-22         165           74 Heck, Charlie         1.6 6.1         26 17/162001         2         Allabama         Burlan, M.Y         FA-21         30           75 Hewitt, Neville         1.8 6.1         22 6 17/162001         4         Nutri Carolina         Krisas, Clymbro, Davis, Ga         FA-21         30           76 Heck, Charlie         1.6 6.2         234 446/1993         8         Marshall         Coryees, Ga<	l										
38 Flancis, Cobi         C8 5-11 193 9/6/1998 2 Memphis         Covingtion, Ga         FA-22         530°           59 Green, Kenyon         G         6-4         323 3/15/2001 2 Flasa AAM         Humble, Texas         D1b-22         15/14           50 Green, Lenyon         G         6-4         323 3/15/2001 2 Flasa AAM         Humble, Texas         D1b-22         15/14           16 Griffin, Shaqull         CB         6-3         263 5/5/5/1997 4 Florida         Hiram, Ca         B.3         B.3           34 Harsen, Jake         LB         6-1         253 5/19/1998 2 Central Michigan         Birmingham, Mach         FA-22         11/2           48 Harris, Christian         LB         6-1         225 1/16/2001 5 Alabama         Balon Rouge, La         D3-22         11/2           47 Hewitt, Menlle         LB         6-1         225 1/16/2001 5 Alabama         Baldon Rouge, La         D3-22         11/2           37 Hewitt, Menlle         LB         6-1         221 4/16/1993 4 North-Carlain         Korch Carlain         Korch Carlain         Korch Carlain         Korch Carlain         Alabama         Carchain Michigan         Karasa Clly, Mo         D4-22         17/3           37 Howitt, Menlle         LB         6-1         221         21/2 4/19/93 2 Alabama         Rorth-Carlain<	l										
18   Gliespie, Pyree   S   60   207   98/1997   2   Missourf   Ceale, Fla.   W. (Lap. 23   33/1)											
Fig.   Green, Kenyon	l								•		
Figure   Company   Compa	l										
16   Griffin, Shaquill		,									
14 Hairston, Tröy	l										
45         Hansen, Jaké         LB         6-1         225         61/19/1998         2         Illinois         Tarpon Springs, Fla.         FA-22         11/2           48         Harris, Chernone         DE         6-4         272         12/10/2019         4         Buffalon, N.Y.         FA-21         30           67         Hevitt, Neville         B         6-2         234         46/19/93         8         Marshall         Conyers, Ga.         FA-23         14/0           39         Hollman, Kurl         DT         6-2         230         42/19/93         8         Marshall         Conyers, Ga.         FA-23         14/0           31         Hollman, Kardar         R6         0-1         96         16-0         19         Pill 19/19/94         3         Toledo         Burlington, N.J.         FA-22         15/3           31         Hollman, Kardar         R6         0-1         9.5         11         10         Marchage, Lerry         Ce         2-2         248         13/19/89         1         10         Marchage, Lerry         Ce         2-2         248         11/11/20         1         Marchage, Lerry         Ce         2-2         24         11/11/20         1	l										
Harris, Christian   LB 6-1 226 11/62/201   2 Alabama   Bafon Rouge, La   D3-22   12/11	l	,									
94 Harris, Demone         DE         64         212         12/20/1999         4         Buffalo         Buffalo         N. F.A-21         30           67 Heck, Charlie         T. 68         311         11/20/1999         4         North Carolina         Kansas Citly, Mo.         D4a-20         17/3           93 Hinkish, Kutr         DT         6-2         203         4/2/1999         2         Notre Dame         Plitsburgh, Pa.         FA-23         14/0           71 Howard, Tytus         T         6-5         225         5/2/3/1988         1         TCU         Sugar Land, Texas         D1-19         17/17           75 Hughes, Jerry         DE         2-2         25         2/3/1988         1         TCU         Sugar Land, Texas         FA-22         17/16           11 Johnston, Cameron         P         5-11         4         2/24/1992         6         6hio State         Geelong, Australia         FA-21         17/0           18         Kriksey, Christian         LB         6-2         235         8/3/1999         1         Houssine (Fap.)         Las Vegas, New         D5-2         1         17/10           18         Kriksey, Christian         LB         6-2         235         8/3/11993	l										
67         Heck, Charlie         T         6.8         311         11/20/1993         4         North Carolina         Kansas City, Mo.         D4a-20         11/30           97         Hevitt, Neville         LB         6.2         234         4/6/1993         8         Marshall         Conyers, Ga.         FA-23         14/0           93         Hirish, Kurt         DT         6-2         300         4/27/1999         2         Note Dame         Pittsburgh, Pa.         FA-22         15/3           30         Hollman, Ka'dar         CB         6-5         325         5/23/1995         5         Alabama State         Morroeville, Ala.         D1-19         17/17           55         Hughes, Jerry         DE         6-2         284         8/13/1988         14         TCU         Sugar Land, Texas         FA-22         17/16           9         Jordan, Brevin         TE         6-3         25         7/16/2000         3         Milami (Fa.)         Las Vegas, Nev         D5a-21         11/3           14         Kiling, II, Desmond         CB         5-1         20         21/11/1994         1         Iowa         Beroti, Mich.         UFA(Eq.)-23         17/16           4         Kirk	l										
Facility   Facility	l										
Binish, Kurt	l								,		
Norman, Kardar	l								*		
Howard, Tytus											
Face	l						5	Alabama State			
11	55	,	DE	6-2			14	TCU	Sugar Land, Texas	FA-22	17/16
18         Keenum, Case         OB         61         215         2/17/1988         11         Howston         Brownwood, Texas         UFA(Buf)-23         20           0         King II, Desmond         CB         5-10         201         12/14/1994         7         Iowa         Defroit, Mich.         UFA(Ten)-21         17/17           4         Little, Greg         T         6-5         322         11/14/1997         4         Missssippi         Allen, Texas         FA-23         17/17/17           4         Little, Greg         T         6-5         322         11/14/1997         4         Misssissippi         Allen, Texas         FA-23         11/17/14           54         Martin, Jacob         DE         6-2         242         12/11/1995         6         Temple         Katy, Texas         FA-23         13/0°           54         Martin, Jacob         DE         6-2         242         12/11/1995         6         Temple         Katy, Texas         FA-23         13/0°           54         Lisason, Shaq         G         6-13         30         8/28/1998         3         Statord         Dulth, Ga.         D3a-21         15/15           79         Morrissey, Jimmy	11	Johnston, Cameron	Р	5-11	194	2/24/1992	6	Ohio State		FA-21	17/0
No.         No.         No.         Detroit, Mich.         UFA(Ten)-21         17/13           58         Kirksey, Christlan         LB         6-2         235         8/31/1992         10         lowa         St. Louis, Mo.         FA-21         17/17           4         Little, Greg         T         6-5         322         11/41/1997         4         Mississippi         Allen, Texas         FA-23         117/7*           42         Littleton, Cory         DB         6-3         228         11/18/1997         3         Ar/zona         Tempe, Ariz.         D6-21         17/17           54         Martin, Jacob         DE         6-2         24         12/11/1995         6         Tempe, Ariz.         D6-21         13/10           10         Mills, Davis         OB         6-4         225         10/21/1998         3         Stanford         Duluth, Ga.         D3-21         15/15           10         Mills, Davis         C         6-3         303         6/9/1998         3         Pittsburgh         Hultingdon Valley, Pa.         FA-21         8/0           21         Nelson, Steven         CB         5-11         194         1/22/1993         9 Orgeon State         Warner Robins	9	Jordan, Brevin	TE	6-3	245	7/16/2000	3	Miami (Fla.)	Las Vegas, Nev.	D5a-21	11/3
88         Kirksey, Christlan         LB         6-2         235         8/31/1992         10         lowa         St. Louis, Mo.         FA-21         17/74           74         Little, Greg         T         6-5         322         11/14/1997         4         Mississippi         Allen, Texas         FA-23         17/7*           42         Littletion, Cory         LB         6-3         228         11/18/1997         3         Arizona         Tempe, Ariz         D6-21         17/14           54         Martin, Jacob         DE         6-2         122         11/1998         6         Temple         Katy, Texas         FA-23         13/0*           10         Mills, Davis         OB         6-4         225         10/21/1998         3         Stanford         Duluth, Ga         D3a-21         15/15           79         Morrissey, Jimmy         C         6-3         303         6/9/1998         3         Pittsburgh         Hunfingdon Valley, Pa.         FA-21         8/0           21         Nelson, Steven         CB         5-11         194         1/22/1993         9         Oregon State         Warner Robins, Ga         UFA(Ph)-22         15/15           31         Ogunbowale, Da	18	Keenum, Case	QB	6-1	215	2/17/1988	11	Houston	Brownwood, Texas	UFA(Buf)-23	2/0
74         Little, Greg         T         6-5         322         11/11/1971         4         Mississippi         Allen, Texas         FA-23         17/7*           42         Littleton, Cory         LB         6-3         228         11/18/1993         8         Washington         Spring Valley, Calif.         UFA(Car)-23         15/7           91         Lopez, Roy         DT         6-2         318         8/7/1979         3         Arizona         Tempe, Ariz.         D6-21         11/11/14           54         Martin, Jacob         DE         6-2         242         12/11/1995         6         Temple         Katy, Texas         FA-23         13/0°           69 F. Mason, Shaq         G         6-1         310         8/28/1993         9         Georgia Tech         Columbia, Tenn.         T(TB)-23         17/17*           79         Morrissey, Jimmy         C         6-3         303         6/9/1998         3         Pittsburgh         Hunlingdon Valley, Pa.         FA-21         8/0           21         Nelson, Steven         C6         5-1         119         1/21/1994         8         Minnesota         Milwaukee, Wis.         FA-21         1/17/19           4         Pherryman, Denz	0	King II, Desmond	CB	5-10	200	12/14/1994	. 7	Iowa	Detroit, Mich.	UFA(Ten)-21	17/13
42         Littleton, Cory         LB         6-3         228         11/18/1993         8         Washington         Spring Valley, Calif.         UFA(Car)-23         15/7           91         Lopez, Roy         DT         6-2         318         Min/1997         3         Arizona         Tempe, Ariz.         D6-21         17/14           54         Martin, Jacob         DE         6-2         242         12/11/1995         5         Temple         Kaky, Texas         FA-23         13/0°           69 I- Mason, Shaq         G         6-1         310         8/28/1993         9         Georgia Tech         Columbia, Tenn.         T(TB)-23         17/17*           10         Mills, Davis         OB         6-4         225         10/21/1998         3         Shittsburgh         Huntingdon Valley, Pa.         FA-21         18/0           23         Murray, Eric         S         5-11         199         17/1994         8         Minnesota         Miliwaukee, Wis.         UFA(Cle)-20         17/0           21         Nelson, Steven         CB         5-11         194         1/22/1993         9         Oregon State         Warner Robins, Ga.         UFA(UPh)-22         15/15           33	l										
91         Lopez, Roy         DT         6-2         318         8/7/1997         3         Arizona         Tempe, Ariz.         D6-21         17/14           54         Martin, Jacob         DE         6-2         242         12/11/1995         6         Temple         Kaly, Texas         FA-23         13/0°           69         I- Mason, Shaq         G         6-1         310         8/28/1993         9         Georgia Tech         Columbia, Tenn.         TT(TB)-23         17/17*           79         Morrissey, Jimmy         C         6-3         303         6/91998         3         Pittsburgh         Huntingdon Valley, Pa.         FA-21         8/0           21         Nelson, Steven         CB         5-11         194         1/22/1993         9         Oregon State         Warner Robins, Ga.         UFA(Ph)-22         15/15           33         Ogunbowale, Dare         RB         5-11         240         1/21/1994         5         Wisconsin         Milwaukee, Wis.         FA-22         17/4           4         Phillips, Darius         CB         5-9         190         6/26/1995         5         Western Michigan         Detroit, Mich.         FA-23         9/0*           31	l										
54         Martin, Ja´cob         DE         6.2         242         12/11/1995         6         Temple         Katy, Texas         FA-23         13/0'           69 I- Mason, Shaq         G         6-1         310         Ryal/1998         3         Period         Columbia, Tenn.         T(T(B)-23         17/17'           10         Mills, Davis         QB         6-4         225         10/21/1998         3         Stanford         Duluth, Ga.         D3a-21         15/15           79         Morrissey, Jimmy         C         6-3         303         6/9/1998         3         Pittsburgh         Huntingdon Valley, Pa.         FA-21         8/0           21         Nelson, Steven         CB         5-11         199         1/7/1994         8         Minnesota         Milwaukee, Wis.         LPA-21         15/15           33         Ogunbowale, Dare         RB         5-11         190         12/19/93         9         Orgon State         Warner Robins, Ga.         UFA(Ph)-22         15/15           4         Periyman, Denzel         LB         5-11         240         12/2/1993         9         Milwaukee, Wis.         FA-22         17/16           4         Pitter         Dare								•			
69 t- Mason, Shaq         G         6-1         310         8/28/1993         9         Georgia Tech         Columbia, Tenn.         T(TB)-23         17/17*           10         Mills, Davis         08         6-4         225         10/21/1998         3         Stanford         Duluth, Ga.         D3a-21         15/15           79         Morrissey, Jimmy         C         6-3         303         6/9/1998         3         Pittsburgh         Huntingdon Valley, Pa.         FA-21         8/0           23         Murray, Eric         S         5-11         194         1/22/1993         9         Oregon State         Milwaukee, Wis.         UFA(Cle)-20         17/0           21         Nelson, Steven         CB         5-11         194         1/22/1993         9         Oregon State         Warner Robins, Ga.         UFA(Phi)-22         15/15           33         Ogunbowale, Dare         RB         5-11         29         1/21/1992         9         Miami (Fla.)         Coral Gables, Fla.         UFA(LV)-23         12/11           4         Petrognan, Denzel         LB         5-11         29         6/26/1995         5         Western Michigan         Detroit, Mich.         FA-22         17/14 <t< td=""><td>l</td><td></td><td></td><td></td><td></td><td></td><td></td><td></td><td>!</td><td></td><td></td></t<>	l								!		
Mills, Davis   QB   6-4   225   10/21/1998   3   Stanford   Duluth, Ga.   D3a-21   15/15   179   Morrissey, Jimmy   C   6-3   303   6/9/1998   3   Pittsburgh   Huntingdon Valley, Pa.   FA-21   8/0   RA-21   RA-21   RA-21   RA-21   RA-21   RA-21   RA-21   RA-22   RA-22											
79         Morrissey, Jimmy         C         6-3         303         6/9/1998         3         Pittsburgh         Huntingdon Valley, Pa.         FA-21         8/0           23         Murray, Eric         S         5-11         199         1/7/1994         8         Minnesota         Milwaukee, Wis.         UFA(Cle)-20         17/0           21         Nelson, Steven         CB         5-11         194         1/22/1993         9         Orgon State         Warner Robins, Ga.         UFA(Ph)-22         15/15           33         Ogunbowale, Dare         RB         5-11         205         5/4/1994         5         Wisconsin         Milwaukee, Wis.         FA-22         17/4           6         Perryman, Denzel         LB         5-11         20         12/5/1992         9         Miami (Fla.)         Coral Gables, Fla.         UFA(LV)-23         12/11           44         Phillips, Darius         CB         5-9         190         6/26/1995         5         Western Michigan         Detroit, Mich.         FA-22         17/14           44         Pleice, Dameon         RB         5-10         218         2/19/2000         2         Florida         Bainbridge, Ga.         D4-22         13/13											
23         Murray, Eric         S         5-11         199         1/7/1994         8         Minnesota         Milwaukee, Wis.         UFA(Cle)-20         17/0           21         Nelson, Steven         CB         5-11         194         1/22/1993         9         Oregon State         Warner Robins, Ga.         UFA(Phi)-22         15/15           33         Ogunbowale, Dare         RB         5-11         205         5/4/1994         5         Wisconsin         Milwaukee, Wis.         FA-22         17/4           6         Perryman, Denzel         B         5-11         240         12/5/1992         9         Miami (Fla.)         Coral Gables, Fla.         UFA(LV)-23         12/11           44         Phillips, Darius         CB         5-9         190         6/26/1995         5         Western Michigan         Detroit, Mich.         FA-23         9/0*           31         Piterc, Jamenon         RB         5-10         218         2/19/2000         2         Florida         Bainbridge, Ga.         D4-22         13/13           31         Pitre, Jalen         S         5-11         198         6/3/1999         2         Baylor         Stafford, Texas         D2-2-2         17/17 <t< td=""><td></td><td></td><td></td><td></td><td></td><td></td><td></td><td></td><td></td><td></td><td></td></t<>											
Nelson, Steven	l .										
33         Ogunbowale, Dare         RB         5-11         205         5/4/1994         5         Wisconsin         Milwaukee, Wis.         FA-22         17/4           6         Perryman, Denzel         LB         5-11         240         12/5/1992         9         Miami (Fla.)         Coral Gables, Fla.         UFA(LV)-23         12/11           44         Phillips, Darius         CB         5-9         190         6/26/1995         5         Western Michigan         Detroit, Mich.         FA-23         9/0*           31         Pierce, Dameon         RB         5-10         218         2/19/2000         2         Florida         Bainbridge, Ga.         D4a-22         13/13           5         Pitre, Jalen         S         5-11         198         6/31999         2         Baylor         Stafford, Texas         D2a-22         17/17           54         Quessenberry, Scott         C         6-3         310         3/23/1995         6         UCLA         La Costa, Calif.         UFA(LAC)-22         16/16           84         Quitoriano, Feadan         TE         6-6         258         3/15/2000         2         Oregon State         Salem, Ore.         D5-22         9/6           88		,									
6         Perryman, Denzel         LB         5-11         240         12/5/1992         9         Miami (Fla.)         Coral Gables, Fla.         UFA(LV)-23         12/11           44         Phillips, Darius         CB         5-9         190         6/26/1995         5         Western Michigan         Detroit, Mich.         FA-23         9/0*           31         Pierce, Dameon         RB         5-10         218         2/19/2000         2         Florida         Bainbridge, Ga.         D4-22         13/13           5         Pitre, Jalen         S         5-11         198         6/3/1999         2         Baylor         Stafford, Texas         D2a-22         17/17           54         Quessenberry, Scott         C         6-3         310         3/23/1995         6         UCLA         La Costa, Calif.         UFA(LAC)-22         16/16           84         Quitoriano, Teagan         TE         6-6         258         3/15/2000         2         Oregon State         Salem, Ore.         D5b-22         9/6           98         Rankins, Sheldon         DT         6-3         305         11/2/1994         8         Louisville         Covington, Ga.         UFA(NYJ)-23         15/15 <td< td=""><td>l</td><td></td><td></td><td></td><td></td><td></td><td></td><td>•</td><td></td><td></td><td></td></td<>	l							•			
44         Phillips, Darius         CB         5-9         190         6/26/1995         5         Western Michigan         Detroit, Mich.         FA-23         9/0*           31         Pierce, Dameon         RB         5-10         218         2/19/2000         2         Florida         Bainbridge, Ga.         D4a-22         13/13           5         Pitre, Jalen         S         5-11         198         6/3/1999         2         Baylor         Stafford, Texas         D2a-22         17/17           54         Quessenberry, Scott         C         6-3         310         3/23/1995         6         UCLA         La Costa, Calif.         UFA(LAC)-22         16/16           84         Quitoriano, Teagan         TE         6-6         258         3/15/2000         2         Oregon State         Salem, Ore.         D5b-22         9/6           98         Rankins, Sheldon         DT         6-3         305         4/2/1994         8         Louisville         Covington, Ga.         UFA(NYJ)-23         15/15           97         Ridgeway, Hassan         DT         6-3         305         5/19/1994         8         Tous State         Kinston, N.C.         UFA(SF)-23         12/7           95	l	•									
Pierce, Dameon   RB   5-10   218   2/19/2000   2   Florida   Bainbridge, Ga.   D4a-22   13/13   5   Pitre, Jalen   S   5-11   198   6/3/1999   2   Baylor   Stafford, Texas   D2a-22   17/17   54   Quessenberry, Scott   C   6-3   310   3/23/1995   6   UCLA   La Costa, Calif.   UFA(LAC)-22   16/16   16	l						5				
5 Pitre, Jalen         S         5-11 P8 (3/1999)         2 Baylor         Stafford, Texas         D2a-22         17/17           54 Quessenberry, Scott         C         6-3 310 3/23/1995         6 UCLA         La Costa, Calif.         UFA(LAC)-22         16/16           44 Quitoriano, Teagan         TE         6-6 258 3/15/2000         2 Oregon State         Salem, Ore.         D5b-22         9/6           98 Rankins, Sheldon         DT         6-3 305 4/2/1994         8 Louisville         Covington, Ga.         UFA(NY)-23 15/15           97 Ridgeway, Hassan         DT         6-3 305 11/2/1994         8 Texas         Mansfield, Texas         UFA(SF)-23 12/7           95 Rivers, Derek         DE         6-5 250 5/9/1994         6 Youngstown State         Kinston, N.C.         UFA(LAR)-21 0/0           3 Rodgers, Amari         WR         5-9 212 9/23/1999         3 Clemson         Knoxville, Tenn.         W(GB)-22 16/2           37 Ross, D'Angelo         CB         5-9 190 10/29/1996         2 New Mexico         La Puente, Calif.         FA-22 0/0           86 Schreck, Mason         TE         6-5 252 11/4/1993         5 Buffalo         Medina, Ohio         FA-23 3/1           81 Singletary, Devin         TE         6-5 244 7/11/11/1996         6 Stanford         South Jordan, Utah	l										
84         Quitoriano, Teagan         TE         6-6         258         3/15/2000         2         Oregon State         Salem, Ore.         D5b-22         9/6           98         Rankins, Sheldon         DT         6-3         305         4/2/1994         8         Louisville         Covington, Ga.         UFA(NY.)-23         15/15           97         Ridgeway, Hassan         DT         6-3         305         11/2/1994         8         Texas         Mansfield, Texas         UFA(SP-23         12/7           96         Rivers, Derek         DE         6-5         250         5/9/1994         6         Youngstown State         Kinston, N.C.         UFA(LAR)-21         0/0           3         Rodgers, Amari         WR         5-9         212         9/23/1999         3         Clemson         Knoxville, Tenn.         W(GB)-22         16/2           37         Ross, D'Angelo         CB         5-9         190         10/29/1996         2         New Mexico         La Puente, Calif.         FA-22         0/0           86         Schreck, Mason         TE         6-5         252         11/4/1993         5         Buffalo         Medina, Ohio         FA-22         3/1           85	5		S	5-11	198	6/3/1999	2		•	D2a-22	
98         Rankins, Sheldon         DT         6-3         305         4/2/1994         8         Louisville         Covington, Ga.         UFA(NYJ)-23         15/15           97         Ridgeway, Hassan         DT         6-3         305         11/2/1994         8         Texas         Mansfield, Texas         UFA(SF)-23         12/7           95         Rivers, Derek         DE         6-5         250         5/9/1994         6         Youngstown State         Kinston, N.C.         UFA(LAR)-21         0/0           37         Ross, D'Angelo         CB         5-9         190         10/29/1996         2         New Mexico         La Puente, Calif.         FA-22         0/0           86         Schreck, Mason         TE         6-5         252         11/4/1993         5         Buffalo         Medina, Ohio         FA-22         3/1           83         Schultz, Dalton         TE         6-5         252         11/4/1993         5         Buffalo         Medina, Ohio         FA-22         3/1           83         Schultz, Dalton         TE         6-5         252         11/4/1993         5         Buffalo         Medina, Ohio         FA-23         12/2           20         Sheffel	54	Quessenberry, Scott	C	6-3	310	3/23/1995	6	UCLA	La Costa, Calif.	UFA(LAC)-22	16/16
97         Ridgeway, Hassan         DT         6-3         305         11/2/1994         8         Texas         Mansfield, Texas         UFA(SF)-23         12/7           95         Rivers, Derek         DE         6-5         250         5/9/1994         6         Youngstown State         Kinston, N.C.         UFA(LAR)-21         0/0           3         Rodgers, Amari         WR         5-9         212         9/23/1999         3         Clemson         Knoxville, Tenn.         W(GB)-22         16/2           37         Ross, D'Angelo         CB         5-9         190         10/29/1996         2         New Mexico         La Puente, Calif.         FA-22         0/0           86         Schreck, Mason         TE         6-5         252         11/4/1993         5         Buffalo         Medina, Ohio         FA-22         3/1           83         Schultz, Dalton         TE         6-5         252         11/4/1993         5         Buffalo         Medina, Ohio         FA-22         3/1           83         Schultz, Dalton         TE         6-5         252         11/4/1993         5         Buffalo         Medina, Ohio         FA-23         1/2           2         Sheffled, Kendal	84	Quitoriano, Teagan	TE	6-6	258	3/15/2000	2	Oregon State	Salem, Ore.		9/6
95         Rivers, Derek         DE         6-5         250         5/9/1994         6         Youngstown State         Kinston, N.C.         UFA(LAR)-21         0/0           3         Rodgers, Amari         WR         5-9         212         9/23/1999         3         Clemson         Knoxville, Tenn.         W(GB)-22         16/2           37         Ross, D'Angelo         CB         5-9         190         10/29/1996         2         New Mexico         La Puente, Calif.         FA-22         0/0           86         Schreck, Mason         TE         6-5         252         11/4/1993         5         Buffalo         Medina, Ohio         FA-22         0/0           86         Schultz, Dalton         TE         6-5         244         7/11/1996         6         Stanford         South Jordan, Utah         UFA(Dal)-23         15/15           20         Sheffield, Kendall         CB         5-10         212         5/30/1996         4         Ohio State         Missouri City, Texas         FA-23         0/0           82         Sims, Steven         WR         5-10         3/31/1997         5         Ransas         Houston, Texas         FA-23         16/16           29         Stewart, M.J.<		Rankins, Sheldon	DT	6-3	305	4/2/1994	8	Louisville	Covington, Ga.	UFA(NYJ)-23	15/15
3         Rodgers, Amari         WR         5-9         212         9/23/1999         3         Clemson         Knoxville, Tenn.         W(GB)-22         16/2           37         Ross, D'Angelo         CB         5-9         190         10/29/1996         2         New Mexico         La Puente, Calif.         FA-22         0/0           86         Schreck, Mason         TE         6-5         252         11/4/1993         5         Buffalo         Medina, Ohio         FA-22         3/1           83         Schultz, Dalton         TE         6-5         244         7/11/1996         6         Stanford         South Jordan, Utah         UFA(Dal)-23         15/15           20         Sheffield, Kendall         CB         5-10         212         5/30/1996         4         Ohio State         Missouri City, Texas         FA-23         0/0           82         Sims, Steven         WR         5-10         176         3/31/1997         5         Kansas         Houston, Texas         FA-23         12/2           26         Singletary, Devin         RB         5-7         203         9/3/1997         5         Florida Atlantic         Deerfield Beach, Fla.         UFA(Bul)-23         16/16	l	Ridgeway, Hassan	DT	6-3	305	11/2/1994	8	Texas	Mansfield, Texas	UFA(SF)-23	12/7
37         Ross, D'Angelo         CB         5-9         190         10/29/1996         2         New Mexico         La Puente, Calif.         FA-22         0/0           86         Schreck, Mason         TE         6-5         252         11/4/1993         5         Buffalo         Medina, Ohio         FA-22         3/1           83         Schultz, Dalton         TE         6-5         254         7/11/1996         6         Stanford         South Jordan, Utah         UFA(Dal)-23         15/15           20         Sheffield, Kendall         CB         5-10         212         5/30/1996         4         Ohio State         Missouri City, Texas         FA-23         0/0           82         Sims, Steven         WR         5-10         176         3/31/1997         5         Kansas         Houston, Texas         FA-23         12/2           26         Singletary, Devin         RB         5-7         203         9/3/1997         5         Florida Atlantic         Deerfield Beach, Fla.         UFA(Buf)-23         16/16           29         Stewart, M.J.         S         5-11         200         9/16/1995         6         North Carolina         Arlington, Va.         UFA(Cle)-22         17/0	l	Rivers, Derek					6	Youngstown State		UFA(LAR)-21	
86         Schreck, Mason         TE         6-5         252         11/4/1993         5         Buffalo         Medina, Ohio         FA-22         3/1           83         Schultz, Dalton         TE         6-5         244         7/11/1996         6         Stanford         South Jordan, Ulah         UFA(Dal)-23         15/15           20         Sheffleld, Kendall         CB         5-10         212         5/30/1996         4         Ohio State         Missouri City, Texas         FA-23         0/0           82         Sims, Steven         WR         5-10         176         3/31/1997         5         Kansas         Houston, Texas         FA-23         12/2           26         Singletary, Devin         RB         5-7         203         9/3/1997         5         Florida Atlantic         Deerfield Beach, Fla.         UFA(Gle)-23         16/16           29         Stewart, M.J.         S         5-11         200         9/16/1995         6         North Carolina         Arlington, Va.         UFA(Cle)-22         17/0           24         Stingley Jr., Derek         CB         6-0         190         6/20/2001         2         LSU         Baton Rouge, La.         D1a-22         9/9		Rodgers, Amari									
83         Schultz, Dalton         TE         6-5         244         7/11/1996         6         Stanford         South Jordan, Utah         UFA(Dal)-23         15/15           20         Sheffield, Kendall         CB         5-10         212         5/30/1996         4         Ohio State         Missouri City, Texas         FA-23         0/0           82         Sims, Steven         WR         5-10         176         3/31/1997         5         Kansas         Houston, Texas         FA-23         12/2           26         Singletary, Devin         RB         5-7         203         9/3/1997         5         Florida Atlantic         Deerfield Beach, Fla.         UFA(Buf)-23         16/16           29         Stewart, M.J.         S         5-11         200         9/16/1995         6         North Carolina         Arlington, Va.         UFA(Cle)-22         17/0           24         Stingley Jr., Derek         CB         6-0         190         6/20/2001         2         LSU         Baton Rouge, La.         D1a-22         9/9           4         Thomas, Tavierre         CB         5-10         205         3/11/1996         5         Ferris State         Detroit, Mich.         FA-21         10/6 <t< td=""><td></td><td></td><td></td><td></td><td></td><td></td><td></td><td></td><td></td><td></td><td></td></t<>											
20         Sheffield, Kendall         CB         5-10         212         5/30/1996         4         Ohio State         Missouri City, Texas         FA-23         0/0           82         Sims, Steven         WR         5-10         176         3/31/1997         5         Kansas         Houston, Texas         FA-23         12/2           26         Singletary, Devin         RB         5-7         203         9/31/1997         5         Florida Atlantic         Deerfield Beach, Fla.         UFA(Buf)-23         16/16           29         Stewart, M.J.         S         5-11         200         9/16/1995         6         North Carolina         Arlington, Va.         UFA(Cle)-22         17/0           24         Stingley Jr., Derek         CB         6-0         190         9/6/20/2001         2         LSU         Baton Rouge, La.         D1a-22         9/9           4         Thomas, Tavierre         CB         5-10         205         3/11/1996         5         Ferris State         Detroit, Mich.         FA-21         10/6           78         Tunsil, Laremy         T         6-5         313         8/2/1994         8         Mississisppi         Lake City, Fla.         T(Mia)-19         17/7											
82         Sims, Steven         WR         5-10         176         3/31/1997         5         Kansas         Houston, Texas         FA-23         12/2           26         Singletary, Devin         RB         5-7         203         9/3/1997         5         Florida Atlantic         Deerfield Beach, Fla.         UFA(Buf)-23         16/16           29         Stewart, M.J.         S         5-11         20         9/16/1995         6         North Carolina         Arlington, Va.         UFA(Cle)-22         17/0           24         Stingley Jr., Derek         CB         6-0         190         6/20/2001         2         LSU         Baton Rouge, La.         D1a-22         9/9           4         Thomas, Tavierre         CB         5-10         205         3/11/1996         5         Ferris State         Detroit, Mich.         FA-21         10/6           78         Tunsil, Laremy         T         6-5         313         8/2/1994         8         Mississippi         Lake City, Fla.         T(Mia)-19         17/17           32         Wallow, Garret         LB         6-2         230         1/25/1999         3         TCU         New Orleans, La.         D5b-21         13/3           4 <td></td>											
26         Singletary, Devin         RB         5-7         203         9/3/1997         5         Florida Atlantic         Deerfield Beach, Fla.         UFA(Buf)-23         16/16           29         Stewart, M.J.         S         5-11         200         9/16/1995         6         North Carolina         Arlington, Va.         UFA(Cle)-22         17/0           24         Stingley Jr., Derek         CB         6-0         190         6/20/2001         2         LSU         Baton Rouge, La.         D1a-22         9/9           4         Thomas, Tavierre         CB         5-10         205         3/11/1996         5         Ferris State         Detroit, Mich.         FA-21         10/6           78         Tunsil, Laremy         T         6-5         313         8/2/1994         8         Mississippi         Lake City, Fla.         T(Mia)-19         17/17           32         Wallow, Garret         LB         6-2         230         1/25/1999         3         TCU         New Orleans, La.         D5b-21         13/3           1         Ward, Jimmie         S         5-10         242         2/217/1986         14         Baylor         Behpage, N.Y.         FA-10         17/0           4 <td></td>											
29         Stewart, M.J.         S         5-11         200         9/16/1995         6         North Carolina         Arlington, Va.         UFA(Cle)-22         17/0           24         Stingley Jr., Derek         CB         6-0         190         6/20/2001         2         LSU         Baton Rouge, La.         D1a-22         9/9           4         Thomas, Tavierre         CB         5-10         205         3/11/1996         5         Ferris State         Detroit, Mich.         FA-21         10/6           78         Tunsil, Laremy         T         6-5         313         8/2/1994         8         Mississippi         Lake City, Fla.         T(Mia)-19         17/17           32         Wallow, Garret         LB         6-2         230         1/25/1999         3         TCU         New Orleans, La.         D5b-21         13/3           1         Ward, Jimmie         S         5-11         195         7/18/1991         10         Northern Illinois         Mobile, Ala.         UFA(SF)-23         12/5           46         Weeks, Jon         LS         5-10         242         2/17/1986         14         Baylor         Bethpage, N.Y.         FA-10         17/0           50 <td< td=""><td></td><td></td><td></td><td></td><td></td><td></td><td></td><td></td><td></td><td></td><td></td></td<>											
24         Stingley Jr., Derek         CB         6-0         190         6/20/2001         2         LSU         Baton Rouge, La.         D1a-22         9/9           4         Thomas, Tavierre         CB         5-10         205         3/11/1996         5         Ferris State         Detroit, Mich.         FA-21         10/6           78         Tunsil, Laremy         T         6-5         313         8/2/1994         8         Mississippi         Lake City, Fla.         T(Mia)-19         17/17           32         Wallow, Garret         LB         6-2         230         1/25/1999         3         TCU         New Orleans, La.         D5b-21         13/3           4         Ward, Jimmie         S         5-11         195         7/18/1991         10         Norlthern Illinois         Mobile, Ala.         UFA(SF)-23         12/5           46         Weeks, Jon         LS         5-10         242         2/17/1986         14         Baylor         Belthpage, N.Y.         FA-10         17/0           50         Winovich, Chase         DE         6-3         250         4/19/1995         4         Michigan         Jefferson Hills, Pa.         UFA(Cle)-23         8/2		J J									
4         Thomas, Tavierre         CB         5-10         205         3/11/1996         5         Ferris State         Detroit, Mich.         FA-21         10/6           78         Tunsil, Laremy         T         6-5         313         8/2/1994         8         Mississippi         Lake City, Fla.         T(Mia)-19         17/17           32         Wallow, Garret         LB         6-2         230         1/25/1999         3         TCU         New Orleans, La.         D5b-21         13/3           1         Ward, Jimmie         S         5-11         195         7/18/1991         10         Northern Illinois         Mobile, Ala.         UFA(SF)-23         12/5           46         Weeks, Jon         LS         5-10         242         2/17/1986         14         Baylor         Bethpage, N.Y.         FA-10         17/0           50         Winovich, Chase         DE         6-3         250         4/19/1995         4         Michigan         Jefferson Hills, Pa.         UFA(Cle)-23         8/2											
78         Tunsil, Laremy         T         6-5         313         8/2/1994         8         Mississippi         Lake City, Fla.         T(Mia)-19         17/17           32         Wallow, Garret         LB         6-2         230         1/25/1999         3         TCU         New Orleans, La.         D5b-21         13/3           1         Ward, Jimmie         S         5-11         195         7/18/1991         10         Northern Illinois         Mobile, Ala.         UFA(SF)-23         12/5           46         Wiesks, Jon         LS         5-10         242         2/17/1/986         14         Baylor         Bethpage, N.Y.         FA-10         17/0           50         Winovich, Chase         DE         6-3         250         4/19/1995         4         Michigan         Jefferson Hills, Pa.         UFA(Cle)-23         8/2	l								J .		
32     Wallow, Garret     LB     6-2     230     1/25/1999     3     TCU     New Orleans, La.     D5b-21     13/3       1     Ward, Jimmie     S     5-11     195     7/18/1991     10     Northern Illinois     Mobile, Ala.     UFA(SF)-23     12/5       46     Weeks, Jon     LS     5-10     242     2/17/1986     14     Baylor     Bethpage, N.Y.     FA-10     17/0       50     Winovich, Chase     DE     6-3     250     4/19/1995     4     Michigan     Jefferson Hills, Pa.     UFA(Cle)-23     8/2	l										
1         Ward, Jimmie         S         5-11         195         7/18/1991         10         Northern Illinois         Mobile, Ala.         UFA(SF)-23         12/5           46         Weeks, Jon         LS         5-10         242         2/17/1986         14         Baylor         Bethpage, N.Y.         FA-10         17/0           50         Winovich, Chase         DE         6-3         250         4/19/1995         4         Michigan         Jefferson Hills, Pa.         UFA(Cle)-23         8/2								1.1			
46 Weeks, Jon LS 5-10 242 2/17/1986 14 Baylor Bethpage, N.Y. FA-10 17/0 Winovich, Chase DE 6-3 250 4/19/1995 4 Michigan Jefferson Hills, Pa. UFA(Cle)-23 8/2											
50 Winovich, Chase DE 6-3 250 4/19/1995 4 Michigan Jefferson Hills, Pa. UFA(Cle)-23 8/2	l										
	l										
								J			

2023 NFL Record & Fact Book





- \* Beck played 13 games with Denver; Boone played nine games with Denver; Brown played 16 games with Dallas; Cowart played 17 games in Indianapolis; Deiter played 17 games with Miami; Griffin played five games with Jacksonville; Hollman last active with Green Bay in '20; Keenum played two games with Buffalo; Little played 17 games with Miami; Littleton played 15 games with Carolina; Martin played eight games with the New York Jets and five with Denver; Mason played 17 games with Tampa Bay; Perryman played 12 games with Las Vegas; Phillips played nine games with Denver; Rankins played 15 games with New York Jets; Ridgeway played 12 games with San Francisco; Sims played 12 games with Platharts in '21; Singletary played 16 games with Buffalo; Ward played 12 games with San Francisco; Winovich played eight games with Cleveland; Woods played 17 games with Tennessee.
- t Texans traded for Mason (TB).

Players lost through unrestricted free agency (10): TE Jordan Akins (CLE, 15 games in '22); QB Kyle Allen (BUF, two); WR Phillip Dorsett (LV, 15); QB Jeff Driskel (ARI, seven); DE Rasheem Green (CHI, 16); TE O.J. Howard (LV, 13); G Justin McCray (CAR, 12); WR Chris Moore (TEN, 16); DE Ogbo Okoronkwo (CLE, 17); CB Tremon Smith (DEN, 17).

Also played with Texans in '22—DE Mario Addison (12 games), RB Eno Benjamin (2), C Justin Britt (1 game in '22), TE Pharaoh Brown (4), RB Rex Burkhead (16), RG A.J. Cann (16), WR Chris Conley (4), WR Brandin Cooks (13), DT Michael Dwumfour (7), RB Royce Freeman (4), LB Kamu Grugier-Hill (6), DT Jaleel Johnson (3), WR Tyler Johnson (2), WR Tyron Johnson 3), S Jonathan Owens (17), LB Kevin Pierre-Louis (2), S Will Redmond (3), LB Jalen Reeves-Maybin (17), CB Isaac Yiadom (3).

#### FIRST-YEAR ROSTER

FIRST-YEAR RUSTER							
Name	Pos.	Ht.	Wt.	Birthdate	College	Hometown	How Acq.
Anderson Jr., Will	DE	6-4	243	9/2/2001	Alabama	Hampton, Ga.	D1b
Camp, Jalen (1)	WR	6-2	220	7/10/1998	Georgia Tech	Cumming, Ga.	FA-21
Beach, Tyler	G/T	6-6	290	6/14/1999	Wisconsin	Grafton, Wis.	FA
Deatherage, Dylan	T	6-4	310	1/16/1999	Western Michigan	Kankakee, III.	FA
Dell, Tank	WR	5-10	165	10/29/1999	Houston	Daytona Beach, Fla.	D3
Doaks, Gerrid (1)	RB	5-11	228	6/9/1998	Cincinnati	Indianapolis, Ind.	FA-22
Gaye, Ali	DE	6-6	265	11/29/1997	LSU	Edmonds, Wash.	FA
Hill, Brandon	S	5-11	195	9/6/2000	Pittsburgh	Apopka, Fla.	D7
Horton, Dylan	DE	6-4	275	8/21/2000	TCU	Frisco, Texas	D4
Hutchinson, Xavier	WR	6-3	205	6/1/2000	Iowa State	Jacksonville, Fla.	D6b
Johnson III, Johnny (1)	WR	6-1	199	5/4/1999	Oregon	Chandler, Ariz.	FA-22
Matthews, Jesse	WR	6-0	190	8/12/1999	San Diego State	San Diego, Calif.	FA
Metchie III, John (1)	WR	5-11	187	7/18/2000	Alabama	Brampton, Ontario, Canada	D2b-22
Murray, Jordan	TE	6-5	240	4/20/2000	Hawaii	Lee's Summit, Mo.	FA
Odeleye, Adedayo (1)	DL	6-5	271	10/17/1997	Loughborough (U.K.)	Kent, United Kingdom	FA-22
Patterson, Jarrett	C/G	6-4	310	9/1/1999	Notre Dame	Laguna Hills, Calif.	D6a
Scruggs, Juice	C/G	6-3	310	1/19/2000	Penn State	Ashtabula, Ohio	D2
Stroud, C.J.	QB	6-3	218	10/3/2001	Ohio State	Inland Empire, Calif.	D1a
Swenson, Ian	LB	6-2	215	10/23/1998	Connecticut	Wilmette, III.	FA
To'oTo'o, Henry	LB	6-2	228	1/5/2001	Alabama	Sacramento, Calif.	D5
Valladay, Xazavian	RB	6-0	198	7/3/1998	Arizona State	Matterson, III.	FA
Wayne, Jared	WR	6-3	210	10/7/2000	Pittsburgh	Peterborough, Ontario, Canad	a FA
Zierer, Kilian	T	6-7	312	2/24/1998	Auburn	Munich, Germany	FA

The term <u>NFL Rookle</u> is defined as a player who is in his first season of professional football and has not been on the roster of another professional football team for any regular-season or postseason games. A <u>Rookle</u> is designated by an 'R\*' on NFL rosters. Players who have been active in another professional football league or players who have NFL experience, including either preseason training camp or being on an Active List, or on Reserve/Injured or Reserve/Physically Unable to Perform for fewer than six regular-season games, are termed <u>NFL First-Year Players</u>. An <u>NFL First-Year Player</u> is designated by a "1" on NFL rosters. Thereafter, a player is credited with an additional year of experience for each season in which he accumulates six games on the Active List or Inactive List, or on Reserve/Injured or Reserve/Physically Unable to Perform.

Log on to www.houstontexans.com for an up-to-date roster.





## **INDIANAPOLIS COLTS**



#### **American Football Conference** South Division

P.O. Box 535000 Indianapolis, IN 46253 Telephone: (317) 297-2658

Team Colors: Royal Blue and White

#### **2023 SCHEDULE**

DDECEVCON

PRESE/	ASON	
Aug. 12	at Buffalo1:00	PN
Aug. 19	Chicago7:00	PM
Aug. 24	at Philadelphia8:00	PN
ı	•	
REGULA	AR SEASON	
Sept. 10	Jacksonville1:00	PM
	at Houston1:00	
	at Baltimore1:00	
Oct. 1	L.A. Rams1:00	PM
Oct. 8	Tennessee1:00	PM
Oct. 15	at Jacksonville1:00	PM
Oct. 22	Cleveland1:00	PM
Oct. 29	New Orleans1:00	PM
Nov. 5	at Carolina4:05	PM
Nov. 12	vs. New England (Frankfurt)9:30	AM
	BYE	
Nov. 26	Tampa Bay1:00	PM
Dec. 3	at Tennessee1:00	PM
Dec. 10	at Cincinnati1:00	PM
TBD	Pittsburgh	ΓBD
Dec. 24	at Atlanta1:00	PM
Dec. 31	Las Vegas1:00	PM
TBD	Houston	ΓBD
	es ET; During the Flex Schedulii	
Windo	ows, the games initially schedul	led

for Sunday Night Football, Monday Night Football, and Thursday Night Football are tentatively scheduled and subject to change.

Stadium: Lucas Oil Stadium 500 South Capitol Avenue

Indianapolis, IN 46225

Opened: 2008 Capacity: 63,000 Playing Surface:

Motz Group/Shaw Sports Turf

Training Camp:

Grand Park Sports Campus 19000 Grand Park Blvd. Westfield, IN 46074

#### **CLUB OFFICIALS**

Owner and CEO: James Irsay Vice Chair/Owner: Carlie Irsay-Gordon Vice Chair/Owner: Casey Foyt Vice Chair/Owner: Kalen Jackson General Manager: Chris Ballard Head Coach: Shane Steichen Chief Operating Officer: Pete Ward Chief Legal Officer: Dan Emerson Special Counsel: Dan Luther Chief Financial Officer: EJ Tolentino Chief Sales and Marketing Officer: Roger VanDerSnick

Vice President of Information Technology: Matt Boothby

Vice President of Communications:

Steve Campbell Vice President of Operations: Joe Fonderoli Vice President of Special Projects and Historical Affairs: Larry Hall

Vice President of Finance: Lindsey Hammond

Vice President of Content and Production: Dave Knickerbocker

Vice President of Corporate Partnerships: Ryan Lobsiger

Vice President of Marketing: Stephanie Pemberton

Vice President of Data Strategy & Analytics: Charlie Shin

Vice President of Team Engagement: David Thornton Vice President of Ticket Sales and Service:

Jim Van Dam Assistant General Manager: Ed Dodds

Director of Football Administration: Mike Bluem

Chief Personnel Executive:

Morocco Brown

Director of College Scouting: Matt Terpening Director of Player Personnel: Kevin Rogers Director of Pro Scouting: Jon Shaw Director of Football Research: John Park Director of Administration: Cal Handelman Director of Football Information Systems: Sean Welch

Director of Football Operations:

Melainey Lowe Video Director: Stewart Cramer Head Athletic Trainer: Dave Hammer Director of Sports Medicine: Erin Barill Director of Equipment Operations:

Sean Sullivan Assistant Equipment Managers: Mike Mays, Brian Seabrooks Assistant Trainers: Kyle Davis,

Brian Buening, Andre Washington Physical Therapist: Mackenzie Scovill Assistant Video Directors: John Starliper, Matt DeWall

### COACHING HISTORY

Baltimore 1953-83 (570-518-8)

Records include postseason games							
1953	Keith Molesworth	3-9-0					
1954-62	Weeb Ewbank	61-52-1					
1963-69	Don Shula	73-26-4					
1970-72	Don McCafferty*	26-11-1					
1972	John Sandusky	4-5-0					
1973-74	Howard Schnellenberger** .	4-13-0					
1974	Joe Thomas	2-9-0					
1975-79	Ted Marchibroda	41-36-0					
1980-81	Mike McCormack	9-23-0					
1982-84	Frank Kush***	11-28-1					
1984	Hal Hunter						
1985-86	Rod Dowhower****	5-24-0					
1986-91	Ron Meyer#	36-36-0					
1991	Rick Venturi	1-10-0					
1992-95	Ted Marchibroda	32-35-0					
1996-97	Lindy Infante	12-21-0					
1998-2001	Jim Mora	32-34-0					
2002-08	Tony Dungy	92-33-0					
2009-11	Jim Caldwell	28-24-0					
2012-17	Chuck Pagano	56-46-0					
2018-22	Frank Reich##	41-35-1					
2022	Jeff Saturday	1-7-0					
2023-	Shane Steichen	0-0-0					
*Released after five games in 1972							

\*\*Released after three games in 1974 \*\*\*Resigned after 15 games in 1984

\*Released after 13 games in 1986

#Released after five games in 1991 ##Released after nine games in 2022

### PAID ATTENDANCE, 2022

520,687 (2010)

Home 505,871 Away 606,420 Total 1,112,291 Single-game home record, 67.650 (1/24/10) Single-season home record,

#### 2023 DRAFT CHOICES

Rd	Name	Pos	College
1	Anthony Richardson	QB	Florida
2	JuJu Brents	CB	Kansas State
3	Josh Downs	WR	North Carolina
4	Blake Freeland	Τ	Brigham Young
4	Adetomiwa Adebawore	DT	Northwestern
5	Darius Rush	CB	South Carolina
5	Daniel Scott	S	California
5	Will Mallory	TE	Miami (Fla.)
5	Evan Hull	RB	Northwestern
6	Titus Leo	DE	Wagner
7	Jaylon Jones	CB	Texas A&V
7	Jake Witt	T N	Jorthern Michigan





### **2022 TEAM RECORD**

REGULA	R SEASON (4-12-1)	
Date	Opponent	Result
Sept. 11	at Houston (OT)	T 20-20
Sept. 18	at Jacksonville	L 0-24
Sept. 25	KANSAS CITY	W 20-17
Oct. 2	TENNESSEE	L 17-24
Oct. 6	at Denver (OT)	W 12-9
Oct. 16	JACKSONVILLE	W 34-27
Oct. 23	at Tennessee	L 10-19
Oct. 30	WASHINGTON	L 16-17
Nov. 6	at New England	L 3-26
Nov. 13	at Las Vegas	W 25-20
Nov. 20	PHILADELPHIA	L 16-17
Nov. 28	PITTSBURGH	L 17-24
Dec. 4	at Dallas	L 19-54
Dec. 17	at Minnesota (OT)	L 36-39
Dec. 26	L.A. CHARGERS	L 3-20
Jan. 1	at N.Y. Giants	L 10-38
Jan. 8	HOUSTON	L 31-32

### SCORE BY PERIODS

Team	61	66	85	74	3 —	289
Opponents	60	156	71	137	3 —	427

### **2022 TEAM STATISTICS**

LULL ILAW SI	A1131103	
	Team	Opp.
Total First Downs	310	344
Rushing	91	127
Passing	193	184
Penalty	26	33
3rd Down: Made/Att	75/228	85/224
3rd Down Pct.	32.9	37.9
4th Down: Made/Att	12/26	13/25
4th Down Pct.	46.2	52.0
Possession Avg.	29:49	30:11
Total Net Yards	5298	5678
Avg. Per Game	311.6	334.0
Total Plays	1103	1092
Avg. Per Play	4.8	5.2
Net Yards Rushing	1866	2109
Avg. Per Game	109.8	124.1
Total Rushes	439	511
Net Yards Passing	3432	3569
Avg. Per Game	201.9	209.9
Sacked/Yards Lost	60/422	44/267
Gross Yards	3854	3836
Att./Completions	604/398	537/365
Completion Pct.	65.9	68.0
Had Intercepted	20	10
Punts/Average	71/44.1	75/46.4
Net Punting Avg.	71/40.6	75/41.2
Penalties/Yards	89/794	89/725
Fumbles/Ball Lost	37/14	20/11
Touchdowns	28	50
Rushing	8	20
Passing	17	25
Returns	3	5

#### 2022 INDIVIDUAL STATISTICS

2022 INDIVIDUAL STATISTICS												
PASSING	Att	Cmp	Yds	Cmp%	Yds/Att	TD	TD%	Int	Int%	LG	Sk/Lost	Rtng
Ryan	461	309	3057	67.0	6.63	14	3.0	13	2.8	45	38/287	83.9
Ehlinger	101	64	573	63.4	5.67	3	3.0	3	3.0	47	14/87	76.1
Foles	42	25	224	59.5	5.33	0	0.0	4	9.5	49	8/48	34.3
Team	604	398	3854	65.9	6.38	17	2.8	20	3.3	49	60/422	79.2
Opponents	537	365	3836	68.0	7.14	25	4.7	10	1.9	64t	44/267	96.2

	TD	TD	TD	TD				
SCORING	Tot	Ru	Rec	Rt	PAT	FG	Saf	Pts
McLaughlin	0	0	0	0	21/21	30/36	0	111
Pittman	4	0	4	0			0	24
Taylor	4	4	0	0			0	24
Alie-Cox	3	0	3	0			0	18
Campbell	3	0	3	0			0	18
Woods	3	0	3	0			0	18
Jackson	2	1	1	0			0	12
Pierce	2	0	2	0			0	12
Blankenship	0	0	0	0	2/2	2/3	0	8
Blackmon	1	0	0	1			0	6
Domann	1	0	0	1			0	6
Dulin	1	0	1	0			0	6
Hines	1	1	0	0			0	6
McLeod	1	0	0	1			0	6
Moss	1	1	0	0			0	6
Ryan	1	1	0	0			0	6
Lindsay	0	0	0	0			0	2
Team	28	8	17	3	23/23	32/39	0	289
Opponents	50	20	25	5	41/43	26/28	0	427
2-Pt Conv: L	ina	say.	Tea	m i	1-5. Op	ponen	its 4	-7.

RUSHING	No.	Yds	Avg	LG	TD
Taylor	192	861	4.5	66t	4
Moss	76	365	4.8	34	1
Jackson	68	236	3.5	17	1
Ehlinger	17	87	5.1	19	0
Ryan	27	70	2.6	39	1
Campbell	5	58	11.6	28	0
Wilkins	13	58	4.5	9	0
Lindsay	15	49	3.3	15	0
Hines	18	36	2.0	9	1
Pittman	3	30	10.0	19	0
Dulin	2	8	4.0	5	0
Foles	2	8	4.0	8	0
Granson	1	0	0.0	0	0
Team	439	1866	4.3	66t	8
Opponents	511	2109	4.1	61t	20
RECEIVING	No.	Yds	Avg	LG	TD
Pittman	99	925	9.3	28	4
Campbell	63	623	9.9	49	3

Opponents	511	2109	4.1	61t	20
RECEIVING	No.	Yds	Avg	LG	TD
Pittman	99	925	9.3	28	4
Campbell	63	623	9.9	49	3
Pierce	41	593	14.5	47	2
Granson	31	302	9.7	32	0
Jackson	30	209	7.0	27	1
Taylor	28	143	5.1	19	0
Woods	25	312	12.5	36	3
Hines	25	188	7.5	22	0
Alie-Cox	19	189	9.9	34	3
Dulin	15	207	13.8	39	1
Wilkins	6	29	4.8	10	0
Lindsay	6	19	3.2	7	0
Moss	4	12	3.0	5	0
Strachan	3	59	19.7	23	0
Patmon	2	24	12.0	17	0
Coutee	1	20	20.0	20	0
Team	398	3854	9.7	49	17
Opponents	365	3836	10.5	64t	25

INTERCEPTIONS Thomas Gilmore McLeod Blackmon Leonard Team	No. 4 2 2 1 1	Yds 51 31 27 17 15	Avg 12.8 15.5 13.5 17.0 15.0	27t 17t 15 35	TD 0 0 1 1 0 2
	10	141	14.1	35	2
Opponents	20	336	16.8	76t	4

PUNTING	No.	Yds	Avg	Net	TΒ	In20	LG	В
Haack	70	3133	44.8	40.6	3	28	70	1
Team	71	3133	44.1	40.6	3	28	70	1
Opponents	75	3478	46.4	41.2	5	26	67	1

Ret	FC	Yds	Avg	LG	TD
17	9	152	8.9	19	0
11	3	111	10.1	24	0
3	8	13	4.3	9	0
2	1	13	6.5	13	0
1	0	0	0.0	0	0
34	21	289	8.5	24	0
26	22	192	7.4	23	0
	17 11 3 2 1 34	17 9 11 3 3 8 2 1 1 0 34 21	17 9 152 11 3 111 3 8 13 2 1 13 1 0 0 34 21 289	17 9 152 8.9 11 3 111 10.1 3 8 13 4.3 2 1 13 6.5 1 0 0 0.0 34 21 289 8.5	17 9 152 8.9 19 11 3 111 10.1 24 3 8 13 4.3 9 2 1 13 6.5 13 1 0 0 0.0 0 34 21 289 8.5 24

KICKOFF					
RETURNS	No.	Yds	Avg	LG	TD
Flowers	23	715	31.1	89	0
Rodgers	18	452	25.1	45	0
Granson	1	15	15.0	15	0
Kalinic	1	15	15.0	15	0
Team	43	1197	27.8	89	0
Opponents	34	783	23.0	37	0

### FIELD

GOALS	1-19	20-29	30-39	40-49	50+
McLaughlin	0/0	7/7	5/6	9/11	9/12
Blankenship	0/0	1/1	0/0	1/2	0/0
Team	0/0	8/8	5/6	10/13	9/12
Onnononto	N/Ω	0/0	114	11/11	2/2

SACKS No.	
Ngakoue	
Buckner8.0	
Paye	
Odeyingbo	
Stewart	
Odenigbo	
Franklin	
Blackmon	
Brown	
Lewis1.0	
Moore1.0	
Speed	
Team	
Opponents	





### **INDIANAPOLIS COLTS**

#### 2023 COACHING STAFF

Shane Steichen, Head Coach

Pro Career: Shane Steichen was hired as head coach of the Indianapolis Colts on Feb. 14, 2023. He has 13 years of coaching experience, including the last 12 seasons in the NFL. Steichen served as the offensive coordinator of the Philadelphia Eagles the last two seasons and helped the team reach Super Bowl LVII in 2022. During his two seasons as offensive coordinator, he coordinated an offense that ranked first in the NFL in rushing yards per game (153.6), rushing yards (5,224) and rushing touchdowns (57) over that time frame. Philadelphia also ranked tied for first in fewest interceptions (19) and third in fourth-down conversion percentage (58.92). Additionally, the Eagles offense set singleseason franchise records in third-down conversion percentage in back-to-back seasons. In 2022, Steichen guided a Philadelphia offense that finished in the top 10 in numerous categories, including yards per game (389.1 - third), points per game (28.1 - third), rushing yards per game (147.6 fifth), passing yards per game (241.5 - ninth), fewest turnovers (19 - tied-fifth), first downs per game (22.6 - third), third-down percentage (franchise-record 45.95 - fourth), fourth-down percentage (68.75 - fourth), red-zone percentage (67.80 third), goal-to-go percentage (82.35 - fifth), points scored on their first offensive possession (62 - first) and plays of 10+ yards (253 - second). The Eagles were one of just two teams to finish in the top 10 in rushing yards per game and passing yards per game. Philadelphia led the NFL with eight total Pro Bowl selections in 2022, including six on offense (A.J. Brown, Landon Dickerson, Jalen Hurts, Lane Johnson, Jason Kelce and Miles Sanders). Additionally, Johnson (first-team), Kelce (firstteam). Brown (second-team) and Hurts (secondteam) each earned Associated Press All-Pro honors. In his first season with the Eagles, Steichen orchestrated the NFL's most productive rushing offense, as Philadelphia led the league with a franchise-record 2.715 rushing vards. The Eagles ranked fourth in third-down percentage (then-teamrecord 45.7), eighth in red-zone percentage (62.3) and fifth in fewest turnovers (16). Prior to Philadelphia, Steichen spent seven seasons (2014-20) with the Los Angeles/San Diego Chargers where he served as offensive coordinator (2020), interim offensive coordinator (2019), quarterbacks coach (2016-19) and offensive quality control/wide receivers (2014-15). The Chargers offense finished in the top 10 in passing yards per game in each of his seven years on the offensive staff, including the league's best in 2017. In 2013, Steichen assisted the quarterbacks as an offensive quality control coach with the Cleveland Browns. He began his NFL career as a defensive assistant with the Chargers (2011-12) after spending one season as a full-time offensive assistant at Louisville (2010). Steichen also served as an offensive graduate assistant (2008-09) and student graduate assistant (2007) at his alma mater, Nevada-Las Vegas.

Background: A four-year letterman (2003-06) at quarterback for the Rebels, Steichen left as the school's 12th all-time leading passer with 2,755 yards and 22 touchdowns. He also registered 399 rushing yards and five touchdowns.

Personal: A native of Sacramento, Calif., Steichen was born on May 11, 1985. He and his wife, Nina, have a son, Hudson, and a daughter, Stella.

#### ASSISTANT COACHES

Gus Bradley, defensive coordinator; born July 5, 1966; Zumbrota, Minn. Safety/punter North Dakota State 1984-88. No pro playing experience. College coach: North Dakota State 1990-91 and 1996-2005, Fort Lewis 1992-95. Pro coach: Tampa Bay Buccaneers 2006-08, Seattle Seahawks 2009-12, Jacksonville Jaguars 2013-16 (head coach), Los Angeles Chargers 2017-20, Las Vegas Raiders 2021. Joined Cotts in 2022.

Brian Bratton, offensive quality control—wide receivers; born July 31, 1982; Wheeling, W.Va. Wide receiver Furman 2001-04. Pro wide receiver Baltimore Ravens 2005, Altanta Falcons 2005, Nashville Kats (AFL) 2006, Cologne Centurions (NFLE) 2006, Montreal Alouettes (CFL) 2007-12. College coach: North Greenville 2013-14, Furman 2015-21. Pro coach: Joined Colts in 2022.

Jim Bob Cooter, offensive coordinator; born July 3, 1984; Fayetteville, Tenn. Quarterback Tennessee 2002-05. No pro playing experience. College coach: Tennessee 2007-08. Pro coach: Indianapolis Colts 2009-11, Kansas City Chiefs 2012, Denver Broncos 2013, Detroit Lions 2014-18, New York Jets 2019-20, Philadelphia Eagles 2021, Jacksonville Jaguars 2022. Rejoined Colts in 2023.

Zane Fakes, assistant strength and conditioning; born Oct. 19, 1990; Plainfield, Ind. Tight end Ball State 2009-13. No pro playing experience. College coach: Ball State 2015-17. Pro coach: Joined Colts in 2018.

Joe Hastings, assistant special teams: born May 5, 1987; Wichita, Kan. Wide receiver Washburn 2005-10. Pro wide receiver San Francisco 49ers 2011-13, Miami Dolphins 2013. College coach: Michigan 2015-17, Indiana State 2018-19, Mississippi 2020. Pro coach: Joined Colts in 2021.

Richard Howell, head strength and conditioning; born Feb. 19, 1972; Bladenboro, N.C. Quarterback Davidson 1990-93. No pro playing experience. College coach: Davidson 1994-98, North Carolina 1998-99. Pro coach: Barcelona Dragons (NFLE) 1999. Joined Colts in 2000.

TJ Ingels, assistant to the head coach; born Jan. 2, 1988; Sheboygan, Wis. Attended Wisconsin. No college or pro playing experience. College coach: North Carolina State 2013, Pittsburgh 2014, Wisconsin 2015-22. Pro coach: Joined Colts in 2023.

Brent Jackson, defensive quality control; born Feb. 13, 1995; Lafayette, La. Attended Louisiana-Lafayette. No college or pro playing experience. College coach: Louisiana-Lafayette 2015-18, Illinois 2019-20, Auburn 2021, Oregon 2022. Pro coach: Joined Colts in 2022.

Rusty Jones, director of sports performance; born Aug. 14, 1953; Berwick, Maine. Attended Springfield College. No college or pro playing experience. College coach: Springfield College 1979-82. Pro coach: Buffalo Bills 1985-2004, Chicago Bears 2005-12. Joined Colts in 2018.

Cato June, assistant linebackers; born Nov. 18, 1979; Washington, D.C. Safety Michigan 1998-2002. Pro linebacker Indianapolis Colts 2003-06, Tampa Bay Buccaneers 2007-08, Chicago Bears 2009. College coach: Howard 2016-19, Massachusetts 2020, Bowling Green 2021. Pro coach: Joined Colts in 2022.

Sam Khym, functional movement therapist/conditioning; born April 17, 1995; Ardsley, N.Y. Attended Michigan. No college or pro playing experience. Pro coach: Joined Colts in 2022.

Tom Manning, tight ends; born July 22, 1983; Youngstown, Ohio. Offensive tackle Mount Union 2001-05. No pro playing experience. College coach: Toledo 2009-10, Mount Union 2011, Toledo 2012-15, lowa State 2016-17 and 2019-22. Pro coach: Indianapolis Colts 2018. Rejoined Colts in 2023

Brian Mason, special teams coordinator; born Oct. 29, 1986; Zionsville, Ind. Running back Denison 2005-06. No pro playing experience. College coach: Bluffton 2009-11, Kent State 2012, Purdue 2013-14, Ohio State 2015-16, Cincinnati 2018-21, Notre Dame 2022. Pro coach: Joined Colts in 2023.

Payton McCollum, defensive assistant; born April 17, 1990; Winston-Salem, N.C. Wide receiver Catawba 2009-12. No pro playing experience. College coach: Campbell 2015, North Carolina 2018, North Carolina Central 2019, Washington 2020-21, Eastern Michigan 2022. Pro coach: Detroit Lions 2016-17. Joined Colts in 2023.

Doug McKenney, applied sports science/conditioning: born Aug. 16, 1958; Dover, N.H. Attended Mississippi State. No college or pro playing experience. Pro coach: Pittsburgh Penguins (NHL) 1985-89, Hartford Whalers (NHL) 1989-95, Buffalo Sabres (NHL) 1995-2015, Joined Colts in 2018.

Ron Milus, defensive backs; born Nov. 25, 1963; Tacoma, Wash. Cornerback Washington 1982-85. No pro playing experience. College coach: Washington 1991-98, Texas A&M 1999. Pro coach: Denver Broncos 2000-02 and 2011-12, Arizona Cardinals 2003, New York Giants 2004-05, St. Louis Rams 2006-08, Carolina Panthers 2009-10, San Diego/Los Angeles Chargers 2013-20, Las Vegas Raiders 2021. Joined Colls in 2022.



### **INDIANAPOLIS COLTS**

Mike Mitchell, assistant defensive backs; born June 10, 1987; Fort Thomas, Ky. Safety Ohio 2005-08. Pro safety Oakland Raiders 2009-12, Carolina Panthers 2013, Pittsburgh Steelers 2014-17, Indianapolis Colts 2018. Pro coach: Joined Colts in 2022.

Nate Ollie, defensive line: born Jan. 8, 1992: Chicago, III. Defensive lineman Ball State 2010-13. No pro playing experience. College coach: Tennessee 2015-17, Eastern Kentucky 2018. Pro coach: Philadelphia Eagles 2019-20, New York Jets 2021. Joined Colts in 2022.

Matt Raich, assistant defensive line; born Aug. 16, 1970; Monaca, Pa. Linebacker Westminster College 1989-92. No pro playing experience. College coach: Westminster College 1993-94, Robert Morris 1996-98 and 2000-02, Glenville State 1999, Duguesne 2013. Pro coach: Pittsburgh Steelers 2003-06, Arizona Cardinals 2007-12, Detroit Lions 2014-17, Cincinnati Bengals 2018, St. Louis BattleHawks (XFL) 2020. Joined Colts in

DeAndre Smith, running backs; born Nov. 5, 1968; St. Louis. Mo. Quarterback Southwest Missouri State 1987-90. Pro quarterback Calgary Stampeders (CFL) 1992, College coach: Indiana State 1999-2000, Northern Illinois 2001-04, Miami

(Ohio) 2005-07, New Mexico 2008 and 2012, Nevada-Las Vegas 2009. Illinois 2010-11. Syracuse 2013-15, Purdue 2016, North Carolina 2017, Utah State 2018, Texas Tech 2019-21. Pro coach: New York Giants 2022. Joined Colts in 2023.

Richard Smith, linebackers/run game coordinator; born Oct. 17, 1955; Los Angeles, Calif. Offensive lineman Rio Hondo (Calif.) J.C. 1975-76 and Fresno State 1977-78. No pro playing experience. College coach: Rio Hondo (Calif.) J.C. 1979-80, Cal State Fullerton 1981-83. California 1984-86. Arizona 1987. Pro coach: Houston Oilers 1988-92, Denver Broncos 1993-96 and 2011-14, San Francisco 49ers 1997-2002, Detroit Lions 2003-04, Miami Dolphins 2005, Houston Texans 2006-08, Carolina Panthers 2009-10. Atlanta Falcons 2015-16, Los Angeles Chargers 2017-20, Las Vegas Raiders 2021. Joined Colts in 2022.

Tony Sparano Jr., offensive line; born Oct. 22, 1986: Boston, Mass. Defensive end Albany 2006-09. No pro playing experience. No college coaching experience. Pro coach: Hartford Colonials (UFL) 2010, Miami Dolphins 2011, New York Jets 2012-13, Buffalo Bills 2015-16, Jacksonville Jaguars 2017-20. Carolina Panthers 2021. New York Giants 2022. Joined Colts in 2023.

Cam Turner, quarterbacks; born July 29, 1987; Libertyville, III. Quarterback/wide receiver The Citadel 2006-09. No pro playing experience. College coach: The Citadel 2010, Florida International 2013-14. Pro coach: Minnesota Vikings 2011-12, Carolina Panthers 2015-17, Arizona Cardinals 2018-22. Joined Colts in 2023.

Chris Watt, assistant offensive line; Aug. 17, 1990; Glen Ellyn, III. Guard Notre Dame 2009-13. Pro guard San Diego Chargers 2014-16, New Orleans Saints 2017. College coach: Notre Dame 2020 and 2022, Tulane 2021. Pro coach: Joined Colts in

Reggie Wayne, wide receivers; born Nov. 17, 1978; New Orleans, La. Wide receiver Miami (Fla.) 1997-2000. Pro wide receiver Indianapolis Colts 2001-14. No college coaching experience. Pro coach: Joined Colts in 2022.

#### **RECORD HOLDERS**

INDIVIDUAL DECODOS CADEED

INDIVIDUAL RECORD	3—CAREER
Rushing (Yds.)	Edgerrin James, 1999-2005 9,226
Passing (Yds.)	Peyton Manning, 1998-2011 54,828
Passing (TDs)	Peyton Manning, 1998-2011 399
Receiving (No.)	Marvin Harrison, 1996-2008 1,102
Receiving (Yds.)	Marvin Harrison, 1996-2008 14,580
Interceptions	Bobby Boyd, 1960-68
Punting (Avg.)	Pat McAfee, 2009-1646.4
Punt Return (Avg.)	Nyheim Hines, 2018-22
Kickoff Return (Avg.)	Jim Duncan, 1969-71
Field Goals	Adam Vinatieri, 2006-19
Touchdowns (Tot.)	Marvin Harrison, 1996-2008
Points	Adam Vinatieri, 2006-19 1,515
*Sacks	Robert Mathis, 2003-16123.0

INDIVIDUAL RECORDS	S—SINGLE SEASON	
Rushing (Yds.)	Jonathan Taylor, 2021	.1,811
Passing (Yds.)	Andrew Luck, 2014	.4,761
Passing (TDs)	Peyton Manning, 2004	49
Receiving (No.)	Marvin Harrison, 2002	143
Receiving (Yds.)	Marvin Harrison, 2002	.1,722
Interceptions	Tom Keane, 1953	11
Punting (Avg.)	Pat McAfee, 2016	49.3
Punt Return (Avg.)	T.J. Rushing, 2007	13.1
Kickoff Return (Avg.)	Jim Duncan, 1970	35.4
Field Goals	Mike Vanderjagt, 2003	37
Touchdowns (Tot.)	Lenny Moore, 1964	20
	Jonathan Taylor, 2021	20
Points	Mike Vanderjagt, 2003	157
*Sacks	Robert Mathis, 2013	19.5

#### INDIVIDUAL RECORDS—SINGLE GAME

INDIVIDO/IL ILLOON	DO ONTOLL OTHER
Rushing (Yds.)	Jonathan Taylor, 1-3-21
Passing (Yds.)	Peyton Manning, 10-31-04
Passing (TDs)	Peyton Manning, 9-28-03, 11-25-04 6
Receiving (No.)	Reggie Wayne, 10-3-10
Receiving (Yds.)	Raymond Berry, 11-10-57
Interceptions	Many times
	Last time by Mike Prior, 12-20-92
Field Goals	Many times
	Last time by Chase McLaughlin, 12-17-22
Touchdowns (Tot.)	Jonathan Taylor, 11-21-215
Points	Jonathan Taylor, 11-21-21
*Sacks	Johnie Cooks, 11-25-84 4.5

\*Sacks became an official statistic in 1982





202	23 VETERAN RO	OSTEI	R							
						NFL				'22 Games/
No.		Pos.			Birthdate		College	Hometown	How Acq.	Starts
97	Agim, McTelvin		6-3	300	9/25/97	3	Arkansas	Texarkana, Texas	FA-22	0*
81	Alie-Cox, Mo		6-5	267	9/19/93	6	Virginia Commonwealth	J.	FA-17	17/11
92	Avery, Genard		6-0	250	4/26/95	6	Memphis	Grenada, Miss.	FA-23	9/0*
74	Berry, Rashod		6-4	255	10/14/96	3	Ohio State	Lorain, Ohio	FA-22	0*
36	Black, Henry		6-0	204	1/3/97	3	Baylor	Shreveport, La.	FA-22	0*
32	Blackmon, Julian	S		202	8/24/98	4	Utah	Layton, Utah	D3-20	14/11
49	Brown, Pharaoh		6-5	246	5/4/94	6	Oregon	Lyndhurst, Ohio	FA-23	16/8*
38	Brown, Tony		6-0	199	7/13/95	5	Alabama	Beaumont, Texas	FA-22	16/0
96	Bryan, Taven		6-4	291	3/11/96	6	Florida	Casper, Wyo.	UFA(Cle)-23	16/16*
99	Buckner, DeForest		6-7	295	3/17/94	8	Oregon	Waianae, Hawaii	T(SF)-20	17/16
20	Cross, Nick		6-0	212	9/10/01	2	Maryland	Bowie, Md.	D3-22	16/2
43	Denbow, Trevor		5-10		8/26/98	2	Southern Methodist	Corsicana, Texas	FA-22	2/0
57	Domann, JoJo		6-1	230	7/28/97	2	Nebraska	Colorado Springs, Colo.		16/0
16	Dulin, Ashton		6-2	215	5/15/97	5	Malone	Reynoldsburg, Ohio	FA-19	12/2
52	Ebukam, Samson		6-3	245	5/9/95	7	Eastern Washington	Portland, Ore.	UFA(SF)-23	15/15*
4	Ehlinger, Sam		6-2	225	9/30/98	3	Texas	Austin, Texas	D6-21	4/3
33	Flowers, Dallis		6-1	196	6/4/97	2	Pittsburg State	Chicago, III.	FA-22	13/1
44	Franklin, Zaire		6-0	235	7/2/96	6	Syracuse	Philadelphia, Pa.	D7-18	17/17
62	French, Wesley		6-4	307	11/30/96	2	Western Michigan	Benton Harbor, Mich.	FA-22	0*
75	Fries, Will	C/G		305	4/4/98	3	Penn State	Staten Island, N.Y.	D7-21	17/8
37	Funk, Jake		5-10	205	1/11/98	2	Maryland	Gaithersburg, Md.	FA-22	6/0*
7	Gay, Matt		6-0	232	3/15/94	5	Utah	Orem, Utah	UFA(LAR)-23	17/0*
83	Granson, Kylen		6-3	242	3/27/98	3	Southern Methodist	Austin, Texas	D4-21	13/4
64	Hambright, Arlington		6-5	300	1/30/96	2	Colorado	Ypsilanti, Mich.	FA-22	0*
35	Jackson, Deon		5-11	216	2/18/99	3	Duke	Atlanta, Ga.	FA-21	16/2
93	Johnson II, Eric		6-4	299	7/16/98	2	Missouri State	Plainfield, III.	D5-22	14/0
55	Kareem, Khalid		6-4	268	4/28/98	4	Notre Dame	Detroit, Mich.	FA-22	4/0
78	Kelly, Ryan		6-4	307	5/30/93	8	Alabama	West Chester, Ohio	D1-16	17/17
53	Leonard, Shaquille		6-2	230	7/27/95	6	South Carolina State	Lake View, S.C.	D2-18	3/1
94	Lewis, Tyquan		6-3	267	1/30/95	6	Ohio State	Tarboro, N.C.	D2-18	7/4
59	McGrone, Cameron		6-1	236	6/22/00	2	Michigan	Indianapolis, Ind.	FA-22	1/0
6	McKenzie, Isaiah		5-8	173	4/9/95	7	Georgia	Miami, Fla.	FA-23	15/8*
10	Minshew II, Gardner		6-1	225	5/16/96	5	Washington State	Brandon, Miss.	UFA(Phi)-23	5/2*
23	Moore II, Kenny		5-9	190	8/23/95	7	Valdosta State	Valdosta, Ga.	W(NE)-17	12/12
1	Moss, Zack		5-9	205	12/16/97	4	Utah	Hialeah Gardens, Fla.	. ,	13/3*
56	Nelson, Quenton		6-5	330	3/19/96	6	Notre Dame	Holmdel, N.J.	D1-18	17/17
54	Odeyingbo, Dayo		6-6	286	9/24/99	3	Vanderbilt	Brooklyn, N.Y.	D2-21	17/4
61	O'Donnell, Carter		6-5	305	12/23/98	2	Alberta	Calgary, Alberta, Canada		0*
85	Ogletree, Drew		6-5	260	7/28/98	2	Youngstown State	Northridge, Ohio	D6-22	0*
51	Paye, Kwity		6-3	265	11/19/98	3	Michigan	Providence, R.I.	D1-21	12/12
14	Pierce, Alec		6-3	211 301	5/2/00	2	Cincinnati	Glen Ellyn, III.	D2-22 D5-20	16/12 17/3
	Pinter, Danny		6-4		6/19/96		Ball State	South Bend, Ind.		
11	Pittman Jr., Michael	WR		223	10/5/97	4	Southern California	Woodland Hills, Calif.	D2-20	16/16
79 46	Raimann, Bernhard		6-6 6-2	303 238	9/23/97	2 7	Central Michigan	Steinbrunn, Austria	D3-22 FA-16	16/11 17/0
	Rhodes, Luke				12/2/92		William & Mary	Hollidaysburg, Pa.		
34 8	Rodgers Sr., Isaiah		5-10 6-0	176 195	1/7/98 9/8/94	4 7	Massachusetts Hawaii	Tampa, Fla.	D6-20 FA-17	15/9 0*
65	Sanchez, Rigoberto		6-5	290	12/27/94	3	British Columbia	Chico, Calif.		4/0*
72	Shepley, Dakoda Smith, Braden	T		312	3/25/96	5 6	Auburn	Windsor, Ontario, Canada Olathe, Kan.	D2-18	16/16
48	Smith, Kaden		6-5	249	3/23/90 4/24/97	4	Stanford	Flower Mound, Texas		10/10
15	Smith, Vyncint		6-3	195	6/9/96	4	Limestone	Windsheim, Germany	FA-23 FA-22	0*
	,					5		,		
45 90	Speed, E.J. Stewart, Grover		6-4 6-4	227 314	6/1/95 10/20/93	5 7	Tarleton State Albany State	Fort Worth, Texas Camilla, Ga.	D5-19 D4-17	17/5 17/17
17			6-4 6-5	225		3	,			13/0
41	Strachan, Mike Stuard, Grant		6-5 5-11	225	8/13/97 10/15/98	3	Charleston Houston	Freeport, Bahamas Conroe, Texas	D7-21	15/0
28	Taylor, Jonathan		5-11	230	1/19/99	3 4	Wisconsin	Salem, N.J.	T(TB)-22 D2-20	11/11
25	, .		6-1	196	6/26/98	2	Yale		D2-20 D7-22	17/9
20	Thomas II, Rodney	5	0-1	170	0/20/98	۷.	iale	Pittsburgh, Pa.	D1-22	1//9



LSU

2 Virginia

Illinois

Colorado

5

3

Jacksonville, Fla.

Springfield, III.

Englewood, N.J.

Ellenwood, Ga.

FA-23

FA-23

FA-23

D3-22

CB 6-2 192

WR 6-2 202

WR 6-1 210

TE 6-7 253

11/24/95

1/30/96

10/9/98

9/4/96

27 Toliver II, Kevin

12 Turner, Malik

80 Woods, Jelani

8 Winfree, Juwann

3/0\*

3/0\*

15/2



## **INDIANAPOLIS COLTS**

- \* Agim last active with Denver in '21; Avery played nine games with Tampa Bay; Berry last active with Detroit in '21; Black last active with Chicago in '21; P.Brown played 13 games with Cleveland and three with Houston; Bryan played 16 games with Cleveland; Ebukam played 15 games with San Francisco; French spent '22 season on Indianapolis active roster (did not play); Funk played one game with Indianapolis and five with the Los Angeles Rams; Gay played 17 games with the Los Angeles Rams; Hambright last active with Chicago in '21; McKenzie played 15 games with Buffalo; Minshew played five games with Philadelphia; Moss played eight games with Indianapolis and five with Buffalo; O'Donnell missed '22 season because of injury; Ogletree missed '22 season because of injury; Shepley played four games with Dallas; K.Smith last active with the New York Giants in '21; V.Smith last active with New York Jes in '21; Toliver last active with Ballimore in '21; Turner played three games with San Francisco; Winfree played three games with Green Bay.
- t Colts traded for Moss (BUF).

Players lost through unrestricted free agency (six): WR Parris Campbell (NYG, 17 games in '22); DT Byron Cowart (KC, 17); CB Brandon Facyson (LV, 16); K Chase McLaughlin (TB, 16); LB Bobby Okereke (NYG, 17); T Matt Pryor (SF, 16).

Also played with Colts in '22—DE Ben Banogu (16 games); K Rodrigo Blankenship (one); DE Kameron Cline (three); WR Keke Coutee (eight); QB Nick Foles (three); CB Stephon Gilmore (16); P Matt Haack (17); RB Nyheim Hines (seven); TE Nikola Kalinic (seven); T Dennis Kelly (17); RB Phillip Lindsay (three); S Rodney McLeod Jr. (17); DE Yannick Ngakoue (15); DE Ifeadi Odenigbo (13); WR Dezmon Patmon (one); RB D'Vonte Price (one); LB Forrest Rhyne (three); QB Matt Ryan (13); RB Jordan Wilkins (four); DT Chris Williams (five).

#### FIRST-YEAR ROSTER

FIRST-YEAR RU	SIER						
Name	Pos.	Ht.	Wt.	Birthdate	College	Hometown	How Acq.
Adams, Tyler	WR	5-11	195	8/3/98	Butler	Louisville, Ohio	FA
Adebawore, Adetomiwa	DT	6-2	282	3/4/01	Northwestern	Kansas City, Mo.	D4
Anderson, Liam	LB	6-3	226	4/30/00	Holy Cross	Flanders, N.J.	FA
Baker Jr., Darrell (1)	CB	6-1	190	3/27/98	Georgia Southern	Hephzibah, Ga.	FA-22
Brents, JuJu	CB	6-3	198	1/18/00	Kansas State	Indianapolis, Ind.	D2
Case, Kody	WR	5-10	182	9/11/98	Illinois	Sammamish, Wash.	FA
Coleman, Cole	CB	5-9	188	6/25/00	Elon	Raleigh, N.C.	FA
Dabo, Marcel (1)	S	6-0	208	1/10/00	Stuttgart	Reutlingen, Germany	FA-22
Downs, Josh	WR	5-9	171	8/12/01	North Carolina	Suwanee, Ga.	D3
Ekiyor, Emil	G	6-2	315	1/22/00	Alabama	Indianapolis, Ind.	FA
Fernea, Ethan (1)	WR	6-0	195	3/2/98	UCLA	Dripping Springs, Texas	FA-22
Freeland, Blake	T	6-7	302	5/3/01	Brigham Young	Herriman, Utah	D4
Havrisik, Lucas (1)	K	6-2	187	9/29/99	Arizona	Toronto, Ontario, Canada	FA-22
Hull, Evan	RB	5-10	209	10/26/00	Northwestern	Maple Grove, Minn.	D5
Jones, Jaylon	CB	6-2	203	4/3/02	Texas A&M	Cibolo, Texas	D7
King, Johnny	WR	6-5	209	9/29/99	Southeast Missouri State	Lauderdale Lakes, Fla.	FA
Leo, Titus	DE	6-3	245	8/26/99	Wagner	Sheepshead Bay, N.Y.	D6
Maddox, Aaron	S	5-11	203	10/12/97	Campbell	North Augusta, S.C.	FA
Mallory, Will	TE	6-4	239	6/22/99	Miami (Fla.)	Jacksonville, Fla.	D5
Murray, Jordan (1)	T	6-9	346	5/17/97	North Texas	Coppell, Texas	FA-22
Mutin, Donavan	LB	6-0	227	9/22/00	Houston	Spring, Texas	FA
Olubi, Segun (1)	LB	6-0	225	11/1/99	San Diego State	Philadelphia, Pa.	FA-22
Richardson, Anthony	QB	6-4	244	5/22/02	Florida	Gainesville, Fla.	D1
Rush, Darius	CB	6-2	198	2/22/00	South Carolina	Kingstree, S.C.	D5
Sampson, Caleb	DT	6-3	306	7/28/98	Kansas	Saint Rose, La.	FA
Scott, Daniel	S	6-1	208	10/26/98	California	Pasadena, Calif.	D5
Scott, Zavier	WR	6-1	219	7/17/99	Maine	Fort Hood, Texas	FA
Vanderslice, Matthew	T	6-8	329	1/25/99	Northern Iowa	Olathe, Kan.	FA
Witt, Jake	T	6-7	302	2/7/00	Northern Michigan	Bruce Crossing, Mich.	D7
Woods, Jamal	DT	6-2	294	6/14/99	Illinois	Hueytown, Ala.	FA

The term <u>NFL Rookle</u> is defined as a player who is in his first season of professional football and has not been on the roster of another professional football team for any regular-season or postseason games. A <u>Rookle</u> is designated by an "R" on NFL rosters. Players who have been active in another professional football league or players who have NFL experience, including either preseason training camp or being on an Active List or Inactive List, or on Reserve/Injured or Reserve/Physically Unable to Perform for fewer than six regular-season games, are termed <u>NFL First-Year Players</u>. An <u>NFL First-Year Player</u> is designated by a "1" on NFL rosters. Thereafter, a player is credited with an additional year of experience for each season in which he accumulates six games on the Active List or Inactive List, or on Reserve/Injured or Reserve/Physically Unable to Perform.

Log on to www.colts.com for an up-to-date roster.







#### **American Football Conference South Division**

TIAA Bank Field 1 TIAA Bank Field Drive Jacksonville, FL 32202 Telephone: (904) 633-6000

Team Colors: Teal, Black and Gold

#### **2023 SCHEDULE**

**PRESEASON** 

Aug. 12 at Dallas5:00 PN	Λ						
Aug. 19 at Detroit1:00 PN	Λ						
Aug. 26 Miami7:00 PN	Λ						
3							
REGULAR SEASON							
Sept. 10 at Indianapolis1:00 PN	Λ						
Sept. 17 Kansas City1:00 PN	Λ						
Sept. 24 Houston1:00 PN	Λ						
Oct. 1 Atlanta (London)9:30 AN	Λ						
Oct. 8 vs. Buffalo (London)9:30 AN	Λ						
Oct. 15 Indianapolis1:00 PN	Λ						
Oct. 19 at New Orleans (Thu)8:15 PN	Λ						
Oct. 29 at Pittsburgh1:00 PN	Λ						
BYE							
Nov. 12 San Francisco1:00 PN	Λ						
Nov. 19 Tennessee1:00 PM	Λ						
Nov. 26 at Houston1:00 PN	Λ						
Dec. 4 Cincinnati (Mon)8:15 PM	Λ						
Dec. 10 at Cleveland1:00 PN	Λ						
Dec. 17 Baltimore8:20 PM	Λ						
Dec. 24 at Tampa Bay4:05 PN	Λ						
Dec. 31 Carolina1:00 PM	Λ						
TBD at TennesseeTBD	)						
*All times ET; During the Flex Scheduling							
Windows, the games initially scheduled							
for Sunday Night Football, Monday							
Night Football, and Thursday Night							

Stadium: TIAA Bank Field

subject to change.

1 TIAA Bank Field Drive Jacksonville, FL 32202

Football are tentatively scheduled and

Opened: 1995 Capacity: 67,858 Playing Surface: Grass

Training Camp:

TIAA Bank Field 1 TIAA Bank Field Drive Jacksonville, FL 32202

#### **CLUB OFFICIALS**

Owner: Shad Khan President: Mark Lamping General Manager: Trent Baalke Chief Football Strategy Officer: Tony Khan Chief Operating Officer: Chad Johnson Executive Vice President and Chief Legal Officer: Megha Parekh

Senior Vice President of Corporate

Partnerships: Scott Massey
Senior Vice President and Chief Community Impact Officer: Whitney Meyer

Senior Vice President of Real Estate and Development: Drew Frick

Senior Vice President and Chief Financial Officer: Mark Sirota

Senior Vice President and Chief Communications Officer: John Dever

Senior Vice President of Jaguars Foundation and Community Impact: Peter Racine Vice President of People and Culture: Jessica Jones

Assistant General Manager: Ethan Waugh Director of College Scouting: Michael Davis
Director of Roster Management:

Trip MacCracken Director of Player Assessment: Ryan Stamper Director of Player Engagement and Youth Football: Marcus Pollard

Director of Football Administration: Tim Walsh Player Personnel Coordinator: Drew Hughes National Scouts: Tom McConnaughey, John Stevenson

Area Scouts: Dave McCloughan, Ricky Thomas Jr.

College Scouts: Casey Belongia, Jason Des Jarlais, Jarrod Highberger, Marty Miller, Brian Squeglia

NFS Scout: Antonio Robinson Pro Scout: Steve Sabo

Vice President of Coaching Analytics: Ryan Paganetti

Vice President of Player Health & Performance: Jeff Ferguson Senior Director of Football Technology and Special Projects: Mike Perkins

Director of Football Operations: Hamzah Ahmad

Director of Team Security: Skip Richardson Director of Performance Nutrition: Mindy Black Head Equipment Manager: George Pellicer Vice President of Production:

Patrick Kavanagh Vice President of Partnership Activations: Anne Boccuzzi

Vice President of Decision Science: Arri Landsman-Roos

Vice President of Sales and Marketing: Chris Gargani

Vice President and Chief Information Officer: Mike Webb

Vice President of UK Operations: Maria Gigante

Vice President of Facility Operations: Ryan Prep

Vice President of Social Responsibility and Impact: T-Neisha Tate

Vice President of Corporate Partnerships: Mike DeMartino

Vice President, Partnership Development: Matt Rickoff

Director of Communications: Amanda Holt Manager of Public Relations: David Wolf Public Relations Coordinator: Dylan Morton

### COACHING HISTORY

(197-269-0)

( ,							
Records include postseason games							
1995-2002	Tom Coughlin	72-64-0					
2003-11	Jack Del Rio*	69-73-0					
2011	Mel Tucker	2-3-0					
2012	Mike Mularkey	2-14-0					
2013-16	Gus Bradley**	14-48-0					
2016-20	Doug Marrone	25-44-0					
2021	Urban Meyer***	2-11-0					
2021	Darrell Bevell	1-3-0					
2022-	Doug Pederson	10-9-0					
*Released after 11 games in 2011							
**Released after 14 games in 2016							

### PAID ATTENDANCE, 2022

Single-season home record, 561,472 (1998)

\*\*\*Released after 13 games in 2021

Home 485,433 Away 566,159 Total 1,051,592 Single-game home record, 74,143 (12/28/98), TIAA Bank Field 86,215 (10/30/22), Wembley Stadium

#### 2023 DRAFT CHOICES

20	23 DKAFI C	HOICES					
Rd	Name	Pos	College				
1	Anton Harrison	Τ	Oklahoma				
2	Brenton Strange	TE	Penn State				
3	Tank Bigsby	RB	Auburn				
4	Ventrell Miller	LB	Florida				
4	Tyler Lacy	DE	Oklahoma State				
5	Yasir Abdullah	LB	Louisville				
5	Antonio Johnson	DB	Texas A&M				
6	Parker Washington	WR	Penn State				
6	Christian Braswell	DB	Rutgers				
6	Erick Hallett	DB	Pittsburgh				
7	Cooper Hodges	G	Appalachian State				
7	Raymond Vohasek	NT	North Carolina				
7	Derek Parish	RB	Houston				





### **2022 TEAM RECORD**

REGUI A	R SEASON (9-8)	
Date	Opponent	Result
Sept. 11	at Washington	L 22-28
Sept. 18	INDIANAPOLIS	W 24-0
Sept. 25	at L.A. Chargers	W 38-10
Oct. 2	at Philadelphia	L 21-29
Oct. 9	HOUSTON	L 6-13
Oct. 16	at Indianapolis	L 27-34
Oct. 23	N.Y. GIANTS	L 17-23
Oct. 30	DENVER	L 17-21
Nov. 6	LAS VEGAS	W 27-20
Nov. 13	at Kansas City	L 17-27
Nov. 27	BALTIMORE	W 28-27
Dec. 4	at Detroit	L 14-40
Dec. 11	at Tennessee	W 36-22
Dec. 18	DALLAS (OT)	W 40-34
Dec. 22	at N.Y. Jets	W 19-3
Jan. 1	at Houston	W 31-3
Jan. 7	TENNESSEE	W 20-16

## POSTSEASON (1-1)

Date	Opponent	Result
Jan. 14	L.A. CHARGERS	W 31-30
Jan. 21	at Kansas City	L 20-27

### SCORE BY PERIODS

Team	69	123	105	101	6 —	404
Onnonents	75	128	45	102	0 —	350

### 2022 TEAM STATISTICS

ZUZZ TEAW STAT	131103	
	Team	Орр.
Total First Downs	352	350
Rushing	114	114
Passing	208	211
Penalty	30	25
3rd Down: Made/Att	90/215	95/220
3rd Down Pct.	41.9	43.2
4th Down: Made/Att	14/27	10/31
4th Down Pct.	51.9	32.3
Possession Avg.	29:42	30:18
Total Net Yards	6075	6006
Avg. Per Game	357.4	353.3
Total Plays	1072	1106
Avg. Per Play	5.7	5.4
Net Yards Rushing	2116	1951
Avg. Per Game	124.5	114.8
Total Rushes	448	470
Net Yards Passing	3959	4055
Avg. Per Game	232.9	238.5
Sacked/Yards Lost	28/189	35/203
Gross Yards	4148	4258
Att./Completions	596/394	601/385
Completion Pct.	66.1	64.1
Had Intercepted	9	14
Punts/Average	58/49.3	60/46.5
Net Punting Avg.	58/43.8	60/41.0
Penalties/Yards	90/674	90/683
Fumbles/Ball Lost	19/13	23/13
Touchdowns	45	39
Rushing	16	14
Passing	25	25
Returns	4	0

### 2022 INDIVIDUAL STATISTICS

PASSING	Att	Cmp	Yds	Cmp%	Yds/Att	TD	TD%	Int	Int%	LG	Sk/Lost	Rtng
Lawrence	584	387	4113	66.3	7.04	25	4.3	8	1.4	59t	27/184	95.2
Beathard	11	7	35	63.6	3.18	0	0.0	1	9.1	11	1/5	30.5
Kirk	1	0	0	0.0	0.00	0	0.0	0	0.0		0/0	39.6
Team	596	394	4148	66.1	6.96	25	4.2	9	1.5	59t	28/189	93.9
Opponents	601	385	4258	64.1	7.08	25	4.2	14	2.3	62	35/203	89.1

Opponents		00		303	423	0 0	4. 1		
	TD	TD	TD	TD					
SCORING	Tot	Rul	Rec	Rt	PAT	FG:	Saf	Pts	
Patterson	0	0	0	0	36/37	30/35	0	126	
Kirk	8	0	8	0			0	48	
Etienne	5	5	0	0			0	32	
Z.Jones	5	0	5	0			0	32	
Lawrence	5	5	0	0			0	30	
Engram	4	0	4	0			0	26	
J.Robinson	4	3	1	0			0	24	
Agnew	3		3	0			0	20	
Hasty	3	2	1	0			0	18	
M.Jones	3	0	3	0			0	18	
Allen	1	0	0	1			0	6	
Ty.Campbell	1	0	0	1			0	6	
Cisco	1	0	0	1			0	6	
Conner	1	1	0	0			0	6	
Jenkins	1	0	0	1			0	6	
Team	45	16	25	4	36/37	30/35	0	404	
Opponents						26/27		350	
2-Pt Conv: A					Etien	ne, Z.J	lone	?S.	
Team 4-7, C	ррс	nen	ts 4	-7.					

RUSHING	No.	Yds	Avg	LG	TD
Etienne	220	1125	5.1	62t	5
J.Robinson	81	340	4.2	50t	3
Lawrence	62	291	4.7	24	5
Hasty	46	194	4.2	61t	2
Agnew	12	86	7.2	30	0
Conner	12	42	3.5	8	1
Z.Jones	4	18	4.5	14	0
Engram	2	13	6.5	13	0
Kirk	5	11	2.2	5	0
Beathard	4	-4	-1.0	-1	0
Team	448	2116	4.7	62t	16
Opponents	470	1951	4.2	50	14

Beathard	4	-4	-1.0	-1	0
Team	448	2116	4.7	62t	16
Opponents	470	1951	4.2	50	14
RECEIVING	No.	Yds	Avg	LG	TD
Kirk	84	1108	13.2	49	8
Z.Jones	82	823	10.0	59t	5
Engram	73	766	10.5	36	4
M.Jones	46	529	11.5	37	3
Etienne	35	316	9.0	30	0
Agnew	23	187	8.1	24	3
Hasty	20	126	6.3	28t	1
Arnold	9	135	15.0	26	0
J.Robinson	9	46	5.1	10	1
Manhertz	6	42	7.0	21	0
Farrell	4	40	10.0	15	0
T.Jones	3	30	10.0	20	0
Team	394	4148	10.5	59t	25
Opponents	385	4258	11.1	62	25

INTERCEPTIONS	No.	Yds	Avg	LG	TD
Cisco	3	72	24.0	59t	1
Jenkins	3	64	21.3	52t	1
Lloyd	3	42	14.0	19	0
Ty.Campbell	3	32	10.7	29	0
Wingard	1	13	13.0	13	0
Walker	1	9	9.0	9	0
Team	14	232	16.6	59t	2
Opponents	9	60	6.7	29	0

PUNTING	No.	Yds	Avg	Net	ΤB	In20	LG	В
Cooke	58	2862	49.3	43.8	6	24	70	0
Team	58	2862	49.3	43.8	6	24	70	0
Opponents	60	2788	46.5	41.0	5	21	60	0

## PUNT

RETURNS	Ret	FC	Yds	Avg	LG	TD
Agnew	25	12	205	8.2	22	0
Kirk	4	2	25	6.3	10	0
Team	29	14	230	7.9	22	0
Onnonents	20	10	203	7.0	10	0

KICKOFF RETURNS	No.	Yds	Avg	LG	TD
Agnew	21	547	26.0	54	0
Claybrooks	4	77	19.3	22	0
Hasty	4	97	24.3	29	0
Team	29	721	24.9	54	0
Opponents	41	882	21.5	39	0

### FIELD

GOALS	1-19	20-29	30-39	40-49	50+
Patterson	0/0	8/8	10/11	10/13	2/3
Team	0/0	8/8	10/11	10/13	2/3
Onnonents	n/n	7/7	8/8	5/5	6/7

No
.7.0
.5.0
.4.5
.3.5
.3.0
.2.5
.2.0
.1.5
.1.5
.1.5
.1.0
.1.0
.1.0
35.0
28.0







#### 2023 COACHING STAFF

Doug Pederson, Head Coach

Pro Career: Two-time Super Bowl champion Doug Pederson was named the eighth head coach in Jaguars history on Feb. 3, 2022. In 2022, he led the Jaguars to a 9-8 regular-season record, an AFC South title and a playoff win. Pederson joined the Jaquars after spending five seasons as the head coach (2016-20) of the Philadelphia Eagles, compiling a 46-39-1 record during the regular season and postseason. During his time in Philadelphia, the Eagles made the playoffs in three consecutive seasons (2017-19) and won two NFC East titles (2017 and 2019). In 2017, Pederson led the Eagles to their first-ever Super Bowl Championship in Super Bowl LII with a 41-33 victory against the Patriots. Prior to arriving in Philadelphia, Pederson served as the offensive coordinator of the Kansas City Chiefs from 2013-15, helping the team post a 31-17 regular-season record over three seasons. Pederson helped QB Alex Smith experience the most productive stretch of his career with three consecutive 3,000-yard seasons. Before joining Kansas City, Pederson coached the quarterbacks in Philadelphia from 2011-12. In his first year in that role, Pederson saw Michael Vick become the second quarterback in NFL history to top the 3,000-yard passing and 500-yard rushing plateaus in consecutive seasons. A 12-year NFL veteran, Pederson played quarterback for the Green Bay Packers, Miami Dolphins, Philadelphia Eagles and Cleveland Browns after originally being drafted by the Carolina Panthers in the 1995 expansion draft. He was coached by three of the most successful coaches in NFL history: Don Shula, Mike Holmgren and Andy Reid. Pederson played for Green Bay from 1996-98 and 2001-04 and was part of Packers teams that won Super Bowl XXXI, two NFC championships (1996 and 1997) and six division titles. Career record: 56-48-1. Background: The Bellingham, Wash., native attended Northeast Louisiana (now Louisiana Monroe), where he was a three-year starter at quarterback. He finished his career with 6,445 yards and 33 touchdowns on 571-of-1,032 passing. Made his, coaching debut as head coach at Calvary Baptist Academy in Shreveport, La., from 2005-08.

**Personal**: Born Jan. 31, 1968. He and his wife, Jeannie, have three sons, Drew, Josh and Joel.

### ASSISTANT COACHES

Richard Angulo, tight ends; born Aug. 13, 1980; Santa Ana, Calif. Tight end Western New Mexico. Pro tight end St. Louis Rams 2003, Minnesota Vikings 2005, Jacksonville Jaguars 2007-08. College coach: Trinity International 2012-13. Pro coach: Baltimore Ravens 2014-21. Joined Jaguars in 2022.

Greg Austin, offensive quality control, born Nov. 19, 1984; Houston, Texas. Offensive line Nebraska 2003-06. No pro playing experience. College coach: Oregon 2010-12, Central Florida 2016-17, Nebraska 2018-21, Florida International 2022. Pro coach: Philadelphia Eagles 2013-15. Joined Jaguars in 2023.

Andrew Breiner, assistant quarterbacks; born July 9, 1984; Hummelstown, Pa. Wide receiver Lock Haven 2003-06. No pro playing experience. College coach: Lock Haven 2006, Allegheny 2007-08, Connecticut 2009-11, Fordham 2012-17, Mississippi State 2018-19, Florida International 2021. Pro coach: Philadelphia Eagles 2020. Joined Jaguars in 2022.

Brentson Buckner, defensive line; born Sept. 30, 1971; Columbus, Ga. Defensive lineman Clemson 1990-93. Pro defensive lineman Pittsburgh Steelers 1994-96, Cincinnati Bengals 1977, San Francisco 49ers 1998-2000 and Carolina Panthers 2001-05. College coach: Northside Christian Academy 2008-09. Pro coach: Arizona Cardinals 2013-17, Tampa Bay Buccaneers 2018, Las Vegas Raiders 2019, Arizona Cardinals 2020-21. Joined Jaguars in 2022

Mike Caldwell, defensive coordinator; born Aug. 31, 1971; Oak Ridge, Tenn. Linebacker Middle Tennessee State 1989-92. Pro linebacker Cleveland Browns 1993-95, Baltimore Ravens 1996, Arizona Cardinals 1997, Philadelphia Eagles 1998-2001, Chicago Bears 2002, Carolina Panthers 2003. Pro coach: Philadelphia Eagles 2008-12, Arizona Cardinals 2013-14, New York Jets 2015-18, Tampa Bay Buccaneers 2019-21. Joined Jaguars in 2022

Heath Farwell, special teams coordinator; born Dec. 31, 1981; Corona, Calif. Linebacker San Jose State 2000, San Diego State 2002-04. Pro linebacker: Minnesota Vikings 2005-10, Seattle Seahawks 2011-14. Pro coach: Seattle Seahawks 2016-17, Carolina Panthers 2018, Buffalo Bills 2019-21. Joined Jaquars in 2022.

Tony Gilbert, inside linebackers; born Oct. 5, 1974; Bethlehem, Pa. Linebacker Georgia 2000-03. Pro linebacker Arizona Cardinals 2003, Jacksonville Jaguars 2003-07 and 2010, Atlanta Falcons 2008-09. College coach: Georgia 2011, Auburn 2012, East Mississippi CC 2013, Georgia Military College 2013, John Milledge Academy 2014, North Carolina 2015-17, Central Florida 2018-19 Pro coach: Joined Jaquars in 2020.

Cody Grimm, safeties; born Feb. 26, 1987; Fairfax, Va. Safety Virginia Tech 2006-09. No pro playing experience. College coach: Virginia Tech 2014-17. Pro safety: Tampa Bay Buccaneers 2010-12. Pro coach: Tampa Bay Buccaneers 2019-21. Joined Jaouars in 2022.

Chad Hall, wide receivers; born May 23, 1986; Atlanta, Ga. Wide receiver Air Force 2004-08. Pro wide receiver Philadelphia Eagles 2010-12, San Francisco 49ers 2012-13, Kansas City Chiefs 2013, Jacksonville Jaguars 2014. Pro coach: Buffalo Bills 2017-22. Joined Jaguars in 2023.

Nick Holz, passing game coordinator; born March 26, 1984: Danville. Calif. Wide receiver Colorado

2004-06. No pro playing experience. College coach: Nebraska 2007, Stanford 2008-10, Nevada-Las Vegas 2022. Pro Coach: Oakland/Las Vegas Raiders 2012-21. Joined Jaquars in 2023.

Mike McCoy, quarterbacks; born April 1, 1972; San Francisco, Calif. Quarterback Long Beach State 1990-91, Utah 1993-94. Pro quarterback Denver Broncos 1995, Green Bay Packers 1995, San Francisco 49ers 1997, Philadelphia Eagles 1998. Pro coach: Carollina Panthers 2000-08, Denver Broncos 2009-12, San Diego Chargers 2013-16 (head coach), Denver Broncos 2017, Arizona Cardinals 2018. Joined Jaguars in 2022.

Bernie Parmalee, running backs; born Sept. 16, 1967; Jersey City, N.J. Running back Ball State 1988-91. Pro running back Miami Dolphins 1992-98, New York Jets 1999-2000. College coach: Notre Dame 2005-09. Pro coach: Miami Dolphins 2002-04, Kansas City Chiefs 2010-12, Oakland Raiders 2015-17, Atlanta Falcons 2018-20. Joined Jaguars in 2021

Phil Rauscher, offensive line: born June 2, 1985; Carlsbad, Calif. Offensive lineman UCLA 2003-05. No pro playing experience. College coach: UCLA 2006-09, Dixie State 2010, Utah 2011, Hawaii 2012-13, California Lutheran 2014. Pro coach: Denver Broncos 2015-17, Washington Redskins 2018-19, Minnesota Vikings 2020-21. Joined Jaquars in 2022.

Patrick Reilly, defensive quality control; born Dec. 22, 1991; Levittown, N.Y. Attended SUNY Cortland. No college or pro playing experience. College coach: SUNY Cortland 2011-13, Syracuse 2013, SUNY Brockport 2014, Syracuse 2014-15, UCLA 2016-17, Alabama 2018-20. Pro coach: Joined Jaquars in 2021.

Rory Segrest, assistant defensive line; born Feb. 22, 1977; Waycross, Ga. Attended Alabama. No pro or college coaching experience. College coach: Auburn 1997-99, Southeast Missouri State 1999-2001, Samford 2002-05 and 2011-13, Arkansas 2014-16, Louisiana 2018-21. Pro coach: Philadelphia Eagles 2006-10. Joined Jaguars in 2022.

Bill Shuey, outside linebackers; born Jan. 17, 1990; Orangeburg, S.C. Attended West Virginia. No college or pro playing experience. College coach: West Chester 2012-13, Widener 2014-17. Pro coach: Philadelphia Eagles 2001-10, Chicago Bears 2018-21. Joined Jaguars in 2022.

Press Taylor, offensive coordinator; born Jan. 13, 1988: Norman, Okla. Quarterback Butler (Kan.) CC 2007-08, Marshall 2009-10. No pro playing experience. College coach: Tulsa 2011-12. Pro coach: Philadelphia Eagles 2013-20, Indianapolis Colts 2021. Joined Jaguars in 2022.





Tyler Tettleton, assistant running backs; born Nov. 21, 1990; Norman, Okla. Quarterback Ohio 2009-13. No pro playing experience. College coach: Oklahoma 2015-17, LSU 2020, Ohio 2021. Pro coach: Cleveland Browns 2019. Joined Jaguars in 2022.

Luke Thompson, assistant special teams; born Oct. 13, 1976; Worcester, Mass. Attended Assumption College. No college or pro playing experience. College coach: Bowdoin 1998, Holy Cross 1999-2000, Amherst College 2002-03, Harvard 2004-05, Georgetown 2006-11 and 2014-16, Army 2012-13, Lafayette College 2017-18. Pro coach: Philadelphia Eagles 2019-20. Joined Jaguars in 2022.

Deshea Townsend, passing game coordinator/cornerbacks; born Sept. 8, 1975; Batesville, Miss. Cornerback Alabama 1994-98. Pro cornerback Pittsburgh Steelers 1998-2009, Indianapolis C010. College coach: Mississippi State 2013-15. Pro coach: Arizona Cardinals 2011-12, Tennessee Titans 2016-17, New York Glants 2018, Chicago Bears 2019-21. Joined Jaguars in 2022.

Todd Washington, assistant offensive line; born July 19, 1976; Nassawadox, Va. Offensive lineman Virginia Tech 1994-97. Pro offensive lineman Tampa Bay Buccaneers 1998-2002, Houston Texans 2003-05. College coach: San Diego 2007-09. Pro coach: Hartford Colonials (UFL) 2010, Baltimore Ravens 2011-16, Chicago Bears 2017, Miami Dolphins 2018, Orlando Apollos (AAF) 2018-

19, D.C. Defenders (XFL) 2019, New York Jets 2019-20. Joined Jaguars in 2021.

Nick Williams, offensive quality control; born July 27, 1993; Rocklin, Calif. Wide receiver Humboldt State 2011-13. No pro playing experience. College coach: Humboldt State 2016-17. Pro coach: Philadelphia Eagles 2018-20. Joined Jaguars in 2022

#### RECORD HOLDERS

\*Sacks

INDIVIDUAL RECORD	S—CAREER
Rushing (Yds.)	Fred Taylor, 1998-2008
Passing (Yds.)	Mark Brunell, 1995-2003
Passing (TDs)	Mark Brunell, 1995-2003
Receiving (No.)	Jimmy Smith, 1995-2005
Receiving (Yds.)	Jimmy Smith, 1995-2005
Interceptions	Rashean Mathis, 2003-12
Punting (Avg.)	Logan Cooke, 2018-22 47.0
Punt Return (Avg.)	Bobby Shaw, 2002
Kickoff Return (Avg.)	Maurice Jones-Drew, 2006-1326.0
Field Goals	Josh Scobee, 2004-14
Touchdowns (Tot.)	Maurice Jones-Drew, 2006-13 81
Points	Josh Scobee, 2004-141,022

Tony Brackens, 1996-2003 . . . . . . . . . . 55.0

### INDIVIDUAL RECORDS—SINGLE SEASON

Rushing (Yds.) Maurice Jones-Drew, 2011	1,000
Passing (Yds.) Blake Bortles, 2015	4,428
Passing (TDs) Blake Bortles, 2015	35
Receiving (No.) Jimmy Smith, 1999	116
Receiving (Yds.) Jimmy Smith, 1999	1,636
Interceptions Rashean Mathis, 2006	8
Punting (Avg.) Logan Cooke, 2022	49.3
Punt Return (Avg.) Rashad Greene Sr., 2015	16.7
Kickoff Return (Avg.) Maurice Jones-Drew, 2006	27.7
Field Goals Josh Lambo, 2019	33
Touchdowns (Tot.) Fred Taylor, 1998	17
Points Mike Hollis, 1997	134
*Sacks Calais Campbell, 2017	14.5

#### INDIVIDUAL RECORDS—SINGLE GAME

INDIVIDUAL RECORDS—SINGLE GAINE						
Rushing (Yds.)	Fred Taylor, 11-19-00					
Passing (Yds.)	Mark Brunell, 9-22-96					
Passing (TDs)	Blake Bortles, 12-6-15 5					
Receiving (No.)	Keenan McCardell, 10-20-96 16					
Receiving (Yds.)	Jimmy Smith, 9-10-00					
Interceptions	Many times					
	Last time by Rayshawn Jenkins, 12-18-22					
Field Goals	Mike Hollis, 12-1-96, 11-30-97, 9-10-00 .5					
	Josh Scobee, 11-25-07, 10-10-10 5					
Touchdowns (Tot.)	James Stewart, 10-12-97 5					
Points	James Stewart, 10-12-97					
*Sacks	Calais Campbell, 9-10-17 4.0					

\*Sacks became an official statistic in 1982





202	2023 VETERAN ROSTER									
١				140	D:	NFL	0 "			'22 Games/
No.	Name	Pos.			Birthdate			Hometown	How Acq.	Starts
39	Agnew, Jamal		5-10	190	4/3/95	7	San Diego	San Diego, Calif.	UFA(Det)-21	15/0
41	Allen, Josh	OLB		255	7/13/97	5	Kentucky	Montclair, N.J.	D1-19	17/17
78	Bartch, Ben		6-6	315	7/22/98	4	St. John's(Minn.)	Dayton, Ore.	D4-20	5/5
3	Beathard, C.J.		6-2	215	11/16/93	7	lowa	Franklin, Tenn.	UFA(SF)-21	4/0
67	Brewer, Chandler		6-6	320	6/12/97	4	Middle Tennessee State		FA-23	6/4
30	Brown, Montaric		6-0	190 200	8/24/99	2	Arkansas	Ashdown, Ark.	D7-22	8/1
29 32	Campbell, Tevaughn Campbell, Tyson		6-0 6-1	195	6/14/93 3/17/00	5	Regina Georgia	Toronto, Ontario, Canada	FA-22 D2-21	5/0 17/17
45	Chaisson, K'Lavon	OLB		245	7/25/99	4	LSU	Miramar, Fla. Houston, Texas	D1-20	9/0
5	Cisco, Andre		6-0	210	3/23/00	3	Syracuse	Queens, N.Y.	D3-21	15/15
6	Claybrooks, Chris		5-9	180	7/17/97	4	Memphis	Nashville, Tenn.	D7-20	17/0
24	Conner, Snoop		5-10	222	8/1/00	2	Mississippi	Hattiesburg, Miss.	D5-22	8/0
9	Cooke, Logan		6-5	230	7/28/95	6	Mississippi State	Darbun, Miss.	D7b-18	17/0
64	Cronk, Coy		6-4	318	1/18/98	2	lowa	Lafayette, Ind.	FA-21	3/0
47	Dixon, De'Shaan	OLB	6-4	247	12/16/98	2	Norfolk State	Chesapeake, Va.	FA-22	3/0
98	Dogbe, Michael		6-3	280	5/5/96	5	Temple	Morris Plains, N.J.	UFA(Ari)-23	13/4*
17	Engram, Evan	TE	6-3	240	9/2/94	7	Mississippi	Powder Springs, Ga.	UFA(NYG)-22	17/14
1	Etienne Jr., Travis	RB	5-10	215	1/26/99	3	Clemson	Jennings, La.	D1-21	17/12
89	Farrell, Luke	TE	6-5	250	10/14/97	3	Ohio State	Perry, Ohio	D5-21	17/0
94	Fatukasi, Folorunso	DL	6-4	318	3/4/95	6	Connecticut	Far Rockaway, N.Y.	UFA(NYJ)-22	14/13
79	Fortner, Luke	OL	6-4	307	5/15/98	2	Kentucky	Sylvania, Ohio	D3-22	17/0
96	Gotsis, Adam	DL	6-4	290	9/23/92	8	Georgia Tech	Melbourne, Australia	FA-21	15/1
52	Hamilton, DaVon		6-4	335	2/1/97	4	Ohio State	Pickerington, Ohio	D3-20	17/14
83	Harris, Jacob	WR		211	4/16/97	3	Central Florida	Palm Harbor, Fla.	FA-23	7/0*
22	Hasty, JaMycal		5-8	205	9/12/96	4	Baylor	Longview, Texas	W(SF)-22	17/0
37	Herndon, Tre		5-11	190	3/5/96	6	Vanderbilt	Chattanooga, Tenn.	FA-18	15/1
2	Jenkins, Rayshawn		6-1	200	1/25/94	7	Miami (Fla.)	St. Petersburg, Fla.	UFA(LAC)-21	17/17
57	Johnson, Caleb		6-2	220	7/28/98	3	Houston Baptist	Point Loma, Calif.	W(Chi)-22	13/0
25 15	Johnson, D'Ernest Jones, Tim	WR	5-10	208 200	2/27/96 5/15/98	5 2	South Florida	Immokalee, Fla. Biloxi, Miss.	UFA(Cle)-23 FA-21	15/0* 17/1
7	Jones, Zay		6-2	200	3/30/95	7	Southern Mississippi East Carolina	Austin, Texas	UFA(LV)-22	16/15
34	Junior, Gregory		6-0	190	6/21/99	2	Ouachita Baptist	Crossett, Ark.	D6-22	1/0
13	Kirk, Christian		5-11	200	11/16/96	6	Texas A&M	Scottsdale, Ariz.	UFA(Ari)-22	17/17
16	Lawrence, Trevor		6-6	220	10/6/99	3	Clemson	Cartersville, Ga.	D1-21	17/17
99	Ledbetter, Jeremiah		6-3	299	5/29/94	6	Arkansas	Gainesville, Ga.	FA-21	1/0
72	Little, Walker		6-7	325	4/1/99	3	Stanford	Houston, Texas	D2-21	17/3
33	Lloyd, Devin		6-3	235	9/30/98	2	Utah	Chula Vista, Calif.	D1-22	17/15
46	Matiscik, Ross	LS	6-0	240	9/13/96	4	Baylor	McKinney, Texas	FA-20	17/0
10	McManus, Brandon	K	6-3	201	7/25/91	10	Temple	Lansdale, Pa.	FA-23	17/0*
90	Mondeaux, Henry	DL	6-4	280	9/19/95	5	Oregon	Portland, Ore.	UFA(NYG)-23	11/5*
83	Moore, Jaylon	WR	5-11	198	7/1/97	4	Tennessee-Martin	Memphis, Tenn.	FA-22	0/0
48	Muma, Chad		6-3	239	8/18/99	2	Wyoming	Lone Tree, Colo.	D3-22	16/2
38	Ollison, Qadree		6-0	232	9/8/96	5	Pittsburgh	Niagara Falls, N.Y.	FA-23	3/0*
23	Oluokun, Foyesade		6-2	230	8/2/95	6	Yale	St. Louis, Mo.	UFA(Atl)-22	17/17
14	Pryor, Kendric		5-11	189	1/6/98	2	Wisconsin	Hazel Crest, III.	W(Cin)-22	1/1
50	Quarterman, Shaquille		6-0	240	10/28/97	4	Miami(Fla.)	Orange Park, Fla.	D4-20	17/0
19	Reyes, Sammis		6-7	240 190	10-19-95	2 5	Tulane Alabama	Talcahauno, Chile	FA-23	0/0* 0/0*
95	Ridley, Calvin Robertson-Harris, Roy	WR	6-5	290	12/20/94 7/23/93	7	Texas-El Paso	Fort Lauderdale, Fla. Oakland, Calif.	T(Atl)-22	17/17
74	Robinson, Cam		6-6	335	10/9/95	7	Alabama	West Monroe, La.	UFA(Chi)-21 D2-17	14/14
68	Scherff, Brandon		6-5	315	12/26/91	9	lowa	Denison, Iowa	UFA(Was)-22	17/17
69	Shatley, Tyler		6-3	305	5/5/91	10	Clemson	Icard, N.C.	FA-14	17/12
92	Smith, Jordan	OLB		250	4/10/98	3	Alabama-Birmingham		D4-21	0/0*
20	Thomas, Daniel		5-10	215	7/1/98	4	Auburn	Montgomery, Ala.	D5a-20	15/0
97	Thurman, Nick		6-4	295	6/12/95	5	Houston	Dallas, Texas	FA-22	0/0
70	Van Lanen, Cole		6-5	312	4/23/98	3	Wisconsin	Green Bay, Wis.	T(GB)-22	16/0
44	Walker, Travon	OLB		272	12/18/00	2	Georgia	Thomaston, Ga.	D1-22	16/15
77	Wells, Josh		6-6	306	2/14/91	4	James Madison	Mechanicsville, Va.	FA-23	11/7
31	Williams, Darious		5-9	187	3/15/93	6	Alabama-Birmingham		UFA(LAR)-22	17/12
60	Williams, Darryl	OL	6-3	304	6/10/97	4	Mississippi State	Bessemer, Ala.	FA-22	1/0
81	Williams, Seth		6-3	211	4/10/00	3	Auburn	Cottondale, Ala.	FA-22	0/0
42	Wingard, Andrew	S	6-0	200	12/5/96	4	Wyoming	Arvada, Colo.	FA-19	17/3
1										





\* Dogbe played 13 games with Arizona; Harris played seven games with the Los Angeles Rams; Johnson played 15 games with Cleveland; McManus played 17 games with Denver; Mondeaux playd 11 games with the New York Giants; Ollison played three games with Dallas; Reyes last active with Washington in '21; Ridley last active with Atlanta in '21; Smith missed '22 season because of injury.

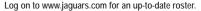
Players lost through unrestricted free agency (three): DL Arden Key (TEN, 17 games in '22); TE Chris Manhertz (DEN, 17); OL Jawaan Taylor (KC. 17).

Also played with Jaguars in '22—TE Dan Arnold (17 games), CB Shaquill Griffin (five), OL Blake Hance (nine), WR Marvin Jones Jr. (16), K Riley Patterson (17), DL Corey Peters (12), RB James Robinson (seven), DL Duwuane Smoot (15), S Deionte Thompson (three).

#### FIRST-YEAR ROSTER

FIRST-YEAR RU	DIEK						
Name	Pos.	Ht.	Wt.	Birthdate	College	Hometown	How Acq.
Abdullah, Yasir	LB	6-1	242	4/12/2000	Louisville	Miramar, Fla.	D5
Austin Jr., Kevin (1)	WR	6-2	200	4/12/2000	Notre Dame	Fort Lauderdale, Fla.	FA-22
Bigsby, Tank	RB	6-0	213	8/30/2001	Auburn	LaGrange, Ga.	D3
Braswell, Christian	CB	5-11	185	9/27/1999	Rutgers	Washington, D.C.	D6
Brini, Latavious	S	6-2	215	11/9/1998	Arkansas	Miami Gardens, Fla.	FA
Coleman, DJ	LB	6-5	263	9/22/1998	Missouri	Atlanta, Ga.	FA
Cooks, Elijah	WR	6-4	215	10/13/1998	San Jose State	Atascadero, Calif.	FA
Hallett, Erick	CB	5-11	190	4/24/2000	Pittsburgh	Cypress, Texas	D6
Harrison, Anton	OL	6-4	315	2/2/2002	Oklahoma	Washington, D.C.	D1
Hayes, Kaleb	CB	6-0	195	3/19/1999	Brigham Young	San Bernadino, Calif.	FA
Hodges, Cooper	OL	6-4	305	7/13/2000	Appalachian State	Glen St. Mary's, Fla.	D7
Jackson, Dequan	LB	6-1	225	10/7/1999	Colorado State	Jacksonville, Fla.	FA
Jackson, Samuel	OL	6-6	325	12/29/1998	Central Florida	Bradenton, Fla.	FA
Jenkins, Jaray	WR	6-2	200	1/4/2000	LSU	Jena, La.	FA
Johnson, Antonio	S	6-2	198	10/29/2001	Texas A&M	East St. Louis, III.	D5
Lacy, Tyler	DL	6-4	279	11/10/1999	Oklahoma State	Sachse, Texas	D4
Martin, Oliver	WR	6-1	200	11/3/1998	Nebraska	Coralville, Iowa	FA
McCourt, James (1)	K	6-1	216	11/9/1997	Illinois	Parkland, Fla.	W(LAC)-22
Miller, Ventrell	LB	6-0	232	1/15/1999	Florida	Lakeland, Fla.	D4
Parish, Derek	FB	6-2	245	1/4/1999	Houston	Pearland, Texas	D7
Prince, Gerrit (1)	CB	6-5	241	8/25/1997	Alabama-Birmingham	Shawnee, Kan.	FA-22
Pryor, Kendric (1)	WR	5-11	189	1/6/1998	Wisconsin	Hazel Crest, III.	W(Cin)-22
Rourke, Nathan	QB	6-1	210	5/24/1998	Ohio	Victoria, B.C., Canada	FA
Strange, Brenton	TE	6-4	253	12/27/2000	Penn State	Parkersburg, W.Va.	D2
Taylor, Leonard	TE	6-5	255	8/26/1999	Cincinnati	Springfield, Ohio	FA
Taylor III, Willie	OLB	6-3	240	7/07/1999	Eastern Kentucky	Cochran, Ga	FA
Vohasek, Raymond	DL	6-3	310	3/8/1999	North Carolina	McKenry, III.	D7
Washington, Parker	WR	5-10	204	3/21/2002	Penn State	Sugarland, Texas	D6
Williams, Darryl (1)	OL	6-3	304	6/10/1997	Mississippi State	Bessemer, Ala.	FA-22
Wilson, Divaad	CB	6-0	195	1/26/2000	Central Florida	Miami, Fla.	FA

The term NFL Rookie is defined as a player who is in his first season of professional football and has not been on the roster of another professional football team for any regular-season or postseason games. A Rookie is designated by an "R" on NFL rosters. Players who have been active in another professional football league or players who have NFL experience, including either preseason training camp or being on an Active List, or on Reserve/Injured or Reserve/Physically Unable to Perform for fewer than six regular-season games, are termed NFL First-Year Players. An NFL First-Year Player is designated by a "1" on NFL rosters. Thereafter, a player is credited with an additional year of experience for each season in which he accumulates six games on the Active List or Inactive List, or on Reserve/Injured or Reserve/Physically Unable to Perform.









#### American Football Conference West Division

The University of Kansas Health System Training Complex One Arrowhead Drive Kansas City, MO 64129 Telephone: (816) 920-9300

Team Colors: Red, Gold and White

#### 2023 SCHEDULE

**PRESEASON** 

Arrowhead Stadium One Arrowhead Drive Kansas City, MO 64129 Opened: 1972 (fully renovated in 2010) Capacity: 73,426

Capacity: 73,426 Playing Surface: Grass

Stadium: GEHA Field at

Training Camp:

Missouri Western State University St. Joseph, MO 64507

#### **CLUB OFFICIALS**

Chairman and CEO: Clark Hunt Head Coach: Andy Reid General Manager: Brett Veach President: Mark Donovan Executive VP/Chief Financial Officer: Dan Crumb

Executive VP/Chief Marketing Officer: Lara Krug

Executive VP of Administration: Kirsten Krug Executive VP of Arrowhead Operations and Events: Matt Kenny

Executive VP of Business Development: Tyler Kirby

Executive VP of Communications: Ted Crews VP of Accounting and Controlling: Brian Dunn VP of Arrowhead Events: Jeremy Slavens VP of Community Impact and Civic Affairs: Anne Schaff

VP of Content & Production: Robert Alberino Jr.

VP of Corporate Partnerships and Premium Sales: Kimberly Hobbs

VP of Corporate Partnership Sales: Neale Hood

VP of Event Operations: Nick Capo VP of Fan Experience: Jayne Martin VP of Finance, Strategy and Analytics: Michael Ragsdale

VP of Football Communications: Brad Gee VP of Football Operations: Brandt Tilis VP of Football Operations/Team Counsel:

VP of Football Operations/Team Couns Chris Shea VP of Information Technology/CISO:

Kevin Higgins VP of Partnerships and Strategy:

Kellen Begnoche VP of Player Services and Assessment:

Dr. Shaun Tyrance VP of Security: Jeffrey Miller VP of Sports Medicine and Performance:

Rick Burkholder

VP of Stadium Operations and Facilities:

Brandon Hamilton Assistant General Manager: Mike Borgonzi

Assistant General Manager: Mike Borgonzi Senior Director of Player Personnel: Mike Bradway

Director of Player Personnel/Pro Personnel: Tim Terry Director of Player Personnel/College Scouting:

Ryne Nutt
Senior Director of Community Outreach:

Chuck Castellano Senior Director of Team Security:

Brian Shafar
Senior Director of Ticket Sales and

Operations: Justin Sauser Director of Chiefs Cheerleaders: Stephanie Judah

Director of Community Engagement: Gary Spani

Director of Production: Glenn Connelly Director of Service and Activation: Kellen Begnoche

Equipment Director: Allen Wright Assistant Equipment Managers: Cale Kirby, Holt McKenney, Chris Shropshire, Jay White Assistant Athletic Trainers: Evan Craft,

Julie Frymyer, David Glover, Tiffany Morton Director of Video Operations: Pat Brazil Assistant Director of Video Operations: Ken Radino

Video Assistants: Josh Schmidt, Erich Corcoran Director of Team Operations: Mitch Reynolds

#### **COACHING HISTORY**

Dallas Texans 1960-62 (541-454-12)

Records include postseason games						
1960-74	Hank Stram	129-79-10				
1975-77	Paul Wiggin*	11-24-0				
1977	Tom Bettis	1-6-0				
1978-82	Marv Levy	31-42-0				
1983-86	John Mackovic	30-35-0				
1987-88	Frank Gansz	8-22-1				
1989-98	Marty Schottenheimer	104-65-1				
1999-2000	Gunther Cunningham.	16-16-0				
2001-05	Dick Vermeil	44-37-0				
2006-08	Herm Edwards	15-34-0				
2009-11	Todd Haley**	19-26-0				
2011-12	Romeo Crennel	4-15-0				
2013-	Andy Reid	129-52-0				
*Released after seven games in 1977						
**Released after 13 games in 2011						

#### PAID ATTENDANCE, 2022

Home 570,880 Away 593,752 Total 1,164,632 Single-game home record,

\*82,893 (10/2/00) Single-season home record, 640,059 (2021)

\*Arrowhead Stadium attendance: 78,502 Kauffman Stadium attendance: 4,391

### **2023 DRAFT CHOICES**

Rd	Name	Pos	College
1	Felix Anudike-Uzomah	DE	Kansas State
2	Rashee Rice	WR	Southern Methodist
3	Wanya Morris	OL	Oklahoma
4	Chamarri Conner	DB	Virginia Tech
5	B.J. Thompson	DE	Stephen F. Austin
6	Keondre Coburn	DT	Texas
7	Nic Jones	СВ	Ball State





	RECORD

REGULAR SEASON (14-3)										
Date	Opponent	Result								
Sept. 11	at Arizona	W 44-21								
Sept. 15	L.A. CHARGERS	W 27-24								
Sept. 25	at Indianapolis	L 17-20								
Oct. 2	at Tampa Bay	W 41-31								
Oct. 10	LAS VEGAS	W 30-29								
Oct. 16	BUFFALO	L 20-24								
Oct. 23	at San Francisco	W 44-23								
Nov. 6	TENNESSEE (OT)	W 20-17								
Nov. 13	JACKSONVILLE	W 27-17								
Nov. 20	at L.A. Chargers	W 30-27								
Nov. 27	L.A. RAMS	W 26-10								
Dec. 4	at Cincinnati	L 24-27								
Dec. 11	at Denver	W 34-28								
Dec. 18	at Houston (OT)	W 30-24								
Dec. 24	SEATTLE	W 24-10								
Jan. 1	DENVER	W 27-24								
Jan. 7	at Las Vegas	W 31-13								

### POSTSEASON (3-0)

Jan. 21	JACKSONVILLE	W	17-10
Jan. 29	CINCINNATI	W	23-20
Feb. 12	Philadelphia (SB LVII)	W	38-35

### SCORE BY PERIODS

Team	93	172	110	112	9 —	496
Opponents	57	132	60	120	0 —	369

### **2022 TEAM STATISTICS**

	Team	Орр.
Total First Downs	408	337
Rushing	105	102
Passing	272	207
Penalty	31	28
3rd Down: Made/Att	94/193	85/222
3rd Down Pct.	48.7	38.3
4th Down: Made/Att	9/12	20/35
4th Down Pct.	75.0	57.1
Possession Avg.	29:56	30:04
Total Net Yards	7032	5579
Avg. Per Game	413.6	328.2
Total Plays	1094	1093
Avg. Per Play	6.4	5.1
Net Yards Rushing	1970	1823
Avg. Per Game	115.9	107.2
Total Rushes	417	419
Net Yards Passing	5062	3756
Avg. Per Game	297.8	220.9
Sacked/Yards Lost	26/188	55/388
Gross Yards	5250	4144
Att./Completions	651/435	619/408
Completion Pct.	66.8	65.9
Had Intercepted	12	11
Punts/Average	53/50.4	68/47.6
Net Punting Avg.	53/45.6	68/42.9
Penalties/Yards	87/838	98/734
Fumbles/Ball Lost	21/11	16/9
Touchdowns	61	43
Rushing	18	10
Passing	41	33
Returns	2	0

### 2022 INDIVIDUAL STATISTICS

PASSING	•	Att	С	mp	Yds	Cm	р%	Yd	s/Att	TD	TD%	Int	Int	%	LG :	Sk/Los	t F	Rtng
Mahomes	(	648	4	135	5250	6	7.1		8.10	41	6.3	3 12	1.	.9	67	26/18	B 10	05.2
Henne		2		0	0		0.0		0.00	0	0.0	0 (	0.	.0		0/0	0 :	39.6
Townsend		1		0	0		0.0		0.00	0	0.0	) (	0.	.0		0/0	0 :	39.6
Team	(	651	4	435	5250	6	6.8		8.06	41	6.3	3 12	1.	.8	67	26/18	B 10	04.7
Opponents	(	619	4	408	4144	6	5.9		6.69	33	5.3	3 11	1.	.8	66t	55/38	В (	95.3
TD TD TDTD							NTER	CEPT	IONS	6 1	١o.	Yds	s Avg	LG	TD			
SCORING To	t F	Ru R	ес	Rt	PAT	FG:	Saf	Pts	!	Sneed				3	57	7 19.0	26	0
Butker	0	0	0	0 3	38/41 1	8/24	0	92	'	Thornh	nill			3	(	0.0	0	0
Kelce 1	2	0	12	0			0	74		3olton				2	15	7.5	15	0
McKinnon 1	0	1	9	0			0	62		Ja.Wa	tson			1	99	99.0	99t	1
Wright	0	0	0	0	8/8	3/4	0	17	- (	Gay				1	47	7 47.0	47t	1
Edwards-Helaire	6	3	3	0			0	36		J.Willia	ams			1	7	7.0	7	0
Hardman	6	2	4	0			0	36		Team				11	225	20.5	99t	2
Pacheco	5	5	0	0			0	30	(	Oppon	ents			12	70	5.8	33	0
Mahomes	4	4	0	0			0	26										
Smith-Schuster	3	0	3	0			0	18		PUNT	NG	No.	Yds	Αv	g N	let TB I	n20 L	GΒ
Toney	3	1	2	0			0	18		Towns	end	53 2	2672	50.	4 45	5.6 4	22 7	76 O
Ammendola	0	0	0	0	3/4	3/4	0	12		Team		53 2	2672	50.	.4 45	5.6 4	22 7	76 0
Fortson	2	0	2	0			0	12	(	Oppon	ents	68 3	3240	47.	.6 42	2.9 4	21 6	3 0
N.Gray	2	1	1	0			0	12										

#### Gay 1 0 0 1 0 6 R.Jones 1 1 0 0 Ja.Watson 1 0 0 1 6 2

1 0 1 0

Valdes-Scantling 2 0 2 0

Ju.Watson 2 0 2 0

Bell

Clark	U	U	U	U				
Reid	0	0	0	0	1/2	0/0	0	
Team	61	18	41	2 !	50/55	24/32	1 4	4
Onnonents	43	10	33	0	40/40	23/25	0 '	3

2-Pt Conv: Kelce, Mahomes, Mci	Kinnon. Tean	7
3-5. Opponents 1-3.		

RUSHING	No.	Yds	Avg	LG	TD
Pacheco	170	830	4.9	31	5
Mahomes	61	358	5.9	20	4
Edwards-Helaire	71	302	4.3	52	3
McKinnon	72	291	4.0	30	1
R.Jones	17	70	4.1	13	1
Toney	5	59	11.8	32	1
Hardman	4	31	7.8	25t	2
Moore	3	24	8.0	12	0
Burton	5	7	1.4	6	0
Kelce	2	5	2.5	4	0
N.Gray	1	1	1.0	1t	1
Valdes-Scantling	1	-3	-3.0	-3	0
Henne	5	-5	-1.0	-1	0
Team	417	1970	4.7	52	18
Opponents	419	1823	4.4	56	10

Орропена	717	1023	7.7	50	10
RECEIVING	No.	Yds	Avg	LG	TD
Kelce	110	1338	12.2	52	12
Smith-Schuster	78	933	12.0	53	3
McKinnon	56	512	9.1	56t	9
Valdes-Scantling	42	687	16.4	57	2
N.Gray	28	299	10.7	27	1
Hardman	25	297	11.9	36	4
Moore	22	250	11.4	30	0
Edwards-Helaire	17	151	8.9	25	3
Ju.Watson	15	315	21.0	67	2
Toney	14	171	12.2	38	2

13

408

130 10.0

108 12.0

11 5.5

6 6.0

5250 12.1

4144 10.2

22 22.0 22 0

20 10.0 17t

Pacheco

Fortson

Burton

R.Jones

Mahomes

Opponents

Team

Bell

0

2

1

32

9 0

67

66t

	.00	U	0.0	U	0.0		0/0		37.0
	.06	41	6.3	12	1.8	67	26/188	1	04.7
1	.69	33	5.3	11	1.8	66t	55/388		95.3
	IN	ITER(	CEPTIC	ONS	No.	Yds	Avg	LG	TD
	Sı	need			3	57	19.0	26	0
	Th	nornhi	ll		3	0	0.0	0	0
	B	olton			2	15	7.5	15	0
	Ja	a.Wats	son		1	99	99.0	99t	1
	G	ay			1	47	47.0	47t	1
	1.1	ıدilli/۸/	nc		1	7	7.0	7	Λ

0 12

0 12 0 6

PUNTING	No.	Yds	Avg	Net	ТВ	In20	LG	В
Townsend	53	2672	50.4	45.6	4	22	76	(
Team	53	2672	50.4	45.6	4	22	76	0

PUNT						
RETURNS	Ret	FC	Yds	Avg	LG	TD
Moore	14	4	86	6.1	15	0
Toney	10	4	61	6.1	9	0
Hardman	6	2	55	9.2	22	0
Ju.Watson	5	3	39	7.8	17	0
Lammons	1	0	0	0.0	0	0
Team	36	13	241	6.7	22	0
Onnonents	22	16	176	8.0	21	0

KICKOFF					
RETURNS	No.	Yds	Avg	LG	TD
Pacheco	29	597	20.6	48	0
Moore	3	50	16.7	23	0
Burton	2	29	14.5	20	0
Fortson	1	12	12.0	12	(
Hardman	1	4	4.0	4	0
Team	36	692	19.2	48	(
Opponents	33	770	23.3	48	(

FIELD					
GOALS	1-19	20-29	30-39	40-49	50+
Butker	0/0	7/7	4/5	4/5	3/7
Wright	0/0	0/0	1/1	1/2	1/1
Ammendola	1/1	1/1	1/2	0/0	0/0
Team	1/1	8/8	6/8	5/7	4/8
Opponents	0/0	3/3	6/6	9/10	5/6

SACKS	No.
C.Jones	.15.5
Karlaftis	6.0
Clark	5.0
Danna	5.0
Dunlap	4.0
Saunders	3.5
Sneed	3.5
Gay	2.5
Bolton	2.0
Harris	1.5
Chenal	1.0
Cook	1.0
McDuffie	1.0
Reid	1.0
Thornhill	1.0
Wharton	1.0
B.Williams	0.5
Team	.55.0

Opponents ......26.0



### Andy Reid, Head Coach

Pro Career: Andy Reid was named the 13th head coach in Kansas City Chiefs history on Jan. 7, 2013. He is entering his 32nd season in the National Football League and his 25th season as an NFL head coach in 2023. In 2022, his 10th season with the Chiefs, Reid and company tallied 14 wins, tying the record set in 2020 under Reid's direction. In 2022, the Chiefs earned their seventh-consecutive AFC West title and for the first time since 2019, were undefeated against AFC West opponents. This was the third time Reid led the team to an undefeated AFC West season. The Chiefs also hosted their fifthconsecutive AFC Championship Game, an NFL record, and defeated the Cincinnati Bengals en route to their Super Bowl LVII victory over the Eagles. With Reid's second Super Bowl win with the Chiefs, he became one of two active coaches (Bill Belichick) who have led teams to multiple Super Bowl wins. Reid now owns 22 postseason victories, second only to Bill Belichick's 31 postseason wins. In 2019, Reid led the Chiefs to their first Super Bowl appearance and victory in 50 years, bringing the Lombardi Trophy back to Kansas City for the first time since 1969. Additionally, the Chiefs' 35-24 victory over the Tennessee Titans in the AFC Championship Game brought the Lamar Hunt Trophy to Kansas City for the first time ever. In 2015 Reid also led the Chiefs to their first playoff win since 1993, with a win at Houston in the Wild Card round of the playoffs. In his first season in Kansas City in 2013, he helped orchestrate the franchise's best single-season turnaround as the Chiefs won 11 games and made the playoffs after going 2-14 the previous season. Prior to joining the Chiefs, he served as the head coach of the Philadelphia Eagles for 14 years (1999-2012). earning NFL Coach of the Year honors three times. Reid compiled the best win total (140) and playoff victory total (10) in Philadelphia Eagles history. He captured six division titles and five trips to the NFC Championship Game. Reid was an assistant coach with Green Bay (1992-98) under Mike Holmgren. With Green Bay, he helped the Packers earn a Super Bowl XXXI victory over New England. Career record: 269-154-1

Background: A tackle and guard at Brigham Young (1979-81), Reid played on three Cougars Holiday Bowl teams. Served as a college coach at Brigham Young (1982), San Francisco State (1983-85), Northern Arizona (1986), Texas-El Paso (1987-88) and Missouri (1989-91). Reid graduated with a bachelor's degree in physical education. He also received a master's degree in professional leadership in physical education and athletics.

Personal: Born March 19, 1958, in Los Angeles, Calif. Reid and his wife Tammy have five children: Britt, Crosby, Drew Ann, Spencer, and the late Garrett. He has 11 grandchildren: Maverick, Somers, Saylor, Blake, Reid, Brigitte, Canyon, Ryker, Rylen, Garrett and Ford.

### ASSISTANT COACHES

Joe Bleymaier, pass game coordinator; born Aug. 8, 1982; Boise, Idaho. Wide receiver Delaware 2002-05. No pro playing experience. College coach: Colorado 2013-15. Pro coach: Joined Chiefs in 2016.

Terry Bradden, assistant defensive line; born Dec. 10, 1990; Riviera Beach, Fla. Quarterback Howard 2009-11, Tuskegee 2011-13. No pro playing experience. College coach: Florida Atlantic 2014, Bethune-Cookman 2016. Pro coach: Jolined Chiefs in 2017.

Greg Carbin, assistant strength & conditioning; born Aug. 31, 1983; Jefferson City, Mo. Defensive back Missouri Western 2003-06. No pro playing experience. College coach: Missouri Western 2012-18. Pro coach: Joined Chiefs in 2019.

Nick Cassetta, assistant strength & conditioning; born March 1, 1991; Teaneck, N.J. College coach: Buffalo 2016, UCLA 2016-17, Ohio 2018, New Mexico State 2019-21, Rice 2022. Pro coach: Joined Chiefs in 2023.

Joe Cullen, defensive line; born Dec. 15, 1967; Ouincy, Mass. Defensive lineman Massachusetts 1986-89. No pro playing experience. College coach: Massachusetts 1990-91, Richmond 1992-98 and 2000, LSU 1999, Memphis 2001, Indiana 2002-04, Illinois 2005, Idaho State 2009. Pro coach: Detroit Lions 2006-08, Jacksonville Jaguars 2010-12 and 2021, Cleveland Browns 2013, Tampa Bay Buccaneers 2014-15, Baltimore Ravens 2016-20. Joined Chiefs in 2022.

Donald D'Alesio, safeties; born June 6, 1991; Youngstown, Ohio. Defensive Back Youngstown State 2010-14. No pro playing experience. College coach: Youngstown State 2015-19, LSU 2020. Pro coach: Joined Chiefs in 2021.

Brendan Daly, linebackers; born Sept. 10, 1975; Chicago, Ill. Tight end Drake 1993-96. No pro playing experience. College coach: Drake 1998, Villanova 1999 and 2005, Maryland 2000, Oklahoma State 2001-03, Illinois State 2004. Pro coach: Minnesota Vikings 2006-08 and 2012-13, St. Louis Rams 2009-11, New England Patriots 2014-18. Joined Chiefs in 2019

Porter Ellett, assistant running backs; born July 17, 1989; Loa, Utah. Attended Brigham Young. No college or pro playing experience. Pro coach: Joined Chiefs in 2017.

Connor Embree, wide receivers, born Sept. 7, 1991; Superior, Colo. Running back Nevada-Las Vegas 2010 and Kansas 2011-13. College coach: Kansas 2015-18. Pro coach: Joined Chiefs in 2019.

Ken Flajole, outside linebackers; born Oct. 5, 1954; Seattle, Wash. Linebacker Wenatchee Valley CC 1972-73 and Pacific Lutheran 1974-75. No pro playing experience. College coach: Pacific Lutheran 1977-78, Washington 1979, Montana 1980-85, Texas El-Paso 1986-88, Missouri 1989-93, Richmond 1994, Hawaii 1995, Nevada 1996-97. Pro coach: Green Bay Packers 1998, Seattle Seahawks 1999-2002, Carolina Panthers 2003-08, St. Louis Rams 2009-11, New Orleans Saints 2012, Cleveland Browns 2013, Philadelphia Eagles 2016-20. Joined Chiefs in 2021.

Mike Frazier, statistical analysis coordinator; born April 23, 1981; Evanston, Ill. Attended Wooster. No college or pro playing experience. No college coaching experience. Pro coach: Philadelphia Eagles 2003-12. Joined Chiefs in 2013.

David Girardi, pass game analyst/assistant quarterbacks; Sept. 26, 1988; New Kensington, Pa. Quarterback Geneva College 2007-10. No pro playing experience. College coach: Seton Hill 2011-12, Geneva College 2013, Northwestern 2014-16, Lafayette College 2017. Pro coach: Joined Chiefs in 2018

Andy Heck, offensive line; born Jan. 1, 1967; Fargo, N.D. Tight end/tackle Notre Dame 1985-88. Pro tack-le Seattle Seahawks 1989-93, Chicago Bears 1994-98, Washington Redskins 1999-2000. College coach: Virginia 2001-03. Pro coach: Jacksonville Jaguars 2004-12. Joined Chiefs in 2013.

Andy Hill, assistant special teams; born Jan. 26, 1962; Trenton, Mo. Wide receiver Missouri 1980-94. No pro playing experience. College coach: Hutchinson CC 1992-95, Missouri 1996-2019. Pro coach: Joined Chiefs in 2020.

Corey Matthaei, assistant offensive line; born Feb. 1, 1985; Fircrest, Wash. Offensive lineman Willamette 2003-06. No pro playing experience. College coach: Willamette 2007. Pro coach: Philadelphia Eagles 2008-12. Joined Chiefs in 2013.

Tom Melvin, tight ends; born Oct. 1, 1961; Redwood City, Calif. Offensive lineman San Francisco State 1982-83. No pro playing experience. College coach: San Francisco State 1984-85, Northern Arizona 1986-87, UC Santa Barbara 1988-90, Occidental 1991-98. Pro coach: Philadelphia Eagles 1999-2012. Joined Chiefs in 2013.

Dave Merritt, defensive backs; born Sept. 8, 1971; Raleigh, N.C. Linebacker North Carolina State 1989-92. Pro linebacker Miami Dolphins 1993, Arizona Cardinals 1993-96, Rhein Fire (NFLE) 1997. College coach: Chattanooga 1997, Virginia Military Institute 1998-2000. Pro coach: New York Jets 2001-03, New York Giants 2004-17, Arizona Cardinals 2018. Joined Chiefs in 2019.

Matt Nagy, offensive coordinator; born April 24,1978; Plainfield, N.J. Quarterback Delaware 1996-2000. Pro quarterback New York Dragons (AFL) 2002, Carolina Cobras (AFL) 2004, Georgia Force (AFL) 2005-06, Columbo Destroyers (AFL) 2007-08. No college coaching experience. Pro coach: Philadelphia Eagles 2010-12, Kansas City Chiefs 2013-17, Chicago Bears (head coach) 2018-21. Rejoined Chiefs in 2022.

Todd Pinkston, running backs; born April 23, 1977; Forest, Miss. Southern Mississippi 1996-99. Pro wide receiver Philadelphia Eagles 2000-06. College coach: Austin Peay 2017-19. Pro coach: Joined Chiefs in 2023.



Spencer Reid, assistant strength & conditioning; born June 16, 1992; Green Bay, Wis. College running back Temple 2012. No pro playing experience. College coach: Boston College 2019, Colorado State 2020-21, Brigham Young 2022. Pro coach: Kansas City Chiefs 2017-19. Rejoined Chiefs in 2023.

Ryan Reynolds, head strength & conditioning/sport science; born Jan. 15, 1981; Fulton, III. Attended lowa. No college or pro playing experience. College coach: Louisville 2008, Arizona State 2008-12, UCLA 2012-15. Pro coach: Joined Chiefs in 2016.

Kevin Saxton, offensive assistant; born March 3, 1995; Indian Trail, N.C. College guarterback Appalachian State 2013, Emory & Henry 2014-17. No pro playing experience. College coach: Emory & Henry 2018-20, Benedict 2022. Pro coach: Joined Chiefs in 2023.

Steve Spagnuolo, defensive coordinator; born Dec. 21. 1959: Whitinsville, Mass, Wide receiver

Springfield College 1978-81. No pro playing experience. College coach: Massachusetts 1982. Lafavette (Pa.) 1984-86, Connecticut 1987-91, Maine 1993-94, Rutgers 1994-95, Bowling Green 1996-97. Pro coach: Barcelona Dragons (WLAF) 1992, Frankfurt Galaxy (NFLE) 1998, Philadelphia Eagles 1999-2006, New York Giants 2007-08 and 2015-17, St. Louis Rams (head coach) 2009-11, New Orleans Saints 2012. Baltimore Ravens 2013-14. Joined Chiefs in 2019.

Dave Toub, assistant head coach/special teams coordinator; born June 1, 1962; Ossining, N.Y. Offensive lineman Springfield College 1980-81 and Texas-El Paso 1983-84. Pro center Philadelphia Eagles 1985, Los Angeles Rams 1986. College coach: Texas El-Paso 1986-88. Missouri 1989-2000. Pro coach: Philadelphia Eagles 2001-03, Chicago Bears 2004-12. Joined Chiefs in 2013.

Alex Whittingham, defensive quality control; born March 16, 1992; Salt Lake City, Utah. College linebacker Utah 2013-17. No pro playing experience. No college coaching experience. Pro coach: Joined Chiefs in 2018.

Dan Williams, offensive quality control/assistant quarterbacks; born March 11, 1996; Sicklerville, N.J. College quarterback Stevenson 2015-18. No pro playing experience. No college coaching experience. Pro coach: Joined Chiefs in 2019.

Rod Wilson, defensive assistant; born Nov. 12, 1981: Cross, S.C. Linebacker South Carolina 2001-04. Pro linebacker Chicago Bears 2005-08 and 2010, Tampa Bay Buccaneers 2009. College coach: Charleston Southern 2013-16, South Carolina 2020, Coastal Carolina 2021. Pro coach: Kansas City Chiefs 2017-19. Rejoined Chiefs in 2022.

#### **RECORD HOLDERS**

#### INDIVIDUAL RECORDS—CAREER

	0 0,1112211
Rushing (Yds.)	Jamaal Charles, 2008-16
Passing (Yds.)	Len Dawson, 1962-75
Passing (TDs)	Len Dawson, 1962-75
Receiving (No.)	Tony Gonzalez, 1997-2008 916
Receiving (Yds.)	Tony Gonzalez, 1997-2008 10,940
Interceptions	Emmitt Thomas, 1966-78
Punting (Avg.)	Dustin Colquitt, 2005-19
Punt Return (Avg.)	Dexter McCluster, 2010-13
Kickoff Return (Avg.)	Knile Davis, 2013-17
Field Goals	Nick Lowery, 1980-93329
Touchdowns (Tot.)	Priest Holmes, 2001-07
Points	Nick Lowery, 1980-93 1,466
*Sacks	Derrick Thomas, 1989-99

## INDIVIDUAL RECORDS—SINGLE SEASON

Rushing (Yds.)	Larry Johnson, 2006
Passing (Yds.)	Patrick Mahomes, 2022 5,250
Passing (TDs)	Patrick Mahomes, 2018 50
Receiving (No.)	Tyreek Hill, 2021
Receiving (Yds.)	Tyreek Hill, 2018
Interceptions	Emmitt Thomas, 1974
Punting (Avg.)	Tommy Townsend, 2022 50.4
Punt Return (Avg.)	Dante Hall, 2003
Kickoff Return (Avg.)	Quintin Demps, 2013
Field Goals	Harrison Butker, 201738
Touchdowns (Tot.)	Priest Holmes, 2003
Points	Priest Holmes, 2003
*Sacks	Justin Houston, 201422.0

#### IND

INDIVIDUAL RECO	RDS—SINGLE GAME	
Rushing (Yds.)	Jamaal Charles, 1-3-10	259
Passing (Yds.)	Elvis Grbac, 11-5-00	504
Passing (TDs)	Len Dawson, 11-1-64	6
	Patrick Mahomes, 9-16-18	6
	Patrick Mahomes, 11-19-18	6
Receiving (No.)	Tony Gonzalez, 1-2-05	14
Receiving (Yds.)	Stephone Paige, 12-22-85	
Interceptions	Bobby Ply, 12-16-62	**4
	Bobby Hunt, 10-4-64	**4
	Deron Cherry, 9-29-85	**4
Field Goals	Cairo Santos, 10-4-15	7
Touchdowns (Tot.)	Abner Haynes, 11-26-61	5
	Jamaal Charles, 12-15-13	5
Points	Abner Haynes, 11-26-61	30
	Jamaal Charles, 12-15-13	30
*Sacks	Derrick Thomas, 11-11-90	**7.0

\*Sacks became an official statistic in 1982 \*\*NFL Record





2023 VETERAN ROSTER										
l		_				NFL				'22 Games/
No.		Pos.				Exp.	College	Hometown	How Acq.	Starts
73	Allegretti, Nick		6-4	310		5	Illinois	Frankfort, III.	D7-19	17/3
81	Bell, Blake		6-6	252	8/7/1991	9	Oklahoma	Wichita, Kan.	FA-21	3/1
80	Blanton, Kendall		6-6		11/10/1995	2	Missouri	Blue Springs, Mo.	FA-22	4/0
32	Bolton, Nick		5-11	237	3/10/2000	3	Missouri	Frisco, Texas	D2a-21	17/17
26	Bush, Deon		6-0	200		8	Miami (Fla.)	Miami, Fla.	FA-22	16/0
7	Butker, Harrison		6-4	199		7	Georgia Tech	Decatur, Ga.	FA-17	13/0
54	Chenal, Leo		6-3		10/26/2000	2	Wisconsin	Grantsburg, Wis.	D3-22	17/8
43	Cochrane, Jack		6-3	236	2/9/1999	2	South Dakota	Mount Vernon, Iowa	FA-22	15/0
6	Cook, Bryan		6-1	206	9/7/1999	2	Cincinnati	Cincinnati, Ohio	D2b-22	16/1
51	Danna, Mike		6-2	257		4	Michigan	Detroit, Mich.	D5-20	13/0
93	Dickerson, Matt		6-5	298	11/9/1995	3	UCLA	San Mateo, Calif.	FA-23	5/3
21	Edwards, Mike		5-10	205	5/18/1996	5	Kentucky	Cincinnati, Ohio	UFA(TB)-23	13/12*
25 88	Edwards-Helaire, Clyde		5-7	207	4/11/1999	4	LSU Valdanta Stata	Baton Rouge, La.	D1-20	10/6
9	Fortson, Jody		6-4 6-5		12/7/1995	3 12	Valdosta State Missouri	Buffalo, N.Y.	FA-19 FA-23	13/1 1/0
	Gabbert, Blaine				10/15/1989	4		Ballwin, Mo.		
50 83	Gay, Willie Gray, Noah		6-1 6-3		2/15/1998 4/30/1999	3	Mississippi State Duke	Starkville, Miss.	D2-20 D5a-21	13/13 17/8
94	Herring, Malik		6-3	275		3	Georgia	Leominster, Mass. Forsyth, Ga.	FA-21	7/0
52	•		6-4	302		3	Oklahoma	Shawnee, Okla.	D2b-21	17/17
29	Humphrey, Creed Jackson, Lamar		6-2	212		3	Nebraska	Elk Grove, Calif.	FA-23	5/0
80	James, Richie	WR		185	9/5/1995	6	Middle Tennessee State		UFA(NYG)-23	17/4*
13	Johnson, Nazeeh		5-10	199	7/17/1998	2	Marshall	Martinsburg, W.Va.	D7c-22	11/0
95	Jones, Chris		6-6	310	7/3/1994	8	Mississippi State	Houston, Miss.	D7c-22 D2-16	17/17
59	Kaindoh, Joshua		6-6		12/27/1998	2	Florida State	Baltimore, Md.	D4-21	0/0
56	Karlaftis, George		6-4	263	4/3/2001	2	Purdue	West Lafayette, Ind.	D1b-22	17/17
87	Kelce, Travis		6-5	250		11	Cincinnati	Cleveland Heights, Ohio		17/17
15	Mahomes, Patrick		6-2	225	9/17/1995	7	Texas Tech	Tyler, Texas	D1-17	17/17
22	McDuffie, Trent		5-11	193		2	Washington	Westminster, Calif.	D1a-22	11/11
1	McKinnon, Jerick		5-9	209	5/3/1992	10	Georgia Southern	Marietta, Ga.	FA-21	17/0
24	Moore, Skyy		5-10	195		2	Western Michigan	New Kensington, Pa.	D2a-22	16/3
77	Niang, Lucas		6-6	315	8/19/1998	3	TCU	New Canaan, Conn.	D3-20	7/0
91	Nnadi, Derrick		6-1	317	5/9/1996	6	Florida State	Virginia Beach, Va.	D3a-18	17/17
90	Omenihu, Charles		6-5	280		5	Texas	Rowlett, Texas	UFA(SF)-23	17/3*
10	Pacheco, Isiah	RB	5-10	216	3/2/1999	2	Rutgers	Vineland, N.J.	D7b-22	17/11
29	Perine, La'Mical	RB	5-11	216	1/30/1998	2	Florida	Mobile, Ala.	FA-22	0/0
20	Reid, Justin	S	6-1	207	2/15/1997	6	Stanford	Prairieville, La.	FA-22	17/17
61	Reiter, Austin	С	6-3	301	11/27/1991	7	South Florida	Bradenton, Fla.	FA-22	0/0
85	Ross, John	WR	5-11	194	11/27/1995	6	Washington	Long Beach, Calif.	FA-23	0/0*
8	Ross, Justyn	WR	6-4	210	12/15/1999	2	Clemson	Phenix City, Ala.	FA-22	0/0
71	Shelton, Danny	NT	6-2	345	8/20/1993	8	Washington	Auburn, Wash.	FA-22	1/0
79	Smith, Donovan	T	6-6	338	6/23/1993	9	Penn State	Owings Mills, Md.	FA-21	13/13
65	Smith, Trey		6-6	321		3	Tennessee	Jackson, Tenn.	D6-21	16/16
82	Smith-Marsette, Ihmir	WR			8/29/1999	3	lowa	Newark, N.J.	FA-22	8/0
38	Sneed, L'Jarius	CB			1/21/1997	4	Louisiana Tech	Minden, La.	D4-20	17/17
74	Taylor, Jawaan		6-5		11/25/1997	5	Florida	Cocoa, Fla.	UFA(Jac)-23	17/17*
62	Thuney, Joe		6-5		11/18/1992	8	North Carolina State	Centerville, Ohio	FA-21	15/15
	Toney, Kadarius	WR			1/27/1999	3	Florida	Mobile, Ala.	T(NYG)-22	9/4
5	Townsend, Tommy		6-1		11/12/1996	4	Florida	Orlando, Fla.	FA-20	17/0
23	Tranquill, Drue		6-2		8/15/1995	5	Notre Dame	Fort Wayne, Ind.	UFA(LAC)-23	17/16*
11	Valdes-Scantling, Marque				10/10/1994	6	South Florida	St. Petersburg, Fla.	FA-22	17/11
76	Wanogho, Prince Tega		6-5		11/22/1997	2	Auburn	Elmore, Ala.	FA-20	17/0
35	Watson, Jaylen		6-2		9/17/1998	2	Washington State	Augusta, Ga.	D7a-22	16/6
84	Watson, Justin	WR		215	4/4/1996	6	Pennsylvania	Bridgeville, Pa.	FA-22	17/5
98	Wharton, Tershawn		6-1		6/25/1998	4	Missouri S&T	University City, Mo.	FA-20	5/0
70	Williams, Chris		6-3		6/16/1998	2	Wagner State	Brooklyn, N.Y.	FA-23	5/0
2	Williams, Joshua		6-3		10/17/1999	2 9	Fayetteville State	Fayetteville, N.C.	D4-22	17/4
41 96	Winchester, James		6-3	209	8/6/1989	3	Oklahoma	Washington, Okla.	FA-15	17/0
90	Wise, Daniel	DΕ	6-3	∠85	1/16/1996	3	Kansas	Carrollton, Texas	FA-22	11/1





- \* Edwards played 13 games with Tampa Bay; James played 17 games with the New York Giants; Omenihu played 17 games with San Francisco; Jo.Ross last active with the New York Giants in '21; Taylor played 17 games with Jacksonville; Toney played two games with the New York Giants and seven Kansas City; Tranquill played 17 games with the Los Angeles Chargers.
- t- Chiefs traded for Toney (NYG).

Players lost through unrestricted free agency (eight): T Orlando Brown (CIN, 17 games); FB Michael Burton (DEN, 17); WR Mecole Hardman (NYJ, eight); RB Ronald Jones (DAL, six); DT Khalen Saunders (NO, 16); WR JuJu Smith-Schuster (NE, 16); S Juan Thornhill (CLE, 16); T Andrew Wylle (WAS, 17).

Also played with Chiefs in '22—DE Frank Clark (15 games), DE Carlos Dunlap (17), QB Chad Henne (three), DT Brandon Williams (five).

			FP

П	I IK31-I LAK KC	JJIEK						
	Name	Pos.	Ht.	Wt.	Birthdate	College	Hometown	How Acq.
	Anudike-Uzomah, Felix	DE	6-4	255	1/24/2002	Kansas State	Kansas City, Mo.	D1
	Bootle, Dicaprio (1)	CB	5-10	180	9/17/1997	Nebraska	Miami, Fla.	FA-21
l	Boye-Doe, Ekow	CB	6-0	177	11/4/1999	Kansas State	Lawrence, Kan.	FA
	Buechele, Shane (1)	QB	6-0	210	1/8/1998	Southern Methodist	Arlington, Texas	FA-21
l	Bushman, Matt (1)	TE	6-5	245	11/3/1995	Brigham Young	Tucson, Ari.	FA-22
l	Caliendo, Mike (1)	OL	6-4	301	10/21/1997	Western Michigan	Brookfield, Wis.	FA-22
l	Carvin, Jerome	G	6-5	307	9/20/2000	Tennessee	Memphis, Tenn.	FA
	Christiansen, Cole (1)	LB	6-1	230	7/30/1997	Army	Suffolk, Va.	FA-22
l	Coburn, Keondre	DT	6-2	332	5/23/2000	Texas	Houston, Texas	D6
l	Conner, Chamarri	DB	6-0	202	7/11/2000	Virginia Tech	Jacksonville, Fla.	D4
	Cook, Anthony	S	6-1	188	6/20/2000	Texas	Houston, Texas	FA
l	Ealy, Jerrion (1)	WR/RB	5-8	187	8/19/2000	Mississippi	Walnut Grove, Miss.	FA-22
	Fryfogle, Ty (1)	WR	6-2	205	1/28/1999	Indiana	Lucedale, Miss.	FA
l	Godrick, Chukwuebuka	OT	6-5	295	10/11/2000	(none)	Lago, Nigeria	FA
	Gutierrez, Sebastian	T	6-5	308	7/6/1998	Minot State	Pasco, Wash.	FA
l	Hailassie, Kahlef	CB	6-1	194	11/9/2000	Western Kentucky	Elk Grove, Calif.	FA
	Hardy, Anderson	С	6-6	301	2/3/2000	Appalachian State	Raleigh, N.C.	FA
l	Hoskins, Phil (1)	DT	6-5	315	1/2/1997	Kentucky	Toledo, Ohio	FA
	Jones, Cam	LB	6-2	227	10/21/1999	Indiana	Memphis, Tenn.	FA
l	Jones, Nic	CB	6-0	189	10/15/2001	Ball State	Detroit, Mich.	D7
	Jones, Truman	DE	6-4	250	5/13/2000	Harvard	Atlanta, Ga.	FA
l	Kinnard, Darian (1)	T	6-5	322	12/29/1999	Kentucky	Knoxville, Tenn.	D5-22
	Moore, Isaiah	LB	6-1	232	10/6/1999	North Carolina State	Chester, Va.	FA
l	Morris, Wanya	OL	6-6	307	10/10/2000	Oklahoma	Grayson, Ga.	D3
	Norman, Isaiah	S	6-0	206	7/14/1998	Marshall	Memphis, Tenn.	FA
l	Oladokun, Chris (1)	QB	6-2	195	9/3/1997	South Dakota State	Tampa, Fla.	FA-22
	Powell, Cornell (1)	WR	6-0	204	10/30/1997	Clemson	Greenville, N.C.	D5b-21
l	Prince, Deneric	RB	6-0	219	4/11/2000	Tulsa	Manvel, Texas	FA
	Remigio, Nikko	WR	5-9	187	11/4/1999	Fresno State	Orange, Calif.	FA
	Rice, Rashee	WR	6-1	204	4/22/2000	Southern Methodist	North Richland Hills, Texas	D2
	Taylor, Reese	CB	5-10	188	8/27/1999	Purdue	Indianapolis, Ind.	FA
	Thompson, BJ	DE	6-6	243	3/23/1999	Stephen F. Austin	England, Ark.	D5
l	Witherstone, Anthony	CB	6-2	193	11/27/1999	Merrimack	Warwick, R.I.	FA

The term <u>NFL Rookie</u> is defined as a player who is in his first season of professional football and has not been on the roster of another professional football team for any regular-season or postseason games. A <u>Rookie</u> is designated by an "R" on NFL rosters. Players who have been active in another professional football league or players who have NFL experience, including either preseason training camp or being on an Active List, or on Reserve/Injured or Reserve/Physically Unable to Perform for fewer than six regular-season games, are termed <u>NFL First-Year Players</u>. An <u>NFL First-Year Player</u> is designated by a "1" on NFL rosters. Thereafter, a player is credited with an additional year of experience for each season in which he accumulates six games on the Active List or Inactive List, or on Reserve/Injured or Reserve/Physically Unable to Perform.

Log on to www.kcchiefs.com for an up-to-date roster.





### LAS VEGAS RAIDERS



#### American Football Conference West Division

Intermountain Health Performance Center and Raiders Headquarters 1475 Raiders Way Henderson, NV 89052 Telephone: (702) 520-2020

Team Colors: Silver and Black

# 2023 SCHEDULE

Aug. 13	San Francisco	1:00 PM
Aug. 19	at L.A. Rams	6:00 PM
Aug. 26	at Dallas	5:00 PM

### REGULAR SEASON

REGULF	IK SEASUN		
Sept. 10	at Denver	1:25	PM
Sept. 17	at Buffalo	.10:00	AM
Sept. 24	Pittsburgh	5:20	PM
Oct. 1	at L.A. Chargers	1:05	PM
Oct. 9	Green Bay (Mon)	5:15	PM
Oct. 15	New England	1:05	PM
Oct. 22	at Chicago	.10:00	AM
Oct. 30	at Detroit (Mon)	5:15	PM
Nov. 5	N.Y. Giants	1:25	PM
Nov. 12	N.Y. Jets	5:20	PM
Nov. 19	at Miami	10:00	AM
Nov. 26	Kansas City	1:25	PM
	BYE		
Dec. 10	Minnesota	1:05	PM
Dec. 14	L.A. Chargers (Thu)	5:15	PM
Dec. 25	at Kansas City (Mon)	10:00	AM
Dec. 31	at Indianapolis	10:00	AM
TBD	Denver		ΓBD

Stadium: Allegiant Stadium 3333 Al Davis Way Las Vegas, NV 89118

Opened: 2020 Capacity: 65,000

Playing Surface: Natural Bermuda

Training Camp: Intermountain Health

Performance Center and Raiders Headquarters 1475 Raiders Way Henderson, NV 89052

2023 NFL Record & Fact Book

### **CLUB OFFICIALS**

Owner: Mark Davis President: Sandra Douglass Morgan General Manager: Dave Ziegler Board of Directors: Larry Delsen SVP – Director of Football Administration:

Tom Delaney Assistant General Manager: Champ Kelly Senior Personnel Advisor: Shaun Herock Director of Pro Personnel: Dwayne Joseph Director of College Scouting: Brandon Yeargan Director of Football Systems:

Brad Goldsberry

Director of Scouting Administration and Assistant to the GM: John Barnett Director, Scout Development: Keith Kidd Senior National Scouts: DuJuan Daniels, Andy Dengler Lepny McGill

Andy Dengler, Lenny McGill Pro Scouts: Jordon Hein, Ben Chester, Adam Maxie

Area Scouts: Calvin Branch, Ryan Gravel, Matt Hand, John Hill, Curtis Knox II, Kyle Caballero

VP - Football Operations/

Assistant to Head Coach: Tom Jones

VP – Security: Bob Stiriti Director of Football Analytics:

David Christoff

Head Athletic Trainer: Chris Cortez Director of Video Operations: Joe Harrington Senior Director of Media Relations: Will Kiss Head Groundskeeper: Zach Longenecker Performance Nutrition Director: Ricky Ng

Director of Equipment Operations: Bob Romanski

Director of Player Engagement: Montelle Sanders

Director of Team Growth and Development: Daryl Nelson

Director of Sports Medicine Administration/ Athletic Trainer: Scott Touchet

SVP – General Counsel: Justin Carley SVP – Chief Financial Officer: Michael Crome

SVP – Chief Sales Officer: Qiava Martinez SVP – Administration, Facilities and Ownership: Cheryl Nichols

SVP – Chief Experience Officer: Brad Phinney

VP – Events: Priscilla Almeida

VP – Tours and Group Sales: Jay Chess VP – Stadium Management, Programming

& Guest Experience: Adam Feldman VP – Corporate Partnerships:

Christian Howard
VP – Alumni Relations: Shannon Jordan
VP – Revenue Planning and Analytics:

Jonathan Martinez
VP – Government Relations:

Piper Overstreet-White VP – Information Technology: Matt Pasco VP – Premium Sales and Service:

Panos Pappas

VP – Associate General Counsel: Zahir Rahman

VP – Community Relations: Erin Rauhauser

VP – Stadium Operations: Christopher Sotiropulos

VP – Financial Planning and Analysis: Jeff Stilkey

#### **COACHING HISTORY**

Oakland 1960-81, 1995-2019 Los Angeles 1982-94 (522-478-11)

Records include postseason games								
1960-61	Eddie Erdelatz*	6-10-0						
1961-62	Marty Feldman**	2-15-0						
1962	Red Conkright	1-8-0						
1963-65	Al Davis	23-16-3						
1966-68	John Rauch	35-10-1						
1969-78	John Madden	112-39-7						
1979-87	Tom Flores	91-56-0						
1988-89	Mike Shanahan***	8-12-0						
1989-94	Art Shell	56-41-0						
1995-96	Mike White	15-17-0						
1997	Joe Bugel	4-12-0						
1998-2001	Jon Gruden	40-28-0						
2002-03	Bill Callahan	17-18-0						
2004-05	Norv Turner	9-23-0						
2006	Art Shell							
2007-08	Lane Kiffin****	5-15-0						
2008-10	Tom Cable	17-27-0						
2011	Hue Jackson	8-8-0						
2012-14	Dennis Allen#	8-28-0						
2014	Tony Sparano	3-9-0						
2015-17	Jack Del Rio	25-24-0						
2018-21	Jon Gruden##	22-31-0						
2021	Rich Bisaccia	7-6-0						
2022-	Josh McDaniels	6-11-0						

\* Released after two games in 1961

\*\* Released after five games in 1962 \*\*\* Released after four games in 1989

\*\*\*\* Released after four games in 2008

# Released after four games in 2014 ## Resigned after five games in 2021

### PAID ATTENDANCE, 2022

Home 468,788 Away 605,771 Total 1,074,559

Single-game home record, 92,496, (11/2/86),

Los Angeles Memorial Coliseum Single-season home record,

ngie-season nome record 529,188 (2021)

### **2023 DRAFT CHOICES**

Rd	Name	Pos	College
1	Tyree Wilson	DE	Texas Tech
2	Michael Mayer	TE	Notre Dame
3	Byron Young	DT	Alabama
3	Tre Tucker	WR	Cincinnati
4	Jakorian Bennett	DB	Maryland
4	Aidan O'Connell	QB	Purdue
5	Christopher Smith	DB	Georgia
6	Amari Burney	LB	Florida
7	Nesta Jade Silvera	DT	Arizona State







### **2022 TEAM RECORD**

REGULAR	R SEASON (6-11)		
Date	Opponent	-	Result
Sept. 11	at L.A. Chargers	L	19-24
Sept. 18	ARIZONA (OT)	L	23-29
Sept. 25	at Tennessee	L	22-24
Oct. 2	DENVER	W	32-23
Oct. 10	at Kansas City	L	29-30
Oct. 23	HOUSTON	W	38-20
Oct. 30	at New Orleans	L	0-24
Nov. 6	at Jacksonville	L	20-27
Nov. 13	INDIANAPOLIS	L	20-25
Nov. 20	at Denver (OT)	W	22-16
Nov. 27	at Seattle (OT)	W	40-34
Dec. 4	L.A. CHARGERS	W	27-20
Dec. 8	at L.A. Rams	L	16-17
Dec. 18	NEW ENGLAND	W	30-24
Dec. 24	at Pittsburgh	L	10-13
Jan. 1	SAN FRANCISCO (OT)	L	34-37
Jan. 7	KANSAS CITY	L	13-31

### SCORE BY PERIODS

 Team
 73
 137
 63
 110
 12
 —
 395

 Opponents
 72
 135
 82
 120
 9
 —
 418

### **2022 TEAM STATISTICS**

	Team	Opp.
Total First Downs	343	360
Rushing	122	126
Passing	193	206
Penalty	28	28
3rd Down: Made/Att	83/208	86/206
3rd Down Pct.	39.9	41.7
4th Down: Made/Att	13/24	11/20
4th Down Pct.	54.2	55.0
Possession Avg.	30:16	29:44
Total Net Yards	5993	6216
Avg. Per Game	352.5	365.6
Total Plays	1049	1077
Avg. Per Play	5.7	5.8
Net Yards Rushing	2059	2087
Avg. Per Game	121.1	122.8
Total Rushes	428	460
Net Yards Passing	3934	4129
Avg. Per Game	231.4	242.9
Sacked/Yards Lost	35/248	27/192
Gross Yards	4182	4321
Att./Completions	586/359	590/399
Completion Pct.	61.3	67.6
Had Intercepted	17	6
Punts/Average	59/48.9	56/47.6
Net Punting Avg.	59/43.9	56/43.4
Penalties/Yards	113/932	93/758
Fumbles/Ball Lost	17/4	14/7
Touchdowns	43	48
Rushing	12	20
Passing	28	25
Returns	3	3

### 2022 INDIVIDUAL STATISTICS

LULL HEDITIDONE CIMITOTICS												
PASSING	Att	Cmp	Yds	Cmp%	Yds/Att	TD	TD%	Int	Int%	LG	Sk/Lost	Rtng
Carr	502	305	3522	60.8	7.02	24	4.8	14	2.8	60	27/191	86.3
Stidham	83	53	656	63.9	7.90	4	4.8	3	3.6	60t	7/47	89.2
Hollins	1	1	4	100.0	4.00	0	0.0	0	0.0	4	0/0	83.3
Adams	0	0	0			0		0			1/10	
Team	586	359	4182	61.3	7.14	28	4.8	17	2.9	60t	35/248	86.7
Opponents	590	399	4321	67.6	7.32	25	4.2	6	1.0	67	27/192	98.8

	TD	TD	TD	TD				
SCORING	Tot	Ru	Rec	Rt	PAT	FG	Saf	Pts
Carlson	0	0	0	0	35/36	34/37	0	137
Adams	14	0	14	0			0	84
Jacobs	12	12	0	0			0	72
Hollins	4	0	4	0			0	24
Waller	3	0	3	0			0	18
Moreau	2	0	2	0			0	12
Renfrow	2	0	2	0			0	12
Abdullah	1	0	1	0			0	6
Bolden	1	0	1	0			0	6
K.Cole	1	0	1	0			0	6
Harmon	1	0	0	1			0	6
C.Jones	1	0	0	1			0	6
Robertson	1	0	0	1			0	6
Team	43	12	28	3	35/36	34/37	0	395
Opponents	48	20	25	3	40/41	28/40	0	418
2-Pt Conv:	Tear	n 0-	4. O	ррс	onents	2-6.		

RUSHING	NO.	i us	Avy	LU	יטו
Jacobs	340	1653	4.9	86t	12
Carr	24	102	4.3	20	0
Stidham	14	84	6.0	11	0
White	17	70	4.1	22	0
Bolden	17	66	3.9	12	0
Hollins	4	40	10.0	17	0
D.Turner	4	26	6.5	18	0
Abdullah	4	20	5.0	7	0
Moreau	0	2		2	0
Adams	3	-1	3	4	0
Farley	1	-3	-3.0	-3	0
Team	428	2059	4.8	86t	12
Opponents	460	2087	4.5	66t	20
RECEIVING	No.	Yds	Avg	LG	TD
Adams	<b>No</b> . 100	<b>Yds</b> 1516	<b>Avg</b> 15.2	LG 60t	TD 14
	100 57	1516 690	15.2 12.1	60t 60	14 4
Adams Hollins Jacobs	100	1516	15.2	60t	14 4 0
Adams Hollins	100 57	1516 690	15.2 12.1	60t 60	14 4 0 2
Adams Hollins Jacobs	100 57 53	1516 690 400	15.2 12.1 7.5	60t 60 43	14 4 0 2 2
Adams Hollins Jacobs Renfrow	100 57 53 36	1516 690 400 330	15.2 12.1 7.5 9.2	60t 60 43 27	14 4 0 2 2 3
Adams Hollins Jacobs Renfrow Moreau	100 57 53 36 33	1516 690 400 330 420	15.2 12.1 7.5 9.2 12.7	60t 60 43 27 33	14 4 0 2 2 3 1
Adams Hollins Jacobs Renfrow Moreau Waller	100 57 53 36 33 28	1516 690 400 330 420 388	15.2 12.1 7.5 9.2 12.7 13.9	60t 60 43 27 33 34	14 4 0 2 2 3
Adams Hollins Jacobs Renfrow Moreau Waller Abdullah	100 57 53 36 33 28 25	1516 690 400 330 420 388 211	15.2 12.1 7.5 9.2 12.7 13.9 8.4	60t 60 43 27 33 34 23	14 4 0 2 2 3 1
Adams Hollins Jacobs Renfrow Moreau Waller Abdullah K.Cole	100 57 53 36 33 28 25 10 9 5	1516 690 400 330 420 388 211 141	15.2 12.1 7.5 9.2 12.7 13.9 8.4 14.1	60t 60 43 27 33 34 23 30t	14 4 0 2 2 3 1
Adams Hollins Jacobs Renfrow Moreau Waller Abdullah K.Cole Bolden	100 57 53 36 33 28 25 10 9	1516 690 400 330 420 388 211 141 57	15.2 12.1 7.5 9.2 12.7 13.9 8.4 14.1 6.3	60t 60 43 27 33 34 23 30t 18t	14 4 0 2 2 3 1 1 1 0 0
Adams Hollins Jacobs Renfrow Moreau Waller Abdullah K.Cole Bolden J.Johnson	100 57 53 36 33 28 25 10 9 5 3	1516 690 400 330 420 388 211 141 57 10 19	15.2 12.1 7.5 9.2 12.7 13.9 8.4 14.1 6.3 2.0 6.3	60t 60 43 27 33 34 23 30t 18t 5 9	14 4 0 2 2 3 1 1 1 0 0 28
Adams Hollins Jacobs Renfrow Moreau Waller Abdullah K.Cole Bolden J.Johnson Horsted	100 57 53 36 33 28 25 10 9 5	1516 690 400 330 420 388 211 141 57 10	15.2 12.1 7.5 9.2 12.7 13.9 8.4 14.1 6.3 2.0 6.3	60t 60 43 27 33 34 23 30t 18t 5	14 4 0 2 2 3 1 1 1 0 0

INTERCEPTIONS	No.	Yds	Avg	LG	TD
Harmon	2	86	43.0	73t	1
Perryman	2	48	24.0	24	0
Robertson	2	7	3.5	7	0
Team	6	141	23.5	73t	1
Opponents	17	195	11.5	56	2

PUNTING	No.	Yds	Avg	Net	TΒ	In20	LG	В
A.Cole	59	2884	48.9	43.9	1	26	67	0
Team	59	2884	48.9	43.9	1	26	67	0
Onnonents	56	2666	47.6	43.4	4	22	70	1

Harmon	1	0	0	1		0	6	PUNT						
C.Jones	1	0	0	1		0	6	RETURNS	Ret	FC	Yds	Avg	LG	TD
Robertson	1	0	0	1		0	6	K. Cole	13	8	79	6.1	13	0
Team	43	12	28	3 35/	36 34/3	7 0	395	Renfrow	11	4	74	6.7	17	0
Opponents	48	20	25	3 40/	41 28/40	0 0	418	D.Turner	2	0	3	1.5	3	0
2-Pt Conv:	Tean	n 0-	4. O <sub>l</sub>	poner	its 2-6.			T.Johnson	1	0	0	0.0	0	0
								Team	27	12	156	5.8	17	0
RUSHING		N	0.	Yds	Avg	LG	TD	Opponents	25	16	274	11.0	30	0

KICKOFF					
RETURNS	No.	Yds	Avg	LG	TD
Abdullah	26	543	20.9	33	0
D.Turner	4	78	19.5	22	0
Bolden	1	32	32.0	32	0
J.Johnson	1	15	15.0	15	0
Team	32	668	20.9	33	0
Opponents	29	582	20.1	52	0

FIELD					
GOALS	1-19	20-29	30-39	40-49	50+
Carlson	0/0	9/9	11/11	3/4	11/13
Team	0/0	9/9	11/11	3/4	11/13
Opponents	0/0	5/6	5/7	13/19	5/8

SACKS	No.
SACKS Crosby	.12.5
C.Jones	
Ferrell	2.0
Nichols	1.5
Billings	1.0
Hall	1.0
Hobbs	1.0
Perryman	1.0
Pola-Mao	1.0
Robertson	1.0
Tillery	1.0
M.Butler	0.5
Team	
Onnonents	35 N





### LAS VEGAS RAIDERS

#### **2023 COACHING STAFF**

Josh McDaniels, Head Coach

Pro career: Josh McDaniels was named head coach of the Raiders on Jan. 31, 2022, after having served as the New England Patriots' offensive coordinator from 2012-21. He has 22 seasons of coaching experience at the NFL level, including time as an offensive coordinator for the St. Louis Rams (2011) and head coach of the Denver Broncos (2009-10), where he became the fifth-voungest head coach in NFL history at the time (32 years, 8 months). Prior to joining the Broncos, McDaniels spent eight years during his first stint as a member of the Patriots' coaching staff, including three seasons as an offensive coordinator (2006-08), two seasons as quarterbacks coach (2004-05) and three seasons as a coaching assistant (2001-03). In 14 seasons as an offensive coordinator (2006-08, 2011, 2012-21), McDaniels directed an offense that ranked in the top-10 on eight occasions, including the league's No. 1-ranked offense three times (2007, 2012 and 2017). He has also guided offenses on teams with 10-or-more wins in 12 seasons and been a part of six Super Bowl championships, 14 division titles and eight conference crowns with New England. Career record: 17-28-0.

**Background:** Played wide receiver at John Carroll from 1995-98 and coached collegiately at Michigan State in 1999. No pro playing experience.

**Personal**: Born April 22, 1976, in Canton, Ohio. McDaniels and his wife, Laura, have four children.

#### ASSISTANT COACHES

Danny Amendola, coaching assistant/returners; born Nov. 2, 1985; The Woodlands, Texas. Wide receiver Texas Tech 2004-07. Pro wide receiver St. Louis Rams 2009-12, New England Patriots 2013-17, Miami Dolphins 2018, Detroit Lions 2019-20, Houston Texans 2021. No college coaching experience. Pro coach: Joined Raiders in 2023.

Chris Ash, defensive backs; born Dec. 24, 1973; Ottumwa, Iowa. Safety Drake 1994-96. No pro playing experience. College coach: Drake 1997-99, Iowa State 2000-06, San Diego State 2007-08, Iowa State 2009, Wisconsin 2010-12, Arkansas 2013, Ohio State 2014-15, Rutgers 2016-19, Texas 2019-20. Pro coach: Jacksonville Jaguars 2021. Joined Raiders in 2022.

D'Anthony Batiste, strength and conditioning assistant; born March 29, 1982, Marksville, La. Offensive lineman Louisiana-Lafayette 2000-03. Pro offensive lineman Dallas Cowboys 2006, Carolina Panthers 2006, Atlanta Falcons 2007-08, Washington Redskins 2008-09, Denver Broncos 2009-10, Arizona Cardinals 2010-12, Pittsburgh Steelers 2013. No college coaching experience. Pro coach: Joined Raiders in 2018.

Edgar Bennett, wide receivers; born Feb. 15, 1969; Jacksonville, Fla. Running back Florida State 1987 and 1989-91. Pro running back Green Bay Packers 1992-96, Chicago Bears 1998-99. No col-

lege coaching experience. Pro coach: Green Bay Packers 2001-17. Joined Raiders in 2018.

Carmen Bricillo, offensive line; born June 14, 1976; Shelocta, Pa. Center Duquesne 1994-97. No pro playing experience. College coach: Duquesne 2005, Akron 2006-08, Illinois 2009, Youngstown State 2010-18. Pro coach: New England Patriots 2019-21. Joined Raiders in 2022.

Cameron Clemmons, assistant offensive line; born Aug. 3, 1992; Mt. Juliet, Tenn. Offensive lineman Western Kentucky 2010-14. No pro playing experience. College coach: Eastern Kentucky 2015, Tennessee 2016-19. Pro coach: Joined Raiders in 2020

Matt Edwards, defensive assistant/pass rush specialist; born Oct. 24, 1979; Cincinnati, Ohio. Linebacker/defensive end Miami (Ohio) 1998-2002. No pro playing experience. College coach: Wooster 2003, Kent State 2004-10, Miami (Ohio) 2011-12, Florida Atlantic 2013, Tiffin 2014-17. Pro coach: Tennessee Titans 2018-21. Joined Raiders in 2022.

Matt Feeney, defensive quality control; born Oct. 8, 1991; Dublin, Ohio. Linebacker John Carroll 2010-13. No pro playing experience. College coach: John Carroll 2014-16, Tennessee-Chattanooga 2017-18, Akron 2019-21. Pro coach: Joined Raiders in 2022.

Patrick Graham, defensive coordinator; born Jan. 24, 1979; Des Plaines, Ill. Defensive lineman Yale 1997-2001. No pro playing experience. College coach: Wagner 2002-03, Richmond 2004-06, Notre Dame 2007-08. Pro coach: New England Patriots 2009-15, New York Giants 2016-17 and 2020-21, Green Bay Packers 2018, Miami Dolphins 2019. Joined Raiders in 2022.

Deuce Gruden, strength and conditioning assistant; born Jan. 19, 1994, Green Bay, Wis. Tailback Lafayette College 2012-15. No pro playing experience. No college coaching experience. Pro coach: Washington Redskins 2016-17. Joined Raiders in 2018.

Bo Hardegree, quarterbacks; born July 5, 1984; Jackson, Tenn. Quarterback Tennessee 2003-06. No pro playing experience. College coach: Duke 2008-10, LSU 2011-13. Pro coach: Denver Broncos 2014, Chicago Bears 2015, Miami Dolphins 2016-18, New York Jets 2019-20, New England Patriots 2021. Joined Raiders in 2022.

Keith Heyward, defensive quality control; born Feb. 2, 1979; Woodland Hills, Calif. Cornerback Oregon State 1997-2000. No pro playing experience. College coach: Oregon State 2005-06 and 2008-11, Cal Poly 2007, Washington 2012-13, Southern California 2014-15, Louisville 2016, Oregon 2017-20, California 2021, Nevada-Las Vegas 2022. Pro coach: Joined Raiders in 2023.

Rob Leonard, defensive line, born Jul. 6, 1985; Moon Township, Pa. Linebacker/safety North Carolina State 2005-08. No pro playing experience. College coach: North Carolina State 2010-12. Pro coach: New York Giants 2013-18, Miami Dolphins 2019-21, Baltimore Ravens 2022. Joined Raiders in

Matt Lombardi, offensive assistant/assistant wide receivers; born Sept. 30, 1990; Strongsville, Ohio. Attended Delaware. No college or pro playing experience. College coach: Louisville 2014-16, Baylor 2017-18. Pro coach: Miami Dolphins 2019, Carolina Panthers 2020-22. Joined Raiders in 2023.

Mick Lombardi, offensive coordinator; born Oct. 1, 1988; Ocean City, N.J. Attended Fordham. No college or pro playing experience. College coach: Fordham 2009-10. Pro coach: New England Patriots 2011-12 and 2019-21, San Francisco 49ers 2013-16, New York Jets 2017-18. Joined Raiders in 2022

Tom McMahon, special teams coordinator; born July 12, 1969; Helena, Mont. Attended Carroll College. No college or pro playing experience. College coach: Carroll College 1992 and 1994, Utah State 1995-2005, Louisville 2006. Pro coach: Atlanta Falcons 2007-08, St. Louis Rams 2009-11, Kansas City Chiefs 2012, Indianapolis Colts 2013-17, Denver Broncos 2018-21. Joined Raiders in 2022

A.J. Neibel, head strength and conditioning; born Aug. 31, 1972; Cuperlino, Calif. Attended Long Beach State. No college or pro playing experience. No college coaching experience. Pro coach: Oakland Raiders 2003-08, San Francisco Giants (MLB) 2009-10, Atlanta Falcons 2011-16, Jacksonville Jaguars 2017-18. Rejoined Raiders in 2019

Antonio Pierce, linebackers; born Oct. 26, 1978; Ontario, Calif. Linebacker Arizona 2001. Pro linebacker Washington Redskins 2001-04, New York Giants 2005-09. College coach: Arizona State 2017-21. Pro coach: Joined Raiders in 2022.

Kennedy Polamalu, running backs; born Nov. 22, 1963; Pago Pago, American Samoa. Fullback/line-backer Southern California 1982-85. No pro playing experience. College coach: UCLA 1992-93, San Diego State 1994-96 and 1999, Colorado 1997-98, Southern California 2000-03. Pro coach: Cleveland Browns 2004, Jacksonville Jaguars 2005-09, Minnesota Vikings 2017-21. Joined Raiders in 2022.

Rob Ryan, senior defensive assistant; born Dec. 13, 1962; Ardmore, Okla. Outside linebacker Southwestern Oklahoma State 1981-82. No pro playing experience. College coach: Western Kentucky 1987, Ohio State 1988, Tennessee State



### LAS VEGAS RAIDERS

1989-93, Hutchinson CC 1996, Oklahoma State 1997-99. Pro coach: Arizona Cardinals 1994-95. New England Patriots 2000-03, Oakland Raiders 2004-08, Cleveland Browns 2009-10, Dallas Cowboys 2011-12, New Orleans Saints 2013-15, Buffalo Bills 2016, Washington Redskins 2019, Baltimore Ravens 2021. Rejoined Raiders in 2022.

Jerry Schuplinski, tight ends; born April 4, 1977; Garfield Heights, Ohio. Fullback John Carroll 1996-99. No pro playing experience. College coach: John Carroll 2000-01, Case Western Reserve 2007-12. Pro coach: New England Patriots 2013-18, Miami Dolphins 2019, New York Giants 2020-21. Joined Raiders in 2022.

Matt Sheldon, director of football research: born Feb. 26, 1969; Schofield, Wis. Defensive back Minnesota 1987-91. No pro playing experience. College coach: Wisconsin 1997-99. Pro coach: St. Louis Rams 2001-05, Buffalo Bills 2006-09, Minnesota Vikings 2010-11, Montreal Alouettes (CFL) 2012, Chicago Bears 2015-16, Miami Dolphins 2017-18, New York Jets 2019-20, Denver Broncos 2021. Joined Raiders in 2022.

Jason Simmons, defensive backs/pass game coordinator: born March 30, 1976: Inglewood, Calif. Cornerback Arizona State 1994-97. Pro defensive back Pittsburgh Steelers 1998-2001, Houston Texans 2002-07. No college coaching experience. Pro coach: Green Bay Packers 2011-19, Carolina Panthers 2020-21, Joined Raiders in 2022.

Mitch Singler, offensive quality control; born Oct. 3, 1990; Portland, Ore. Wide receiver Oregon State 2009-13. No pro playing experience. College coach: Duke 2018-21. Pro coach: Joined Raiders in

Rick Slate, strength and conditioning assistant; born Feb. 13, 1966; St. Augustine, Fla. Attended Florida State. No college or pro playing experience. College coach: Florida State 1987-92. Pro coach: Florida Marlins (MLB) 1992-2001, New York Mets (MLB) 2003-10, Atlanta Braves (MLB) 2011-17. Joined Raiders in 2018.

Derius Swinton II, assistant special teams, born April. 26, 1985; Newport News, Va. Safety Hampton 2003-06. No pro playing experience. College coach: Tennessee 2007-08. Pro coach: St. Louis Rams 2009-11, Kansas City Chiefs 2012, Denver Broncos 2013-14, Chicago Bears 2015 and 2017, San Francisco 49ers 2016, Detroit Lions 2018, Arizona Cardinals 2020, Los Angeles Chargers 2021. Joined Raiders in 2023.

Scott Turner, pass game coordinator; born Aug. 7, 1982, Los Angeles, Calif. Quarterback Nevada-Las Vegas 2002-04. No pro playing experience. College coach: Oregon State 2005, Pitt 2008-10, Michigan 2017. Pro coach: Carolina Panthers 2011-12 and 2018-19, Cleveland Browns 2013, Minnesota Vikings 2014-16, Washington Football Team/Commanders 2020-22. Joined Raiders in

Fred Walker, offensive assistant: born March 22. 1993; Canton, Miss. Attended Mississippi State. No college or pro playing experience. College coach: Mississippi State 2011-14, Troy 2015-16, Tennessee Tech 2017, Duke 2018-19, Murray State 2020. Massachusetts 2021. Pro coach: Joined Raiders in 2022

### **RECORD HOLDERS**

INDIVIDUAL RECORD	S—CAREER
Rushing (Yds.)	Marcus Allen, 1982-928,545
Passing (Yds.)	Derek Carr, 2014-22
Passing (TDs)	Derek Carr, 2014-22217
Receiving (No.)	Tim Brown, 1988-2003 1,070
Receiving (Yds.)	Tim Brown, 1988-2003
Interceptions	Willie Brown, 1967-78
	Lester Hayes, 1977-86
Punting (Avg.)	Shane Lechler, 2000-12 **47.6
Punt Return (Avg.)	Claude Gibson, 1963-65
Kickoff Return (Avg.)	Clarence Davis, 1971-7827.1
Field Goals	Sebastian Janikowski, 2000-16 414
Touchdowns (Tot.)	Tim Brown, 1988-2003
Points	Sebastian Janikowski, 2000-161,799
*Sacks	Greg Townsend, 1983-93, 1997 107.5

INDIVIDUAL RECOR	DS-SINGLE SEASON
Rushing (Yds.)	Marcus Allen, 1985 .

INDIVIDUAL RECORDS—SINGLE SEASON					
Rushing (Yds.)	Marcus Allen, 1985				
Passing (Yds.)	Derek Carr, 2021				
Passing (TDs)	Daryle Lamonica, 1969				
Receiving (No.)	Darren Waller, 2020				
Receiving (Yds.)	Davante Adams, 2022				
Interceptions	Lester Hayes, 1980				
Punting (Avg.)	Shane Lechler, 2009				
Punt Return (Avg.)	Claude Gibson, 1964				
Kickoff Return (Avg.)	Jack Larscheid, 1960 28.4				
Field Goals	Daniel Carlson, 2021				
Touchdowns (Tot.)	Marcus Allen, 1984				
Points	Daniel Carlson, 2021				
*Sacks	Derrick Burgess, 2005 16.0				

#### INDIVIDUAL RECORDS—SINGLE GAME

INDIVIDUAL RECORDS—SINGLE GAME						
Rushing (Yds.)	Josh Jacobs, 11-27-22					
Passing (Yds.)	Derek Carr, 10-30-16					
Passing (TDs)	Tom Flores, 12-22-63 6					
*	Daryle Lamonica, 10-19-69 6					
Receiving (No.)	Tim Brown, 12-21-97					
	Brandon Myers, 12-2-12					
Receiving (Yds.)	Art Powell, 12-22-63247					
Interceptions	Many times					
	Last time by Rod Woodson, 9-29-02					
Field Goals	Sebastian Janikowski, 11-27-11 6					
Touchdowns (Tot.)	Art Powell, 12-22-634					
	Marcus Allen, 9-24-84					
	Harvey Williams, 11-16-97 4					
	Darren McFadden, 10-24-104					
Points	Art Powell, 12-22-6324					
	Marcus Allen, 9-24-84					
	Harvey Williams, 11-16-97					
	Darren McFadden, 10-24-10					
*Sacks	Howie Long, 10-2-83 5.0					
	Khalil Mack, 12-13-15					

\*Sacks became an official statistic in 1982 \*\*NFL Record





20.	23 VETERAN RO	)5 I E I	K			NFL				'22 Games/
No.	Name	Pos.	Ht.	Wt.	Birthdate		College	Hometown	How Acq.	Starts
22	Abdullah, Ameer	RB	5-9	203	06-13-93	8	Nebraska	Birmingham, Ala.	UFA(Car)-22	17/0
17	Adams, Davante	WR	6-1	215	12-24-92	10	Fresno State	East Palo Alto, Calif.	T(GB)-22	17/17
64	Bars, Alex	G	6-5	314	09-08-95	5	Notre Dame	Nashville, Tenn.	UFA(Chi)-22	15/14
50	Bobenmoyer, Jacob	LS	6-2	235	05-28-97	4	Northern Colorado	Cheyenne, Wyo.	UFA(Den)-23	13/0*
34	Bolden, Brandon	RB	5-11	220	01-26-90	11	Mississippi	Baton Rouge, La.	UFA(NE)-22	16/0
36	Bolton, Curtis	LB	6-0	228	12-18-95	3	Oklahoma	Murrieta, Calif.	FA-22	10/0
38	Brown, Brittain	RB	6-1	205	10-10-97	2	UCLA	Canton, Ga.	D7b-22	6/0
69	Butler, Adam	DT	6-5	300	04-12-94	6	Vanderbilt	Desoto, Texas	FA-23	0*
58	Butler, Darien	LB	6-0	225	02-29-00	2	Arizona State	Compton, Calif.	FA-22	15/0
94	Butler, Matthew	DT	6-3	290	06-10-99	2	Tennessee	Raleigh, N.C.	D5-22	6/0
2	Carlson, Daniel		6-5	215	01-23-95	6	Auburn	Colorado Springs, Colo.	FA-18	17/0
3	Carter, DeAndre	WR	5-8	190	04-10-93	6	Sacramento State	San Jose, Calif.	UFA(LAC)-23	17/7*
6	Cole, AJ		6-4	220	11-27-95	5	N.C. State	College Park, Ga.	FA-19	17/0
84	Cole, Keelan, Sr.	WR	6-1	194	04-20-93	7	Kentucky Wesleyan	Louisville, Ky.	FA-22	14/3
98	Crosby, Maxx	DE	6-5	255	08-22-97	5	Eastern Michigan	Colleyville, Texas	D4a-19	17/17
5	Deablo, Divine	LB	6-3	223	08-17-98	3	Virginia Tech	Winston-Salem, N.C.	D3b-21	8/8
11	Dorsett, Phillip II	WR	5-10	192	01-05-93	8	Miami (Fla.)	Fort Lauderdale, Fla.	UFA(Hou)-23	15/4*
72	Eluemunor, Jermaine	G/T	6-4	335	12-13-94	7	Texas A&M	London, England	FA-21	17/17
1	Epps, Marcus		6-0	191	01-27-96	5	Wyoming	Los Angeles, Calif.	UFA(Phi)-23	17/17*
31	Facyson, Brandon	CB	6-2	197	09-08-94	6	Virginia Tech	Newnan, Ga.	UFA(ind)-23	16/4*
92	Farrell, Neil, Jr.	DT	6-4	325	09-09-98	2	LSU	Mobile, Ala.	D4b-22	9/0
10	Garoppolo, Jimmy		6-2	225	11-02-91	10	Eastern Illinois	Arlington Heights, III.	UFA(SF)-23	11/10*
65	Grasu, Hroniss		6-3	301	08-12-91	7	Oregon	Los Angeles, Calif.	FA-21	4/1
37	Hall, Tyler	CB	5-10	190	10-31-98	4	Wyoming	Gardena, Calif.	FA-22	7/3
71	Herron, Justin		6-5	290	11-27-95	4	Wake Forest	Silver Spring, Md.	T(NE)-22	1/0
39	Hobbs, Nate		6-0	195	06-24-99	3	Illinois	Louisville, Ky.	D5-21	11/11
82	Hooper, Austin	TE	6-4	254	10-29-94	8	Stanford	San Ramon, Calif.	UFA(Ten)-23	17/2*
80	Horsted, Jesper		6-3	237	02-27-97	4	Princeton	St. Paul, Minn.	FA-22	15/0
88	Howard, O.J.		6-6	250	11-18-94	7	Alabama	Prattville, Ala.	UFA(Hou)-23	13/10*
7	Hoyer, Brian		6-2	215	10-13-85	15	Michigan State	Avon Lake, Ohio	FA-23	1/0*
8	Jacobs, Josh		5-10		02-11-98	5	Alabama	Tulsa, Okla.	D1b-19	17/17
68	James, Andre		6-4	300	05-02-97	5	UCLA	Herriman, Utah	FA-19	15/15
95	Jenkins, John		6-3	327	07-11-89	11	Georgia	Meriden, Conn.	UFA(Mia)-23	16/0*
45	Johnson, Jakob		6-3	255	12-15-94	5	Tennessee	Stuttgart, Germany	UFA(NE)-22	17/9
26	Johnson, Jaquan		5-10		11-06-95	5	Miami (Fla.)	Miami, Fla.	UFA(Buf)-23	16/3*
55	Jones, Chandler		6-5	265	02-27-90	12	Syracuse	Endicott, N.Y.	UFA(Ari)-22	15/15
51	Koonce, Malcolm		6-3	250	06-06-98	3	Buffalo	Peekskill, N.Y.	D3a-21	17/0
14	Lacy, Chris		6-3	205	01-28-96	2	Oklahoma State	DeSoto, Texas	FA-22	0
24	Long, David, Jr.		5-11	196	02-06-98	5	Michigan	Los Angeles, Calif.	UFA(LAR)-23	12/4*
59	Masterson, Luke		6-1	220	01-07-98	2	Wake Foest	Naples, Fla.	FA-22	17/7
47	McCormick, Sincere		5-9	205	09-10-00	2	Texas-San Antonio	Converse, Texas	FA-22	0*
16	Meyers, Jakobi		6-2	200	11-09-96	5	North Carolina State	Lithonia, Ga.	UFA(NE)-23	14/13*
74	Miller, Kolton		6-8	325	10-09-95	6	UCLA	Roseville, Calif.	D1-18	16/16
25	Moehrig, Tre'von		6-2	202	06-16-99	3	TCU		D2-21	15/13
67	Murray, Justin	Ţ		315	04-19-93	5	Cincinnati	Cincinnati, Ohio	FA-23	5/0*
77	Munford, Thayer, Jr.		6-6	315	09-18-99	2	Ohio State	Cincinnati, Ohio	D7a-22	17/4
54	Muti, Netane		6-3	307	03-27-99	4	Fresno State	Wahiawa, Oahu, Hawaii		0
91	Nichols, Bilal		6-3	313	09-14-96	6	Delaware	Chester, Pa.	UFA(Chi)-22	17/17
66	Parham, Dylan		6-3	285	08-24-99	2	Memphis	Carrollton, Ga.	D3-22	17/17
75	Parker, Brandon		6-8	320	10-21-95	5	North Carolina A&T	Kannapolis, N.C.	D3a-18	0*
20	Pola-Mao, Isaiah			205	06-30-99	2	Southern California	Phoenix, Ariz.	FA-22	11/0
13	Renfrow, Hunter		5-10	185	12-21-95	5	Clemson	Myrtle Beach, S.C.	D5-19	10/1
21	Robertson, Amik		5-9	183	07-06-98	4	Louisiana Tech	Thibodaux, La.	D4b-20	17/7
23	Shelley, Duke		5-8	183	10-08-96	5	Kansas State	Decatur, Ga.	UFA(Min)-23	11/5*
81	Sims, Cam		6-5	214	01-06-96	5	Alabama	Monroe, La.	UFA(Was)-23	17/3*
41	Spillane, Robert		6-1	229	12-14-95	5	Western Michigan	Oak Park, III.	UFA(Pit) 23	16/5*
33	Teamer, Roderic		6-0	205	05-12-97	4	Tulane	New Orleans, La.	FA-21	17/3
90	Tillery, Jerry		6-6	295	10-08-96	5	Notre Dame	Shreveport, La.	W(LAC)-22	8/4
19	Turner, DJ		5-9	205	01-18-97	2	Pittsburgh	Glenarden, Md.	FA-21	9/0
70	Van Roten, Greg		6-3	305	02-26-90	9	Pennsylvania	Mineola, N.Y.	FA-23	16/4*
32	Walter, Austin		5-8	202	08-17-96	3	Rice	Crosby, Texas	FA-22	17/2
27	Webb. Sam	CB	6-2	195	05-19-98	2	Missouri Western State	Excelsior Springs, Mo.	FA-22	17/3



Kansas State

Kansas City, Mo.

Rice Crosby, Texas FA-23
Missouri Western State Excelsior Springs, Mo. FA-22
Georgia Laurinburg, N.C. D4a-22
Southeast Missouri State Memphis, Tenn. FA-23

D4a-22

UFA(SF)-23

215

201

270

RB 5-8 CB 6-2 202 195

RB 6-0

WR 6-1

DE 6-4

05-19-98

09-18-99

01-10-97

02-05-95

Webb, Sam

White, Zamir

83 Wilkerson, Kristian

Willis, Jordan

17/3

14/0

0\*

9/0\*



### LAS VEGAS RAIDERS

\* Bobenmoyer played 13 games with Denver; Butler last active with Miami in '21; Carter played 17 games with the Los Angeles Chargers; Dorsett played 15 games with Houston; Epps played 17 games with Philadelphia; Facyson played 16 games with Indianapolis; Garoppolo played 11 games with San Francisco; Hooper played 17 games with Tennessee; Howard played 13 games with Houston; Hoyer played one game with New England; Jenkins played 16 games with Miami; J.Johnson played 16 games with Buffalo; Long played 12 games with the Los Angeles Rams; McCormick missed '22 season because to injury; Meyers played 14 games with New England; Murray played five games with Buffalo; Parker missed '22 season because to injury; Shelley played 11 games with Minnesota; Sims played 17 games with Washington; Spillane played 16 games with Pittsburgh; Van Roten played 17 games with Buffalo; Wilkerson last active with New England in '21; Willis played nine games with San Francisco.

Players lost through unrestricted free agency (seven): Andrew Billings (CHI, 14); Derek Carr (NO, 15); Clelin Ferrell (SF, 16); Mack Hollins (ATL, 17); Sidney Jones IV (CIN, 7); Denzel Perryman (HOU, 12); Jarrett Stidham (DEN, 5).

Also played with Raiders in '22—Johnathan Abram (eight games); Anthony Averett (seven); Jackson Barton (six); Tashawn Bower (six); Jayon Brown (eight); Austin Calitro (one); Lester Cotton Sr. (10); Matthias Farley (17); Javelin Guidry (four); Johnathan Hankins (five); Duron Harmon (17); Jacob Hollister (three); Tyron Johnson (two); Harvey Langi (two); Blake Martinez (four); Foster Moreau (15); Kyle Peko (eight); Nickell Robey-Coleman (two); Isaac Rochell (one); Trent Sieg (17); John Simpson (11); Kendal Vickers (eight); Darren Waller (nine); Rock Ya-Sin (11).

#### FIRST-YEAR ROSTER

	Name	Pos.	Ht.	Wt.	Birthdate	College	Hometown	How Acq.
	Agoha, David	DE	6-4	252	5/18/01	(none)	Bende, Nigeria	IPP
	Bennett, Jakorian	CB	5-11	195	8/23/00	Maryland	Mobile, Ala.	D4a
	Brown, Ike (1)	CB	6-1	185	4/25/98	Florida International	Tampa, Fla.	FA-22
	Burney, Amari	LB	6-2	228	6/19/00	Florida	St. Petersburg, Fla.	D6
	Cosby, Bryce (1)	CB	5-10	188	3/22/99	Ball State	Louisville, Ky.	FA-22
	Curtis, McClendon	G	6-6	325	9/16/99	Chattanooga	Chattanooga, Tenn.	FA
	Fotheringham, Cole (1)	TE	6-4	243	10/11/97	Utah	San Clemente, Calif.	FA-22
	Garbers, Chase (1)	QB	6-2	225	6/6/99	California	Newport Beach, Calif.	FA-22
	Grant, Jaydon	S	6-0	190	6/15/98	Oregon State	West Linn, Ore.	FA
	Gurman, Vitaliy (1)	G	6-3	305	8/4/98	Toledo	Rochester, N.Y.	FA-22
	Hearn, Azizi	CB	6-1	204	6/5/99	UCLA	Oceanside, Calif.	FA
	Mauga, Kana'i (1)	LB	6-2	245	1/8/00	Southern California	Waianae, Hawaii	FA-22
	Mayer, Michael	TE	6-4	265	7/6/01	Notre Dame	Edgewood, Ky.	D2
	Meredith, Jordan (1)	G	6-2	300	1/4/98	Western Kentucky	Bowling Green, Ky.	FA-22
	O'Connell, Aidan	QB	6-3	210	9/1/98	Purdue	Long Grove, III.	D4b
	Perryman, Jordan	CB	6-0	198	2/27/99	Washington	Hanford, Calif.	FA
	Plant, Adam	DE	6-5	263	2/11/00	Nevada-Las Vegas	Las Vegas, Nev.	FA
	Shenker, John Samuel	TE	6-3	242	9/2/98	Auburn	Albany, Ga.	FA
	Silvera, Nesta Jade	DT	6-2	315	1/23/00	Arizona State	Pembroke Pines, Fla.	D7
	Smith II, Chris	S	5-11	195	5/1/00	Georgia	Atlanta, Ga.	D5
	Tarlas, George	DE	6-3	253	9/28/98	Boise State	Boise, Idaho	FA
	Thomas, Drake	LB	5-11	223	2/25/00	North Carolina State	Raleigh, N.C.	FA
	Tucker, Tre	WR	5-9	185	3/8/01	Cincinnati	Akron, Ohio	D3b
	Wagner, Dalton	T	6-8	320	10/5/98	Arkansas	Spring Grove, III.	FA
	Wilson, Tyree	DE	6-6	275	5/20/00	Texas Tech	Henderson, Texas	D1
l	Young, Byron	DT	6-3	292	11/10/00	Alabama	Laurel, Miss.	D3a

The term <u>NFL Rookle</u> is defined as a player who is in his first season of professional football and has not been on the roster of another professional football team for any regular-season or postseason games. A <u>Rookle</u> is designated by an 'R\* on NFL rosters. Players who have been active in another professional football league or players who have NFL experience, including either preseason training camp or being on an Active List or Inactive List, or on Reserve/Injured or Reserve/Physically Unable to Perform for fewer than six regular-season games, are termed <u>NFL First-Year Players</u>. An <u>NFL First-Year Player</u> is designated by a "1" on NFL rosters. Thereafter, a player is credited with an additional year of experience for each season in which he accumulates six games on the Active List or Inactive List, or on Reserve/Injured or Reserve/Physically Unable to Perform.

Log on to www.raiders.com for an up-to-date roster.





### LOS ANGELES CHARGERS



#### American Football Conference West Division

3333 Susan Street Costa Mesa, CA 92626 Telephone: (714) 540-7100

Team Colors: Powder Blue, Sunshine Gold, White, Navy (Color Rush only), Royal Blue (Color Rush only)

### 2023 SCHEDULE

#### **PRESEASON**

Aug. 12	at L.A. Rams	6:00	PM
Aug. 20	New Orleans	4:05	PM
Aug. 25	at San Francisco	7:00	PM

#### REGULAR SEASON

	Miami				
Sept. 17	at Tennessee	10:00 AM			
Sept. 24	at Minnesota	10:00 AM			
Oct. 1	Las Vegas	1:05 PM			
	BYE				
Oct. 16	Dallas (Mon)	5:15 PM			
Oct. 22	at Kansas City	1:25 PM			
Oct. 29	Chicago	5:20 PM			
Nov. 6	at N.Y. Jets (Mon)				
Nov. 12	Detroit	1:05 PM			
Nov. 19	at Green Bay	10:00 AM			
Nov. 26	Baltimore	5:20 PM			
Dec. 3	at New England	10:00 AM			
Dec. 10	Denver	1:25 PM			
Dec. 14	at Las Vegas (Thu)	5:15 PM			
Dec. 23	Buffalo (Sat)	5:00 PM			
Dec. 31	at Denver				
TBD	Kansas City	TBD			
*All times PT; During the Flex Scheduling					
Windows the games initially scheduled					

All times P1; During the Fiex Scheduling Windows, the games initially scheduled for Sunday Night Football, Monday Night Football, and Thursday Night Football are tentatively scheduled and subject to change.

Stadium: SoFi Stadium 1000 S. Prairie Ave.

Inglewood, CA 90301 Opened: 2020

Capacity: 71,500 Playing Surface: Artificial Turf (Hellas 44oz. Matrix System)

### Training Camp:

Jack Hammett Sports Complex 2750 Fairview Road Costa Mesa, CA 92626

2023 NFL Record & Fact Book

#### **CLUB OFFICIALS**

Owner and Chairman of the Board: Dean A. Spanos President, Business Operations:

A.G. Spanos

President, Football Operations: John Spanos

Executive Vice President — COO: Jeanne M. Bonk

Executive Vice President, Football
Administration/Player Finance: Ed McGuire
Chief of Staff & Counselor: Fred Maas
General Manager: Tom Telesco
Director, Player Personnel: JoJo Wooden
Senior Director, Pro Personnel: Louis Clark
Director, Pro Scouting: Dennis Abraham
Director, College Scouting: Kevin Kelly

Katie Sylvan Director of Football/Medical Services: James Collins

Director, Football Administration:

Director of Player Health, Wellness and Performance: Marco Zucconi Team Dietician: Paige Crawford Director of Video Operations: Brian Duddy Senior Director of Player Engagement:

Arthur Hightower

Director, Equipment Operations: Chris Smith

Head Groundskeeper: Ryan Rowland Director of Football Research & Analytics: Aditya Krishnan

Chief Administration Officer:

Catherine B. Iste

Chief Financial Officer: Yuman Pirzada General Counsel: Deborah Dixon Senior Vice President, Communications &

External Affairs: Josh Rupprecht Senior Vice President, Stadium Affairs & Strategy: Jim Rushton

Vice President, Strategic Solutions: Kacey Knauf

Vice President, Chargers LUX: Kevin Gessay

Vice President, Business Intelligence: Megan Bell

Vice President, Content & Production: Jason Lavine

Vice President, Marketing Communications & Alumni Affairs: Jennifer Rojas Vice President, Entertainment Teams &

Programs: Lisa Simmons Vice President, Community Partnerships:

Heather Birdsall
Senior Director, Latino/a Diversity and

Senior Director, Latino/a Diversity and Cultural Affairs: Liliana T. Pérez Director, Security: Bill Stetson Director, Facilities & Construction:

Jon Lucas Director, Project Management: Abe Garcia

#### **COACHING HISTORY**

Los Angeles 1960, 2017-present; San Diego 1961-2016 (490-496-11)

Records include postseason games					
1960-69	Sid Gillman*	83-51-6			
1969-70	Charlie Waller	9-7-3			
1971	Sid Gillman**	4-6-0			
1971-73	Harland Svare***	7-17-2			
1973	Ron Waller	1-5-0			
1974-78	Tommy Prothro****	21-39-0			
1978-86	Don Coryell#	72-60-0			
1986-88	Al Saunders	17-22-0			
1989-91	Dan Henning	16-32-0			
1992-96	Bobby Ross	50-36-0			
1997-98	Kevin Gilbride##	6-16-0			
1998	June Jones	3-7-0			
1999-2001	Mike Riley	14-34-0			
2002-06	Marty Schottenheimer	47-35-0			
2007-12	Norv Turner	59-43-0			
2013-16	Mike McCoy	28-38-0			
2017-20	Anthony Lynn	34-32-0			
2021-	Brandon Staley	19-16-0			
*Retired after nine games in 1969					

\*\*Resigned after 10 games in 1971
\*\*\*Resigned after eight games in 1973

\*\*\*\*Resigned after four games in 1978 #Resigned after eight games in 1986 ##Released after six games in 1998

### PAID ATTENDANCE, 2022

Home 525,324 Away 597,238 Total 1,122,562 Single-game home record, 69,288 (11/7/99)

Single-season home record, 595,782 (2021)

### **2023 DRAFT CHOICES**

Rd	Name	Pos	College
1	Quentin Johnson	WR	TCL
2	Tuli Tuipulotu	LB	Southern California
3	Daiyan Henley	LB	Washington State
4	Derius Davis	WR	TCL
5	Jordan McFadden	Τ	Clemsor
6	Scott Matlock	DT	Boise State
7	Max Duggan	QB	TCL







### **2022 TEAM RECORD**

REGULA	R SEASON (10-7)	
Date	Opponent `	Result
Sept. 11	LAS VEGAS	W 24-19
Sept. 15	at Kansas City	L 24-27
Sept. 25	JACKSONVILLE	L 10-38
Oct. 2	at Houston	W 34-24
Oct. 9	at Cleveland	W 30-28
Oct. 17	DENVER (OT)	W 19-16
Oct. 23	SEATTLE	L 23-37
Nov. 6	at Atlanta	W 20-17
Nov. 13	at San Francisco	L 16-22
Nov. 20	KANSAS CITY	L 27-30
Nov. 27	at Arizona	W 25-24
Dec. 4	at Las Vegas	L 20-27
Dec. 11	MIAMI	W 23-17
Dec. 18	TENNESSEE	W 17-14
Dec. 26	at Indianapolis	W 20-3
Jan. 1	L.A. RAMS	W 31-10
Jan. 8	at Denver	L 28-31

PUSTSEASUN (0-1)									
Date	Opponent	Result							
Jan. 14	at Jacksonville	L 30-31							

### SCORE BY PERIODS

Team	54	193	49	92	3 —	391
Opponents	80	115	90	99	0 —	384

### **2022 TEAM STATISTICS**

	Team	Орр.
Total First Downs	352	318
Rushing	93	119
Passing	232	175
Penalty	27	24
3rd Down: Made/Att	112/257	78/199
3rd Down Pct.	43.6	39.2
4th Down: Made/Att	15/29	6/15
4th Down Pct.	51.7	40.0
Possession Avg.	30:29	29:31
Total Net Yards	6108	5884
Avg. Per Game	359.3	346.1
Total Plays	1154	1002
Avg. Per Play	5.3	5.9
Net Yards Rushing	1524	2478
Avg. Per Game	89.6	145.8
Total Rushes	404	457
Net Yards Passing	4584	3406
Avg. Per Game	269.6	200.4
Sacked/Yards Lost	39/207	40/287
Gross Yards	4791	3693
Att./Completions	711/485	505/310
Completion Pct.	68.2	61.4
Had Intercepted	10	14
Punts/Average	73/43.6	66/48.8
Net Punting Avg.	73/41.5	66/42.8
Penalties/Yards	81/635	80/762
Fumbles/Ball Lost	19/9	22/10
Touchdowns	42	43
Rushing	15	17
Passing	26	24
Returns	1	2

2022 1140	LUZZ INDIVIDUAL STATISTICS											
PASSING	Att	Cmp	Yds	Cmp%	Yds/Att	TD	TD%	Int	Int%	LG	Sk/Lost	Rtng
Herbert	699	477	4739	68.2	6.78	25	3.6	10	1.4	55	38/206	93.2
Daniel	12	8	52	66.7	4.33	1	8.3	0	0.0	13	1/1	103.5
Team	711	485	4791	68.2	6.74	26	3.7	10	1.4	55	39/207	93.3
Opponents	505	310	3693	61.4	7.31	24	4.8	14	2.8	60t	40/287	88.0

	TD	TD	TD	TD					
SCORING			Rec		PAT	FG:	Saf	Pts	
Ekeler	18	13	5	0			0	108	
Dicker	0	0	0	0	22/22	19/20	0	79	
Hopkins	0	0	0	0	12/12	9/10	0	39	
Everett	4	0	4	0			0	26	
Allen	4	0	4	0			0	24	
Williams	4	0	4	0			0	24	
Palmer	3	0	3	0			0	20	
Carter	3	0	3	0			0	18	
Bertolet	0	0	0	0	6/6	3/3	0	15	
Horvath	2	0	2	0			0	12	
Kelley	2	2	0	0			0	12	
Callahan	1	0	0	1			0	6	
Parham	1	0	1	0			0	6	
Joseph-Day	0	0	0	0			1	2	
Team	42	15	26	1	40/40	31/33	1:	391	
Opponents	43	17	24	2	40/41	28/35	0	384	
2-Pt Conv: L	2-Pt Conv: Everett, Palmer. Team 2-2.								

Opponents	43	1/	24	2	40/41	20/33	
2-Pt Conv:	Ever	ett,	Palm	er.	Team	2-2.	
Opponents	1-2.						

RUSHING	No.	Yds	Avg	LG	TD
Ekeler	204	915	4.5	72t	13
Kelley	69	287	4.2	22	2
Herbert	54	147	2.7	23	0
Michel	36	106	2.9	12	0
Spiller	18	41	2.3	11	0
Rountree	13	19	1.5	5	0
Allen	1	8	8.0	8	0
Horvath	4	8	2.0	3	0
Daniel	1	4	4.0	4	0
Palmer	1	4	4.0	4	0
Everett	1	0	0.0	0	0
Carter	2	-15	-7.5	-5	0
Team	404	1524	3.8	72t	15
Opponents	457	2478	5.4	75t	17

RECEIVING	No.	Yds	Avg	LG	TD
Ekeler	107	722	6.7	23	5
Palmer	72	769	10.7	50t	3
Allen	66	752	11.4	46	4
Williams	63	895	14.2	55	4
Everett	58	555	9.6	26	4
Carter	46	538	11.7	35	3
Kelley	14	101	7.2	22	0
Parham	10	130	13.0	24	1
Bandy	10	89	8.9	25	0
McKitty	10	72	7.2	12	0
Michel	9	53	5.9	9	0
Horvath	5	8	1.6	5	2
Smartt	4	17	4.3	8	0
Spiller	3	13	4.3	8	0
Guyton	2	64	32.0	54	0
Rountree	2	14	7.0	13	0
Herbert	2	-10	-5.0	-2	0
Moore	1	5	5.0	5	0
Rodgers	1	4	4.0	4	0
Team	485	4791	9.9	55	26
Opponents	310	3693	11.9	60t	24

INTERCEPTIONS Callahan Adderley Samuel James M.Davis Tranquill Gilman Murray Joseph-Day Team	No. 3 2 2 1 1 1 1 1 14	Yds 37 30 11 0 30 20 18 16 4	Avg 12.3 15.0 5.5 0.0 30.0 20.0 18.0 16.0 4.0	LG 26t 30 11 0 30 20 18 16 4	TD 1 0 0 0 0 0 0 0 0 0 0 1
Opponents	10	140	14.0	30 99t	1

PUNTING	No.	Yds	Avg	Net	ТВ	In20	LG	В
Scott	73	3186	43.6	41.5	5	28	60	0
Team	73	3186	43.6	41.5	5	28	60	0
Opponents	66	3223	48.8	42.8	3	26	74	0

### PUNT

RETURNS	Ret	FC	Yds	Avg	LG	TD
Carter	29	17	339	11.7	28	0
Team	29	17	339	11.7	28	0
Oppopopto	10	22	EO	2.1	1.0	

## KICKOFF

RETURNS	No.	Yds	Avg	LG	TD
Carter	26	497	19.1	33	0
Kelley	1	15	15.0	15	0
eam	27	512	19.0	33	0
Opponents	15	317	21.1	31	0

## FIELD

GOALS	1-19	20-29	30-39	40-49	50+
Dicker	0/0	6/6	7/7	6/6	0/1
Hopkins	0/0	2/2	6/6	1/2	0/0
Bertolet	0/0	3/3	0/0	0/0	0/0
Team	0/0	11/11	13/13	7/8	0/1
Opponents	1/1	11/11	5/5	5/8	6/10

SACKS	No.
Mack	.8.0
Fox	.6.5
Tranquill	.5.0
Van Noy	.5.0
James	.4.0
Bosa	.2.5
Joseph-Day	.2.0
Rumph	.2.0
M.Davis	.1.0
Gaziano	.1.0
A.Johnson	.1.0
Murray	.1.0
Tillery	
Team	40.0





## LOS ANGELES CHARGERS

#### 2023 COACHING STAFF

Brandon Staley, Head Coach

Pro Career: Named the 17th head coach in franchise history on Jan. 17, 2021. Has led the Bolts to a 19-16 record in two years, including 10 wins and a postseason berth in 2022. In those two seasons, Staley coached seven players selected to a combined eight Pro Bowls. Down the stretch in 2022, Staley's defense was among the NFL's best, ranking No. 3 in total defense (284.8 total net yards allowed per game) over the final five weeks of the regular season. On the year, the Bolts had the best third-andshort defense in the NFL, allowing conversions on just 48.6 percent on third-and-1 and third-and-2 situations. He brought an aggressive style to the organization, as the Bolts' offense led the NFL in 2021 with 22 fourth-down conversions and seven two-point conversions. The unit also scored 181 fourth-quarter points, good for the second-most in a season in NFL history. Staley called a defense that led the NFL with 11 strip-sacks and paced the AFC with 19 forced fumbles. As defensive coordinator for the Los Angeles Rams in 2020, Staley directed the NFL's No. 1-ranked total defense, pass defense and scoring defense. Staley's unit also ranked as the league's third-best run defense in 2020. Prior to the Rams, Staley spent one season as outside linebackers coach with the Denver Broncos (2019) after two seasons in the same capacity for the Chicago Bears (2017-18). Staley guided OLB Von Miller and OLB Khalil Mack to Pro Bowl honors during their time together, as Mack earned first-team AP All-Pro recognition in 2018. Career record: 19-16.

Background: Played quarterback at Dayton (2001-04) and Mercyhurst (2005). Coached collegiately at Northern Illinois (2006-08), St. Thomas (2009), Hutchinson (Kan.) CC (2010-11), Tennessee (2012), John Carroll (2013 and 2015-16) and James Madison (2014). Under Staley's direction, the 2016 John Carroll defensive unit ranked third in the nation in total defense (218.0 yards allowed per game) and fourth in scoring defense (12.6 points allowed per game), as Staley was named Division III National Coordinator of the Year.

Personal: Born Dec. 10, 1982, in Perry, Ohio. Staley and his wife, Amy, have three sons — Colin, Will and Grant.

### ASSISTANT COACHES

Derrick Ansley, defensive coordinator; born Dec. 11, 1981; Tallassee, Ala. Defensive back Troy 2001-04. No pro playing experience. College coach: Huntingdon 2005-09, Alabama 2010-11 and 2016-17, Tennessee 2012 and 2019-20, Kentucky 2013-15. Pro coach: Oakland Raiders 2018. Joined Chargers in 2021.

Tom Arth, passing game coordinator; born May 11, 1981; Port Chester, N.Y. Ouarterback John Carroll 1999-2002. Pro quarterback Indianapolis Colts 2003-05, Green Bay Packers 2006, Scottish Claymores (NFL Europe) 2004, Hamburg Sea Devils (NFL Europe) 2005, Grand Rapids Rampage (AFL) 2007, Georgia Force (AFL) 2008. College coach: John Carroll 2010-16, Tennessee-Chattanooga 2017-18, Akron 2019-21. Pro coach: Joined Chargers in 2022.

Chris Beatty, wide receivers; born Dec. 19, 1973; Centreville, Va. Wide receiver East Tennessee State 1991-94. Pro wide receiver Baltimore Stallions (CFL) 1995, Hamilton Tiger-Cats (CFL) 1997. College coach: Hampton 2006, Northern Illinois 2007, West Virginia 2008-10, Vanderbilt 2011, Illinois 2012, Wisconsin 2013-14, Virginia 2015, Maryland 2016-18, Pittsburgh 2019-20. Pro coach: Joined Chargers in 2021.

Jonathan Brooks, head strength & conditioning: born Nov. 22, 1985; Tucson, Ariz. Wide receiver New Mexico 2004-08. No pro playing experience. No college coaching experience. Pro coach: Joined Chargers in 2017.

Tom Donatell, passing game coordinator/secondary; born March 29, 1989; Duluth, Ga. Linebacker lowa 2008-12. No pro playing experience. College coach: South Florida 2013-14, UCLA 2015-16. Pro coach: Seattle Seahawks 2017-20. Joined Chargers in 2021.

Ryan Ficken, special teams coordinator; born Feb. 20, 1980; Aurora, Colo. Wide receiver Arizona State 1998-99. No pro playing experience. College coach: UCLA 2004-06. Pro coach: Minnesota Vikings 2006-21. Joined Chargers in 2022.

Derrick Foster, running backs; born March 6, 1986; Goshen, Ala. Wide receiver Southwest Baptist 2005-10. No pro playing experience. College coach: Valdosta State 2011, Tennessee 2012, Northwestern State 2013-15, Samford 2016-17, Iowa 2018-20. Pro coach: Joined Chargers in 2021.

Chris Gould, assistant special teams; born Dec. 10, 1985; Lock Haven, Pa. Punter Virginia 2004-07. Pro kicker Chicago Rush (AFL) 2010-11, Arizona Rattlers (AFL) 2012. College coach: Elmhurst College 2012, Syracuse 2013-14. Pro coach: Denver Broncos 2015-21. Joined Chargers in 2022.

Will Harris, assistant secondary; born Dec. 29, 1986; Pasadena, Calif. Safety Southern California 2005-09. Pro safety Seattle Seahawks 2010, Edmonton Eskimos (CFL) 2010. College coach: Fullerton College 2013, Northwestern Oklahoma State 2013, Humboldt State 2014, Dixie State 2015, San Jose State 2016-17, Washington 2018-19, Georgia Southern 2022. Pro coach: Joined Chargers in 2023.

Mike Hiestand, front seven specialist; born April 13, 1978, San Jose, Calif. Linebacker Illinois State 2008-11. No pro playing experience. College coach: Miami (Ohio) 2012-13, Notre Dame 2014-15, Ave Maria 2016-18. Pro coach: Denver Broncos 2019-21. Joined Chargers in 2022.

Jeff Howard, linebackers; born Jan. 13, 1982; Portales, N.M. Linebacker Eastern New Mexico 2001-04. No pro playing experience. College coach: Texas Tech 2011-12. Pro coach: Minnesota Vikings 2013-19, Cleveland Browns 2020-22. Joined Chargers in 2023. Lucius Jordan, assistant strength & conditioning; born July 10, 1986; Houston, Texas. Safety East Carolina 2004. No pro playing experience. College coach: Georgia 2009-10, Coastal Carolina 2011-13, Colorado 2014-15, Northwestern 2017-20. Joined Chargers in 2021.

Kevin Koger, tight ends; born Dec. 12, 1989; Toledo, Ohio. Tight end Michigan 2008-11. No pro playing experience. College coach: Michigan 2013-14, Tennessee 2015, Eastern Kentucky 2016-18. Pro coach: Green Bay Packers 2019-20. Joined Chargers in 2021.

Anthony Lomando, director of sports performance; born Oct. 4, 1982; Katy, Texas. Attended Cal-Poly San Luis Obispo. No college or pro playing experience. No college coaching experience. Pro coach: Jacksonville Jaguars 2009-11, Denver Broncos 2012-20. Joined Chargers in 2021.

Kellen Moore, offensive coordinator; born July 5, 1988: Prosser, Wash. Quarterback Boise State 2007-11. Pro quarterback Detroit Lions 2012-14, Dallas Cowboys 2015-17. Pro coach: Dallas Cowboys 2018-22. Joined Chargers in 2023.

Robert Muschamp, defensive quality control; born Aug. 4, 1997; Rome, Ga. Tight end Auburn 2015-18. No pro playing experience. College coach: Tennessee 2019-20, Georgia 2021-22. Pro coach: Joined Chargers in 2023.

Brendan Nugent, offensive line; born Feb. 14, 1983; Port Chester, N.Y. Linebacker Catholic University of America 2001-04. No pro playing experience. College coach: lowa 2005-06, William & Mary 2007-11. Pro coach: Montreal Alouettes (CFL) 2012, Chicago Bears 2013-14, New Orleans Saints 2015-21. Joined Chargers in 2022.

Doug Nussmeier, quarterbacks; born Dec. 11, 1970; Oswego, Ore. Quarterback Idaho 1990-93. Pro quarterback New Orleans Saints 1994-97, Indianapolis Colts 1998, British Columbia Lions (CFL) 2000. College coach: Michigan State 2003-05, Fresno State 2008, Washington 2009-11, Alabama 2012-13, Michigan 2014, Florida 2015-17. Pro coach: British Columbia Lions (CFL) 2001, Ottawa Renegades (CFL) 2002, St. Louis Rams 2006-07, Dallas Cowboys 2018-22. Joined Chargers in 2023.

Jay Rodgers, run game coordinator/defensive line; born Aug. 29, 1976; St. Paul, Minn. Quarterback Indiana 1996-98 and Missouri State 1999. No pro playing experience. College coach: Ohio State 2000, LSU 2001-02, Dodge City CC 2003, Missouri State 2004, Stephen F. Austin 2005-06, Iowa State 2007-08. Pro coach: Denver Broncos 2009-14, Chicago Bears 2015-20. Joined Chargers in 2021.

Shaun Sarrett, assistant offensive line; born Dec. 24, 1978; Beckley, W.Va. Offensive lineman Kent State 2000-03. No pro playing experience. College coach: Marshall 2005-07, Duke 2008-11. Pro coach: Pittsburgh Steelers 2012-20. Joined Chargers in 2021.





### LOS ANGELES CHARGERS

Phil Serchia, offensive assistant; born Nov. 24, 1985; Topanga, Calif. Center/guard Wyoming 2004, Ventura College 2005-06, Colorado State 2007-08. No pro playing experience. College coach: Colorado State 2009-12, Adams State 2013-14, Texas A&M-Kingsville 2015-18, Hutchinson (Kan.) CC 2020-22. Pro coach: Joined Chargers in 2023.

Giff Smith, outside linebackers; born Oct. 23, 1968; Atlanta, Ga. Defensive end Georgia Southern 1986-90. No pro playing experience. College coach: Arkansas 1991-93, Georgia 1994-95, Georgia Southern 1996-98, Tulane 1999-2003, Georgia Tech 2004-09. Pro coach: Buffalo Bills 2010-12, Tennessee Titans 2014-15. Joined Chargers in 2016.

John Timu, assistant defensive line; born Aug. 27, 1992, Long Beach, Calif. Linebacker Washington 2011-14. Pro linebacker Chicago Bears 2015-17, Salt Lake Stallions (AAF) 2019. College coach: Washington 2019-20. Pro coach: Joined Chargers in 2021.

Pat White, offensive assistant; born Feb. 25, 1986; Mobile, Ala. Quarterback West Virginia 2004-08. Pro quarterback Miami Dolphins 2009, Washington Redskins 2013, Edmonton Eskimos (CFL) 2014. College coach: Alcorn State 2018-19, South Florida 2020, Alabama State 2021. Pro coach: Joined Chargers in 2022.

Chandler Whitmer, offensive quality control; born Aug. 16, 1991; Newnan, Ga. Quarterback Illinois 2010, Butler (Kan.) CC 2011, Connecticut 2012-14. No pro playing experience. College coach: Yale 2018, Ohio State 2019, Clemson 2020. Pro coach: Joined Chargers in 2021.

#### **RECORD HOLDERS**

INDIVIDUAL RECORD	S—CAREER
Rushing (Yds.)	LaDainian Tomlinson, 2001-09 12,490
Passing (Yds.)	Philip Rivers, 2004-19 59,271
Passing (TDs)	Philip Rivers, 2004-19
Receiving (No.)	Antonio Gates, 2003-18
Receiving (Yds.)	Antonio Gates, 2003-1811,841
Interceptions	Gill Byrd, 1983-9242
Punting (Avg.)	Mike Scifres, 2003-15
Punt Return (Avg.)	Darrien Gordon, 1993-96
Kickoff Return (Avg.)	Leslie (Speedy) Duncan, 1964-7025.3
Field Goals	John Carney, 1990-2000
Touchdowns (Tot.)	LaDainian Tomlinson, 2001-09153
Points	John Carney, 1990-2000 1,076
*Sacks	Leslie O'Neal, 1986-95

### INDIVIDUAL RECORDS—SINGLE SEASON

Rushing (Yds.)	LaDainian Tomlinson, 2006	1,815
Passing (Yds.)	Justin Herbert, 2021	5,014
Passing (TDs)	Justin Herbert, 2021	38
Receiving (No.)	Austin Ekeler, 2022	107
Receiving (Yds.)	Lance Alworth, 1965	1,602
Interceptions	Antonio Cromartie, 2007	10
Punting (Avg.)	Mike Scifres, 2012	48.3
Punt Return (Avg.)	Leslie (Speedy) Duncan, 1965	15.5
Kickoff Return (Avg.)	Keith Lincoln, 1962	28.4
Field Goals	John Carney, 1994	34
	Nick Novak, 2013	34
Touchdowns (Tot.)	LaDainian Tomlinson, 2006	**31
Points	LaDainian Tomlinson, 2006	**186
*Sacks	Leslie O'Neal, 1992	17.0
	Shawne Merriman, 2006	17.0

### INDIVIDUAL RECORDS—SINGLE GAME

Rushing (Yds.)	LaDainian Tomlinson, 12-28-03 243
Passing (Yds.)	Philip Rivers, 10-18-15
Passing (TDs)	Dan Fouts, 11-22-81
Receiving (No.)	Keenan Allen, 11-22-20
Receiving (Yds.)	Wes Chandler, 12-20-82
Interceptions	Many times
	Last time by Antonio Cromartie, 11-11-07
	Last time by Antonio Cromante, 11 11 07
Field Goals	John Carney, 9-5-93, 9-19-93
Field Goals	
Field Goals Touchdowns (Tot.)	John Carney, 9-5-93, 9-19-93 6
	John Carney, 9-5-93, 9-19-93
Touchdowns (Tot.)	John Carney, 9-5-93, 9-19-93

\*Sacks became an official statistic in 1982 \*\*NFL Record





# LOS ANGELES CHARGERS

VFTFRAN	

2023 VETERAN ROSTER											
							NFL				22 Games/
	No.	Name	Pos.			Birthdate		College	Hometown	How Acq.	Starts
	13	Allen, Keenan	WR	6-2	211	4/27/92	11	California	Greensboro, N.C.	D3-13	10/10
	78	Bailey, Zack	T	6-5	300	11/8/95	2	South Carolina	Summerville, S.C.	W(Was)-22	1/0
	97	Bosa, Joey	OLB	6-5	280	7/11/95	8	Ohio State	Fort Lauderdale, Fla.	D1-16	5/4
	76	Clapp, Will	C/G	6-5	311	12/10/95	6	LSU	New Orleans, La.	FA-22	17/3
	43	Davis, Michael	CB	6-2	196	1/6/95	7	Brigham Young	Glendale, Calif.	FA-17	17/12
	11	Dicker, Cameron	K	6-1	216	5/6/00	2	Texas	Austin, Texas	FA-22	11/0
	86	Doss, Keelan	WR	6-3	215	3/21/96	2	California-Davis	Alameda, Calif.	FA-22	0* 17/17
	30 7	Ekeler, Austin	RB	5-10 6-3	200	5/17/95	7 7	Western State(Colo.)	Eaton, Colo.	FA-17	17/17
	56	Everett, Gerald	TE DL	6-3	240 275	6/25/94	7	South Alabama Colorado State-Pueblo	Atlanta, Ga.	UFA(Sea)-22	
	32	Fox, Morgan Gilman, Alohi	S	o-s 5-10	201	9/12/94 9/17/97	4	Notre Dame	Laie, Hawaii	FA-22 D6-20	17/12 17/5
	32 15	Guyton, Jalen	WR	6-1	212	6/7/97	4	North Texas	Allen, Texas	FA-19	3/0
	37	Hall, Kemon	CB	5-11	190	6/2/97	3	North Texas	Calhoun City, Miss.	W(Dal)-21	2/0
	47	Harris, Josh	LS	6-1	224	4/27/89	12	Auburn	Carrollton, Ga.	UFA(Atl)-22	17/0
	10	Herbert, Justin	QB	6-6	236	3/10/98	4	Oregon	Eugene, Ore.	D1a-20	17/17
	84	Hightower, John	WR	6-2	190	5/31/96	2	Boise State	Upper Marlboro, Md.	FA-22	0*
	4	Hopkins, Dustin	K	6-2	193	10/1/90	10	Florida State	Austin, Texas	FA-21	5/0
	40	Horvath, Zander	FB	6-3	230	12/10/98	2	Purdue	Mishawaka, Ind.	D7b-22	15/2
	27	Jackson, J.C.	CB	6-1	198	11/17/95	6	Maryland	Immokalee, Fla.	UFA(NE)-22	5/5
	39	Jacquet, Michael	CB	6-2	201	1/29/97	2	Louisiana-Lafayette	Beaumont, Texas	FA-22	0*
	64	Jaimes, Brenden	G/T	6-5	300	5/28/99	3	Nebraska	Austin, Texas	D5-21	12/0
	3	James Jr., Derwin	S	6-2	215	8/3/96	6	Florida State	Haines City, Fla.	D1-18	14/14
	98	Johnson, Austin	DL	6-4	314	5/8/94	8	Penn State	Galloway, N.J.	UFA(NYG)-2	2 8/8
	77	Johnson, Zion	G	6-3	316	11/18/99	2	Boston College	Bowie, Md.	D1-22	17/17
	51	Joseph-Day, Sebastia	an DL	6-4	310	3/21/95	6	Rutgers	Stroudsburg, Pa.	UFA(LAR)-22	16/16
	25	Kelley, Joshua	RB	5-11	212	11/20/97	4	UCLA	Lancaster, Calif.	D4-20	13/1
	6	Kendricks, Eric	LB	6-0	232	2/29/92	9	UCLA	Fresno, Calif.	FA-23	17/17*
	41	Layne, Raheem	S	5-11	192	7/2/99	2	Indiana	Deland, Fla.	FA-22	6/0
	33	Leonard, Deane	DB	6-0	195	11/20/99	2	Mississippi	Calgary, Alberta, Canada	D7a-22	17/0
	63	Linsley, Corey	С	6-3	301	7/27/91	10	Ohio State	Boardman, Ohio	UFA(GB)-21	14/14
	52	Mack, Khalil	OLB	6-3	269	2/22/91	10	Buffalo	Fort Pierce, Fla.	T(Chi)-22	17/17
	88	McKitty, Tre'	TE	6-4	246	1/12/99	3	Georgia	Wesley Chapel, Fla.	D3b-21	17/8
	9	Murray Jr., Kenneth	LB	6-2	241	11/16/98	4	Oklahoma	Houston, Texas	D1b-20	17/17
	31	Niemann, Nick	LB	6-3	234	12/2/97	3	lowa	Sycamore, III.	D6a-21	17/0
	57	Ogbongbemiga, Ame		6-0	231	9/4/98	3	Oklahoma State	Calgary, Alberta, Canada	FA-21	17/0
	93	Ogbonnia, Otito	DL	6-4	320	8/25/00	2	UCLA	Houston, Texas	D5-22	7/1
	5	Palmer, Joshua	WR	6-1	210	9/22/99	3	Tennessee	Brampton, Ontario, Canada	D3a-21	16/11
	89	Parham Jr., Donald	TE	6-8	237	8/16/97	4	Stetson	Lakeland, Fla.	FA-20	6/1
	79	Pipkins III, Trey	T	6-6	307	9/5/96	5	Sioux Falls	Apple Valley, Minn.	D3-19	14/14
	34	Rountree III, Larry	RB	5-10	211	2/13/99	2	Missouri	Raleigh, N.C.	D6b-21	4/0
	94 68	Rumph II, Chris	OLB	6-2	244 325	10/19/98	3	Duke	Gainesville, Fla.	D4-21	15/0
	26	Salyer, Jamaree	OL CB	6-4 5-10	180	7/13/00	2	Georgia Florida State	Atlanta, Ga.	D6a-22 D2-21	17/14 17/15
	73	Samuel Jr., Asante Sarell, Foster	Т	6-6	322	10/3/99 8/28/98	2	Stanford	Fort Lauderdale, Fla. Tacoma, Wash.	FA-21	7/3
	73 16	Scott, JK	P	6-5	208	10/30/95	5	Alabama	Denver, Colo.	FA-21 FA-22	17/0
	20	Shepherd, Darrius	WR	5-11	186	11/1/95	3	North Dakota State	Blue Springs, Mo.	FA-22 FA-23	0*
	70	Slater, Rashawn	T	6-4	315	3/26/99	3	Northwestern	Sugar Land, Texas	D1-21	3/3
	48	Smartt, Stone	TÉ	6-4	226	10/4/98	2	Old Dominion	Sacramento, Calif.	FA-22	7/1
	28	Spiller, Isaiah	RB	6-1	215	8/9/01	2	Texas A&M	Spring, Texas	D4-22	6/0
	2	Stick, Easton	QB	6-1	224	9/15/95	5	North Dakota State	Omaha, Neb.	D5-19	0*
	36	Taylor, Ja'Sir	DB	5-10	185	1/8/99	2	Wake Forest	Asbury Park, N.J.	D6b-22	17/3
	62	Trainer, Andrew	T	6-7	320	12/18/97	2	William & Mary	Alexandria, Va.	FA-22	0*
	60	Weaver, Isaac	Ċ	6-6	310	2/14/98	2	Old Dominion	Marietta, Ga.	FA-22	0*
	29	Webb Jr., Mark	DB	6-1	207	9/10/98	2	Georgia	Philadelphia, Pa.	D7-21	0*
	81	Williams, Mike	WR	6-4	218	10/4/94	7	Clemson	Santee, S.C.	D1-17	13/13
	95	Williams, Nick	DL	6-4	310	2/21/90	9	Samford	Birmingham, Ala.	FA-23	8/7*
	22	Woods, JT	S	6-2	193	6/10/00	2	Baylor	San Antonio, Texas	D3-22	10/1
								-			





# LOS ANGELES CHARGERS

\* Doss active with Chargers but did not play; Kendricks played 17 games with Minnesota; Jacquet last active with Jacksonville in '21; Hightower last active with Philadelphia in '21; Shepherd last active with Green Bay in '20; Stick active with Chargers but did not play; Trainer missed '22 season beause of injury; Weaver missed '22 season beause of injury; Webb last active with Chargers in '21; N.Williams played eight games with the New York Giants.

Players lost through unrestricted free agency (seven): WR DeAndre Carter (LV, 17 games in '22); DL Breiden Fehoko (PIT, nine); G Matt Feiler (TB, 17); DL Joe Gaziano (ATL, four); T Storm Norton (NO, 12); LB Troy Reeder (MIN, 17); LB Drue Tranquill (KC, 17).

Also played with Chargers in '22—S Nasir Adderley (16 games), WR Michael Bandy (10), CB Bryce Callahan (15), DL Christian Covington (four), OB Chase Daniel (four), DL Tyeler Davison (six), TE Richard Rodgers (10), OLB Derrek Tuszka (15), OLB Kyle Van Noy (17).

#### FIRST-YEAR ROSTER

I IK31-I LAK KO	JILK						
Name	Pos.	Ht.	Wt.	Birthdate	College	Hometown	How Acq.
Allen, Brevin	OLB	6-3	265	9/22/00	Campbell	Greensboro, N.C.	FA
Baker-Williams, Tyler	S	6-0	206	11/23/99	North Carolina State	Raleigh, N.C.	FA
Branch, Johari	С	6-2	314	9/18/98	Maryland	Chicago, III.	FA
Brown, Cam	CB	6-0	199	4/6/00	Ohio State	St. Louis, Mo.	FA
Bynum, Terrell	WR	6-0	188	8/3/98	Southern California	Long Beach, Calif.	FA
Clark, Jerrod	DL	6-3	334	11/16/99	Coastal Carolina	Dorchester, Mass.	FA
Davis, Derius	WR	5-8	165	9/11/00	TCU	St. Francisville, La.	D4
Dotson, Elijah	RB	5-9	202	1/19/99	Northern Colorado	Sacramento, Calif.	FA
Duggan, Max	QB	6-1	207	3/12/01	TCU	Council Bluffs, Iowa	D7
East, Nathan	LB	6-1	229	1/26/99	Samford	McCalla, Ala.	FA
Ezeike, Michael	TE	6-5	241	9/17/00	UCLA	Upland, Calif.	FA
Farmer, Andrew	OLB	6-4	250	4/19/00	Lane (Tenn.)	Jacksonville, Fla.	FA
Finley, AJ	S	6-0	188	9/14/01	Mississippi	Mobile, Ala.	FA
Henley, Daiyan	LB	6-0	225	11/18/99	Washington State	Los Angeles, Calif.	D3
Hinton, Christopher (1)	DL	6-4	310	9/14/00	Michigan	Johns Creek, Ga.	FA-22
Hoosman, Tyler	RB	5-11	214	5/7/99	North Dakota	Plainfield, III.	FA
Johnston, Quentin	WR	6-2	208	9/6/01	TCU	Temple, Texas	D1
Jones, Mikel	LB	5-11	226	10/11/00	Syracuse	Miami, Fla.	FA
Kampmoyer, Hunter (1)	TE	6-4	243	2/6/98	Oregon	Bishop, Calif.	FA-21
Kemp, Carlo (1)	OLB	6-3	281	1/1/98	Michigan	Boulder, Colo.	FA-22
Lang, Terrance	DL	6-4	282	1/23/99	Colorado	Pomona, Calif.	FA
Maddox-Williams, Tyreek	(1) LB	6-0	228	10/28/97	Rutgers	Philadelphia, Pa.	FA-22
Matlock, Scott	DL	6-4	296	6/28/00	Boise State	Homedale, Idaho	D6
McFadden, Jordan	OL	6-2	303	11/16/99	Clemson	Spartanburg, S.C.	D5
Melsop, Nic	OL	6-6	332	1/16/98	Delta State	Columbus, Ohio	FA
Moa, David (1)	DL	6-3	296	6/14/96	Boise State	San Diego, Calif.	FA-22
Mullen, Tiawan	CB	5-8	181	7/12/00	Indiana	Fort Lauderdale, Fla.	FA
Okoye, CJ	DL	6-6	315	10/20/01	(none)	Abuja, Nigeria	FA
Pleasants, Austen (1)	G/T	6-7	330	8/22/97	Ohio	Ironton, Ohio	FA-22
Shelby, Ty (1)	OLB	6-3	249	10/14/98	Louisiana-Monroe	Houston, Texas	FA-22
Tuipulotu, Tuli	OLB	6-3	266	9/3/02	Southern California	Hawthorne, Calif.	D2
Uzodinma, AJ	CB	5-11	189	6/1/00	Ball State	Orlando, Fla.	FA
Wilson, Pokey	WR	6-0	181	8/12/99	Florida State	Ashburn, Ga.	FA

The term <u>NFL Rookle</u> is defined as a player who is in his first season of professional football and has not been on the roster of another professional football team for any regular-season or postseason games. A <u>Rookle</u> is designated by an 'R\* on NFL rosters. Players who have been active in another professional football league or players who have NFL experience, including either preseason training camp or being on an Active List or lnactive List, or on Reserve/Injured or Reserve/Physically Unable to Perform for fewer than six regular-season games, are termed <u>NFL First-Year Players</u>. An <u>NFL First-Year Player</u> is designated by a "1" on NFL rosters. Thereafter, a player is credited with an additional year of experience for each season in which he accumulates six games on the Active List or Inactive List, or on Reserve/Injured or Reserve/Physically Unable to Perform.

Log on to www.chargers.com for an up-to-date roster.







#### American Football Conference East Division

Baptist Health Training Complex 20000 NW 27th Ave. Miami Gardens, FL 33056 Telephone: (954) 452-7000

Team Colors: Aqua, Orange and White

#### **2023 SCHEDULE**

PRESEASON

Aug. 11	Atlanta	7:00	PM
Aug. 19	at Houston	4:00	PM
Aug. 26	at Jacksonville	7:00	PM
Ü			
REGUL/	AR SEASON		
Sept. 10	at L.A. Chargers	4:25	PM
Sept. 17	at New England	8:20	PM
Sept. 24	Denver	1:00	PM
Oct. 1	at Buffalo	1:00	PM
Oct. 8	N.Y. Giants	1:00	PM
Oct. 15	Carolina	1:00	PM
Oct. 22	at Philadelphia	8:20	PM
Oct. 29	New England	1:00	PM
Nov. 5	vs. Kansas City (Frankfurt)	9:30	AM
	BYE		
Nov. 19	Las Vegas		
Nov. 24	at N.Y. Jets (Fri)	3:00	PM
Dec. 3	at Washington	1:00	PM
Dec. 11	Tennessee (Mon)	8:15	PM
Dec. 17	N.Y. Jets	1:00	PM
Dec. 24	Dallas	4:25	PM
Dec. 31	at Baltimore	1:00	PM

\*All times ET; During the Flex Scheduling Windows, the games initially scheduled for Sunday Night Football, Monday Night Football, and Thursday Night Football are tentatively scheduled and subject to change.

Stadium: Hard Rock Stadium 347 Don Shula Drive Miami Gardens, FL 33056

Buffalo .....

Opened: 1987 Capacity: 64,992 Playing Surface: Grass

Training Camp:

Baptist Health Training Complex 20000 NW 27th Ave. Miami Gardens, FL 33056

#### **CLUB OFFICIALS**

Chairman of the Board/Managing General Partner: Stephen M. Ross Vice Chairman/Partner: Bruce Beal Vice Chairman, President and Chief Executive Officer: Tom Garfinkel Vice Chairman: Jorge Perez

General Manager: Čhris Grier Senior Vice President, Football & Business Administration: Brandon Shore Senior Vice President-

Stadium Operations: Todd Boyan

Senior Vice President-Chief Financial Officer: Chris Clements

Senior Vice President-

Special Projects, Alumni Relations and Advisor to the CEO: Nat Moore Senior Vice President-

General Counsel: Myles Pistorius Senior Vice President-

Chief Revenue Officer: Jeremy Walls Senior Vice President-Strategy and

Corporate Development: Yi Zhuang Special Advisor to the Vice Chairman,

President and CEO: Dan Marino Assistant General Manager: Marvin Allen Co-Director of Player Personnel: Adam Engroff

Co-Director of Player Personnel: Anthony Hunt

Director of College Scouting: Matt Winston
Head Athletic Trainer: Kyle Johnston
Equipment Manager: Joe Cimino
Video Director: Mike Nobler
Manager of Player Engagement:
Alex Martin

Director of Team Security: Drew Brooks Senior Director of

Football Communications: Anne Noland Senior Director of Team Operations: Scott Bullis

Director of Team Security: Drew Brooks

#### COACHING HISTORY

(505-415-4)

Records include postseason games							
1966-69	George Wilson	15-39-2					
1970-95	Don Shula	274-147-2					
1996-99	Jimmy Johnson	38-31-0					
2000-04	Dave Wannstedt*	43-33-0					
2004	Jim Bates	3-4-0					
2005-06	Nick Saban	15-17-0					
2007	Cam Cameron	1-15-0					
2008-11	Tony Sparano**	29-33-0					
2011	Todd Bowles	2-1-0					
2012-15	Joe Philbin***	24-28-0					
2015	Dan Campbell	5-7-0					
2016-18	Adam Gase	23-26-0					
2019-21	Brian Flores	24-25-0					
2022-	Mike McDaniel	9-9-0					
*Resigned after nine games in 2004							

\*Resigned after nine games in 2004 \*\*Released after 13 games in 2011 \*\*\*Released after four games in 2015

#### PAID ATTENDANCE, 2022

Home 507,489 Away 605,516 Total 1,113,005

Single-game home record, 75,283 (10/27/96), Hard Rock Stadium

78,939 (1/2/72), Orange Bowl 84,331 (10/1/17), Wembley Stadium Single-season home record, 592,161 (1999)

#### **2023 DRAFT CHOICES**

Rd	Name	Pos	College
2	Cam Smith	DB	South Carolina
3	Devon Achane	RB	Texas A&M
6	Elijah Higgins	TE	Stanford
7	Ryan Hayes	T	Michigan





#### **MIAMI DOLPHINS** 2022 TEAM RECORD 2022 INDIVIDUAL STATISTICS Att Cmp Yds Cmp% Yds/Att TD TD% Int Int% LG Sk/Lost PASSING Rtna 6.3 **REGULAR SEASON (9-8)** Tagovailoa 400 259 3548 64.8 8.87 25 8 2.0 84t 21/163 105.5 62.2 Date Opponent Result Thompson 105 60 534 57 1 5.09 1 10 3 29 32 6/40 79 Sept. 11 NEW ENGLAND W 20-7 Bridgewater 49 683 62.0 8.65 4 4 5.1 64 7/45 85.6 5.1 Sept. 18 at Baltimore W 42-38 C. Wilson 0 0 0 0 0 1/6 Sept. 25 BUFFALO W 21-19 Team 584 368 4765 63.0 8.16 30 5.1 15 2.6 84t 35/254 95.0 Sept. 29 at Cincinnati L 15-27 Opponents 624 416 4282 66.7 6.86 27 4.3 8 1.3 79 40/290 95.3 Oct. 9 at N.Y. Jets I 17-40 TD TD TD TD INTERCEPTIONS No. Yds Avg LG TD Oct 16 MINNESOTA 16-24 SCORING Tot Ru Rec Rt PAT FG Saf Pts Holland 2 64 32.0 33 0 Oct 23 PITTSBURGH W 16-10 J.Sanders 0 0 0 0 41/44 26/32 0 119 Van Ginkel 1 23 23.0 23 0 Oct. 30 at Detroit W 31-27 McKinley Hill 0 1 7 1 17 Nov. 6 at Chicago W 35-32 0 54 1 17 17.0 0 Waddle 8 0 0 48 Bethel 11 11.0 CLEVELAND W 39-17 Nov. 13 Gesicki 5 0 5 0 0 30 0.0 Howard 0 0 0 1 Nov 27 HOUSTON W 30-15 Mostert 5 3 2 0 0 30 Igbinoghene 1 0 0.0 0 0 Dec. 4 at San Francisco I 17-33 J.Wilson 4 3 1 0 0 24 Kohou 0.0 Dec. 11 at L.A. Chargers L 17-23 0 0 0 3 2 Edmonds 1 0 0 18 Team 8 115 14.4 33 Λ Dec. 17 at Buffalo L 29-32 Cracraft 2 0 2 0 0 12 Opponents 15 166 11.1 Dec. 25 GREEN BAY L 20-26 Ingold 2 1 Jan. 1 at New England L 21-23 1 0 0 12 Sherfield 2 0 2 0 0 12 PUNTING No. Yds Avg Net TB In20 LG B NY IFTS Jan 8 W 11-6 Morstead 61 2828 46.4 40.6 2 28 66 0 Smvthe 2 1 0 12 1 0 Ahmed 1 1 0 0 0 6 61 2828 46.4 40.6 2 POSTSEASON (0-1) Team Opponents 67 2925 43.7 41.4 2 27 73 1 Howard 1 0 0 1 0 6 Opponent Result Date Jan. 15 at Buffalo L 31-34 Ingram 1 0 0 1 0 6 Van Ginkel 0 Ret FC Yds Avg Team 46 12 30 4 41/44 26/32 1 397 RETURNS I G TD SCORE BY PERIODS Opponents 45 15 27 3 38/40 27/29 2 399 C.Wilson 13 16 97 7.5 15 0 77 151 87 82 0 — 397 Team 2-Pt Conv: Team 0-2. Opponents 3-5. Holland 4 10 18 8 0 4.5 84 140 59 116 0 — 399 Opponents Hill 2 2 -4 -2.0-2 0 RUSHING Nο Yds Ava LG TD Waddle 0 0 **2022 TEAM STATISTICS** Mostert 181 891 4.9 67 3 Team 19 29 111 5.8 15 Team Opp. Opponents J Wilson 84 392 4.7 28 3 30 15 312 10.4 26 Total First Downs 3/12 336 Edmonds 42 120 2.9 28 2 93 Rushing 98 Tagovailoa 24 70 2.9 18 0 KICKOFF 220 200 Passing Ahmed 12 64 5.3 11t 1 RETURNS No. Yds Avg LG TD Penalty 29 38 3rd Down: Made/Att 71/196 97/233 Hill 7 32 4.6 10 1 Mostert 25 502 20.1 31 0 Bridgewater 9.0 3 27 11 0 Ingold 20 10.0 12 0 3rd Down Pct. 36.2 41.6 Smythe Gaskin 27 0 4th Down: Made/Att 13/24 15/31 10 26 26 10 0 13.5 18 Waddle 3 26 8.7 9 0 Team 549 18.9 4th Down Pct 542 18.1 Thompson 14 21 1.5 0 Opponents 26 724 27.8 103t Possession Avg. 29:20 30:40 Total Net Yards 6197 5743 Ingold 6 8 13 2 1 C.Wilson 1 8 8.0 8 0 FIFI D Avg. Per Game 364.5 337.8 Smythe 2 1 0.5 1t 1 **GOALS** 1-19 20-29 30-39 40-49 50+ Total Plays 1009 1086 Fejedelem 0 0.0 0 J.Sanders 0/0 5/6 7/7 12/13 2/6 Avg. Per Play 6.1 5.3 390 1686 4.3 67 0/0 5/6 Net Yards Rushing 1686 1751 Team Team 12/13 2/6 Avg. Per Game 99 2 103.0 Opponents 422 1751 4.1 79t 15 Opponents 1/1 6/6 11/12 7/7 2/3 Total Rushes 390 422 RECEIVING Nο Yds Avg LG TD SACKS Nο Net Yards Passing 4511 3992 Hill 119 1710 14.4 64 Phillips ..... Avg. Per Game 265.4 234.8 Waddle 84t 35/254 40/290 75 1356 18 1 8 Sacked/Yards Lost Gesicki 32 362 11.3 32 Gross Yards 4765 4282 Mostert 25 31 202 6.5 2 Att./Completions 584/368 624/416 Completion Pct. 63.0 66.7 Sherfield 30 417 13.9 75t 2 Smythe 15 129 8.6 26 1 Had Intercepted 15 8 Ingold 15 105 7.0 17 Punts/Average 61/46.4 67/43.7 C.Wilson 12 136 11.3 21 0 61/40.6 Net Punting Avg. 67/41 4 Rowe ......2.0 J Wilson 12 94 7.8 14 111/881 84/799 1 Penalties/Yards Edmonds 10 96 9.6 15 Fumbles/Ball Lost 16/6 20/6 Cracraft 9 102 11.3 22 2 Touchdowns 46 45 Gaskin 4 28 7.0 16 0 Rushing 12 15 **B.Sanders** 2 17 8.5 13 0 Riley ......1.0 Passing 30 27 Ahmed 1 8 80 8 0 Returns Fzukanma 3.0 3 12.9 368 4765 84t 30 Team Opponents 4282 10.3





#### 2023 COACHING STAFF

Mike McDaniel, Head Coach

Pro Career: Mike McDaniel became the 11th head coach in Miami Dolphins history on Feb. 7, 2022. The 2022 season was McDaniel's 16th in the NFL and first as a head coach. McDaniel became the fifth coach in Dolphins history to lead his team to the playoffs in his first season and just the sixth to post a winning record (9-8) in his first year at the helm. Under his leadership, multiple players reached new career milestones, including four Pro Bowl selections. The Dolphins offense ranked in the top 10 for the first time since 1995. Wide receiver Tyreek Hill's 119 receptions and 1,710 receiving yards broke Miami's single-season franchise records. Wide receiver Jaylen Waddle caught 75 passes for 1,356 yards and eight touchdowns and led the league in yards per reception (18.1). Quarterback Tua Tagovailoa led the NFL in passer rating (105.5) and red-zone passer rating (112.2). McDaniel spent five seasons (2017-21) with the San Francisco 49ers, where he was the team's run game specialist in 2017 before being promoted to run game coordinator in 2018 and again to offensive coordinator in 2021. The 49ers had four offensive players earn Pro Bowl selections and finished seventh in total offense (375.7 yards per game) in 2021. As run game coordinator from 2018-20, McDaniel helped the 49ers finish fifth in rushing (127.0 yards per game) in that span despite having a different leading rusher in all three seasons. During his five years in San Francisco, the 49ers advanced to the NFC Championship Game twice, winning it in 2019. McDaniel also went to the Super Bowl in 2016 as an offensive assistant in Atlanta, where he served in that role from 2015-16. McDaniel also was wide receivers coach in Cleveland (2014), wide receivers coach (2013) and offensive assistant working with the offensive line (2011-12) in Washington, running backs coach for Sacramento in the United Football League (2009-10) and offensive assistant with the Houston Texans (2006-08). He began his coaching career as an intern in Denver (2005). Career record:

**Background**: McDaniel earned a bachelor's degree in history from Yale, where he played wide receiver. No pro playing experience.

Personal: Born March 6, 1983, in Aurora, Colo. He and his wife, Katie, have one daughter, Ayla.

#### ASSISTANT COACHES

Ricardo Allen, offensive assistant; born Dec. 18, 1991; Daytona Beach, Fla. Defensive back Purdue 2010-13. Pro defensive back Atlanta Falcons 2015-20 and Cincinnati Bengals 2021. No college coaching experience. Pro coach: Joined Dolphins in 2022.

Mathieu Araujo, assistant defensive backs; born April 22, 1993; Fall River, Mass. Defensive back Bridgewater State 2011-14. No pro playing experience. College coach: Springfield College 2016, Boston College 2017-18, Yale 2019-21. Pro coach: Joined Dolphins in 2022. Kenny Baker, assistant defensive line; born Sept. 3, 1986: Cartersville, Ga. Defensive lineman Gardner-Webb 2005-08. No pro playing experience. College coach: Berry College 2013, Mercer 2014-18, Chattanooga 2019, Western Kentucky 2020-22. Pro coach: Joined Dolphins in 2023.

Butch Barry, offensive line; born March 20, 1978, Sturgeon Bay, Wisc. Offensive lineman Central Michigan 1996-2000. No pro playing experience. College coach: Central Michigan 2002-03, 2010-14, Southwest Minnesota State 2004-05, Michigan Technological 2006-08, North Greenville 2009, Miami (FL) 2019. Pro coach: Tampa Bay Buccaneers 2015-18, Green Bay Packers 2020, San Francisco 49ers 2021, Denver Broncos 2022. Joined Dolphins in 2023.

Darrell Bevell, quarterbacks/passing game coordinator; born Jan. 6, 1970; Yuma, Ariz. Quarterback Wisconsin 1992-95. No pro playing experience. College coach: Westmar 1996, lowa State 1997, Connecticut 1998-99. Pro coach: Green Bay Packers 2000-05, Minnesota Vikings 2006-10, Seattle Seahawks 2011-17, Detroit Lions 2019-20 (Interim head coach five games 2020), Jacksonville Jaguars 2021 (Interim head coach four games, 2021), Joined Dolphins in 2022.

Anthony Campanile, linebackers; born Aug. 18, 1982; Fair Lawn, N.J. Linebacker/safety Rutgers 2001-04. No pro playing experience. College coach: Rutgers 2005 and 2012-15, Boston College 2016-18, Michigan 2019. Pro coach: Joined Dolphins in 2020.

Austin Clark, defensive line; born Aug. 3, 1990; Tampa, Fla. Defensive tackle California 2009-14. No pro playing experience. College coach: California 2014-15, Southern California 2016-17, Illinois 2018-19. Pro coach: Joined Dolphins in 2020.

Danny Crossman, special teams coordinator; born Jan. 17, 1967; EI Paso, Texas. Defensive back Kansas 1985, Pittsburgh 1987-89. Pro defensive back Washington Redskins 1990, Detroit Lions 1991-92. College coach: U.S. Coast Guard Academy 1993, Western Kentucky 1994-96, Central Florida 1997-98, Georgia Tech 1999-2001, Michigan State 2002-09. Pro coach: Carolina Panthers 2003-09, Detroit Lions 2010-12, Buffalo Bills 2013-18. Joined Dolphins in 2019.

Steve Donatell, defensive assistant; born March 5, 1994; Lone Tree, Colo. Linebacker Wake Forest 2013-15, Western Kentucky 2016. No pro playing experience. College coach: Chattanooga 2018, Stanford 2019-21. Pro coach: Minnesota Vikings 2022. Joined Dolphins in 2023.

Jon Embree, assistant head coach/tight ends; born Oct. 15, 1965; Los Angeles, Calif. Tight end Colorado 1983-86. Pro tight end Los Angeles Rams 1987-89. College coach: Colorado 1991, 1993-2002 and 2011-12 (head coach), UCLA 2003-05. Pro coach: Kansas City Chiefs 2006-08. Washington Redskins 2010, Cleveland Browns 2013, Tampa Bay Buccaneers 2014-16, San Francisco 49ers 2017-21. Joined Dolphins in 2022.

Vic Fangio, defensive coordinator; born Aug. 22, 1958; Dunmore, Pa. Attended East Stroudsburg. No college or pro playing experience. College coach: North Carolina 1983, Stanford 2010. Pro coach: Philadelphia/Baltimore Stars (USFL) 1984-85, New Orleans Saints 1986-94, Carolina Panthers 1995-98, Indianapolis Colts 1999-2001, Houston Texans 2002-05, Baltimore Ravens 2006-09, San Francisco 49ers 2011-14, Chicago Beats 2015-18, Denver Broncos (head coach) 2019-21, Philadelphia Eagles 2022. Joined Dolphins in 2023.

Brendan Farrell, assistant special teams; born April 8, 1978; Rochester, N.Y. Linebacker/safety Notre Dame 1996-99. No pro playing experience. College coach: Wayne State 2002-03, Middle Tennessee State 2004-05, LSU 2006-08, Northwestern State 2009-12, Alabama 2013-18. Pro coach: Joined Dolphins in 2019.

Josh Grizzard, quality control; born June 11, 1990; Zebulon, N.C. Defensive back Yale 2008-11. No pro playing experience. College coach: Yale 2012, Duke 2013-16. Pro coach: Joined Dolphins in 2017.

Chandler Henley, assistant quarterbacks; born June 18, 1983; Littleton, Colo. Wide receiver Yale 2002-06. No pro playing experience. College coach: Vanderbilt 2014, Yale 2015-17. Pro coach: Tennessee Titans 2018-20, Atlanta Falcons 2021. Joined Dolphins in 2022.

Renaldo Hill, passing game coordinator/secondary; born Nov. 12, 1978; Detroit, Mich. Defensive back Michigan State 1998-2000. Pro safety Arizona Cardinals 2001-04, Oakland Raiders 2005, Miami Dolphins 2006-08, Denver Broncos 2009-10. College coach: Wyoming 2012-13, Pittsburgh 2015-17. Pro coach: Miami Dolphins 2018, Denver Broncos 2019-20, Los Angeles Charqers 2021-22. Rejoined Dolphins in 2023.

Lemuel Jeanpierre, assistant offensive line; born May 19, 1987; Orlando, Fla. Offensive lineman South Carolina 2007-10. Pro offensive lineman Seattle Seahawks 2011-15. Pro coach: Seattle Seahawks 2017, Oakland Raiders 2018-19. Joined Dolphins in 2020.

Mike Judge, offensive assistant; born April 10, 1983; Summit, N.J. Quarterback Springfield College 2001-04. No pro playing experience. College coach: Harvard 2007, Navy 2008-18. Pro coach: New England Patriots 2005-06. Joined Dolphins in 2019.



Joe Kasper, safeties; born Sept. 29, 1992; Mentor, Ohio, Attended Baldwin Wallace. No college or pro playing experience. College coach: John Carroll 2017, Duke 2018-20. Pro coach: Philadelphia Eagles 2021-22. Joined Dolphins in 2023.

Adam Lachance, assistant strength and conditioning; born Sept. 5, 1984; Rochester, N.H. Attended Miami (Fla.). No college or pro playing experience. No college coaching experience. Pro coach: Joined Dolphins in 2015.

Sam Madison, cornerbacks/pass game specialist; born April 23, 1974; Thomasville, Ga. Defensive back Louisville 1993-96. Pro cornerback Miami Dolphins 1997-2005, New York Giants 2006-08. No college coaching experience. Pro coach: Kansas City Chiefs 2019-21. Joined Dolphins in 2022.

Max McCaffrey, offensive assistant; born May 17, 1994; Castle Rock, Colo. Wide receiver Duke 2012-15. Pro wide receiver Jacksonville Jaguars 2017. San Francisco 49ers 2018. College coach: Northern Colorado 2020-22. Pro coach: Joined Dolphins in 2023.

Dave Puloka, head strength and conditioning; born Jan. 12. 1979: Arlington, Mass. Linebacker Holv Cross 1997-2000. No pro playing experience. College coach: Stevens Institute of Technology 2005, Virginia 2006. Pro coach: Atlanta Falcons 2007. Joined Dolphins in 2008.

Ryan Slowik, outside linebackers; born Dec. 27, 1980; Chicago, III. Safety Wisconsin-Oshkosh 2002-03. No pro playing experience. College coach: Wisconsin-Oshkosh 2004, Tennessee 2017. Pro coach: Denver Broncos 2005-08. Arizona Cardinals 2009-2014, New York Jets 2015, Cleveland Browns 2016. Joined Dolphins in 2022.

Frank Smith, offensive coordinator; born Feb. 21, 1981: Milwaukee. Wis. Offensive lineman Miami (Ohio) 1999-2003. No pro playing experience. College coach: Miami (Ohio) 2004-05, Butler 2006-09. Pro coach: New Orleans Saints 2010-14, Chicago Bears 2015-17, Oakland/Las Vegas Raiders 2018-20, Los Angeles Chargers 2021. Joined Dolphins in 2022.

Kolby Smith, offensive assistant; born Dec. 15, 1984; Tallahassee, Fla. Running back Louisville 2003-06. Pro running back Kansas City Chiefs 2007-09, Denver Broncos 2010, Jacksonville Jaquars 2010. College coach: Arkansas 2012, Western Kentucky 2013, Louisville 2014-18, Rutgers 2019. Pro coach: Joined Dolphins in 2020.

Eric Studesville, associate head coach/running backs; born May 29, 1967; Madison, Wis. Defensive back Wisconsin-Whitewater 1985-88. No pro playing experience. College coach: Wingate 1994, Kent State 1995-96. Pro coach: Chicago Bears 1997-2000, New York Giants 2001-03, Buffalo Bills 2004-09, Denver Broncos 2010-17 (interim head coach four games 2010). Joined Dolphins in 2018.

Wes Welker, wide receivers; born May 1, 1981; Oklahoma City, Okla. Wide receiver Texas Tech 2000-03. Pro wide receiver San Diego Chargers 2004. Miami Dolphins 2004-06. New England Patriots 2007-12, Denver Broncos 2013-14, St. Louis Rams 2015. Pro coach: Houston Texans 2017-18, San Francisco 49ers 2019-21. Joined Dolphins in 2022.

#### RECORD HOLDERS

INDIVIDUAL RECORDS—CAREER

Rushing (Yds.)	Larry Csonka, 1968-74, 1979 6,737
Passing (Yds.)	Dan Marino, 1983-99 61,361
Passing (TDs)	Dan Marino, 1983-99
Receiving (No.)	Mark Clayton, 1983-92
Receiving (Yds.)	Mark Duper, 1982-92
Interceptions	Jake Scott, 1970-75
Punting (Avg.)	Brandon Fields, 2007-14
Punt Return (Avg.)	Jeff Ogden, 2000-01
Kickoff Return (Avg.)	Mercury Morris, 1969-75
Field Goals	Olindo Mare, 1997-2006 245
Touchdowns (Tot.)	Mark Clayton, 1983-92
Points	Olindo Mare, 1997-2006 1,048
*Sacks	Jason Taylor, 1997-2007, 2009, 2011 131.0
	OS—SINGLE SEASON
Rushing (Yds.)	Ricky Williams, 2002
Passing (Yds.)	Dan Marino, 1984 5,084
Passing (TDs)	Dan Marino, 1984
Receiving (No.)	Tyreek Hill, 2022119
Receiving (Yds.)	Tyrook Hill 2022 1 710
	Tyreek Hill, 2022
Interceptions	Dick Westmoreland, 1967
·	Dick Westmoreland, 1967
Punting (Avg.)	Dick Westmoreland, 1967       .10         Xavien Howard, 2020       .10         Brandon Fields, 2012       .50.2
Punting (Avg.) Punt Return (Avg.)	Dick Westmoreland, 1967       .10         Xavien Howard, 2020       .10         Brandon Fields, 2012       .50.2         Jeff Ogden, 2000       .17.0
Punting (Avg.) Punt Return (Avg.) Kickoff Return (Avg.)	Dick Westmoreland, 1967       .10         Xavien Howard, 2020       .10         Brandon Fields, 2012       .50.2         Jeff Ogden, 2000       .17.0         Duriel Harris, 1976       .32.9
Punting (Avg.) Punt Return (Avg.) Kickoff Return (Avg.) Field Goals	Dick Westmoreland, 1967       .10         Xavien Howard, 2020       .10         Brandon Fields, 2012       .50.2         Jeff Ogden, 2000       .17.0         Duriel Harris, 1976       .32.9         Olindo Mare, 1999       .39
Punting (Avg.) Punt Return (Avg.) Kickoff Return (Avg.) Field Goals Touchdowns (Tot.)	Dick Westmoreland, 1967       .10         Xavien Howard, 2020       .10         Brandon Fields, 2012       .50.2         Jeff Ogden, 2000       .17.0         Duriel Harris, 1976       .32.9         Olindo Mare, 1999       .39         Mark Clayton, 1984       .18
Punting (Avg.) Punt Return (Avg.) Kickoff Return (Avg.) Field Goals	Dick Westmoreland, 1967       .10         Xavien Howard, 2020       .10         Brandon Fields, 2012       .50.2         Jeff Ogden, 2000       .17.0         Duriel Harris, 1976       .32.9         Olindo Mare, 1999       .39

#### IND

INDIVIDUAL RECORD	S—SINGLE GAME
Rushing (Yds.)	Ricky Williams, 12-1-02
Passing (Yds.)	Dan Marino, 10-23-88
Passing (TDs)	Bob Griese, 11-24-77
	Dan Marino, 9-21-86
	Tua Tagovailoa, 9-18-22
Receiving (No.)	Chris Chambers, 12-4-05
Receiving (Yds.)	Brian Hartline, 9-30-12
Interceptions	Dick Anderson, 12-3-73
Field Goals	Jason Sanders, 12-8-19
Touchdowns (Tot.)	Paul Warfield, 12-15-73
	Mark Ingram, 11-27-94
	Ronnie Brown, 9-21-08
Points	Paul Warfield, 12-15-73
	Mark Ingram, 11-27-94
	Ronnie Brown, 9-21-08
*Sacks	Cameron Wake, 9-30-12 4.5

\*Sacks became an official statistic in 1982 \*\*NFL Record



\*Sacks



202	23 VETERAN I	ROSTI	ER							
					D: 11 1 1	NFL	0.11			'22 Games/
	Name Ahmed, Salvon	Pos.	Ht.		Birthdate		College	Hometown Kirkland Wash	How Acq.	Starts
26 3	Anderson, Chosen	RB WR	5-11 6-3	197 190	12/29/98 5/9/93	4 8	Washington Temple	Kirkland, Wash. Fort Lauderdale, Fla.	W(SF)-20	12/0 16/7*
3 72	Armstead, Terron	VVK T	6-5	305	7/23/91	o 11	Arkansas Pine-Bluff	Cahokia, III.	FA-23 UFA(NO)-22	13/13
16	Bailey, Jake	P	6-2	205	6/18/97	5	Stanford	Solana Beach, Calif.	FA-23	9/0*
55	Baker, Jerome	LB	6-2	225	12/25/96	6	Ohio State	Cleveland, Ohio	D3-18	17/17
0	Berrios, Braxton	WR	5-9	190	10/6/95	6	Miami (Fla.)	Raleigh, N.C.	FA-23	17/17*
20	Bethel, Justin	СВ	6-0	200	6/17/90	12	Presbyterian	Blythewood, S.C.	FA-22	17/0
95	Bronson, Josiah	DT	6-3	300	7/3/97	2	Washington	Kent, Wash.	FA-22	1/0
22	Campbell, Elijah	DB	5-11	195	8/24/95	4	Northern Iowa	St. Paul, Minn.	W(NYJ)-21	16/1
78	Christian, Geron	T	6-5	298	9/10/96	6	Louisville	Ocala, Fla.	W(KC)-22	10/0*
2 t	- Chubb, Bradley	LB	6-4	275	6/24/96	6	North Carolina State	Marietta, Ga.	T(Den)-22	16/15*
80	Conner, Tanner	TE	6-3	232	3/20/98	2	Idaho State	Kent, Wash.	FA-22	13/0
66	Cotton, Lester	OL	6-4	335	2/20/96	4	Alabama	Tuscaloosa, Ala.	FA-22	10/1*
85	Cracraft, River	WR	6-0	198	11/1/94	5	Washington State	Rancho Santa Margarita, Calif.	FA-22	11/0
27	Crossen, Keion	DB	5-10	176	4/17/96	6	Western Carolina	Garysburg, N.C.	UFA(NYG)-22	16/2
98	Davis, Raekwon	DT	6-7	335	6/10/97	4	Alabama	Meridian, Miss.	D2b-20	16/15
74	Eichenberg, Liam	OL	6-6	306	1/19/98	3	Notre Dame	Cleveland, Ohio	D2b-21	10/10
21	Elliott, DeShon	S	6-1	210	4/21/97	5	Texas	Rockwall, Texas	UFA(Det)-23	14/13*
18	Ezukanma, Erik	WR	6-2	206	1/25/00	2	Texas Tech	Fort Worth, Texas	D4-22	1/0
67	Feeney, Dan	OL	6-4	310	5/29/94	7	Indiana	Orland Park, III.	UFA(NYJ)-23	17/2*
44	Ferguson, Blake	LS	6-3	240	4/21/97	4	LSU	Smyrna, Ga.	D6-20	17/0
37	Gaskin, Myles	RB WR	5-10		2/15/97	5 8	Washington	Lynnwood, Wash.	D7b-19	4/0
10 8	Hill, Tyreek Holland, Jevon	WR S	5-10 6-1	191 210	3/1/94 3/3/00	3	West Alabama	Douglas, Ga. Coquitlam, B.C., Canada	T(KC)-22 D2a-21	17/17 17/17
25	Howard, Xavien	CB		203	7/4/93	s 8	Oregon Baylor	Houston, Texas	D2a-21 D2-16	15/15
68	Hunt, Robert	OL	6-1 6-6	335	8/25/96	4	Louisiana-Lafayette	Burkeville, Texas	D2-16 D2a-20	17/17
9	Igbinoghene, Noah	CB	5-11	197	11/27/99	4	Auburn	Trussville, Ala.	D1c-20	32/5
30	Ingold, Alec	FB	6-1	235	7/9/96	5	Wisconsin	Green Bay, Wis.	FA-22	17/14
73	Jackson, Austin	OL	6-5	320	8/11/99	4	Southern California	Phoenix, Ariz.	D1b-20	2/2
29	Jones, Brandon	S	6-1	191	4/2/98	4	Texas	Nacogdoches, Texas	D3-20	7/7
65	Jones, Robert	OL	6-4	334	1/28/99	3	Middle Tennessee State		FA-21	16/7
28	Kohou, Kader	CB	5-10	195	11/28/98	2	Texas A&M-Commerce	Abidjan, Ivory Coast	FA-22	15/13
48	Kroft, Tyler	TE	6-6	252	10/15/92	9	Rutgers	Downingtown, Pa.	FA-23	11/4*
70	Lamm, Kendall	T	6-5	310	6/5/92	8	Appalachian State	Charlotte, N.C.	FA-22	1/1
51	Long Jr., David	LB	5-11	227	10/12/96	5	West Virginia	Cincinnati, Ohio	UFA(Ten)-23	12/12
46	Lovett, John	FB	6-2	236	4/25/96	3	Princeton	Wantagh, N.Y.	FA-22	0/0*
32	McKinley III, Verone	S	5-10		6/29/99	2	Oregon	Carrollton, Texas	FA-22	10/2
31	Mostert, Raheem	RB	5-10	205	4/9/92	9	Purdue	New Smyrna Beach, Fla.	UFA(SF)-22	16/14
40	Needham, Nik	CB	6-1	196	11/4/96	5	Texas-El Paso	Buena Park, Calif.	FA-19	6/5
91	Ogbah, Emmanuel	DE	6-4	278	11/6/93	8	Oklahoma State	Houston, Texas	UFA(KC)-20	9/3
79	Ogbuehi, Cedric	T	6-5	306	4/25/92	9	Texas A&M	Allen, Texas	FA-23	7/5*
15	Phillips, Jaelan	LB	6-5	263	5/28/99	3	Miami (Fla.)	Redlands, Calif.	D1b-21	17/15
5	Ramsey, Jalen	CB LB	6-1 6-2	208	10/24/94	8 5	Florida State Nevada	Smyrna, Tenn.	T(LAR)-23	17/17* 14/2*
47 45	Reed, Malik Riley, Duke	LB	6-2 6-1	235 227	8/5/96 8/9/94	7	LSU	Dothan, Ala. Buras, La.	UFA(Pit)-23 UFA(Phi)-21	17/2
7	Sanders, Jason	K	5-11	190	11/16/95	6	New Mexico	Orange, Calif.	D7b-18	17/2
82	Saubert, Eric	TE	6-5	253	5/9/94	7	Drake	Hoffman Estates, III.	UFA(Den)-23	17/6*
92	Sieler, Zach	DT	6-6	305	9/7/95	6	Ferris State	Pinckney, Mich.	W(Bal)-19	17/15
81	Smythe, Durham	TE	6-6	246	8/9/95	6	Notre Dame	Belton, Texas	D4a-18	16/15
88	Swain, Freddie	WR	6-0	197	8/4/98	4	Florida	Ocala, Fla.	W(Den)-23	4/1*
1	Tagovailoa, Tua	QB	6-1	217	3/2/98	4	Alabama	Ewa Beach, Hawaii	D1a-20	13/13
42	Thompson, Bryce	CB	5-11	190	9/20/99	2	Tennessee	Irmo, S.C.	FA-23	6/0*
19	Thompson, Skylar	QB	6-2	219	6/4/97	2	Kansas State	Independence, Mo.	D7b-22	7/2
41	Tindall, Channing	LB	6-2	232	3/28/00	2	Georgia	Columbia, S.C.	D3-22	16/0
43	Van Ginkel, Andrew	LB	6-4	242		5	Wisconsin	Rock Valley, Iowa	D5-19	17/5
17	Waddle, Jaylen	WR	5-10	182	11/25/98	3	Alabama	Houston, Texas	D1a-21	17/17
14	White, Mike	QB	6-5	218	3/25/95	5	Western Kentucky	Pembroke Pines, Fla.	UFA(NYJ)-23	4/4*
94	Wilkins, Christian	DT	6-4	310	12/20/95	5	Clemson	Springfield, Mass.	D1-19	17/17
58	Williams, Connor	OL	6-5	317	5/12/97	6	Texas	Coppell, Texas	UFA(Dal)-22	17/17
6	Williams, Trill	CB	6-1	202	12/29/99	3	Syracuse	Yonkers, N.Y.	W(NO)-21	0/0*
11	Wilson Jr., Cedrick	WR	6-2	197	11/20/95	6	Boise State	Memphis, Tenn.	UFA(Dal)-22	15/0
23	Wilson Jr., Jeff	RB	6-0	213	11/16/95	6	North Texas	Elkhart, Texas	T(SF)-22	16/7*
71	Wynn, Isaiah	T	6-2	310	12/9/95	6	Georgia	St. Petersburg, Fla.	FA-23	9/7*







- Anderson played eight games with Carolina and 10 with Arizona; Bailey played nine games with New England; Berrios played 17 games with the New York Jets; Christian played 10 games with Washington; Chubb played eight games with Denver; Cotton played 10 games with Las Vegas; Elliott played 14 games with Detroit; Feeney played 17 games with the New York Jets; Kroft played 11 games with San Francisco; Lovett last active with Green Bay in '20; Ogbuehi played seven games with New York Jets; Ramsey played 17 games with the Los Angeles Rams; Reed played 14 games with Pittsburgh; Saubert played 17 games with Denver; Swain played three games with Denver; B.Thompson played six games with New Orleans; White played four games with the New York Jets; T.Williams missed '22 season because of injury; J.Wilson played eight games with San Francisco; Wynn played nine games with New England.
- t Dolphins traded for Chubb (DEN).

Players lost through unrestricted free agency (seven): OL Michael Deiter (HOU, 17 games in '22); TE Mike Gesicki (NE, 17); DT John Jenkins (LV, 16); P Thomas Morstead (NYJ, 17); LB Elandon Roberts (PIT, 17); S Eric Rowe (CAR, 14); WR Trent Sherfield (BUF, 17).

Also played with Dolphins in '22—Cethan Carter (one game); Chase Edmonds (eight); Sam Eguavoen (17); Clayton Fejedelem (13); Trey Flowers (four); Melvin Ingram (17); Greg Little (17); Hunter Long (nine); Brennan Scarlett (one); Brandon Shell (13); Ben Stille (one); Justin Zimmer (five).

#### FIRST-YEAR ROSTER

I INSTITUTE NO	3 I LIV						
Name	Pos.	Ht.	Wt.	Birthdate	College	Hometown	How Acq.
Achane, Devon	RB	5-8	188	10/13/01	Texas A&M	Missouri City, Texas	D3
Agude, Mitchell	LB	6-4	242	03/10/99	Miami (Fla.)	Corona, Calif.	FA
Blackman, James	QB	6-6	189	11/14/98	Arkansas State	South Bay, Fla.	FA
Bonner, Ethan	CB	6-1	186	10/23/99	Stanford	The Woodlands, Texas	FA
Brooks, Chris	RB	6-1	219	01/11/00	Brigham Young	Oceanside, Calif.	FA
Charlton, Randy	DE	6-3	265	10/07/99	Mississippi State	Miami, Fla.	FA
Coleman, Chris	WR	5-11	192	04/03/99	Cal Poly	Bakersfield, Calif.	FA
Davis, Daewood	WR	6-1	196	01/23/99	Western Kentucky	Deerfield Beach, Fla.	FA
Hayes, Ryan	T	6-6	305	02/28/00	Michigan	Traverse City, Mich.	D7
Higgins, Elijah	TE	6-3	235	10/27/00	Stanford	Austin, Texas	D6
Hill, Julian	TE	6-4	247	07/09/00	Campbell	Fayetteville, N.C.	FA
Horst, Jarrett	T	6-6	298	02/07/00	Michigan State	Middleton, Wis.	FA
Jensen, Alex	OL	6-7	304	06/28/98	South Dakota	Plymouth, Minn.	FA
Miller, Aubrey	LB	6-0	229	04/24/99	Jackson State	Memphis, Tenn.	FA
Montalvo, Anthony	DT	6-2	284	09/06/97	Central Florida	Tampa, Fla.	FA
Nelson, Garrett	LB	6-4	248	03/01/00	Nebraska	Scottsbluff, Neb.	FA
Pili, Brandon	DT	6-3	316	04/02/99	Southern California	Anchorage, Alaska	FA
Sanders, Braylon (1)	WR	6-1	194	01/21/99	Mississippi	Hogansville, Ga.	FA-22
Scaife, DJ	OL	6-4	321	02/17/00	Miami (Fla.)	Miami, Fla.	FA
Smith, Cam	CB	6-0	180	12/21/00	South Carolina	Blythewood, S.C.	D2
Smith, Keidron	S	6-2	201	11/06/99	Kentucky	West Palm Beach, Fla.	FA
Tunstall, James	T	6-7	304	10/29/99	Cincinnati	Indian Head, Md.	FA
Turk, Michael	Р	6-1	227	03/14/98	Oklahoma	Dallas, Texas	FA
Uluave, Alama	OL	6-2	303	06/23/99	San Diego State	Laie, Hawaii	FA
Vandenburgh, Zeke	LB	6-4	232	01/18/99	Illinois State	Freeport, III.	FA
Williams, Bennett	S	6-0	206	02/26/99	Oregon	Campbell, Calif.	FA

The term <u>NFL Rookle</u> is defined as a player who is in his first season of professional football and has not been on the roster of another professional football team for any regular-season or postseason games. A <u>Rookle</u> is designated by an "R" on NFL rosters. Players who have been active in another professional football league or players who have NFL experience, including either preseason training camp or being on an Active List or Inactive List, or on Reserve/Injured or Reserve/Physically Unable to Perform for fewer than six regular-season games, are termed <u>NFL First-Year Players</u>. An <u>NFL First-Year Player</u> is designated by a "1" on NFL rosters. Thereafter, a player is credited with an additional year of experience for each season in which he accumulates six games on the Active List or Inactive List, or on Reserve/Injured or Reserve/Physically Unable to Perform.

 $Log\ on\ to\ www.miamidolphins.com\ for\ an\ up-to-date\ roster.$ 





# **NEW ENGLAND PATRIOTS**



#### **American Football Conference East Division**

Gillette Stadium One Patriot Place Foxborough, MA 02035 Telephone: (508) 543-8200

Team Colors: Blue, Red, Silver and White

..7:00 PM

#### **2023 SCHEDULE**

Aug. 10 Houston....

**PRESEASON** 

riug. 10	TIOUSTOIT		
	at Green Bay		
Aug. 25	at Tennessee	8:15	PM
REGUL/	AR SEASON		
Sept. 10	Philadelphia	4:25	PM
Sept. 17	Miami	8:20	PM
Sept. 24	at N.Y. Jets	1:00	PM
Oct. 1	at Dallas	4:25	PM
Oct. 8	New Orleans		
Oct. 15	at Las Vegas	4:05	PΜ
Oct. 22	Buffalo	1:00	PM
Oct. 29	at Miami	1:00	PM
Nov. 5	Washington		
Nov. 12	vs. Indianapolis (Frankfurt)	9:30	AM
	BYE		
Nov. 26	at N.Y. Giants	1:00	PM
Dec. 3	L.A. Chargers	1:00	PM
Dec. 7	at Pittsburgh (Thu)	8:15	PM
Dec. 18	Kansas City (Mon)	8:15	PM
Dec. 24	at Denver		
Dec. 31	at Buffalo	1:00	PM
TBD	N.Y. Jets		
	s ET; During the Flex Sch		
Windo	ows the games initially so	hedu	led

for Sunday Night Football, Monday Night Football, and Thursday Night Football are tentatively scheduled and subject to change.

Stadium: Gillette Stadium One Patriot Place Foxborough, MA 02035

Opened: 2002 Capacity: 64,628 Playing Surface: FieldTurf

Training Camp:

Gillette Stadium Foxborough, MA 02035

#### **CLUB OFFICIALS**

Chairman & CEO: Robert K. Kraft President: Jonathan A. Kraft President, New England Patriots Foundation: Josh Kraft

Senior Vice President of Human Resources, The Kraft Group: Robin Boudreau

Equipment Manager: Preston "Stick" Rogers

Vice President of Security:

Bill Christiansen

Video Director: Jimmy Dee

Director of Player Personnel: Matt Groh Pro Scouting Director: Steve Cargile Chief Marketing Officer: Jennifer Ferron Senior Vice President of Operations:

John Flaherty

Senior Vice President, Business Affairs and Chief Administrative and Compliance Officer, Football: Robyn Glaser

Chief Information Technology Officer: Michael Israel

Vice President of Communications: Stacey James

Publisher and Vice President of Content: Fred Kirsch

Vice President of Corporate Sponsorship Sales: Murray Kohl

Director of Research: Richard Miller Vice President of Stadium Business

Development and External Affairs: Dan Murphy Director of Football / Head Coach

Administration: Berj Najarian Chief Operating Officer: James Nolan Vice President of Corporate Relationships:

David Pearlstein Senior Executive Producer of Broadcast

Production: Matt Smith Vice President of Site Operations:

Jason Stone Vice President of Customer Marketing and Brand: Ali Towle

Manager of Cheerleading: Alexandria Stavropoulos

Executive Director of Community Affairs: Andre Tippett

Head Athletic Trainer: Jim Whalen Vice President of Food and Beverage:

Chris Collins Vice President of Finance: Mackenzie Hall Senior Director, Retail and Hall of Fame Operations: Jim Scollins

#### COACHING HISTORY

Boston 1960-70 (574-442-9)

D		
Recoras ind	clude postseason games	
1960-61	Lou Saban*	7-12-0
1961-68	Mike Holovak	53-47-9
1969-70	Clive Rush**	5-16-0
1970-72	John Mazur***	9-21-0
1972	Phil Bengtson	1-4-0
1973-78	Chuck Fairbanks****	46-41-0
1978	Hank Bullough-Ron Erhardt#.	0-1-0
1979-81	Ron Erhardt	21-27-0
1982-84	Ron Meyer##	18-16-0
1984-89	Raymond Berry	51-41-0
1990	Rod Rust	1-15-0
1991-92	Dick MacPherson	8-24-0
1993-96	Bill Parcells	34-34-0
1997-99	Pete Carroll	28-23-0

.....292-120-0

Bill Belichick ...... \*Released after five games in 1961 \*\*Released after seven games in 1970

\*\*\*Resigned after nine games in 1972

\*\*\*\*Suspended for final regular-season game in 1978

#Co-coaches

##Released after eight games in 1984

#### PAID ATTENDANCE, 2022

Home 496.671 Away 606,580 Total 1,103,251

Single-game home record, 71,768 (11/30/08) Single-season home record, 579,182 (2007)

#### **2023 DRAFT CHOICES**

Rd	Name	Pos	College
1	Christian Gonzalez	DB	Oregor
2	Keion White	DE	Georgia Tech
3	Marte Mapu	LB	Sacramento State
4	Jake Andrews	С	Troy
4	Chad Ryland	K	Maryland
4	Sidy Sow	G	Eastern Michigar
5	Atonio Mafi	G	UCLA
6	Kayshon Boutte	WR	LSU
6	Bryce Baringer	Р	Michigan State
6	Demario Douglas	WR	Liberty
6	Ameer Speed	DB	Michigan State
7	Isaiah Bolden	DB	Jackson State





#### 2022 TEAM RECORD

REGULA	R SEASON (8-9)	
Date	Opponent	Result
Sept. 11	at Miami	L 7-20
Sept. 18	at Pittsburgh	W 17-14
Sept. 25	BALTIMORE	L 26-37
Oct. 2	at Green Bay (OT)	L 24-27
Oct. 9	DETROIT	W 29-0
Oct. 16	at Cleveland	W 38-15
Oct. 24	CHICAGO	L 14-33
Oct. 30	at N.Y. Jets	W 22-17
Nov. 6	INDIANAPOLIS	W 26-3
Nov. 20	N.Y. JETS	W 10-3
Nov. 24	at Minnesota	L 26-33
Dec. 1	BUFFALO	L 10-24
Dec. 12	at Arizona	W 27-13
Dec. 18	at Las Vegas	L 24-30
Dec. 24	CINCINNATI	L 18-22
Jan. 1	MIAMI	W 23-21
Jan. 8	at Buffalo	L 23-35

#### SCORE BY PERIODS

Team 46 106 116 96 0 — 364 Opponents 58 128 70 88 3 — 347

#### **2022 TEAM STATISTICS**

2022 IEAW STAT	151105	
	Team	Opp.
Total First Downs	288	314
Rushing	98	90
Passing	166	194
Penalty	24	30
3rd Down: Made/Att	75/215	97/241
3rd Down Pct.	34.9	40.2
4th Down: Made/Att	5/13	10/27
4th Down Pct.	38.5	37.0
Possession Avg.	28:54	31:06
Total Net Yards	5348	5474
Avg. Per Game	314.6	322.0
Total Plays	1006	1091
Avg. Per Play	5.3	5.0
Net Yards Rushing	1812	1793
Avg. Per Game	106.6	105.5
Total Rushes	425	441
Net Yards Passing	3536	3681
Avg. Per Game	208.0	216.5
Sacked/Yards Lost	41/279	54/348
Gross Yards	3815	4029
Att./Completions	540/358	596/364
Completion Pct.	66.3	61.1
Had Intercepted	14	19
Punts/Average	80/41.7	71/44.9
Net Punting Avg.	80/35.9	71/38.2
Penalties/Yards	104/841	89/699
Fumbles/Ball Lost	23/9	24/11
Touchdowns	39	40
Rushing	12	7
Passing	19	28
Returns	8	5

#### 2022 INDIVIDUAL STATISTICS

EGEE HIDITIDONE GIMINGTIGG												
PASSING	Att	Cmp	Yds	Cmp%	Yds/Att	TD	TD%	Int	Int%	LG	Sk/Lost	Rtng
Mac Jones	442	288	2997	65.2	6.78	14	3.2	11	2.5	48t	34/231	84.8
Zappe	92	65	781	70.7	8.49	5	5.4	3	3.3	53	6/40	100.9
Hoyer	6	5	37	83.3	6.17	0	0.0	0	0.0	27	1/8	92.4
Team	540	358	3815	66.3	7.06	19	3.5	14	2.6	53	41/279	87.7
Opponents	596	364	4029	61.1	6.76	28	4.7	19	3.2	63	54/348	83.5

	TD	TD	TD	TD				
SCORING	Tot	Ru	Rec	Rt	PAT	FG	Saf	Pts
Folk	0	0	0	0	32/35	32/37	0	128
Meyers	6	0	6	0			0	38
Stevenson	6	5	1	0			0	36
Dugger	3	0	0	3			0	18
D.Harris	3	3	0	0			0	18
Mar.Jones	3	0	1	2			0	18
Parker	3	0	3	0			0	18
Thornton	3	1	2	0			0	18
Agholor	2	0	2	0			0	12
Henry	2	0	2	0			0	12
Bourne	1	0	1	0			0	6
K.Harris	1	1	0	0			0	6
Ja.Jones	1	0	0	1			0	6
Jo.Jones	1	0	0	1			0	6
Mac Jones	1	1	0	0			0	6
McMillan	1	0	0	1			0	6
Montgomery	1	0	1	0			0	6
Strong	1	1	0	0			0	6
Team	39	12	19	8	32/35	32/37	0	364
Opponents	40	7	28	5	33/36	24/29	0	347
2-Pt Conv: N	Леу	ers.	Tea	m î	1-4. Op	poner	nts 1	-3.

RUSHING Stevenson D.Harris Mac Jones Strong K.Harris Bourne Thornton Taylor Smith Zappe Montgomery	No. 210 106 47 10 18 6 3 10 1 10 2	Yds 1040 462 102 100 52 39 16 9 5 0	Avg 5.0 4.4 2.2 10.0 2.9 6.5 5.3 0.9 5.0 0.0 -1.0	49 30 15 44 14t 29 19t 5 5 0	TD 5 3 1 1 1 0 0 0 0 0 0 0 0 0 0 0 0 0 0 0 0
Montgomery	2	-2	-1.0	0	0
Meyers Team	2 425	-11 1812	-5.5 4.3	7 49	12
Opponents	441	1793	4.1	38	7

RECEIVING	No.	Yds	Avg	LG	TD
Stevenson	69	421	6.1	40	1
Meyers	67	804	12.0	48t	6
Henry	41	509	12.4	39	2
Bourne	35	434	12.4	41	1
Parker	31	539	17.4	43	3
Agholor	31	362	11.7	44t	2
Smith	27	245	9.1	53	0
Thornton	22	247	11.2	29	2
D.Harris	17	97	5.7	15	0
Strong	7	42	6.0	16	0
Mar.Jones	4	78	19.5	48t	1
Montgomery	3	15	5.0	7	1
Humphrey	2	20	10.0	11	0
Taylor	1	8	8.0	8	0
Zappe	1	-6	-6.0	-6	0
Team	358	3815	10.7	53	19
Opponents	364	4029	11.1	63	28

PUNTING	No.	Yds	Avg	Net	ТВ	In20	LG	В
Palardy	42	1781	42.4	36.4	5	10	58	1
Bailey	37	1557	42.1	35.3	5	12	62	0
Team	80	3338	41.7	35.9	10	22	62	1
Opponents	71	3187	44.9	38.2	3	26	69	1

PUNT						
RETURNS	Ret	FC	Yds	Avg	LG	TD
Mar.Jones	29	8	362	12.5	84t	1
Bryant	10	2	56	5.6	16	0
Team	39	10	418	10.7	84t	1
Opponents	34	19	267	7 9	43	0

KICKOFF					
RETURNS	No.	Yds	Avg	LG	TD
Mar.Jones	27	645	23.9	46	0
Strong	5	115	23.0	26	0
Smith	2	31	15.5	16	0
Dugger	1	37	37.0	37	0
Montgomery	1	28	28.0	28	0
Team	36	856	23.8	46	0
Opponents	52	1333	25.6	101t	3

FIELD GOALS	1-19	20-29	30-39	40-49	50+
Folk	1/1	9/9	8/8	10/14	4/5
Team	1/1	9/9	8/8	10/14	4/5
Opponents	0/0	3/3	9/10	8/10	4/6

SACKS No.	
Judon	5
Uche11.	5
Wise	5
Bentley	0
Barmore	5
Ekuale	0
Guy	0
Godchaux	5
Jennings	5
Tavai	5
Wilson	5
Ca.Davis	0
Dugger	0
McMillan	0
(Team)1.	0
Team	0
Opponennts	0





#### **NEW ENGLAND PATRIOTS**

#### 2023 COACHING STAFF

Bill Belichick, Head Coach

Pro Career: Bill Belichick is in his 49th season as an NFL coach and his 24th season as head coach of the New England Patriots. His 49 consecutive seasons as an NFL coach are the most in NFL history. Hired by Chairman and CEO Robert Kraft on Jan. 27, 2000, Belichick led the Patriots to 19 consecutive winning seasons (2001-19). The only other NFL coaches to have at least 10 consecutive winning seasons with one team since the 1970 merger are Tom Landry, who led the Dallas Cowboys to 16 consecutive winning seasons (1970-85), and Andy Reid, who has led Kansas City to 10 winning seasons (2013-22). Through 23 seasons with New England, Belichick has delivered six Super Bowl championships, nine conference titles, 17 division crowns and 30 playoff victories in 18 playoff seasons while posting an overall record of 292-120. Belichick won his sixth Super Bowl title in 2018 with the Patriots' 13-3 victory over the Los Angeles Rams. He joined George Halas and Curly Lambeau as the only coaches with six NFL championships and owns the record for most Super Bowl titles, two ahead of Pittsburgh's Chuck Noll. Belichick is the only one of those to win three titles in a four-year span with Super Bowl wins in 2001 and back-to-back Super Bowl wins in 2003 and 2004. With the victory over Indianapolis in the 2014 AFC Championship Game, Belichick collected his 21st career postseason win, the most postseason wins by a head coach. He expanded on that record and now has 31 postseason victories. The 2018 AFC Championship was also Belichick's ninth conference championship as a head coach, adding to his mark for the most in NFL history. New England's berth in Super Bowl LIII was Belichick's 12th Super Bowl during his coaching career, the most among any individual who eventually became a head coach in NFL history. Belichick has recorded 329 career wins (regular season and postseason) as a head coach, which is second in NFL history. He owns a career winning percentage of .666 as a head coach, which is second in NFL history. Belichick directed the Patriots to victories in Super Bowls XXXVI (2001), XXXVIII (2003), XXXIX (2004), XLIX (2014), LI (2016) and LIII (2018), and in 2007 he became the first NFL head coach to guide his team to a 16-0 regular-season record. His 17 division titles are the most among any coach. He also is the first NFL head coach to lead his team to 11 straight division crowns (2009-19). Belichick helped the Patriots become the first franchise in NFL history to score 500-or-more points in four seasons (2007-589, 2010-518, 2011-513 and 2012-557). The St. Louis/Los Angeles Rams are the only other team to have done it four times, while Belichick is the only head coach in NFL history to lead a team to three straight 500-point seasons. Belichick is the only head coach in NFL history to win at least 14 regular-season games in five separate seasons. Only five other coaches - San Francisco's George Seifert (3), Washington's Joe Gibbs (2), Chicago's Mike Ditka (2), Kansas City's Andy Reid (3) and Miami's Don Shula (2) - have more than one 14-win season. Belichick's Patriots teams own the all-time NFL records for consecutive victories, including the postseason (21 from 2003-04) and consecutive playoff victories (10 from 2001-05). Over a 100-game span from 2003-09, he directed the Patriots to 81 wins - the most in NFL history by a head coach. Belichick's recent accomplishments are the latest triumphs in a career during which he has helped produce eight Super Bowl titles, 12 conference championships and 24 division titles since entering the NFL in 1975. He won his first two Super Bowls as defensive coordinator for the New York Giants in 1986 and 1990 before claiming six Super Bowl championships with the Patriots. George Seifert is the only other individual to have won multiple Super Bowls both as a head coach and as an assistant coach. Belichick launched his coaching career in 1975 with the Baltimore Colts and continued as an assistant coach with Detroit (1976-77), Denver (1978) and the New York Giants (1979-90). Belichick was named head coach of the Cleveland Browns in 1991, becoming the youngest head coach in the NFL at the time at age 38. By 1994, Belichick led the Browns to the postseason, finishing 11-5 and advancing to the second round of the playoffs, while allowing a league-low 204 total points. In 1996, Belichick joined New England and was a key contributor to the Patriots' first division title in 10 years, en route to an appearance in Super Bowl XXXI. Belichick then spent three seasons with the New York Jets from 1997-99, helping New York improve from a 1-15 season in 1996 to an appearance in the AFC Championship Game in 1998. Career record: 329-165-0.

Background: Belichick was a center/tight end at Wesleyan 1971-74. No pro playing experience. Personal: Born April 16, 1952, Nashville, Tenn.

#### ASSISTANT COACHES

Cameron Achord, special teams coordinator; born Feb. 4, 1987; McComb, Miss. Safety Belhaven 2006-09. No pro playing experience. College coach: Southern Mississippi 2010-12, Southwest Mississippi CC 2013-17. Pro coach: Joined Patriots in 2018.

Brian Belichick, safeties; born Nov. 25, 1991; Cleveland, Ohio. Altended Trinity College. No college or pro playing experience. No college coaching experience. Pro coach: Joined Patriots in 2016.

Steve Belichick, linebackers; born March 25, 1987; Summit, N.J. Long snapper Rutgers 2011. No pro playing experience. No college coaching experience. Pro coach: Joined Patriots in 2012.

V'Angelo Bentley, NFL coaching fellowship defense; born Nov. 11, 1993; Cleveland, Ohio. Cornerback Illinois 2012-15. No pro playing experience. College coach: Penn State 2019-21. Pro coach: Joined Patriots in 2022.

Troy Brown, wide receivers/kick returners; born July 2, 1971; Barnwell, S.C. Wide receiver Marshall 1991-92. Pro wide receiver New England Patriots 1993-2007. No college coaching experience. Pro coach: Joined Patriots in 2010.

Moses Cabrera, strength and conditioning; born Aug. 20, 1978; Deming, N.M. Attended Oral Roberts. No college or pro playing experience. College coach: Fresno State 2004-09, Colorado 2010. Pro coach: Joined Patriols in 2010.

DeMarcus Covington, defensive line; born March 30, 1989; Birmingham, Ala. Wide receiver Samford 2007-10. No pro playing experience. College coach: Alabama-Birmingham 2012, Mississippi 2013-14, Tennessee-Martin 2015, Eastern Illinois 2016. Pro coach: Joined Patriots is 2017.

Ross Douglas, wide receivers; born Dec. 3, 1994; Minneapolis, Minn. Attended Michigan. No college or pro playing experience. College coach: Rutgers 2018-20, Richmond 2021. Pro coach: Joined Patriots in 2021.

Joe Houston, assistant special teams; born Sept. 4, 1986; Torrance, Calif. Kicker Southern California 2007-10. Pro kicker Chicago Rush (AFL) 2012, Nebraska Danger (IFL) 2013-14. College coach: Toledo 2015, Iowa State 2016-18, Alabama 2019. Pro coach: Joined Patriots in 2020.

Keith Jones, NFL coaching fellowship - defense; born Jan. 26, 1994; St. Louis, Mo. Defensive lineman Tennessee-Martin 2012-16. Pro defensive lineman Iowa Barnstormers (AFL) 2017-18, Tucson Sugar Skulls (IFL) 2019. College coach: Arkansas 2022, Arkansas State 2021. Pro coach: Joined Patriots in 2023.

Joe Judge, assistant head coach; born Dec. 31, 1981; Philadelphia, Pa. Running back Mississippi State 2000-04. No pro playing experience. College coach: Mississippi State 2005-07, Birmingham-Southern 2008, Alabama 2009-11. Pro coach: New England Patriots 2011-19, New York Giants (head coach) 2020-21. Rejoined Patriots in 2022.

Adrian Klemm, offensive line; born May 21, 1977; Los Angeles, Calif. Offensive lineman Hawaii 1996-99. Pro offensive lineman New England Patriots 2000-04, Green Bay Packers 2005. College coach: Southern Methodist 2008-11, UCLA 2012-16, Oregon 2022. Pro coach: Pittsburgh Steelers 2019-21. Joined Patriots in 2023.

Will Lawing, tight ends; born Nov. 27, 1985; Boone, N.C. Wide receiver North Carolina 2004-07. No pro playing experience. College coach: Juniata 2009-12, Penn State 2013, Alabama 2021-22. Pro coach: Houston Texans 2014-20. Joined Patriots in 2023.



# -

#### **NEW ENGLAND PATRIOTS**

Deron Mayo, assistant strength and conditioning: born March 28, 1988; Hampton, Va. Linebacker Hofstra 2007-09 and Old Dominion 2010. Pro linebacker Calgary Stampeders (CFL) 2012-17. Pro coach: Joined Patriots in 2018.

Jerod Mayo, linebackers: born Feb. 23, 1986; Hampton, Va. Linebacker Tennessee 2005-07. Pro linebacker New England Patriots 2008-15. No college coaching experience. Pro coach: Joined Patriots in 2019.

Bill O'Brien, offensive coordinator/quarterbacks; Born Oct. 23, 1969; Andover, Mass. Defensive end/linebacker Brown 1990-92. No pro playing experience. College coach: Brown 1993-94, Georgia Tech 1995-2002, Maryland 2003-04, Duke 2005-06, Penn State 2012-13, Alabama 2021-22. Pro coach: New England Patriots 2007-11, Houston Texans 2014-20 (head coach). Rejoined Patriots in 2023.

Mike Pellegrino, cornerbacks; born July 24, 1993: Oakdale, N.Y. Attended Johns Hopkins. No college or pro playing experience. No college coaching experience. Pro coach: Joined Patriots in 2015.

Evan Rothstein, assistant quarterbacks; born April 20, 1988; Merick, N.Y. Attended SUNY Cortland. No college or pro playing experience. College coach: SUNY Cortland 2010, Syracuse 2010-11. Pro coach: Detroit Lions 2012-20. Joined Patriots in 2021.

Vinnie Sunseri, running backs; born Oct. 25, 1991; Pittsburgh, Pa. Defensive back Alabama 2011-14. Pro defensive back New Orleans Saints 2014-15, New England Patriots 2016, San Francisco 49ers 2016. College coach: Alabama 2019. Pro coach: Joined Patriots in 2020.

Billy Yates, assistant offensive line; born April 15, 1980; Ft. Worth, Texas. Offensive lineman Texas A&M 1999-2002. Pro offensive lineman Miami Dolphins 2003, New England Patriots 2004-08, Cleveland Browns 2009-10. College coach: Texas Tech 2013-15, Bowling Green State 2016-17. Pro coach: Detroit Lions 2018-20. Joined Patriots in 2021.

#### **RECORD HOLDERS**

Field Goals

Points

\*Sacks

Touchdowns (Tot.)

INDIVIDUAL RECORDS—CAREER

#### Rushing (Yds.) Sam Cunningham, 1973-79, 1981-82 . . . 5,453 Passing (Yds.) Tom Brady, 2000-19 ......74,571 Passing (TDs) Receiving (No.) Receiving (Yds.) Interceptions Punting (Avg.) Gunner Olszewski, 2019-21 . . . . . . . . . . . . . 12.6 Punt Return (Avg.) Kickoff Return (Avg.)

Stephen Gostkowski, 2006-19 . . . . . . . 374

Stephen Gostkowski, 2006-19 .....1,775

#### INDIVIDUAL RECORDS—SINGLE SEASON

Rushing (Yds.)	Corey Dillon, 2004
Passing (Yds.)	Tom Brady, 2011
Passing (TDs)	Tom Brady, 2007
Receiving (No.)	Wes Welker, 2009
Receiving (Yds.)	Wes Welker, 2011
Interceptions	Ron Hall, 1964
Punting (Avg.)	Jake Bailey, 2020
Punt Return (Avg.)	Gunner Olszewski, 2020
Kickoff Return (Avg.)	Raymond Clayborn, 1977
Field Goals	Stephen Gostkowski, 201338
Touchdowns (Tot.)	Randy Moss, 2007
Points	Stephen Gostkowski, 2013 158
*Sacks	Andre Tippett, 1984

# INDIVIDUAL RECORDS—SINGLE GAME

INDIVIDUAL RECORI	DS—SINGLE GAME
Rushing (Yds.)	Tony Collins, 9-18-83
Passing (Yds.)	Tom Brady, 9-12-11
Passing (TDs)	Tom Brady, 10-21-07, 10-18-09 6
Receiving (No.)	Troy Brown, 9-22-02
	Wes Welker, 9-25-11
Receiving (Yds.)	Wes Welker, 9-25-11
Interceptions	Many times
•	Last time by Leigh Bodden 11-22-09
Field Goals	Gino Cappelletti, 10-4-64
Touchdowns (Tot.)	Randy Moss, 11-18-07
	Jonas Gray, 11-16-04
Points	Gino Cappelletti, 12-18-65
*Sacks	Andre Carter, 11-13-11

\*Sacks became an official statistic in 1982 \*\*NFL Record





# NEW ENGLAND PATRIOTS

						NFL				Games/
No.	Name	Pos.			Birthdate		College	Hometown	How Acq.	Starts
76	Anderson, Calvin		6-5	300	5/25/1996	5	Texas	Austin, Texas	UFA(Den)-23	14/7
60	Andrews, David		6-3		7/10/1992	9	Georgia	Johns Creek, Ga.	FA-15	14/14
90	Barmore, Christian		6-5		7/28/1999	3	Alabama	Philadelphia, Pa. Glenarden, Md.	D2-21	10/3
8	Bentley, Ja'Whaun		6-2 5-11		8/24/1996	6 3	Purdue Missouri		D5-18	17/17
24 45	Bledsoe, Joshuah Board, Chris			239	12/30/1998		North Dakota State	Houston, Texas	D6a-21	2/0
45 84			6-2	190	7/23/1995	6		Orlando, Fla.	UFA(Det)-23	17/1
04 77	Bourne, Kendrick	WR	6-8	380	8/4/1995 4/13/1993	7 9	Eastern Washington Florida	Portland, Ore.	UFA(SF)-21	16/2 17/16
7 7 27	Brown, Trent Bryant, Myles		5-9	185	1/2/1998	4	Washington	Albany, Ga. Pasadena, Calif.	T(LV)-21 FA-20	17/16
49	Cardona, Joe		6-3	245	4/16/1992	9	Navy	El Cajon, Calif.	D5-15	14/0
98	Davis jr., Carl		6-5	320	3/2/1992	9	lowa	Sterling Heights, Mich.	FA-20	16/2
22	Davis, Cody		6-2	203	6/6/1989	11	Texas Tech	Stephenville, Texas	UFA(Jac)-20	6/0
23	Dugger, Kyle		6-2	220	3/22/1996	4	Lenoir-Rhyne	Decatur, Ga.	D2a-20	15/15
25 95	Ekuale, Daniel		6-3	305	1/13/1994	5	Washington State		FA-21	15/13
47	Fatukasi, Olakunie		6-2	240	6/11/1999	2	Rutgers	Brooklyn, N.Y.	FA-23	13/0
65	Ferentz, James		6-2	300	6/5/1989	8	lowa	Iowa City, Iowa	FA-22	12/3
86	Firkser, Anthony		6-2		2/19/1995	6	Harvard	Manalapan, N.J.	FA-23	11/1
6	Folk, Nick		6-1		11/15/1984	16	Arizona	Sherman Oaks, Calif.	FA-19	17/0
88	Gesicki, Mike		6-6		10/3/1995	6	Penn State	Stafford, N.J.	UFA(Mia)-23	17/1
92	Godchaux, Davon		6-3		11/11/1994	7	LSU	Plaquemine, La.	UFA(Mia)-21	17/17
93	Guy Sr., Lawrence		6-4		3/17/1990	13	Arizona State	Las Vegas, Nev.	UFA(Bal)-17	14/14
59	Hall, Terez		6-2		11/18/1996	3	Missouri	Lithonia, Ga.	FA-19	0/0
36	Harris, Kevin				11/17/2000	2	South Carolina	Hinesville, Ga.	D6-22	5/1
37	Hayes, Tae	DB	5-9	190	8/19/1997	4	Appalachian State	Decatur, Ala.	FA-23	7/0
85	Henry, Hunter	TE	6-5	250	12/7/1994	8	Arkansas	Little Rock, Ark.	UFA(LAC)-21	17/14
63	Hines, Chasen	OL	6-3	330	4/3/2000	2	LSU	Marshall, Texas	D6c-22	0/0
58	Jennings, Anfernee	LB	6-3	259	9/1/1997	4	Alabama	Dadeville, Ala.	D3a-20	16/3
13	Jones, Jack	DB	5-11	175	12/201997	2	Arizona State	Long Beach, Calif.	D4a-22	13/2
31	Jones, Jonathan	DB	5-10	190	9/20/1993	8	Auburn	Carrollton, Ga.	D2-16	16/16
10	Jones, Mac	QB	6-3	214	9/5/1998	3	Alabama	Jacksonville, Fla.	D1-21	14/14
25	Jones, Marcus	DB	5-8	175	10/22/1998	2	Houston	Enterprise, Ala.	D3-22	15/4
9	Judon, Matthew	LB	6-3	261	8/15/1992	8	Grand Valley State	West Bloomfield, Mich.	UFA(Bal)-21	17/15
75	McDermott, Conor	OL	6-8	310	10/19/1992	7	UCLA	Nashville, Tenn.	FA-22	13/6
50	McMillan, Raekwon	LB	6-2	242	11/17/1995	7	Ohio State	Hinseville, Ga.	UFA(LV)-21	16/1
19	McSorley, Trace	QB	6-0	202	8/23/1995	5	Penn State	Ashburn, Va.	UFA(Ari)-23	6/1
2	Mills, Jalen	DB	6-0	191	4/6/1994	8	LSU	DeSoto, Texas	UFA(Phi)-21	10/10
97	Mitchell, DaMarcus	DL	6-3	260	12/13/1998	2	Purdue	Thibodaux, La.	FA-22	16/0
14	Montgomery II, Ty	WR		216	1/22/1993	9	Stanford	Dallas, Texas	UFA(NO)-22	1/0
43	Munson, Calvin	LB	6-1	235	12/27/1994	5	San Diego State	St. Charles, Mo.	FA-22	1/0
71	Owenu, Michael	OL	6-3		12/10/1997	4	Michigan	Detroit, Mich.	D6a-20	17/17
1	Parker, DeVante	WR		219	1/20/1993	9	Louisville	Louisville, Ky.	TR(Mia)-22	13/11
5	Peppers, Jabrill		5-11	215	3/4/1995	7	Michigan	Paramus, N.J.	UFA(NYG)-22	17/5
51	Perkins, Ronnie		6-3		9/29/1999	3	Oklahoma	St. Louis, Mo.	D3-21	0/0
21	Phillips, Adrian		5-11	210		19	Texas	Garland, Texas	UFA(LAC)-20	17/8
74	Reiff, Riley		6-6		12/1/1988	12	lowa	Parkston, S.D.	UFA(Chi)-23	16/10
96	Roberts, Sam		6-5	295	4/14/1998	2	Northwest Missouri State		D6b-22	5/0
3	Robinson, James		5-9	219	8/9/1998	4	Illinois State	Rockford, III.	FA-23	11/5
66	Russey, Kody		6-2		5/14/1998	2	Houston	Burleson, Texas	FA-22	0/0
41	Schooler, Brenden		6-1	205	5/30/1997	2	Texas	Dana Point, Calif.	FA-22	16/0
18	Slater, Matthew		6-0	205	9/9/1985	16	UCLA	Anaheim, Calif.	D5-08	17/0
7	Smith-Schuster, JuJu	WR			11/22/1996	7	Southern California	Long Beach, Calif.	UFA(KC)-23	16/14
38	Stevenson, Rhamondre		6-0		2/23/1998	3	Oklahoma	Las Vegas, Nev.	D4-21	17/6
69	Strange, Cole		6-5		7/31/1998	2	Chattanooga	Knoxville, Tenn.	D1-22	17/17
35	Strong Jr., Pierre		5-11		12/10/1998	2	South Dakota State	Little Rock, Ark.	D4b-22	15/0
64 10	Stueber, Andrew		6-6	325	7/1/1999	2	Michigan	Darien, Conn.	D7-22	0/0
48	Tavai, Jahlani		6-2	246	9/28/1996	5	Hawaii	Inglewood, Calif.	FA-21	17/13
42	Taylor, J.J.		5-6	185	1/4/1998	3	Arizona	Corono, Calif.	FA-20	1/0
11	Thornton, Tyquan	WR		182	8/7/2000	2	Baylor	Miami, Fla.	D2-22	13/9
55 26	Uche, Josh		6-3	245	9/18/1998	4	Michigan Objectate	Miami, Fla.	D2b-20	15/0
26 15	Wade, Shaun		6-1	191		3	Ohio State South Alabama	Jacksonville, Fla.	T(Bal)-21	3/0
15	Waitman, Corliss		6-2		7/21/1995	2		Milton, Ga.	FA-23	17/0
44	Webb, Raleigh	WR			12/28/1997	2	The Citadel	Acworth, Ga.	FA-22	10/0
30	Wilson Sr., Mack Wise, Jr., Deatrich		6-1 6-5	233 275	2/14/1998 7/26/1994	5 7	Alabama Arkansas	Montogmery, Ala. Carrollton, Texas	T(Cle)-22 D4-17	17/3 17/16
91										







# **NEW ENGLAND PATRIOTS**

Anderson played 14 games with Denver; Board played 17 games with Detroit; Fatukasi played 13 games with Tampa Bay; Firkser played 11 games with Altanta; Gesicki played 17 games with Miami; Hayes played five games with Carolina; McDermott played seven games with the New York Jets; McSorley played six games with Arizona; Perkins missed the '22 season because of injury; Reiff played 16 games with Carolina; Robinson played seven games with Jacksonville and four with the New York Jets; Smith-Schuster played 16 games with Kansas City; Stueber missed the '22 season because of injury; Waitman played 17 games with Denver.

Players lost through unrestricted free agency (four): WR Nelson Agholor (BAL, 16 games in '22); RB Damien Harris (BUF, 11); WR Jakobi Meyers (LV, 14); DB Joejuan Williams (MIN, none).

Also played with the Patriots in '22—P Jake Bailey (nine games), OL Marcus Cannon (five), LB Jamie Collins (three), QB Brian Hoyer (one), DB Tae Hayes (two), WR Lil'Jordan Humphrey (six), LB Harvey Langi (two), S Devin McCourty (17), P Michael Palardy (eight), TE Jonnu Smith (14), K Tristan Vizcaino (two), OL Isaiah Wynn (nine).

#### FIRST-YEAR ROSTER

ı	FIRST-TEAR ROS	FIRST-TEAR ROSTER								
	Name	Pos.	Ht.	Wt.	Birthdate	College	Hometown	How Acq.		
	Addington, Tucker (1)	LS	6-2	230	7/16/1997	Sam Houston State	New Braunfels, Texas	FA-22		
	Andrews, Jake	OL	6-3	305	11/11/1999	Troy	Millbrook, Ala.	D4a		
	Baringer, Bryce	Р	6-3	215	4/26/1999	Michigan State	Pontiac, Mich.	D6b		
	Bolden, Isaiah	CB	6-2	205	12/16/1999	Jackson State	Tampa, Fla.	D7		
	Boutte, Kayshon	WR	6-0	195	5/7/2002	LSU	New Iberia, La.	D6a		
	Cunningham, Malik	QB	6-1	190	10/6/1998	Louisville	Montgomery, Ala.	FA-23		
	Douglas, Demario	WR	5-8	170	12/8/2000	Liberty	Jacksonville, Fla.	D6c		
	Gonzalez, Christian	CB	6-2	201	6/28/2002	Oregon	The Colony, Texas	D1		
	Hawkins, Brad (1)	DB	6-1	221	7/26/1998	Michigan	Camden, N.J.	FA-22		
	Heilig, Jourdan	LB	6-2	215	4/23/2001	Appalachian State	Concord, N.C.	FA-23		
	Lumpkin, Johnny	TE	6-6	264	9/3/1997	Louisiana	Atlanta, Ga.	FA-23		
	Mafi, Atonio	OL	6-3	329	10/20/2000	UCLA	Shoreview, Calif.	D5		
	Mapu, Marte	LB	6-3	216	11/8/1999	Sacramento State	Hawthorne, Calif.	D3		
	Mosely, Quandre (1)	DB	6-1	195	5/18/1999	Kentucky	Brunswick, Ga.	FA-22		
	Murray, Bill (1)	OL	6-4	265	7/3/1997	William & Mary	Morristown, N.J.	FA-20		
	Nixon, Tre (1)	WR	6-2	180	1/26/1998	Central Florida	Viera, Fla.	D7-21		
	Pharms Jr., Jeremiah (1)	DL	6-3	275	10/16/1996	Friends	Stockton, Calif.	FA-22		
	Randle, Rodney (1)	DB	6-0	170	2/27/1997	Lamar	Beaumont, Texas	FA		
	Ryland, Chad	K	6-0	183	10/15/1999	Maryland	Lebanon, Pa.	D4b		
	Sokol, Matt (1)	TE	6-6	260	11/9/1995	Michigan State	Rochester, Mich.	W(Det)-22		
	Sow, Sidy	OL	6-5	326	6/8/1998	Eastern Michigan	Bromont, Quebec, Canada	D4c		
	Speed, Ameer	DB	6-3	209	10/13/1999	Michigan State	Jacksonville, Fla.	D6d		
	Tavai, Justus	LB	6-3	290	6/26/1998	San Diego State	Inglewood, Calif.	FA		
I	Washington, Scotty (1)	TE	6-5	247	7/26/1997	Wake Forest	Washington, D.C.	FA-22		
	White, Keion	DE	6-5	285	1/20/1999	Georgia Tech	Garner, N.C.	D2		

The term <u>NFL Rookie</u> is defined as a player who is in his first season of professional football and has not been on the roster of another professional football team for any regular-season or postseason games. A <u>Rookie</u> is designated by an "R" on NFL rosters. Players who have been active in another professional football league or players who have NFL experience, including either preseason training camp or being on an Active List or Inactive List, or on Reserve/Injured or Reserve/Physically Unable to Perform for fewer than six regular-season games, are termed <u>NFL First-Year Players</u>. An <u>NFL First-Year Player</u> is designated by a "1" on NFL rosters. Thereafter, a player is credited with an additional year of experience for each season in which he accumulates six games on the Active List or Inactive List, or on Reserve/Injured or Reserve/Physically Unable to Perform.

Log on to www.patriots.com for an up-to-date roster.





#### **NEW YORK JETS**



#### American Football Conference East Division

1 Jets Drive

Florham Park, NJ 07932 Telephone: (973) 549-4800

Team Colors: Green and White

#### **2023 SCHEDULE**

#### PRESEASON

Aug. 3	vs. Cleveland (Canton)	8:00	PM
Aug. 12	at Carolina	4:00	PM
Aug. 19	Tampa Bay	7:30	PM
Aug. 26	at N.Y. Giants	6:00	PM

#### REGULAR SEASON

KLUULF	AN SLASON	
Sept. 11	Buffalo (Mon)	8:15 PM
Sept. 17	at Dallas	4:25 PM
Sept. 24	New England	1:00 PM
Oct. 1	Kansas City	8:20 PM
Oct. 8	at Denver	4:25 PM
Oct. 15	Philadelphia	4:25 PM
	BYE	
Oct. 29	at N.Y. Giants	1:00 PM
Nov. 6	L.A. Chargers (Mon)	8:15 PM
Nov. 12	at Las Vegas	8:20 PM
Nov. 19	at Buffalo	
Nov. 24	Miami (Fri)	3:00 PM
Dec. 3	Atlanta	1:00 PM
Dec. 10	Houston	1:00 PM
Dec. 17	at Miami	1:00 PM
Dec. 24	Washington	1:00 PM
Dec. 28	at Cleveland (Thu)	
TBD	at New England	
	s ET; During the Flex S	
Winda	ows the games initially	scheduled

All times E I; During the Flex Scheduling Windows, the games initially scheduled for Sunday Night Football, Monday Night Football, and Thursday Night Football are tentatively scheduled and subject to change.

Stadium: MetLife Stadium

East Rutherford, NJ 07073

Opened: 2010 Capacity: 82,500

Playing Surface: FieldTurf CORE

#### Training Camp:

Atlantic Health Training Center Florham Park, NJ 07932

#### **CLUB OFFICIALS**

Chairman: Robert Wood Johnson Vice Chairman: Christopher W. Johnson President: Hymie Elhai General Manager: Joe Douglas EVP and COO: Brian Friedman

SVP, Communications and Content: Eric Gelfand SVP, Corporate Partnerships: Ian Lasher VP, Human Resources: Courtney Anderson VP, Finance: Elaine Chen

VP, Content Strategy & Marketing: Jessica Ciccone

VP, Business Development + Ventures: Jeff Fernandez

VP, Ticket Sales and Service: Larry Fitzpatrick VP, Ticket Operations: Jeff Hecker Assistant General Manager: Rex Hogan

VP, Legal Affairs: Jill Kelley

VP, Marketing: Tim Kemp VP, Community Relations: Jesse Linder

VP, Community Relations: Jesse Linder
VP, Partner Management and
Sponsorships: Jennifer Linn

VP, Finance & Analytics: John MacCarter VP, Security and Facility Operations: Robert Mastroddi

VP, Events and Game Operations: Brian Mulligan

VP, Information Technology: Tom Murphy VP, Fan Commerce: Chris Pierce

VP, Premium Partnerships: Tim Reinhart VP, Communications: Jared Winley Director, Player Personnel: Chad Alexander Sr. Football Advisor: Phil Savage Sr. Director, Football Administration: David Socie

Director, College Scouting: Jon Carr Director, Pro Personnel: Greg Nejmeh Director, Football Analytics: Brian Shields Director: Personnel Operations: Dan Zbojovsky National Scouts: Jay Mandolesi, Dom Green College Scouts: Andy Davis, Andrew Dollak,

Drew Morris, Chris Nolan, Johnathon Stigall Asst. Director, Pro Personnel: Kevin Murphy Sr. Pro Scout: Evan Ardoin Pro Scouts: Ray Agnew, Dominic Esposito

Pro Scouts: Ray Agnew, Dominic Esposito Personnel Operations Asst.: Ryan Darcey Asst. Director, Football Administration: Nick Sabella

Asst. Director, Personnel Operations: Christina Wedding

Chief of Staff: Steve Scarnecchia
Asst. to the Head Coach: Rob Dadona
Director of High Performance: Dr. Brad DeWeese
Head Strength & Conditioning Coach:

Mike Nicolini
Head Athletic Trainer: David Zuffelato
Director of Sports Science: Dr. Matt Sams
Director of Mental Performance: Dr. Anne Shadle
Asst. Director of High Performance:

Dr. Robert Sausaman
Asst. Strength & Conditioning: Dr. Omar Ahmad,
Forrest Hightower, Thomas Myslinski
Sr. Associate Athletic Trainer: Bobby Daplyn
Associate Athletic Trainer: Ezron Bryson
Asst. Athletic Trainer: Julia Ford
Coordinator of Rehab: Greg Rosequist
Team Dietician: Nicolette Mense
Director, Football Operations: Aaron Degerness
Director, Equipment: Gus Granneman
Director, Fleld and Grounds: Blake Hoerr
Director, Player Development: David Szott
Director, Video: Ryan O'Heir

#### COACHING HISTORY

New York Titans 1960-62 (433-550-8)

Records include postseason games								
1960-61	Sammy Baugh	14-14-0						
1962	Clyde (Bulldog) Turner	5-9-0						
1963-73	Weeb Ewbank	73-78-6						
1974-75	Charley Winner*	9-14-0						
1975	Ken Shipp	1-4-0						
1976	Lou Holtz**	3-10-0						
1976	Mike Holovak	0-1-0						
1977-82	Walt Michaels	41-49-1						
1983-89	Joe Walton	54-59-1						
1990-93	Bruce Coslet	26-39-0						
1994	Pete Carroll	6-10-0						
1995-96	Rich Kotite	4-28-0						
1997-99	Bill Parcells	30-20-0						
2000	Al Groh	9-7-0						
2001-05	Herman Edwards	41-44-0						
2006-08	Eric Mangini							
2009-14	Rex Ryan	50-52-0						
2015-18	Todd Bowles							
2019-20	Adam Gase	9-23-0						
2021-	Robert Saleh	11-23-0						
*Released aft	*Released after nine games in 1975							

# \*\*Resigned after 13 games in 1976 PAID ATTENDANCE, 2022

628,773 (2002)

Home 587,090 Away 612,217 Total 1,199,307 Single-game home record, 79,979 (11/6/22) Single-season home record.

# 2023 DRAFT CHOICES

Rd	Name	Pos	College
1	Will McDonald	DE	Iowa State
2	Joe Tippmann	С	Wisconsin
4	Carter Warren	Τ	Pittsburgh
5	Israel Abanikanda	RB	Pittsburgh
6	Zaire Barnes	LBV	Vestern Michigan
6	Jarrick Bernard-Converse	DB	LSU
7	Zack Kuntz	TE	Old Dominion





# **NEW YORK JETS**

#### **2022 TEAM RECORD**

REGULA	R SEASON (7-10)	
Date	Opponent	Result
Sept. 11	BALTIMORE	L 9-24
Sept. 18	at Cleveland	W 31-30
Sept. 25	CINCINNATI	L 12-27
Oct. 2	at Pittsburgh	W 24-20
Oct. 9	MIAMI	W 40-17
Oct. 16	at Green Bay	W 27-10
Oct. 23	at Denver	W 16-9
Oct. 30	NEW ENGLAND	L 17-22
Nov. 6	BUFFALO	W 20-17
Nov. 20	at New England	L 3-10
Nov. 27	CHICAGO	W 31-10
Dec. 4	at Minnesota	L 22-27
Dec. 11	at Buffalo	L 12-20
Dec. 18	DETROIT	L 17-20
Dec. 22	JACKSONVILLE	L 3-19
Jan. 1	at Seattle	L 6-23
Jan. 8	at Miami	L 6-11

#### SCORE BY PERIODS

 Team
 43
 93
 51
 109
 0
 296

 Opponents
 66
 113
 76
 61
 0
 316

#### 2022 TEAM STATISTICS

ZUZZ TEANI STAT	131163	
	Team	Opp.
Total First Downs	294	310
Rushing	79	117
Passing	191	166
Penalty	24	27
3rd Down: Made/Att	83/240	93/244
3rd Down Pct.	34.6	38.1
4th Down: Made/Att	11/28	11/26
4th Down Pct.	39.3	42.3
Possession Avg.	28:44	31:16
Total Net Yards	5409	5288
Avg. Per Game	318.2	311.1
Total Plays	1074	1093
Avg. Per Play	5.0	4.8
Net Yards Rushing	1686	2068
Avg. Per Game	99.2	121.6
Total Rushes	405	492
Net Yards Passing	3723	3220
Avg. Per Game	219.0	189.4
Sacked/Yards Lost	42/317	45/306
Gross Yards	4040	3526
Att./Completions	627/357	556/347
Completion Pct.	56.9	62.4
Had Intercepted	14	12
Punts/Average	83/46.9	77/44.5
Net Punting Avg.	83/40.6	77/39.8
Penalties/Yards	91/866	90/707
Fumbles/Ball Lost	21/9	19/4
Touchdowns	29	31
Rushing	13	14
Passing	15	15
Returns	1	2

#### **2022 INDIVIDUAL STATISTICS**

PASSING	Att	Cmp	Yds	Cmp%	Yds/Att	TD	TD%	Int	Int%	LG	Sk/Lost	Rtng
Z.Wilson	242	132	1688	54.5	6.98	6	2.5	7	2.9	79	23/175	72.8
Flacco	191	110	1051	57.6	5.50	5	2.6	3	1.6	66t	10/66	75.2
M.White	175	103	1192	58.9	6.81	3	1.7	4	2.3	60	9/76	75.7
Streveler	15	10	90	66.7	6.00	0	0.0	0	0.0	30	0/0	82.6
Mann	2	1	17	50.0	8.50	0	0.0	0	0.0	17	0/0	79.2
Berrios	1	1	2	100.0	2.00	1	100.0	0	0.0	2t	0/0	118.8
G.Wilson	1	0	0	0.0	0.00	0	0.0	0	0.0		0/0	39.6
Team	627	357	4040	56.9	6.44	15	2.4	14	2.2	79	42/317	75.0
Opponents	556	347	3526	62.4	6.34	15	2.7	12	2.2	56t	45/306	80.5

_	ppomonic	•	000			002				ì
•	OODINO		TD			DAT		۰.	D.	
_	CORING	Tot				PAT		Saf		
	uerlein	0	0	0	0	28/29	30/37	0	118	
В	re.Hall	5	4	1	0			0	30	
G	.Wilson	4	0	4	0			0	24	
M	lichael Cart	er 3	3	0	0			0	18	
С	onklin	3	0	3	0			0	18	
В	errios	2	2	0	0			0	12	
С	.Davis	2	0	2	0			0	12	
U	zomah	2	0	2	0			0	12	
Z	.Wilson	2	1	1	0			0	12	
T.	Johnson	1	1	0	0			0	6	
Κ	night	1	1	0	0			0	6	
M	loore	1	0	1	0			0	6	
Ρ	arks	1	0	0	1			0	6	
R	obinson	1	0	1	0			0	6	
N	I.White	1	1	0	0			0	6	
J.	Johnson	0	0	0	0			1	2	
Te	eam	29	13	15	1	28/29	30/37	2	296	
0	pponents	31	14	15	2	29/31	33/43	1	316	
2	-Pt Conv:	Tear	n 0-	0. 0	ррс	nents	0-0.			

RUSHING	No.	Yds	Avg	LG	TE
Bre.Hall	80	463	5.8	62t	4
Michael Carter	114	402	3.5	25	3
Knight	85	300	3.5	48	1
T.Johnson	30	160	5.3	32t	1
Z.Wilson	28	102	3.6	18	1
Berrios	9	91	10.1	25	2
Robinson	29	85	2.9	16	(
Streveler	9	54	6.0	14	(
M.White	6	9	1.5	4	1
Flacco	3	6	2.0	7	(
Moore	5	5	1.0	10	(
G.Wilson	4	4	1.0	7	(
Conklin	2	3	1.5	2	(
A.Davis	1	2	2.0	2	(
Team	405	1686	4.2	62t	13
Opponents	492	2068	4.2	60	14
RECEIVING	No.	Yds	Avg	LG	TD
G.Wilson	83	1103	13.3	60	4
Conklin	58	552	9.5	30	3
Michael Carter	41	288	7.0	37	(
Moore	37	446	12.1	42	
C. Davis	32	536	16.8	66t	- 2

Michael Carter	41	288	7.0	37	0
Moore	37	446	12.1	42	1
C.Davis	32	536	16.8	66t	2
Uzomah	21	232	11.0	40t	2
Bre.Hall	19	218	11.5	79	1
Berrios	18	145	8.1	25	0
Knight	13	100	7.7	16	0
T.Johnson	12	88	7.3	16	0
Mims	11	186	16.9	63	0
J.Smith	8	134	16.8	50	0
Robinson	2	5	2.5	7t	1
Ruckert	1	8	8.0	8	0
Z.Wilson	1	2	2.0	2t	1
Flacco	0	-3		-3	0
Team	357	4040	11.3	79	15
0 1	0.47	2527	100	E/1	4.5

Opponents

)4	15	2.1	12	2.2	301	43/30	U	00.5
IN	ITERC	EPTIC	ONS	No.	Yds	Avg	LG	TD
J	oyner			3	31	10.3	27	0
G	ardner	ſ		2	19	9.5	16	0
W	/hitehe	ead		2		2.5	5	0
C	arter			2	. (	0.0	0	0
Α	.Davis			1	14	14.0	14	0
N	losley			1	(	0.0	0	0
R	eed			1	(	0.0	0	0
Te	eam			12	69	5.8	27	0
0	ppone	ents		14	302	21.6	41	0

PUNTING	No.	Yds	Avg	Net	ΤВ	In20	LG	В
Mann	83	3889	46.9	40.6	8	27	72	0
Team	83	3889	46.9	40.6	8	27	72	0
Opponents	77	3428	44.5	39.8	6	30	67	2

PUNT RETURNS	SRet	FC	Yds	Avg	LG	TD
Berrios	21	28	240	11.4	22	0
Team	21	28	240	11.4	22	0
Opponents	32	16	363	11.3	84t	2

KICKOFF RETUR	NSNo.	Yds	Avg	LG	TD
Berrios	26	600	23.1	42	0
T.Johnson	3	39	13.0	19	0
Knight	1	18	18.0	18	0
Moore	1	9	9.0	9	0
Team	31	666	21.5	42	0
Opponents	12	251	20.9	44	0

FIELD GOALS	1-19	20-29	30-39	40-49	50+
Zuerlein	0/0	5/5	10/10	9/11	6/11
Team	0/0	5/5	10/10	9/11	6/11
Opponents	0/0	7/7	10/10	10/16	6/10

27.01.0	No.
Quinn.Williams	2.0
Lawson	
Franklin-Myers	
Huff	.3.5
Rankins	
Quinc.Williams	.3.0
Clemons	.2.5
J.Johnson	.2.5
Martin	
Shepherd	
Mosley	.1.0
(Team)	.1.0
Alexander	
Sherwood	.0.5
Thomas	.0.5
Team	5.0
Opponents4	12.0



347 3526 10.2 56t 15



#### 2023 COACHING STAFF

Robert Saleh, Head Coach

Pro career: Robert Saleh was named the head coach of the New York Jets by Vice Chairman Christopher Johnson on Jan. 19, 2021. Now in his 19th season coaching in the NFL, and third with the Jets, Saleh spent four seasons as the defensive coordinator with San Francisco (2017-20), previously coaching in the NFL with the Houston Texans (2005-10), Seattle Seahawks (2011-13) and Jacksonville Jaguars (2014-16). In his second season as Head Coach, Saleh oversaw the fourthranked defense in the league after being ranked last in the same category in 2021. Since 2000, the Jets are one of just five teams to finish in the top five in total defense one season after ranking last in the league. After overseeing the youngest roster in the NFL (averaging 25.13 years on Kickoff Weekend) in 2021, Saleh's leadership and coaching proved critical as the defense improved in all major categories year-over-year, registering 45 sacks in 2022, tied for the fourth-most in franchise history and seventhmost in the league, limiting opposing quarterbacks to an 80.5 passer rating, the second-lowest in the league, and not allowing a single 300-yard passer, the only team in the NFL to do so. The team had its longest win streak of Saleh's tenure in 2022 (four straight, Weeks 4-7), translating to meaningful football games down the stretch. The team success also translated to individual accolades. The Jets' first selection in the 2022 NFI Draft, CB Sauce Gardner, was named a first-team All-Pro by the Associated Press and won Defensive Rookie of the Year, on top of being one of only two rookies in the league to be selected to the Pro Bowl. The team's second selection in the first round, WR Garrett Wilson, was named Offensive Rookie of the Year and a Pro Bowl alternate after leading all rookies in receptions (83) and receiving yards (1,103), the most by a Jets rookie in franchise history. The achievements marked the third time in NFL history that a team won both Offensive and Defensive Rookie of the Year, joining the Detroit Lions (1967) and New Orleans Saints (2017). DL Quinnen Williams was also named a first-team All-Pro by the Associated Press, and Williams, LB C.J. Mosley, and CB Justin Hardee were selected to the Pro Bowl, marking the highest number of Jets Pro Bowlers since 2015. Career record: 11-23-0.

Background: A tight end at Northern Michigan (1997-2000). No pro playing experience. Saleh coached collegiately at Michigan State (2002-03), Central Michigan (2004) and Georgia (2005).

Personal: Born Jan. 31, 1979, in Dearborn, Mich.

#### ASSISTANT COACHES

Zach Azzanni, wide receivers; born Aug. 10, 1976; Ultica, Mich. Wide receiver Central Michigan 1994-98. No pro playing experience. College coach: Valparaiso 1999-00, Bowling Green 2001-06, Central Michigan 2007-09, Florida 2010, Kentucky. Wisconsin 2012, Tennessee 2013-16. Pro coach: Chicago Bears 2017, Denver Broncos 2018-22. Joined Jets in 2023.

Pat Bastien, defensive assistant; born June 5, 1991; Naples, Fla. Linebacker Alabama-Birmingham 2009-13. No pro playing experience. College coach: Central Florida 2014-15, Georgia Southern 2016-17, Southern 2018, Georgia 2018-19, Marshall 2020, Western Kentucky 2021, Toledo 2022. Pro coach: Joined Jets in 2022.

Brant Boyer, special teams coordinator; born June 27, 1971; Henefer, Utah. Linebacker Arizona 1992-93. Pro linebacker Miami Dolphins 1994, Jacksonville Jaguars 1995-2000, Cleveland Browns 2001-03. No college coaching experience. Pro coach: Indianapolis Colts 2012-15. Joined Jets in 2016

Mack Brown, offensive assistant; born Sept. 15, 1986; Overland Park, Kan. Quarterback Colorado 2005 and Baker 2006-09. No pro playing experience. College coach: William Jewell 2010, Missouri 2012-14, Missouri State 2015-18. Pro coach: Joined Jets in 2019.

Rob Calabrese, quarterbacks; born March 5, 1990. Quarterback Central Florida 2008-12. No pro playing experience. College coach: Central Florida 2013-15, Wagner 2016-18. Pro coach: Denver Broncos 2018-20. Joined Jets in 2021.

Keith Carter, offensive line/run game coordinator; born July 2, 1982; Downington, Pa. Tight end UCLA 2001-04. No pro playing experience. College coach: Wagner 2006, Redlands 2007-08, San Diego 2009-11, San Jose State 2014. Pro coach: Seattle Seahawks 2012-13, Allanta Falcons 2015-17, Tennessee Titans 2018-22. Joined Jets in 2023.

Todd Downing, passing game coordinator; born July 22, 1980; Eden Prairie, Minn. Attended Minnesola. No college or pro playing experience. No college coaching experience. Pro coach: Minnesota Vikings 2001-02, 2005 and 2018, St. Louis Rams 2006-08, Detroit Lions 2009-13, Buffalo Bills 2014, Oakland Raiders 2015-17, Tennessee Titans 2019-22. Joined Jets in 2023.

Taylor Embree, running backs; born Oct. 3, 1988; Denver, Colo. Wide receiver UCLA 2008-11. No pro playing experience. College coach: Nevada-Las Vegas 2012, UCLA 2013-14, Colorado 2020. Pro coach: Kansas City Chiefs 2016, San Francisco 49ers 2017-19. Joined Jets in 2021.

Michael Ghobrial, special teams assistant; born Feb. 9, 1988; Torrance, Calif. Defensive end UCLA 2006-07. No pro playing experience. College coach: UCLA 2009-13, Colorado Mesa 2015, Tarleton State 2016-17, Hawaii 2018-19, Washington State 2020. Pro coach: Joined Jets in

Nathaniel Hackett, offensive coordinator; born Dec. 19, 1979; Fullerton, Calf. Linebacker/long snapper UC Davis 1999-2002. No pro playing experience. College coach: UC Davis 2003, Stanford 2003-05, Syracuse 2010-12. Pro coach: Tampa Bay Buccaneers 2006-07, Buffalo Bills 2008-09 and 2013-14, Jacksonville Jaguars 2015-18, Green Bay Packers 2019-21, Denver Broncos (head coach) 2022. Joined Jets in 2023.

Ricky Manning Jr., nickelbacks; born Nov. 18, 1980; Fresno, Calif. Cornerback UCLA 2000-02. Pro cornerback Carolina Panthers 2003-05, Chicago Bears 2006-07, St. Louis Rams 2008, Florida Tuskers/Virginia Destroyers (UFL) 2009-11. College coach: Fresno City CC 2013-14, Fresno State 2015. Pro coach: Seattle Seahawks 2016-17. Joined Jets in 2021.

Marquand Manuel, defensive backs/safeties; born July 11, 1979; Miami, Fla. Defensive back Florida 1998-2001. Pro defensive back Cincinnati Bengals 2002-03, Seattle Seahawks 2004-05, Green Bay Packers 2006, Carolina Panthers 2007, Denver Broncos 2008, Detroit Lions 2009. No college coaching experience. Pro coach: Seattle Seahawks 2012-14, Atlanta Falcons 2015-18, Philadelphia Eagles 2020. Joined Jets in 2021.

Ron Middleton, tight ends; born July 17, 1965; Atmore, Ala. Tight end Auburn 1982-85. Pro tight end Atlanta Falcons 1986-87, Washington Redskins 1988 and 1990-93, Cleveland Browns 1989, Los Angeles Rams 1994, San Diego Chargers 1995. College coach: Troy 1997-98, Mississippi 1999-2003, Alabama 2007, Duke 2008-12. Pro coach: Tampa Bay Buccaneers 2004-06, Jacksonville Jaquars 2013-20. Joined Jets in 2021.

**Tony Oden**, senior defensive assistant/corner-backs; born June 30, 1973; Cleveland Heights,



# **NEW YORK JETS**

Ohio. Linebacker Baldwin-Wallace 1992-95. No pro playing experience. College coach: Millersville 1996, Boston College 1997, Army 1998-99, East Carolina 2000-02, Eastern Michigan 2003. Pro coach: Houston Texans 2004-05, New Orleans Saints 2006-11, Jacksonville Jaguars 2012, Tampa Bay Buccaneers 2013, Detroit Lions 2014-17, Miami Dolphins 2018-19, San Francisco 49ers 2020. Joined Jets in 2021.

Mike Rutenberg, linebackers; born Oct. 29, 1981; Washington, D.C. Attended Cornell, No college or pro playing experience. College coach: UCLA 2006-08, New Mexico State 2009-12. Pro coach: Washington Redskins 2003-05, Jacksonville Jaguars 2013-19, San Francisco 49ers 2020. Joined Jets in 2021.

Dan Shamash, situational football/game management; born Dec. 20, 1985; New York, N.Y. Linebacker Carnegie-Mellon 2004-07. No pro playing experience. College coach: Columbia 2008. Pro coach: New York Jets 2008, Cleveland Browns 2009-10, Tampa Bay Buccaneers 2012-13, Jacksonville Jaguars 2014-16, San Diego/Los Angeles Chargers 2017-21. Rejoined Jets in 2022.

Junior Taylor, offensive assistant - fellowship; born March 8, 1982, Wide receiver UCLA 2002-06, No. pro playing experience. College coach: Wagner

2018, Northern Arizona 2019-22. Pro coach: Tennessee Titans 2020. Joined Jets in 2023.

Jeff Ulbrich, defensive coordinator: born Feb. 17. 1977; San Jose, Calif. Linebacker Hawaii 1998-2000. Pro linebacker San Francisco 49ers 2000-09. No college coaching experience. Pro coach: Seattle Seahawks 2010-11, Atlanta Falcons 2015-20. Joined Jets in 2021.

Billy VandeMerkt, offensive assistant; born April 14, 1991; Chicago, III. Quarterback St. Joseph's College 2010-13. No pro playing experience. College coach: St. Joseph's College 2014, Southwest Minnesota State 2014, West Florida, 2015-16, Western Michigan 2017-19, Lenoir-Rhyne 2020. Pro coach: Joined Jets in 2021.

John Vieira, instructional designer; born Oct. 30, 1980. Pro coach: Denver Broncos 2022. Joined Jets in 2023.

Leon Washington, special teams assistant; born Aug. 29, 1982; Jacksonville, Fla. Running back Florida State 2002-05. Pro running back/return specialist New York Jets 2006-09, Seattle Seahawks 2010-12. New England Patriots 2013. Tennessee Titans 2013-14. No college coaching experience. Pro coach: Detroit Lions 2019-20. Joined Jets in Aaron Whitecotton, defensive line; born Nov. 25, 1981: Charlotte, N.C. Center South Carolina 2000-01. No pro playing experience. College coach: New Mexico State 2012. Pro coach: Jacksonville Jaquars 2013-16, Buffalo Bills 2017-19, San Francisco 49ers 2020. Joined Jets in 2021.

Ben Wilkerson, assistant offensive line: born Nov. 22, 1982; Port Arthur, Texas. Offensive lineman LSU 2001-04. Pro offensive lineman Cincinnati Bengals 2006, Atlanta Falcons 2007-08. College coach: LSU 2011, Grambling State 2012-13. Pro coach: Chicago Bears 2015-17, New York Giants 2018-21. Joined Jets 2022.

Nathaniel Willingham, defensive assistant; born July 9, 1990. Attended Menlo College. No college or pro playing experience. College coach: Menlo College 2014, Stanford 2015-18. Pro coach: Denver Broncos 2019-21. Joined Jets in 2022.

Shaq Wilson, assistant defensive line: born May 5. 1990; Lakeland, Fla. Linebacker South Carolina 2008-09 and 2011-12. No pro playing experience. College coach: South Carolina 2013-17 and 2021-22, Tennessee 2018-20. Pro coach: Tampa Bay Buccaneers 2017. Joined Jets in 2023.

#### **RECORD HOLDERS**

INDIVIDUAL RECORDS—CAREER

Rushing (Yds.)	Curtis Martin, 1998-2005
Passing (Yds.)	Joe Namath, 1965-76
Passing (TDs)	Joe Namath, 1965-76170
Receiving (No.)	Don Maynard, 1960-72 627
Receiving (Yds.)	Don Maynard, 1960-72
Interceptions	Bill Baird, 1963-69
Punting (Avg.)	Lachlan Edwards, 2016-19
Punt Return (Avg.)	Dick Christy, 1961-63 16.2
Kickoff Return (Avg.)	Joe McKnight, 2010-12
Field Goals	Pat Leahy, 1974-91
Touchdowns (Tot.)	Don Maynard, 1960-72
Points	Pat Leahy, 1974-91
*Sacks	Mark Gastineau, 1979-88

#### INDIVIDUAL RECORDS—SINGLE SEASON

INDIVIDUAL RECORD	5 SINGLE SEASON
Rushing (Yds.)	Curtis Martin, 2004
Passing (Yds.)	Joe Namath, 1967
Passing (TDs)	Ryan Fitzpatrick, 2015
Receiving (No.)	Brandon Marshall, 2015
Receiving (Yds.)	Brandon Marshall, 2015 1,502
Interceptions	Dainard Paulson, 196412
Punting (Avg.)	Braden Mann, 2022
Punt Return (Avg.)	Dick Christy, 1961
Kickoff Return (Avg.)	Joe McKnight, 2011
Field Goals	Jim Turner, 1968
Touchdowns (Tot.)	Thomas Jones, 2008
Points	Jim Turner, 1968
*Sacks	Mark Gastineau, 1984

#### INDIVIDUAL RECORDS—SINGLE GAME

RDS—SINGLE GAME
Isaiah Crowell, 10-7-18
Joe Namath, 9-24-72
Joe Namath, 9-24-72
Brett Favre, 9-28-08
Clark Gaines, 9-21-80
Don Maynard, 11-17-68
Many times
Last time by Ty Law, 1-1-06
Jason Myers, 10-14-18
Wesley Walker, 9-21-86
Wesley Walker, 9-21-86
Jason Myers, 10-14-18
Mark Gastineau, 11-6-83, 9-2-84 4.0
John Abraham, 11-4-01

\*Sacks became an official statistic in 1982





2023	VETERAN	ROSTER

202	23 VETERAN RO	OSTE	R							
NI-	Name	D		184	District.	NFL	0-11	Ht	11 A	'22 Games/
No.		Pos.			Birthdate		College	Hometown	How Acq.	Starts
22	Adams, Tony		5-11	203	01/24/99	2	Illinois	Belleville, III.	FA-22	12/1
48	Bawden, Nick		6-2	245	06/22/96	6	San Diego State	Las Gatos, Calif.	FA-21	0* 0*
77	Becton, Mekhi		6-7 6-4	363 234	04/18/99	4 5	Louisville	Highland Springs, Va. Hartford, Conn.	FA-23	1/0*
76	Boyle, Tim Brown, Duane		6-4	315	06/03/94 08/30/85	16	Eastern Kentucky Virginia Tech	Richmond, Va.	FA-23 FA-22	12/12
32	Carter, Michael		5-8	201	05/07/99	3	North Carolina	Navarre, Fla.	D4-21	16/10
30	Carter II, Michael			184	03/07/77	3	Duke	Douglasville, Ga.	D5b-21	17/6
1	- Clark, Chuck		6-0	209	04/19/95	8	Virginia Tech	Suffolk, Va.	T(Bal)-23	17/17*
72	Clemons, Micheal		6-5	263	08/21/97	2	Texas A&M	Garland, Texas	D4b-22	16/0
18	Cobb, Randall		5-10	192	08/22/90	13	Kentucky	Maryville, Tenn.	FA-23	13/3*
65	Colon, Trystan		6-3	320	03/23/98	3	Missouri	Webb City, Mo.	FA-23	6/1*
83	Conklin, Tyler		6-3	248	07/30/95	6	Central Michigan	Chesterfield, Mich.	UFA(Min)-22	17/16
21	Davis, Ashtyn	S	6-1	202	10/10/96	4	California	Santa Cruz, Calif.	D3a-20	14/0
84	Davis, Corey	WR	6-3	209	01/11/95	7	Western Michigan	Wheaton, III.	UFA(Ten)-21	13/10
26	Echols, Brandin	CB	5-10	179	10/16/97	3	Kentucky	Southaven, Miss.	D6b-21	13/0
91	Franklin-Myers, John	DL	6-4	288	09/26/96	6	Stephen F. Austin	Greenville, Texas	W(LAR)-19	17/17
1	Gardner, Sauce		6-3	190	08/31/00	2	Cincinnati	Detroit, Mich.	D1a-22	17/17
40	Guidry, Javelin		5-9	191	08/06/98	2	Utah	Murrieta, Calif.	W(Atl)-23	4/0*
20	Hall, Breece		5-11	217	05/31/01	2	Iowa State	Wichita, Kan.	D2-22	7/2
37	Hall, Bryce		6-1	202	11/05/97	4	Virginia	Harrisburg, Pa.	D5-20	5/0
34	Hardee, Justin		6-1	200	02/07/94	7	Illinois	Cleveland, Ohio	UFA(NO)-21	17/0
6	Hardman Jr., Mecole		5-10	187 246	03/12/98	5	Georgia	Bowman, Ga.	FA-23 T(Ind)-17	8/5*
42 47	Hennessy, Thomas Huff, Bryce		6-2 6-3	255	06/11/94 04/17/98	7 4	Duke Memphis	Bardonia, N.Y. Mobile, Ala.	FA-20	17/0 14/0
31	James, Craig		5-10	195	04/17/96	5	Southern Illinois	Springfield, III.	FA-22	0
93	Jefferson, Quinton		6-4	291	11/16/90	3	Maryland	Churchill, Pa.	FA-23	17/3*
52	Johnson, Jermaine	EDGE		254	01/07/99	2	Florida State	Eden Prairie, Minn.	D1c-22	14/0
27	Knight, Zonovan		5-11	209	04/11/01	2	North Carolina State	Bailey, N.C.	FA-22	7/4
58	Lawson, Carl		6-2	265	06/29/95	7	Auburn	Alpharetta, Ga.	UFA(Cin)-21	17/17
10	Lazard, Allen	WR	6-5	227	12/11/95	5	Iowa State	Des Moines, Iowa	FA-23	15/15*
97	Mack, Isaiah	DL	6-1	299	03/19/96	2	Chattanooga	Tunnel Hill, Ga.	W(Sea)-23	2/0*
60	McGovern, Connor	С	6-4	306	04/27/93	8	Missouri	Fargo, N.D.	UFA(Den)-20	17/17
11	Mims, Denzel	WR	6-3	207	10/10/97	4	Baylor	Daingerfield, Texas	D2-20	9/4
61	Mitchell, Max		6-6	307	10/12/99	2	Louisiana	Monroe, La.	D4a-22	6/5
33	Moreland, Jimmy		5-11	182	08/26/95	4	James Madison	Belle Glade, Fla.	FA-22	0
5	Morstead, Thomas		6-4	235	03/08/86	14	Southern Methodist	Houston, Texas	FA-23	17/0*
57	Mosley, C.J.		6-2	231	06/19/92	9	Alabama	Mobile, Ala.	UFA(Bal)-19	17/17
45 62	Nasirildeen, Hamsah		6-3 6-5	215 307	01/23/99 02/02/94	3	Florida State Texas A&M	Concord, N.C.	D6a-21 FA-22	7/0 0*
39	Pankey, Adam Parks, Will		6-0	200	07/29/94	8	Arizona	Hamilton, Ohio Philadelphia, Pa.	W(Mia)-21	14/3
4	Reed, D.J.		5-9	193	11/11/96	6	Kansas State	Bakersfield, Calif.	UFA(Sea)-22	17/17
	- Rodgers, Aaron		6-2	225	12/02/83	19	California	Chico, Calif.	T(GB)-23	17/17*
89	Ruckert, Jeremy		6-5	250	08/11/00	2	Ohio State	Lindenhurst, N.Y.	D3-22	9/0
71	Schweitzer, Wes		6-4	300	09/11/93	8	San Jose State	Scottsdale, Ariz.	FA-23	7/6*
68	Senat, Greg	OL	6-6	305	09/08/94	4	Wagner	Elmont, N.Y.	W(Ind)-21	0
44	Sherwood, Jamien	LB	6-2	216	01/12/00	3	Auburn	Jensen Beach, Fla.	D5a-21	17/0
79	Smart, Tanzel	DL	6-1	295	11/06/94	4	Tulane	Baton Rouge, La.	FA-20	2/0
69	Smith, Eric		6-4	308	09/02/95	4	Virginia	Decatur, Ga.	FA-22	0
14	Spencer, Diontae		5-8	170	03/19/92	5	McNeese State	New Iberia, La.	FA-22	0
15	Streveler, Chris		6-1	216	01/06/95	3	South Dakota	Crystal Lake, III.	FA-22	2/1
55	Surratt, Chazz		6-2	233	02/16/97	2	North Carolina	Denver, N.C.	FA-22	1/0
86	Taylor, Malik	WR		220	12/21/95	2	Ferris State	Flint, Mich.	FA-22	17/0
94	Thomas, Solomon		6-3	295	08/26/95	7	Stanford	Coppell, Texas	FA-23	17/0
78 54	Tomlinson, Laken		6-3	315 310	02/09/92	9 10	Duke North Dakota State	Chicago, III. Shoreview, Minn.	UFA(SF)-22	17/17
87	Turner, Billy Uzomah, C.J.		6-5 6-6	260	10/17/91 01/14/93	9	Auburn	Suwanee, Ga.	FA-23 UFA(Cin)-22	8/7* 15/13
75	Vera-Tucker, Alijah		6-5	308	06/17/99	3	Southern California	Oakland, Calif.	D1b-21	7/7
3	Whitehead, Jordan		5-10		03/18/97	6	Pittsburgh	Aliquippa, Pa.	UFA(TB)-22	17/17
56	Williams, Quincy		5-11	230	08/28/96	5	Murray State	Birmingham, Ala.	FA-23	15/15
95	Williams, Quinnen		6-3	303	12/20/97	5	Alabama	Birmingham, Ala.	D1-19	16/16
17	Wilson, Garrett		6-0	183	07/22/00	2	Ohio State	Austin, Texas	D1b-22	17/13
2	Wilson, Zach		6-2	214	08/03/99	3	Brigham Young	Draper, Utah	D1a-21	9/9
96	Woods, Al		6-3	330	03/25/87	14	LSÜ	Jennings, La.	FA-23	14/14*
88	Yeboah, Kenny		6-4	250	10/30/98	3	Mississippi	Allentown, Pa.	FA-21	9/0
9	Zuerlein, Greg	K	6-0	195	12/27/87	12	Missouri Western	Lincoln, Neb.	FA-23	17/0
1										







# **NEW YORK JETS**

- \* Bawden missed '22 season because of injury; Becton missed '22 season because of injury; Boyle played one game with Chicago; Clark played 17 games with Baltimore; Guidry played four games with Las Vegas; Hardman played eight games with Kansas City; Jefferson played 17 games with Seattle; Lazard played 15 games with Green Bay; Mack played two games with Baltimore; Morstead played 17 games with Miami; Pankey last active with Miami in '21; Rodgers played 17 games with Green Bay; Schweitzer played seven games with Washington; Turner played eight games with Denver; Woods played 14 games with Seattle.
- t Jets traded for Clark (BAL) and Rodgers (GB).

Players lost through unrestricted free agency (five): OL Dan Feeney (MIA, 17 games in '22); OL Nate Herbig (PIT, 11); DL Sheldon Rankins (HOU, 15); DL Nathan Shepherd (NO, 17); OB Mike White (MIA, four).

Also played for Jets in '22—LB Kwon Alexander (17 games), WR Braxton Berrios (17), TE Lawrence Cager (one), DL Vinny Curry (11), OL Laurent Duvernay-Tardif (five), T George Fant (eight), QB Joe Flacco (five), LB Marcell Harris (11), OL Grant Hermanns (two), S Lamarcus Joyner (14), P Braden Mann (17), DL Jonathan Marshall (one), DL Jacob Martin (eight), OL Conor McDermott (seven), WR Elijah Moore (16), OL Mike Remmers (8), RB James Robinson (4), WR Jeff Smith (16).

#### **FIRST-YEAR ROSTER**

ı	I IKSI-I LAK KOS	ILK						
l	Name	Pos.	Ht.	Wt.	Birthdate	College	Hometown	How Acq.
l	Abanikanda, Israel	RB	5-10	216	10/05/02	Pittsburgh	East Flatbush, N.Y.	D5
l	Alexandre, Deslin	DL	6-4	275	06/11/98	Pittsburgh	Ft. Lauderdale, Fla.	FA
l	Barnes, Zaire	LB	6-1	227	09/03/99	Western Michigan	Mundelein, III.	D6a
l	Bernard-Converse, Jarrick	S	6-1	205	04/29/00	LSU	Shreveport, La.	D6b
l	Brownlee, Jason	WR	6-3	202	01/30/99	Southern Mississippi	West Point, Miss.	FA
l	Charles, Irvin (1)	WR	6-4	219	04/13/97	Indiana (Pa.)	Sicklerville, N.J.	FA-22
l	Cherelus, Claude	LB	6-2	230	02/09/99	Alcorn State	Golden Gate, Fla.	FA
l	Dean, Trey	S	6-3	207	02/29/00	Florida	Tampa, Fla.	FA
l	Dye, Travis	RB	5-10	200	08/24/99	Southern California	Norco, Calif.	FA
l	Gathings, Izaiah	TE	6-4	222	09/18/00	Middle Tennessee State	Statesville, N.C.	FA
l	Glaser, Chris (1)	OL	6-4	306	10/01/99	Virginia	Solon, Ohio	FA-22
l	Gipson, Xavier	WR	5-9	170	03/08/01	Stephen F. Austin	Dallas, Texas	FA
l	Hall, Maalik	LB	6-2	235	02/04/99	Southeast Oklahoma	Athens, Texas	FA
l	Jenkins, EJ	TE	6-7	243	11/03/98	Georgia Tech	Fredricksburg, Va.	FA
l	Johnson, Caleb	LB	6-1	235	07/14/98	Miami (Fla.)	Murrieta, Calif.	FA
l	Kapp, Jerome	WR	6-3	210	04/07/99	Kutztown	Boyertown, Pa.	FA
l	Kuntz, Zack	TE	6-8	251	06/06/99	Old Dominion	Camp Hill, Pa.	D7
l	Laing, Brent	OL	6-4	294	06/03/99	Minnesota Duluth	Lakeville, Minn.	FA
l	Langford, Derek	CB	6-3	200	08/20/99	Washington State	Richmond, Calif.	FA
l	Luther, TJ	WR	6-1	180	05/13/00	Gardner Webb	Arcadia, Fla.	FA
l	McDonald IV, Will	EDGE	6-4	236	06/04/99	Iowa State	Waukesha, Wis.	D1
l	Spencer, Marquiss (1)	DL	6-4	300	07/16/97	Mississippi State	Greenwood, Miss.	FA-22
l	Tippmann, Joe	С	6-6	320	03/24/01	Wisconsin	Fort Wayne, Ind.	D2
l	Warren, Carter	T	6-5	325	01/19/99	Pittsburgh	Paterson, N.J.	D4
l	Waters, Marquis	S	6-1	215	02/13/99	Texas Tech	Ft. Lauderdale, Fla.	FA

The term <u>NFL Rookle</u> is defined as a player who is in his first season of professional football and has not been on the roster of another professional football team for any regular-season or postseason games. A <u>Rookle</u> is designated by an "R" on NFL rosters. Players who have been active in another professional football league or players who have NFL experience, including either preseason training camp or being on an Active List or Inactive List, or on Reserve/Injured or Reserve/Physically Unable to Perform for fewer than six regular-season games, are termed <u>NFL First-Year Players</u>. An <u>NFL First-Year Player</u> is designated by a "1" on NFL rosters. Thereafter, a player is credited with an additional year of experience for each season in which he accumulates six games on the Active List or Inactive List, or on Reserve/Injured or Reserve/Physically Unable to Perform-







#### PITTSBURGH STEELERS



#### **American Football Conference North Division**

3400 South Water Street Pittsburgh, PA 15203 Telephone: (412) 432-7800

Team Colors: Black and Gold

#### **2023 SCHEDULE**

PRESEA	ASON at Tampa Bay	7:00 PM
	Buffalo	
Aug. 24		
riug. 24	at ruanta	7.30 1 101
	AR SEASON	
Sept. 10	San Francisco	1:00 PM
Sept. 18	Cleveland (Mon)	8:15 PM
Sept. 24	at Las Vegas	8:20 PM
	at Houston	
Oct. 8	Baltimore	1:00 PM
	BYE	
Oct. 22	at L.A. Rams	4:05 PM
Oct. 29	Jacksonville	1:00 PM
Nov. 2	Tennessee (Thu)	8:15 PM
Nov. 12	Green Bay	
Nov. 19	at Cleveland	
Nov. 26	at Cincinnati	
Dec. 3	Arizona	1:00 PM
Dec. 7	New England (Thu).	
TBD	at Indianapolis	
Dec. 23	Cincinnati (Sat)	
Dec. 31	at Seattle	
TBD	at Baltimore	TBD
*All time	s ET; During the Flex	Schedulina
	ows, the games initiall	

for Sunday Night Football, Monday Night Football, and Thursday Night Football are tentatively scheduled and subject to change.

Stadium: Acrisure Stadium 100 Art Rooney Avenue Pittsburgh, PA 15212 Opened: 2001

Capacity: 68,400

Playing Surface: Natural Grass

Training Camp:

Saint Vincent College Latrobe, PA 15650

#### **CLUB OFFICIALS**

President: Arthur J. Rooney II Vice President: Arthur J. Rooney Jr. Executive Vice President for Strategy: David Morehouse

General Manager: Omar Khan Assistant General Manager: Andy Weidl Vice President of Player Personnel:

Dan Rooney Jr.

Vice President of Technology: Scott Phelps Vice President of Finance: Doug Stuver Vice President of Stadium Operations & Management: Jim Sacco

Vice President of Sales & Marketing: Ryan Huzjak

Vice President of Merchandising & Digital Commerce: John Wolfe Senior Director of Communications:

Burt Lauten

Director of Pro Scouting: Sheldon White Director of College Scouting: Dan Colbert Director of Player Scouting:

Mark Sadowski

Director of Football Administration:

Cole Marcoux

Director of Player Development:

Darrel Young Director of Ticketing: Ben Lentz Director of Corporate Partnerships & Activation: A.J. Poole

Director of Content: Reagan Berube Director of Facility Operations: Joe Simon Director of Stadium Event Operations:

Rob Thompson

Director of Club Events & Operations: Cayce Little Pastoor

Director of Guest Experience: Travis Baker Director of Stadium Security: Tim Williams Director of Marketing: Justin Mitchell Director of Community Relations:

Blayre Holmes Director of Ticket Sales & Retention: Kristen Lewandowski

Director of Business Development & Strategy: Dan Rooney

Director of Human Resources: Jenny Shaeffer

Director of Diversity & Inclusion: Matthew Wilson

Director of Suite Sales & Retention:

Will Herring

Director of Business Analytics:

Melanie Harris

Director of Team & Stadium Security: **Bob Jones** 

#### COACHING HISTORY

Pittsburgh Pirates 1933-39 (697-598-22)

Records in	clude postseason games
1933	Forrest (Jap) Douds3-6-2
1934	Luby DiMelio2-10-0
1935-36	Joe Bach10-14-0
1937-39	Johnny (Blood) McNally*6-19-0
1939-40	Walt Kiesling3-13-3
1941	Bert Bell**0-2-0
	Aldo (Buff) Donelli***0-5-0
1941-44	Walt Kiesling****13-20-2
1945	Jim Leonard2-8-0
1946-47	Jock Sutherland13-10-1
1948-51	Johnny Michelosen20-26-2
1952-53	Joe Bach11-13-0
1954-56	Walt Kiesling14-22-0
1957-64	Raymond (Buddy) Parker51-47-6
1965	Mike Nixon2-12-0
1966-68	Bill Austin11-28-3
1969-91	Chuck Noll209-156-1
1992-2006	Bill Cowher161-99-1
2007-	Mike Tomlin171-102-2
*Release	d after three games in 1939

\*\*Resigned after two games in 1941 \*\*\*Released after five games in 1941

\*\*\*\*Co-coach with Earle (Greasy) Neale in

Philadelphia-Pittsburgh merger in 1943 and with Phil Handler in Chicago Cardinals-Pittsburgh merg-

#### PAID ATTENDANCE, 2022

Home 530,244 Away 601,764 Total 1 132 008 Single-game home record, 67,401 (11/13/16) Single-season home record, 597,214 (2021)

#### 2023 DRAFT CHOICES

Rd	Name	Pos	College
1	Broderick Jones	Τ	Georgia
2	Joey Porter	DB	Penn State
2	Keeanu Benton	DT	Wisconsin
3	Darnell Washington	TE	Georgia
4	Nick Herbig	LB	Wisconsin
7	Cory Trice	DB	Purdue
7	Spencer Anderson	Τ	Maryland





#### 2022 TEAM RECORD

REGULA	REGULAR SEASON (9-8)									
Date	Opponent	Result								
Sept. 11	at Cincinnati (OT)	W 23-20								
Sept. 18	NEW ENGLAND	L 14-17								
Sept. 22	at Cleveland	L 17-29								
Oct. 2	N.Y. JETS	L 20-24								
Oct. 9	at Buffalo	L 3-38								
Oct. 16	Tampa Bay	W 20-18								
Oct. 23	at Miami	L 10-16								
Oct. 30	at Philadelphia	L 13-35								
Nov. 13	NEW ORLEANS	W 20-10								
Nov. 20	CINCINNATI	L 30-37								
Nov. 28	at Indianapolis	W 24-17								
Dec. 4	at Atlanta	W 19-16								
Dec. 11	BALTIMORE	L 14-16								
Dec. 18	at Carolina	W 24-16								
Dec. 24	LAS VEGAS	W 13-10								
Jan. 1	at Baltimore	W 16-13								
Jan. 8	CLEVELAND	W 28-14								

#### SCORE BY PERIODS

Team	60	112	42	91	3 —	308
Opponents	76	123	62	85	0 —	346

# 2022 TEAM STATISTICS

ZUZZ ILAW SIAI	131103	
	Team	Opp.
Total First Downs	345	314
Rushing	129	95
Passing	189	196
Penalty	27	23
3rd Down: Made/Att	106/236	85/216
3rd Down Pct.	44.9	39.4
4th Down: Made/Att	11/15	13/21
4th Down Pct.	73.3	61.9
Possession Avg.	31:13	28:47
Total Net Yards	5484	5617
Avg. Per Game	322.6	330.4
Total Plays	1109	1024
Avg. Per Play	4.9	5.5
Net Yards Rushing	2073	1838
Avg. Per Game	121.9	108.1
Total Rushes	500	442
Net Yards Passing	3411	3779
Avg. Per Game	200.6	222.3
Sacked/Yards Lost	38/250	40/287
Gross Yards	3661	4066
Att./Completions	571/364	542/332
Completion Pct.	63.7	61.3
Had Intercepted	14	20
Punts/Average	69/44.5	68/46.3
Net Punting Avg.	69/41.1	68/41.3
Penalties/Yards	94/711	96/717
Fumbles/Ball Lost	16/5	14/3
Touchdowns	29	37
Rushing	16	7
Passing	12	29
Returns	1	1

#### **2022 INDIVIDUAL STATISTICS**

ı													
l	PASSING	Att	Cmp	Yds	Cmp%	Yds/Att	TD	TD%	Int	Int%	LG	Sk/Lost	Rtng
l	Pickett	389	245	2404	63.0	6.18	7	1.8	9	2.3	57	27/182	76.7
l	Trubisky	180	117	1252	65.0	6.96	4	2.2	5	2.8	45	11/68	81.1
l	Claypool	1	1	1	100.0	1.00	1	100.0	0	0.0	1t	0/0	118.8
l	Harris	1	1	4	100.0	4.00	0	0.0	0	0.0	4	0/0	83.3
l	Team	571	364	3661	63.7	6.41	12	2.1	14	2.5	57	38/250	78.7
l	Opponents	542	332	4066	61.3	7.50	29	5.4	20	3.7	98t	40/287	86.8

	TD	TD	TD	TD				
SCORING	Tot	Rul	Rec	Rt	PAT	FG	Saf	Pts
Boswell	0	0	0	0	18/18	20/28	0	78
Harris	10	7	3	0			0	60
Wright	0	0	0	0	7/7	12/14	0	43
Pickens	5	1	4	0			0	32
Pickett	3	3	0	0			0	18
Freiermuth	2	0	2	0			0	12
Trubisky	2	2	0	0			0	12
D.Watt	2	1	1	0			0	12
Sciba	0	0	0	0	1/1	2/2	0	7
Claypool	1	0	1	0			0	6
Fitzpatrick	1	0	0	1			0	6
Co.Heyward	1	0	1	0			0	6
Snell	1	1	0	0			0	6
Warren	1	1	0	0			0	6
D.Johnson	0	0	0	0			0	4
Team	29	16	12	1	26/26	34/44	0	308
Opponents	37	7	29	1	32/34	30/34	0	346
2-Pt Conv: L	D.Ja	hns	on 2	, P.	ickens	. Team	3-3	
Opponents	1-2.							

RUSHING	No.	Yds	Avg	LG	TD
Harris	272	1034	3.8	36	7
Warren	77	379	4.9	31	1
Pickett	55	237	4.3	23	3
Snell	20	90	4.5	16	1
Sims	13	70	5.4	22	0
Claypool	8	55	6.9	15	0
Olszewski	8	39	4.9	18	0
Trubisky	19	38	2.0	9	2
McFarland	6	30	5.0	14	0
Co.Heyward	2	27	13.5	21	0
D.Johnson	7	25	3.6	8	0
Pickens	3	24	8.0	22	1
D.Watt	9	21	2.3	4	1
Allen	1	4	4.0	4	0
Team	500	2073	4.1	36	16
Opponents	442	1838	4.2	44	7

leam	500	20/3	4.1	36	16
Opponents	442	1838	4.2	44	7
RECEIVING	No.	Yds	Avg	LG	TD
D.Johnson	86	882	10.3	37	0
Freiermuth	63	732	11.6	57	2
Pickens	52	801	15.4	42	4
Harris	41	229	5.6	19	3
Claypool	32	311	9.7	26	1
Warren	28	214	7.6	26	0
Gentry	19	132	6.9	32	0
Sims	14	104	7.4	28	0
Co.Heyward	12	151	12.6	45	1
Olszewski	5	53	10.6	31	0
D.Watt	5	11	2.2	5	1
Snell	2	17	8.5	11	0
Boykin	2	11	5.5	11	0
McFarland	2	11	5.5	12	0
White	1	2	2.0	2	0
Team	364	3661	10.1	57	12
Opponents	332	4066	12.2	98t	29

INTERCEPTIONS	No.	Yds	Avg	LG	TD
Fitzpatrick	6	94	15.7	34	1
Wallace	4	6	1.5	3	0
Sutton	3	26	8.7	26	0
Kazee	2	14	7.0	12	0
T.Watt	2	0	0.0	0	0
Maulet	1	12	12.0	12	0
Pierre	1	0	0.0	0	0
Witherspoon	1	0	0.0	0	0
Team	20	152	7.6	34	1
Opponents	14	118	8.4	33	0

PUNTING	No.	Yds	Avg	Net	TΒ	In20	LG	В
Harvin	69	3072	44.5	41.1	5	20	69	0
Team	69	3072	44.5	41.1	5	20	69	0
Opponents	68	3148	46.3	413	9	24	65	0

PUNT						
RETURNS	Ret	FC	Yds	Avg	LG	TD
Sims	19	13	105	5.5	24	0
Olszewski	8	5	55	6.9	20	0
Team	27	18	160	5.9	24	0
Opponents	24	22	137	5.7	16	0

KICKOFF					
RETURNS	No.	Yds	Avg	LG	TD
Sims	17	434	25.5	89	0
Olszewski	3	46	15.3	27	0
Snell	3	30	10.0	15	0
Pierre	1	0	0.0	0	0
Team	24	510	21.3	89	0
Opponents	47	1152	24.5	89	0
FIELD					

LILLD					
GOALS	1-19	20-29	30-39	40-49	50+
Boswell	0/0	4/4	4/5	5/10	7/9
Wright	0/0	1/1	5/6	5/6	1/1
Sciba	0/0	1/1	1/1	0/0	0/0
Team	0/0	6/6	10/12	10/16	8/10
Opponents	0/0	7/8	8/8	7/8	8/10

SACKS No
Highsmith
Ca.Heyward
T.Watt
Te.Edmunds
Maulet
Ogunjobi
C.Davis
Reed
Spillane
Alualu
Wormley
Team
Opponents38.0





#### PITTSBURGH STEELERS

#### 2023 COACHING STAFF

Mike Tomlin, Head Coach

Pro Career: Named the 16th head coach in Steelers history when he replaced Bill Cowher on Jan. 22, 2007. Became the youngest coach (36 years, 323 days) in NFL history to win a Super Bowl when the Steelers defeated the Arizona Cardinals, 27-23, in Super Bowl XLIII on Feb. 1, 2009 (Sean McVay later eclipsed the mark at 36 years, 10 days). Tomlin reached the playoffs four times in his first five seasons and is the only coach in Steelers history to win division titles each of his first two seasons. In his 16 years as head coach of the Steelers. Tomlin has led Pittsburgh to seven AFC North titles, most recently in 2020, and has guided the Steelers to the playoffs 10 times, including two trips to the Super Bowl (XLIII and XLV). He has led Pittsburgh to a 163-93-2 record in the regular season since becoming the team's head coach in 2007 - the thirdbest record in the NFL during that time span. His 163-93-2 regular-season record (.636) is the best start in franchise history. Tomlin secured his 16th straight non-losing season with the Steelers' ninth victory in 2022, a 28-14 win vs. Cleveland in Week 18, a streak dating back to his first season as the team's head coach in 2007. Tomlin is the only head coach in NFL history to begin a head-coaching tenure with at least 15 consecutive non-losing seasons. In 2020, Tomlin's club won its seventh AFC North title. No other head coach has won the AFC North more than four times. In 2008. Tomlin directed the Steelers to a 12-4 record, winning his second-consecutive AFC North title. That season culminated with a Super Bowl triumph, making Tomlin one of only seven coaches in league history to win a Super Bowl within his first two seasons as an NFL head coach. In his first season, Tomlin guided the Steelers to a 10-6 record and their first AFC North title since 2004. Tomlin was the Minnesota Vikings' defensive coordinator in 2006 after spending the previous five seasons (2001-05) as defensive backs coach for the Tampa Bay Buccaneers. Tomlin coached one of the top defensive backfields in the NFL for the Buccaneers, culminating with a winning performance in Super Bowl XXXVII. The secondary recorded four interceptions, returning two for touchdowns, to help Tampa Bay capture the franchise's first Super Bowl title. Tomlin served two seasons as the defensive backs coach at the University of Cincinnati (1999-2000) before going to Tampa Bay. Prior to joining the Cincinnati staff, Tomlin had a short stint on the coaching staff at Tennessee-Martin and then spent two seasons at Arkansas State. Tomlin spent the 1996 season as a graduate assistant at Memphis. Tomlin began his coaching career in 1995 as wide receivers coach at Virginia Military Institute. Career record: 171-102-2.

Background: Was a three-year starter at wide receiver at William & Mary (1990-94) and finished his career with 101 receptions for 2,046 yards and

a school-record 20 touchdown receptions. A firstteam All-Yankee Conference selection in 1994, he established a school record with a 20.2-yards-percatch average. Graduated in 1994 with a degree in spiciology.

Personal: Born in Hampton, Va., on March 15, 1972. He and his wife, Kiya, have two sons, Dino and Mason, and a daughter, Harlyn Quinn.

#### ASSISTANT COACHES

Gerald Alexander, assistant defensive backs; born June 28, 1984; Los Angeles, Calif. Safety Boise State 2003-06. Pro safety Detroit Lions 2007-08, Jacksonville Jaguars 2009-10, Carolina Panthers 2010, Miami Dolphins 2011, New York Jets 2011. College coach: Arkansas State 2013, Washington 2014, Indiana State 2015, Montana State 2016, California 2017-19. Pro coach: Miami Dolphins 2020-21, Joined Steelers in 2022.

Teryl Austin, defensive coordinator; born March 3, 1965; Sharon, Pa. Safety Pittsburgh 1984-87. Pro defensive back Montreal Machine (WLAF) 1991. College coach: Penn State 1991-92, Wake Forest 1993-95, Syracuse 1996-98, Michigan 1999-2002, Florida 2010. Pro coach: Seattle Seahawks 2003-60, Arizona Cardinals 2007-09, Baltimore Ravens 2011-13, Detroit Lions 2014-17, Cincinnati Bengals 2018. Joined Steelers in 2019.

Jason Brooks, defensive quality control; born Jan. 19, 1978; Amherst, Mass. Attended Middle Tennessee State. No college or pro playing experience. College coach: Middle Tennessee State 2006, Norwich 2008, Florida International 2013-16, Colby College 2017-18, Charleston Southern 2019-20. Pro coach: Miami Dolphins 2007, Baltimore Ravens 2009-12 and 2021-22. Joined Steelers in 2023.

Grady Brown, secondary; born June 13, 1977; Birmingham, Ala. Defensive back Alabama A&M 1994-97. No pro playing experience. College coach: Alabama A&M 2000-01, Alabama Statie 2002-07, Texas Southern 2008, LSU 2009, Southern Mississippi 2010-11, South Carolina 2012-15, Birmingham Southern 2016, Alabama State 2017, Louisville 2018, Old Dominion 2019, McNeese State 2020. Pro coach: Joined Steelers in 2021.

Matt Canada, offensive coordinator; born Jan. 19, 1972; New Palestine, Ind. Attended Indiana. No college or pro playing experience. College coach: Butler 1996-97, Northern Illinois 1998-2003, Indiana 2004-10, Northern Illinois 2011, Wisconsin 2012, North Carolina State 2013-15, Pittsburgh 2016, LSU 2017, Maryland 2018. Pro coach: Joined Steelers in 2020.

David Corley, assistant quarterbacks; born April 12, 1980; Salisbury, N.C. Quarterback William & Mary 1999-2002. Pro quarterback Hamilton Tiger-Cats (CFL) 2003, New York Dragons (AFL) 2005, Calgary Stampeders (CFL) 2006. College coach: William & Mary 2008-13, Connecticut 2014-16, Army 2017, Penn State 2018, South Carolina State 2020, Richmond 2021. Pro coach: Houston Texans 2019. Joined Steelers in 2022.

Aaron Curry, inside linebackers; born April 6, 1986; Fayetteville, N.C. Linebacker Wake Forest 2005-08. Pro linebacker Seattle Seahawks 2009-11, Oakland Raiders 2011-12. College coach: Charlotte 2013-16. Pro coach: Seattle Seahawks 2019-22. Joined Steelers in 2023.

Rodain Delus, strength and conditioning assistant; born July 18, 1992: Mare-Rouge, Haiti. Wide receiver Southern Utah 2012-15. No pro playing experience. College coach: South Carolina 2016-17. Pro coach: Detroit Lions 2017. Joined Steelers in 2018.

Karl Dunbar, defensive line; born May 18, 1967; Opelousas, La. Defensive line LSU 1986-89. Pro defensive end New Orleans Saints 1993, Arizona Cardinals 1994-95. College coach: Nicholls State 1998-99, LSU 2000-01 and 2005, Oklahoma State 2002-03, Alabama 2016-17. Pro coach: Chicago Bears 2004, Minnesota Vikings 2006-11, New York Jets 2012-14, Buffalo Bills 2015. Joined Steelers in 2018.

Eddie Faulkner, running backs; born Oct. 20, 1977; Muncie, Ind. Running back Wisconsin 1996-2000. No pro playing experience. College coach: Anderson 2002, Ball State 2003-10, Northern Illinois 2011, Wisconsin 2012, North Carolina State 2013-18. Pro coach: Joined Steelers in 2019.

Garrett Giemont, senior conditioning coordinator; born Aug. 31; Fullerton, Calif. No college or pro playing experience. No college coaching experience. Pro coach: Los Angeles Rams 1970-91, Oakland Raiders 1995-2002, Tampa Bay Buccaneers 2003-06. Joined Steelers in 2007.

Frisman Jackson, wide receivers; born June 12, 1979; Chicago, III. Quarterback Northern Illinois 1997-99, wide receiver Western Illinois 2001. Pro wide receiver Cleveland Browns 2002-05. College coach: Western Illinois 2008-09, Akron 2010-11, Northern Illinois 2012, North Carolina State 2013-14, Temple 2015-16, Baylor 2018-19. Pro coach: Tennessee Titans 2017, Carolina Panthers 2020-21. Joined Steelers in 2022





Denzel Martin, outside linebackers; born Oct. 31, 1990: Ladue, Miss, Linebacker Missouri 2011-14. No pro playing experience. College coach: Missouri 2015. Pro coach: Joined Steelers in 2016.

Pat Meyer, offensive line; born April 5, 1972; Youngstown, Ohio. Offensive lineman Colorado State 1994-97. Pro offensive lineman Arizona Cardinals 1995. College coach: Memphis 1997-99, North Carolina State 2000-06, Florida State 2007, Colorado State 2008-11. Pro coach: Montreal Alouettes (CFL) 2012, Chicago Bears 2013-14, Buffalo Bills 2015-16, Los Angeles Chargers 2017-19, Carolina Panthers 2020-21. Joined Steelers in

Marcel Pastoor, head strength and conditioning; born Sept. 17, 1977; Jefferson City, Mo. Attended Virginia Tech. No college or pro playing experience. No college coaching experience. Pro coach: Washington Redskins 1999-2000. Joined Steelers in 2001.

Alfredo Roberts, tight ends; born March 1, 1965; Fort Lauderdale, Fla. Tight end Miami (Fla.) 1984-87. Pro tight end Kansas City Chiefs 1988-90, Dallas Cowboys 1991-92. College coach: Florida Atlantic 1998-2002. Pro coach: Jacksonville Jaguars 2003-06, Cleveland Browns 2007-08, Tampa Bay Buccaneers 2009-11, Indianapolis Colts 2012-15, San Diego/Los Angeles Chargers 2017-19. Joined Steelers in 2020.

Danny Smith, special teams; born Sept. 7, 1953; Pittsburgh, Pa. Defensive back Edinboro State 1971-75. No pro playing experience. College coach: Edinboro State 1976, Clemson 1979, William & Mary 1980-83, The Citadel 1984-86, Georgia Tech 1987-94. Pro coach: Philadelphia Eagles 1995-98, Detroit Lions 1999-2000, Buffalo Bills 2001-03, Washington Redskins 2004-12. Joined Steelers in 2013.

Mike Sullivan, quarterbacks; born Jan. 28, 1967; Santa Maria, Calif. Defensive back Army 1985-88. No pro playing experience. College coach: Humboldt State 1993, Army 1995-96, 2001 and 2019-20. Youngstown State 1997-98. Ohio 2001. Pro coach: Jacksonville Jaguars 2002-03, New York Giants 2004-11 and 2015-17. Tampa Bay Buccaneers 2012-13, Denver Broncos 2018. Joined Steelers in 2021.

Glenn Thomas, offensive assistant; born Sept. 12, 1977: Eastland, Texas, Attended Texas Tech, No. college or pro playing experience. College coach: Texas Tech 1998-2000, Midwestern State 2001-07, Temple 2015-16, Baylor 2017-19, Nevada-Las Vegas 2020-21, Arizona State 2022. Pro coach: Atlanta Falcons 2008-14. Joined Steelers in 2023.

Matt Tomsho, quality control; born July 31, 1992; Huntersville, N.C. Attended North Carolina State. No college or pro playing experience. College coach: Pittsburgh 2016, LSU 2017, Maryland 2018, Wisconsin-Eau Claire 2019-20. Pro coach: Joined Steelers in 2019.

Isaac Williams, assistant offensive line; born July 26. 1990: Clinton, Miss. Offensive lineman Alcorn State 2008-11. Pro defensive end and center Laredo Rattlesnakes (AFL) 2013. College coach: Northern Colorado 2016-17, Morgan State 2018-20, North Carolina Central 2021. Pro coach: Joined Steelers in 2022.

#### **RECORD HOLDERS**

INDIVIDUAL RECORDS—CAREER

Rushing (Yds.)	Franco Harris, 1972-83
Passing (Yds.)	Ben Roethlisberger, 2004-2164,088
Passing (TDs)	Ben Roethlisberger, 2004-21
Receiving (No.)	Hines Ward, 1998-20111,000
Receiving (Yds.)	Hines Ward, 1998-201112,083
Interceptions	Mel Blount, 1970-83
Punting (Avg.)	Jordan Berry, 2015-2044.4
Punt Return (Avg.)	Bobby Gage, 1949-50
Kickoff Return (Avg.)	Lynn Chandnois, 1950-56 29.6
Field Goals	Gary Anderson, 1982-94
Touchdowns (Tot.)	Franco Harris, 1972-83

Gary Anderson, 1982-94 . . . . . . . . . . 1,343

James Harrison, 2002-12, 2014-17 . .80.5

#### INDIVIDUAL RECORDS—SINGLE SEASON

INDIVIDUAL RECORD	3—3INGLE 3EA3ON
Rushing (Yds.)	Barry Foster, 1992
Passing (Yds.)	Ben Roethlisberger, 2018 5,129
Passing (TDs)	Ben Roethlisberger, 201834
Receiving (No.)	Antonio Brown, 2015
Receiving (Yds.)	Antonio Brown, 2015
Interceptions	Mel Blount, 1975
Punting (Avg.)	Bobby Joe Green, 1961
Punt Return (Avg.)	Bobby Gage, 1949
Kickoff Return (Avg.)	Lynn Chandnois, 1952
Field Goals	Chris Boswell, 2021
Touchdowns (Tot.)	Willie Parker, 2006
Points	Chris Boswell, 2017
*Sacks	T.J. Watt, 2021 +22.5

#### INDIVIDUAL RECORDS—SINGLE GAME

Rushing (Yds.)	Le'Veon Bell, 12-11-16
Passing (Yds.)	Ben Roethlisberger, 10-26-14522
Passing (TDs)	Ben Roethlisberger, 10-26-14, 11-2-146
Receiving (No.)	Antonio Brown, 11-8-15
Receiving (Yds.)	Antonio Brown, 11-8-15
Interceptions	Jack Butler, 12-13-53**4
Field Goals	Gary Anderson, 10-23-88 6
	Jeff Reed, 12-1-02
	Chris Boswell, 12-18-16 6
Touchdowns (Tot.)	Ray Mathews, 10-17-54
	Roy Jefferson, 11-3-68
	Chase Claypool, 10-11-20 4
Points	Ray Mathews, 10-17-54
	Roy Jefferson, 11-3-68
	Chase Claypool, 10-11-20
*Sacks	Chad Brown, 10-13-96 4.5

\*Sacks became an official statistic in 1982 \*\*NFL Record +Tied NFL Record



Points \*Sacks



Cole, Mason	202	3 VETERAN R	оѕт	ER							
574         Adams S., Montravius Dr. I.         64         304         07-24-95         7. Aubum         Vienna. Ga         FA.21           35         Barcou, Lung         CR         6-1         180         07-27-98         2. Sam Diego State         San Diego, Callif.         FA.23           13         Boysell, Chris         K. 6-2         180         03-16-99         9. Rice         Fort Worth, Fazas         FA.15           13         Boylan, Miles         W.R. 64-2         20         10-12-96         5. Notre Dame         New Lenox, III.         W(Ba)-22           21         Buller, Halcem         W.R. 65-2         20         5-16-96         2. Louissan-Lafgette Arkerman, Miss.         FA.23           67         Clark, LeRawen         T. 65-3         30         10-42-93         8. Broass Tech         Ronkdate, Texas         U.FA(Ten)-2           78         Daniels, James         OL. 64-4         32         09-13-95         4. Florida         Crass, Etylina         FA.22           80         Disson, Kerin         OL. 64-3         30-10-19-18-96         4. Louissane         Plaquement, La         D4b-20           9- Febroba, Greden         D. 6-3         30-10-19-18-96         4. Louissane         Plaquement, Lawaria         FA.23	No	Namo	Doc	Шŧ	\ <i>\\/</i> †	Rirthdata		College	Hometown		Games/ Starts
19         Austin III, Calvin         WR         59         102         03-249         2         Sam Diego State         Memptis, Tenn.         D4-22           9         Boswell, Chris         K         62         18         03-169         5         Note Dane         Ken Lenox, III         FA-23           18         Boylon, Misco         WR         6-1         198         12-11-96         2         Louislana-Ladyelte Ackerman, Miss.         FA-22           18         Bradley, Javifancus         WR         6-1         198         12-11-96         2         Louislana-Ladyelte Ackerman, Miss.         FA-22           18         Bradley, Javifancus         WR         6-3         20         02-25-97         3         Demostra Dure More         FA-23           16         Cole, Misson         OL         6-5         29         03-19-96         6         Lowis Berten         Michigan         FA-23           30         Diseven, Duke         CB         6-1         19         19-13-95         4         Louislane         Penace, Texas         FA-23           49         Diseven, Cerin         OL         6-3         20         10-13-96         3         LSUI         Heypatric, Michigan         FA-23											17/9
35 Bronzo, Lung         CB         6.1         180 0 7-27-98         22 Sam Diego State         San Diego, Calif.         FA.23           13 Brykin, Miles         KR         6.4         220 1 10-12-96         5 Notre Dame         Fort Worth, Texas         FA.15           21 Bradler, Hakcem         WR         6.5         227 0 5-16-96         2 Lown State         Dew Lenox, III         W(Ba)-22           21 Bradler, Hakcem         WR         6.5         227 0 5-16-96         2 Lown State         Downington, Pa.         FA.23           56 Chisena, Dam         WR         6.5         228 0 32-89-6         3 Perm State         Downington, Pa.         FA.23           61 Cole, Messon         Ol.         6.5         298 0 32-89-6         6 Inchigan         Rockdale, Toxas         UFA/Ten)-2           33 Davison, Duke         Call School, Pa.         32 Permission         4 Louisian         Paguemine, La.         FA.22           67 Febroko, Breiden         Di. Galler, Galler, Call         4 Louisian         Paguemine, La.         D4b 20           8 Freierman, Patrice         E.         229 Bi 12-17-97         2 Louisille         Family Park           9 Freiden         Di. Gall         32 Permisside         Albama         OUB Bridge, N.J.         TiMilaj-17-17-18-12-12-12-12-12-12-12-12-12-12											0/0*
9         Boswell, Chris         K         62         18         03-16-91         9         Rice         Fort Worth, Texas         FA-15           18         Boylan, Miles         WR         6-1         79         12-11-96         2         Louislana-Ladyeller Ackerman, Miss.         FA-22           18         Battler, Hardmanus         WIR         6-1         198         12-11-96         2         Louislana-Ladyeller Ackerman, Miss.         FA-23           16         Cole, Masson         WR         6-3         200         02-95-97         3         Demonal Christian         FA-23           61         Cole, Masson         OL         6-5         29         08-15-07         6         Lores         Breaster         Christian         FA-23           31         Davison, Devide         CB         5-10         19         19-13-95         4         Louislane         Horpatick, Devalue Miss.         FA-22           69         Doson, Kevin         CL         6-3         20         10-13-96         4         Louislane         Horpatick, Devalue Miss.         FA-23           7         Filapatrick, Devalue         WR         6-2         28         11-17-96         6         Albaman         Albaman <td< td=""><td></td><td></td><td></td><td></td><td></td><td></td><td></td><td></td><td>•</td><td></td><td>0/0*</td></td<>									•		0/0*
13 Boykin, Milles									•		12/0
September   Sept	13		WR	6-4			5	Notre Dame		W(Bal)-22	16/1
FA-23	84	,	WR	6-1	198	12-11-96	2	Louisiana-Lafayette	Ackerman, Miss.		0/0*
67   Clark, Lerkaven	21	Butler, Hakeem	WR	6-5	227	05-16-96	2	Iowa State	Baltimore, Md.	FA-23	0/0*
61   Cole. Masson	85	Chisena, Dan		6-3	203	02-25-97	3		Downington, Pa.	FA-23	2/0*
Registry   Part   Par							8	Texas Tech	Rockdale, Texas	UFA(Ten)-23	13/2*
Same								•			17/17
69   Dolson, Kevin   OL   6-4   321   09-18-96   4   Louisiana   Plaquemine, La   D4b-20											17/17
66         Fehoko, Breiden         DL         6-3         300         10-15-96         3         LSU         Hornbulk, Hawaii         FA-23           37         Fitzpatrick, Dez         WR         6-2         208         12-17-97         2         Louisville         Farmington Hills, Mich.         FA-23           38         Fitzpatrick, Minkah         S         6-1         207         11-17-96         6         Alabama         Old Bridge, NJ.         T(Ma)-19           48         Fereiermuth, Pac         TE         6-8         256         90-19-96         5         Michigan         Aluquerque, M.         D5-19           54         Golden, Markus         LB         6-3         250         03-13-91         9         Missouri         St. Louis, Mo.         FA-23           38         Harris, Najee         RB         6-1         122         03-19-98         3         Alabama         Altington, Texas         FA-23           21         Harris, Najee         RB         6-1         126         09-12-99         2         Michigan         Alucius, SC.         D7-21-11           71         Herbig, Nate         OL         6-5         295         06-89         3         Onio State         Arlingto											0/0*
82         Fitzpatrick, Dez         WR         6-2         208         12-17-97         2         Louisville         Farmington Hills, Mich.         FA-23           39         Fitzpatrick, Minkah         S         6-1         207         1-11-79-6         6         Alabama         Old Bridge, N.J.         17(Mig)-19-8           81         Gentry, Zach         TE         6-5         258         10-25-98         3         Penn State         Mcrimac, Mass.         D2-21           53         Green, Kendrick         G         6-4         315         12-22-98         3         Illinois         Peoria, III.         D3-21           21         Hardring, Mark         6-6         6-1         195         10-13-97         2         Southern Illinois         Arlinqton, Texas         FA-23           21         Hardris, Najee         R         6-1         240         30-998         3         Alabama         Arlinch, Calif.         D1-12           71         Herbig, Nate         0-1         6-0         220         50-68-89         13         Ohlo Sale         Arlindon, Calif.         D1-12           71         Herbig, Santh         Alexadro, Cameron         DT         6-1         240         Or3-09-6											17/17
39         Fitzbantick, Minkah         S         6-1         207         11-17-96         6         Alabama         Old Bridge, N.J.         T/P.         Pa-221           81         Frelermuth, Pat         TE         6-5         258         10-25-98         3         Penn State         Merrimac, Mass.         D2-21           54         Golden, Markus         LB         6-3         265         09-10-96         5         Micholagan         Albuquerque, N.M.         D5-19           34         Harris, Naferendrick         CB         6-4         315         12-22-98         3         Illimois         Aringon, Texas         FA-23           28         Harris, Najee         RB         6-1         42         30-99-8         3         Alabama         Antioch, Calif         D1-21           6         Harvin III, Pressley         P         6-0         255         09-10-98         5         Stanford         Honolulu, Fac.         D1-21           71         Herbig, Nate         B         6-1         420         30-10-299         2         Michigan State         Michigan, N.C.         D1-21           83         Heyward, Camero         TE/FB         6-0         220         90-12-299         2 <td< td=""><td></td><td></td><td></td><td></td><td></td><td></td><td></td><td></td><td></td><td></td><td>9/3*</td></td<>											9/3*
88         Feelemuth, Pat I         TE         6-5         258 I 0-25-98         3 Penn State         Merrimac, Mass.         D2-21 Mode           54         Golden, Markus         LB         6-3         260 03-13-91         9 Missourt         St. Louis, Mo.         FA-23           53         Green, Kendrick         G         6-4         315 I 12-22-98         3 Illinois         Peoria, III.         D3-21           24         Harper, Madre         CB         6-1         195 I 10-13-97         2 Southern Illinois         Artington, Texas         FA-23           24         Harris, Najee         RB         6-1         295 I 0-13-99         3 Alabama         Artioch, Calif.         D1-11           71         Herbig, Nate         OL         6-4         334 I 0-71-098         5 Stanford         Honolulu, Hawaii         UFA(NY)-1           71         Herbyward, Cameron         DT         6-5         295 I 05-68-89         13 Ohlo State         Piltsburgh, Pa         D1-11           73         Heyward, Cameron         DT         6-4         242         08-07-39-6         5 North Carolina         Milchigan State         M									•		1/0* 15/15
81 Gently, Zach         TE         6.8 a         265 (9-10-96)         5 Michigan         Albuquerque, N.M.         D5-19           53 Green, Kendrick         G         6-4 a         315 12-22-98         3 Illinois         Peorla, III.         03-21           38 Harper, Madre         CB         6-1 195 10-13-97         2 Southern Illinois         Aringlon, Texas         FA-23           2 Harris, Najee         RB         6-1 242 (3-03-99-8)         3 Alabama         Anlicoh, Colif.         D1-21           6 Harvin III, Pressley         P         6-0 255 (9-17-98)         3 Georgia Tech         Alcolu, S.C.         D7b-21           71 Herbig, Nate         DT         6-5 295 (50-68)         13 Ohio State         Plitsburgh, Pa.         D1-11           83 Heyward, Cameron         DT         6-5 295 (50-68)         13 Ohio State         Plitsburgh, Pa.         D1-11           84 Heyward, Cameron         RB         6-1 240 (07-30-96)         5 North Carolina         New Mexico State         Auflingtion, Texas         D5-20           55 Holdornib, Cole         LB         6-1 240 (07-30-96)         5 North Carolina         New Mexico State         Auflingtion, Texas         D5-20           81 Johnson, Diontae         WR         5-10 183 (06-65-93)         7 Son Diego State         Carterswille, Ga </td <td></td> <td></td> <td></td> <td></td> <td></td> <td></td> <td></td> <td></td> <td>•</td> <td></td> <td>16/8</td>									•		16/8
54         Goldén, Markus         LB         6.3         260         03.13-91         9         Missouri         St. Louis, Mo.         FA.23           38         Harper, Madre         CB         6.4         315         12-22-98         3         Illinois         Arlington, Texas         FA.23           21         Harris, Najee         RB         6.1         195         10-13-97         2         Southern Illinois         Arlington, Texas         FA.23           71         Hertig, Nate         OL         6.4         334         07-10-98         5         Stanford         Honolulu, Hawaii         UFA(NY):           71         Herbyward, Comor         TE/FB         6.0         230         07-22-99         2         Michigan State         Dluth, Ga         D6-12-10           81         Heyward, Comor         TE/FB         6.0         230         07-29-98         2         Michigan State         Dluth, Ga         D6-12-10           81         Huntley, Jason         RB         6-1         240         08-07-99         2         Colorado State         Arlington, Texas         D5-20           81         Johnson, Diontae         WB         5-1         120         0-6-0-99         2         Colorado St											17/13
53         Green, Kendrick         G         64         315         12-22-98         3         Illinois         Peoria, III.         D3-2-11           22         Harris, Najee         RB         6-1         195         10-13-97         2         Southen IIIInois         Arlington, Texas         FA-23           24         Harris, Najee         RB         6-1         24         03-09-98         3         Alabama         Arlitoch, Callif.         D1-21           14         Herbig, Nate         0.1         6-4         433         07-10-98         5         Stanford         Honolulu, Hawaii         UFA(NYV)-1           97         Heyward, Cameron         TE/FB         6-0         230         01-22-99         2         Michigan State         Dittlin, Ga.         D6-22           55         Hollocmb, Cole         LB         6-1         240         07-30-96         5         North Carolina         Wilmington, N.C.         D3-20           18         Johnson, Diontae         WR         5-10         183         07-05-96         5         Toledo         Ruskin, Fia.         UFA(Was)-3           28         Kazee, Damontae         S         5-11         174         06-05-93         7         San Diego State		,						•			17/13*
48   Harper, Madre         RB         6-1         195         10-13-97         2         Southern Illinois         Afrington, Texas         FA-23           22   Harris, Najee         RB         6-1         242         03-09-98         3         Alabama         Antloch, Calif.         D1-21           71   Herbig, Nate         OL         6-4         334         07-10-98         5         Stanford         Honolulu, Hawaii         UFA(NY)-7           71   Herbig, Nate         OL         6-4         334         07-10-98         5         Stanford         Honolulu, Hawaii         UFA(NY)-7           81   Heyward, Connor         TE/FB         6-0         230         01-22-99         2         Michigan State         Duluth, Ga.         D6-22           55   Holcomb, Cole         LB         6-1         240         07-30-96         5         North Carolina         New Smyram Beach, Fla.         UFA(Was)-3           81   Huntley, Jason         RB         5-9         195         04-20-98         2         New Smyram Beach, Fla.         UFA(Was)-3           32   Kazee, Damontae         S         5-11         174         06-06-99         2         Colorado State         Cartersyille, Ga         W(Var)-23           28   Killebrew, Miles											0/0*
Park											0/0*
6   Harvin III, Pressley         P         6-0         255         09-17-98         3         Georgia Tech         Alcolu, S.C.         D7b-21           71   Herbig, Nate         OL         6-4         334         07-10-98         5         Stanford         Honolulu, Hawaii         UFA(NYJ)-19           83   Heyward, Canneron         TEI/FB         6-0         230         01-22-99         2         Michigan State         Duluth, Ga.         D6-22           56   Highsmith, Jaky         LB         6-1         240         07-30-96         5         North Carolina         New Smyrna Beach, Fla.         UFA(Was)-19           55   Holcomb, Cole         LB         6-1         240         07-30-96         5         North Carolina         New Smyrna Beach, Fla.         UFA(Was)-19           38   Huntley, Jasson         RB         5-9         195         04-0-99         2         Colorado State         Arlington, Texas         D5-20           20 Jones, Manny         DE         6-4         290         06-06-99         2         Colorado State         Cartersville, Ga         W(Ar)-23           21 Kalzee, Damontae         S         6-1         174         06-05-93         7         San Diego State         San Bernardino, Calif.         FA-23									•		17/17
Part   Herbig   Nate											17/0
97         Heyward, Cameron         DT         6-5         295         05-06-89         13         Ohio Isale         Pittsburgh, Pa.         D1-11           83         Heyward, Comnor         TeFB         6-0         230         01-22-99         2         Michigan State         Duluth, Ga.         D3-20           55         Hollcomb, Cole         LB         6-1         240         07-30-96         5         North Carolina         New Smyrna Beach, Fla.         UFA(Was)-5           18         Juntelley, Jason         RB         5-9         195         04-20-98         2         New Mexico State         Arlington, Texas         D5-20           18         Johnson, Diontae         WR         5-10         183         07-05-96         5         Tolledo         Ruskin, Fla.         D3-31-9           2Jones, Manny         DE         6-4         290         06-06-99         2         Colorado State         Cartersville, Ga         W(Ar)-23           28         Kazel, Damantae         S         5-1         128         04-13-34         3         Duquesne         Pittsburgh, Pa.         FA-20           28         Kallebrew, Miles         S         6-2         222         05-10-93         8         Southern Utah<										UFA(NYJ)-23	11/11*
Ref.   Hef.		•									17/17
56         Highsmith, Alex         LB         6-4         242         08-07-97         4         Charlottle         Willmington, N.C.         D3-20           55         Hollcomb, Code         LB         6-1         240         07-30-96         5         North Carolina         New Smyrna Beach, Fla.         UFA(Was)-18           18         Huntley, Jason         RB         5-9         195         04-20-98         2         Now Mexico State         Auriliogn, Texas         D5-20           18         Johnson, Diontae         WR         5-10         183         07-05-96         5         Tolledo         Ruskin, Fla.         D3-19           21         Jones, Manny         DE         6-4         290         06-06-99         2         Colorado State         Cartersville, Ga         W(Arr)-23           28         Killebrew, Milles         S         6-2         222         205-10-93         8         Southern Utah         Henderson, Nev.         D4-16           46         Kuntz, Christian         DE         6-4         290         07-01-00         2         Texas A&M         San Antonio, Texas         D3-22           92         Loudermilk, Isaiahh         DT         6-7         293         10-10-97         3 </td <td></td> <td></td> <td></td> <td></td> <td></td> <td></td> <td></td> <td></td> <td>J .</td> <td></td> <td>17/0</td>									J .		17/0
38         Huntley, Jason         RB         5-9         195         04-20-98         2         New Mexico State Arlington, Texas         D5-20           18         Johnson, Dionlae         WR         5-10         183         07-05-96         5 Toledo         Ruskin, Fla.         D3a-19           2Jones, Manny         DE         6-4         290         06-06-99         2         Colorado State         Cartersville, Ga         W(Ar)-23           28         Killebrew, Miles         S         5-11         174         06-05-93         7         San Diego State         San Bernardino, Calif.         FA-22           28         Killebrew, Miles         S         6-2         222         05-10-93         8         Southern Utah         Henderson, Nev.         D4-16           46         Kurt, Christlan         LS         6-1         228         04-13-94         3         Duquesne         Ptiltsburgh, Pa.         FA-23           92         Loudermilk, Isaiahh         DT         6-7         293         10-10-97         2         Arkansas         Shepherd, Texas         W(NYJ)-22           91         Marshall, Jonathan         DL         6-3         310         09-16-97         2         Arkansas         Shepherd, Texas <td>56</td> <td></td> <td>LB</td> <td>6-4</td> <td>242</td> <td>08-07-97</td> <td>4</td> <td>Charlotte</td> <td>Wilmington, N.C.</td> <td>D3-20</td> <td>17/17</td>	56		LB	6-4	242	08-07-97	4	Charlotte	Wilmington, N.C.	D3-20	17/17
18	55	Holcomb, Cole	LB	6-1	240	07-30-96	5	North Carolina	New Smyrna Beach, Fla.	UFA(Was)-23	7/7*
72         Jones, Manny         DE         6-4         290         06-06-99         2         Colorado State         Cartersville, Ga         W(Ari)-23           23         Kazee, Damonlae         S         5-11         174         06-05-93         7         San Diego State         San Bernardino, Calif.         FA-22           28         Killebrew, Miles         S         6-2         222         05-10-93         8         Southern Utah         Henderson, Nev.         D4-16           46         Kuntz, Christian         LS         6-1         228         04-13-94         3         Duquesne         Pittsburgh, Pa.         FA-20           98         Leal, DeMarvin         DE         6-4         290         07-01-00         2         Texas A&M         San Antonio, Texas         D3-22           92         Loudermilk, Isaiah         DT         6-7         293         10-10-97         3         Wisconsin         Howard, Kan.         D5-21           4         Mann, Braden         P         5-11         198         1-2-4-97         4         Texas A&M         Houston, Texas         FA-23           91         Marshall, Jonathan         DL         6-3         310         09-16-97         4         Mixyl	38	Huntley, Jason	RB	5-9	195	04-20-98	2	New Mexico State	Arlington, Texas	D5-20	0/0*
23         Kazee, Damontae         S         5-11         174         06-05-93         7         San Diego State         San Bernardino, Calif.         FA-22           28         Killiebrew, Milles         S         6-2         222         05-10-93         8         Southern Utah         Henderson, Nev.         D4-16           46         Kuntz, Christian         LS         6-1         228         04-13-94         3         Duquesne         Pittsburgh, Pa.         FA-20           98         Leal, DeMarvin         DE         6-4         290         07-01-00         2         Texas A&M         San Antonio, Texas         D3-22           92         Loudermilk, Isaiahh         DT         6-7         293         10-10-97         3         Wisconsin         Howard, Kan         D5-21           4         Mann, Braden         P         5-11         198         1 -24-97         4         Texas A&M         Houston, Texas         FA-23           62         McCollum, Ryan         C         6-5         300         03-04-99         3         Maryland         Hyatsville, Md.         D4-2-20           7         Miller, Anthony         WR         5-11         199         10-09-94         6         Memphis	18	Johnson, Diontae	WR	5-10	183	07-05-96	5	Toledo	Ruskin, Fla.	D3a-19	17/17
28         Killebrew, Miles         S         6-2         222         05-10-93         8         Southern Utah         Henderson, Nev.         D4-16           46         Kuntz, Christian         LS         6-1         228         04-13-94         3         Duquesne         Pitsburgh, Pa.         FA-20           98         Leal, DeMarvin         DE         6-4         290         07-01-00         2         Texas A&M         San Antonio, Texas         D3-22           92         Loudermilk, Isalahh         DT         6-7         293         10-10-97         3         Wisconsin         Howard, Kan.         D5-21           4         Marshall, Jonathan         DL         6-3         310         09-16-97         2         Arkansas         Shepherd, Texas         W(Pty)-22           26         McCollum, Ryan         C         6-5         300         03-04-98         2         Texas A&M         Houston, Texas         W(Pty)-22           26         McCollum, Ryan         C         6-5         300         03-04-98         2         Marshall, Mark         Spring, Texas         W(Pty)-22           26         McFarland Jr., Anthony         RB         5-8         193         03-04-99         3         Maryl	72	Jones, Manny		6-4				Colorado State	Cartersville, Ga	W(Ari)-23	4/0*
46         Kuntz, Christian         LS         6-1         228         04-13-94         3         Duquesne         Pittsburgh, Pa.         FA-20           98         Leal, DeMarvin         DE         6-4         290         07-01-00         2         Texas A&M         San Antonio, Texas         D5-21           4         Mann, Braden         P         5-11         198         1-24-97         4         Texas A&M         Houston, Texas         FA-23           91         Marshall, Jonathan         DL         6-3         310         09-16-97         2         Arkansas         Shepherd, Texas         W(De)-22           62         McCollum, Ryan         C         6-5         300         03-04-98         2         Texas A&M         Spring, Texas         W(De)-22           26         McCarland Jr., Anthony         RB         5-8         193         03-04-99         3         Maryland         Hyatsville, Md.         D4-2-20           17         Miller, Anthony         WR         5-11         199         10-09-94         6         Memphis         Memphis, Tenn.         FA-21           16         Moore Jr., Dan         OT         6-5         315         09-28-98         3         Texas A&M         <		Kazee, Damontae						San Diego State	San Bernardino, Calif.		9/4
98         Leal, DeMarvin         DE         6-4         290         07-01-00         2         Texas A&M         San Antonio, Texas         D3-22           92         Loudermilk, Isalanh         DT         6-7         293         10-10-97         3         Wisconsin         Howard, Kan.         D5-21           4         Mann, Braden         P         5-11         198 1         1-24-97         4         Texas A&M         Houston, Texas         FA-23           91         Marshall, Jonathan         DL         6-3         310         09-16-97         2         Arkansas         Shepherd, Texas         W(NyJ)-22           26         McCollum, Ryan         C         6-5         300         03-04-99         2         Texas A&M         Spring, Texas         W(Det)-22           26         McCarland Jr., Anthony         WR         5-81         193         03-04-99         3         Maryland         Hyatsville, Md.         D4a-20           17         Miller, Anthony         WR         5-11         199         10-09-94         6         Memphis         Memphis         Memphis         D4a-20           44         Muse, Tanner         LB         6-2         227         09-06-96         4         Cl											17/0
92         Loudermilk, Isalahh         DT         6-7         293         10-10-97         3         Wisconsin         Howard, Kan.         D5-21           4         Mann, Braden         P         5-11         198         1 - 12-4-97         4         Texas A&M         Houston, Texas         FA-23           91         Marshall, Jonathan         DL         6-3         310         09-16-97         2         Arkansas         Shepherd, Texas         W(NYJ)-22           62         McCollum, Ryan         C         6-5         300         03-04-99         3         Maryland         Hyatsville, Md.         D4a-20           17         Miller, Anthony         WR         5-11         199         10-09-94         6         Memphis         Memphis, Tenn.         FA-21           65         Moore Jr., Dan         OT         6-5         315         09-28-98         3         Texas A&M         Beaumont, Texas         D4a-21           44         Muse, Tanner         LB         6-2         227         09-06-96         4         Clemson         Belmont, N.C.         FA-23           31         Neal, Keanu         S         6-0         2110-7-26-1995         8         Florida         Bushnell, Fla. <t< td=""><td></td><td></td><td></td><td></td><td></td><td></td><td></td><td></td><td></td><td></td><td>17/0</td></t<>											17/0
4         Mann, Braden         P         5-11         198 l         1-24-97         4         Texas A&M         Houston, Texas         FA-23           91         Marshall, Jonathan         DL         6-3         310         09-16-97         2         Arkansas         Shepherd, Texas         W(NP4)-22           62         McCollum, Ryan         C         6-5         300         03-04-99         3         Maryland         Hyatsville, Md.         D4a-20           26         McFarland Jr., Anthony         RB         5-8         193         03-04-99         3         Maryland         Hyatsville, Md.         D4a-20           17         Miller, Anthony         WR         5-11         199         10-09-94         6         Memphis         Memphis, Tenn.         FA-21           65         More Jr., Dan         OT         6-5         315         09-28-98         3         Texas A&M         Beaumont, Texas         D4a-21           44         Muse, Tanner         LB         6-2         227         09-06-96         4         Clemson         Belmont, NC.         FA-21           31         Neal, Keanu         S         6-0         21107-26-1995         8         Florida         Bushnell, Fla.         <											11/2
91         Marshall, Jonathan         DL         6-3         310         09-16-97         2         Arkansas         Shepherd, Texas         W(NYJ)-22           62         McCollum, Ryan         C         6-5         300         03-04-98         2         Texas A&M         Spring, Texas         W(Det)-22           26         McFarland Jr., Anthony         RB         5-8         193         03-04-99         3         Maryland         Hyattsville, Md.         D4-20           17         Miller, Anthony         WR         5-11         199         10-09-94         6         Memphis, Tenn.         FA-21           65         Moore Jr., Dan         OT         6-5         315         09-28-98         3         Texas A&M         Beaumont, Texas         D4a-21           44         Muse, Tanner         LB         6-2         227         09-06-96         4         Clemson         Belmont, N.C.         FA-23           31         Neal, Keanu         S         6-0         2110-26-1995         8         Florida         Bushnell, Fla.         UFA(FIB)-21           21         Norwood, Tre         DB         6-0         194         04-19-99         3         Oklahoma         Fort Smith, Ark.         D7a-22											11/3
62         McCollum, Ryan         C         6-5         300         03-04-98         2         Texas A&M         Spring, Texas         W(Det)-22           26         McFarland Jr., Anthony         RB         5-8         193         03-04-99         3         Maryland         Hyattsville, Md.         D4a-20           17         Miller, Anthony         WR         5-11         199         10-09-94         6         Memphis, Menphis, Tenn.         FA-21           65         Moore Jr., Dan         OT         6-5         315         09-28-98         3         Texas A&M         Beaumont, Texas         D4a-21           44         Muse, Tanner         LB         6-2         227         09-06-96         4         Clemson         Belmont, N.C.         FA-23           21         Norwood, Tre         DB         6-0         2110-7-26-1995         8         Florida         Bushnell, Fla.         UFA(TB)-23           21         Norwood, Tre         DB         6-0         2104-01-99-9         3         Oklahoma         Fort Smith, Ark.         D7a-21           29         Ogurjobi, Larry         DT         6-3         305         06-03-94         7         Charlotte         Greensboro, N.C.         FA-22											17/0*
26         McFarland Jr., Anthony         RB         5-8         193         03-04-99         3         Maryland         Hyatisville, Md.         D4a-20           17         Miller, Anthony         WR         5-11         199         10-09-94         6         Memphis         Memphis, Tenn.         FA-21           65         Moore Jr., Dan         OT         6-5         315         09-28-98         3         Texas A&M         Beaumont, Texas         D4a-21           44         Muse, Tanner         LB         6-2         227         09-06-96         4         Clemson         Belmont, N.C.         FA-23           31         Neal, Keanu         S         6-0         2110-7-26-1995         8         Florida         Bushnell, Fla.         UFA(TB)-22           21         Norwood, Tre         DB         6-0         194         04-19-99         3         Oklahoma         Fort Smith, Ark.         D7a-21           99         Ogunjobi, Larry         DT         6-3         305         06-03-94         7         Charlotte         Greensboro, N.C.         FA-22           76         Okorafor, Chukwuma         OL         6-6         320         08-08-97         6         Western Michigan         Southfield,											0/0* 0/0*
17         Miller, Anthony         WR         5-11         199         10-09-94         6         Memphis         Memphis, Tenn.         FA-21           65         Moore Jr., Dan         OT         6-5         315         09-28-98         3         Texas A&M         Beaumont, Texas         D4a-21           44         Muse, Tanner         LB         6-2         227         09-06-96         4         Clemson         Belmont, N.C.         FA-23           31         Neal, Keanu         S         6-0         21107-26-1995         8         Florida         Bushnell, Fla.         UFA(TB)-27           21         Norwood, Tre         DB         6-0         194         04-19-99         3         Oklahoma         Fort Smith, Ark.         D7a-21           99         Ogunjobi, Larry         DT         6-3         305         06-03-94         7         Charlotte         Greensboro, N.C.         FA-22           76         Okorafor, Chukwuma         OL         6-6         320         08-08-97         6         Western Michigan         Southfield, Mich.         D3b-18           89         Olszewski, Gunner         WR         6-0         190         11-26-96         5         Bemidji State         Alvin, Fexas		,									1/0
65         Moore Jr., Dan         OT         6-5         315         09-28-98         3         Texas A&M         Beaumont, Texas         D4a-21           44         Muse, Tanner         LB         6-2         227         09-06-96         4         Clemson         Belmont, N.C.         FA-23           31         Neal, Keanu         S         6-0         21107-26-1995         8         Florida         Bushnell, Fla.         UFA(TB)-23           21         Norwood, Tre         DB         6-0         194         04-19-99         3         Oklahoma         Fort Smith, Ark.         D7a-21           99         Ogunjobi, Larry         DT         6-3         305         06-03-94         7         Charlotte         Greensboro, N.C.         FA-22           76         Okorafor, Chukwuma         OL         6-6         320         08-08-97         6         Western Michigan         Southfield, Mich.         D3b-18           89         Olszewski, Gunner         WR         6-0         190         11-26-96         5         Bemidji State         Alvin, Texas         FA-22           20         Peterson, Patrick         CB         6-1         203         07-11-90         13         LSU         Pompan obeach, F		-	,					,			0/0*
44         Muse, Tanner         LB         6-2         227         09-06-96         4         Clemson         Belmont, N.C.         FA-23           31         Neal, Keanu         S         6-0         21107-26-1995         8         Florida         Bushnell, Fla.         UFA(TB)-21           21         Norwood, Tre         DB         6-0         194         04-19-99         3         Oklahoma         Fort Smith, Ark.         D7a-21           99         Ogunjobi, Larry         DT         6-3         305         06-03-94         7         Charlotte         Greensborro, N.C.         FA-22           76         Okorafor, Chukwuma         OL         6-6         320         08-08-97         6         Western Michigan         Southfield, Mich.         D3b-18           89         Olszewski, Gunner         WR         6-0         190         11-26-96         5         Bemidji State         Alvin, Texas         FA-22           20         Peterson, Patrick         CB         6-1         203         07-11-90         13         LSU         Pompano Beach, Fla.         UFA(Min)-2           14         Pickett, Kenny         OB         6-3         220         06-06-98         2         Pittsburgh         Oakhur									•		17/17
31         Neal, Keanu         S         6-0         21107-26-1995         8         Florida         Bushnell, Fla.         UFA(TB)-21           21         Norwood, Tre         DB         6-0         194         04-19-99         3         Oklahoma         Fort Smith, Ark.         D7a-21           99         Ogunjobi, Larry         DT         6-3         305         06-03-94         7         Charlotte         Greensboro, N.C.         FA-22           70         Okorafor, Chukwuma         OL         6-6         320         08-08-97         6         Western Michigan         Southfield, Mich.         D3b-18           89         Olszewski, Gunner         WR         6-0         190         11-26-96         5         Bemidji State         Alvin, Texas         FA-22           20         Peterson, Patrick         CB         6-1         203         07-11-90         13         LSU         Pompano Beach, Fla.         UFA(Min)-2           14         Pickent, Kenny         OB         6-3         220         03-04-01         2         Georgia         Hoover, Ala.         D2-22           42         Pickett, Kenny         OB         6-3         220         06-06-98         2         Pititsburgh         Oakhu											17/1*
21         Norwood, Tre         DB         6-0         194         04-19-99         3         Oklahoma         Fort Smith, Ark.         D7a-21           99         Ogunjobi, Larry         DT         6-3         305         06-03-94         7         Charlotte         Greensboro, N.C.         FA-22           76         Okorafor, Chukwuma         OL         6-6         320         08-08-97         6         Western Michigan         Southfield, Mich.         D3b-18           89         Olszewski, Gunner         WR         6-0         190         11-26-96         5         Bemidji State         Alvin, Texas         FA-22           20         Peterson, Patrick         CB         6-1         203         07-11-90         13         LSU         Pompano Beach, Fla.         UFA(Min)-2           14         Pickens, George         WR         6-3         200         03-04-01         2         Georgia         Hoover, Ala.         D2-22           8         Pickett, Kenny         OB         6-3         220         06-06-98         2         Pittsburgh         Oakhurst, N.J.         D1-22           42         Pierre, James         CB         6-2         185         09-16-96         4         Florida Allantic<											17/8*
99         Ogunjobi, Larry         DT         6-3         305         06-03-94         7         Charlotte         Greensboro, N.C.         FA-22           76         Okorafor, Chukwuma         OL         6-6         320         08-08-97         6         Western Michigan         Southfield, Mich.         D3b-18           89         Olszewski, Gunner         WR         6-0         190         11-26-96         5         Bemidji State         Alvin, Texas         FA-22           20         Peterson, Patrick         CB         6-1         203         07-11-90         13         LSU         Pompano Beach, Fla.         UFA(Min)-2           14         Picketns, George         WR         6-3         200         03-04-01         2         Georgia         Hoover, Ala.         D2-22           8         Pickett, Kenny         QB         6-3         220         06-06-98         2         Pittsburgh         Oakhurst, N.J.         D1-22           42         Pierre, James         CB         6-2         185         09-16-96         4         Florida Altantic         Deerfield Beach, Fla.         FA-20           37         Riley, Elijah         S         6-0         205         06-12-98         3         Army											15/3
89         Olszewski, Gunner         WR         6-0         190         11-26-96         5         Bemidji State         Alvin, Texas         FA-22           20         Peterson, Patrick         CB         6-1         203         07-11-90         13         LSU         Pompano Beach, Fla.         UFA(Min)-2           14         Pickens, George         WR         6-3         200         03-04-01         2         Georgia         Hoover, Ala.         D2-22           8         Pickett, Kenny         OB         6-3         220         06-06-98         2         Pittsburgh         Oakhurst, N.J.         D1-22           42         Pierre, James         CB         6-2         185         09-16-96         4         Florida Allantic         Deerfield Beach, Fla.         FA-20           37         Riley, Elijah         S         6-0         205         06-12-98         3         Army         Port Jefferson, N.Y.         W(NY)-22           50         Roberts, Elandon         LB         6-1         238         04-22-94         8         Houston         Port Jefferson, N.Y.         W(NY)-22           10         Robinson II, Allen         WR         6-2         200         08-24-93         10         Penn	99		DT	6-3	305	06-03-94	7			FA-22	16/16
20         Peterson, Patrick         CB         6-1         203         07-11-90         13         LSU         Pompano Beach, Fla.         UFA(Min)-2           14         Pickens, George         WR         6-3         200         03-04-01         2         Georgia         Hoover, Ala.         D2-22           8         Pickett, Kenny         OB         6-3         200         06-06-98         2         Pittsburgh         Oakhurst, N.J.         D1-22           42         Pierre, James         CB         6-2         185         09-16-96         4         Florida Atlantic         Deerfield Beach, Fla.         FA-20           37         Riley, Elijah         S         6-0         205         06-12-98         3         Army         Port Jefferson, N.Y.         W(NYJ)-22           50         Roberts, Elandon         LB         6-1         238         04-22-94         8         Houston         Port Jefferson, N.Y.         W(NYJ)-22           11 t- Robinson II, Allen         WR         6-2         220         08-24-93         10         Penn State         Detroit, Mich.         T(LAR)-23           93         Robinson, Mark         LB         5-1         235         08-14-99         2         Mississippi	76	Okorafor, Chukwuma	OL	6-6			6	Western Michigan			17/17
14         Pickens, George         WR         6-3         200         03-04-01         2         Georgia         Hoover, Ala.         D2-22           8         Pickett, Kenny         OB         6-3         220         06-06-98         2         Pittsburgh         Oakhurst, N.J.         D1-22           42         Pierre, James         CB         6-2         185         09-16-96         4         Florida Allantic         Deerfield Beach, Fla.         FA-20           37         Riley, Elijah         S         6-0         205         06-12-98         3         Army         Port Jefferson, N.Y.         W(NYJ)-22           50         Roberts, Elandon         LB         6-1         238         04-22-94         8         Houston         Port Arthur, Texas         UFA(Mia)-2           11 t. Robinson II, Allen         WR         6-2         200         01-08-99         3         West Virginia         Wilkinsburg, Pa.         FA-23           41         Robinson, Mark         LB         5-11         235         08-14-99         2         Misami         Readlstown, Md.         FA-23           2         Rudolph, Mason         OB         6-5         235         06-17-95         6         Oklahoma State		Olszewski, Gunner	WR	6-0				Bemidji State	Alvin, Texas	FA-22	16/2
8         Pickett, Kenny         QB         6-3         220         06-06-98         2         Pittsburgh         Oakhurst, N.J.         D1-22           42         Pierre, James         CB         6-2         185         09-16-96         4         Florida Atlantic         Deerfield Beach, Fla.         FA-20           37         Riley, Elijah         S         6-0         205         06-12-98         3         Army         Port Jefferson, N.Y.         W(NYJ)-22           50         Roberts, Elandon         LB         6-1         238         04-22-94         8         Houston         Port Arthur, Texas         UFA(Mia)-21           11         Robinson II, Allen         WR         6-2         200         08-24-93         10         Penn State         Detroit, Mich.         T(LAR)-23           41         Robinson, Kenny         S         6-2         200         01-08-99         3         West Virginia         Wilkinsburg, Pa.         FA-23           48         Roche, Quincy         LB         6-3         245         02-10-98         2         Miami         Randallstown, Md.         FA-23           2         Rudolph, Mason         QB         6-5         235         06-17-95         6         Oklah	20	Peterson, Patrick	CB	6-1	203	07-11-90	13	LSU	Pompano Beach, Fla.	UFA(Min)-23	17/17*
42         Pierre, James         CB         6-2         185         09-16-96         4         Florida Atlantic         Deerfield Beach, Fla.         FA-20           37         Riley, Elijah         S         6-0         205         06-12-98         3         Army         Port Jefferson, N.Y.         W(NYJ)-22           50         Roberts, Elandon         LB         6-1         238         04-22-94         8         Houston         Port Arthur, Texas         UFA(Mia)-2           11         t- Robinson II, Allen         WR         6-2         200         08-24-93         10         Penn State         Detroit, Mich.         T(LAR)-23           41         Robinson, Kenny         S         6-2         200         01-08-99         3         West Virginia         Wilkinsburg, Pa.         FA-23           93         Robinson, Mark         LB         5-11         235         08-14-99         2         Mississippi         Leesburg, Ga.         D7a-22           48         Roche, Quincy         LB         6-3         245         02-10-98         2         Mississippi         Leesburg, Ga.         D7a-23           2         Rudolph, Mason         OB         6-5         235         06-17-95         6         <		Pickens, George									17/12
37         Riley, Elijah         S         6-0         205         06-12-98         3         Army         Port Jefferson, N.Y.         W(NYJ)-22           50         Roberts, Elandon         LB         6-1         238         04-22-94         8         Houston         Port Arthur, Texas         UFA(Mia)-2           11 t - Robinson II, Allen         WR         6-2         20         08-24-93         10         Penn State         Detroit, Mich.         T(LAR)-23           41         Robinson, Kenny         S         6-2         200         01-08-99         3         West Virginia         Wilkinsburg, Pa.         FA-23           93         Robinson, Mark         LB         5-11         235         08-14-99         2         Mississippi         Leesburg, Ga.         D7a-22           48         Roche, Quincy         LB         6-3         245         02-10-98         2         Mississippi         Leesburg, Ga.         D7a-22           48         Roche, Quincy         LB         6-3         245         02-10-98         2         Mississippi         Leesburg, Ga.         D7a-22           2         Rudolph, Mason         QB         6-5         235         06-17-95         6         Oklahoma State		Pickett, Kenny						Pittsburgh	Oakhurst, N.J.		13/12
50         Roberts, Elandon         LB         6-1         238         04-22-94         8         Houston         Port Arthur, Texas         UFA(Mia)-2           11 t- Robinson II, Allen         WR         6-2         220         08-24-93         10         Penn State         Detroit, Mich.         T(LAR)-23           41         Robinson, Kenny         S         6-2         200         01-08-99         3         West Virginia         Wilkinsburg, Pa.         FA-23           93         Robinson, Mark         LB         5-11         235         08-14-99         2         Mississippi         Leesburg, Ga.         D7a-22           48         Roche, Quincy         LB         6-3         245         02-10-98         2         Miami         Randallstown, Md.         FA-23           2         Rudolph, Mason         OB         6-5         235         06-17-95         6         Oklahoma State         Rock Hill, S.C.         D3a-18           49         Russell, Chapelle         LB         6-1         230         01-20-97         3         Temple         Lakewood, N.J.         FA-22           34         Sullivan, Chandon         CB         5-11         189         08-07-96         6         Georgia State											17/2
11 t - Robinson II, Allen         WR         6-2 bit of LARY-23         10 bit of LARY-23         Detroit, Mich.         T(LARY-23 bit of LARY-23 bit of LARY-24 bit of LARY-23 bit of LARY-24 bi										W(NYJ)-22	4/0
41         Robinson, Kenny         S         6-2         200         01-08-99         3         West Virginia         Wilkinsburg, Pa.         FA-23           93         Robinson, Mark         LB         5-11         235         08-14-99         2         Mississippi         Leesburg, Ga.         D7a-22           48         Roche, Quincy         LB         6-3         245         02-10-98         2         Miami         Randallstown, Md.         FA-23           2         Rudolph, Mason         OB         6-5         235         06-17-95         6         Oklahoma State         Rock, Hill, S.C.         D3a-18           49         Russell, Chapelle         LB         6-1         230         01-20-97         3         Temple         Lakewood, N.J.         FA-22           73         Seumalo, Isaac         G         6-4         303         10-29-93         8         Oregon State         Corvallis, Ore.         UFA(Phi)-2           34         Sullivan, Chandon         CB         5-11         189         08-07-96         6         Georgia State         Winder, Ga.         FA-23           10         Trubisky, Mitch         CB         6-2         220         08-20-94         7         North Carolina </td <td></td> <td></td> <td></td> <td></td> <td></td> <td></td> <td></td> <td></td> <td></td> <td>UFA(Mia)-23</td> <td>17/17*</td>										UFA(Mia)-23	17/17*
93         Robinson, Mark         LB         5-11         235         08-14-99         2         Mississippi         Leesburg, Ga.         D7a-22           48         Roche, Quincy         LB         6-3         245         02-10-98         2         Mississippi         Leesburg, Ga.         D7a-22           2         Rudolph, Mason         QB         6-5         235         06-17-95         6         Oklahoma State         Rock Hill, S.C.         D3a-18           49         Russell, Chapelle         LB         6-1         230         01-20-97         3         Temple         Lakewood, N.J.         FA-22           73         Seumalo, Isaac         G         6-4         303         10-29-93         8         Oregon State         Corvallis, Ore.         UFA(Phi)-2           34         Sullivan, Chandon         CB         5-11         189         08-07-96         6         Georgia State         Winder, Ga.         FA-23           10         Trubisky, Mitch         QB         6-2         20         08-20-94         7         North Carolina         Mentor, Ohio         FA-22           29         Wallace, Levi         CB         6-0         179         06-12-95         6         Alabama											10/10*
48         Roche, Quincy         LB         6-3         245         02-10-98         2         Miami         Randallstown, Md.         FA-23           2         Rudolph, Mason         OB         6-5         235         06-17-95         6         Oklahoma State         Rock Hill, S.C.         D3a-18           49         Russell, Chapelle         LB         6-1         230         01-20-97         3         Temple         Lakewood, N.J.         FA-22           73         Seumalo, Isaac         G         6-4         303         10-29-93         8         Oregon State         Corvallis, Ore.         UFA(Phi)-2           34         Sullivan, Chandon         CB         5-11         189         08-07-96         6         Georgia State         Winder, Ga.         FA-23           10         Trubisky, Mitch         OB         6-2         220         08-20-94         7         North Carolina         Mentor, Ohio         FA-22           29         Wallace, Levi         CB         6-0         179         06-12-95         6         Alabama         Tucson, Ariz.         FA-22           30         Warren, Jaylen         RB         5-8         215         11-01-98         2         Oklahoma State											0/0*
2         Rudolph, Mason         QB         6-5         235         06-17-95         6         Oklahoma State         Rock Hill, S.C.         D3a-18           49         Russell, Chapelle         LB         6-1         230         01-20-97         3         Temple         Lakewood, N.J.         FA-22           73         Seumalo, Isaac         G         6-4         303         10-29-93         8         Oregon State         Corvallis, Ore.         UFA(Phi)-2           34         Sullivan, Chandon         CB         5-1         189         08-07-96         6         Georgia State         Winder, Ga.         FA-23           10         Trubisky, Mitch         OB         6-2         220         08-20-94         7         North Carolina         Mentor, Ohio         FA-22           29         Wallace, Levi         CB         6-0         179         06-12-95         6         Alabama         Tucson, Ariz.         FA-22           30         Warren, Jaylen         RB         5-8         215         11-01-98         2         Oklahoma State         Cottonwoods Heights, Utah         FA-22											4/2
49         Russell, Chapelle         LB         6-1         230         01-20-97         3         Temple         Lakewood, N.J.         FA-22           73         Seumalo, Isaac         G         6-4         303         10-29-93         8         Oregon State         Corvallis, Ore.         UFA(Phi)-2           34         Sullivan, Chandon         CB         5-1         189         08-07-96         6         Georgia State         Winder, Ga.         FA-23           10         Trubisky, Mitch         OB         6-2         220         08-20-94         7         North Carolina         Mentor, Ohio         FA-22           29         Wallace, Levi         CB         6-0         179         06-12-95         6         Alabama         Tucson, Ariz.         FA-22           30         Warren, Jaylen         RB         5-8         215         11-01-98         2         Oklahoma State         Cottonwoods Heights, Utah         FA-22											3/0*
73         Seumalo, Isaac         G         6-4         303         10-29-93         8         Oregon State         Corvallis, Ore.         UFA(Phi)-2           34         Sullivan, Chandon         CB         5-11         189         08-07-96         6         Georgia State         Winder, Ga.         FA-23           10         Trubisky, Mitch         QB         6-2         220         08-20-94         7         North Carolina         Mentor, Ohio         FA-22           29         Wallace, Levi         CB         6-0         179         06-12-95         6         Alabama         Tucson, Ariz.         FA-22           30         Warren, Jaylen         RB         5-8         215         11-01-98         2         Oklahoma State         Cottonwoods Heights, Utah         FA-22											0/0*
34         Sullivan, Chandon         CB         5-11         189         08-07-96         6         Georgia State         Winder, Ga.         FA-23           10         Trubisky, Mitch         QB         6-2         220         08-20-94         7         North Carolina         Mentor, Ohio         FA-22           29         Wallace, Levi         CB         6-0         179         06-12-95         6         Alabama         Tucson, Ariz.         FA-22           30         Warren, Jaylen         RB         5-8         215         11-01-98         2         Oklahoma State         Cottonwoods Heights, Utah         FA-22											0/0* 17/17*
10         Trubisky, Mitch         OB         6-2         220         08-20-94         7         North Carolina         Mentor, Ohio         FA-22           29         Wallace, Levi         CB         6-0         179         06-12-95         6         Alabama         Tucson, Ariz.         FA-22           30         Warren, Jaylen         RB         5-8         215         11-01-98         2         Oklahoma State         Cottonwoods Heights, Utah         FA-22											17/17* 17/10*
29         Wallace, Levi         CB         6-0         179         06-12-95         6         Alabama         Tucson, Ariz.         FA-22           30         Warren, Jaylen         RB         5-8         215         11-01-98         2         Oklahoma State         Cottonwoods Heights, Utah         FA-22											7/5
30 Warren, Jaylen RB 5-8 215 11-01-98 2 Oklahoma State Cottonwoods Heights, Utah FA-22											15/9
											16/0
70 TOWN TO THE DOT AND TO THE PERSON TO THE		,							•		10/10
										UFA(Chi)-23	17/13*
15 White, Cody WR 6-3 215 11-28-98 2 Michigan State Novi, Mich. FA-20											1/1

2023 NFL Record & Fact Book





# **PITTSBURGH STEELERS**

- \* Austin missed '22 season because of injury; Barcoo last active with Jacksonville in '20; Bradley last active with Cleveland in '21; Butler last active with Philadelphia in '20; Chisena played two games with Minnesota: Clark played 13 games with Tennessee; Dawson last active with Denver in '20; Fehoko played nine games with the Los Angeles Chargers; D.Fitzpatrick played one game with Tennessee; Golden played 17 games with Arizona; Green last active with Pittsburgh in '21; Harper last active with Carolina in '21; Herbig played 11 games with Arizona; Mann played 17 games with Washington; Huntley last active with Philadelphia in '21; Jones played four games with Arizona; Mann played 17 games with the New York Jets; Marshall last active with the New York Jets in '21; McCollum last active with Detroit in '21; Miller missed '22 season because of injury; Muse played 17 games with Seattle; Neal played 17 games with Tampa Bay; Peterson played 17 games with Minnesota; Roberts played 17 games with Miami; A.Robinson played 10 games with the Los Angeles Rams, K.Robinson last active with Carolina in '21; Roche played three games with the New York Giants; Rudolph active with Pittsburgh but did not play; Russell last active with Jacksonville in '21; Seumalo played 17 games with Chicago.
- t- Steelers traded for Robinson (LAR).

Players lost through unrestricted free agency (six): LB Devin Bush (SEA, 17 games in '22); S Terrell Edmunds (PHI, 15); LB Malik Reed (MIA, 14); OL Trenton Scott (WAS, eight); LB Robert Spillane (LV, 16); CB Cameron Sutton (DET, 16).

Also played with Steelers in '22—LB Ryan Anderson (five games); WR Chase Claypool (eight); DL Carlos Davis (one); C J.C. Hassenauer (17); LB Myles Jack (15); CB Josh Jackson (four); LB Jamir Jones (17); K Nick Sciba (one); DE Delontae Scott (two); WR Steven Sims (12); CB Quincy Wilson (one); K Matthew Wright (four).

#### FIRST-YEAR ROSTER

FIRSI-YEAR R	USIEK						
Name	Pos.	Ht.	Wt.	Birthdate	College	Hometown	How Acq.
Anderson, Spencer	OL	6-5	305	06-07-00	Maryland	Bowie, Md.	D7b
Benton, Keeanu	DT	6-4	309	07-17-01	Wisconsin	Janesville, Wis.	D2b
Byrd, Jordan	WR/RS	5-9	170	04-07-00	San Diego State	Albuquerque, N.M.	FA
Cook, Dylan (1)	T	6-5	280	01-11-98	Montana	Butte, Mont.	FA
Dunkle, William (1)	G	6-5	330	12-30-99	San Diego State	Chula Vista, Calif.	FA-22
Graham, Alfonzo	RB	5-9	180	03-20-00	Morgan State	Baltimore, Md.	FA
Herbig, Nick	LB	6-2	240	11-21-01	Wisconsin	Kauai, Hawaii	D4
Jones, Broderick	OT	6-5	311	05-16-01	Georgia	Lithonia, Ga.	D1
Morgan, Tanner	QB	6-2	215	04-17-99	Minnesota	Union, Ky.	FA
Ndukwe, Toby	LB	6-3	250	05-17-99	Sam Houston State	Richmond, Texas	FA
Nelson, Scott (1)	SS	6-2	203	07-20-99	Wisconsin	Detroit, Mich.	FA-22
Nyamwaya, James	DE	6-5	305	08-25-98	Merrimack	Andover, Mass.	FA
Perales, David	LB	6-3	255	04-09-99	Fresno State	Merced, Calif.	FA
Porter Jr., Joey	CB	6-2	193	07-26-00	Penn State	Bakersfield, Calif.	D2a
Pottebaum, Monte	FB	6-1	244	01-07-00	Iowa	Larchwood, Iowa	FA
Potter, B.T.	K	5-10	200	02-21-00	Clemson	Rock Hill, S.C.	FA
Trice Jr., Cory	DB	6-3	206	05-30-00	Purdue	Hopkinsville, Ky.	D7a
Washington, Darnell	TE	6-7	264	08-17-01	Georgia	Las Vegas, Nev.	D3
Wilcox, Chris (1)	CB	6-2	195	10-30-97	Brigham Young	Fontana, Calif.	FA
Williams, Rodney (1)	TE	6-4	235	04-10-00	Tennessee-Martin	Memphis, Tenn.	FA-22

The term <u>NFL Rookle</u> is defined as a player who is in his first season of professional football and has not been on the roster of another professional football team for any regular-season or postseason games. A <u>Rookle</u> is designated by an "R" on NFL rosters. Players who have been active in another professional football league or players who have NFL experience, including either preseason training camp or being on an Active List, or on Reserve/Injured or Reserve/Physically Unable to Perform for fewer than six regular-season games, are termed <u>NFL First-Year Players</u>. An <u>NFL First-Year Player</u> is designated by a "1" on NFL rosters. Thereafter, a player is credited with an additional year of experience for each season in which he accumulates six games on the Active List or Inactive List, or on Reserve/Injured or Reserve/Physically Unable to Perform.

Log on to www.steelers.com for an up-to-date roster.







#### **American Football Conference** South Division

460 Great Circle Road Nashville, TN 37228 Telephone: (615) 565-4000

Team Colors: Navy, Titans Blue, Red, Silver

#### **2023 SCHEDULE**

DDECEVCON

PKESE#	ASON	
Aua. 12	at Chicago	12:00 PM
	at Minnesota	
Aug. 25		
7 tag. 20	New England	
REGULA	AR SEASON	
Sept. 10	at New Orleans	12:00 PM
Sept. 17	L.A. Chargers	12:00 PM
	at Cleveland	
Oct. 1	Cincinnati	12:00 PM
	at Indianapolis	
Oct. 15		
	BYE	,
Oct. 29	Atlanta	12:00 PM
Nov. 2	at Pittsburgh (Thu)	7:15 PM
Nov. 12	at Tampa Bay	12:00 PM
Nov. 19	at Jacksonville	
Nov. 26	Carolina	12:00 PM
Dec. 3	Indianapolis	12:00 PM
Dec. 11	at Miami (Mon)	
Dec. 17	Houston	
Dec. 24	Seattle	
Dec 31	at Houston	

\*All times CT; During the Flex Scheduling Windows, the games initially scheduled for Sunday Night Football, Monday Night Football, and Thursday Night Football are tentatively scheduled and subject to change.

Stadium: Nissan Stadium One Titans Way Nashville, TN 37213 Opened: 1999

TBD Jacksonville .....

Capacity: 69,143

Playing Surface: Matrix Helix Turf

#### Training Camp:

Ascension Saint Thomas Sports Park 460 Great Circle Road Nashville, TN 37228

#### **CLUB OFFICIALS**

**OWNERSHIP** 

Chairman, Board of Directors:

Amy Adams Strunk Board of Directors: Kenneth S. Adams IV Barclay Adams Susan Lewis

#### EXECUTIVE LEADERSHIP

President and CEO: Burke Nihill Senior VP/Chief Marketing & Strategy Officer: Gil Beverly

Senior VP/Chief External & League Affairs Officer: Adolpho Birch III

Senior VP/Chief Financial Officer: Shannon Myers

Senior VP/Chief Revenue Officer: Adam Nuse Senior VP/Chief Operating Officer: Daniel Werly

# FOOTBALL EXECUTIVE LEADERSHIP

General Manager: Ran Carthon Head Coach: Mike Vrabel

#### VICE PRESIDENTS

VP/Team Operations: Brent Akers VP/Client Service & Hospitality: Stephanie Atkins

VP/Football Communications: Robbie Bohren VP/Finance: Patrick Byrd

VP/Compliance: Brooke Ellenberger VP/Facilities and Game Day Operations: Bob Flynn VP/Marketing & Communications: Kate Guerra
VP/Information Technology: Russ Hudson VP/Broadcasting: Mike Keith

VP/Business Intelligence: Alex Knodel VP/People & Culture: Allie Lessmiller VP/Football Administration: Vin Marino VP/Executive Director of the Titans

Foundation: Johari Matthews VP/Corporate Partnerships: Brad McClanahan VP/Executive Creative Director: Surf Melendez VP/Business Development: Ralph Ockenfels VP/Football Technology: Anthony Pastrana VP/Ticket Sales: Jim Rice

VP/Stadium Events & Experience: Ashlee Stokely VP/Sports Medicine: Todd Toriscelli VP/DEI Officer: Tina Tuggle

#### FOOTBALL DEPARTMENT LEADERSHIP & PLAYER PERSONNEL

Director of Security: John Albertson Head Equipment Manager: Joey Barranco Assistant General Manager, Strategy: Chad Brinker

Assistant General Manager, Personnel:

Anthony Robinson
Director of Player Engagement: Chic Ejiasi
Director of Pro Scouting: Brian Gardner
Director, Sports Fields: Terry Porch Director of College Scouting: Jon Salge Assistant Director of Pro Scouting: Kevin Turks Manager, Strategy: Bryce Wasserman National Scouts: Mike Boni, Dale Thompson Pro Scouts: Blaise Taylor, Brandon Taylor College Scouts: Casey Callahan, Patrick Callaway, T.J. Earley, Matt Miller,

Tom Roth, Wes Slay

Player Personnel Coordinator: Max Curtis Pro Scouting Coordinator: Rob Riederer Scouting Coordinator: Patrick Woo Scouting Assistants: Corey Cooper, Mical Johnson, Aaron Sanders

Lead Developer of Football Technology: Adam Bondi

Assistant Developer, Analytical Football Research: Matt Iammarino

#### COACHING HISTORY

Houston Oilers 1960-96 Tennessee Oilers 1997-98 (487-513-6)

Records include postseason games

1960-61	Lou Rymkus*	12-7-1
1961	Wally Lemm	10-0-0
1962-63	Frank (Pop) Ivy	17-12-0
1964	Sammy Baugh	4-10-0
1965	Hugh Taylor	4-10-0
1966-70	Wally Lemm	28-40-4
1971	Ed Hughes	4-9-1
1972-73	Bill Peterson**	1-18-0
1973-74	Sid Gillman	8-15-0
1975-80	O.A. (Bum) Phillips	59-38-0
1981-83	Ed Biles***	8-23-0
1983	Chuck Studley	2-8-0
1984-85	Hugh Campbell****	8-22-0
1985-89	Jerry Glanville	35-35-0
1990-94	Jack Pardee#	44-35-0
1994-2010	Jeff Fisher	147-126-0
2011-13	Mike Munchak	22-26-0
2014-15	Ken Whisenhunt##	3-20-0
2015-17	Mike Mularkey	21-22-0
2018-	Mike Vrabel	50-37-0

\* Released after five games in 1961

\*\* Released after five games in 1973 \*\*\* Resigned after six games in 1983

\*\*\*\* Released after 14 games in 1985

# Released after 10 games in 1994

## Released after seven games in 2015

#### PAID ATTENDANCE, 2022

Home 532,813 Away 587,720 Total 1 120 533

Single-game home record,

69,149, many times (last: 12/18/05) Single-season home record,

598,199 (2021)

#### 2023 DRAFT CHOICES

Rd Name	Pos	College
1 Peter Skoronski	T	Northwestern
2 Will Levis	QB	Kentucky
3 Tyjae Spears	RB	Tulane
5 Josh Whyle	TE	Cincinnati
6 Jaelyn Duncan	T	Maryland
7 Colton Dowell	WR	Tennessee-Martin



#### **2022 TEAM RECORD**

REGULAR SEASON	(7-10)	

REGULAR SEASON (7-10)								
Date	Opponent	- 1	Result					
Sept. 11	N.Y. GIANTS	L	20-21					
Sept. 19	at Buffalo	L	7-41					
Sept. 25	LAS VEGAS	W	24-22					
Oct. 2	at Indianapolis	W	24-17					
Oct. 9	at Washington	W	21-17					
Oct. 23	INDIANAPOLIS	W	19-10					
Oct. 30	at Houston	W	17-10					
Nov. 6	at Kansas City (OT)	L	17-20					
Nov. 13	DENVER	W	17-10					
Nov. 17	at Green Bay	W	27-17					
Nov. 27	CINCINNATÍ	L	16-20					
Dec. 4	at Philadelphia	L	10-35					
Dec. 11	JACKSONVILLE	L	22-36					
Dec. 18	at L.A. Chargers	L	14-17					
Dec. 24	HOUSTON	L	14-19					
Dec. 29	DALLAS	L	13-27					
Jan. 7	at Jacksonville	L	16-20					

#### SCORE BY PERIODS

Team	83	121	57	37	0 —	298
Opponents	57	103	105	91	3 —	359

#### **2022 TEAM STATISTICS**

LOLL TEXAMOTRI	Team	Орр.
Total First Downs	277	339
Rushing	104	93
Passing	153	215
Penalty	20	31
3rd Down: Made/Att	80/219	77/225
3rd Down Pct.	36.5	34.2
4th Down: Made/Att	9/17	19/26
4th Down Pct.	52.9	73.1
Possession Avg.	29:16	30:44
Total Net Yards	5045	5978
Avg. Per Game	296.8	351.6
Total Plays	992	1100
Avg. Per Play	5.1	5.4
Net Yards Rushing	2131	1307
Avg. Per Game	125.4	76.9
Total Rushes	487	390
Net Yards Passing	2914	4671
Avg. Per Game	171.4	274.8
Sacked/Yards Lost	49/313	39/264
Gross Yards	3227	4935
Att./Completions	456/285	671/439
Completion Pct.	62.5	65.4
Had Intercepted	11	14
Punts/Average	90/53.1	84/45.1
Net Punting Avg.	90/44.0	84/40.5
Penalties/Yards	111/956	115/836
Fumbles/Ball Lost	23/12	19/6
Touchdowns	34	41
Rushing	16	9
Passing	16	29
Returns	2	3

134

#### **2022 INDIVIDUAL STATISTICS**

PASSING	Att	Cmp	Yds	Cmp%	Yds/Att	TD	TD%	Int	Int%	LG	Sk/Lost	Rtng
Tannehill	325	212	2536	65.2	7.80	13	4.0	6	1.8	69	33/238	94.6
Dobbs	68	40	411	58.8	6.04	2	2.9	2	2.9	39	6/26	73.8
Willis	61	31	276	50.8	4.52	0	0.0	3	4.9	48	10/49	42.8
Henry	2	2	4	100.0	2.00	1	50.0	0	0.0	3t	0/0	118.8
Team	456	285	3227	62.5	7.08	16	3.5	11	2.4	69	49/313	85.3
Opponents	671	439	4935	65.4	7.35	29	4.3	14	2.1	75t	39/264	93.0

	TD	TD	TD	TD				
SCORING	Tot	Ru	Rec	Rt	PAT	FG	Saf	Pts
Bullock	0	0	0	0	28/28	17/20	0	79
Henry	13	13	0	0			0	78
Hilliard	4	0	4	0			0	24
Okonkwo	3	0	3	0			0	20
Westbrook-lkh	ine 3	0	3	0			0	18
Burks	2	0	1	1			0	12
Hooper	2	0	2	0			0	12
Tannehill	2	2	0	0			0	12
Woods	2	0	2	0			0	12
Shudak	0	0	0	0	1/1	3/4	0	10
Adams	1	0	0	1			0	6
Swaim	1	0	1	0			0	6
Willis	1	1	0	0			0	6
Lambo	0	0	0	0	3/4	0/0	0	3
Team	34	16	16		32/33		0	298
Onnonents	41	Q	20	3	32/3/	25/27	Λ	350

Opponents	41	9	29	3	32/34	25/27	0 359
2-Pt Conv	Okor	ıkwı	n Tea	am	1-1 (	ากกดกค	ents 3-7

RUSHING	No.	Yds	Avg	LG	TD
Henry	349	1538	4.4	56	13
Hilliard	22	145	6.6	30	0
Willis	27	123	4.6	17	1
Tannehill	34	98	2.9	17	2
Haskins	25	93	3.7	12	0
Burks	4	47	11.8	20	0
Dobbs	8	44	5.5	11	0
Ward	5	25	5.0	12	0
Chestnut	9	12	1.3	5	0
McMath	1	4	4.0	4	0
Okonkwo	3	2	0.7	6	0
Team	487	2131	4.4	56	16
Opponents	390	1307	3.4	68	9

570	1007	0.1	00	,
No.	Yds	Avg	LG	TD
53	527	9.9	41	2
41	444	10.8	24	2
33	444	13.5	51	1
33	398	12.1	69	0
32	450	14.1	48	3
25	397	15.9	63t	3
21	177	8.4	31	4
12	58	4.8	13	1
11	57	5.2	10	0
8	78	9.8	21	0
4	46	11.5	27	0
3	54	18.0	27	0
3	41	13.7	33	0
2	40	20.0	39	0
2	7	3.5	4	0
1	6	6.0	6	0
1	3	3.0	3	0
285	3227	11.3	69	16
439	4935	11.2	75t	29
	53 41 33 32 25 21 12 11 8 4 3 3 2 2 1 1 1 2	53 527 41 444 33 444 33 398 32 450 25 397 21 177 12 58 11 57 8 78 4 46 3 54 4 46 3 54 2 40 2 7 1 6 1 3 285 3227	53         527         9.9           41         444         10.8           33         444         13.8           33         398         12.1           32         450         14.1           25         397         15.9           21         177         8.48           11         57         5.2           8         78         9.8           4         46         11.5           3         54         18.0           3         41         13.7           2         40         20.0           2         7         3.5           1         6         6.0           1         3         3.0           285         3227         11.3	53         527         9,9         41           41         414         10.8         24           33         444         13.5         51           33         398         12.1         69           32         450         14.1         48           25         397         15.9         631           21         177         8.4         31           12         58         4.8         13           11         57         5.2         10           8         78         9.8         21           4         46         11.5         27           3         54         18.0         27           3         41         13.7         33           2         40         20.0         39           2         7         3.5         4           1         6         6.0         6           1         3         3.0         3           285         3227         11.3         69

INTERCEPTIONS	No.	Yds	Avg	LG	TD
Byard	4	57	14.3	28	0
Long	2	4	2.0	4	0
Adams	1	76	76.0	76t	1
Gibbens	1	7	7.0	7	0
McCreary	1	4	4.0	4	0
Mitchell	1	1	1.0	1	0
Fulton	1	0	0.0	0	0
Hooker	1	0	0.0	0	0
Kalu	1	0	0.0	0	0
Tart	1	0	0.0	0	0
Team	14	149	10.6	76t	1
Opponents	11	179	16.3	43t	1

PUNTING	No.	Yds	Avg	Net	TΒ	In20	LG	В
Stonehouse	90	4779	53.1	44.0	9	30	74	0
Team	90	4779	53.1	44.0	9	30	74	0
Onnonents	84	3789	45.1	40.5	4	32	69	0

PUNT						
RETURNS	Ret	FC	Yds	Avg	LG	TD
Board	14	5	147	10.5	19	0
Woods	11	14	90	8.2	21	0
Philips	5	2	62	12.4	46	0
Hilliard	2	0	4	2.0	4	0
Kinsey	2	3	0	0.0	0	0
Hooker	1	0	0	0.0	0	0
Thompson	1	0	0	0.0	0	0
Team	36	24	303	8.4	46	0
Opponents	59	11	636	10.8	27	0

KICKOFF RETURNS	No.	Yds	Avg	LG	TD
Haskins	19	414	21.8	37	0
Chestnut	10	215	21.5	33	0
Board	4	82	20.5	22	0
Cannon	2	33	16.5	19	0
Ward	1	25	25.0	25	0
Hilliard	1	23	23.0	23	0
Team	37	792	21.4	37	0
Opponents	32	648	20.3	54	0

FIELD					
GOALS	1-19	20-29	30-39	40-49	50+
Bullock	0/0	5/5	5/5	6/8	1/2
Shudak	0/0	1/1	2/3	0/0	0/0
Team	0/0	6/6	7/8	6/8	1/2
Opponents	0/0	7/7	10/10	6/7	2/3

SACKS	No.
Autry	.8.0
Simmons	.7.5
Walker	.7.0
Weaver	.5.5
Dupree	.4.0
Edwards	
Tart	
Cole	
N.Jones	
Okuayinonu	.0.5
Team	
Opponents	49 0

2023 NFL Record & Fact Book



#### 2023 COACHING STAFF

Mike Vrabel, Head Coach

Pro Career: Mike Vrabel became the 19th head coach in franchise history on Jan. 20, 2018. Enters 10th year as an NFL coach, in addition to three years as a college coach. Led the Titans to a 50-37 record in his first five seasons, including playoff appearances from 2019-21. His 50 wins were the most in franchise history for a head coach's first five complete seasons, and the total moved Vrabel into third place in team annals for total wins, behind Jeff Fisher (147) and Bum Phillips (59). In 2022, the Titans had the NFL's top-ranked rushing defense (76.9). In 2021, the Titans captured their second consecutive division title, marking the franchise's first back-to-back division crowns since 1960-62. It was the first time the team made the playoffs in three consecutive seasons since a seven-year postseason stretch from 1987-93. Named the 2021 Associated Press NFL Coach of the Year. In 2020, the Titans won their first AFC South title since 2008 and tied for second in total offense (396.4). In 2019, the Titans appeared in the AFC Championship Game for the first time since 2002. Spent four seasons with the Houston Texans, as linebackers coach (2014-16) and defensive coordinator (2017). Texans won two division titles (2015, 2016) during his tenure. Houston's 2016 defense ranked first overall in the NFL (301.3) for the first time in franchise history. Career record: 50-37.

Background: Vrabel was a defensive lineman for the Ohio State Buckeyes (1993-96). Earned back-to-back All-America honors and was twice named Big Ten Conference Defensive Lineman of the Year (1995 and 1996). Third-round 1997 draft pick of the Pittsburgh Steelers (1997-2000) and played for the New England Patriots (2001-08) and Kansas City Chiefs (2009-10). With the Patriots, he earned Pro Bowl and first-team All-Pro honors in 2007 and was a member of three Super Bowl championship squads. Coached collegiately at Ohio State (2011-13)

Personal: Born Aug. 14, 1975, in Akron, Ohio. He and his wife, Jennifer, are the parents of two sons, Tyler and Carter.

#### ASSISTANT COACHES

Craig Aukerman, special teams; born Nov. 22, 1976; McComb, Ohio. Defensive back/wide receiver Findlay 1995-98. No pro playing experience. College coach: Findlay 2000, Milami (Ohio) 2001-02 and 2005-08, Western Kentucky 2003-04, Kento State 2009. Pro coach: Denver Broncos 2010, Jacksonville Jaguars 2011-12, San Diego Chargers 2013-16. Joined Titans in 2017.

Brian Bell, assistant director of sports performance; born April 4, 1984; Kettering, Md. Tight end Kent State 2002-06. No pro playing experience. College coach: Penn State 2012-13. Pro coach: Houston Texans 2015-17. Joined Titans in 2018.

Scott Booker, safeties; born Oct. 7, 1980; Pittsburgh, Pa. Safety Kent State 1999-2002. No pro playing experience. College coach: Kent State 2003-08, Western Kentucky 2009, Notre Dame 2010-16, Nebraska 2017. Pro coach: Joined Titans in 2018

Shane Bowen, defensive coordinator; born Dec. 9, 1986; Pickerington, Ohio. Linebacker Georgia Tech 2006-08. No pro playing experience. College coach: Georgia Tech 2009-11, Ohio State 2012, Kennesaw State 2013-15. Pro coach: Houston Texans 2016-17. Joined Titans in 2018.

Kylan Butler, offensive assistant; born July 5, 1990; Oakland, Calif. Running back Arizona 200913. No pro playing experience. College coach: Arizona 2014-16, Glenville State 2017-18, Morehead State 2019-20. Pro coach: Joined Titans in 2021.

Ryan Crow, outside linebackers: born Jan. 27, 1988; Kalamazoo, Mich. Linebacker Bowling Green State 2007-10. No pro playing experience. College coach: Florida 2010, Purdue 2011-13, Baldwin Wallace 2014-16, Ohio State 2017. Pro coach: Joined Titans in 2018.

Tony Dews, tight ends; born June 6, 1973; Lynchburg, Va. Tight end Liberty 1992-95. No pro playing experience. College coach: Liberty 1997, Millersville 1998, West Virginia 1999-2001, 2007 and 2017, California (Pa.) 2002, Holy Cross 2003, Central Michigan 2004-05, Nevada-Las Vegas 2006, Michigan 2008-10, Pittsburgh 2011, Arizona 2012-16. Pro coach: Joined Titans in 2018.

Justin Hamilton, defensive quality control; born Sept. 17, 1982, Norton, Va. Defensive back, running back, wide receiver Virginia Tech 2002-05. Pro safety Cleveland Browns 2006, Washington Redskins 2008. College coach: Virginia-Wise 2011-13, Virginia Military Institute 2014-17, Virginia Tech 2018-22. Pro coach: Joined Titans in 2023.

Chris Harris, defensive pass game coordinator/cornerbacks: born Aug. 6, 1982; Little Rock, Ark. Safety Louisiana-Monroe 2001-04. Pro safety Chicago Bears 2005-06 and 2010-11, Carolina Panthers 2007-09, Detroit Lions 2011, Jacksonville Jaguars 2012. No college coaching experience. Pro coach: Chicago Bears 2013-14, San Diego/Los Angeles Chargers 2016-19, Washington Commanders 2020-22. Joined Titans in 2023.

Jason Houghtaling, offensive line; born March 11, 1981; Walton, N.Y. Defensive lineman Lafayette 1999. No pro playing experience. College coach: Wagner 2006-09, 2011-12 and 2014-19 (head coach 2015-19), Hudson Valley (head coach) 2010, Cornell 2013, Colgate 2020. Pro coach: Joined Titans in 2021.

Matt Jones, offensive line assistant; born Oct. 12, 1983; Chicago, III. Attended Eastern Illinois. No college or pro playing experience. College coasint Francis (III.) 2009-10, Avila 2011-12, Villanova 2013, Tulane 2014-15, Jackson State 2016, Texas

Southern 2017-18, Tennessee-Martin 2019-22. Pro coach: Joined Titans in 2023.

Tim Kelly, offensive coordinator; born Aug. 17, 1986; Chicago Heights, III. Defensive tackle Eastern Illinois 2004-07. No pro playing experience. College coach: Illinois Wesleyan 2008-09, Minnesota State-Moorhead 2010, Ball State 2011, Penn State 2012-13. Pro coach: Houston Texans 2014-21. Joined Titans in 2022.

Bobby King, inside linebackers; born June 29, 1978; Louisville, Ky. Defensive lineman Texas El-Paso 1998-2000. No pro playing experience. College coach: Texas El-Paso 2002-03, West Texas A&M 2005 and 2008-09, Baylor 2006-07. Pro coach: Dallas Cowboys 2010, Houston Texans 2011-13 and 2017-21, San Diego Chargers 2014-16. Joined Titans in 2022.

Zak Kuhr, inside linebackers assistant; born April 19, 1988. Attended Florida. No college or pro playing experience. College coach: Edward Waters 2009-10, Ohio State 2011-12, Old Dominion 2013, James Madison 2014-15, Rutgers 2016, Texas State 2017-18, Texas 2019. Pro coach: Joined Titans in 2020.

Anthony Levine, special teams assistant; born March 27, 1987; Abbeville, La. Defensive back Tennessee State 2006-09. Pro defensive back/line-backer Green Bay Packers 2010-11, Baltimore Ravens 2012-21. No college coaching experience. Pro coach: Baltimore Ravens 2022. Joined Titans in 2023.

Lori Locust, defensive quality control: born April 27, 1964; Philadelphia, Pa. Attended Temple. Semi-pro defensive end/linebacker Central Penn Vipers 2004-08. No college coaching experience. Pro coach: York Capitals (AIF) 2015, Central Penn Capitals (NAL) 2016, Lehigh Valley Steelhawks (NAL) 2017-18, Baltimore Ravens 2018, Birmingham Iron (AAF) 2019, Tampa Bay Buccaneers 2019-22. Joined Titans in 2023.

Charles London, pass game coordinator/quarterbacks; born Aug. 12, 1975; Fairfax, Va. Running back Duke 1993-95. No pro playing experience. College coach: Duke 2004-06, Penn State 2012-13. Pro coach: Chicago Bears 2007-09 and 2018-20, Tennessee Titans 2011, Houston Texans 2014-17, Atlanta Falcons 2021-22. Rejoined Titans in 2023.

Clinton McMillan, defensive assistant; born June 25, 1985; Haines City, Fla. Defensive tackle Florida 2003-07. No pro playing experience. College coach: Marshall 2014-16, Ohio Dominican 2017, Tennessee-Martin 2017-19, Florida State 2020. Pro coach: Joined Titans in 2021.

Rob Moore, wide receivers; born Sept. 27, 1968; Hempstead, N.Y. Wide receiver Syracuse 1986-90. Pro wide receiver New York Jets 1990-94, Arizona Cardinals 1995-2001. College coach: Phoenix JC



2009, Syracuse 2010-13. Pro coach: Buffalo Bills 2014. Oakland Raiders 2015-17. Joined Titans in 2018.

Pat O'Hara, passing game analyst; born Sept. 27, 1968; Santa Monica, Calif. Quarterback Southern California 1987-90. Pro quarterback Tampa Bay Buccaneers 1991, Ohio Glory (WLAF) 1992, San Diego Chargers 1992, Orlando Predators (AFL) 1995-2000, Toronto Phantoms (AFL) 2001-02, Tampa Bay Storm (AFL) 2003-06. Pro coach: Tampa Bay Storm (AFL) 2005-08, Los Angeles Avengers (AFL) 2009 (head coach), Tri-Cities Fever (IFL) 2009 (head coach), Orlando Predators (AFL) 2010-11 (head coach), New Orleans VooDoo (AFL) 2012-14 (head coach), Houston Texans 2015-17. Joined Titans in 2018.

Justin Outten, run game coordinator/running backs; born Oct. 26, 1983. Center Syracuse 2002-06. No pro playing experience. College coach: Syracuse 2007. Pro coach: Atlanta Falcons 2016-18, Green Bay Packers 2019-21, Denver Broncos 2022. Joined Titans in 2023.

Frank Piraino, director of sports performance; born Jan. 26, 1980: Cleveland, Ohio, Attended Akron, No. college or pro playing experience. College coach: Michigan State 2003-04, Notre Dame 2004, Florida 2005-09, Marshall 2010, Temple 2011-12, Boston College 2013-18. Pro coach: Joined Titans in 2019.

Tom Quinn, special teams assistant; born Jan. 27, 1968; Pasadena, Calif. Linebacker Arizona 1986-90. No pro playing experience. College coach: Davidson 1991, James Madison 1992-94, Boston University 1995, Holy Cross 1996-98, San Jose State 1999-2001, Stanford 2002-05, Army 2022. Pro coach: New York Giants 2006-21. Joined Titans

Tyler Rouse, sports performance assistant; born Feb. 16, 1995; Syracuse, N.Y. Running back Boston College 2013-16. No pro playing experience. College coach: Boston College 2017-20, Colorado State 2021. Pro coach: Joined Titans in John Streicher, director of football administration. Attended Ohio State. No college or pro playing experience. College coach: Ohio State 2012-13, James Madison 2014-15, Texas State 2016-17. Pro coach: Joined Titans in 2018.

Mike Sullivan, assistant offensive line; born Dec. 22, 1967; Chicago, III. Offensive lineman Miami (Fla.) 1986-90. Pro offensive lineman Dallas Cowboys 1991, Tampa Bay Buccaneers 1992-95. College coach: Miami (Fla.) 2000, Western Michigan 2005-06. Pro coach: Cleveland Browns 2001-04, 2007-08 and 2013, San Diego Chargers 2009-12. Joined Titans in 2014.

Terrell Williams, assistant head coachdefense/defensive line: born June 19, 1974: Los Angeles, Calif. Nose guard East Carolina 1995-98. No pro playing experience. College coach: Fort Scott (Kan.) CC 1998, North Carolina A&T 1999-2001, Youngstown State 2002-03, Akron 2004-05, Purdue 2006-09. Texas A&M 2010-11. Pro coach: Oakland Raiders 2012-14, Miami Dolphins 2015-17. Joined Titans in 2018.

#### RECORD HOLDERS

S—CAREER								
Eddie George, 1996-2003 10,009								
Warren Moon, 1984-93								
Warren Moon, 1984-93								
Ernest Givins, 1986-94 542								
Ernest Givins, 1986-94 7,935								
Jim Norton, 1960-68								
Brett Kern, 2009-21								
Billy Johnson, 1974-80								
Bobby Jancik, 1962-67								
Al Del Greco, 1991-2000								
Derrick Henry, 2016-22								
Al Del Greco, 1991-2000 1,060								
Ray Childress, 1985-95								
INDIVIDUAL RECORDS—SINGLE SEASON								

ı	IINL	ハハIL	JUAL	KE(	COKD2-	-2111	GLE	SEASON
	_		011	`				0000

MIDITID OF ILL TILL OUTED	0 0.1022 02.10011
Rushing (Yds.)	Derrick Henry, 2020
Passing (Yds.)	Warren Moon, 1991
Passing (TDs)	George Blanda, 1961
Receiving (No.)	Charlie Hennigan, 1964
Receiving (Yds.)	Charlie Hennigan, 1961 1,746
Interceptions	Fred Glick, 1963
•	Mike Reinfeldt, 1979
Punting (Avg.)	Ryan Stonehouse, 2022 **53.1
Punt Return (Avg.)	Billy Johnson, 1977
Kickoff Return (Avg.)	Darius Jennings, 2018
Field Goals	Al Del Greco, 1998
Touchdowns (Tot.)	Earl Campbell, 1979
Points	Al Del Greco, 1998
	Ryan Succop, 2017
*Sacks	William Fuller, 1991

# INDIVIDUAL RECORDS—SINGLE GAME

INDIVIDUAL RECOR	RDS—SINGLE GAME
Rushing (Yds.)	Derrick Henry, 1-3-21
Passing (Yds.)	Warren Moon, 12-16-90
Passing (TDs)	George Blanda, 11-19-61 **7
Receiving (No.)	Charlie Hennigan, 10-13-61
	Sid Blanks, 9-12-64
	Haywood Jeffires, 10-13-91
	Drew Bennett, 12-19-04
Receiving (Yds.)	Charlie Hennigan, 10-13-61
Interceptions	Many times
	Last time by Kevin Byard, 10-22-17
Field Goals	Rob Bironas, 10-21-07
Touchdowns (Tot.)	Billy Cannon, 12-10-61
Points	Billy Cannon, 12-10-61
*Sacks	William Fuller, 11-28-93 4.0

\*Sacks became an official statistic in 1982 \*\*NFL Record





#### 2023 VETERAN ROSTER

20	23 VETERAN RO	STE	R							
						NFL				'22 Games/
	Name	Pos.			Birthdate		College	Hometown	How Acq.	Starts
2	Al-Shaair, Azeez		6-2	228	8/4/97	5	Florida Atlantic	Tampa, Fla.	UFA(SF)-23	12/9*
96	Autry, Denico		6-5	285	7/15/90	10	Mississippi State	Albemarle, N.C.	UFA(Ind)-21	12/8
23	Avery, Tre		5-11	181	2/26/97	2	Rutgers	Baltimore, Md.	FA-22	14/3
55	Brewer, Aaron	G/C	6-1	295	10/28/97	4	Texas State	Dallas, Texas	FA-20	17/17
60	Brunskill, Daniel	OL	6-5	300	1/27/94	5	San Diego State	Valley Center, Calif.	UFA(SF)-23	14/2*
16	Burks, Treylon		6-2	225	3/23/00	2	Arkansas	Warren, Ark.	D1-22	11/6
31	Byard, Kevin	S	5-11	212	8/17/93	8	Middle Tennessee State	Lithonia, Ga.	D3-16	17/17
45	Campbell, Chance	LB	6-2	232	10/8/99	2	Mississippi	Ellicott City, Md.	D6b-22	0*
36	Chestnut, Julius		5-11	228	10/26/00	2	Sacred Heart	Bowie, Md.	FA-22	6/0
46	Cox, Morgan	LS	6-4	233	4/26/86	14	Tennessee	Collierville, Tenn.	UFA(Bal)-21	17/0
71	Dillard, Andre	T	6-5	315	10/3/95	5	Washington State	Woodinville, Wash.	UFA(Phi)-23	12/0*
3	Farley, Caleb	CB	6-2	197	11/2/98	3	Virginia Tech	Maiden, N.C.	D1-21	9/1
26	Fulton, Kristian	CB	5-11	197	9/3/98	4	LSU	New Orleans, La.	D2-20	11/11
57	Gifford, Luke	LB	6-3	243	8/28/95	5	Nebraska	Lincoln, Neb.	UFA(Dal)-23	16/0*
25	Haskins, Hassan	RB	6-2	228	11/26/99	2	Michigan	St. Louis, Mo.	D4a-22	15/1
22	Henry, Derrick	RB	6-3	247	1/4/94	8	Alabama	Yulee, Fla.	D2c-16	16/16
37	Hooker, Amani	S	5-11	210	6/14/98	5	Iowa	Minneapolis, Minn.	D4-19	9/9
35	Jackson, Chris	DB	5-10	193	4/13/98	4	Marshall	Tallahassee, Fla.	D7b-20	1/0
73	Jones, Jamarco	OL	6-4	293	6/4/96	6	Ohio State	Chicago, III.	UFA(Sea)-22	0*
90	Jones, Naquan	DT	6-3	313	2/5/98	3	Michigan State	Evanston, III.	FA-21	11/1
49	Key, Arden	OLB	6-5	240	5/3/96	6	LSU	Atlanta, Ga.	UFA(Jac)-23	17/3*
58	Landry III, Harold	OLB	6-2	252	6/5/96	6	Boston College	Spring Lake, N.C.	D2-18	0*
720	Leglue, John	T	6-7	310	4/17/96	2	Tulane	Alexandria, La.	FA-23	0*
62	Levin, Corey	C/G	6-4	307	8/12/94	5	Chattanooga	Dacula, Ga.	FA-21	17/3
21	McCreary, Roger	CB	5-11	190	2/10/00	2	Auburn	Mobile, Ala.	D2-22	17/17
13	McMath, Racey	WR	6-3	217	6/14/99	3	LSU	New Orleans, La.	D6a-21	5/0
24	Molden, Elijah	CB	5-10	192	1/30/99	3	Washington	West Linn, Ore.	D3b-21	2/1
11	Moore, Chris	WR	6-1	200	6/16/93	8	Cincinnati	Tampa, Fla.	UFA(Hou)-23	16/7*
0	Murphy-Bunting, Sean	CB	6-0	195	6/19/97	5	Central Michigan	Macomb, Mich.	UFA(TB)-23	12/5*
47	Niemann, Ben	LB	6-2	235	7/27/95	6	Iowa	Sycamore, III.	UFA(Ari)-23	17/9*
85	Okonkwo, Chig	TE	6-3	238	9/8/99	2	Maryland	Powder Springs, Ga.	D4b-22	17/8
59	Okuayinonu, Sam	OLB	6-1	269	5/1/98	2	Maryland	Lowell, Mass.	FA-22	6/0
78	Petit-Frere, Nicholas	OL	6-5	316	9/15/99	2	Ohio State	Tampa, Fla.	D3a-22	16/16
18	Philips, Kyle	WR	5-11	189	6/17/99	2	UCLA	San Marcos, Calif.	D5-22	4/0
86	Rader, Kevin	TE	6-4	250	4/26/95	3	Youngstown State	Pittsburgh, Pa.	FA-22	14/2
75	Radunz, Dillon	OL	6-6	301	3/28/98	3	North Dakota State	Becker, Minn.	D2-21	11/4
56	Rice, Monty	LB	6-0	233	1/8/99	3	Georgia	Huntsville, Ala.	D3a-21	13/6
70	Roos, Jordan	G	6-3	302	7/6/93	4	Purdue	Celina, Texas	FA-21	7/3
72d	Shelvin, Tyler	NT	6-3	346	7/22/98	2	LSU	Lafayette, La.	FA-23	2/0*
98	Simmons, Jeffery	DT	6-4	305	7/28/97	5	Mississippi State	Macon, Miss.	D1-19	15/15
4	Stonehouse, Ryan	Р	5-10	193	5/11/99	2	Colorado State	La Verne, Calif.	FA-22	17/0
17	Tannehill, Ryan	QB	6-4	217	7/27/88	12	Texas A&M	Big Spring, Texas	T(Mia)-19	12/12
93	Tart, Teair	DT	6-2	304	2/28/97	4	Florida International	Philadelphia, Pa.	FA-20	16/16
29	Thompson, Josh	DB	6-0	194	10/20/98	2	Texas	Nacogdoches, Texas	FA-22	6/0
33	Ward, Jonathan	RB	6-0	202	9/30/97	4	Central Michigan	Kankakee, III.	FA-22	3/0
99	Weaver, Rashad	OLB	6-4	259	11/10/97	3	Pittsburgh	Fort Lauderdale, Fla.	D4b-21	16/4
88	Wesco, Trevon	TE	6-3	267	9/12/95	5	West Virginia	Martinsburg, W.Va.	UFA(Chi)-23	14/1*
15	Westbrook-Ikhine, Nick	WR	6-2	211	3/21/97	4	Indiana	Lake Mary, Fla.	FA-20	17/13
7	Willis, Malik	QB	6-1	219	5/25/99	2	Liberty	Atlanta, Ga.	D3b-22	8/3

\* Al-Shaair played 12 games with San Francisco; Brunskill played 14 games with San Francisco; Campbell missed '22 season because of injury; Dillard played 12 games with Philadelphia; Gifford played 16 games with Dallas; J.Jones missed '22 season because of injury; Key played 17 games with Jacksonville; Landry missed '22 season because of injury; Leglue last active with Pittsburgh in '21; Moore played 16 games with Houston; Murphy-Bunting played 12 games with Tampa Bay; Niemann played 17 games with Arizona; Shelvin played two games with Chicago.

Players lost through unrestricted free agency (12): OLB Tarell Basham (CIN, five games in '22); T Le'Raven Clark (PIT, 13); ILB Dylan Cole (CHI, 15); WR Chris Conley (SF, seven); T Dennis Daley (ARI, 17); G Nate Davis (CHI, 12), QB Joshua Dobbs (CLE, two); TE Austin Hooper (LV, 17); DB Lonnie Johnson (NO, 12); ILB David Long (MIA, 12); DT Kevin Strong (ARI, 16); DE DeMarcus Walker (CHI, 17).

Also played with Titans in '22—OLB Ola Adeniyi (three games), DB Ugo Amadi (two), WR C.J. Board (four), K Randy Bullock (15), RB Trenton Cannon (two), FB Tory Carter (nine), ILB Zach Cunningham (six), OLB Bud Dupree (11), DE Mario Edwards (13), WR Dez Fitzpatrick (one), WR Josh Gordon (two), DE Da'Shawn Hand (one), CB Davontae Harris (six), RB Dontrell Hilliard (12), WR Cody Hollister (11), C Ben Jones (12), LB Joe Jones (15), DB Joshua Kalu (16), K Josh Lambo (one), T Taylor Lewan (two), CB Greg Mabin (six), CB Terrance Mitchell (11), S A.J. Moore (one), C Daniel Munyer (two), DT Larrell Murchison (five), OLB Wyatt Ray (one), CB John Reed (three), ILB Joe Schobert (six), TE Geoff Swaim (17), OLB Derrek Tuszka (one), WR Robert Woods (17).





FIRST-YEAR ROS	STER						
Name	Pos.	Ht.	Wt.	Birthdate	College	Hometown	How Acq.
Brooks, Curtis (1)	DT	6-2	287	2/6/98	Cincinnati	Danville, Va.	FA-22
Brown, Mike (1)	S	6-2	222	4/7/99	Miami (Ohio)	Grand Rapids, Mich.	FA-22
Brown, Shakel	DT	6-3	295	12/4/98	Troy	Miami, Fla.	FA
Carter, Shyheim (1)	DB	5-10	194	12/15/97	Alabama	Kentwood, La.	FA-22
Copeland, Jacob	WR	5-11	201	7/20/99	Maryland	Pensacola, Fla.	FA
Davis, LJ	DB	6-1	203	12/30/98	Northern Arizona	Los Angeles, Calif.	FA
Dowell, Colton	WR	6-3	212	4/19/99	Tennessee-Martin	Lebanon, Tenn.	D7
Duncan, Jaelyn	OL	6-6	306	7/8/00	Maryland	New Carrollton, Md.	D6
Empey, James	С	6-3	297	10/27/96	Brigham Young	American Fork, Utah	FA
Garror, Eric	DB	5-8	174	3/31/00	Louisiana-Lafayette	Mobile, Ala.	FA
Gibbens, Jack (1)	LB	6-3	242	11/24/98	Minnesota	Bulverde, Texas	FA-22
Harrison, Tre'Shaun	WR	5-11	188	6/26/00	Oregon State	Seattle, Wash.	FA
Holmes, Gavin	WR	5-10	200	9/29/98	Baylor	Justin, Texas	FA
Jackson, Kearis	WR	5-11	196	12/9/99	Georgia	Fort Valley, Ga.	FA
Jackson, Matthew	S	6-1	209	11/9/98	Eastern Kentucky	Nashville, Tenn.	FA
Johnson, Zack (1)	OL	6-6	301	11/14/93	North Dakota State	Blaine, Minn.	FA-22
Jones Jr., Steven	CB	5-10	188	1/1/99	Appalachian State	Rockingham, N.C.	FA
Jones, Tyreque	S	6-2	195	1/4/99	Boise State	San Bernardino, Calif.	FA
Kendall, Anthony	CB	5-10	177	12/17/99	Baldwin Wallace	Port Richey, Fla.	FA
Kinsey, Mason (1)	WR	5-10	202	8/29/98	Berry College	Demorest, Ga.	FA-21
Levis, Will	QB	6-4	229	6/27/99	Kentucky	Madison, Conn.	D2
Marsh, Armani	DB	5-9	182	2/17/99	Washington State	Spokane, Wash.	FA
McClelland, Chuck	RB	5-10	192	4/10/99	Cincinnati	Homerville, Ga.	FA
McCloud, Zach (1)	OLB	6-2	235	4/22/98	Miami (Fla.)	Lantana, Fla.	FA-22
McLendon Jr., TK	DE	6-4	275	2/27/99	Eastern Kentucky	Soperton, Ga.	FA
Murphy, Caleb	OLB	6-3	254	12/15/99	Ferris State	Dowagiac, Mich.	FA
Newman, Xavier (1)	C/G	6-2	297	8/4/99	Baylor	Desoto, Texas	FA-22
Odukoya, Thomas (1)	TE	6-6	253	5/5/97	Eastern Michigan	Almere, Netherlands	FA-22
Ojukwu, John	OL	6-5	309	1/9/99	Boise State	Boise, Idaho	FA
Peevy, Jayden (1)	DT	6-5	308	9/3/99	Texas A&M	Bellaire, Texas	FA-22
Reese IV, Otis	LB	6-3	214	7/2/98	Mississippi	Leesburg, Ga.	FA
Rigg, Justin (1)	TE	6-6	259	3/13/98	Kentucky	Springboro, Ohio	FA
Roberson Jr., Reggie (1)	WR	5-11	193	10/14/98	Southern Methodist	Desoto, Texas	FA-22
Rupcich, Andrew (1)	T	6-6	318	4/1/99	Culver-Stockton	Wonder Lake, III.	FA-22
Rush, Thomas	OLB	6-3	251	1/31/00	Minnesota	Marysville, Ohio	FA
Shudak, Caleb (1)	K	5-7	177	11/19/97	Iowa	Council Bluffs, Iowa	FA-22
Skoronski, Peter	OL	6-4	313	7/31/01	Northwestern	Park Ridge, III.	D1
Spears, Tyjae	RB	5-11	195	6/15/01	Tulane	Ponchatoula, La.	D3
Whyle, Josh	TE	6-7	248	9/8/99	Cincinnati	Cincinnati, Ohio	D5
Wolff, Trey	K	6-4	205	2/22/00	Texas Tech	Spring, Texas	FA

The term <u>NFL Rookle</u> is defined as a player who is in his first season of professional football and has not been on the roster of another professional football team for any regular-season or postseason games. A <u>Rookle</u> is designated by an "R" on NFL rosters. Players who have been active in another professional football league or players who have NFL experience, including either preseason training camp or being on an Active List or Inactive List, or on Reserve/Injured or Reserve/Physically Unable to Perform for fewer than six regular-season games, are termed <u>NFL First-Year Players</u>. An <u>NFL First-Year Player</u> is designated by a "1" on NFL rosters. Thereafter, a player is credited with an additional year of experience for each season in which he accumulates six games on the Active List, or on Reserve/Injured or Reserve/Physically Unable to Perform.

Log on to www.TennesseeTitans.com for an up-to-date roster.




# The NFC

Arizona Cardinals	141
Atlanta Falcons	
Carolina Panthers	153
Chicago Bears	
Dallas Cowboys	165
Detroit Lions	171
Green Bay Packers	177
Los Angeles Rams	183
Minnesota Vikings	189
New Orleans Saints	195
New York Giants	
Philadelphia Eagles	207
San Francisco 49ers	
Seattle Seahawks	219
Tampa Bay Buccaneers	
Washington Commondaya	221









#### **ARIZONA CARDINALS**



#### **National Football Conference** West Division

Dignity Health Arizona Cardinals Training Center 8701 S. Hardy Drive Tempe, AZ 85284 Telephone: (602) 379-0101

Team Colors: Cardinal Red, Black and White

#### 2023 SCHEDULE

**PRESEASON** 

INLULI	IJON	
Aug. 11	Denver	7:00 PM
Aug. 19	Kansas City	5:00 PM
Aug. 26	at Minnesota	10:00 AM
3		
REGUL/	AR SEASON	
Sept. 10	at Washington	10:00 AM
Sept. 17	N.Y. Giants	1:05 PM
Sept. 24	Dallas	1:25 PM
Oct. 1	at San Francisco	1:25 PM
Oct. 8	Cincinnati	1:05 PM
Oct. 15	at L.A. Rams	1:25 PM
Oct. 22	at Seattle	1:05 PM
Oct. 29	Baltimore	1:25 PM
Nov. 5	at Cleveland	
Nov. 12	Atlanta	2:05 PM
Nov. 19	at Houston	
Nov. 26	L.A. Rams	
Dec. 3	at Pittsburgh	11:00 AM
	BYE	
Dec. 17	San Francisco	2:05 PM
Dec. 24	at Chicago	2:25 PM
Dec. 31	at Philadelphia	
TBD	Seattle	
* A // 4!	- MCT During the	

\*All times MST; During the Flex Scheduling Windows, the games initially scheduled for Sunday Night Football, Monday Night Football, and Thursday Night Football are tentatively scheduled and subject to change.

Stadium: State Farm Stadium 1 Cardinals Drive Glendale, AZ 85305

Opened: 2006 Capacity: 65,000 Playing Surface: Grass

Training Camp:

State Farm Stadium Glendale, AZ 85305

#### **CLUB OFFICIALS**

Owner: Michael Bidwill General Manager: Monti Ossenfort Chief Financial Officer: Greg Lee General Counsel: David Koeninger Chief People Officer: Shaun Mayo Assistant General Manager: Dave Sears Vice President, Player Personnel: Quentin Harris

Senior Vice President, Media Relations: Mark Dalton

Senior Vice President, Marketing: Lisa Manning

Senior Vice President, Business Development: Steve Ryan Vice President, Football Operations &

Facilities: Matt Caracciolo Vice President, Technology: Mark Feller Vice President, Security:

Patrick Foster Vice President, Broadcasting/Digital Content: Tim DeLaney

Vice President, Business Development: Mike laquinta

Vice President, Partner Service & Activation: Scott Coleman Vice President, Ticketing: Steve Bomar Director, Football Administration:

Matt Harriss Director, Player Personnel: Dru Grigson Assistant Director, Player Personnel: Rob Kisiel

Director, Pro Personnel: Glen Fox Director, College Scouting: Josh Scobey National Scout: John Mancini Western Regional Scout: Chris Culmer Central Regional Scout: Zac Canty Eastern Regional Scout: Luke Palko Assistant Director, College Scouting:

Ryan Gold Director, Player Engagement: Josh Marriner

Director, Stadium Operations: Lacey Probst

Scouts: Andrew Caskin, Zach Devlin, Chad Jenkins, Alfonza Knight, Keegan Leyrer, Alex Valles, Darius Vinnett

Manager, Football Analytics & Research: Charlie Adkins

Video Director: Jeff Wallo Assistant Video Director: Craig Norgren Video Assistants: Spencer Missioreck, Shelby Meyer

Head Athletic Trainer: Drew Krueger Assistant Athletic Trainers:

Jeff Herndon, Chad Cook, Dano Norceide

Director of Rehabilitation/Physical Therapist: Derek Garris Equipment Manager: Jeff Schwimmer Assistant Equipment Managers:

Patrick Coleman, Kirk Muranaka, Marcus Lukes, Matt Seanor

#### COACHING HISTORY

Chicago 1920-59, St. Louis 1960-87, Phoenix 1988-93 (588-790-41)

Records in	clude postseason games	
1920	Marshal Smith	6-2-2
1921-22	John (Paddy) Driscoll	11-6-2
1923-24	Arnold Horween	13-8-1
1925-26	Norman Barry	
1927	Guy Chamberlin	
1928	Fred Gillies	
1929	Dewey Scanlon	
1930	Ernie Nevers	5-6-2
1931	LeRoy Andrews*	0-1-0
1931	Ernie Nevers	5-3-0
1932	Jack Chevigny	2-6-2
1933-34	Paul Schissler	6-15-1
1935-38	Milan Creighton	16-26-4
1939	Ernie Nevers	
1940-42	Jimmy Conzelman	8-22-3
1943-45	Phil Handler**	1-29-0
1946-48	Jimmy Conzelman	.27-10-0
1949	Phil Handler-Buddy Parker***	2-4-0
1949	Raymond (Buddy) Parker	4-1-1
1950-51	Earl (Curly) Lambeau****	7-15-0
1951	Phil Handler-Cecil Isbell#	1-1-0
1952	Joe Kuharich	4-8-0
1953-54	Joe Stydahar	3-20-1
1955-57	Ray Richards	
1958-61	Frank (Pop) Ivy##	
1961	Chuck Drulis-Ray Prochaska	
	Ray Willsey###	
1962-65	Wally Lemm	
1966-70	Charley Winner	
1971-72	Bob Hollway	
1973-77	Don Coryell Bud Wilkinson###	42-29-1
1978-79		
1979	Larry Wilson	
1980-85	Jim Hanifan	39-50-1
1986-89	Gene Stallings@	
1989	Hank Kuhlmann	
1990-93	Joe Bugel	
1994-95	Buddy Ryan	
1996-2000	Vince Tobin@@	
2000-03	Dave McGinnis	
2004-06	Dennis Green	
2007-12	Ken Whisenhunt	
2013-17	Bruce Arians	
2018	Steve Wilks	
2019-22	Kliff Kingsbury	
2023-	Jonathan Gannon	0-0-0

- \* Resigned after one game in 1931 \*\* Co-coach with Walt Kiesling in Chicago
- Cardinals-Pittsburgh merger in 1944
- \*\*\* Co-coaches for first six games in 1949
- \*\*\*\* Resigned after 10 games in 1951
- # Co-coaches
- ## Resigned after 12 games in 1961 ### Co-coaches
- #### Released after 13 games in 1979 @ Released after 11 games in 1989
- @@ Released after seven games in 2000

#### PAID ATTENDANCE, 2022

Home 564,889 Away 535,625 Total 1.100.514 Single-game home record, 73,025 (9/19/93), Sun Devil Stadium

103,467 (10/2/05), Azteca Stadium Single-season home record, 564,889 (2022)

#### 2023 DRAFT CHOICES

1	Paris Johnson Jr.	OL	Ohio State
2	BJ Ojulari	LB	LSU
3	Garrett Williams	CB	Syracuse
3	Michael Wilson	WR	Stanford
4	Jon Gaines II	OL	UCLA
5	Clayton Tune	QB	Houston
5	Owen Pappoe	LB	Auburn
6	Kei'Trel Clark	CB	Louisville
6	Dante Stills	DL	West Virginia



# ARIZONA CARDINALS

#### **2022 TEAM RECORD**

REGULA	R SEASON (4-13)		
Date	Opponent	- 1	Result
Sept. 11	KANSAS CITY	L	21-44
Sept. 18	at Las Vegas (OT)	W	29-23
Sept. 25	L.A. RAMS	L	12-20
Oct. 2	at Carolina	W	26-16
Oct. 9	PHILADELPHIA	L	17-20
Oct. 16	at Seattle	L	9-19
Oct. 20	NEW ORLEANS	W	42-34
Oct. 30	at Minnesota	L	26-34
Nov. 6	SEATTLE	L	21-31
Nov. 13	at L.A. Rams	W	27-17
Nov. 21	SAN FRANCISCO	L	10-38
Nov. 27	L.A. CHARGERS	L	24-25
Dec. 12	NEW ENGLAND	L	13-27
Dec. 18	at Denver	L	15-24
Dec. 25	TAMPA BAY (OT)	L	16-19
Jan. 1	at Atlanta	L	19-20
Jan. 8	at San Francisco	L	13-38

#### SCORE BY PERIODS

 Team
 41
 128
 56
 109
 6
 340

 Opponents
 74
 141
 112
 119
 3
 449

#### **2022 TEAM STATISTICS**

	Team	Opp.
Total First Downs	326	363
Rushing	115	124
Passing	189	218
Penalty	22	21
3rd Down: Made/Att	82/233	87/203
3rd Down Pct.	35.2	42.9
4th Down: Made/Att	18/41	8/16
4th Down Pct.	43.9	50.0
Possession Avg.	29:52	30:08
Total Net Yards	5499	5931
Avg. Per Game	323.5	348.9
Total Plays	1144	1075
Avg. Per Play	4.8	5.5
Net Yards Rushing	1873	2016
Avg. Per Game	110.2	118.6
Total Rushes	434	446
Net Yards Passing	3626	3915
Avg. Per Game	213.3	230.3
Sacked/Yards Lost	46/340	36/266
Gross Yards	3966	4181
Att./Completions	664/433	593/414
Completion Pct.	65.2	69.8
Had Intercepted	17	11
Punts/Average	68/46.4	71/47.4
Net Punting Avg.	68/40.3	71/41.6
Penalties/Yards	118/916	94/757
Fumbles/Ball Lost	25/8	23/9
Touchdowns	37	52
Rushing	15	21
Passing	17	29
Returns	5	2

# TD TD TD TD TD SCORING Tot Ru Rec Rt

SCORING	lot	Кu	Rec	Rt	PAI	FG	Sat	Pts
Prater	0	0	0	0	17/18	22/25	0	83
Conner	8	7	1	0			0	48
Ertz	4	0	4	0			0	28
Murray	3	3	0	0			0	20
M.Brown	3	0	3	0			0	18
Hopkins	3	0	3	0			0	18
Benjamin	2	2	0	0			0	14
Green	2	0	2	0			0	14

#### 2022 INDIVIDUAL STATISTICS

PASSING	Att	Cmp	Yds	Cmp%	Yds/Att	TD	TD%	Int	Int%	LG	Sk/Lost	Rtng
Murray	390	259	2368	66.4	6.07	14	3.6	7	1.8	38t	25/192	87.2
McCoy	132	90	780	68.2	5.91	1	0.8	3	2.3	47	13/97	76.6
McSorley	83	45	412	54.2	4.96	0	0.0	5	6.0	47	3/27	42.8
Blough	58	38	402	65.5	6.93	2	3.4	2	3.4	77t	5/24	82.7
Lee	1	1	4	100.0	4.00	0	0.0	0	0.0	4	0/0	83.3
Team	664	433	3966	65.2	5.97	17	2.6	17	2.6	77t	46/340	79.2
Opponents	593	414	4181	69.8	7.05	29	4.9	11	1.9	64	36/266	98.2

оррононю		0,0					,.0	
Dortch	2	0	2	0			0	12
Vizcaino	0	0	0	0	3/3	2/2	0	9
Ammendola	0	0	0	0	2/3	2/3	0	8
Blankenship	0	0	0	0	2/3	2/2	0	8
Banjo	1	0	0	1			0	6
Clement	1	1	0	0			0	6
Collins	1	0	0	1			0	6
Ingram	1	1	0	0			0	6
McBride	1	0	1	0			0	6
Moore	1	0	1	0			0	6
Murphy	1	0	0	1			0	6
1.Simmons	1	0	0	1			0	6
D.Williams	1	1	0	0			0	6
Wilson	1	0	0	1			0	6
Team	37	15	17	5	24/27	28/32	0	340

Opponents 52 21 29 2 48/50 29/31 0 449 2-Pt Conv: Ertz 2, Benjamin, Green, Murray.

Team 5-9. Opponents 1-2.

RUSHING	No.	Yds	Avg	LG	TD
Conner	183	782	4.3	23	7
Murray	67	418	6.2	42	3
Benjamin	70	299	4.3	45	2
D.Williams	21	102	4.9	30	1
McSorley	15	61	4.1	14	0
Ingram	27	60	2.2	13	1
Clement	15	55	3.7	12	1
Dortch	7	44	6.3	20	0
McCoy	14	36	2.6	9	0
Cooper	4	15	3.8	6	0
Blough	4	5	1.3	4	0
M.Brown	1	1	1.0	1	0
Moore	6	-5	8	9	0
Team	434	1873	4.3	45	15
Oppopopte	114	2014	1 E	11	21

Icum	TUT	1073	7.0	73	- 1.
Opponents	446	2016	4.5	44	2
RECEIVING	No.	Yds	Avg	LG	TE
M.Brown	67	709	10.6	47	3
Hopkins	64	717	11.2	33t	3
Dortch	52	467	9.0	47	2
Ertz	47	406	8.6	32	L
Conner	46	300	6.5	22	
Moore	41	414	10.1	38t	-
McBride	29	265	9.1	29	-
Green	24	236	9.8	77t	2
Benjamin	24	184	7.7	22	(
R.Anderson	7	76	10.9	21	(
Baccellia	7	45	6.4	11	(
Clement	5	54	10.8	21	(
Ingram	4	21	5.3	24	(
D.Williams	4	9	2.3	6	(
M.Williams	3	18	6.0	7	(
S.Anderson	3	9	3.0	6	(
Isabella	2	21	10.5	11	(
Cooper	2	6	3.0	3	(
T. Williams	1	5	5.0	5	(
Grugier-Hill	1	4	4.0	4	(
Team	433	3966	9.2	77t	17

414 4181 10.1 64 29

Opponents

INTERCEPTIONS Wilson I.Simmons Baker Collins Gardeck Hamilton J.Thompson	No. 3 2 2 1 1 1 1	Yds 77 61 54 30 24 0	Avg 25.7 30.5 27.0 30.0 24.0 0.0	LG 39 56t 53 30t 24 0	TD 1 1 0 1 0 0 0
Team	11	246	22.4	56t	3
Opponents	17	185	10.9	33t	1

PUNTING	No.	Yds	Avg	Net	ТВ	In20	LG	В
Lee	67	3157	47.1	40.3	4	18	65	1
Team	68	3157	46.4	40.3	4	18	65	1
Opponents	71	3365	47.4	41.6	6	26	66	0

# PUNT

RETURNS	Ret	FC	Yds	Avg	LG	TD
Dortch	26	5	172	6.6	18	0
Cooper	9	6	117	13.0	28	0
Team	35	11	289	8.3	28	0
Opponents	37	16	337	9.1	22	0

# KICKOFF

RETURNS	No.	Yds	Avg	LG	TD
Cooper	12	288	24.0	33	0
Dortch	11	218	19.8	31	0
Benjamin	8	180	22.5	44	0
Team	31	686	22.1	44	0
Opponents	20	424	21.2	33	0

#### FIELD

GOALS	1-19	20-29	30-39	40-49	50+
Prater	0/0	1/1	10/10	6/8	5/6
Blankenship	0/0	1/1	0/0	0/0	1/1
Ammendola	0/0	2/2	0/0	0/1	0/0
Vizcaino	0/0	0/0	1/1	1/1	0/0
Team	0/0	4/4	11/11	7/10	6/7
Opponents	0/0	10/10	8/9	6/6	5/6

SACKS No.
Watt12.5
Allen5.5
I.Simmons
Sanders
C.Thomas
Golden
Collins
Gardeck1.0
Hill
Ledbetter1.0



# ARIZONA CARDINALS

#### 2023 COACHING STAFF

Jonathan Gannon, Head Coach

Pro Career: Became an NFL head coach for the first time when hired by Arizona on Feb. 14, 2023. Gannon came to Arizona after spending the past two seasons (2021-22) as the defensive coordinator with the Philadelphia Eagles. He has 15 years of experience in the NFL with the Eagles (2021-22), Colts (2018-20), Vikings (2014-17), Titans (2012-13). Rams (2009-11) and Falcons (2007). Gannon has coached with three different teams (Eagles, Colts, Vikings) who have combined for six playoff berths in the last eight seasons (2015-22). Under Gannon, the Eagles boasted a top-10 defense in each of the past two seasons, ranking second in total defense in 2022 (301.5 ypg) and 10th in the NFL in 2021 (328.8 ypg). Between 2021-22, the Eagles defense led the NFL with 99 sacks, ranked third in total defense (315.1 ypg), third in pass defense (200.4 vpg), sixth in tackles for loss (168). tied for fourth in total return TDs (7) and interception-return TDs (4) and tied for 10th in interceptions (29). The Eagles qualified for the postseason in each year Gannon was the defensive coordinator. In 2022 the Eagles featured the NFL's top-ranked pass defense (179.8 ypg) and the league's eighthranked scoring defense (20.2 ppg). Philadelphia advanced to Super Bowl LVII at State Farm Stadium after beating San Francisco in the NFC Championship, won the NFC East in 2022 and finished the regular season as the No. 1 seed in the NFC with a 14-3 record. The Fagles easily led the NFL with a franchise single-season record 70 sacks during the 2022 regular season. Philadelphia's 70 sacks in 2022 were the most by any team in a single season since the 1989 Minnesota Vikings (71). Combined with their eight sacks in the postseason, the Eagles' 78 total sacks in 2022 were the thirdmost in NFL history behind only the 1984 (82 sacks) and 1985 Chicago Bears (80 sacks). Philadelphia also tied for fourth in the NFL in both total takeaways (27) and INTs during the regular season. In his first season with the Eagles in 2021, Gannon directed the NFL's 10th-ranked defense (328.8 ypg). Philadelphia had the second-most defensive TDs (5), allowed the fifth-fewest explosive plays (117) in the league and finished ninth in opponent rushing yards per game (107.9) and opponent three-and-out percentage (33.1). In his two seasons as defensive coordinator with Philadelphia, four different Eagles players combined for five Pro Bowl selections: Darius Slay (2), Haason Reddick (1), Javon Hargrave (1) and Josh Sweat (1). Reddick, Hargrave and Sweat all earned their first career Pro Bowl selections playing in Gannon's defense. Reddick and CB James Bradberry were each named second-team All-Pro in 2022. Prior to working with the Eagles, Gannon was the defensive backs/cornerbacks coach with the Indianapolis Colts (2018-20) and the assistant defensive backs/quality control coach with the Minnesota Vikings (2014-17) after working as a defensive assistant with the Tennessee Titans (2012-13). He spent three seasons (2009-11) as a scout with the St. Louis Rams after beginning his NFL coaching career as a defensive assistant with the Atlanta Falcons in 2007.

Background: Gannon played collegiately as a safety at Louisville and appeared in nine games as a redshirt freshman in 2002 before suffering a career-ending hip injury in his first career start at Cincinnati. As a true freshman in 2001, he was named the Cardinals defensive scout team player of the year. Following the injury, he worked as a student assistant at Louisville for three seasons (2003-05) and one season as a graduate assistant (2006) under Bobby Petrino. Gannon attended Saint Ignatius (Cleveland, Ohio) High School where he was an all-state defensive back and a standout in basketball and track & field. As a senior in 2001, he helped lead the basketball team to the school's first state championship and starred in the long jump and 110-meter hurdles, helping Saint Ignatius to its first track & field state championship that same year. Gannon was inducted into the Saint Ignatius Sports Hall of Fame in 2011.

Personal: Born April 4, 1983, in Cleveland, Ohio. Gannon and his wife, Gina, have three children -Rocco, Lola and Angelo.

#### ASSISTANT COACHES

Klayton Adams, offensive line: born Feb. 13, 1983: Sacramento, Calif. Center Boise State 2003-04, No. pro playing experience. College coach: Boise State 2005-06, Western Washington 2007-08, Sacramento State 2009-10, San Jose State 2011-12, Colorado 2013-18. Pro coach: Indianapolis Colts 2019-22. Joined Cardinals in 2023.

Kenny Bell, director, football strategy; born Sept. 30, 1988; Pasadena, Texas. Attended Houston. No college or pro playing experience. College coach: Houston 2011, Texas Tech 2013-18. Pro coach: Joined Cardinals in 2022.

Jason Benguche, assistant strength and conditioning; born April 11, 1984; Great Barrington, Mass. Offensive lineman Springfield College 2002-05. No pro playing experience. College coach: Florida State 2006-07. Georgia Tech 2008-12. Pro coach: Carolina Panthers 2013-19. Joined Cardinals in 2023.

Ronald Booker, defensive quality control; born June 10, 1992; Memphis, Tenn. Defensive back Rhodes 2010-13. No pro playing experience. College coach: Rhodes 2014-18. Pittsburgh 2019-20. Pro coach: Joined Cardinals in 2021.

Chris Cook, assistant offensive line; born Dec. 23, 1981; Wingate, N.C. Center Tennessee-Chattanooga. No pro playing experience. College coach: East Carolina 2016, Tennessee-Chattanooga 2017-18, Akron 2019-20, Duke 2022. Pro coach: Denver Broncos 2021. Joined Cardinals in 2023.

Autry Denson, running backs; born Dec. 8, 1976; Lauderhill, Fla. Running back Notre Dame 1995-98. Pro running back Miami Dolphins 1999-2000, Chicago Bears 2001, Indianapolis Colts 2002, Montreal Alouettes (CFL) 2004. College coach: Bethune-Cookman 2011-13, Miami (Ohio) 2014, Notre Dame 2015-18. Charleston Southern (head coach) 2019-22. Pro coach: Joined Cardinals in 2023.

Everrett Gathron, assistant strength and conditioning; born June 17, 1978; Colbert, Okla. Attended Otterbein and Ohio. No college or pro playing experience. College coach: Ohio 2008, Southern Methodist 2008-09, Texas-Pan American 2009-10, Virginia 2010-18. Ohio State 2018-23. Pro coach: Joined Cardinals in 2023.

Derrick LeBlanc, defensive line: born May 6, 1974: Breaux Bridge, La. Offensive/defensive lineman Northwestern State 1992-96. No pro playing experience. College coach: LSU 2000 and 2008-11, Henderson State 2001-04, Arkansas Tech 2005, Missouri State 2006-07. Wyoming 2012. Southern Mississippi 2013-14, Pearl River CC 2015, North Texas 2016, Kentucky 2017-19, Arkansas 2020. Pro coach: Miami Dolphins 2022. Joined Cardinals in 2023.

Evan Marcus, head strength and conditioning; born Jan. 2, 1968; Union, N.J. Offensive lineman Ithaca 1986-89. No pro playing experience. College coach: Arizona State 1991-92, Rutgers 1993, Maryland 1994, Texas 1995-97, Louisville 1998-99, Virginia 2003-06 and 2011-13. Pro coach: New Orleans Saints 2000-02, Atlanta Falcons 2007, Miami Dolphins 2008-10, Minnesota Vikings 2014-15, Cleveland Browns 2016-22. Joined Cardinals in 2023.

Buddy Morris, senior reconditioning coordinator; born Sept. 29, 1957; South Park, Pa. Attended Pittsburgh. No college or pro playing experience. College coach: Pittsburgh 1980-89 and 1997-2001; 2007-10. Buffalo 2006. Pro coach: Cleveland Browns 2002-04. Joined Cardinals in 2014.

Mark Naylor, assistant strength and conditioning; born Nov. 14, 1980; Broken Arrow, Okla. Attended Missouri Southern State. No college or pro playing experience. College coach: Ball State 2004-05 and 2009-10, Michigan 2011-17, Eastern Kentucky 2018-19. Pro Coach: Joined Cardinals in 2020.

William Peagler, assistant defensive line: born April 27, 1985; Santee, S.C. Attended Clemson. No college or pro playing experience. College coach: Valdosta State 2010, Louisiana 2011-13 and 2018, Minnesota 2016, Georgia 2017, Colorado 2019, Michigan State 2020-21, Florida 2022, Pro coach: Joined Cardinals in 2023

Drew Petzing, offensive coordinator; born March 12, 1987; Rochester, N.Y. Defensive back Middlebury 2005-06. No pro playing experience. College coach: Middlebury 2007-08, Harvard 2009, Boston College 2010-11, Yale 2012. Pro coach: Minnesota Vikings 2014-19, Cleveland Browns 2020-22. Joined Cardinals in 2023.

Nick Rallis, defensive coordinator; born July 13, 1993; Edina, Minn, Linebacker Minnesota 2013-16. No pro playing experience. College coach: Wake Forest 2017. Pro coach: Minnesota Vikings 2018-20, Philadelphia Eagles 2021-22. Joined Cardinals in 2023.

Jay Razzano, coaching assistant; born Feb. 2, 1999; Roseville, Calif. Attended San Diego State.



# -

# **ARIZONA CARDINALS**

No college or pro playing experience. No college coaching experience. Pro coach: Joined Cardinals in 2023.

Jeff Rodgers, assistant head coach/special teams coordinator; born Jan. 12, 1978; St. Paul, Minn. Linebacker North Texas 1996-2000. No pro playing experience. College coach: Arizona 2001-02, Kansas State 2008. Pro coach: San Francisco 49ers 2003-07, Carolina Panthers 2009-10, Denver Broncos 2011-14, Chicago Bears 2015-17. Joined Cardinals in 2018.

Rob Rodriguez, outside linebackers; born Dec. 25, 1981; El Paso, Texas. Linebacker Texas-El Paso 2001-04. Pro linebacker Cologne Centurions (NFL Europe) 2006, Calgary Stampeders (CFL) 2006-07. College coach: Texas-El Paso 2008-14, Arizona State 2020-22. Pro coach: Minnesota Vikings 2015-19. Joined Cardinals in 2023.

Kyle Sammons, sports science coordinator/assistant strength and conditioning; born Feb. 6, 1985; Novato, Calif. Wide receiver Santa Rosa JC 2003-04, Nevada 2005-07. No pro playing experience. College coach: Nevada 2011-14, Washington 2015-21. Pro coach: Joined Cardinals in 2023.

Brandon Schwab, assistant to the head coach; born May 10, 1973; Los Angeles, Calif. Attended Southern Oregon. No college or pro playing experience. College coach: Southern Oregon 1997-98. Pro coach: St. Louis Rams 2006-12. Joined Cardinals in 2023.

Connor Senger, offensive quality control; born Dec. 15, 1994; West Allis, Wis. Quarterback Wisconsin 2013-14, Wisconsin-Oshkosh 2015-16. No pro playing experience. College coach: Wisconsin-Oshkosh 2017, Carroll 2018, WisconsinWhitewater 2019, North Dakota State 2020-21. Pro coach: Joined Cardinals in 2022.

Sam Sewell, assistant special teams; born Sept. 11, 1988; Aurora, Colo. Tight end Northern Colorado 2006-10. No pro playing experience. College coach: Colorado State-Pueblo 2011-12 and 2015-16, McKendree 2013-14, Indiana State 2017-18, Eastern Michigan 2019-22. Pro coach: Joined Cardinals in 2023.

Sam Siefkes, linebackers; born Aug. 26, 1991; Oconomowoc, Wis. Attended Wisconsin-LaCrosse and Wisconsin. No college or pro playing experience. College coach: Wisconsin-LaCrosse 2012-14, Florida International 2014, Wisconsin 2015, Wisconsin-Platteville 2016-17, Wofford 2018-20. Pro coach: Minnesota Vikings 2021-22. Joined Cardinals in 2023.

Ryan Smith, cornerbacks; born Oct. 3, 1990; King George, Va. Cornerback William & Mary 2010-13. No pro playing experience. College coach: Texas-San Antonio 2014, Penn State 2015-16, Elon 2017-18, James Madison 2019, Virginia Tech 2020-21, Northwestern 2022. Pro coach: Joined Cardinals in 2023

Ben Steele, tight ends; born May 27, 1978; Denver, Colo. Tight end Fort Lewis 1997-98, Mesa State 1998-2000. Pro tight end Frankfurt Galaxy (NFL Europe) 2002, Green Bay Packers 2004-05. College coach: Mesa State 2008, Colorado 2009-10, California 2011-12, California-Davis 2013. Poscach: Tampa Bay Buccaneers 2014-18, Atlanta Falcons 2019-20, Minnesota Vikings 2021, Denver Broncos 2022. Joined Cardinals in 2023.

**Drew Terrell**, passing game coordinator/wide receivers; born July 25, 1991; Mesa, Ariz. Wide

receiver Stanford 2009-12. No pro playing experience. College coach: Virginia Tech 2014, Michigan 2015-17. Pro coach: Carolina Panthers 2018-19, Washington Commanders 2020-22. Joined Cardinals in 2023.

Shea Thompson, director, football performance; born Nov. 26, 1984; Woodbine, Iowa. Linebacker Buena Vista 2003-06. No pro playing experience. College coach: Nebraska 2007-08, Northern Illinois 2008-10, Minnesota 2012-15. Pro coach: Cincinnati Bengals 2016-18, San Francisco 49ers 2019-22. Joined Cardinals in 2023.

Patrick Toney, defensive backs; born March 14, 1990; Poway, Calif. Attended Southeastern Louisiana. No college or pro playing experience. College coach: Southeastern Louisiana 2012-14, Sam Houston State 2015, Texas-San Antonio 2016-17, Louisiana 2018-21, Florida 2022. Pro coach: Joined Cardinals in 2023.

Spencer Whipple, pass game specialist; born March 18, 1989; Gibsonia, Pa. Quarterback Pittsburgh 2007, Massachusetts 2008, Miami (Fla.) 2009-11. No pro playing experience. College coach: Pittsburgh 2012-13, Massachusetts 2014-18. Pro coach: Joined Cardinals in 2019.

Israel Woolfork, quarterbacks; born Nov. 13, 1990; Livonia, Mich. Quarterback Grand Valley State 2008-12. No pro playing experience. College coach: Miami (Ohio) 2013-21. Pro coach: Cleveland Browns 2022. Joined Cardinals in 2023.

> . .40 . .20 .140 19.0

#### **RECORD HOLDERS**

INDIVIDUAL RECO	RDS—CAREER
Duching (Vdc.)	Ottic Andore

Ottis Anderson, 1979-86
Jim Hart, 1966-83
Jim Hart, 1966-83209
Larry Fitzgerald, 2004-20 1,432
Larry Fitzgerald, 2004-20 17,492
Larry Wilson, 1960-72
Andy Lee, 2017-22
Charley Trippi, 1947-55
Ollie Matson, 1952, 1954-58 28.5
Jim Bakken, 1962-78
Larry Fitzgerald, 2004-20
Jim Bakken, 1962-781,380
Chandler Jones, 2016-21
S—SINGLE SEASON
Ottis Anderson, 1979

Carson Palmer, 2015 . . . . . . . . . . . . . 4,671

David Boston, 2001 . . . . . . . . . . . . . . . . . 1,598

John (Red) Cochran, 1949 . . . . . . . . . . 20.9

Field Goals Fouchdowns (Tot.)	Neil Rackers, 2005
Points	Neil Rackers, 2005
Sacks	Chandler Jones, 2019

#### INDIVIDUAL RECORDS—SINGLE GAME

S SHIVELE OF WILL
Beanie Wells, 11-27-11
Boomer Esiason, 11-10-96 (OT) 522
Jim Hardy, 10-2-50
Charley Johnson, 9-26-65, 11-2-69 6
Sonny Randle, 11-4-62
Sonny Randle, 11-4-62
Bob Nussbaumer, 11-13-49 **4
11-26-61
-98
Jim Bakken, 9-24-67
Ernie Nevers, 11-28-29 **6
Ernie Nevers, 11-28-29 **40
Chandler Jones, 9-12-21
Haason Reddick, 12-13-20 5.0

<sup>\*</sup>Sacks became an official statistic in 1982 \*\*NFL record

2023 NFL Record & Fact Book



Passing (Yds.)

Passing (TDs)

Receiving (No.)

Receiving (Yds.)

Interceptions

Punting (Avg.)

Punt Return (Avg.)

Kickoff Return (Avg.)





						NFL				'22 Games
No.		Pos.			Birthdate	Ехр.	College	Hometown	How Acq.	Start
82	Baccellia, Andre		5-10	175	1/7/97	2	Washington	Thousand Oaks, Calif.		8/
3	Baker, Budda		5-10	195	1/10/96	7	Washington	Bellevue, Wash.	D2-17	15/1
96	Banks, Eric		6-5	274	1/30/98	2	Texas-San Antonio	Memphis, Tenn.	FA-22	1/
56	Barnes, Krys		6-2	229	4/2/98	4	UCLA	Bakersfield, Calif.	UFA(GB)-23	6/
66	Barton, Jackson		6-7	302	8/8/95	3	Utah	Park City, Utah	FA-23	6/
68	Beachum, Kelvin		6-3	308	6/8/89	12	Southern Methodist	Mexia, Texas	FA-20	17/1
17	Blough, David			207	7/31/95	5	Purdue	Carrollton, Texas	FA-22	2/
29	Boyd, Kris		5-11	195	9/12/96	5	Texas	Gilmer, Texas	UFA(Min)-23	17/
2	Brown, Marquise	WR		180	6/4/97	5	Oklahoma	Hollywood, Fla.	T(Bal)-22	12/1
31	Chachere, Andre		6-0	197 220	2/10/96	3 7	San Jose State	Fresno, Calif.	W(Phi)-23	7/
23 91	Clement, Corey Collier, L.J.		5-10 6-2	291	11/2/94 9/12/95	5	Wisconsin TCU	Glassboro, N.J. Munday, Texas	FA-22 UFA(Sea)-23	9,
25	Collins, Zaven		6-4	260	5/19/99	3	Tulsa	Hominy, Okla.	D1-21	16/1
25 6	Conner, James		6-1	233	5/5/95	3 7	Pittsburgh	Erie, Pa.	UFA(Pit)-21	13/1
71	Daley, Dennis		6-6	326	8/7/96	5	South Carolina	Columbia, S.C.	UFA(Ten)-23	17/1
50	Davenport, Julién		6-7	315	1/9/95	6	Bucknell	Paulsboro, N.J.	FA-22	17/1
52	Dimukeje, Victor		6-2	262	11/18/99	3	Duke	Baltimore, Md.	D6a-21	14/
83	Dortch, Greg	WR		175	5/29/98	3	Wake Forest	Highland Springs, Va.	FA-21	16/
19	Driskel, Jeff	QB		235	4/23/93	6	Louisiana Tech	Ovledo, Fla.	UFA(Hou)-23	7.
36	Ertz. Zach		6-5	250	11/10/90	11	Stanford	Danville, Calif.	T(Phi)-21	10/1
24	Fenton, Rashad		5-11	193	2/17/97	5	South Carolina	Miami, Fla.	UFA(Atl)-23	7
95	Fotu, Leki		6-5	335	8/23/98	4	Utah	West Valley City, Utah		17
72	Froholdt, Hjalte		6-5	310	8/20/96	4	Arkansas	Svendborg, Denmark	UFA(Cle)-23	17
45	Gardeck, Dennis		6-0	232	8/9/94	6	Sioux Falls	Lake in the Hills, III.	FA-18	14
26	Haack, Matt			205	7/25/94	7	Arizona State	Des Moines, Iowa	FA-23	17
27	Hairston, Nate	CB	6-0	185	6/30/94	6	Temple	Frederick, Md.	FA-22	2
33	Hamilton Sr., Antonio		6-0	195	1/24/93	8	South Carolina State	Johnston, S.C.	FA-21	10
76	Hernandez, Will	OL	6-3	332	9/2/95	6	Texas-El Paso	Las Vegas, Nev.	UFA(NYG)-22	13/1
36	Hughes, JuJu	S	5-11	191	7/19/98	4	Fresno State	Lemoore, Calif.	FA-22	7.
74	Humphries, D.J.	OL	6-5	307	12/28/93	8	Florida	Union, S.C.	D1-15	8
30	Ingram, Keaontay	RB	6-0	221	10/26/99	2	Southern California	Carthage, Texas	D6a-22	12/
79	Jones, Josh	OL	6-7	310	6/21/97	4	Houston	Richmond, Texas	D3-20	17.
90	Lawrence, Rashard	DL	6-2	308	8/27/98	4	LSU	Monroe, La.	D4b-20	5.
93	Ledbetter, Jonathan	DL	6-4	282	9/12/97	2	Georgia	Tucker, Ga.	FA-21	14.
43	Luketa, Jesse	LB	6-3	253	1/15/99	2	Penn State	Ottawa, Ontario, Canada	D7b-22	7.
35	Matthew, Christian	CB	6-2	195	10/26/96	2	Valdosta State	Columbus, Ga.	D7a-22	14
85	McBride, Trey	TE	6-4	246	11/22/99	2	Colorado State	Fort Morgan, Colo.	D2-22	16/1
12	McCoy, Colt	QB		212	9/5/86	14	Texas	Tuscola, Texas	UFA(NYG)-21	4.
38	Moffatt, Jovante		5-11	213	12/25/96	4	Middle Tennessee State	*	W(Atl)-23	3.
4	Moore, Rondale	WR		181	6/9/00	3	Purdue	New Albany, Ind.	D2-21	8
1	Murray, Kyler		5-10	207	8/7/97	5	Oklahoma	Allen, Texas	D1-19	11/1
0	Pascal, Zach	WR		215	12/18/94	6	Old Dominion	Upper Marlboro, Md.	UFA(Phi)-23	17.
5	Prater, Matt		5-10	201	8/10/84	17	Central Florida	Estero, Fla.	UFA(Det)-21	13
11	Sanders, Myjai		6-5	248	7/12/98	2	Cincinnati	Jacksonville, Fla.	D3b-22	13
9	Simmons, Isaiah		6-4	238	7/26/98	4	Clemson	Olathe, Kan.	D1-20	17/
73	Simmons, Lachavious		6-5	315	9/26/96	2	Tennessee State	Selma, Ala.	FA-22	
54	Smith, Lecitus		6-3	314	7/13/98	2	Virginia Tech	Fitzgerald, Ga.	D6b-22	10
54	Stille, Ben		6-4	296	11/12/97	2	Nebraska	Ashland, Neb.	W(Cle)-23	7
92	Strong, Kevin		6-4	295	8/5/96	5	Texas-San Antonio	Cleveland, Texas	UFA(Ten)-23	16
39	Tate, Auden	WR		228	2/3/97	5	Florida State	Tampa, Fla.	FA-22	17
97	Thomas, Cameron		6-4	267	7/1/00	2	San Diego State	Carlsbad, Calif.	D3a-22	17
34	Thompson, Jalen		5-11	190	7/18/98	5	Washington State	Downey, Calif.	SD5-19	17/
81 47	Togiai, Noah		6-4	244	7/6/97	2	Oregon State	West Valley City, Utah		2
	Turner, Ezekiel		6-2	214	6/9/96	6	Washington	Pasadena, Md.	FA-18	15
94	Watkins, Carlos		6-3	305	12/5/93	7	Clemson West Virginia	Forest City, N.C.	UFA(Dal)-23	12
7	White, Kyzir		6-2	234	3/24/96	6	West Virginia	Emmaus, Pa.	UFA(Phi)-23	17
55	Wilkinson, Elijah		6-6	314	2/10/95	7	Massachusetts	Downington, Pa.	UFA(Atl)-23	9
22	Williams, TySon		6-0	220	9/4/96	2	Brigham Young	Sumter, S.C.	FA-22	1.4/1
20	Wilson, Marco		6-0	191	3/3/99	3	Florida	Fort Lauderdale, Fla.	D4-21	14/1
84 51	Wims, Javon	WR		215	9/11/94	4	Georgia	Jacksonville, Fla.	FA-22	1
	Woods, Josh	īВ	6-1	230	7/1/96	5	Maryland	Baltimore, Md.	UFA(Det)-23	17





# **ARIZONA CARDINALS**

\* Barnes played six games with Green Bay in '22; Barton played six games with Las Vegas; Boyd played 17 games with Minnesota; Chachere played seven games with Philadelphia; Collier played eight games with Seattle; Daley played 17 games with Tennessee; Davenport last active with Indianapolis in '21; Driskel played seven games with Houston; Fenton played two games with Atlanta and five games with Kansas City; Froholdt played 17 games with Cleveland; Haack played 17 games with Indianapolis; Hughes played seven games with Detroit; Moffath played three games with Atlanta; Pascal played 17 games with Philadelphia; L.Simmons last active with Chicago in '21; Stille played six games with Cleveland and one with Miami; Strong played 16 games with Tennessee; Tate last active with Cincinnati in '21; Togiai played two games with Philadelphia; Walkins played 12 games with Dallas; White played 17 games with Philadelphia; Wilkinson played nine games with Atlanta; Woods played 17 games with Detroit.

Players lost through unrestricted free agency (eight)—DL Zach Allen (DEN, 13 games in '22); DL Michael Dogbe (JAC, 13); OL Cody Ford (CIN, 11); LB Kamu Grugier-Hill (CAR, nine); DL Trysten Hill (CLE, 13); QB Trace McSorley (NE, six); OL Joshua Miles (ATL); CB Byron Murphy (MIN, nine).

Also played with Cardinals in '22—K Matt Ammendola (two games), WR Robbie Anderson (10), TE Stephen Anderson (16), S Chris Banjo (13), RB Eno Benjamin (10), K Rodrigo Blankenship (two), LS Hunter Bradley (two), LS Aaron Brewer (15), WR Pharoh Cooper (five), OL Rashaad Coward (four), OL Wyatt Davis (one), OL Max Garcia (12), LB Markus Golden (17), WR A.J. Green (15), OL Sean Harlow (17), WR DeAndre Hopkins (nine), OL Rodney Hudson (four), WR Andy Isabella (three), CB Josh Jackson (one), LB Devon Kennard (five), P Andy Lee (17), CB Trayvon Mullen (eight), LB Ben Niemann (17), OL Billy Price (11), OL Justin Pugh (five), S Deionte Thompson (three), LB Tanner Vallejo (17), LB Nick Vigil (four), K Tristan Vizcaino (one), RB Jonathan Ward (five), S Charles Washington (six), DL J.J. Watt (16), CB Jace Whittaker (six), RB Darrel Williams (six), TE Maxx Williams (11), DL Antwaun Woods (one).

#### FIDST-VEAD DOSTED

FIRST-YEAR RUS	SIEK						
Name	Pos.	Ht.	Wt.	Birthdate	College	Hometown	How Acq.
Arias, Daniel	WR	6-3	216	9/2/98	Colorado	Mill Creek, Wash.	FA
Brooks, Kendell	S	6-0	206	3/3/00	Michigan State	Swansea, S.C.	FA
Clark, Kei'Trel	CB	5-10	181	3/19/01	Louisville	Richmond, Va.	D6a
Cobbs, Brian	WR	6-1	206	10/18/99	Utah State	Alexandria, Va.	FA
Cooney, Nolan (1)	Р	6-3	202	9/18/96	Syracuse	Summit, N.J.	FA-22
Demercado, Emari	RB	5-9	215	1/20/99	TCU	Inglewood, Calif.	FA
Gaines II, Jon	OL	6-4	303	5/24/99	UCLA	Wauwatosa, Wis.	D4
Hayes, Marquis (1)	OL	6-5	318	2/14/99	Oklahoma	St. Louis, Mo.	D7-22
Hembrough, Matt	LS	6-3	236	5/17/99	Oklahoma State	Lisle, III.	FA
Honigford, Joel	TE	6-4	259	4/27/98	Michigan	Sugarcreek, Ohio	FA
Howerton, Hayden (1)	OL	6-3	300	2/11/99	Southern Methodist	Katy, Texas	W(NE)-23
Johnson Jr., Paris	OL	6-6	313	7/3/01	Ohio State	Cincinnati, Ohio	D1
Ojulari, BJ	LB	6-2	248	4/5/02	LSU	Marietta, Ga.	D2
Pappoe, Owen	LB	6-0	225	9/29/00	Auburn	Lawrenceville, Ga.	D5b
Pierce, Chris (1)	TE	6-3	230	11/2/98	Vanderbilt	Smithfield, Va.	FA-22
Pierre, Marvin	LB	6-1	221	12/14/98	Kent State	Rahway, N.J.	FA
Seikovits, Bernhard (1)	TE	6-5	262	7/24/97	(none)	Vienna, Austria	FA-21
Slade, Jacob	DL	6-3	293	2/23/00	Michigan State	Lewis Center, Ohio	FA
Soelle, Kyle	LB	6-3	232	1/25/99	Arizona State	Scottsdale, Ariz.	FA
Stills, Dante	DL	6-4	286	12/14/99	West Virginia	Fairmont, W.Va.	D6b
Thomas, Josh (1)	S	6-0	205	11/19/96	Appalachian State	Montgomery, Ala.	FA-22
Traore, Badara (1)	OL	6-7	327	3/12/97	LSU	Hyde Park, Mass.	FA-22
Tune, Clayton	QB	6-3	220	3/23/99	Houston	Carrollton, Texas	D5a
White, Quavian	CB	5-8	187	6/12/00	Georgia State	Greer, S.C.	FA
Whiteheart, Blake	TE	6-4	247	3/22/00	Wake Forest	Winston-Salem, N.C.	FA
Williams, Garrett	CB	5-10	192	6/1/01	Syracuse	Harrisburg, N.C.	D3a
Wilson, Michael	WR	6-2	213	2/23/00	Stanford	Simi Valley, Calif.	D3b

The term <u>NFL Rookie</u> is defined as a player who is in his first season of professional football and has not been on the roster of another professional football team for any regular-season or postseason games. A <u>Rookie</u> is designated by an "R" on NFL rosters. Players who have been active in another professional football league or players who have NFL experience, including either preseason training camp or being on an Active List or Inactive List, or on Reserve/Injured or Reserve/Physically Unable to Perform for fewer than six regular-season games, are termed <u>NFL First-Year Players</u>. An <u>NFL First-Year Player</u> is designated by a "1" on NFL rosters. Thereafter, a player is credited with an additional year of experience for each season in which he accumulates six games on the Active List or Inactive List, or on Reserve/Injured or Reserve/Physically Unable to Perform.

Log on to www.azcardinals.com for an up-to-date roster.



1 26 1



#### National Football Conference South Division

4400 Falcon Parkway Flowery Branch, GA 30542 Telephone: (770) 965-3115

Team Colors: Black, Red, Silver and White

#### **2023 SCHEDULE**

PRESEASON

FKLJLF		
Aug. 11	at Miami	
Aug. 18	Cincinnati	7:30 PM
Aug. 24	Pittsburgh	7:30 PM
	· ·	
REGULA	AR SEASON	
Sept. 10	Carolina	1:00 PM
Sept. 17	Green Bay	1:00 PM
Sept. 24	at Detroit	1:00 PM
Oct. 1	at Jacksonville (London).	9:30 AM
Oct. 8	Houston	1:00 PM
Oct. 15	Washington	1:00 PM
Oct. 22	at Tampa Bay	1:00 PM
Oct. 29	at Tennessee	1:00 PM
Nov. 5	Minnesota	1:00 PM
Nov. 12	at Arizona	4:05 PM
	BYE	
Nov. 26	New Orleans	1:00 PM
Dec. 3	at N.Y. Jets	1:00 PM
Dec. 10	Tampa Bay	1:00 PM
TBD	at Carolina	TBD
Dec. 24	Indianapolis	1:00 PM
Dec. 31	at Chicago	1:00 PM
TBD	at New Orleans	
	s ET; During the Flex Sci	
	ows, the games initially s	
	ınday Night Football, Moi	
	Football, and Thursday I	
Footb	all are tentatively schedu	ıled and

Stadium: Mercedes-Benz Stadium 1 AMB Drive Atlanta, GA 30313

Opened: 2017

subject to change.

Capacity: 72,000 (expandable to 75,000)
Playing Surface: FieldTurf

Training Camp:

Atlanta Falcons 4400 Falcon Parkway Flowery Branch, GA 30542

#### CLUB OFFICIALS

Owner and Chairman, Blank Family of Businesses: Arthur M. Blank Vice Chairman, AMBSE: Steve Cannon Chief Executive Officer, AMBSE & Atlanta Falcons: Rich McKay President, Atlanta Falcons: Greg Beadles President, AMBSE: Tim Zulawski General Manager: Terry Fontenot EVP, Chief Brand, Chief Communications Officer at Blank Family of Businesses/AMBSE: Bret Jewkes Senior Vice President & Chief Information

Senior Vice President & Chief Information Officer, AMBSE: Danny Branch Senior Vice President & Chief Human Resources Officer, AMBSE: Timothy Goodly Senior Vice President & General Counsel

Senior Vice President & General Counsel, AMBSE: Joe Pierce

EVP, Chief Operating Officer, AMBSE: Dietmar Exler

Vice President of Football Communications: David Bassity SVP, Marketing & Communications,

AMBSE: Ryan Mucatel Vice President, Fan Experience, AMBSE: Harry Hynekamp

Raily Hyllexamily
Senior Vice President, Fan and Associate
Experience, AMBSE: Tameka Rish
Senior Vice President, Ticket Sales, Service
and Operations, AMBSE: Don Rovak
Vice President, Security, AMBSE: Joe Coomer
Senior Vice President, CTO, Strategy and
Innovation: Karl Pierburg

Vice President, Business Strategy: Gordon Barfield

Vice President, Community Relations: Chris Millman

Vice President, Finance: Kevin Strada Vice President, Operations: Spencer Treadwell Vice President, Corporate Marketing & New Ventures Communications, AMBSE: Heather Sautter

Vice President, Marketing: Shannon Joyner Vice President of Player Personnel: Kyle Smith Assistant Director of College Scouting:

Dwaune Jones Senior Personnel Executives: Ryan Pace, Ruston Webster Pro Scout: Sal Conti National Scouts:

Tokunbo Abanikanda, Michael Ross Area Scouts: Joel Collier, Ryan Doyal, Dante Fargnoli, Shepley Heard, Richard Sanders BLESTO Scout: Benjamin Martinez Player Personnel Coordinator: Shelly Harvey Scouling Assistants:

James McClintock, Hakeem Smith Senior Director of Football Administration: Chris Olsen

Manager of Football Administration: Kirsten Grohs Director, Football Communications: Matt Haley Director of Sports Medicine &

Performance: Jake Pfeil Head Team Physician: Kyle Hammond Strength and Conditioning Coach: Dr. Thomas Stallworth

Assistant Strength & Conditioning Coach: Roderick Moore Jr., Bobby Thomas Director of Coaching Operations: Brian Griffin Asst. Director of Coaching Operations: Sarah Hogan

Assistant Athletic Trainer: Danny Long Physical Therapist, Assistant Athletic Trainer: Jamal Randall Sr. Assistant Athletic Trainer: Ari Cowen

Sports Registered Dietician: Steven Benjamin Football Communications Manager:

John Deighton Football Communications Coordinators: Khalid Hashi, Taylor Garner

#### **COACHING HISTORY**

(379-487-6)

Records include postseason games
1966-68

North Hockor\*

1900-08	NOD HECKER	4-20-1
1968-74	Norm Van Brocklin**.	37-49-3
1974-76	Marion Campbell***	6-19-0
1976	Pat Peppler	3-6-0
1977-82	Leeman Bennett	47-44-0
1983-86	Dan Henning	22-41-1
1987-89	Marion Campbell****	11-32-0
1989	Jim Hanifan	0-4-0
1990-93	Jerry Glanville	28-38-0
1994-96	June Jones	19-30-0
1997-2003	Dan Reeves#	52-61-1
2003	Wade Phillips	2-1-0
2004-06	Jim Mora	27-23-0
2007	Bobby Petrino##	3-10-0
2007	Emmitt Thomas	1-2-0
2008-14	Mike Smith	67-50-0
2015-20	Dan Quinn###	46-39-0
2020	Raheem Morris	4-7-0
2021-	Arthur Smith	14-20-0

\*Released after three games in 1968 \*\*Released after eight games in 1974 \*\*\*Released after five games in 1976

\*\*\*\*Retired after 12 games in 1989 #Released after 13 games in 2003 ##Resigned after 13 games in 2007 ###Released after five games in 2020

#### PAID ATTENDANCE, 2022

Home 607,100 Away 512,496
Total 1,119,596
Single-game home record,
71,838 (12/31/17)
Single-season home record,

# 607,100 (2022)

202	23 DRAFI CH	OIC	ES
Rd	Name	Pos	College
1	Bijan Robinson	RB	Texas
2	Matthew Bergeron	OL	Syracuse
3	Zach Harrison	DL	Ohio State
4	Clark Phillips III	DB	Utah
7	DeMarcco Hellams	DB	Alabama
7	Jovaughn Gwyn	OL	South Carolina



#### **2022 TEAM RECORD**

REGULAR SEASON (7-10)						
Date	Opponent	Result				
Sept. 11	NEW ORLEANS	L 26-27				
Sept. 18	at L.A. Rams	L 27-31				
Sept. 25	at Seattle	W 27-23				
Oct. 2	CLEVELAND	W 23-20				
Oct. 9	at Tampa Bay	L 15-21				
Oct. 16	SAN FRANCISCO	W 28-14				
Oct. 23	at Cincinnati	L 17-35				
Oct. 30	CAROLINA (OT)	W 37-34				
Nov. 6	L.A. CHARGERS	L 17-20				
Nov. 10	at Carolina	L 15-25				
Nov. 20	CHICAGO	W 27-24				
Nov. 27	at Washington	L 13-19				
Dec. 4	PITTSBURGH	L 16-19				
Dec. 18	at New Orleans	L 18-21				
Dec. 24	at Baltimore	L 9-17				
Jan. 1	ARIZONA	W 20-19				
Jan. 8	Tampa Bay	W 30-17				

# SCORE BY PERIODS

Team	67	107	88	100	3 —	365
Opponents	88	163	59	76	0 —	386

# 2022 TEAM STATISTICS

	leam	Opp.
Total First Downs	330	351
Rushing	152	136
Passing	148	200
Penalty	30	15
3rd Down: Made/Att	82/196	101/220
3rd Down Pct.	41.8	45.9
4th Down: Made/Att	9/18	7/17
4th Down Pct.	50.0	41.2
Possession Avg.	29:48	30:12
Total Net Yards	5417	6156
Avg. Per Game	318.6	362.1
Total Plays	1011	1082
Avg. Per Play	5.4	5.7
Net Yards Rushing	2718	2214
Avg. Per Game	159.9	130.2
Total Rushes	559	500
Net Yards Passing	2699	3942
Avg. Per Game	158.8	231.9
Sacked/Yards Lost	37/228	21/148
Gross Yards	2927	4090
Att./Completions	415/257	561/372
Completion Pct.	61.9	66.3
Had Intercepted	9	10
Punts/Average	62/45.9	55/44.5
Net Punting Avg.	62/41.2	55/38.4
Penalties/Yards	68/594	100/804
Fumbles/Ball Lost	21/12	12/7
Touchdowns	38	41
Rushing	17	15
Passing	17	26
Returns	4	0
I		

## **2022 INDIVIDUAL STATISTICS**

PASSING	Att	Cmp	Yds	Cmp%	Yds/Att	TD	TD%	Int	Int%	LG	Sk/Lost	Rtng
Mariota	300	184	2219	61.3	7.40	15	5.0	9	3.0	75t	28/195	88.2
Ridder	115	73	708	63.5	6.16	2	1.7	0	0.0	40	9/33	86.4
Team	415	257	2927	61.9	7.05	17	4.1	9	2.2	75t	37/228	87.7
Opponents	561	372	4090	66.3	7.29	26	4.6	10	1.8	68t	21/148	95.7

Opponents		56	1	3/2	409	0 6	6.3		1
	TD	TD	TD	TD					
SCORING	Tot	Ru	Rec	Rt	PAT	FG	Saf	Pts	
Koo	0	0	0	0	33/35	32/37	0	129	
Patterson	9	8	0	1			0	54	
Allgeier	4	3	1	0			0	26	
London	4	0	4	0			0	26	
Mariota	4	4	0	0			0	24	
Pruitt	4	0	4	0			0	24	
Zaccheaus	3	0	3	0			0	18	
Byrd	2	0	2	0			0	12	
Carter	2	0	0	2			0	12	
Pitts	2	0	2	0			0	12	
Hodge	1	0	1	0			0	8	
Hawkins	1	0	0	1			0	6	
Huntley	1	1	0	0			0	6	
A.Williams	1	1	0	0			0	6	
Alford	0	0	0	0			1	2	
Team	38	17	17	4	33/35	32/37	1	365	
Opponents	41	15	26	0	33/36	33/38	0	386	
2-Pt Conv: Allgeier, Hodge, London. Team 3-3.									
Onnonents	1.5								

Icaiii	JU	1/	17	4	33/33	32131	1 303
Opponents	41	15	26	0	33/36	33/38	0 386
2-Pt Conv:	Allge	eier,	Hode	ge,	Londo	on. Tear	n 3-3.
Opponents	4-5.						

RUSHING	No.	Yds	Avg	LG	TD
Allgeier	210	1035	4.9	44	3
Patterson	144	695	4.8	40	8
Mariota	85	438	5.2	30	4
Huntley	76	366	4.8	30	1
A.Williams	22	109	5.0	21	1
Ridder	16	64	4.0	18	0
Zaccheaus	2	7	3.5	13	0
Ke.Smith	1	2	2.0	2	0
D.Williams	2	2	1.0	2	(
Franks	1	0	0.0	0	0
Team	559	2718	4.9	44	17
Opponents	500	2214	4.4	57	15

Opponents	500	2214	4.4	57	15
RECEIVING	No.	Yds	Avg	LG	TD
London	72	866	12.0	40	4
Zaccheaus	40	533	13.3	45	3
Pitts	28	356	12.7	33	2
Patterson	21	122	5.8	16	(
Pruitt	16	150	9.4	29	4
Allgeier	16	139	8.7	26	1
Byrd	13	268	20.6	75t	2
Hodge	13	202	15.5	39	1
A.Williams	13	61	4.7	10	(
Firkser	9	100	11.1	22	(
Hesse	9	89	9.9	22	(
Edwards	3	15	5.0	10	(
Huntley	2	3	1.5	2	(
Darby	1	15	15.0	15	(
Ke.Smith	1	8	8.0	8	(
Team	257	2927	11.4	75t	17
Opponents	372	4090	11.0	68t	26

INTERCEPTIONS	No.	Yds	Avg	LG	TD
Walker	2	33	16.5	21	0
Grant	2	22	11.0	12	0
Hawkins	2	14	7.0	14	0
Carter	1	28	28.0	28t	1
Oliver	1	27	27.0	27	0
Alford	1	0	0.0	0	0
Hayward	1	0	0.0	0	0
Team	10	124	12.4	28t	1
Opponents	9	171	19.0	54	0

PUNTING	No.	Yds	Avg	Net	ТВ	In20	LG	В
Pinion	62	2845	45.9	41.2	2	23	73	0
Team	62	2845	45.9	41.2	2	23	73	0
Opponents	55	2446	44.5	38.4	2	19	66	2

PUNT						
RETURNS	Ret	FC	Yds	Avg	LG	TD
A.Williams	18	19	292	16.2	56	0
Team	18	19	292	16.2	56	0
Opponents	25	22	250	10.0	35	0

KICKOFF					
RETURNS	No.	Yds	Avg	LG	TD
A.Williams	16	313	19.6	30	0
Patterson	9	284	31.6	103t	1
Ke.Smith	3	37	12.3	16	0
Team	28	634	22.6	103t	1
Opponents	21	471	22.4	55	0

# FIELD

GOALS	1-19	20-29	30-39	40-49	50+
Koo	0/0	9/9	7/7	9/10	7/11
Team	0/0	9/9	7/7	9/10	7/11
Opponents	0/0	7/7	11/12	13/15	2/4

SACKS Jarrett Carter Ebiketie Evans	4.0 2.5 2.0
Ogundeji	
Malone	
Oliver	
Walker	
Alford	0.5
Team	.21.0
Opponents	.37.0



#### 2023 COACHING STAFF

Arthur Smith, Head Coach

Pro Career: Arthur Smith was named the 18th head coach in Atlanta Falcons history on Jan. 15, 2021. In 2022, Atlanta finished with a 7-10 record, winning six games at Mercedes-Benz Stadium - the most since the stadium opened in 2017. Under Smith's guidance, the Falcons led the NFL in fewest penalties, finished third in the league in rushing yards per game and 10th in third-down conversion rate. Atlanta also had the third-highest successful play rate on rushing attempts, based on EPA, at 45.1 percent. Atlanta's rushing attack averaged 74.5 more rushing yards per game in 2022 than it did in 2021, resulting in the largest one-season improvement by any team since at least 2001. With Cordarrelle Patterson (340), Tyler Allgeier (324), Marcus Mariota (280) and Caleb Huntley (265), the Falcons became the first team to have four players with at least 250 rushing yards through the first eight games of a season in NFL history. Additionally, Allgeier surpassed William Andrews (1,023 in 1979) for the most rushing yards by a rookie in franchise history and became the sixth rookie selected in the fifth round or later to eclipse 1,000 rushing yards over the past 20 seasons. Prior to joining the Falcons, Smith served 10 seasons on the coaching staff of the Tennessee Titans, most recently as offensive coordinator (2019-20). His first NFL position was as defensive quality control coach with Washington from 2007-08. Career record: 14-20. Background: Played offensive line at North Carolina and later joined the Tar Heels coaching staff as a graduate assistant (2006), working with the offensive line. Also spent the 2010 season on the football staff at Mississippi. No pro playing experience.

Personal: Born and raised in Memphis, Tenn., he went to high school at Georgetown Prep in North Bethesda Md

#### ASSISTANT COACHES

Matt Baker, special teams assistant; born in Lansing, Mich. Quarterback North Carolina 2002-05. Pro quarterback Dallas Cowboys 2006, New Orleans Saints 2007, Miami Dolphins 2008, Buffalo Bills 2008-09. College coach: Mississippi 2010-11, Western Michigan 2019, John Carroll 2020-22. Pro coach: Joined Falcons in 2023.

Frank Bush, linebackers; born in Athens, Ga. Linebacker North Carolina State 1981-84. Pro linebacker Houston Oiliers 1985-86. No college coaching experience. Pro coach: Houston Oilers 1992-94, Denver Broncos 1995-2003, Arizona Cardinals 2004-06, Houston Texans 2007-10, Tennessee Titans 2011-12, St. Louis/Los Angeles Rams 2013-16, Miami Dolphins 2017-18, New York Jets 2019-20. Joined Falcons in 2021.

Shawn Flaherty, assistant offensive line. Offensive lineman Towson 2013-16. No pro playing experience. College coach: North Carolina State 2017-18. Pro coach: Miami Dolphins 2019-20. Joined Falcons in 2022.

Lanier Goethie, defensive front specialist. Linebacker Mississippi 1999-2002. No pro playing experience. College coach: Delta State 2012-15, Louisiana Tech 2016-17, Duke 2018-20. Pro coach: Joined Falcons in 2021.

Jerry Gray, assistant head coach/defense; born in Lubbock, Texas. Safety Texas 1983-84. Pro safety Los Angeles Rams 1985-91, Houston Oilers 1992, Tampa Bay Buccaneers 1993. College coach: Southern Methodist 1995-96. Pro coach: Tennessee Oilers/Titans 1997-2000 and 2011-13, Buffalo Bills 2001-05, Washington Redskins 2006-09, Seattle Seahawks 2010, Minnesota Vikings 2014-19, Green Bay Packers 2020-22. Joined Falcons in 2023.

Steve Hoffman, senior assistant; born in York, Pa. Quarterback Dickinson. No pro playing experience. College coach: Miami (Fla.) 1985-88. Pro coach: Dallas Cowboys 1989-2004, Atlanta Falcons 2006, Miami Dolphins 2007-08, Kansas City Chiefs 2009-11, Oakland Raiders 2012, Tennessee Titans 2013-17. Rejoined Falcons in 2021.

Dave Huxtable, senior defensive assistant. Attended Eastern Illinois. No college or pro playing experience. College coach: lowa State 1982, Independence (Kan.) CC 1983-84, Western Kentucky 1985-89, East Carolina 1990-91, Georgia Tech 1992-97, East Carolina 1998-99, Oklahoma State 2000, North Carolina 2001, Central Florida 2002-10, Wisconsin 2011, Pitsburgh 2012, North Carolina State 2013-19, Texas 2020, Alabama 2021-22, Pro coach: Joined Faicons in 2023.

Steve Jackson, secondary; born in Houston, Texas. Safety Purdue 1988-90. Pro safety Houston/Tennessee Oilers/Titans 1991-99. No college coaching experience. Pro coach: Buffalo Bills 2001-03, Washington Redskins 2004-11, Detroit Lions 2013, Tennessee Titans 2016-17, New York Jets 2018-19, Cincinnati Bengals 2020-21. Joined Falcons in 2022.

Mario Jeberaeel, special projects: defense. Offensive lineman Nevada-Las Vegas 2005-08. No pro playing experience. College coach. Nicholls State 2010-12, Arkansas-Monticello 2013-14, Kansas 2015-17, Abliene Christian 2018-20. Pro coach: Joined Falcons in 2021. Mateo Kambui, diversity coaching fellow/offensive line. Offensive lineman Butler CC 2012-13, Florida A&M 2014-15. No pro playing experience. College coach: Florida A&M 2019, Georgia Southern 2020. Pro coach: Denver Broncos 2021-22. Joined Falcons in 2023.

Steven King, offensive assistant; born in Long Island, N.Y. Running back Buffalo 2003-06. No pro playing experience. College coach: Nassau CC 2011, Wagner 2012-13, Nevada 2014-15, Bucknell 2016-18, North Carolina 2019-21. Pro coach: Joined Falcons in 2022.

Patrick Kramer, offensive assistant. Quarterback John Carroll 2012-15. No pro playing experience. College coach: John Carroll 2016, Tennessee-Chattanooga 2017, Notre Dame 2018-20. Pro coach: Joined Falcons in 2021.

Dwayne Ledford, offensive line; born in Marion, N.C. Defensive/offensive lineman East Carolina 1995-97. Pro offensive lineman San Francisco 49ers 1999-2000 and 2003-04, Jacksonville Jaguars 2000, Carolina Panthers 2001, Cleveland Browns 2005, New Orleans Saints 2006. College coach: East Carolina 2008-09, Tennessee State 2010, Gardner-Webb 2011, Appalachian State 2012-15, North Carolina State 2016-18, Louisville 2019-20, Pro coach: Joined Falcons in 2021.

Ryan Nielsen, defensive coordinator; born in Los Angeles, Calif. Defensive lineman Southern California 1997-2001. Pro defensive lineman Philadelphia Eagles 2002. College coach Southern California 2002, Idaho 2004, Mississippi 2005-07, Central Connecticut State 2008-09, Tennessee-Martin 2010, Northern Illinois 2011-12, North Carolina State 2013-16. Pro coach: New Orleans Saints 2017-22. Joined Falcons in 2023.

Justin Peelle, tight ends. Tight end Oregon 1999-2001. Pro tight end San Diego Chargers 2002-05, Miami Dolphins 2006-07, Atlanta Falcons 2008-10, San Francisco 49ers 2011. No college coaching experience. Pro coach: Philadelphia Eagles 2013-20. Joined Falcons in 2021.

Matt Pees, defensive assistant; born in Bowling Green, Ohio. Attended Metro State. No college or pro playing experience. No college coaching experrience. Pro coach: Tennessee Titans 2018-19. Iniped Falcons in 2021

**Nick Perry**, assistant wide receivers. Safety Alabama 2010-14. No pro playing experience. College coach: Alabama 2017-20. Pro coach: Joined Falcons in 2021.



Michael Pitre, running backs; born in Fontana, Calif. Fullback UCLA 2003-07. No pro playing experience. College coach: Colorado 2012-13, Montana State 2014-17, Oregon State 2018-20. Pro coach: Chicago Bears 2021. Joined Falcons in 2022.

Dave Ragone, offensive coordinator; born in Middleburg Heights, Ohio. Quarterback Louisville 1999-2002. Pro quarterback Houston Texans 2003-05. No college coaching experience. Pro coach: Tennessee Titans 2011-13, Washington Redskins 2015, Chicago Bears 2016-20. Joined Falcons in 2021.

Marquice Williams, special teams coordinator; born in Fresno, Calif. Defensive back Fresno CC, University of Mary (N.D.). No pro playing experience. College coach: Winona State 2010, Central Oklahoma 2011, South Dakota 2012-15. Pro coach: San Diego/Los Angeles Chargers 2016-18, Detroit Lions 2019-20. Joined Falcons in 2021.

T.J. Yates, wide receivers; born in Marietta, Ga. Quarterback North Carolina 2007-10. Pro quarterback Houston Texans 2011-13, 2015 and 2017. Atlanta Falcons 2014, Miami Dolphins 2016, Buffalo Bills 2017. Pro coach: Houston Texans 2019-20. Joined Falcons in 2021.

#### **RECORD HOLDERS**

INDIVIDUAL RECORDS—CAREER								
5								
7								
3								
)								
)								
7								
7								
)								
3								
3								
)								

# INDIVIDUAL RECORDS—SINGLE SEASON

Rushing (Yds.)	Jamal Anderson, 1998 1,846
Passing (Yds.)	Matt Ryan, 2016
Passing (TDs)	Matt Ryan, 2016
Receiving (No.)	Julio Jones, 2015
Receiving (Yds.)	Julio Jones, 2015
Interceptions	Scott Case, 1988
Punting (Avg.)	Matt Bosher, 2012
Punt Return (Avg.)	Darrien Gordon, 2001
Kickoff Return (Avg.)	Darrick Vaughn, 2000
Field Goals	Younghoe Koo, 2020
Touchdowns (Tot.)	Michael Turner, 2008
Points	Matt Bryant, 2016
Sacks*	John Abraham, 2008

NDIVIDUAL RECORD	S—SINGLE GAME
Rushing (Yds.)	Michael Turner, 9-7-08
Passing (Yds.)	Matt Ryan, 10-2-16503
Passing (TDs)	Wade Wilson, 12-13-92 5
	Matt Ryan, 9-23-185
Receiving (No.)	William Andrews, 11-15-8115
Receiving (Yds.)	Julio Jones, 10-2-16
nterceptions	Many times
	Last time by Damontae Kazee, 12-8-19
Field Goals	Norm Johnson, 11-13-94 6
Touchdowns (Tot.)	T.J. Duckett, 12-12-044
	Michael Turner, 11-23-08 4
Points	T.J. Duckett, 12-12-0424
	Michael Turner, 11-23-08
Sacks*	Adrian Clayborn, 11-12-176.0

\*Sacks became an official statistic in 1982





202	23 VETERAN RO	STEI	2							
No	Nome	Dee	114	10/4	Diethalata	NFL	Callaga	Homotoum	Have A a m	'22 Games/
<b>No</b> . 20	Name Dee Alford	Pos.	ні. 5-11	177	Birthdate 11-05-97	Eхр. 2	College Tusculum	Hometown Griffin, Ga.	How Acq.	Starts 16/0
25	Tyler Allgeier			226		2			FA-22	
44	Troy Andersen		5-10 6-4	239	04-15-00 04-23-99	2	Brigham Young Montana State	Fontana, Calif. Dillon, Mont.	D5-22 D2b-22	16/7 17/5
83	J.J. Arcega-Whiteside	WR		237	12-31-96	4	Stanford	Inman, S.C.	FA-23	0/0*
22	Cornell Armstrong		6-0	185	09-22-95	5		Bassfield, Miss.	FA-23	10/4
30	Jessie Bates III		6-1	200	09-22-95	6	Southern Mississippi Wake Forest	Fort Wayne, Ind.	UFA(Cin)-23	16/16*
93	Calais Campbell		6-8	307	09-01-86	16	Miami (Fla.)	Denver, Colo.	FA-23	14/14*
0	Lorenzo Carter	OLB		264	12-10-95	6	Georgia	Norcross, Ga.	UFA(NYG)-22	
67	Drew Dalman		6-3	305	10-15-98	3	Stanford	Salinas, Calif.	D4b-21	17/17
94	Jalen Dalton		6-6	300	08-04-97	4	North Carolina	Clemmons, N.C.	FA-22	7/0
88	Frank Darby	WR		199	09-08-97	3	Arizona State	Jersey City, N.J.	FA-22	5/0
50	Tae Davis		6-0	222	08-14-96	5	Chattanooga	Oxford, Ala.	UFA(Cle)-23	5/0*
48	Bud Dupree	OLB		269	02-12-93	9	Kentucky	Irwinton, Ga.	FA-23	11/11*
47	Arnold Ebiketie	OLB		250	01-24-99	2	Penn State	Silver Spring, Md.	D2a-22	16/1
55	Kaden Elliss		6-2	238	06-10-95	5	Idaho	Salt Lake City, Utah	UFA(NO)-23	17/11*
52	Dorian Etheridge		6-3	230	11-21-98	2	Louisville	Charleston, W.Va.	FA-22	0/0
87	John FitzPatrick		6-7	255	03-09-00	2	Georgia	Atlanta, Ga.	D6-22	0/0
33	Tre Flowers		6-3	200	06-02-95	6	Oklahoma State	Converse, Texas	FA-23	15/0*
15	Feleipe Franks		6-6	241	12-22-97	3	Arkansas	Crawfordville, Fla.	FA-21	11/1
99	Joe Gaziano	DL	6-4	280	09-27-96	4	Northwestern	Scituate, Mass.	FA-23	5/0*
91	Eddie Goldman	DL	6-3	325	01-06-94	7	Florida State	Washington, D.C.	FA-23	0/0*
95	Ta'Quon Graham	DL	6-4	307	12-01-98	3	Texas	Temple, Texas	D5a-21	11/9
27	Richie Grant	S	6-0	204	11-09-97	3	Central Florida	Fort Walton Beach, Fla.	D2-21	17/17
71	Ethan Greenidge	OL	6-4	335	09-10-97	5	Villanova	Flanders, N.Y.	UFA(NO)-23	0/0*
23	Darren Hall	CB	6-0	190	05-02-00	3	San Diego State	Pasadena, Calif.	D4a-21	17/9
62	Jonotthan Harrison	OL	6-4	300	08-25-91	7	Florida	Groveland, Fla.	FA-22	0/0
19	Penny Hart	WR	5-8	182	07-05-96	4	Georgia State	Roswell, Ga.	FA-23	9/0*
32	Jaylinn Hawkins	S	6-1	211	08-27-97	4	California	Buena Park, Calif.	D4b-20	16/16
4	Taylor Heinicke	QB	6-1	210	03-15-93	9	Old Dominion	Atlanta, Ga.	UFA(Was)-23	9/9*
61	Matt Hennessy	OL	6-4	309	11-17-97	4	Temple	Bardonia, N.Y.	D3-20	11/3
46	Parker Hesse		6-3	253	05-26-95	3	Iowa	Waukon, Iowa	FA-21	17/7
12	KhaDarel Hodge		6-2	208	01-03-95	4	Prairie View A&M	D'Lo, Miss.	FA-23	17/1
18	Mack Hollins	WR		221	09-16-93	7	North Carolina	Rockville, Md.	UFA(LV)-23	17/16*
98	Timothy Horne		6-5	323	10-25-97	2	Kansas State	Wadesboro, N.C.	FA-22	17/5
21	Mike Hughes		5-10	191	02-11-97	6	Central Florida	New Bern, N.C.	UFA(Det)-23	16/6*
42	Caleb Huntley		5-10	226	09-15-98	2	Ball State	Atlanta, Ga.	FA-22	12/0
97	Grady Jarrett		6-0	288	04-28-93	9	Clemson	Conyers, Ga.	D5-15	17/17
6	Younghoe Koo		5-10	193	08-03-94	6	Georgia Southern	Seoul, South Korea	FA-19	17
53	Nate Landman		6-3	238	11-19-98	2	Colorado	Danville, Calif.	FA-22	7/0
63	Chris Lindstrom		6-4	299	02-28-97	5	Boston College	Dudley, Mass.	D1a-19	17/17
5	Drake London	WR		219	07-24-01	2	Southern California	Moorpark, Calif.	D1-22	17/15
51 70	DeAngelo Malone Jake Matthews	OLB	6-5	246 314	07-12-99 02-11-92	2 10	Western Kentucky Texas A&M	Atlanta, Ga.	D3b-22 D1-14	15/0 17/17
77	Jalen Mayfield		6-5	320	05-23-00	3		Missouri City, Texas Grand Rapids, Mich.	D1-14 D3-21	0/0
49	Liam McCullough		6-2	247	06-05-97	2	Michigan Ohio State	Columbus, Ohio	FA-22	17
76	Kaleb McGary		6-6	341	02-22-95	4	Washington	Fife, Wash.	D1b-19	17/17
66	Joshua Miles		6-5	325	01-04-96	4	Morgan State	Baltimore, Md.	UFA(Ari)-23	0/0*
16	Scotty Miller	WR		174	07-31-97	4	Bowling Green	Barrington, III.	UFA(TB)-23	15/1*
64	Ryan Neuzil		6-3	303	07-31-97	2	Appalachian State	Bradenton, Fla.	FA-22	9/0
92	Ade Ogundeji	OLB		251	10-09-98	3	Notre Dame	West Bloomfield, Mich.		16/16
	- Jeff Okudah		6-1	205	02-02-99	4	Ohio State	Grand Prairie, Texas	T(Det)-23	15/15*
90	David Onyemata		6-4	300	11-08-92	8	Manitoba (Canada)	Lagos, Nigeria	UFA(NO)-23	17/17*
84	Cordarrelle Patterson		6-2	232		11	Tennessee	Rock Hill, S.C.	FA-21	13/11
13	Bradley Pinion		6-5	255	06-01-94	9	Clemson	Concord, N.C.	FA-22	17
8	Kyle Pitts		6-6	247	10-06-00	3	Florida	Philadelphia, Pa.	D1-21	10/10
9	Desmond Ridder		6-4	202	08-31-99	2	Cincinnati	Louisville, Ky.	D3a-22	4/4
59	Andre Smith		6-0	240	04-20-97	4	North Carolina	Jacksonville, Fla.	FA-23	5/0*
	- Jonnu Smith		6-3	248	08-22-95	7	Florida International	Philadelphia, Pa.	T(NE)-23	14/8*
40	Keith Smith	FB	6-0	235	04-08-92	10	San Jose State	Covina, Calif.	FA-19	17/6
24	A.J. Terrell	CB	6-1	194	09-23-98	4	Clemson	Atlanta, Ga.	D1-20	14/14
3	Mykal Walker		6-3	232	08-28-97	4	Fresno State	Sacramento, Calif.	D4a-20	16/12
26	Avery Williams		5-9	196	07-15-98	3	Boise State	Pasadena, Calif.	D5c-21	17/3
11	Logan Woodside	QB	6-1	213	01-27-95	3	Toledo	Frankfort, Ky.	FA-22	1/0





- \* Arcega-Whiteside last active with Philadelphia in '21; Bates played 16 games with Cincinnati; Campbell played 14 games with Baltimore; Davis played five games with Cleveland; Dupree played 11 games with Tennessee; Elliss played 17 games with New Orleans; Flowers played 15 games with Cincinnati; Gaziano played five games with the Los Angeles Chargers; Goldman last active with Chicago in '21; Greenidge last active with New Orleans in '20; Hart played nine games with Seattle; Heinicke played nine games with Washington; Hinton played two games with Minnesota; Hollins played 17 games with Las Vegas; Hughes played 16 games with Detroit; Miles last active with Arizona in '21; Miller played 15 games with Tampa Bay; Okudah played 15 games with Detroit; Onyemata played 17 games with New Orleans; Smith played 14 games with New England.
- t Falcons traded for TE Jonnu Smith (NE) and CB Jeff Okudah (DET).

Players lost through unrestricted free agency (seven): Damiere Byrd (CAR, 14); OL Chuma Edoga (DAL, two); CB Rashad Fenton (ARI, two); CB Mike Ford (CLE, 17); CB Isaiah Oliver (SF, 12); OL Elijah Wilkinson (ARI, nine); WR Olamide Zaccheaus (PHI, 17).

Also played with Falcons in '22—Abdullah Anderson (16 games), Quinton Bell (four), Jared Bernhardt (two), DL Matt Dickerson (five), Bryan Edwards (seven), Rashaan Evans (17), Anthony Firkser (11), Colby Gossett (17), Erik Harris (14), Casey Hayward (six), Germain Ifedi (17), Jaleel Johnson (seven), Nick Kwiatkowski (12), Marcus Mariota (13), Dean Marlowe (eight), Jovante Moffatt (three), MyCole Pruitt (13), Anthony Rush (four), Damien Williams (one).

IDCT	г \	$\Lambda$ D	$\mathbf{p}$	١c٦	ΓER

FIRST-YEAR RU	SIEK						
Name	Pos.	Ht.	Wt.	Birthdate	College	Hometown	How Acq.
Abernathy, Micah (1)	S	6-0	195	02-10-97	Tennessee	Norcross, Ga.	FA-22
Ali, Josh (1)	WR	6-0	200	03-03-99	Kentucky	Hollywood, Fla.	FA-22
Aune, Austin (1)	QB	6-2	221	09-06-93	North Texas	Argyle, Texas	FA
Bergeron, Matthew	OL	6-5	318	02-26-00	Syracuse	Victoriaville, Quebec, Canada	D2
Bolden, Slade (1)	WR	5-11	193	01-26-99	Alabama	West Monroe, La.	FA
Brooks, Natrone	DB	5-11	176	12-17-99	Southern Mississippi	Starkville, Miss.	FA
Chattman, Cliff	DB	6-5	195	05-23-97	Texas-San Antonio	New Orleans, La.	FA
Denis, Lukas (1)	DB	5-11	185	11-30-01	Boston College	Everett, Mass.	FA
Enechukwu, Ikenna	DL	6-4	264	01-24-00	Rice	Kansas City, Mo.	FA
Fisk, Tucker (1)	TE	6-4	273	01-19-99	Stanford	Davis, Calif.	FA
Gwyn, Jovaughn	OL	6-2	297	03-18-99	South Carolina	Charlotte, N.C.	D7b
Harris, Keilahn	WR	6-0	180	01-08-01	Oklahoma Baptiste	Richardson, Texas	FA
Harrison, Zach	DL	6-5	274	08-14-01	Ohio State	Lewis Center, Ohio	D3
Hellams, DeMarcco	DB	6-1	203	06-05-00	Alabama	Washington, D.C.	D7a
Hinton, Kyle (1)	OL	6-2	315	02-27-98	Washburn	Peoria, Ariz.	FA
Jones Jr., Mike	LB	6-1	230	12-19-98	LSU	Nashville, Tenn.	FA
London, LeCale (1)	DL	6-3	297	08-05-97	Western Illinois	Peoria, III.	FA
Malone, Zay	WR	5-9	180	03-06-00	Henderson State	Mound Bayou, Miss.	FA
Marshall, Justin	WR	6-3	210	07-23-99	Buffalo	Conyers, Ga.	FA
Peters, Jamal (1)	DB	6-1	219	12-22-96	Mississippi State	Bassfield, Miss.	FA
Phillips III, Clark	DB	5-9	184	12-19-01	Utah	Lakewood, Calif.	D4
Ratkovich, Clint (1)	FB	6-1	220	09-16-97	Northern Illinois	Crete, III.	FA-22
Robinson, Bijan	RB	5-11	215	01-30-02	Texas	Tucson, Ariz.	D1
Shaffer, Justin (1)	OL	6-4	317	06-20-98	Georgia	Ellenwood, Ga.	FA-22
Vrabel, Tyler (1)	OL	6-6	319	06-24-00	Boston College	Bellaire, Texas	FA-22
Washington Jr., Carlos	RB	5-11	220	12-26-98	Southeastern Louisiana	Clinton, Md.	FA
Wesley, Barry (1)	OL	6-7	310	07-14-99	Colorado State	Morrison, Colo.	FA

The term <u>NFL Rookle</u> is defined as a player who is in his first season of professional football and has not been on the roster of another professional football team for any regular-season or postseason games. A <u>Rookle</u> is designated by an "R" on NFL rosters. Players who have been active in another professional football league or players who have NFL experience, including either preseason training camp or being on an Active List, or on nesserve/liqued or Reserve/Physically Unable to Perform for fewer than six regular-season games, are termed <u>NFL First-Year Players</u>. An <u>NFL First-Year Player</u> is designated by a "1" on NFL rosters. Thereafter, a player is credited with an additional year of experience for each season in which he accumulates six games on the Active List or Inactive List, or on Reserve/Injured or Reserve/Physically Unable to Perform.

Log on to www.atlantafalcons.com for an up-to-date roster.







#### National Football Conference South Division

800 South Mint Street Charlotte, NC 28202-1502 Telephone: (704) 358-7000

Team Colors: Black, Panther Blue and Silver

#### **2023 SCHEDULE**

PRESEA	SON	
Aug. 12	N.Y. Jets	4:00 PM
Aug. 18	at N.Y. Giants	7:00 PM
Aug. 25	Detroit	
	AR SEASON	
Sept. 10		
Sept. 18		
	at Seattle	
Oct. 1	Minnesota	1:00 PM
Oct. 8	at Detroit	1:00 PM
Oct. 15	at Miami	1:00 PM
	BYE	
Oct. 29	Houston	1:00 PM
Nov. 5	Indianapolis	4:05 PM
Nov. 9	at Chicago (Thu)	8:15 PM
Nov. 19	Dallas	
Nov. 26	at Tennessee	1:00 PM
Dec. 3	at Tampa Bay	1:00 PM
Dec. 10	at New Orleans	
TBD	Atlanta	
Dec. 24	Green Bay	1:00 PM
Dec. 31	at Jacksonville	
TBD	Tampa Bay	TBD
*All time.	s ET; During the Flex	
Windo	ows, the games initiall	ly scheduled
	ınday Night Football, İ	
	Football, and Thursda	
	all are tentatively sch	

Stadium: Bank of America Stadium Charlotte, NC 28202-1502

Opened: 1996 Capacity: 73,778

subject to change.

Playing Surface: FieldTurf Vertex CORE

Training Camp:

Wofford College Spartanburg, SC 29303

#### CLUB OFFICIALS

Owner: David Tepper

Chief Administrative Officer – Tepper Sports and Entertainment: Nicole Tepper

President: Kristi Coleman

General Manager: Scott Fitterer Assistant General Manager: Dan Morgan Chief Commercial Officer – Tepper Sports

and Entertainment: Jake Burns
Chief Communications Officer – Tepper
Sports and Entertainment: Tamera Green

Chief People Officer – Tepper Sports and Entertainment: Kisha Smith General Counsel – Tepper Sports and

Entertainment: Tanya Taylor Chief Financial Officer – Tepper Sports and

Entertainment: Mike Whitehead Chief Venues Officer – Tepper Sports and

Entertainment: Caroline Wright
Vice President – Football Operations:
Jeff Brown

Vice President – Development: Brian Decker

Vice President – Communications: Bruce Speight

Vice President – Football Administration: Samir Suleiman

Vice President – Player Personnel: Adrian Wilson

Vice President – Player Affairs: Kevin Winston

Vice President – Ticket Sales & Services -Tepper Sports and Entertainment: Mike Brown

Vice President – Compliance & Operations - Tepper Sports and Entertainment: Eddie Levins

Vice President – Business Strategy & Analytics - Tepper Sports and Entertainment: Bryan Lodigiani

Vice President – Corporate Partnerships -Tepper Sports and Entertainment: Dan O'Neil

# **COACHING HISTORY**

(221-245-1)

Records include postseason games 1995-98 Dom Capers..... .31-35-0 1999-2001 George Seifert..... .....16-32-0 2002-10 John Fox ..... .78-74-0 2011-19 Ron Rivera\*. .79-67-1 Perry Fewell ...... 2019 0-4-0 2020-22 Matt Rhule\*\* .....11-27-0 Steve Wilks ..... ....6-6-N 2022 2023-Frank Reich..... ....0-0-0

\*Released after 12 games in 2019
\*\*Released after five games in 2022

# PAID ATTENDANCE, 2022

Home 614,453 Away 540,502 Total 1,154,955 Single-game home record, 76,136 (12/10/95)

Single-season home record, 614,453 (2022)

#### 2023 DRAFT CHOICES

Rd	Name	Pos	S	College
1	Bryce Young	QB		Alabama
2	Jonathan Mingo	WF	?	Mississipp
3	D.J. Johnson	LB		Oregor
4	Chandler Zavala	G	North	Carolina State
5	Jammie Robinson	DB		Florida State





# **2022 TEAM RECORD**

REGULAR SEASON (7-10)											
Date	Opponent	Result									
Sept. 11	CLEVELAND	L 24-26									
Sept. 18	at N.Y. Giants	L 16-19									
Sept. 25	NEW ORLEANS	W 22-14									
Oct. 2	ARIZONA	L 16-26									
Oct. 9	SAN FRANCISCO	L 15-37									
Oct. 16	at L.A. Rams	L 10-24									
Oct. 23	Tampa Bay	W 21-3									
Oct. 30	at Atlanta (OT)	L 34-37									
Nov. 6	at Cincinnati	L 21-42									
Nov. 10	ATLANTA	W 25-15									
Nov. 20	at Baltimore	L 3-13									
Nov. 27	DENVER	W 23-10									
Dec. 11	at Seattle	W 30-24									
Dec. 18	PITTSBURGH	L 16-24									
Dec. 24	DETROIT	W 37-23									
Jan. 1	at Tampa Bay	L 24-30									
Jan. 8	at New Orleans	W 10-7									

# SCORE BY PERIODS

 Team
 47
 107
 63
 130
 0
 347

 Opponents
 41
 119
 70
 141
 3
 —
 374

#### **2022 TEAM STATISTICS**

2022 IEAW STAT	131163	
	Team	Орр.
Total First Downs	281	346
Rushing	119	125
Passing	138	194
Penalty	24	27
3rd Down: Made/Att	64/202	95/231
3rd Down Pct.	31.7	41.1
4th Down: Made/Att	12/21	8/18
4th Down Pct.	57.1	44.4
Possession Avg.	28:20	31:40
Total Net Yards	5206	5953
Avg. Per Game	306.2	350.2
Total Plays	976	1103
Avg. Per Play	5.3	5.4
Net Yards Rushing	2210	2085
Avg. Per Game	130.0	122.6
Total Rushes	483	488
Net Yards Passing	2996	3868
Avg. Per Game	176.2	227.5
Sacked/Yards Lost	36/250	35/230
Gross Yards	3246	4098
Att./Completions	457/267	580/383
Completion Pct.	58.4	66.0
Had Intercepted	13	10
Punts/Average	81/48.5	78/45.9
Net Punting Avg.	81/44.1	78/40.8
Penalties/Yards	104/862	105/866
Fumbles/Ball Lost	29/8	16/7
Touchdowns	36	44
Rushing	16	17
Passing	16	25
Returns	4	2

# 2022 INDIVIDUAL STATISTICS

ı	2022 INDIVIDUAL STATISTICS												
l	PASSING	Att	Cmp	Yds	Cmp%	Yds/Att	TD	TD%	Int	Int%	LG	Sk/Lost	Rtng
l	Mayfield	206	119	1313	57.8	6.37	6	2.9	6	2.9	75t	19/126	74.4
l	Darnold	140	82	1143	58.6	8.16	7	5.0	3	2.1	52	10/78	92.6
l	Walker	106	63	731	59.4	6.90	3	2.8	3	2.8	62t	7/46	78.0
l	Eason	5	3	59	60.0	11.80	0	0.0	1	20.0	49	0/0	61.7
l	Team	457	267	3246	58.4	7.10	16	3.5	13	2.8	75t	36/250	80.2
l	Opponents	580	383	4098	66.0	7.07	25	4.3	10	1.7	63t	35/230	93.7

	TD	TD	TD	TD				
SCORING	Tot	Ru	Rec	Rt	PAT	FG	Saf	Pts
Pineiro	0	0	0	0	30/32	33/35	0	129
Moore	7	0	7	0			0	42
Foreman	5	5	0	0			0	32
Blackshear	3	3	0	0			0	18
McCaffrey	3	2	1	0			0	18
Tremble	3	0	3	0			0	18
Darnold	2	2	0	0			0	12
Hubbard	2	2	0	0			0	12
Shenault	2	1	1	0			0	12
S.Smith	2	0	2	0			0	12
R.Anderson	1	0	1	0			0	6
Haynes	1	0	0	1			0	6
Jackson	1	0	0	1			0	6
M.Jordan	1	0	0	1			0	6
Luvu	1	0	0	1			0	6
Marshall	1	0	1	0			0	6
Mayfield	1	1	0	0			0	6
Team	36	16	16	4	30/32	33/35	0	347
Opponents	44	17	25	2	36/40	24/33	0	374
2-Pt Conv: I	ore	emai	n. Te	am	1-4. C	ppone	ents	1-4.

RUSHING	No.	Yds	Avg	LG	TD
Foreman	203	914	4.5	60	5
Hubbard	95	466	4.9	35	2
McCaffrey	85	393	4.6	49	2
Darnold	26	106	4.1	26	2
Blackshear	23	77	3.3	16	3
Shenault	9	65	7.2	41t	1
Moore	10	53	5.3	11	0
Mayfield	16	52	3.3	17	1
S.Brown	9	43	4.8	7	0
Walker	6	39	6.5	20	0
Chandler	1	2	2.0	2	0
Team	483	2210	4.6	60	16
Opponents	488	2085	4.3	52	17

RECEIVING	No.	Yds	Avg	LG	TD
Moore	63	888	14.1	62t	7
McCaffrey	33	277	8.4	49	1
Marshall	28	490	17.5	43	1
Shenault	27	272	10.1	67t	1
S.Smith	22	296	13.5	38	2
Thomas	21	197	9.4	50	0
Tremble	19	174	9.2	29t	3
Hubbard	14	171	12.2	45	0
R.Anderson	13	206	15.8	75t	1
Blackshear	10	93	9.3	27	0
Ricci	8	100	12.5	32	0
Foreman	5	26	5.2	23	0
Sullivan	2	46	23.0	33	0
S.Brown	2	10	5.0	9	0
Team	267	3246	12.2	75t	16
Opponents	383	4098	10.7	63t	25

•	20 110 10		001	00,20		,
	INTERCEPTIONS	No.	Yds	Avg	LG	TD
	Horn	3	49	16.3	31	0
	Henderson	2	74	37.0	54	0
	Jackson	2	30	15.0	30t	1
	Luvu	1	33	33.0	33t	1
	Roy	1	3	3.0	3	0
	Der.Brown	1	0	0.0	0	0
	Team	10	189	18.9	54	2
	Opponents	13	166	12.8	41t	2

PUNTING	No.	Yds	Avg	Net	ТВ	In20	LG	В
Hekker	81	3925	48.5	44.1	6	39	68	0
Team	81	3925	48.5	44.1	6	39	68	0
Opponents	78	3581	45.9	40.8	9	25	68	0

PUNT						
RETURNS	Ret	FC	Yds	Avg	LG	TD
S.Smith	23	9	143	6.2	22	0
Blackshear	6	0	55	9.2	21	0
Roberts	4	6	18	4.5	10	0
Taylor	1	0	0	0.0	0	0
Team	34	15	216	6.4	22	0
Opponents	27	31	231	8.6	27	0

KICKOFF					
RETURNS	No.	Yds	Avg	LG	TD
Blackshear	19	513	27.0	66	0
Hubbard	5	104	20.8	36	0
Shenault	3	82	27.3	36	0
Roberts	2	35	17.5	18	0
Sullivan	1	5	5.0	5	0
Tremble	1	8	8.0	8	0
Team	31	747	24.1	66	0
Opponents	33	738	22.4	50	0

FIELD GOALS	1-19	20-29	30-39	40-49	50+
Pineiro	0/0	2/2	16/17	13/14	2/2
Team	0/0	2/2	16/17	13/14	2/2
Opponents	0/0	6/7	12/13	2/6	4/7

SACKS	No.
Burns	.12.5
Luvu	7.0
Haynes	5.0
Gross-Matos	2.5
Barno	2.0
Wilson	2.0
Der.Brown	1.0
Chinn	1.0
Ioannidis	1.0
Thompson	0.5
Littleton	
Team	
Opponents	





#### 2023 COACHING STAFF

Frank Reich, Head Coach

Pro Career: Frank Reich is in his first season as head coach of the Carolina Panthers after being named the sixth head coach in franchise history on Jan. 26, 2023. Reich has more than 30 years of NFL experience as a player (1985-98) and a coach (2006present), including serving as the Panthers' first starting quarterback in franchise history after signing with the team during its inaugural season, 1995. Reich ioined Carolina after five seasons (2018-22) as the head coach of the Indianapolis Colts. Reich led the team to the playoffs twice and guided the Colts to 41 wins, including two years with 10-plus wins (2018 and 2020). It marked his second stint as a coach with the Colts, reioining the team after spending six years on the coaching staff from 2006-11. Reich spent the 2016-17 seasons as offensive coordinator of the Philadelphia Eagles and was instrumental in the team's Super Bowl LII championship during the 2017 season. Prior to Philadelphia, Reich spent three seasons (2013-15) with the San Diego Chargers, serving the last two as offensive coordinator. He worked closely with Philip Rivers, who hit the 4,000-yard passing plateau in three straight seasons and totaled 13,556 yards, marking the third-most passing yards by an NFL quarterback during that span. Reich spent the first six seasons (2006-11) of his coaching career with the Colts as wide receivers coach (2011), quarterbacks coach (2009-10), offensive assistant (2008) and coaching intern (2006-07). In Indianapolis, he was a member of teams that earned five playoff appearances, four AFC South division titles, two AFC championships, two Super Bowl appearances and one Super Bowl title. Reich enjoyed a 14-year playing career with the Buffalo Bills, Carolina Panthers, New York Jets and Detroit Lions after being selected by the Bills in the third round (57th overall) of the 1985 NFL Draft. Including postseason, he played in 129 career games (22 starts) and passed for 6,858 yards and 47 touchdowns. Reich is most notably known for engineering the greatest comeback in NFL history, a 1992 Wild Card playoff game against the Houston Oilers. Making his first postseason start in place of injured quarterback Jim Kelly, Reich led the Bills to a 41-38 overtime victory despite being down by 32 points early in the third quarter. Career record: 41-35-1

Background: Played quarterback at Maryland (1981-84). As a senior, Reich rallied the Terrapins from a 31-0 deficit to defeat the Miami Hurricanes, 42-40: entering 2022, that effort is tied for the fourthgreatest comeback in FBS history.

Personal: A native of Freeport, N.Y., Reich was born on Dec. 4, 1961. He and his wife, Linda, have three children and two grandchildren.

#### ASSISTANT COACHES

Thomas Barbeau, assistant strength and conditioning: born July 11, 1992; Plymouth, N.H. Attended McGill. No college or pro playing experience. College coach: Plymouth State 2016-17, Baylor 2017-19. Pro coach: Joined Panthers in 2020.

Mike Bercovici, offensive assistant; born Feb. 9, 1993; Northridge, Calif. Quarterback Arizona State 2012-15. Pro quarterback San Diego/Los Angeles Chargers 2016-17, Arizona Cardinals 2017, San Diego Fleet (AAF) 2019. College coach: Arizona State 2019. Pro coach: Arizona Cardinals 2020-2022. Joined Panthers in 2023.

Tyler Boyles, offensive quality control/assistant to the head coach; born Dec. 5, 1990; Burlington, N.C. Attended Shawnee State. No college or pro playing experience. College coach: Eastern Kentucky 2013, LaGrange 2014, Middle Tennessee State 2015-19. Pro coach: Indianapolis Colts 2020-22. Joined Panthers in 2023.

Thomas Brown, offensive coordinator; born May 15, 1986; Tucker, Ga. Running back Georgia 2004-07. Pro running back Atlanta Falcons 2008, Cleveland Browns 2009-10. College coach: Georgia 2011 and 2015, Chattanooga 2012, Marshall 2013, Wisconsin 2014, Miami (Fla.) 2016-18, South Carolina 2019. Pro coach: Los Angeles Rams 2020-22. Joined Panthers in 2023.

Jim Caldwell, senior assistant; born Jan. 16, 1955; Beloit, Wis. Defensive back lowa 1973-76. No pro playing experience. College coach: lowa 1977, Southern Illinois 1978-80, Northwestern 1981, Colorado 1982-84, Louisville 1985, Penn State 1986-92, Wake Forest (head coach) 1993-2000. Pro coach: Tampa Bay Buccaneers 2001, Indianapolis Colts 2002-11 (head coach 2009-11), Baltimore Ravens 2012-13, Detroit Lions (head coach) 2014-17, Miami Dolphins 2019. Joined Panthers in 2023.

James Campen, offensive line; born June 11, 1964; Sacramento, Calif. Offensive lineman Sacramento City College 1982-83, Tulane 1984-85. Pro offensive lineman New Orleans Saints 1986-88, Green Bay Packers 1989-93. Pro coach: Green Bay Packers 2004-18, Cleveland Browns 2019, Los Angeles Charges 2020, Houston Texans 2021. Joined Panthers in 2022.

Dom Capers, senior defensive assistant; born Aug. 7, 1950. Safetyllinebacker Mount Union 1968-71. Mo pro playing experience. College coach: Kent State 1972-74, Washington 1975, Hawaii 1975-76, San Jose State 1977. California 1978-79, Tennessee 1980-81, Ohio State 1982-83. Pro coach: Philadelphia/Baltimore Stars (USFL) 1984-85, New Orleans Saints 1986-91, Pittsburgh Steelers 1992-94, Carolina Panthers (head coach) 1995-98, Jacksonville Jaguars 1999-2000 and 2019, Houston Texans (head coach) 2002-05, Miami Dolphins 2006-07, New England Patriots 2008, Green Bay Packers 2009-17, Minnesota Vikings 2020, Detroit Lions 2021, Denver Broncos 2022. Joined Panthers in 2023.

Mayur Chaudhari, defensive assistant; born April 4, 1978; San Jose, Calif. Attended California-Davis. No college or pro playing experience. College coalcalifornia-Davis 1998-2001 and 2007, Menlo College 2005, Stanford 2006, San Jose State 2008-09, Virginia Military Institute 2010, United States Military Academy Prep School 2011-12, United States Military Academy 2013, Lenoir-Rhyne 2014-15, Hawaii 2016-17. Pro coach: Atlanta Falcons 2018-20, Los Angeles Charges 2021. Joined Panthers in 2023.

Jonathan Cooley, secondary/cornerbacks; born May 18, 1989; Columbus, Ohio. Defensive back John Carroll 2007-10. No pro playing experience. College coach: Millikin 2011, Blufflon 2011, John Carroll 2013-14, Kentucky 2015-16, Tennessee-Chattanooga 2017, Kent State 2018, Akron 2019. Pro coach: Los Angeles Rams 2020-22. Joined Panthers in 2023.

Ejiro Evero, defensive coordinator; born Jan. 6, 1981. Safety California 1999-2000 and 2002-03. No pro playing experience. College coach: California-Davis 2005-06, Redlands 2010. Pro coach: Tampa Bay Buccaneers 2007-09, San Francisco 49ers 2011-15, Green Bay Packers 2016, Los Angeles Rams 2017-21, Denver Broncos 2022. Joined Panthers in 2023.

Devin Fitzsimmons, assistant special teams; born Oct. 18, 1982; Folsom, La. Quarterback/wide receiver Bucknell 2001-05. No pro playing experience. College coach: Shaw 2005, Bucknell 2006, Kansas State 2007-08, Virginia 2009, Richmond 2010, Rutgers 2012, Delaware 2013, Vanderbilt 2019-20. Pro coach: Indianapolis Colts 2011, Detroit Lions 2014-18, Arizona Cardinals 2021-22. Joined Panthers in 2023.

Parks Frazier, passing game coordinator; born Nov. 20, 1991; Corinth, Miss. Quarterback Murray State 2012-14. No pro playing experience. College coach: Samford 2015, Middle Tennessee State 2015, Arkansas State 2016-17. Pro coach: Indianapolis Colts 2018-22. Joined Parthers in 2023.

DeAngelo Hall, assistant defensive backs; born Nov. 19, 1983; Chesapeake, Va. Defensive back Virginia Tech 2001-03. Pro defensive back Atlanta Falcons 2004-07, Oakland Raiders 2008, Washington Redskins 2008-17. No college coaching experience. Pro coach: Jolined Panthers 2023.

Peter Hansen, linebackers; born May 30, 1979. Tight end/quarterback Arizona 1998-2001. No pro playing experience. College coach: Stanford 2008-10 and 2014- 19, Nevada-Las Vegas 2020-21. Pro coach: San Francisco 49ers 2011-13, Denver Broncos 2022. Joined Panthers in 2023.

Shawn Jefferson, wide receivers; born Feb. 22, 1969; Jacksonville, Fla. Wide receiver Central Florida 1988-90. Pro wide receiver San Diego Chargers 1991-95, New England Patriots 1996-99, Allanta Falcons 2000-02, Detroit Lions 2003. Pro coach: Detroit Lions 2006-12, Tennessee Titans 2013-15, Miami Dolphins 2016-18, New York Jets 2019-20, Arizona Cardinals 2021-22. Joined Panthers in 2023.

Robert Kugler, assistant offensive line; born Dec. 11,1992; Pittsburgh, Pa. Offensive lineman Purdue 2012-15. Pro offensive lineman Buffalo Bills 2016. College coach: Texas-EI Paso 2017, Washington 2018-19, Appalachian State 2020. Pro coach: Houston Texans 2021. Joined Panthers in 2022.

John Lilly, tight ends; born June 21, 1968; Beckley, W.Va. Quarterback/wide receiver Guilford College



1986-89. No pro playing experience. College coach: Florida State 1998-2007, Georgia 2008-15, Tennessee 2018, North Carolina 2020-22. Pro coach: Los Angeles Rams 2016, Cleveland Browns 2019. Joined Panthers in 2023.

Tem Lukabu, outside linebackers; born Aug. 6, 1981; Avenel, N.J. Linebacker Colgate 2000-03. No pro playing experience. College coach: Rutgers 2006-07 and 2010-11, Rhode Island 2008-09, Colgate 2014, Florida International 2015, Mississippi State 2018, Boston College 2020-22. Pro coach: Tampa Bay Buccaneers 2012-13, San Francisco 49ers 2016-17, Cincinnati Bengals 2019. Joined Panthers in 2023

Bobby Maffei, defensive quality control; born Jan. 6, 1989; Trumbull, Conn. Attended Nebraska. No college or pro playing experience. College coach: Central Connecticut State 2011-14, Pace 2014. Temple 2014-16, Tennessee Technological 2016-17, Baylor 2017-19, Richmond 2019-20, Nebraska 2020-22. Pro coach: Joined Panthers in 2022.

Josh McCown, quarterbacks; born July 4, 1979; Jacksonville, Texas. Quarterback Southern Methodist 1998-2000, Sam Houston State 2001. Pro quarterback Arizona Cardinals 2002-05, Detroit Lions 2006, Oakland Raiders 2007, Miami Dolphins 2008, Carolina Panthers 2008-09, Hartford Colonials (UFL) 2010, San Francisco 49ers 2011, Chicago Bears 2011-13, Tampa Bay Buccaneers 2014, Cleveland Browns 2015-16, New York Jets 2017-18, Philadelphia Eagles 2019-20, Houston Texans 2020. Pro coach: Jolined Panthers in 2023.

Jamel Mutunga, offensive assistant, born May 2, 1989; New York, N.Y. Running back Gettysburg 2006-09. No pro playing experience. College coach: Muhlenberg 2012-13, Princeton 2017-19, Rutgers 2020-21. Pro coach: Indianapolis Colts 2022. Joined Panthers in 2023.

Jeremy Scott, head strength and conditioning; born June 18, 1973; Wilkes-Barre, Pa. Attended Lock Haven. No college or pro playing experience. College coach: Penn State 1998-2012, Princeton 2012, Temple 2013-17, Baylor 2017-19. Pro coach: Joined Panthers in 2020.

Duce Staley, assistant head coach/running backs; born Feb. 27, 1975; Tampa, Fla. Running Back South Carolina 1993-96. Pro running back Philadelphia Eagles 1997-2003, Pittsburgh Steelers 2004-06. Pro coach: Philadelphia Eagles 2011-20, Detroit Lions 2021-22. Joined Panthers in 2023. Chris Tabor, special teams coordinator: born March 4, 1971; Saint Joseph, Mo. Quarterback Benedictine 1989-92. No pro playing experience. College coach: Central Methodist 1995-96, Missouri 1997-2000, Culver-Stockon 2001, Utah State 2002-05, Western Michigan 2006-07. Pro coach: Chicago Bears 2008-10 and 2018-21, Cleveland Browns 2011-17. Joined Panthers in 2022.

Todd Wash, defensive line; born July 19, 1968; Miles City, Mont. Linebacker North Dakota State 1987-91. No pro playing experience. College coach: Fort Lewis 1996-99, Nebraska-Kearney 2000-01, North Dakota State 2002-03, Missouri Southern State 2003-04, North Dakota State 2005-06. Pro coach: Tampa Bay Buccaneers 2007-10, Seattle Seahawks 2011-12, Jacksonville Jaguars 2013-20, Detroit Lions 2021-22. Joined Panthers in 2023.

Bert Watts, safeties: born Aug. 31, 1979; Basking Ridge, N.J. Defensive back California 2000-01. No pro playing experience. High school coach: Bartram Trial 2008, Bishop Kenny 2009. College coach: California 2004-05, Colorado 2010-11, California-Davis 2013-16, Fresno State 2017-19, Memphis 2020. Pro coach: Raiffelsen Vikings (Austrian Football League) 2007, Denver Broncos 2012 and 2022. Joined Parithers in 2023.

#### **RECORD HOLDERS**

#### INDIVIDUAL RECORDS—CAREER

Rushing (Yds.)	Jonathan Stewart, 2008-17 7,318
Passing (Yds.)	Cam Newton, 2011-19, 202129,725
Passing (TDs)	Cam Newton, 2011-19, 2021 186
Receiving (No.)	Steve Smith, 2001-13836
Receiving (Yds.)	Steve Smith, 2001-13
Interceptions	Chris Gamble, 2004-12
Punting (Avg.)	Todd Sauerbrun, 2001-04
Punt Return (Avg.)	Winslow Oliver, 1996-98
Kickoff Return (Avg.)	Michael Bates, 1996-2000
Field Goals	John Kasay, 1995-2010
Touchdowns (Tot.)	Steve Smith, 2001-13
Points	John Kasay, 1995-2010 1,482
*Sacks	Julius Peppers, 2002-09, 2017-18 97.0

# INDIVIDUAL RECORDS—SINGLE SEASON

	0022 0200
Rushing (Yds.)	DeAngelo Williams, 2008 1,515
Passing (Yds.)	Steve Beuerlein, 1999
Passing (TDs)	Steve Beuerlein, 1999
Receiving (No.)	Christian McCaffrey, 2019116
Receiving (Yds.)	Steve Smith, 2005
Interceptions	Doug Evans, 2001
Punting (Avg.)	Johnny Hekker, 2022
Punt Return (Avg.)	Ted Ginn Jr., 2013
Kickoff Return (Avg.)	Michael Bates, 1996
Field Goals	John Kasay, 199637
Touchdowns (Tot.)	DeAngelo Williams, 2008 20
Points	Graham Gano, 2015
*Sacks	Kevin Greene, 1998
	Greg Hardy, 2013

#### INDIVIDUAL RECORDS—SINGLE GAME

INDIVIDUAL RECORL	3-SINGLE GAIVIE
Rushing (Yds.)	DeAngelo Williams, 12-30-12210
Passing (Yds.)	Cam Newton, 9-18-11432
Passing (TDs)	Steve Beuerlein, 1-2-00 5
	Cam Newton, 11-22-15, 12-6-15, 12-20-155
Receiving (No.)	Christian McCaffrey, 12-22-19
Receiving (Yds.)	Steve Smith, 10-30-05
Interceptions	Deon Grant, 9-22-023
Field Goals	John Kasay, 12-5-04
Touchdowns (Tot.)	DeAngelo Williams, 11-30-08, 12-21-08 .4
Points	DeAngelo Williams, 11-30-08, 12-21-08 24
*Sacks	Greg Hardy, 12-29-13

\*Sacks became an official statistic in 1982





202	23 VETERAN R	U311	-K			NFL			12.	2 Games/
No.	Name	Pos.	Ht.	Wt.	Birthdate		College	Hometown	How Acq.	Starts
94	Anderson, Henry	DE	6-6	300	8/3/1991	9	Stanford	Atlanta, Ga.	UFA(NYJ)-23	11/0
90	Barno, Amaré	DE	6-6	245	4/26/1999	2	Virginia Tech	Blythewood, S.C.	D6a-22	9/0
24	Bell, Vonn	S	5-11	205	12/12/1994	8	Ohio State	Rossville, Ga.	UFA(Cin)-23	16/16*
3	Blackshear, Raheem	RB	5-9	190	6/5/1998	2	Virginia Tech	Philadelphia, Pa.	W(Buf)-22	13/1
56	Bozeman, Bradley	С	6-5		11/24/1994	6	Alabama	Roanoke, Ala.	UFA(Bal)-22	17/11
77	Brown, Deonte	G	6-4		1/15/1998	2	Alabama	Decatur, Ala.	D6a-21	0/0
95	Brown, Derrick	DT	6-5		4/15/1998	4 5	Auburn	Buford, Ga.	D1-20	17/17
53 18	Burns, Brian Byrd, Damiere	DE WR	6-5 5-9		4/23/1998 1/27/1993	5 8	Florida State South Carolina	Fort Lauderdale, Fla. Sicklerville, N.J.	D1-19 UFA(Atl)-23	16/16 14/4*
17	Chark, DJ	WR	6-3		9/23/1996	6	LSU	Alexandria, La.	UFA(Det)-23	11-10*
21	Chinn, Jeremy	S	6-3	220		4	Southern Illinois	Fishers, Ind.	D2b-20	11/11
70	Christensen, Brady	T	6-6		9/27/1996	3	Brigham Young	Bountiful, Utah	D3a-21	17/17
74	Coleman, Larnel	Т	6-6		6/22/1998	3	Massachusetts	Malden, Mass.	W(Mia)-22	1/0*
63	Corbett, Austin	G	6-4	306	9/5/1995	6	Nevada	Sparks, Nev.	UFA(LAR)-22	17/17
2	Corral, Matt	QB	6-2		1/31/1999	2	Mississippi	Ventura, Calif.	D3-22	0/0*
14	Dalton, Andy	QB	6-2		10/29/1987	13	TCU	Katy, Texas	UFA(NO)-23	14/14*
33	Dorn, Myles	S	6-2		6/25/1998	3	North Carolina	Charlotte, N.C.	FA-23	5/0*
79	Ekwonu, Ikem	T	6-4		10/31/2000	2	North Carolina State		D1-22	17/17
75	Erving, Cameron	T	6-5		8/23/1992	9	Florida State	Moultrie, Ga.	FA-21	11/0
42 97	Franklin Jr., Sam Gross-Matos, Yetur	S DE	6-3 6-5	210	2/2/1996 2/26/1998	4	Temple Penn State	Crystal River, Fla.	FA-20 D2a-20	17/1 17/17
54	Grugier-Hill, Kamu	LB	6-2		5/16/1994	8	Eastern Illinois	Spotsylvania, Va. Papakolea, Hawaii	FA-23	15/6*
98	Haynes Sr., Marguis	DE	6-2		12/16/1993	6	Mississippi	Jacksonville, Fla.	D4b-18	17/1
10	Hekker, Johnny	P	6-5	241	2/8/1990	12	Oregon State	Bothell, Wash.	FA-22	17/0
23	Henderson, CJ	CB	6-1		9/30/1998	4	Florida	Miami, Fla.	T(Jac)-21	17/10
8	Horn, Jaycee	CB	6-1		11/26/1999	3	South Carolina	Alpharetta, Ga.	D1-21	13/13
30	Hubbard, Chuba	RB	6-1	210	6/11/1999	3	Oklahoma State	Sherwood Park, Alberta, Canada	D4-21	15/2
81	Hurst, Hayden	TE	6-4	245	8/24/1993	6	South Carolina	Jacksonville, Fla.	UFA(Cin)-23	13/13*
26	Jackson, Donte	CB	5-10		11/8/1995	6	LSU	Metarie, La.	D2-18	9/9
44	Jansen, JJ	LS	6-2		1/20/1986	16	Notre Dame	Phoenix, Ariz.	T(GB)-09	17/0
86	Jennings, Gary	WR	6-1	215	3/7/1997	2	West Virginia	Stafford, Va.	FA-23	0/0*
73	Jordan, Michael	G	6-6		1/25/1998	4	Ohio State	Canton, Mich.	WV-21	17/0
49 88	Luvu, Frankie Marshall Jr., Terrace	OLB WR	6-3 6-2	235 200	9/19/1996 6/9/2000	6 3	Washington State LSU	Tafuna, American Samoa Bossier City, La.	FA-21 D2-21	15/14 14/9
66	Mays, Cade	OL	6-6	325		2	Tennessee	Knoxville, Tenn.	D6b-22	11/2
78	McCall, Marquan	DT	6-3	379		2	Kentucky	Detroit, Mich.	FA-22	16/0
64	McCray, Justin	G	6-3		5/31/1992	7	Central Florida	Miami, Fla.	UFA(Hou)-23	12/2*
36	Miller, Herb	CB	6-2		11/11/1997	2	Florida Atlantic	Miramar, Fla.	FA-23	4/0*
57	Mosby, Arron	LB	6-4	246	4/13/1999	2	Fresno State	Sanger, Calif.	FA-22	3/0
72	Moton, Taylor	Т	6-5	325	8/14/1994	7	Western Michigan	Okemos, Mich.	D2b-17	17/17
76	Penisini, John	DT	6-2	325		3	Utah	West Jordan, Utah	FA-23	0/0
4	Pineiro, Eddy	K			9/13/1995	4	Florida	Miami, Fla.	FA-22	17/0
45	Ricci, Giovanni	FB	6-3		10/16/1996	3	Western Michigan	Loveland, Ohio	FA-20	15/3
20	Rowe, Eric	S	6-1		10/3/1992	9	Utah	Klein, Texas	UFA(Mia)-23	14/6*
93	Roy, Bravvion Sanders, Miles	DT	6-1		10/18/1996	4 5	Baylor Bonn State	Spring, Texas	D6-20	13/4
6 38	Scott, Vernon	RB DB	5-11 6-2		5/1/1997 9/11/1997	5 4	Penn State TCU	Pittsburgh, Pa. Mansfield, Texas	UF(Phi)A-23 FA-23	17/15* 0/0*
5	Shenault Jr.,Laviska	WR	6-1	220		4	Colorado	DeSoto, Texas	T(Jac)-22	13/4
40	Smith, Brandon	LB	6-3	240		2	Penn State	Louisa, Va.	D4-22	12/1
12	Smith, Shi	WR			10/26/1998	3	South Carolina	Union, S.C.	D6b-21	17/6
13	Stevenson, Marguez	WR			3/26/1998	3	Houston	Shreveport, La	FA-23	0/0*
84	Sullivan, Stephen	TE	6-5		11/28/1996	2	LSU	Donaldsonville, La.	FA-20	14/0
28	Taylor Jr., Keith	CB	6-3	195	5/3/1999	3	Washington	Long Beach, Calif.	D5b-21	17/2
68	Tecklenburg, Sam	С	6-4	310	1/31/1997	2	Baylor	Plano, Texas	FA-20	0/0
19	Thielen, Adam	WR	6-2	195	8/22/1990	10	Minnesota State	Detroit Lakes, Minn	UFA(Min)-23	17/17*
80	Thomas, Ian	TE	6-4	260	6/6/1996	6	Indiana	Baltimore, Md.	D4a-18	17/17
48	Thomas, Jordan	OLB	6-5	277	8/2/1996	3	Mississippi State	Sumrall, Miss.	FA-23	0/0*
23	Thomas-Oliver, Stantle	-	6-0	190	6/4/1998	4		Punta Gorda, Fla.	D7-20	3/0
7	Thompson, Shaq	LB	6-0	230		9	Washington	Sacramento, Calif.	D1-15	17/17
82	Tremble, Tommy	TE	6-4	250	6/2/2000	3	Notre Dame	Peachtree Corners, Ga. Welcome, N.C.	D3b-21	17/4
99	Tuttle, Shy Williams, DeShawn	DT DT	6-3 6-1		10/20/1995 12/29/1992	5 5	Tennessee Clemson	Welcome, N.C. Central, S.C.	UFA(NO)-23	17/14* 17/15*
96	VVIIICHTES, LASSOCIATIVI	וט	U- I	273					UFA(Den)-23	
96 92		DT	6-4	305	2/14/1997	2	Michigan State	Chicago III	FA-22	<b>Ω/Ω</b>
96 92 25	Williams, Raequan Woods, Xavier	DT S	6-4 5-11	305 208		2 7	Michigan State Louisiana Tech	Chicago, III. Monroe, La.	FA-22 UFA(Min)-22	0/0 15/15







Bell played 16 games with Cincinnati; Byrd played 14 games with Atlanta; Chark played 11 games with Detroit; Coleman played one game with Miami; Corral missed '22 season due to injury; Dalton played 14 games with New Orleans; Dorn played five games with Minnesota; Grugier-Hill played six games with Houston and nine games with Arizona; Hurst played 13 games with Cincinnati; Jennings missed '22 season because of injury; McCray played 12 games with Houston; Miller played four games with Cleveland; Rowe played 14 games with Mismi; Sanders played 17 games with Philadelphia; Scott missed '22 season because of injury; Stevenson last active with Buffalo in '21; Thielen played 17 games with Minnesota; J.Thomas missed '22 season because of injury; Tuttle played 17 games with New Orleans; D.Williams played 17 games with Denver.

Players lost through unrestricted free agency (three): Sam Darnold (SF, six games in '22); D'Onta Foreman (CHI, 17); Cory Littleton (HOU, 15).

Also played with Panthers in '22—Robbie Anderson (six games), Juston Burris (five), T.J. Carrie (seven), Sean Chandler (17), Jacob Eason (one), Pat Elflein (six), Myles Hartsfield (15), Tae Hayes (five), Rashard Higgins (three), Phil Hoskins (five), Matt Ioannidis (13), Joel lyiegbuniwe (seven), Baker Mayfield (seven), Christian McCaffrey (six), DJ Moore (17), Daviyon Nixon (seven), Josh Norman (two), Andre Roberts (three), P.J. Walker (six), Preston Williams (one), Damien Wilson (17).

#### **FIRST-YEAR ROSTER**

I IIV 2 I - I LAK K	JJIEK						
Name	Pos.	Ht.	Wt.	Birthdate	College	Hometown	How Acq.
Brown, Spencer (1)	RB	6-0	220	11/13/1998	Alabama-Birmingham	Warrior, Ala.	FA-21
DiRenzo, J.D.	OL	6-6	315	7/27/1998	Rutgers	Hammonton, N.J.	FA
Eley, Ace	LB	6-3	233	10/22/1998	Georgia Tech	Olney, Md.	FA
Jackson, Antwuan	DE	6-2	300	9/21/1997	Ohio State	Ellenwood, Ga.	FA
Jensen, Nash	OG	6-4	328	5/7/1999	North Dakota State	Maple Grove, Minn.	FA
Johnson, DJ	OLB	6-4	270	2/26/1999	Oregon	Sacramento, Calif.	D3
Jones, Kobe (1)	DE	6-3	255	5/10/1998	Mississippi State	Starkville, Miss.	FA-22
Lee III, Ricky	OT	6-5	289	11/16/1999	North Carolina A&T	Jacksonville, Fla.	FA
Leota, Eku	OLB	6-3	252	5/11/1999	Auburn	Orange, Texas	FA
Milton, Mark	CB	6-2	191	9/14/1999	Baylor	Houston, Texas	FA
Mingo, Jonathan	WR	6-2	225	4/20/2001	Mississippi	Brandon, Miss.	D2
Peoples, Camerun	RB	6-1	217	9/14/1999	Appalachian State	Linevilla, Ala.	FA
Pool, Bumper	LB	6-2	232	9/28/1999	Arkansas	Lucas, Texas	FA
Redmond, Jalen	DE	6-1	292	3/12/1999	Oklahoma	Midwest City, Okla.	FA
Richardson, Colby	CB	6-0	186	3/22/1998	LSU	New Orleans, La.	FA
Robinson, Jammie	DB	5-11	195	1/24/2001	Florida State	Cordele, Ga.	D5
Saunders, C.J. (1)	WR	5-10	190	9/15/1996	Ohio State	Dublin, Ohio	FA-21
Vann, Josh	WR	5-11	192	3/10/2000	South Carolina	Tucker, Ga.	FA
Wilson, BJ	T	6-5	337	12/28/1998	Quincy University	Florissant, Mo.	FA
Wright, Derek (1)	WR	6-1	195	8/13/1998	Utah State	Sterling, Utah	FA-22
Wright, Rejzohn	DB	6-2	193	9/4/2000	Oregon State	East Palo Alto, Calif.	FA
Young, Bryce	QB	5-10	204	7/25/2001	Alabama	Pasadena, Calif.	D1
Zavala, Chandler	OG	6-5	325	4/2/1999	North Carolina State	Boynton Beach, Fla.	D4

The term <u>NFL Rookle</u> is defined as a player who is in his first season of professional football and has not been on the roster of another professional football team for any regular-season or postseason games. A <u>Rookle</u> is designated by an "R" on NFL rosters. Players who have been active in another professional football league or players who have NFL experience, including either preseason training camp or being on an Active List or Inactive List, or on Reserve/Injured or Reserve/Physically Unable to Perform for fewer than six regular-season games, are termed <u>NFL First-Year Players</u>. An <u>NFL First-Year Player</u> is designated by a "1" on NFL rosters. Thereafter, a player is credited with an additional year of experience for each season in which he accumulates six games on the Active List or Inactive List, or on Reserve/Injured or Reserve/Physically Unable to Perform.

Log on to www.panthers.com for an up-to-date roster.





# **CHICAGO BEARS**



#### National Football Conference North Division

Halas Hall 1920 Football Drive Lake Forest, IL 60045 Telephone: (847) 295-6600

Team Colors: Navy Blue, Orange and White

#### **2023 SCHEDULE**

**PRESEASON** 

Aug. 12	Tennessee	12:00 PM
Aug. 19	at Indianapolis	6:00 PM
Aug. 26	Buffalo	12:00 PM
3		
REGUL/	AR SEASON	
Sept. 10	Green Bay	3:25 PM
Sept. 17	at Tampa Bay	12:00 PM
Sept. 24	at Kansas City	3:25 PM
Oct. 1	Denver	12:00 PM
Oct. 5		
Oct. 15		12:00 PM
Oct. 22	Las Vegas	
Oct. 29	at L.A. Chargers	7:20 PM
Nov. 5	at New Orleans	12:00 PM
Nov. 9	Carolina (Thu)	
Nov. 19	at Detroit	12:00 PM
Nov. 27	at Minnesota (Mon).	
	BYE	
Dec. 10	Detroit	12:00 PM
TBD	at Cleveland	
Dec. 24	Arizona	3:25 PM
Dec. 31	Atlanta	12:00 PM
TBD	at Green Bay	
*All time.	s CT; During the Flex	Scheduling
Windo	ows, the games initial	ly scheduled
	ınday Night Football, İ	
	Football, and Thursda	
	all are tentatively sch	

subject to change.Stadium: Soldier Field

1410 S. Museum Campus Dr. Chicago, IL 60605

Opened: 1924

Capacity: 61,500

Playing Surface: Bermuda Grass

Training Camp:

Halas Hall

Lake Forest, IL 60045

#### **CLUB OFFICIALS**

Chairman: George H. McCaskey Secretary: Virginia H. McCaskey President and CEO: Kevin Warren General Manager: Ryan Poles Vice President: Patl McCaskey Vice President: Brian McCaskey SVP, Marketing and Communications: Scott Hagel

SVP, Business Strategy and CFO: Karen Murphy

SVP and General Counsel: Cliff Stein SVP, Sales and Customer Relations: Lee Twarling

SVP, Diversity, Equity and Inclusion: Tanesha Wade

Director of Video Operations: Darby Dunnagan Director of Video Technology: Dan Tuohy Video Assistant: Jack Dowling Head Athletic Trainer: Andre Tucker

Head Athletic Trainer: Andre Tucker Assistant Athletic Trainers: Sye Nobles, Tim Ridner, Mariellen Veach

Assistant Athletic Trainer/

Physical Therapist: Jeremy Smith Director of Rehabilitation Services: Tristen Asken Director of Equipment: Tony Medlin Assistant Director of Equipment: Tyler Glende Assistant Equipment Managers: Gary Faulcon,

Darryl Magee, Thomas Woody Equipment/Administrative Assistant:

Cameron Reed
Director of Football Administration:
Matt Feinstein

Assistant General Manager: Ian Cunningham

Co-Director of Player Personnel: Trey Koziol Co-Director of Player Personnel: Jeff King Assistant Director of College Scouting:

Breck Ackley
Assistant Director of Pro Scouting:
Chris White

Senior National Scouts: Francis Saint-Paul, Sam Summerville

Area Scouts: Tom Bradway,

Ryan Cavanaugh, Reese Hicks, Drew Raucina, Brendan Rehor, John Syty Executive Scout: Jeff Shiver Player Personnel Coordinator:

Áshton Washington Pro Scout: Charles Love

Manager of Football Administration/

Pro Scout: James Cosh Combine Scout: Ryan Weese

Director of Stadium Operations: Bryan Pett VP of Content and Innovation: Lorne Chan VP of Operations: Paul Neurauter

Senior Advisor of Operations & Safety: John Bostrom

VP of Fan and Brand Development: Fernando Arriola

VP of Communications: Brandon Faber Director of Football Communications: Aaron Clark

Manager of Football Communications: Ben Schmitz

Football Communications Assistant:

Director of Corporate Communications:
Micaeh Johnson

Corporate Communications Assistant:
Miguel Lemus

#### COACHING HISTORY

Decatur Staleys 1920, Chicago Staleys 1921 (803-644-42)

	,							
Records include postseason games								
1920-29	George Halas							
1930-32	Ralph Jones							
1933-42	George Halas*	88-24-4						
1942-45	Hunk Anderson-							
	Luke Johnsos**	24-12-2						
1946-55	George Halas	76-43-2						
1956-57	John (Paddy) Driscoll	14-10-1						
1958-67	George Halas							
1968-71	Jim Dooley	20-36-0						
1972-74	Abe Gibron							
1975-77	Jack Pardee	20-23-0						
1978-81	Neill Armstrong	30-35-0						
1982-92	Mike Ditka	112-68-0						
1993-98	Dave Wannstedt	41-57-0						
1999-2003	Dick Jauron	35-46-0						
2004-12	Lovie Smith	84-66-0						
2013-14	Marc Trestman	13-19-0						
2015-17	John Fox	14-34-0						
2018-21	Matt Nagy	34-33-0						
2022-	Matt Eberflus	3-14-0						
*Retired after	five games to enter U.S. Na	vy						

#### PAID ATTENDANCE, 2022

\*\*Co-coaches

Home 530,902 Away 572,263 Total 1,103,165 Single-game home record, 66,900 (9/5/93) Single-season home record, 530,902

#### 2023 DRAFT CHOICES

	-0 5.00		
Rd	Name	Pos	College
1	Darnell Wright	Τ	Tennessee
2	Gervon Dexter	DT	Florida
2	Tyrique Stevenson	DB	Miami (Fla.)
3	Zacch Pickens	DT	South Carolina
4	Roschon Johnson	RB	Texas
4	Tyler Scott	WR	Cincinnati
5	Noah Sewell	LB	Oregon
5	Terrell Smith	DB	Minnesota
7	Travis Bell	DT	Kennesaw State
7	Kendall Williamson	DB	Stanford





#### **2022 TEAM RECORD**

REGULA	R SEASON (3-14)		
Date	Opponent		Result
Sept. 11	SAN FRANCISCO	W	19-10
Sept. 18	at Green Bay	L	10-27
Sept. 25	HOUSTON	W	23-20
Oct. 2	at N.Y. Giants	L	12-20
Oct. 9	at Minnesota	L	22-29
Oct. 13	WASHINGTON	L	7-12
Oct. 24	at New England	W	33-14
Oct. 30	at Dallas	L	29-49
Nov. 6	MIAMI	L	32-35
Nov. 13	DETROIT	L	30-31
Nov. 20	at Atlanta	L	24-27
Nov. 27	at N.Y. Jets	L	10-31
Dec. 4	GREEN BAY	L	19-28
Dec. 18	PHILADELPHIA	L	20-25
Dec. 24	BUFFALO	L	13-35
Jan. 1	at Detroit	L	10-41
Jan. 8	MINNESOTA	L	13-29

# SCORE BY PERIODS

 Team
 79
 99
 87
 61
 0
 326

 Opponents
 81
 175
 104
 103
 0
 463

# 2022 TEAM STATISTICS

ZUZZ I EAWI STAT	131103	
	Team	Opp.
Total First Downs	278	361
Rushing	148	151
Passing	109	184
Penalty	21	26
3rd Down: Made/Att	90/220	100/204
3rd Down Pct.	40.9	49.0
4th Down: Made/Att	8/25	6/15
4th Down Pct.	32.0	40.0
Possession Avg.	29:31	30:29
Total Net Yards	5233	6390
Avg. Per Game	307.8	375.9
Total Plays	993	1043
Avg. Per Play	5.3	6.1
Net Yards Rushing	3014	2674
Avg. Per Game	177.3	157.3
Total Rushes	558	542
Net Yards Passing	2219	3716
Avg. Per Game	130.5	218.6
Sacked/Yards Lost	58/379	20/124
Gross Yards	2598	3840
Att./Completions	377/223	481/323
Completion Pct.	59.2	67.2
Had Intercepted	15	14
Punts/Average	67/45.3	51/48.7
Net Punting Avg.	67/40.3	51/42.9
Penalties/Yards	80/754	84/647
Fumbles/Ball Lost	33/10	25/9
Touchdowns	37	57
Rushing	18	31
Passing	19	22
Returns	0	4

# **2022 INDIVIDUAL STATISTICS**

PASSING	Att	Cmp	Yds	Cmp%	Yds/Att	TD	TD%	Int	Int%	LG	Sk/Lost	Rtng
Fields	318	192	2242	60.4	7.05	17	5.3	11	3.5	56	55/359	85.2
Siemian	26	15	184	57.7	7.08	1	3.8	1	3.8	33	2/14	76.4
Peterman	25	14	139	56.0	5.56	1	4.0	1	4.0	28	1/6	68.6
Boyle	8	2	33	25.0	4.13	0	0.0	2	25.0	17	0/0	4.7
Team	377	223	2598	59.2	6.89	19	5.0	15	4.0	56	58/379	80.3
Opponents	481	323	3840	67.2	7.98	22	4.6	14	2.9	68	20/124	94.4

Opponents		48	1	323	384	0 6	7.2	
	TD	TD	TD	TD				
SCORING	Tot	Ru	Rec	Rt	PAT	FG	Saf	Pts
Santos	0	0	0	0	27/32	21/23	0	90
Fields	8	8	0	0			0	48
Kmet	7	0	7	0			0	42
Montgomery	6	5	1	0			0	36
Herbert	5	4	1	0			0	30
Pettis	3	0	3	0			0	18
Badgley	0	0	0	0	0/0	4/4	0	12
V.Jones	2	1	1	0			0	12
Mooney	2	0	2	0			0	12
Pringle	2	0	2	0			0	12
Harry	1	0	1	0			0	6
St. Brown	1	0	1	0			0	6
Wesco	0	0	0	0			0	2
Team	37	18	19	0	27/32	25/27	0	326
Opponents	57	31	22	4	50/52	21/29	0	463
2-Pt Conv: 1	Ves	CO.	Tear	n 1.	-5. Op.	ponent	5 4-	5.

wesco	U	U	U	U			U	
Team	37	18	19	0 2	7/32	25/27	0	326
Opponents	57	31	22	4 50	0/52	21/29	0	463
2-Pt Conv:	Wes	СО.	Team	1-5.	Ор	ponents	s 4-	5.

ı						
	RUSHING	No.	Yds	Avg	LG	TD
	Fields	160	1143	7.1	67t	8
	Montgomery	201	801	4.0	28	5
	Herbert	129	731	5.7	63	4
	V.Jones	9	103	11.4	42t	1
	Evans	14	64	4.6	21	0
	Ebner	24	54	2.3	11	0
	St. Brown	6	54	9.0	41	0
	Pettis	2	37	18.5	29	0
	Kmet	2	9	4.5	8	0
	Siemian	4	8	2.0	6	0
	Peterman	2	7	3.5	6	0
	Claypool	1	4	4.0	4	0
	Mooney	1	2	2.0	2	0
	Smith-Marsette	1	-1	-1.0	-1	0
	Boyle	2	-2	-1.0	-1	0
	Team	558	3014	5.4	67t	18
	Opponents	542	2674	4.9	58	31

Оррононо	0.12	2071		00	٠.
RECEIVING	No.	Yds	Avg	LG	TD
Kmet	50	544	10.9	50t	7
Mooney	40	493	12.3	56	2
Montgomery	34	316	9.3	32	1
St. Brown	21	323	15.4	56	1
Pettis	19	245	12.9	51t	3
Claypool	14	140	10.0	31	0
Pringle	10	135	13.5	35t	2
Herbert	9	57	6.3	25t	1
Harry	7	116	16.6	49	1
V.Jones	7	107	15.3	44	1
Griffin	4	26	6.5	18	0
Wesco	2	26	13.0	23	0
Webster	2	14	7.0	8	0
Ebner	2	8	4.0	6	0
Evans	1	33	33.0	33	0
Smith-Marsette	1	15	15.0	15	0
Team	223	2598	11.7	56	19
Opponents	323	3840	11.9	68	22

PUNTING	No.	Yds	Avg	Net	ТВ	In20	LG	В
Gill	66	3038	46.0	40.3	3	20	63	1
Team	67	3038	45.3	40.3	3	20	63	1
Opponents	51	2485	48.7	42.9	5	15	83	0

# PUNT

RETURNS	Ret	FC	Yds	Avg	LG	TD
Pettis	18	8	163	9.1	27	0
V.Jones	5	1	35	7.0	19	0
Ebner	0	1	0			0
Team	23	10	198	8.6	27	0
Opponents	31	20	281	9.1	31	0

KICKOFF					
RETURNS	No.	Yds	Avg	LG	TD
V.Jones	22	607	27.6	63	0
Ebner	10	226	22.6	30	0
Herbert	5	146	29.2	50	0
Smith-Marsette	1	17	17.0	17	0
Team	38	996	26.2	63	0
Opponents	32	823	25.7	103t	1

# FIELD

GOALS	1-19	20-29	30-39	40-49	50+
Santos	0/0	4/4	7/7	6/7	4/5
Badgley	0/0	2/2	1/1	1/1	0/0
Team	0/0	6/6	8/8	7/8	4/5
Onnonents	n/n	8/9	4/7	6/7	3/6

SACKS No.
SACKS No. Brisker
Gipson
Ju.Jones
Smith
Sanborn
Robinson
Muhammad1.0
Quinn1.0
J.Thomas
Watts
Team
Opponents





# **CHICAGO BEARS**

#### 2023 COACHING STAFF

Matt Eberflus, Head Coach

Pro Career: Matt Eberflus was named the 17th head coach in franchise history on Jan. 27, 2022. Eberflus came to Chicago with 30 years of coaching experience, including 13 in the NFL, and complete his fourth season as defensive coordinator for the Indianapolis Colts in 2021. Under Eberflus the Colts were the only NFL defensive unit to be ranked in the top-10 in scoring, run defense and takeaways in each of the past two seasons. The Colts finished in the top-10 in the NFL in run defense and takeaways in all four of his years, top-10 in scoring defense in three of the four and were the least-penalized defense in the league in 2019 and 2021. Career record: 3-14.

Background: Before entering the NFL, Eberflus was a college coach for 17 years. He started his career at Toledo, his alma mater, where he spent nine years (1992-2000). After leaving Toledo, Eberflus spent eight seasons at Missouri, holding several roles from 2001-08. While with Mizzou, Eberflus helped guide the Tigers to the Big 12 North Division title in 2007 and 2008, compilling a 22-6 record over that span. As a player, Eberflus was a four-year letterman and three-year starting line-backer at Toledo. He earned first-team All-MAC honors and led his team in tackles as both a junior and senior. Eberflus earned a degree in education in 1993 and was inducted into Toledo's Athletic Hall of Fame in 2004. No pro playing experience.

Personal: Born May 17, 1970, in Toledo, Ohio, Eberflus and his wife, Kelly, have two daughters, Grace and Giada

#### ASSISTANT COACHES

Jim Arthur, head strength and conditioning; born July 12, 1978; Cheshire, Conn. No college or pro playing experience. College coach: Springfield College 2000-02. Pro coach: Buffalo Bills 2002-04, Chicago Bears 2005-15, Miami Dolphins 2016-21. Rejoined Bears in 2022.

Dave Borgonzi, linebackers; born Nov. 19, 1982; Everett, Mass. Linebacker Amherst 2001-04. No pro playing experience. College coach: Syracuse 2006-07, Harvard 2008-10. Pro coach: Dallas Cowboys 2011-13, Tampa Bay Buccaneers 2014-17, Indianapolis Colts 2018-21. Joined Bears in 2022.

Zach Cable, offensive quality control; born May 16, 1995; Renton, Wash. Defensive lineman Idaho 2014-17. No pro playing experience. College coach: Northern Colorado 2022. Pro coach: Oakland/Las Vegas Raiders 2018-21. Joined Bears in 2023.

Andre Curtis, safeties; born Dec. 8, 1976; Beaverdam, Va. Linebacker Virginia Military Institute 1996-99. No pro playing experience. College coach: Virginia Military Institute 2000-03, Georgia Southern 2004-05. Pro coach: New York Giants 2006-08, St. Louis Rams 2009-11, New Orleans Saints 2012-14, Seattle Seahawks 2015-21. Joined Rears in 2022

Jim Dray, tight ends; born Dec. 31, 1986; Paramus, N.J. Tight end Stanford 2005-08. Pro tight end Arizona Cardinals 2010-13, Cleveland Browns 2014-15, Buffalo Bills 2016, San Francisco 49ers 2016. College coach: Stanford 2018. Pro coach: Cleveland Browns 2019, Arizona Cardinals 2020-21. Jolned Bears in 2022.

Luke Getsy, offensive coordinator; born Feb. 16, 1984; Munhall, Pa. Quarterback Akron 2004-07. No pro playing experience. College coach: Akron 2007-08, West Virginia Wesleyan 2009, Pittsburgh 2010, Indiana University of Pennsylvania 2011-12, Western Michigan 2013, Mississippi State 2018. Pro coach: Green Bay Packers 2014-17 and 2019-21. Joined Bears in 2022.

Isaiah Harris, player engagement/strength and conditioning; born Dec. 17, 1978. Defensive lineman St. Cloud State 1997-2000. No pro playing experience. No college coaching experience. Pro coach: Joined Bears in 2022.

Richard Hightower, special teams coordinator; born Sept. 15, 1980; Houston, Texas. Wide receiver Texas 1999-2002. No pro playing experience. College coach: Minnesota 2009. Pro coach: Houston Texans 2006-08, Washington Redskins 2010-13, Cleveland Browns 2014, Chicago Bears 2016, San Francisco 49ers 2015 and 2017-21. Rejoined Bears in 2022.

Justin Hinds, assistant defensive line; born Nov. 22, 1981; Port Reading, N.J. Defensive lineman Rowan 2005-08. No pro playing experience. College coach: Wagner 2012-13, Mississippi State 2014, Florida 2015, Valdosta State 2016-17, Lafayette College 2018, Central Michigan 2019-20, Western Columbia 2021. Pro coach: Joined Bears in 2022.

Jon Hoke, cornerbacks/passing game coordinator; born Jan. 24, 1957; Hamilton, Ohio. Defensive back Ball State 1976-79. Pro defensive back chicago Bears 1980. College coach: Daylon 1982, Bowling Green 1983-86, San Diego State 1987-88, Kent State 1989-93, Missouri 1994-98, Florida 1999-2001, South Carolina 2015, Maryland 2019-20. Pro coach: Houston Texans 2002-08, Chicago Bears 2009-14, Tampa Bay Buccaneers 2016-18, Atlanta Falcons 2021-22. Rejoined Bears in 2023.

Andrew Janocko, quarterbacks; born April 6, 1988; Clearfield, Pa. Quarterback Pittsburgh 2007-10. No pro playing experience. College coach: Rutgers 2011, Mercyhurst 2014. Pro coach: Tampa

Bay Buccaneers 2012-13, Minnesota Vikings 2015-21, Joined Bears in 2022.

Kevin Koch, defensive quality control; born May 11; Elmhurst, III. Quarterback Minnesota State Moorhead 2008-11. No pro playing experience. College coach: Robert Morris 2012-14, Minnesota State Moorhead 2014-16, Benedictine 2016-17, Northwestern 2017-22. Pro coach: Joined Bears in 2022

Noble Landry, assistant strength and conditioning; born April 21, 1996; Long Beach, Calif. Offensive lineman Denison 2014-17. No pro playing experience. College coach: Denison 2018, Allegiate 2018, Ohio State 2019. Pro coach: Indianapolis Colts 2019-21. Joined Bears in 2022.

Chris Morgan, offensive line; born Sept. 24, 1976; Killeen, Texas. Offensive lineman Colorado 1995-99. No pro playing experience. College coach: Idaho 2003-04. Pro coach: Oakland Raiders 2009-10, Washington Redskins 2011-13, Seatle Seahawks 2014, Atlanta Falcons 2015-20, Pittsburgh Steelers 2021. Joined Bears in 2022.

Pierre Ngo, assistant strength and conditioning: born Aug. 19, 1984; Muskogee, Okla. Linebacker Langston 2004-05, Oklahoma 2006. No pro playing experience. College coach: Arizona State 2007 and 2011, Nevada-Las Vegas 2008-09, UCLA 2014. Pro coach: New York Jets 2012-13, Chicago Bears 2015-20, Denver Broncos 2021-22. Rejoined Bears in 2023.

David Overstreet II, assistant defensive backs; born May 26, 1983; Dallas, Texas. Safety Missouri 2002-06. No pro playing experience. College coach: Hollmes CC 2015, Garden City CC 2016-17. Pro coach: Indianapolis Colts 2018-21. Joined Bears in 2022.

Carlos Polk, assistant special teams; born Feb. 22, 1977; Memphis, Tenn. Linebacker Nebraska 1996-2000. Pro linebacker San Diego Chargers 2001-07, Dallas Cowboys 2008. College coach: Grossmont 2009. Pro coach: San Diego Chargers 2010-12, Dallas Cowboys 2013 and 2019, Tampa Bay Buccaneers 2014-18, Jacksonville Jaguars 2021. Joined Bears in 2022.

Travis Smith, defensive line; born Dec. 10, 1985; Walnut Creek, Callf. Linebacker Cal Poly 2006-09. No pro playing experience. College coach: Santa Monica JC 2010, Colorado 2011. Pro coach: Oakland/Las Vegas Raiders 2012-21. Joined Bears in 2022.

Luke Steckel, assistant offensive line; born April 28, 1985; Boston, Mass. Linebacker Princeton 2003-06. No pro playing experience. No college



# **-**◆

# **CHICAGO BEARS**

coaching experience. Pro coach: Cleveland Browns 2009-12, Tennessee Titans 2013-22. Joined Bears in 2023.

Tyke Tolbert, pass game coordinator/wide receivers; born Sept. 15, 1967; Conroe, Texas. Wide receiver LSU 1990-93. No pro playing experience. College coach: LSU 1994, Northeast Louisiana 1994 and 1995-97, Ohio 1995, Auburn 1998, Louisiana-Lafayette 1999-2001, Florida 2002. Pro coach: Arizona Cardinals 2003, Buffalo Bills 2004-09, Carolina Panthers 2010, Denver Broncos 2011-17, New York Giants 2018-21. Joined Bears in 2022.

David Walker, running backs; born Dec. 4, 1969; Rochester, N.Y. Running back Syracuse 1989-92. No pro playing experience. College coach: Miami (Fla.) 1994, Syracuse 1995-2003, Pittsburgh 2004-10. Pro coach: Indianapolis Colts 2011-14, Detroit Lions 2016-18. Joined Bears in 2022. Alan Williams, defensive coordinator; born Nov. 4, 1968; Norfolk, Va. Running back William & Mary 1988-2001. No pro playing experience. College coach: William & Mary 1996-2000. Pro coach: Tampa Bay Buccaneers 2001, Minnesota Vikings 2012-13, Detroit Lions 2014-17, Indianapolis Colts 2002-11 and 2018-21. Joined Bears in 2022.

Omar Young, assistant quarterbacks/wide receivers; born Sept. 3, 1983; Oakland, Calif. No college or pro playing experience. College coach: Savannah State 2004-07, De Anza 2009, Minnesota State Moorhead 2010, San Jose State 2011-12, Colorado 2013-14, South Carolina 2016, Eastern Illinois 2019-21. Pro coach: Oakland Raiders 2007-08, Cleveland Browns 2015, Green Bay Packers 2017-18. Joined Bears in 2022.

Tim Zetts, assistant tight ends; born Oct. 18, 1985; Youngstown, Ohio. Quarterback Akron 2005-06. No pro playing experience. College coach: Akron 2008-09, California University of Pennsylvania 2010, Indiana University of Pennsylvania 2011, Fordham 2012-14, Mercyhurst 2015, John Carroll 2016, Davidson 2017, Mississippi State 2018, Austin Peay 2019-20. Pro coach: Green Bay Packers 2021. Joined Bears in 2022.

#### **RECORD HOLDERS**

#### INDIVIDUAL RECORDS—CAREER

Rushing (Yds.) Passing (Yds.)	Walter Payton, 1975-87
Passing (TDs)	Jay Cutler, 2009-16
Receiving (No.)	Walter Payton, 1975-87
Receiving (Yds.)	Johnny Morris, 1958-675,059
Interceptions	Gary Fencik, 1976-8738
Punting (Avg.)	Pat O'Donnell, 2014-21
Punt Return (Avg.)	George McAfee, 1940-50 **12.8
Kickoff Return (Avg.)	Gale Sayers, 1965-71**30.6
Field Goals	Robbie Gould, 2005-15
Touchdowns (Tot.)	Walter Payton, 1975-87
Points	Robbie Gould, 2005-15 1,207
*Sacks	Richard Dent, 1983-93, 1995 124.5

#### INDIVIDUAL RECORDS—SINGLE SEASON

Passing (Yds.) Passing (TDs) Receiving (No.) Receiving (Yds.) Interceptions Punting (Avg.) Punt Return (Avg.) Kickoff Return (Avg.) Field Goals Touchdowns (Tot.) Points	Erik Kramer, 1995     29       Brandon Marshall, 2012     118       Brandon Marshall, 2012     1,508       Mark Carrier, 1990     10       Pat O'Donnell, 2017     47.0       Devin Hester, 2010     17.1       Gale Sayers, 1967     37.7       Robbie Gould, 2015     33       Gale Sayers, 1965     22       Kevin Butler, 1985     144
Points	Kevin Butler, 1985
*Sacks	Robert Quinn, 2021

# INDIVIDUAL RECORDS—SINGLE GAME

Rushing (Yds.)	Walter Payton, 11-20-77
Passing (Yds.)	Johnny Lujack, 12-11-49
Passing (TDs)	Sid Luckman, 11-14-43
Receiving (No.)	Jim Keane, 10-23-49
Receiving (Yds.)	Alshon Jeffery, 12-1-13
Interceptions	Many times
	Last time by Mark Carrier, 12-9-90
Field Goals	Roger LeClerc, 12-3-61
	Mac Percival, 10-20-68
Touchdowns (Tot.)	Gale Sayers, 12-12-65
Points	Gale Sayers, 12-12-65
*Sacks	Richard Dent, 11-4-84, 12-27-87 4.5

\*Sacks became an official statistic in 1982 \*\*NFL Record





	23 VETERAN ROS	<u>.</u> .	•			NFL				'22 Games/
No.	Name	Pos.	Ht.	Wt.	Birthdate		College	Hometown	How Acq.	Starts
97	Billings, Andrew	DT	6-1	311	06-03-95	.7	Baylor	Waco, Texas	FA-23	14/14*
39	Blackwell, Josh	DB	6-0	175	04-05-99	2	Duke	Buford, Ga.	FA-23	16/1
35	Blasingame, Khari	FB	6-0	233	07-01-96	5	Vanderbilt	New Market, Ala.	UFA(Ten)-22	16/6
75	Borom, Larry	OL	6-5	333	03-30-99	3	Missouri	Detroit, Mich.	D5-21	13/9
9	Brisker, Jaquan	DB	6-1	200	04-20-99	2	Penn State	Pittsburgh, Pa.	D2b-22	15/15
94	Brown, Andrew	DL	6-3	290	12-30-95	6	Virginia	Chesapeake, Va.	FA-22	5/0
89	Carlson, Stephen	TE	6-4	240	12-12-96	4	Princeton	Jamestown, N.Y.	FA-23	0/0*
69	Carter, Ja'Tyre		6-3	311	01-15-99	2	Southern	White Castle, La.	D7a-22	3/0
	· Claypool, Chase	WR		238	07-07-98	4	Notre Dame	Abbotsford, B.C., Canada		7/3
23	Colbert, Adrian		6-2	205	10-06-93	6	Miami (Fla.)	Wichita Falls, Texas	FA-22	2/0
55	Cole, Dylan		6-0	237	05-19-94	7	Missouri State	Springfield, Mo.	FA-23	15/8*
64	Davis, Nate		6-3	316	09-23-96	5	Charlotte	Ashburn, Va.	D3-19	12/12*
25	Ebner, Trestan		5-11	206	01-02-99	2	Baylor	Henderson, Texas	D6b-22	17/0
49	Edmunds, Tremaine		6-5	250	05-02-98	6	Virginia Tech	Ringgold, Va.	UFA(Buf)-23	13/13*
53	Edwards, T.J.		6-1	242	08-12-96	5	Wisconsin	Lake Villa, III.	FA-19	17/17*
60	Eiselen, Dieter		6-4	320	06-10-96	2	Yale	Stellenbosch, South Africa		11/0
1	Fields, Justin		6-3	228	03-05-99	3	Ohio State	Kennesaw, Ga.	D1-21	15/15
29	Foreman, D'Onta		6-1	236	04-24-96	5	Texas	Texas City, Texas	FA-23	17/9*
82	Fountain, Daurice	WR		210	12-22-95	4	Northern Iowa	Madison, Wis.	FA-22	0/0
16 99	Gill, Trenton	Р	6-4	219 263	01-01-99	2	North Carolina State Tulsa	Hillsborough, N.C.	D7c-22 D5a-20	17/0
	Gipson, Trevis		6-4 6-0	200	06-13-97 12-17-99	2		Cedar Hill, Texas	D5a-20 D2a-22	17/10 14/14
6 94	Gordon, Kyler Green, Rasheem		6-4	279		6	Washington Southern California	Mukilteo, Wash. Los Angeles, Calif.	UFA(Hou)-23	14/14
94 24	Herbert, Khalil		5-9	219	05-15-97 04-21-98	3	Virginia Tech	Fort Lauderdale, Fla.	D6a-21	13/1
37	Hicks, Elijah		5-11	200	10-16-99	2	California	Long Beach, Calif.	D7b-22	15/2
90	Holmes, Jalyn		6-5	277	01-25-96	4	Ohio State	Norfolk, Va.	FA-22	1/0
20	Homer, Travis		5-10	202	08-07-98	5	Miami (Fla.)	West Palm Beach, Fla.		10/1*
4	Jackson, Eddie		6-0	206	12-10-93	7	Alabama	Lauderdale Lakes, Fla.		12/12
76	Jenkins, Teven		6-6	321	03-03-98	3	Oklahoma State	Topeka, Kan.	D2-21	13/11
33	Johnson, Jaylon		6-0	196	04-19-99	4	Utah	Fresno, Calif.	D2b-20	11/11
12	Jones Jr., Velus	WR		200	05-11-97	2	Tennessee	Saraland, Ala.	D3-22	12/2
70	Jones, Braxton		6-5	310	03-27-99	2	Southern Utah	Murray, Utah	D5a-22	17/17
31	Jones, Jaylon		5-11	190	10-14-97	2	Ole Miss	Allen, Texas	FA-22	16/4
93	Jones, Justin		6-3	309	08-28-96	6	North Carolina State	Austell, Ga.	UFA(LAC)-22	17/17
85	Kmet, Cole	TE	6-6	260	03-10-99	4	Notre Dame	Lake Barrington, III.	D2a-20	17/17
68	Kramer, Doug	OL	6-2	300	06-04-98	2	Illinois	Hinsdale, III.	D6c-22	0/0
72	Leatherwood, Alex	OL	6-5	312	01-05-99	2	Alabama	Pensacola, Fla.	W(LV)-22	4/0
52	Lewis, Terrell	DL	6-5	262	08-25-98	3	Alabama	Washington, D.C.	FA-23	11/3*
11	Mooney, Darnell	WR	5-11	173	10-29-97	4	Tulane	Gadsden, Ala.	D5c-20	12/12
2 t-	- Moore, DJ	WR	6-0	210	04-14-97	6	Maryland	Philadelphia, Pa.	T(Car)-23	17/17*
26	Ojemudia, Michael	DB	6-1	200	09-12-97	3	Iowa	Farmington Hills, Mich.		1/0
62	Patrick, Lucas	OL	6-3	313	07-30-93	7	Duke	Brentwood, Tenn.	UFA(GB)-22	7/5
14	Peterman, Nathan	QB	6-2	225	05-04-94	6	Pittsburgh	Jacksonville, Fla.	FA-22	3/1
86	Pettis, Dante	WR		195	10-23-95	6	Washington	San Clemente, Calif.	FA-22	17/7
80	Reed, Joe	WR		224	01-04-98	2	Virginia	Charlotte Court House, Va.		0/0*
91	Robinson, Dominique		6-5	253	07-02-98	2	Miami (Ohio)	Canton, Ohio	D5b-22	17/7
57	Sanborn, Jack		6-2	234	07-29-00	2	Wisconsin	Deer Park, III.	FA-22	14/6
8	Santos, Cairo		5-8	175	11-12-91	10	Tulane	St. Augustine, Fla.	FA-20	16/0
48	Scales, Patrick		6-3	226	02-11-88	9	Utah State	Louisville, Ky.	FA-15	17/0
19	St. Brown, Equanimeous	WR		214	09-30-96	6	Notre Dame	Anaheim, Calif.	UFA(GB)-22	16/16
27	Stroman Jr., Greg		6-0	182	03-08-96	5	Virginia Tech	Bristow, Va.	FA-22	2/1
38	Thomas, A.J.		6-2	220	09-18-99	2	Western Michigan	Detroit, Mich.	FA-22	5/0
81	Tonges, Jake		6-4	240	07-08-99	2	California	Los Gatos, Calif.	FA-22	4/0
18	Tonyan, Robert		6-5	240	04-30-94	7	Indiana State	McHenry, III.	FA-23	17/3*
22	Vildor, Kindle		5-11	189	12-11-97	4	Georgia Southern	College Park, Ga.	D5b-20	11/9
95 1E	Walker, DeMarcus		6-4	280	09-30-94	6 4	Florida State	Jacksonville, Fla.	UFA(Ten)-23	17/6*
15	Walker, PJ		5-11	210	02-26-95	4	Temple	Elizabeth, N.J.	FA-23	17/6*
50 83	Weatherford, Sterling		6-4	224 180	01-26-99	2 5	Miami (Ohio)	Cicero, Ind.	W(Ind)-22	14/0
	Webster, Nsimba	ννĸ	5-10		01-27-96	5	Eastern Washington	Antioch, Calif.	W(SF)-21	2/0
65	Whitehair, Cody	Οı	6-3	316	07-11-92	8	Kansas State	Kearney, Neb.	D2-16	12/12





# **CHICAGO BEARS**

- \* Billings played 14 games with Las Vegas; Carlson last active with Cleveland in '20; Cole played 15 games with Tennessee in '22; Davis played 12 games with Tennessee; Edwards played 17 games with Philadelphia; Edmunds played 13 games with Buffalo; Foreman played 17 games with Carolina; Green played 16 games with Houston; Homer played 10 games with Seattle; Lewis played 11 games with the Los Angeles Rams; Reed last active with Los Angeles Chargers in '20; Tonyan played 17 games with Green Bay; D.Walker played 17 games with Carolina.
- t- Bears traded for Claypool (PIT) and Moore (CAR).

Players lost through unrestricted free agency (six): OB Tim Boyle (NYJ, one game in '22); RB David Montgomery (DET, 16 games); TE Trevon Wesco (TEN, 14 games); OL Riley Reiff (NE, 16 games); LB Nicholas Morrow (PHI, 17 games); LB Matt Adams (CLE, 10 games).

#### **FIRST-YEAR ROSTER**

FIRST-YEAR RU	3 I ER						
Name	Pos.	Ht.	Wt.	Birthdate	College	Hometown	How Acq.
Allen, Chase (1)	TE	6-6	251	7/9/1997	Iowa State	Nixa, Mo.	FA-22
Anderson, Ryan (1)	Р	6-1	197	5/2/1995	Rutgers	DeWitt, Mich.	FA
Bagent, Tyson	QB	6-3	213	6/8/2000	Shepherd	Martinsburg, W.Va.	FA
Baskerville, Micah	LB	6-0	224	10/19/1999	LSU	Shreveport, La.	FA
Bell, Travis	DL	6-0	310	10/27/1998	Kennesaw State	Montgomery, Ala.	D7a
Burns, Robert	FB	5-11	222	9/25/1998	Connecticut	Miami, Fla.	FA
Clark, Macon	DB	5-11	203	7/21/1999	Tulane	St. Rose, La.	FA
Cruickshank, Aron	WR	5-9	165	9/7/2000	Rutgers	Brooklyn, N.Y.	FA
Deng, Kuony (1)	LB	6-6	240	8/17/1998	California	Aldie, Va.	FA-22
Dexter Sr., Gervon	DL	6-5	310	10/5/2001	Florida	Lake Wales, Fla.	D2
Diesch, Kellen (1)	T	6-7	300	8/23/1997	Arizona State	Trophy Club, Texas	FA
Fountain, Daurice (1)	WR	6-2	210	12/22/1995	Northern Iowa	Madison, Wis.	FA-22
Gates, DeMarquis (1)	LB	6-2	221	3/7/1996	Mississippi	Hampton, Ga.	FA-22
Harris, Jalen	DL	6-4	257	2/26/1999	Arizona	Gilbert, Ariz.	FA
Haskins, Robert	OL	6-5	297	11/15/1998	Southern California	Fairfield, Conn.	FA
Houy, Gabriel	OL	6-6	306	2/8/1999	Pittsburgh	Pittsburgh, Pa.	FA
Jeter, Donovan (1)	DL	6-3	325	12/7/1998	Michigan	Beaver Falls, Pa.	FA
Johnson, Roschon	RB	6-0	219	1/31/2001	Texas	Port Arthur, Texas	D4a
Jones, D'Anthony	DL	6-0	276	4/2/1999	Houston	Baltimore, Md.	FA
Lugg, Josh	OL	6-6	316	6/3/1998	Notre Dame	Wexford, Pa.	FA
Kramer, Doug (1)	OL	6-2	300	6/4/1998	Illinois	Hinsdale, III.	D6c-22
Metz, Lorenz	OL	6-9	316	3/7/1997	Cincinnati	Neuötting, Germany	FA
Pickens, Zacch	DL	6-3	291	3/6/2000	South Carolina	Anderson, S.C.	D3
Pitts, Thyrick	WR	6-1	201	4/8/2001	Delaware	Manassas, Va.	FA
Scott, Tyler	WR	5-9	177	10/12/2001	Cincinnati	Norton, Ohio	D4b
Sewell, Noah	LB	6-1	246	4/26/2001	Oregon	Malaeimi, American Samoa	D5a
Smith, Terell	DB	6-0	204	7/27/1999	Minnesota	Snellville, Ga.	D5b
Stevenson, Tyrique	DB	6-0	198	5/26/2000	Miami (Fla.)	Miami, Fla.	D2b
Szmyt, Andre	K	6-0	200	9/26/1998	Syracuse	Vernon Hills, III.	FA
Trahan, Bralen	DB	5-11	196	11/21/1998	Louisiana	Lafayette, La.	FA
Williamson, Kendall	DB	6-0	202	8/24/2000	Stanford	St. Paul, Minn.	D7b
Wright, Darnell	OL	6-5	333	8/10/2001	Tennessee	Huntington, W.Va.	D1

The term <u>NFL Rookle</u> is defined as a player who is in his first season of professional football and has not been on the roster of another professional football team for any regular-season or postseason games. A <u>Rookle</u> is designated by an "R" on NFL rosters. Players who have been active in another professional football league or players who have NFL experience, including either preseason training camp or being on an Active List, or on Reserve/Injured or Reserve/Physically Unable to Perform for fewer than six regular-season games, are termed <u>NFL First-Year Players</u>. An <u>NFL First-Year Player</u> is designated by a "1" on NFL rosters. Thereafter, a player is credited with an additional year of experience for each season in which he accumulates six games on the Active List or Inactive List, or on Reserve/Injured or Reserve/Physically Unable to Perform.







# **DALLAS COWBOYS**



#### National Football Conference East Division

The Star in Frisco 1 Cowboys Way Frisco, TX 75034

Telephone: (972) 497-4900

Team Colors: Royal Blue, Metallic Silver Blue and White

#### 2023 SCHEDULE

#### PRESEASON

Aug. 12	Jacksonville	4:00 PM
Aug. 19	at Seattle	9:00 PM
Aug. 26	Las Vegas	7:00 PM

# REGULAR SEASON

REGULA	IR SEASON		
Sept. 10	at N.Y. Giants	7:20	PΜ
Sept. 17	N.Y. Jets	3:25	PM
Sept. 24	at Arizona	3:25	PM
Oct. 1	New England	3:25	PM
Oct. 8	at San Francisco	7:20	PM
Oct. 16	at L.A. Chargers (Mon) .	7:15	PΜ
	BYE		
Oct. 29	L.A. Rams		
Nov. 5	at Philadelphia	3:25	PM
Nov. 12	N.Y. Giants	3:25	PM
Nov. 19	at Carolina	12:00	PM
Nov. 23	Washington (Thanksgiving)	3:30	PM
Nov. 30	Seattle (Thu)	7:15	PM
Dec. 10	Philadelphia		
Dec. 17	at Buffalo	3:25	PM
Dec. 24	at Miami		
Dec. 30	Detroit (Sat)		
TBD	at Washington		
*All time:	s CT; During the Flex Scl	hedulii	ıg

All times CT; During the Flex Scheduling Windows, the games initially scheduled for Sunday Night Football, Monday Night Football, and Thursday Night Football are tentatively scheduled and subject to change.

Stadium: AT&T Stadium One AT&T Way

Arlington, TX 76011 Opened: 2009

Capacity: 80,000 (expandable to 100,000 for special events) Playing Surface: SoftTop Matrix Turf

Training Camp:

Marriott Residence Inn Oxnard, CA 93030

#### CLUB OFFICIALS

Owner/President/General Manager: Jerry Jones

Chief Operating Officer/Executive Vice President/Player Personnel: Stephen Jones Executive Vice President/

Chief Brand Officer: Charlotte Jones Executive Vice President/Chief Sales and Marketing Officer: Jerry Jones Jr.

Chief Financial Officer: Tom Walker
Executive Vice President Business Operations:
Chad Estis

General Counsel: Jason Cohen Chief Human Resources Officer:

Heidi Weingartner Chief Information Officer: Matt Messick

COO, Dallas Cowboys Merchandising: Tim Burkhart

AT&T Stadium General Manager: Tod Martin

Senior Vice President of Stadium Revenue: Doug Dawson

Senior Vice President of Communications: Tad Carper

Senior Vice President of Accounting: Dale Knox

Vice President of Media: Derek Eagleton Vice President, Brand and Marketing: Meredith Counce

Vice President Player Personnel: Will McClay

Vice President Football Operations/ Football Administration: Todd Williams Director of Football Administration & Technology: Jason McKay

Director of Pro Scouting: Alex Loomis
Director of College Scouting: Mitch LaPoint
Director of Player Development:

Bryan Wansley Head Athletic Trainer: Jim Maurer Equipment Director: Mike McCord Director of Team Travel/Logistics: Craig Glieber

Director of Video: Mike Maples Senior Director of Community Relations and Alumni Affairs: Emily Robbins Director of Broadcast Operations:

Scott Purcel
Senior Director of Ticket Operations:
Ann Bihari
Director of Cheerleading: Kelli Finglass

# **COACHING HISTORY**

(586-438-6)

Records include postseason games 1960-88 Tom Landry..... .....270-178-6 1989-93 Jimmy Johnson .....51-37-0 1994-97 Barry Switzer ..... .....45-26-0 1998-99 Chan Gailey.... .....18-16-0 2000-02 Dave Campo ..... .....15-33-0 2003-06 Bill Parcells..... .....34-32-0 Wade Phillips\* ..... 2007-10 .35-24-0 2010-19 Jason Garrett.... .87-70-0 Mike McCarthy .... 2020-31-22-0

# \*Released after eight games in 2010 PAID ATTENDANCE, 2022

Home 779,247 Away 549,965 Total 1,329,212 Single-game home record, 105,121 (9/20/09) Single-season home record, 779,247 (2022)

#### **2023 DRAFT CHOICES**

Rd	Name	Pos	College
1	Mazi Smith	DT	Michigan
2	Luke Schoonmaker	ΤE	Michigan
3	DeMarvion Overshown	LB	Texas
4	Viliami Fehoko	DE	San Jose State
5	Asim Richards	Τ	North Carolina
6	Eric Scott	DB	So. Mississippi
6	Deuce Vaughn	RB	Kansas State
7	Jalen Brooks	WR	South Carolina





#### **2022 TEAM RECORD**

REGULA	REGULAR SEASON (12-5)								
Date	Opponent	- 1	Result						
Sept. 11	TAMPA BAY	L	3-19						
Sept. 18	CINCINNATI	W	20-17						
Sept. 26	at N.Y. Giants	W	23-16						
Oct. 2	WASHINGTON	W	25-10						
Oct. 9	at L.A. Rams	W	22-10						
Oct. 16	at Philadelphia	L	17-26						
Oct. 23	DETROIT	W	24-6						
Oct. 30	CHICAGO	W	49-29						
Nov. 13	at Green Bay (OT)	L	28-31						
Nov. 20	at Minnesota	W	40-3						
Nov. 24	N.Y. GIANTS	W	28-20						
Dec. 4	INDIANAPOLIS	W	54-19						
Dec. 11	HOUSTON	W	27-23						
Dec. 18	at Jacksonville (OT)	L	34-40						
Dec. 24	PHILADELPHIA	W	40-34						
Dec. 29	at Tennessee	W	27-13						
Jan. 8	at Washington	L	6-26						

# POSTSEASON (1-1)

Jan. 16	at Tampa Bay	W	31-14
Jan. 22	at San Francisco	L	12-19

### SCORE BY PERIODS

Team 91 133 106 137 0 — 467 Opponents 58 129 79 67 9 — 342

# 2022 TEAM STATISTICS Team Opp.

	Team	Орр.
Total First Downs	347	327
Rushing	129	119
Passing	194	174
Penalty	24	34
3rd Down: Made/Att	105/231	87/231
3rd Down Pct.	45.5	37.7
4th Down: Made/Att	10/19	12/22
4th Down Pct.	52.6	54.5
Possession Avg.	29:21	30:39
Total Net Yards	6034	5613
Avg. Per Game	354.9	330.2
Total Plays	1114	1101
Avg. Per Play	5.4	5.1
Net Yards Rushing	2298	2198
Avg. Per Game	135.2	129.3
Total Rushes	531	497
Net Yards Passing	3736	3415
Avg. Per Game	219.8	200.9
Sacked/Yards Lost	27/175	54/352
Gross Yards	3911	3767
Att./Completions	556/355	550/345
Completion Pct.	63.8	62.7
Had Intercepted	18	16
Punts/Average	68/48.4	71/46.1
Net Punting Avg.	68/42.8	71/40.1
Penalties/Yards	104/842	98/851
Fumbles/Ball Lost	14/5	28/17
Touchdowns	55	35
Rushing	24	9
Passing	28	23
Returns	3	3

# **2022 INDIVIDUAL STATISTICS**

PASSING	Att	Cmp	Yds	Cmp%	Yds/Att	TD	TD%	Int	Int%	LG	Sk/Lost	Rtng
Prescott	394	261	2860	66.2	7.26	23	5.8	15	3.8	68t	20/126	91.1
C.Rush	162	94	1051	58.0	6.49	5	3.1	3	1.9	46	7/49	80.0
Team	556	355	3911	63.8	7.03	28	5.0	18	3.2	68t	27/175	87.9
Opponents	550	345	3767	62.7	6.85	23	4.2	16	2.9	75t	54/352	84.7

	TD	TD	TD	TD				
								ъ.
	lot	Rul	Rec	Rt	PAT			
Maher	0	0	0	0	50/53	29/32	0	137
Elliott	12	12	0	0			0	72
Pollard	12	9	3	0			0	72
Lamb	9	0	9	0			0	54
Schultz	5	0	5	0			0	30
Gallup	4	0	4	0			0	24
N.Brown	3	0	3	0			0	18
Hendershot	3	1	2	0			0	18
Ferguson	2	0	2	0			0	12
Davis	1	1	0	0			0	6
Hooker	1	0	0	1			0	6
Lawrence	1	0	0	1			0	6
Parsons	1	0	0	1			0	6
Prescott	1	1	0	0			0	6
Team	55	24	28	3	50/53	29/32	0	467
Opponents	35	9	23	3	28/29	34/40	0	342
2-Pt Conv:	Tear	n 0	2.0	nna	nent i	1-5.		

ICUIII	00	27	20	0 00100 27102	0 707
Opponents	35	9	23	3 28/29 34/40	0 342
2-Pt Conv:	Tear	n 0-	2. 0	pponent 1-5.	

RUSHING	No.	Yds	Avg	LG	TD
Pollard	193	1007	5.2	57t	9
Elliott	231	876	3.8	27	12
Prescott	45	182	4.0	25	1
Davis	38	161	4.2	23t	1
Lamb	10	47	4.7	14	0
Turpin	3	17	5.7	11	0
C.Rush	9	6	0.7	6	0
Hendershot	1	2	2.0	2t	1
Anger	1	0	0.0	0	0
Team	531	2298	4.3	57t	24
Opponents	497	2198	4.4	36t	9
DEACH WILL					

No.	Yds	Avg	LG	TD
107	1359	12.7	39	9
57	577	10.1	30	5
43	555	12.9	51	3
39	424	10.9	27	4
39	371	9.5	68t	3
19	174	9.2	30	2
17	92	5.4	31	0
11	103	9.4	29	2
7	121	17.3	52	0
6	63	10.5	18	0
3	24	8.0	12	0
2	16	8.0	11	0
2	12	6.0	8	0
2	11	5.5	10	0
1	9	9.0	9	0
355	3911	11.0	68t	28
345	3767	10.9	75t	23
	107 57 43 39 39 19 17 11 7 6 3 2 2 2 2 1	107 1359 57 577 43 555 39 424 117 92 11 103 7 121 6 63 3 24 2 16 2 12 2 11 1 9 355 3911	107 1359 12.7 57 577 10.1 43 555 12.9 39 424 10.9 39 371 9.5 19 174 9.2 17 92 5.4 11 103 9.4 7 121 17.3 6 63 10.5 3 24 8.0 2 16 8.0 2 12 6.0 2 11 5.0 1 9 9.0 355 3911 11.0	107 1359 12.7 39 57 577 10.1 30 43 555 12.9 51 39 424 10.9 27 39 371 9.5 68t 19 174 9.2 30 17 92 5.4 31 11 103 9.4 29 7 121 17.3 52 6 63 10.5 18 3 24 8.0 12 2 16 8.0 11 2 12 6.0 8 2 11 5.5 10 1 9 9.0 9

INTERCEPTIONS Bland Hooker Diggs Kearse Lewis Mukuamu Wilson Wright	No. 5 3 3 1 1 1 1 1 1 1 1	Yds 19 29 10 2 0 0 0	Avg 3.8 9.7 3.3 2.0 0.0 0.0 0.0	LG 15 26 7 2 0 0 0	TD 0 0 0 0 0 0 0
Team	16	60	3.8	26	0
Opponents	18	354	19.7	52t	3

PUNTING	No.	Yds	Avg	Net	TΒ	In20	LG	В
Anger	68	3291	48.4	42.8	6	27	83	0
Team	68	3291	48.4	42.8	6	27	83	0
Opponents	71	3273	46.1	40.1	6	29	63	1

# PUNT

RETURNS	Ret	FC	Yds	Avg	LG	TD
Turpin	29	26	303	10.4	52	0
Team	29	26	303	10.4	52	0
Opponents	32	23	258	8.1	20	0

# KICKOFF

RETURNS	No.	Yds	Avg	LG	TD
Turpin	21	508	24.2	63	0
Hendershot	1	18	18.0	18	0
Team	22	526	23.9	63	0
Opponents	21	509	24.2	34	0

# FIELD GOALS

GUALS	1-19	20-29	30-39	40-49	50+
Maher	0/0	9/9	5/5	6/7	9/11
Team	0/0	9/9	5/5	6/7	9/11
Opponents	0/0	8/8	6/8	11/12	9/12

SACKS	No
Parsons	13.5
Armstrong	8.5
Fowler	6.0
Lawrence	6.0
Wilson	5.0
Odighizuwa	4.0
Williams	4.0
Kearse	2.0
Barr	1.0
Gallimore	1.0
Golston	1.0
Lewis	1.0
Vander Esch	1.0
Team	54.0
Opponents	27.0







# **DALLAS COWBOYS**

#### 2023 COACHING STAFF

Mike McCarthy, Head Coach

Pro Career: The Dallas Cowboys named Mike McCarthy the ninth head coach in franchise history on Jan. 8, 2020, and he has led the franchise to back-to-back playoff appearances for the first time since 2006-07. He also won 12 games in each of the last two seasons, the first time Dallas posted consecutive seasons with 12-plus wins since 1994-95. Along with 16 years of head coaching experience and 13 additional years as an assistant coach in the NFL, McCarthy boasts a 155-97-2 regular-season coaching record following 13 seasons with the Green Bay Packers (2006-18) and three (2020-22) in Dallas. He owns the fifth-most wins (20th all-time) and sixth-highest winning percentage among active NFL coaches. His teams have qualified for the postseason 11 times, won six NFC North division titles, one NFC East division crown, made four NFC Championship Game appearances and took home a Super Bowl XLV championship. In his third season in Dallas, in 2022, McCarthy led the Cowboys to a 12-5 record for the second consecutive season, the first time since 1994-95 that Dallas posted 12 wins in backto-back seasons. McCarthy's Cowboys also led the league in takeaways (33) for the second straight year, becoming the first NFL team to lead the league in takeaways in back-to-back seasons since Pittsburgh from 1972-74. During his time in Green Bay (2006-18), McCarthy was known as a prolific offensive mind - and the primary playcaller. McCarthy's Packers offense finished fourth in the NFL in total offense and third in points per game through his tenure with the club. Behind the arm of Aaron Rodgers, the Packers were third in passing offense in that same span. Additionally, his Packers offenses finished in the top-10 in passing yards (10 times), total offense (nine) and scoring (nine). McCarthy's nine playoff appearances overall are the most by a Packers coach since the NFL postseason began in 1933. With the victory over Dallas in the 2016 playoffs, McCarthy surpassed Vince Lombardi and Mike Holmgren for the most playoff victories in team history (10). Career record: 166-107-2

Background: Played tight end at Baker University (Kan.) and was all-conference and senior captain in 1986. Earned a degree in business administration. Coached collegiately at Fort Hays State (1987-88) and Pittsburgh (1989-92). No pro playing experience.

Personal: Born Nov. 10, 1963, in Pittsburgh, Pa. He and his wife, Jessica, have five children.

#### ASSISTANT COACHES

Jeff Blasko, run game coordinator/running backs; born July 6, 1983; Pittsburgh, Pa. Attended Robert Morris. No college or pro playing experience. College coach: Akron 2008-10, Florida 2011, Kansas 2012-14, Pennsylvania 2015. Pro coach: Green Bay Packers 2016-18, Cleveland Browns 2019. Joined Cowboys in 2020.

Ramon Chinyoung, quality control/assistant offensive line; born Feb. 25, 1988; Houston, Texas. Offensive Lineman Southern 2007-10. No pro playing experience. Pro coach: Denver Broncos 2022. Joined Cowboys in 2023.

Aden Durde, defensive line; born July 10, 1979; North London, England. No college playing experience. Pro linebacker Scottish Claymores (NFL Europe) 2003-04, Hamburg Sea Devils (NFL Europe) 2005-07, Carolina Panthers 2005, Kansas City Chiefs 2008. Pro coach: Atlanta Falcons 2018-20. Joined Cowboys in 2021.

John Fassel, special teams coordinator; born Jan. 10, 1974; Anaheim, Calif. Wide receiver Weber State 1996-99. No pro playing experience. College coach: Bucknell 1999 and 2002, Idaho State 2001, New Mexico Highlands 2003-04. Pro coach: Amsterdam Admirals (NFL Europe) 2000, Baltimore Ravens 2005-07, Oakland Raiders 2008-11, Los Angeles Rams 2012-19 (interim head coach three games 2016). Joined Cowboys in 2020.

Ryan Feder, offensive assistant/game management: born Oct. 4, 1989: Miami, Fla. Attended Florida State. No college or pro playing experience. College coach: Nebraska 2019. Pro coach: Green Bay Packers 2015-18. Joined Cowboys in

Sharrif Floyd, quality control/assistant defensive line; born May 28, 1991; Philadelphia, Pa. Defensive tackle Florida 2010-12. Pro defensive tackle Minnesota Vikings 2013-16. College coach: Florida 2021-22. Pro coach: Joined Cowboys in

Will Harriger, offensive assistant/quality control; born June 20, 1982; Lubbock, Texas. Attended Auburn. No college or pro playing experience. College coach: Midwestern State 2004-05, Tennessee-Martin 2006 and 2009, Auburn 2007, Texas 2008, Texas Tech 2010-11, Florida 2012-13, Southern California 2022. Pro coach: Seattle Seahawks 2014-18, Atlanta Falcons 2019-20, Jacksonville Jaguars 2021. Joined Cowboys in

Evan Harrington, offensive assistant; born Feb. 6, 1989; Washington, D.C. Linebacker/fullback Colorado 2010-11. Pro fullback Edmonton Eskimos (CFL) 2012. College coach: Colorado 2012, Independence CC 2018, North Carolina Central 2021. Pro Coach: Washington Commanders 2019-20. Joined Cowboys in 2022.

Al Harris, defensive backs; born Dec. 7, 1974; Pompano Beach, Fla. Cornerback Trinity Valley (Texas) CC 1993-94, Texas A&M-Kingsville 1995-96. Pro cornerback Tampa Bay Buccaneers 1997, Philadelphia Eagles 1998-2002, Green Bay Packers 2003-09, Miami Dolphins 2010, St. Louis Rams 2011. College coach: Florida Atlantic 2019. Pro coach: Kansas City Chiefs 2013-18. Joined Cowboys in 2020.

Chase Haslett, assistant tight ends; born Aug. 13, 1992; Clayton, Mo. Quarterback Illinois 2011-13, Indiana (Pa.) 2014-15. No pro playing experience. College coach: Mercer 2019. Pro coach: Joined Cowboys in 2020.

Cannon Matthews, assistant defensive backs; born June 21, 1985; Cleveland, Ohio. Attended Ohio. No college or pro playing experience. College coach: Kentucky Christian 2012. Pro coach: Buffalo Bills 2008-11, Cleveland Browns 2013 and 2016, Tennessee Titans 2014-15, Washington Redskins 2017-19. Joined Cowboys

Scott McCurley, linebackers; born Aug. 1, 1980; New Castle, Pa. Linebacker Pittsburgh 1999-2002. No pro playing experience. College coach: Pittsburgh 2003-05. Pro coach: Green Bay Packers 2009-18. Joined Cowboys in 2020.

Harold Nash Jr., strength and conditioning coordinator; born May 5, 1970; New Orleans, La. Defensive back Louisiana-Lafayette 1989-92. Pro defensive back New York Giants 1993, Shreveport Pirates (CFL) 1994-95, Montreal Alouettes (CFL) 1996-99, Winnipeg Blue Bombers (CFL) 1999-2003, Edmonton Eskimos (CFL) 2004. No college coaching experience. Pro coach: New England Patriots 2005-15, Detroit Lions 2016-19. Joined Cowboys in 2020.

Pete Ohnegian, quality control/defensive assistant; born April 9, 1971; Englewood, N.J. Offensive lineman Lafayette 1990-93. Pro offensive/defensive lineman (AFL, XFL) 1994-2002. College coach: Lafayette 1994-95, Army 2016, William Patterson 2018. Pro coach: Joined Cowboys in

Robert Prince, wide receivers; born May 8, 1965; Okinawa, Japan. Wide receiver Humboldt State. No pro playing experience. College coach: Humboldt State 1989-90, Montana State 1991, Sacramento State 1992-93, Fort Lewis 1994-95, Portland State 1998-00, Boise State 2001-03 and 2011-13, Colorado 2010. Pro coach: Japanese X League 1996-97, Atlanta Falcons 2004-06, Jacksonville Jaguars 2007-08, Seattle Seahawks 2009, Detroit Lions 2014-20, Houston Texans 2021. Joined Cowboys in 2022.

Dan Quinn, defensive coordinator; born Sept. 11, 1970; Morristown, N.J. Defensive lineman Salisbury State 1990-93. No pro playing experience. College coach: William & Mary 1994, Virginia Military Institute 1995, Hofstra 1996-2000, Florida 2011-12. Pro coach: San Francisco 49ers 2001-04, Miami Dolphins 2005-06, New York Jets 2007-08, Seattle Seahawks 2009-10 and 2013-14, Atlanta Falcons 2015-20 (head coach). Joined Cowboys in 2021.

Brian Schottenheimer, offensive coordinator; born Oct. 16, 1973; Denver, Colo. Quarterback Florida 1994-96. No pro playing experience. College coach: Syracuse 1999, Southern California 2000, Georgia 2015. Pro coach: St. Louis Rams 1997 and 2012-14, Kansas City Chiefs 1998, Washington Redskins 2001, San Diego Chargers 2002-05, New York Jets 2006-11, Indianapolis Colts 2016-17, Seattle Seahawks 2018-20, Jacksonville Jaguars 2021. Joined Cowboys in 2023.





Eric Simonelli, quality control/analytics; born March 17, 1997; Boston, Mass. Attended Wesleyan. No college or pro playing experience. College coach: Wesleyan 2017-18. Pro coach: Joined Cowboys in 2020.

Cedric Smith, assistant strength and conditioning; born May 27, 1968; Enterprise, Ala. Running back Florida 1986-89. Pro running back Minnesota Vikings 1990, New Orleans Saints 1991, Washington Redskins 1994-95, Arizona Cardinals 1996-97. No college coaching experience. Pro coach: Denver Broncos 2001-06 and 2017-20, Kansas City Chiefs 2007-09, Houston Texans 2010-13. Joined Cowboys in 2021.

Kendall Smith, assistant strength and conditioning; born Dec. 3, 1987; Bushnell, Fla. Linebacker Florida State 2007-10. No pro playing or college coaching experience. Pro coach: Joined Cowboys

Mike Solari, offensive line; born Jan. 16, 1955; Dale City, Calif. Offensive lineman San Diego State 1975-76. No pro playing experience. College coach: Mira Costa JC 1978, U.S. International 1979, Boise State 1980, Cincinnati 1981-82, Kansas 1983-85, Pittsburgh 1986, Alabama 1990-91. Pro coach: Dallas Cowboys 1987-88, Arizona Cardinals 1989, Kansas City Chiefs 1997-2007, Seattle Seahawks 2008-09 and 2018-21, San Francisco 49ers 2010-14, Green Bay Packers 2015, N.Y. Giants 2016-17. Re-joined Cowboys in 2023

Rayna Stewart, assistant special teams; born June 18, 1973,;Oklahoma City, Okla. Cornerback Northern Arizona 1991-95. Pro safety Houston Oilers 1996-97, Miami Dolphins 1998, Jacksonville Jaguars 1999-2000. College coach: Northwestern 2007-08, Vanderbilt 2015-18. Pro coach: Tennessee Titans 2009-10, Green Bay Packers 2019-21. Joined Cowboys in 2022.

Darian Thompson, quality control/assistant linebackers; born Sept. 22, 1993; Lancaster, Calif. Safety Boise State 2011-15. Pro safety N.Y. Giants 2016-17, Dallas Cowboys 2018-21. No college coaching experience. Pro coach: Joined Cowboys Scott Tolzien, quarterbacks; born Sept. 4, 1987; Rolling Meadows, III. Quarterback Wisconsin 2008-10. Pro quarterback San Diego Chargers 2011, San Francisco 49ers 2011-13, Green Bay Packers 2013-16, Indianapolis Colts 2016-18. No college coaching experience. Pro coach: Joined Cowboys in 2020.

Lunda Wells, tight ends; born Feb. 10, 1983; Baker, La. Guard Southern 2002-05. No pro playing experience. College coach: LSU 2008-11. Pro coach: N.Y. Giants 2012-19. Joined Cowboys in

Joe Whitt Jr., secondary/pass game coordinator; born July, 19, 1978; Auburn, Ala. Wide receiver Auburn 1997-99. No pro playing experience. College coach: The Citadel 2002, Louisville 2003-06. Pro coach: Atlanta Falcons 2007 and 2020, Green Bay Packers 2008-18, Cleveland Browns 2019. Joined Cowbovs in 2021.

#### **RECORD HOLDERS**

INDIVIDUAL RECORDS—CAREER

Rushing (Yds.)	Emmitt Smith, 1990-2002 **17,162
Passing (Yds.)	Tony Romo, 2003-16
Passing (TDs)	Tony Romo, 2003-16
Receiving (No.)	Jason Witten, 2003-17, 2019 1,215
Receiving (Yds.)	Jason Witten, 2003-17, 2019 12,977
Interceptions	Mel Renfro, 1964-77
Punting (Avg.)	Mat McBriar, 2004-11
Punt Return (Avg.)	Deion Sanders, 1995-99
Kickoff Return (Avg.)	Dwayne Harris, 2011-14
Field Goals	Dan Bailey, 2011-17
Touchdowns (Tot.)	Emmitt Smith, 1990-2002
Points	Emmitt Smith, 1990-2002
*Sacks	DeMarcus Ware, 2005-13
INDIVIDUAL RECORD	S—SINGLE SEASON
Rushing (Yds.)	DeMarco Murray, 2014 1,845
Passing (Yds.)	
Passing (TDs)	Dak Prescott, 2021
Receiving (No.)	Michael Irvin, 1995
Receiving (Yds.)	
Interceptions	Everson Walls, 1981
	Trevon Diggs, 2021
Punting (Avg.)	Bryan Anger, 2022
Punt Return (Avg.)	Bob Hayes, 1968
Kickoff Return (Avg.)	Dwayne Harris, 2013

DeMarcus Ware, 2008 . . . . . . . . . . . . . . . . . 20.0

INDIVIDUAL RECORD	
Rushing (Yds.)	DeMarco Murray, 10-23-11
Passing (Yds.)	Tony Romo, 10-6-13 506
Passing (TDs)	Many times
*	Last time by Dak Prescott, 1-8-22
Receiving (No.)	Jason Witten, 10-28-12
Receiving (Yds.)	Miles Austin, 10-11-09 (OT)
Interceptions	Many times
·	Last time by Terence Newman, 12-14-03
Field Goals	Chris Boniol, 11-18-96
	Billy Cundiff, 9-15-03
Touchdowns (Tot.)	Many times
, ,	Last time by Terrell Owens, 11-18-07
Points	Many times
	Last time by Terrell Owens, 11-18-07
*Sacks	Jim Jeffcoat, 11-10-85 5.0

\*Sacks became an official statistic in 1982 \*\*NFL Record



Field Goals

Points \*Sacks

Touchdowns (Tot.)



202	23 VETERAN R	OSIER
No.	Name	Pos. I

2023 VETERAN ROSTER								122 Compal		
No.	Name	Pos.	Ht	\//t	Birthdate	NFL Evn	College	Hometown	How Acq.	'22 Games/ Starts
5	Anger, Bryan		6-3	214	10/6/88	12	California	Camarillo, Calif.	FA-21	17/0
92	Armstrong, Dorance		6-3	270	6/10/97	6	Kansas	Houston, Texas	D4a-18	17/5
75	Ball. Josh		6-8	320	5/15/98	3	Marshall	Fredericksburg, Va.	D4b-21	13/0
41	Bell, Markquese		6-2	215	1/6/99	2	Florida A&M	Bridgeton, N.J.	FA-22	5/0
63	Biadasz, Tyler	C	6-4	316	11/20/97	4	Wisconsin	Amherst, Wis.	D4b-20	16/16
26	Bland, DaRon		6-0	200	7/12/99	2	Fresno State	Modesto, Calif.	D5b-22	17/8
98	Bohanna, Quinton		6-4	330	3/16/99	3	Kentucky	Cordova, Tenn.	D6a-21	13/9
80	Callaway, Antonio		5-11	200	1/9/97	4	Florida	Miami, Fla.	FA-22	0*
33	Clark, Damone		6-2	245	6/28/00	2	LSU	Baton Rouge, La.	D5c-22	10/5
	- Cooks, Brandin		5-10	183	9/25/93	10	Oregon State	Stockton, Calif.	T(Hou)-23	13/13*
14	Cox, Jabril		6-3	240	4/16/98	3	LSU	Kansas City, Mo.	D4a-21	9/0
34	Davis, Malik		5-10	205	11/26/98	2	Florida	Tampa, Fla.	FA-22	12/0
7	Diggs, Trevon		6-1	204	9/20/98	4	Alabama	Gaithersburg, Md.	D2-20	17/17
23	Dowdle, Rico		5-11	215	6/14/98	4	South Carolina	Asheville, N.C.	FA-20	5/0
71	Edoga, Chuma		6-3	308	5/25/97	4	Southern California		UFA(Atl)-23	2/1*
68	Farniok, Matt		6-5	316	9/26/97	3	Nebraska	Sioux Fallas, S.D.	D7-21	7/2
81	Fehoko, Simi	WR		218	11/5/97	3	Stanford	Sandy, Utah	D5-21	5/0
87	Ferguson, Jake		6-5	252	1/18/99	2	Wisconsin	Madison, Wis.	D4-22	16/8
56	Fowler, Dante		6-3	260	8/3/94	9	Florida	St. Petersburg, Fla.	FA-22	17/0
96	Gallimore, Neville		6-2	315	1/17/97	4	Oklahoma	Ottawa, Ontario, Canada	D3-20	16/1
13	Gallup, Michael	WR		205	3/4/96	6	Colorado State	Monroe, Ga.	D3-18	14/11
21 t	- Gilmore, Stephon	CB	6-0	190	9/19/90	11	South Carolina	Rock Hill, S.C.	T(Ind)-23	16/16*
99	Golston, Chauncey	DE	6-5	285	2/10/98	3	Iowa	Detroit, Mich.	D3b-21	15/0
29	Goodwin, C.J.	CB	6-3	195	2/4/90	8	California (Pa.)	Wheeling, W.Va.	FA-18	17/0
15	Grier, Will	QB	6-1	215	4/3/95	5	West Virginia	Charlotte, N.C.	W(Car)-21	0*
95	Hankins, Johnathan	DT	6-3	320	3/30/92	11	Ohio State	Dearborn Heights, Mich.	T(LV)-22	15/8*
50	Harper, Devin	LB	6-0	240	5/13/98	2	Oklahoma State	Knoxville, Tenn.	D6-22	3/0
89	Hendershot, Peyton		6-4	250	4/23/99	2	Indiana	North Salem, Ind.	FA-22	17/2
28	Hooker, Malik		6-1	215	4/2/96	7	Ohio State	New Castle, Pa.	FA-21	16/6
46	Jefferson, Malik		6-2	235	11/15/96	4	Texas	Mesquite, Texas	FA-22	0*
32	Jones, Ronald		5-11	205	8/3/97	5	Southern California		UFA(KC)-23	6/0*
1	Joseph, Kelvin		5-11	200	11/11/99	3	Kentucky	Baton Rouge, La.	D2-21	16/1
27	Kearse, Jayron		6-4	227	2/11/94	8	Clemson	Fort Myers, Fla.	FA-21	14/14
88	Lamb, CeeDee	WR		197	4/8/99	4	Oklahoma	Richmond, Texas	D1-20	17/17
90	Lawrence, DeMarcus		6-3	255 190	4/28/92	10 7	Boise State	Aiken, S.C.	D2-14	17/17
70	Lewis, Jourdan		5-10 6-4	315	8/31/95	10	Michigan Notro Domo	Detroit, Mich.	D3-17 D1-14	6/4 17/17
84	Martin, Zack McKeon, Sean		6-4 6-5	255	11/20/90 12/28/97	4	Notre Dame Michigan	Indianapolis, Ind. Dudley, Mass.	FA-20	13/0
59	McKinley, Takk		6-2	265	11/2/95	6	UCLA	Oakland, Calif.	FA-23	4/0*
24	Mukuamu, Israel		6-4	215	11/28/99	3	South Carolina	Bossier City, La.	D6b-21	15/3
97	Odighizuwa, Osa		6-2	295	8/13/98	3	UCLA	Dayton, Ohio	D3a-21	17/17
11	Parsons, Micah		6-3	248	5/26/99	3	Penn State	Harrisburg, Pa.	D1-21	17/17
20	Pollard, Tony		6-0	212	4/30/97	5	Memphis	Memphis, Tenn.	D4a-19	16/4
4	Prescott, Dak		6-2	228	7/29/93	8	Mississippi State	Haughton, La.	D4b-16	12/12
36	Redwine, Sheldrick	DB	6-0	195	11/6/96	4	Miami (Fla.)	Miami, Fla.	FA-22	0*
10	Rush, Cooper	QB	6-3	224	11/21/93	6	Central Michigan	Charlotte, Mich.	FA-20	9/5
44	Sieg, Trent	LS	6-3	240	5/19/95	5	Colorado State	Eaton, Colo.	FA-23	17/0*
73	Smith, Tyler	G/T	6-5	320	4/3/01	2	Tulsa	Fort Worth, Texas	D1-22	17/17
77	Smith, Tyron	T	6-5	307	12/12/90	13	Southern California	Moreno Valley, Calif.	D1-11	4/4
78	Steele, Terence	T	6-6	320	6/4/97	4	Texas Tech	Cibolo, Texas	FA-20	13/13
18	Tolbert, Jalen	WR		200	2/27/99	2	South Alabama	Mobile, Ala.	D3-22	8/1
9	Turpin, KaVontae	WR		158	8/2/96	2	TCU	Monroe, La.	FA-22	17/0
55	Vander Esch, Leighton		6-4	255	2/8/96	6	Boise State	Riggins, Idaho	D1-18	14/14
16	Vizcaino, Tristan		6-2	205	7/31/96	2	Washington	Chino Hills, Calif.	FA-23	3/0*
79	Waletzko, Matt		6-8	320	12/15/99	2	North Dakota	Cold Spring, Minn.	D5a-22	3/0
54	Williams, Sam		6-4	270	3/31/99	2	Mississippi	Montgomery, Ala.	D2-22	15/0
6	Wilson, Donovan		6-0	205	2/21/95	5	Texas A&M	Shreveport, La.	D6-19	17/17
25	Wright, Nahshon	CR	6-4	190	9/23/98	3	Oregon State	Hayward, Calif.	D3c-21	7/2





# **DALLAS COWBOYS**

- \* Calloway last active with Miami in '20; Cooks played 13 games with Houston; Edoga played two games with Atlanta; Gilmore played 16 games with Indianapolis; Grier active for five games with Dallas (did not play); Hankins played five games with Las Vegas and five with Dallas; Jefferson last active with Indianapolis in '21; Jones played six games with Kansas City; McKinley played four games with the Los Angeles Rams; Redwine last active with Miami in '21; Sieg played 17 games with Las Vegas; Vizcaino played two games with New England and one with Arizona.
- t- Cowboys traded for Cooks (HOU) and Gilmore (IND).

Players lost through unrestricted free agency (six): WR Noah Brown (HOU, 16 games in '22); LB Luke Gifford (TEN, 16); G Connor McGovern (BUF, 15); LS Jake McQuaide (DET, 4); TE Dalton Schultz (HOU, 15); DT Carlos Watkins (ARI, 12).

Also played with Cowboys in '22—CB Mackensie Alexander (one game); LB Anthony Barr (14); DE Tarell Basham (three); T Aviante Collins (two); RB Ezekiel Elliott (15); DT Trysten Hill (seven); WR T.Y. Hilton (three); K Brett Maher (17); CB Trayvon Mullen (one); RB Qadree Ollison (three); LS Matt Overton (13); T Jason Peters (12); G Dakoda Shepley (four); WR James Washington (two).

FIRST-YEAR	ROSTER
------------	--------

JILK						
Pos.	Ht.	Wt.	Birthdate	College	Hometown	How Acq.
DL	6-6	315	7/27/98	Monterrey Tech	Monterrey, Mexico	IPP-20
WR	6-0	185	4/16/00	Temple	Lancaster, Pa.	FA
T	6-4	325	3/31/99	Oregon	Deming, Wash.	FA
T	6-6	310	12/31/98	Kansas	Barnwell, S.C.	FA
WR	6-2	205	5/7/00	South Carolina	Harrisburg, N.C.	D7
CB	6-2	198	1/2/01	Louisiana Tech	Pflugerville, Texas	FA
S	6-1	210	11/15/98	Purdue	Windsor, Conn.	FA-21
WR	6-1	212	8/22/97	Mississippi	Laurel, Miss.	FA-22
WR	6-2	200	12/26/98	West Florida	Midville, Ga.	FA
TE	6-2	245	3/11/99	Tennessee	Nashville, Tenn.	FA
DL	6-4	263	12/16/99	San Jose State	East Palo Alto, Calif.	D4
TE	6-4	240	2/14/98	Houston	Woodbury, Minn.	FA-22
С	6-4	302	7/2/99	Virginia Tech	Statesville, N.C.	FA-22
WR	6-1	202	4/24/99	Western Illinois	San Antonio, Texas	FA-22
DE	6-3	240	6/26/98	Liberty	Baltimore, Md.	FA
LB	6-4	215	2/5/00	Florida A&M	Buffalo, N.Y.	FA
С	6-3	300	7/7/97	Boston College	Dudley, Mass.	FA-22
FB	6-1	236	2/28/00	North Dakota State	Spencer, Wis.	FA
DB	6-1	192	12/27/98	Brigham Young	San Diego, Calif.	FA
WR	6-0	180	5/3/01	Fresno State	Parlier, Calif.	FA
LB	6-4	220	8/13/00	Texas	Arp, Texas	D3
T	6-5	315	10/2/00	North Carolina	Philadelphia, Pa.	D5
TE	6-6	250	9/28/98	Michigan	Hamden, Conn.	D2
CB	6-2	202	8/7/98	Southern Mississippi	Basehor, Kan.	D6a
DT	6-3	325	6/16/01	Michigan	Grand Rapids, Mich.	D1
TE	6-5	232	9/23/99	Louisiana	Logansport, La.	FA
T	6-8	294	4/21/97	South Carolina State	Moncks Corner, S.C.	FA-22
S	6-1	215	6/24/00	Georgia Tech	Niceville, Fla.	FA-22
RB	5-6	176	11/2/01	Kansas State	Round Rock, Texas	D6b
DE	6-2	260	12/8/99	Mississippi State	Amite, La.	FA
	DL WR T T WR CB S WR TE DL TE C WR DE LB C FB DB WR LB T T T T T T T T S RB	DL 6-6 WR 6-0 T 6-4 T 6-6 WR 6-2 CB 6-2 S 6-1 WR 6-1 WR 6-2 TE 6-2 DL 6-4 TE 6-4 C 6-4 WR 6-1 DE 6-3 LB 6-4 C 6-3 LB 6-4 T 6-5 T 6-6 CB 6-2 DT 6-3 TE 6-6 CB 6-2 DT 6-3 TE 6-5 T 6-8 S 6-1 RB 5-6	DL 6-6 315 WR 6-0 185 T 6-4 325 T 6-6 310 WR 6-2 205 CB 6-2 198 S 6-1 210 WR 6-1 212 WR 6-1 220 TE 6-2 205 TE 6-2 245 DL 6-4 263 TE 6-4 240 C 6-4 302 WR 6-1 202 DE 6-3 240 LB 6-4 215 C 6-3 300 FB 6-1 236 DB 6-1 192 WR 6-0 180 LB 6-4 220 T 6-5 315 TE 6-6 250 CB 6-2 202 DT 6-3 325 TE 6-5 232 T 6-8 294 S 6-1 176	DL 6-6 315 7/27/98 WR 6-0 185 4/16/00 T 6-4 325 3/31/99 T 6-6 310 12/31/98 WR 6-2 205 57/7/00 CB 6-2 198 1/2/01 S 6-1 210 11/15/98 WR 6-1 212 8/22/97 WR 6-1 212 8/22/97 DL 6-4 263 12/16/99 TE 6-2 245 3/11/99 DL 6-4 263 12/16/99 TE 6-4 240 2/14/98 C 6-4 302 7/2/99 WR 6-1 202 4/24/99 DE 6-3 240 6/26/98 LB 6-4 215 2/5/00 C 6-3 300 7/7/97 FB 6-1 236 2/28/00 DB 6-1 192 12/27/98 WR 6-0 180 5/3/01 LB 6-4 220 8/13/00 T 6-5 315 10/2/00 T 6-5 315 10/2/00 T 6-6 250 9/28/98 CB 6-2 202 8/7/98 DT 6-3 325 6/16/01 TE 6-5 232 9/23/99 T 6-8 294 4/21/97 S 6-1 215 6/24/00 RB 5-6 176 11/2/01	DL         6-6         315         7/27/98         Monterrey Tech           WR         6-0         185         4/16/00         Temple           T         6-4         325         3/31/99         Oregon           T         6-6         310         12/31/98         Kansas           WR         6-2         205         5/7/00         South Carolina           CB         6-2         198         1/2/01         Louisiana Tech           S         6-1         210         11/15/98         Purdue           WR         6-1         212         8/22/97         Mississippi           WR         6-1         212         8/22/97         Mississippi           WR         6-2         200         12/26/98         West Florida           TE         6-2         245         3/11/99         Tennessee           DL         6-4         263         12/16/99         San Jose State           TE         6-4         240         2/14/99         Western Illinois           UR         6-1         202         4/24/99         Western Illinois           LB         6-4         215         2/5/00         Florida A&M <td< td=""><td>DL         6-6         315         7/27/98         Monterrey Tech         Monterrey, Mexico           WR         6-0         185         4/16/00         Temple         Lancaster, Pa.           T         6-4         325         3/31/99         Oregon         Deming, Wash.           T         6-6         310         12/31/98         Kansas         Barnwell, S.C.           WR         6-2         205         5/7/00         South Carolina         Harrisburg, N.C.           CB         6-2         198         1/2/01         Louisiana Tech         Pflugerville, Texas           S         6-1         210         11/15/98         Purdue         Windsor, Conn.           WR         6-1         212         8/22/97         Mississispipi         Laurel, Miss.           WR         6-2         200         12/26/98         West Florida         Midville, Ga.           TE         6-2         245         3/11/99         Tennessee         Nashville, Tenn.           DL         6-4         263         12/16/99         San Jose State         East Palo Alto, Calif.           TE         6-4         240         2/14/99         Western Illinois         San Antonio, Texas           D</td></td<>	DL         6-6         315         7/27/98         Monterrey Tech         Monterrey, Mexico           WR         6-0         185         4/16/00         Temple         Lancaster, Pa.           T         6-4         325         3/31/99         Oregon         Deming, Wash.           T         6-6         310         12/31/98         Kansas         Barnwell, S.C.           WR         6-2         205         5/7/00         South Carolina         Harrisburg, N.C.           CB         6-2         198         1/2/01         Louisiana Tech         Pflugerville, Texas           S         6-1         210         11/15/98         Purdue         Windsor, Conn.           WR         6-1         212         8/22/97         Mississispipi         Laurel, Miss.           WR         6-2         200         12/26/98         West Florida         Midville, Ga.           TE         6-2         245         3/11/99         Tennessee         Nashville, Tenn.           DL         6-4         263         12/16/99         San Jose State         East Palo Alto, Calif.           TE         6-4         240         2/14/99         Western Illinois         San Antonio, Texas           D

The term <u>NFL Rookle</u> is defined as a player who is in his first season of professional football and has not been on the roster of another professional football team for any regular-season or postseason games. A <u>Rookle</u> is designated by an "R" on NFL rosters. Players who have been active in another professional football league or players who have NFL experience, including either preseason training camp or being on an Active List or Inactive List, or on Reserve/Injured or Reserve/Physically Unable to Perform for fewer than six regular-season games, are termed <u>NFL First-Year Players</u>. An <u>NFL First-Year Player</u> is designated by a "1" on NFL rosters. Thereafter, a player is credited with an additional year of experience for each season in which he accumulates six games on the Active List or Inactive List, or on Reserve/Injured or Reserve/Physically Unable to Perform.

Log on to www.dallascowboys.com for an up-to-date roster.







#### **National Football Conference North Division**

222 Republic Drive Allen Park, MI 48101 Telephone: (313) 216-4000

Team Colors: Honolulu Blue and Silver

#### **2023 SCHEDULE**

PRESE/	ASON	
Aug. 11	N.Y. Giants	7:00 PM
Aug. 19	Jacksonville	1:00 PM
Aug. 25	at Carolina	8:00 PM
Ü		
REGULA	AR SEASON	
Sept. 7	at Kansas City (Thu).	8:20 PM
Sept. 17	Seattle	1:00 PM
Sept. 24		
Sept. 28		
Oct. 8	Carolina	
Oct. 15	at Tampa Bay	
Oct. 22	at Baltimore	
Oct. 30	Las Vegas (Mon)	8:15 PM
	BYE	
Nov. 12	at L.A. Chargers	
Nov. 19	Chicago	
Nov. 23	Green Bay (Thanksgiving	
Dec. 3	at New Orleans	
Dec. 10	at Chicago	
TBD	Denver	
Dec. 24	at Minnesota	
Dec. 30	at Dallas (Sat)	
TBD	Minnesota	
	s ET; During the Flex S	
	ows, the games initially	
	ınday Night Football, N Football, and Thursda	
	ruowan, and rriursua all are tentatively sche	
	ct to change.	uaica ana
Subjet	or to change.	

Stadium: Ford Field 2000 Brush Street Detroit, MI 48226 Opened: 2002 Capacity: 64,500

Playing Surface: FieldTurf

Training Camp:

222 Republic Drive Allen Park, MI 48101

#### **CLUB OFFICIALS**

Principal Owner and Chair: Sheila Ford Hamp Owners/Vice Chairs:

> Martha Ford Morse, William Clay Ford Jr., Elizabeth Ford Kontulis

Owner/Chair Emeritus:

Martha Firestone Ford President and CEO: Rod Wood

Executive Vice President and

General Manager: Brad Holmes Chief Operating Officer: Mike Disner Chief Financial and Administrative Officer:

Allison Maki

Chief Legal Officer: Jay Colvin Chief Communications and Brand Officer:

Brian Facchini Chief People and Diversity Officer:

Lindsay Verstegen

Special Assistant to President/CEO and Chairperson: Chris Spielman Senior Vice President, Revenue: Kelly Kozole

Senior Vice President, Marketing and Brand: Emily Griffin

Senior Vice President, Facilities: Todd Argust Senior Vice President, Strategy and Analytics: Ashton Mullinix

Senior Vice President and General Counsel: Maggy Carlyle

Senior Vice President of Finance: Flliott Kessler

Vice President, Business Development & Premium Partnerships: Todd Lambert Vice President of Information Technology: Steve Lancaster

Vice President of Detroit Lions Foundation and Community Relations: Roxanne Caine Vice President of Corporate Partnerships:

Mace Aluia Assistant General Manager: Ray Agnew Jr. Senior Director of Player Personnel:

Lance Newmark Senior Personnel Executive: John Dorsey Director of Pro Scouting: Rob Lohman Director of Scouting Advancement: Mike Martin

Senior Advisor, Player Personnel Operations/ Strategic Initiatives: Don Corzine Player Personnel: Brian Hudspeth, Joe Kelleher, Mark Olson, Dave Uyrus, Cary

Conklin, Patrick Mularkey, Steve Neal, Scott Sika, Eloy Ledesma, Jordan Martin, Justin Licker, Dakota Duncan, Ademi Smith, Elizabeth Laux, Michael Pelfrey, Blake Ask, Joe Harvey, Austin

Senior Director, Football Administration: Brandon Sosna

Director of Football Compliance/Lead Football Counsel: Jon Dykema Director of Football Communications: Eamonn Reynolds

Director of Content Production: Devon Doxey

Director of Player Health and Performance: Brett Fischer

Head Athletic Trainer: Mike Sundeen Equipment Manager: Tim O'Neill Director of Video Operations: Erik Kunttu

#### COACHING HISTORY

Portsmouth Spartans 1930-33 (586-715-34)

Records incl	ude postseason games	
1930	Hal (Tubby) Griffen	5-6-3
1931-36	George (Potsy) Clark	49-20-6
1937-38	Earl (Dutch) Clark	14-8-0
1939	Elmer (Gus) Henderson	6-5-0
1940	George (Potsy) Clark	5-5-1
1941-42	Bill Edwards*	4-9-1
1942	John Karcis	0-8-0
1943-47	Charles (Gus) Dorais	20-31-2
1948-50	Alvin (Bo) McMillin	12-24-0
1951-56	Raymond (Buddy) Parker	50-24-2
1957-64	George Wilson	55-45-6
1965-66	Harry Gilmer	
1967-72	Joe Schmidt	43-35-7
1973	Don McCafferty	
1974-76	Rick Forzano**	15-17-0
1976-77	Tommy Hudspeth	11-13-0
1978-84	Monte Clark	
1985-88	Darryl Rogers***	18-40-0
1988-96	Wayne Fontes	67-71-0
1997-2000	Bobby Ross****	27-32-0
2000	Gary Moeller	4-3-0
2001-02	Marty Mornhinweg	
2003-05	Steve Mariucci#	15-28-0
2005	Dick Jauron	1-4-0
2006-08	Rod Marinelli	10-38-0
2009-13	Jim Schwartz	
2014-17	Jim Caldwell	36-30-0
2018-20	Matt Patricia##	
2020	Darrell Bevell	
2021-	Dan Campbell	12-21-1

\* Released after three games in 1942 \*\* Resigned after four games in 1976

\*\*\* Released after 11 games in 1988 \*\*\*\* Resigned after nine games in 2000

# Released after 11 games in 2005

## Released after 11 games in 2020

#### PAID ATTENDANCE, 2022

Home 565,796 Away 563,020 Total 1,128,816 Single-game home record, 80,444 (12/20/81)

Single-season home record, 644,904 (1980)

# **2023 DRAFT CHOICES**

DΑ	Name	Pos	College
1	Jahmyr Gibbs	RB	Alabama
1	Jack Campbell	LB	lowa
2	Sam LaPorta	TE	lowa
2	Brian Branch	DB	Alabama
3	Hendon Hooker	QB	Tennessee
3	Brodric Martin	DT	Western Kentucky
5	Colby Sorsdal	G	William & Mary
7	Antoine Green	WR	North Carolina





# **2022 TEAM RECORD**

REGULA	R SEASON (9-8)	
Date	Opponent	Result
Sept. 11	PHILADELPHIA	L 35-38
Sept. 18	WASHINGTON	W 36-27
Sept. 25	at Minnesota	L 24-28
Oct. 2	SEATTLE	L 45-48
Oct. 9	at New England	L 0-29
Oct. 23	at Dallas	L 6-24
Oct. 30	MIAMI	L 27-31
Nov. 6	GREEN BAY	W 15-9
Nov. 13	at Chicago	W 31-30
Nov. 20	at N.Y. Giants	W 31-18
Nov. 24	BUFFALO	L 25-28
Dec. 4	JACKSONVILLE	W 40-14
Dec. 11	MINNESOTA	W 34-23
Dec. 18	at N.Y. Jets	W 20-17
Dec. 24	at Carolina	L 23-37
Jan. 1	CHICAGO	W 41-10
Jan. 8	at Green Bay	W 20-16

#### SCORE BY PERIODS

 Team
 107
 124
 83
 139
 0
 453

 Opponents
 73
 124
 124
 106
 0
 427

# 2022 TEAM STATISTICS

LULL ILAW SIAI	131103	
	Team	Орр.
Total First Downs	376	377
Rushing	114	135
Passing	228	209
Penalty	34	33
3rd Down: Made/Att	86/211	92/204
3rd Down Pct.	40.8	45.1
4th Down: Made/Att	20/37	15/27
4th Down Pct.	54.1	55.6
Possession Avg.	29:55	30:05
Total Net Yards	6460	6670
Avg. Per Game	380.0	392.4
Total Plays	1092	1076
Avg. Per Play	5.9	6.2
Net Yards Rushing	2179	2491
Avg. Per Game	128.2	146.5
Total Rushes	480	477
Net Yards Passing	4281	4179
Avg. Per Game	251.8	245.8
Sacked/Yards Lost	24/163	39/267
Gross Yards	4444	4446
Att./Completions	588/383	560/353
Completion Pct.	65.1	63.0
Had Intercepted	7	12
Punts/Average	52/48.6	55/46.2
Net Punting Avg.	52/41.4	55/38.8
Penalties/Yards	90/773	103/818
Fumbles/Ball Lost	16/8	19/10
Touchdowns	54	51
Rushing	23	22
Passing	29	26
Returns	2	3

#### **2022 INDIVIDUAL STATISTICS**

2022 1140	EUZZ INDIVIDUAL STATISTIOS											
PASSING	Att	Cmp	Yds	Cmp%	Yds/Att	TD	TD%	Int	Int%	LG	Sk/Lost	Rtng
Goff	587	382	4438	65.1	7.56	29	4.9	7	1.2	81	23/156	99.3
Fox	1	1	6	100.0	6.00	0	0.0	0	0.0	6	0/0	91.7
Sudfeld	0	0	0			0		0			1/7	
Team	588	383	4444	65.1	7.56	29	4.9	7	1.2	81	24/163	99.3
Opponents	560	353	4446	63.0	7.94	26	4.6	12	2.1	54	39/267	94.2

	TD	TD	TD	TD				
SCORING	Tot	Rul	Rec	Rt	PAT	FG:	Saf	Pts
Badgley	0	0	0	0	33/33	20/24	0	93
Jama.William	s17	17	0	0			0	104
Swift	8	5	3	0			0	50
St. Brown	6	0	6	0			0	36
Wright	4	0	4	0			0	24
S.Zylstra	4	0	4	0			0	24
Seibert	0	0	0	0	12/12	3/5	0	21
Hockenson	3	0	3	0			0	20
Chark	3	0	3	0			0	18
J.Reynolds	3	0	3	0			0	18
Ju.Jackson	2	1	1	0			0	12
Mitchell	1	0	1	0			0	6
Okudah	1	0	0	1			0	6
Raymond	1	0	0	1			0	6
Jame.William	s 1	0	1	0			0	6
Eberle	0	0	0	0	2/4	1/1	0	5
Goff	0	0	0	0			0	2
Team	54	23	29	2	47/49	24/30	1	453
Opponents	51	22	26	3	40/45	25/30	1	427
2-Pt Conv:	Goff	Но	cker	150	n, Swi	ft,		

2-Pt Conv: Goff, Hockenson, Swift,	
Jama. Williams. Team 4-5. Opponents 2-6	5.

RUSHING	No.	Yds	Avg	LG	TD
Jama.Williams	262	1066	4.1	58	17
Swift	99	542	5.5	50	5
Ju.Jackson	42	170	4.0	27	1
C.Reynolds	23	102	4.4	21	0
St. Brown	9	95	10.6	58	0
Goff	29	73	2.5	14	0
Moore	2	55	27.5	42	0
Jame.Williams	1	40	40.0	40	0
Raymond	7	36	5.1	12	0
Cabinda	1	4	4.0	4	0
Sudfeld	5	-4	8	0	0
Team	480	2179	4.5	58	23
Opponents	477	2491	5.2	67t	22

RECEIVING	No.	Yds	Avg	LG	TD
St. Brown	106	1161	11.0	49	6
Swift	48	389	8.1	25	3
Raymond	47	616	13.1	56	0
J.Reynolds	38	479	12.6	31	3
Chark	30	502	16.7	51	3
Hockenson	26	395	15.2	81	3
Wright	18	216	12.0	51t	4
Ju.Jackson	12	101	8.4	15	1
Jama.Williams	12	73	6.1	17	0
Mitchell	11	113	10.3	22	1
S.Zylstra	11	60	5.5	14	4
C.Reynolds	9	116	12.9	36	0
Kennedy	8	141	17.6	44	0
Cephus	2	15	7.5	9	0
Jame.Williams	1	41	41.0	41t	1
Sewell	1	9	9.0	9	0
Alexander	1	7	7.0	7	0
Cabinda	1	5	5.0	5	0
Goff	1	5	5.0	5	0
Team	383	4444		81	29
Opponents	353	4446	12.6	54	26

INTERCEPTIONS Joseph Hutchinson Jacobs Okudah Anzalone Elliott W.Harris	4 3 1 1 1 1 1	Yds 70 25 38 20 4 0	Avg 17.5 8.3 38.0 20.0 4.0 0.0	LG 38 20 38 20t 4 0	TD 0 0 0 1 0 0 0 0 0 0 1
Team	12	157	13.1	38	1
Opponents	7	99	14.1	40t	2

PUNTING	No.	Yds	Avg	Net	ТВ	In20	LG	В
Fox	52	2525	48.6	41.4	3	14	66	0
Team	52	2525	48.6	41.4	3	14	66	0
Opponents	55	2540	46.2	38.8	7	17	64	0

PUNT						
RETURNS	Ret	FC	Yds	Avg	LG	
Raymond	20	20	264	13.2	47t	

KETURINS	Ret	FC	Yas	Avg	LG	Iυ
Raymond	20	20	264	13.2	47t	1
Team	20	20	264	13.2	47t	1
Opponents	30	9	313	10.4	52	0

KICKOFF					
RETURNS	No.	Yds	Avg	LG	TD
Ju.Jackson	23	613	26.7	42	0
Alexander	6	146	24.3	47	0
Raymond	2	65	32.5	52	0
S.Zylstra	2	46	23.0	26	0
B.Zylstra	1	19	19.0	19	0
Team	34	889	26.1	52	0
Opponents	34	746	21.9	63	0

FIELD					
GOALS	1-19	20-29	30-39	40-49	50+
Badgley	0/0	4/5	6/6	8/10	2/3
Seibert	0/0	0/0	1/1	2/3	0/1
Eberle	0/0	0/0	0/0	1/1	0/0
Team	0/0	4/5	7/7	11/14	2/4
Opponents	0/0	7/7	8/9	9/9	1/5

SACKS	No.
Hutchinson	.9.5
Houston	.8.0
Cominsky	.4.0
J.Okwara	.2.0
R.Okwara	.2.0
Paschal	.2.0
Anzalone	.1.5
Jones	.1.5
Barnes	.1.0
Buggs	.1.0
C.Harris	.1.0
J.Hughes	.1.0
Jacobs	.1.0
McNeill	.1.0
Rodriguez	.1.0
Walker	.1.0
Melifonwu	.0.5
Team	39.0
Opponents	24.0





#### 2023 COACHING STAFF

Dan Campbell, Head Coach

Pro Career: Named the Lions' 28th head coach on Jan. 21, 2021. Campbell enters his third season with the Lions after leading Detroit to its first winning season since 2017 last year. Campbell brings 22 years of NFL experience, including 11 years as a coach and 11 as a player. He previously served as the assistant head coach/tight ends coach for the New Orleans Saints, a position he held since 2016. During the span of his five-year coaching tenure with New Orleans, the club captured four NFC South titles, ranked first in the NFL in points scored (2,361), touchdowns (277) and net yardage (31,147), and posted the third-most wins (56) in the league.

Background: In 2015, Campbell became the Miami Dolphins' interim head coach, taking over a 1-3 team and guiding the club to a 5-7 finish. Under Campbell, Miami improved eight spots in the NFL's rushing rankings and saw five players selected to the Pro Bowl in 2015. Campbell initially joined the Dolphins in 2010 as a coaching intern before overseeing the tight ends for five seasons (2011-15). Personal: Born April 13, 1976, in Clifton, Texas. He and his wife, Holly, have a son, Cody, and a daughter, Piper. He earned a bachelor's degree in agricultural development from Texas A&M.

#### ASSISTANT COACHES

J.T. Barrett, assistant quarterbacks; born Jan. 23, 1995; Wichita Falls, Texas. Quarterback Ohio State 2013-17. Pro quarterback New Orleans Saints 2018-19, Seattle Seahawks 2019, Pittsburgh Steelers 2019-20, Edmonton Elks (CFL) 2022. No college coaching experience. Pro coach: Joined Lions in 2022.

Wayne Blair, defensive quality control; born Aug. 12, 1975. Linebacker Tulane 1994-99. Pro linebacker Calgary Stampeders (CFL) 1999, Montreal Alouettes (CFL) 1999, Toronto Argonauts (CFL) 2000. College coach: New Haven 2002-04. High school coach: Saint Thomas Aquinas 1999-2002 and 2004-07, Blanche Ely 2007-08, University School of NSU 2008-11 and 2014-17, Boyd H. Anderson 2011-14, Island Coast 2014. Pro coach: Joined Lions in 2022.

Dre Bly, cornerbacks; born May 22, 1977; Chesapeake, Va. Cornerback North Carolina 1996-98. Pro cornerback St. Louis Rams 1999-2002, Detroit Lions 2003-06 and 2010, Denver Broncos 2007-08, San Francisco 49ers 2009. College coach: North Carolina 2019-22. Pro coach: Joined Lions in 2023.

Mark Brunell, quarterbacks; born Sept. 17, 1970; Los Angeles, Calif. Quarterback Washington 1989-92. Pro quarterback Green Bay Packers 1994, Jacksonville Jaguars 1995-2003, Washington Redskins 2004-06, New Orleans Saints 2008-09, New York Jets 2010-11. No college coaching experience. High school coach: Providence (Jacksonville, Fla.) 2012, Episcopal (Jacksonville, Fla.) 2013-20. Pro coach: Joined Lions in 2021.

David Corrao, defensive assistant/outside linebackers; born June 11, 1974; Mission Viejo, Calif. Linebacker San Diego 1992. No pro playing experience. College coach: Syracuse 2000-03, Northeastern 2004, Mississippi 2005-07, Northern Michigan 2016. Pro coach: Miami Dolphins 2008-15. Joined Lions in 2018.

Cameron Davis, assistant defensive line; born July 23, 1992. No college or pro playing experience. College coach: Diablo Valley CC 2013-14, La Verne 2015, Texas A&M 2016, Rice 2017-18, Kentucky 2019, Lamar 2020-21. Pro coach: Joined Lions in 2022

Brian Duker, defensive backs; born July 15, 1989; Baltimore, Md. Attended Towson. No college or pro playing experience. College coach: Towson 2007-10, Bryant 2011-12, Missouri 2013-14. Pro coach: Cleveland Browns 2015, San Francisco 49ers 2016, Baltimore Ravens 2018-20. Joined Lions in 2021

Tanner Engstrand, passing game coordinator; born June 18, 1982; San Diego, Calif. Quarterback Grossmont 2000-02 and San Diego State 2003-04. No pro playing experience. College coach: San Diego 2011-18, Michigan 2018-19. Pro coach: D.C. Defenders (XFL) 2019. Joined Lions in 2020.

Dave Fipp, special teams coordinator; born Aug. 8, 1974; Albuquerque, N.M. Defensive back Arizona 1994-97. No pro playing experience. College coach: Holy Cross 1998-99, Arizona 2000, Cal Poly 2001, Nevada 2004, San Jose State 2005-07. Pro coach: San Francisco 49ers 2008-10, Miami Dolphins 2011-12, Philadelphia Eagles 2013-20. Joined Lions in 2021.

John Fox, senior defensive assistant; born Feb. 8, 1955; Virginia Beach, Va. Defensive back Southwestern College 1974-75, San Diego State 1975-76. Pro defensive back Tampa Bay Buccaneers 1978. College coach: San Diego State 1978, U.S. International 1979, Boise State 1980, Long Beach State 1981, Utah 1982, Kansas 1983, Iowa State 1984, Pittsburgh 1986-88. Pro coach: Los Angeles Express (USFL) 1985, Pittsburgh Steelers 1984-91, San Diego Chargers 1992-93, Los Angles/Oakland Raiders 1994-95, St. Louis Rams 1996, New York Giants 1997-2001, Carolina Panthers (head coach) 2002-10, Denver Broncos (head coach) 2011-14, Chicago Bears (head coach) 2015-17, Indianapolis Colts 2022. Joined Lions in 2023

Hank Fraley, offensive line; born Sept. 21, 1977; Gaithersburg, Md. Offensive lineman Robert Morris 1997-99. Pro offensive lineman Philadelphia Eagles 2001-05, Cleveland Browns 2006-09, St. Louis Rams 2010. College coach: San Diego 2012, San Jose State 2013, UCLA 2017. Pro coach: Minnesota Vikings 2014-16. Joined Lions in 2018. Aaron Glenn, defensive coordinator; born July 16, 1972; Humble, Texas. Defensive back Texas A&M 1992-93. Pro defensive back New York Jets 1994-2001, Houston Texans 2002-04, Dallas Cowboys 2005-06, Jacksonville Jaguars 2007, New Orleans Saints 2008. Pro coach: Cleveland Browns 2014-15, New Orleans Saints 2016-20. Joined Lions in 2021

Shaun Dion Hamilton, assistant linebackers; born Sept. 11, 1995, Montgomery, Ala. Linebacker Alabama 2014-17. Pro linebacker Washington Redskins/Football Club 2018-20, Detroit Lions 2021. No college coaching experience. Pro coach: Joined Lions in 2022.

Steve Heiden, tight ends; born Sept. 21, 1976; Rushford, Minn. Tight end South Dakota State 1995-98. Pro tight end San Diego Chargers 1999-2001, Cleveland Browns 2002-09. No college coaching experience. Pro caach: Arizona Cardinals 2013-22. Joined Lions in 2023.

Jim Hostler, senior offensive assistant; born May 5, 1966; Pittsburgh, Pa. Cornerback Indiana (Pa.) 1986-89. No pro playing experience. College coach: Indiana (Pa.) 1990-92 and 1994-99, Juniata College 1993. Pro coach: Kansas City Chiefs 2000, New Orleans Saints 2001-02, New York Jets 2003-04, San Francisco 49ers 2005-07, Baltimore Ravens 2008-13, Buffalo Bills 2014, Indianapolis Colts 2015-17, Green Bay Packers 2018, Carolina Panthers 2019, Washington Football Club/Commanders 2020-22. Joined Lions in 2023.

Ben Johnson, offensive coordinator; born May 11, 1986; Charleston, S.C. Ouarterback North Carolina 2004-06. No pro playing experience. College coach: Boston College 2009-11. Pro coach: Miami Dolohins 2012-18. Joined Lions in 2019.

Jett Modkins, assistant special teams; born April 23, 1995; Fort Worth, Texas. Defensive back Glendale (Ariz.) CC, Mesa (Ariz.) CC. No pro playing experience. College coach: Akron 2019. Pro coach: Denver Broncos 2020. Joined Lions in 2021.

Scottie Montgomery, assistant head coach/running backs; born May 26, 1978; Shelby, N.C. Running back Duke 1996-99. Pro running back Carolina Panthers 2000, Denver Broncos 2000-02, Oakland Raiders 2003, Georgia Force (AFL) 2005. College coach: Duke 2006-09 and 2013-15, East Carolina 2016-18, Maryland 2019-20. Pro coach: Pittsburgh Steelers 2010-12, Indianapolis Colts 2021-22. Joined Lions in 2023.

Steve Oliver, assistant offensive line; born Sept. 29, 1992; Billings, Mont. Offensive lineman San Diego 2011-15. No pro playing experience. College coach: Idaho 2016-17 and 2019, Montana State-Northern 2018. Pro coach: Joined Lions in 2021.





Antwaan Randle El, wide receivers; born Aug. 17, 1979: Riverdale, III. Quarterback Indiana 1998-2001. Pro wide receiver Pittsburgh Steelers 2002-05 and 2010, Washington Redskins 2006-09. No college coaching experience. Pro coach: Tampa Bay Buccaneers 2019-20. Joined Lions in 2021.

Seth Ryan, assistant wide receivers; born March 26, 1994; Phoenix, Ariz. Wide receiver Clemson 2013-17. No pro playing experience. No college coaching experience. Pro coach: Los Angeles Chargers 2017-20. Joined Lions in 2021.

John Scott Jr., defensive line; born Dec. 15, 1975; Omaha, Neb. Defensive end Western Carolina 1995-98. Pro defensive end Greensboro Prowlers (AFL) 2000-01. Montreal Alouettes (CFL) 2003. High school coach: Lexington West Davidson. College coach: Louisiana-Lafayette 2002-04, Norfolk State 2005, Western Carolina 2006-08, Missouri State 2009, Georgia Southern 2010-12, Texas Tech 2013-14. Arkansas 2017-18. South Carolina 2019, Penn State 2020-22. Pro coach: New York Jets 2015-16. Joined Lions in 2023.

Kelvin Sheppard, linebackers; born Jan. 2, 1988; Stone Mountain, Ga. Linebacker LSU 2007-10, Pro linebacker Buffalo Bills 2011-12, Indianapolis Colts 2013, Miami Dolphins 2014-15, New York Giants 2016-17, Detroit Lions 2018. College coach: LSU 2020. Pro coach: Joined Lions in 2021.

Dre Thompson, WCF Minority Coaching Assistant/ defensive quality control. Born Nov. 16, 1989; Alief, Texas. Defensive back Texas A&M 2009-11, Memphis 2012. No pro playing experience. College coach: Missouri 2015, Texas A&M 2016-18, Campbell 2019-20, Buffalo 2021. Pro coach: Denver Broncos 2022. Joined Lions in 2023.

Mike Clark, director of sports performance; born Aug. 22, 1954. Center Ottawa (Kan.) 1974-77. No pro playing experience. College coach: Wyoming 1981-82, Kansas 1982-83, Oregon 1983-88, Southern California 1988-90, Texas A&M 1990-2004, Trinity (San Antonio, Texas) 2018-20. Pro coach: Seattle Seahawks 2004-10. Kansas City Chiefs 2010-13, Chicago Bears 2013-14, Washington Redskins 2014-16. Joined Lions in

Jill Costanza, director of sports science; born June 25. 1980: Gouverneur, N.Y. Attended Houston, No. college or pro playing experience. College coach: Houston 2013, Miami (Fla.) 2013-14, Texas 2015-16. Pro coach: Joined Lions in 2021.

Josh Schuler, head strength and conditioning; born Oct. 5, 1983; Muscatine, Iowa. Attended Iowa State. No college or pro playing experience. College coach: Colorado 2007 and 2010-12, Auburn 2008-10, Navy 2012-15. Pro coach: Joined Lions in 2016.

Corey Smith, assistant strength and conditioning. Attended Illinois State. No college or pro playing experience. College coach: Iowa 2012, Illinois State 2012-13, Memphis 2013-15; 2020, Missouri 2016-20, Texas 2020-21, Texas Tech 2021, Abilene Christian 2022-23. Pro coach: Joined Lions in 2023.

#### RECORD HOLDERS

INDIVIDUAL RECORD Rushing (Yds.) Passing (Yds.) Passing (TDs) Receiving (No.) Receiving (Yds.) Interceptions Punting (Avg.) Punt Return (Avg.) Kickoff Return (Avg.) Field Goals Touchdowns (Tot.) Points *Sacks	Barry Sanders, 1989-98
INDIVIDUAL RECORD	S—SINGLE SEASON
Rushing (Yds.)	Barry Sanders, 1997
Passing (Yds.) Passing (TDs)	Matthew Stafford, 2011
Receiving (No.)	Herman Moore, 1995
Receiving (Yds.)	Calvin Johnson, 2012
Interceptions	Don Doll, 1950
	Jack Christiansen, 1953
Punting (Avg.)	Jack Fox, 2021
Punt Return (Avg.)	Jack Christiansen, 1952
Kickoff Return (Avg.)	Tom Watkins, 1965
Field Goals	Jason Hanson, 1993
Touchdowns (Tot.)	Barry Sanders, 1991
Delete	Jamaal Williams, 2022
Points *Sacks	Jason Hanson, 2012
Sauks	NUDGIT FUICIEI, 1999

# INDIVIDUAL RECORDS—SINGLE GAME

INDIVIDUAL RECORDS—SINGLE GAME						
Rushing (Yds.)	Barry Sanders, 11-13-94					
Passing (Yds.)	Matthew Stafford, 1-1-12 520					
Passing (TDs)	Gary Danielson, 12-9-78 5					
	Matthew Stafford, 11-22-09,					
	11-20-11, 1-1-12, 11-26-15 5					
Receiving (No.)	Herman Moore, 12-4-95					
	Calvin Johnson, 10-27-13					
Receiving (Yds.)	Calvin Johnson, 10-27-13					
Interceptions	Don Doll, 10-23-49					
Field Goals	Garo Yepremian, 11-13-66 6					
	Jason Hanson, 10-17-99 6					
Touchdowns (Tot.)	Dutch Clark, 10-22-34					
	Cloyce Box, 12-3-50 4					
	Barry Sanders, 11-24-91					
	Marvin Jones Jr., 10-20-19 4					
Points	Dutch Clark, 10-22-3424					
	Cloyce Box, 12-3-5024					
	Barry Sanders, 11-24-91					
	Marvin Jones Jr., 10-20-19					
*Sacks	Bill Gay, 9-4-83					

\*Sacks became an official statistic in 1982 \*\*NFI record





						NFL			′22	Games/
No.	Name	Pos.	Ht.	Wt.	Birthdate		College	Hometown	How Acq.	Starts
34	Anzalone, Alex	LB	6-3	237	09-22-94	7	Florida	Wyomissing, Pa.	UFA(NO)-21	17/17
74	Awosika, Kayode	G	6-3	312	10-27-98	3	Buffalo	Maple Grove, Minn.	FA-22	10/2
17	Badgley, Michael	K	5-10	183	07-28-95	6	Miami (Fla.)	Summit, N.J.	FA-22	12/0
55	Barnes, Derrick	LB	6-0	238	05-29-99	3	Purdue	Covington, Ky.	D4b-21	15/4
29	Bell, Greg	RB	6-0	200	06-16-98	2	San Diego State	Chula Vista, Calif.	FA-22	0/0
19	Benson, Trinity	WR	6-0	187	01-16-97	2	East Central	Lewisville, Texas	T(Den)-21	1/0
35	Breeze, Brady	S	6-0	200	10-09-97	2	Oregon	Lake Oswego, Ore.	W(Ten)-21	2/0
96	Buggs, Isaiah	DL	6-3	295	08-24-96	5	Alabama	Ruston, La.	FA-22	17/13
45	Cabinda, Jason	FB	6-1	238	03-17-96	6	Penn State	Flemington, N.J.	FA-19	8/2
79	Cominsky, John	DL	6-5	285	11-22-95	5	Charleston (W.Va.)	Barberton, Ohio	W(Atl)-22	14/9
52	Covington, Christian	DL	6-2	300	10-16-93	9	Rice	Vancouver, B.C., Canada	FA-23	4/0
47	Daly, Scott	LS	6-1	245	02-07-94	3	Notre Dame	Downers Grove, III.	FA-21	17/0
68	Decker, Taylor	T	6-7	320	08-23-93	8	Ohio State	Vandalia, Ohio	D1-16	17/17
30	Dorsey, Khalil	CB	5-8	191	03-31-98	2	Northern Arizona	Ontario, Calif.	FA-22	0
3	Fox, Jack	Р	6-2	215	09-01-96	4	Rice	St. Louis, Mo.	FA-19	17/0
2	Gardner-Johnson, C.J.	DB	5-11	210	12-20-97	5	Florida	Cocoa, Fla.	UFA(Phi)-23	12/12
60	Glasgow, Graham	OL	6-6	310	08-19-92	8	Michigan	Aurora, III.	UFA(Den)-23	17/13
16	Goff, Jared	QB	6-4	217	10-14-94	8	California	Novato, Calif.	T(LAR)-21	17/17
53	Harris, Charles	DL	6-3	250	03-06-95	7	Missouri	Kansas City, Mo.	UFA(Atl)-21	6/4
25	Harris, Will	CB	6-1	206	12-19-95	5	Boston College	Suwanee, Ga.	D3-19	15/10
41	Houston, James	LB	6-1	241	11-16-98	2	Jackson State	Fort Lauderdale, Fla.	D6b-22	7/1
97	Hutchinson, Aidan	DL	6-7	264	08-09-00	2	Michigan	Plymouth, Mich.	D1a-22	17/17
70	Ifedi, Germain	T	6-5	338	06-02-94	8	Texas A&M	Houston, Texas	FA-23	17/0
73	Jackson, Jonah	G	6-4	311	02-05-97	4	Ohio State	Media, Pa.	D3b-20	13/13
39	Jacobs, Jerry	CB	5-11	203	09-26-97	3	Arkansas	Atlanta, Ga.	FA-21	12/8
28	Jefferson, Jermar	RB	5-10	212	04-15-00	2	Oregon State	Los Angeles, Calif.	D7-21	0
94	Jones, Benito	DL	6-1	318	11-27-97	3	Mississippi	Waynesboro, Miss.	W(Mia)-22	17/1
0	Jones Jr., Marvin	WR	6-2	199	03-12-90	11	California	Fontana, Calif.	UFA(Jac)-23	16/10
31	Joseph, Kerby	S	6-1	203	11-14-00	2	Illinois	Orlando, Fla.	D3-22	17/14
85	Kennedy, Tom	WR	5-10	195	07-29-96	3	Bryant	Farmingdale, N.Y.	FA-19	7/1
27	Lucas, Chase	CB	5-11	184	03-04-97	2	Arizona State	Chandler, Ariz.	D7-22	6/0
54	McNeill, Alim	DL	6-2	325	05-11-00	3	North Carolina State	Raleigh, N.C.	D3a-21	17/17
50	McQuaide, Jake	LS	6-2	235	07-07-87	13	Ohio State	Cincinnati, Ohio	UFA(Dal)-23	4/0
6	Melifonwu, Ifeatu	S	6-3	210	05-02-99	3	Syracuse	South Grafton, Mass.	D3b-21	10/1
82	Mitchell, James	TE	6-4	249	08-11-99	2	Virginia Tech	Big Stone Gap, Va.	D5-22	14/0
5	Montgomery, David	RB	5-11	224	06-07-97	5	Iowa State	Cincinnati, Ohio	UFA(Chi)-23	16/16
4	Moseley, Emmanuel	CB	5-11	190	03-25-96	5	Tennessee	Greensboro, N.C.	UFA(SF)-23	5/5*
67	Nelson, Matt	Т	6-7	318	12-19-95	4	Iowa	Cedar Rapids, Iowa	FA-19	11/0
99	Okwara, Julian	LB	6-4	239	12-27-97	4	Notre Dame	Charlotte, N.C.	D3a-20	10/2
95	Okwara, Romeo	DL	6-4	255	06-17-95	8	Notre Dame	Charlotte, N.C.	W(NYG)-18	5/0
91	Onwuzurike, Levi	DL	6-3	295	03-03-98	3	Washington	Allen, Texas	D2-21	0
93	Paschal, Josh	DL	6-3	274	12-17-99	2	Kentucky	Prince George's County, Md.	D2-22	10/4
	Patterson, Riley	K	6-0	190	9-7-99	3	Memphis	Edwardsville, III.	T(Jac)-23	17/0
56	Pierschbacher, Ross	G	6-4	315	06-05-95	4	Alabama	Cedar Falls, Iowa	FA-22	3/0
57	Pittman, Anthony	LB	6-3	242	11-24-96	3	Wayne State	Birmingham, Mich.	FA-19	17/1
77	Ragnow, Frank	С	6-5	309	05-17-96	6	Arkansas	Victoria, Minn.	D1-18	16/16
11	Raymond, Kalif	WR	5-8	180	08-08-94	7	Holy Cross	Lawrenceville, Ga.	FA-21	17/6
42	Reeves-Maybin, Jalen	LB	6-1	230	01-31-95	7	Tennessee	Clarksville, Tenn.	FA-23	17/0
13	Reynolds, Craig	RB	5-11	216	06-15-96	4	Kutztown	Willow Grove, Pa.	FA-21	9/0
8	Reynolds, Josh	WR	6-3	194	02-16-95	7	Texas A&M	San Antonio, Texas	W(Ten)-21	14/11
44	Rodriguez, Malcolm	LB	5-11	230	03-29-99	2	Oklahoma State	Wagoner, Okla.	D6a-22	16/15
23	Smith, Saivion	DB	6-1	200	11-5-97	2	Alabama	Tampa, Fla.	W(SF)-21	1/1
58	Sewell, Penei	T	6-5	335	10-09-00	3	Oregon	Malaeimi, American Samoa	D1-21	17/17
14	St. Brown, Amon-Ra	WR	6-0	202	10-24-99	3	Southern California	Anaheim Hills, Calif.	D4a-21	16/16
71	Stenberg, Logan	G	6-6	312	03-18-97	4	Kentucky	Madison, Ala.	D4a-21	16/4
10	Sudfeld, Nate	QB	6-6	227	10-07-93	6	Indiana	Modesto, Calif.	FA-22	2/0
1	Sutton, Cam	СВ	o-o 5-11	188	02-27-95	7	Tennessee	Jonesboro, Ga.	UFA(Pit)-23	16/15
1 72							TCU			16/15
	Vaitai, Halapoulivaati Walker, Tracy	G	6-6	328	06-16-93	8		Haltom, Texas	UFA(Phi)-20	
21	. ,	S	6-1	206	02-01-95	6	Louisiana-Lafayette	Brunswick, Ga.	D3-18	3/3
9	Williams, Jameson	WR	6-1	180	03-26-01	2	Alabama	St. Louis, Mo.	D1b-22	6/0
24	Williams, Jarren	CB	5-11	190	07-18-97	2	Albany	Lewis Center, Ohio	FA-22	17/10
89	Wright, Brock Zylstra, Shane	TE TE	6-5 6-4	255 239	11-27-98 11-16-96	3	Notre Dame Minnesota State	Cypress, Texas Spicer, Minn.	FA-21 FA-21	17/10 13/2
84										







- \* Bell missed '22 season because of injury; Covington played four games with the Los Angeles Chargers; Dorsey last active with Baltimore in '20; Gardner-Johnson played 12 games with Philadelphia; Glasgow played 17 games with Denver; Ifedi played 17 games with Allanta; Jefferson last active with Detroit in '21; Jones played 16 games with Jacksonville; Kraemer missed '22 season because of injury; McQuaide played four games with Dallas; Montgomery played 16 games with Chicago; Moseley played five games with San Francisco; Onwuzurike missed '22 season because of injury; Patterson played 17 games with Jacksonville; Reeves-Maybin played 17 games with Houston; Sutton played 16 games with Pittsburgh; Valtai missed '22 season because of injury; Jarren Williams active for two games with Detroit (did not play).
- t Lions traded for Patterson (JAC).

Players lost through unrestricted free agency (nine): LB Chris Board (NE, 17 games in '22); G/C Evan Brown (SEA, 14); DL Austin Bryant (SF, 9); WR DJ Chark (CAR, 11); S DeShon Elliott (MIA, 14); CB Mike Hughes (ATL, 16); CB Amani Oruwariye (NYG, 14); RB Jamaal Williams (NO, 17); LB Josh Woods (ARI, 17).

Also played for Lions in '22—LB Jarrad Davis (three games); K Dominik Eberle (one); G Drew Forbes (one); TE Garrett Griffin (one); TE T.J. Hockenson (seven); S JuJu Hughes (seven); CB A.J. Parker (three), K Austin Seibert (three); CB Saivion Smith (one), WR Brandon Zylstra (two).

#### FIRST-VEAR ROSTER

FIRST-YEAR ROSTER										
Name	Pos.	Ht.	Wt.	Birthdate	College	Hometown	How Acq.			
Alexander, Maurice (1)	WR	5-11	180	1-10-97	Florida International	Florida City, Fla.	FA-22			
Branch, Brian	DB	6-0	190	10-22-01	Alabama	Fayetteville, Ga.	D-2b			
Campbell, Jack	LB	6-5	249	8-22-00	Iowa	Cedar Falls, Iowa	D-1b			
Cecil, Brad	OL	6-4	294	12-29-99	South Florida	Jacksonville, Fla.	FA			
Cota, Chase	WR	6-4	200	11-9-99	Oregon	Medford, Ore.	FA			
Deese Jr., Derrick (1)	TE	6-4	235	08-19-98	San Jose State	La Palma, Calif.	FA-22			
Drummond, Dylan	WR	6-0	194	1-17-00	Eastern Michigan	Cleveland, Ohio	FA			
Durden, Cory	DL	6-4	292	1-26-99	North Carolina State	Newberry, Fla.	FA			
Eze, Obinna (1)	T	6-8	325	6-12-98	TCU	Nashville, Tenn.	FA-22			
Galvin, Connor	OL	6-7	293	3-11-99	Baylor	Katy, Texas	FA			
Gibbs, Jahmyr	RB	5-9	199	3-20-02	Alabama	Dalton, Ga.	D-1a			
Gilmore, Steven	CB	6-0	170	9-17-99	Marshall	Rock Hill, S.C.	FA			
Green, Antoine	WR	6-2	199	11-15-99	North Carolina	Rockledge, Fla.	D-7			
Hooker, Hendon	QB	6-3	217	1-13-98	Tennessee	Greensboro, N.C.	D-3a			
Ibrahim, Mohamed	RB	5-8	203	9-8-99	Minnesota	Baltimore, Md.	FA			
Joseph, Brandon	S	6-0	202	1-5-01	Notre Dame	College Station, Texas	FA			
LaPorta, Sam	TE	6-3	245	1-12-01	Iowa	Highland, III.	D-2a			
Martin, Brodric	DL	6-5	337	5-24-99	Western Kentucky	Tuscaloosa, Ala.	D-3b			
Martinez, Adrian	QB	6-2	220	1-7-00	Kansas State	Fresno, Calif.	FA			
Morton, Zach	DL	6-4	260	1-13-99	Akron	Detroit, Mich.	FA			
Nowaske, Trevor	LB	6-3	235	11-7-98	Saginaw Valley State	Canton, Mich.	FA			
Paulo, Darrin (1)	T	6-3	320	3-6-97	Utah	Sacramento, Calif.	FA-22			
Pircher, Max (1)	OL	6-7	335	9-7-99	Innsbruck	Brixen, Italy	IPP-23			
Romo, John Parker (1)	K	5-11	175	8-24-97	Virginia Tech	Peachtree City, Ga.	FA			
Smith, Chris	DL	6-1	310	12-15-99	Notre Dame	Detroit, Mich.	FA			
Sorsdal, Colby	OL	6-6	301	3-1-00	William & Mary	Pittsburgh, Pa.	D-5			
Swoboda, Ryan	OL	6-9	319	9-19-98	Central Florida	Clermont, Fla.	FA			
Thomas V, Starling	CB	5-10	194	1-25-00	Alabama-Birmingham	Birmingham, Ala.	FA			

The term <u>NFL Rookie</u> is defined as a player who is in his first season of professional football and has not been on the roster of another professional football team for any regular-season or postseason games. A <u>Rookie</u> is designated by an "R" on NFL rosters. Players who have been active in another professional football league or players who have NFL experience, including either preseason training camp or being on an Active List or Inactive List, or on Reserve/Injured or Reserve/Physically Unable to Perform for fewer than six regular-season games, are termed <u>NFL First-Year Players</u>. An <u>NFL First-Year Player</u> is designated by a "1" on NFL rosters. Thereafter, a player is credited with an additional year of experience for each season in which he accumulates six games on the Active List or Inactive List, or on Reserve/Injured or Reserve/Physically Unable to Perform.

Log on to www.detroitlions.com for an up-to-date roster.





# GREEN BAY PACKERS



#### **National Football Conference North Division**

Lambeau Field Atrium 1265 Lombardi Avenue Green Bay, WI 54304 Telephone: (920) 569-7500

Team Colors: Dark Green, Gold and White

Aug. 11 at Cincinnati ......6:00 PM

# 2023 SCHEDULE

**PRESEASON** 

Aug. 19	New England	7:00 PM
Aug. 26	Seattle	12:00 PM
REGULA	AR SEASON	
Sept. 10	at Chicago	3:25 PM
Sept. 17	at Atlanta	12:00 PM
Sept. 24	New Orleans	12:00 PM
	Detroit (Thu)	
Oct. 9	at Las Vegas (Mon)	7:15 PM
	BYE	
Oct. 22	at Denver	3:25 PM
Oct. 29	Minnesota	12:00 PM
Nov. 5	L.A. Rams	12:00 PM
Nov. 12	at Pittsburgh	12:00 PM
Nov. 19	L.A. Chargers	12:00 PM
Nov. 23	at Detroit (Thanksgiving)	11:30 PM
Dec. 3	Kansas City	7:20 PM
Dec. 11	at N.Y. Giants (Mon)	7:15 PM
Dec. 17	Tampa Bay	12:00 PM
Dec. 24	at Carolina	12:00 PM
Dec. 31	at Minnesota	
TBD	Chicago	TBD

\*All times CT; During the Flex Scheduling Windows, the games initially scheduled for Sunday Night Football, Monday Night Football, and Thursday Night Football are tentatively scheduled and subject to change.

Stadium: Lambeau Field 1265 Lombardi Avenue Green Bay, WI 54304

Opened: 1957 Capacity: 81,041 Playing Surface: SISGrass

Training Camp:

St. Norbert College De Pere. WI 54115

#### CLUB OFFICIALS

President and Chief Executive Officer: Mark Murphy

Main Mulphy
General Manager: Brian Gutekunst
Chief Operating Officer and
General Counsel: Ed Policy
Executive Vice President/Director of Football
Operations: Russ Ball Vice President of Finance and

Administration: Paul Baniel Vice President of Sales and

Business Development: Craig Benzel Vice President of Marketing and Fan Engagement: Gabrielle Valdez Dow Vice President of Human Resources: Nicole Ledvina

Vice President of Communications:

Jason Wahlers Vice President of Player Personnel: Jon-Eric Sullivan

Director–Football Operations: Milt Hendrickson Director of Player Personnel: John Wojciechowski Director of College Scouting: Matt Malaspina Director of Pro Personnel: Richmond Williams

National Scout: Sam Seale Senior Personnel Executive: Lee Gissendaner Assistant Director of College Scouting: Patrick Moore

College Scouts: Luke Benuska, Chris Gaines, Joe Hueber, Sean Linton, Mike Owen, Brandian Ross, Brett Thiesen

College Scouting Coordinator: Danny Mock Pro Personnel Manager: Autumn Thomas-Beenenga Chief of Staff: Darryl Franklin Director of Player Engagement: Grey Ruegamer Director of Performance Nutrition:

Adam Korzun Director of Football Logistics/Team Travel: Matt Klein

Director of Football Technology: Mike Halbach Director of Football Administration/Player Finance: Melanie Marohl

Director of Corporate Travel: Linda Nuthals Director of Family Programs: Sherry Schuldes

Sherry Schuldes
Strength and Conditioning Assistants: Mark
Lovat, Thadeus Jackson, Grant Thorne
Video Director: Chris Kirby
Equipment Manager: Gordon (Red) Batty
Director of Sports Medicine/
Head Athletic Trainer: Bryan Engel

Director of Public Affairs: Aaron Popkey Assistant Director of Communications: Sarah Quick

Assistant Director of Communications: Tom Fanning

Communications Coordinator: Nate LoCascio Director of Brand & Marketing:

Joan Malcheski
Director of Community Outreach &
Player/Alumni Relations: Cathy Dworak
Director of Development and Hospitality: Charlie Millerwise

Director of Digital, Broadcast & Game Presentation: Kregg Shilbauer Director of Facility Operations:

Mike Moynihan Director of Organizational Development & DEI: Rob Davis

Director of Information Technology: Kenny Ansel

Director of Retail Operations:

Chrysta Jorgensen Director of Sales & Business Development: Chad Watson

Director of Security/Risk Management: Doug Collins

Director of Stadium Services: Jennifer Ark Director of Ticketing and Premium Seating: Jason McDonough

#### COACHING HISTORY

(826-615-38)

( )							
Records inc	clude postseason games						
1921-49	Earl (Curly) Lambeau212-106-21						
1950-53	Gene Ronzani*14-31-1						
1953	Hugh Devore-						
	Ray (Scooter) McLean**0-2-0						
1954-57	Lisle Blackbourn17-31-0						
1958	Ray (Scooter) McLean1-10-1						
1959-67	Vince Lombardi98-30-4						
1968-70	Phil Bengtson20-21-1						
1971-74	Dan Devine25-28-4						
1975-83	Bart Starr53-77-3						
1984-87	Forrest Gregg25-37-1						
1988-91	Lindy Infante24-40-0						
1992-98	Mike Holmgren84-42-0						
1999	Ray Rhodes8-8-0						
2000-05	Mike Sherman59-43-0						
2006-18	Mike McCarthy***135-85-2						
2018	Joe Philbin2-2-0						
2019-	Matt LaFleur49-22-0						

Resigned after 10 games in 1953

\*\* Co-coaches

\*\*\* Released after 12 games in 2018

#### PAID ATTENDANCE, 2022

Home 683,867 Away 507,203 Total 1.191.070 Single-game home record,

78,526 (11/15/15) Single-season home record. 683,867 (2022)

#### 2023 DRAFT CHOICES

Rd	Name	Pos	College
1	Lukas Van Ness	LB	lowa
2	Luke Musgrave	TE	Oregon St
2	Jayden Reed	WR	Michigan St
3	Tucker Kraft	TE	S. Dakota St
4	Colby Wooden	DT	Auburr
5	Sean Clifford	QB	Penn St
5	Dontayvion Wicks	WR	Virginia
6	Karl Brooks	DT	Bowling Green
6	Anders Carlson	K	Auburr
7	Carrington Valentine	DB	Kentucky
7	Lew Nichols	RB	Cent. Michigan
7	Anthony Johnson	DB	Iowa St
7	Grant DuBose	WR	N. Carolina-Charlotte





#### **2022 TEAM RECORD**

REGULA	R SEASON (8-9)		
Date	Opponent	-	Result
Sept. 11	at Minnesota	L	7-23
Sept. 18	CHICAGO	W	27-10
Sept. 25	at Tampa Bay	W	14-12
Oct. 2	NEW ENGLAND (OT)	W	27-24
Oct. 9	N.Y. GIANTS	L	22-27
Oct. 16	N.Y. JETS	L	10-27
Oct. 23	at Washington	L	21-23
Oct. 30	at Buffalo	L	17-27
Nov. 6	at Detroit	L	9-15
Nov. 13	DALLAS (OT)	W	31-28
Nov. 17	TENNESSEE	L	17-27
Nov. 27	at Philadelphia	L	33-40
Dec. 4	at Chicago	W	28-19
Dec. 19	L.A. RAMS	W	24-12
Dec. 25	at Miami	W	26-20
Jan. 1	MINNESOTA	W	41-17
Jan. 8	DETROIT	L	16-20

#### SCORE BY PERIODS

 Team
 80
 118
 75
 91
 6
 370

 Opponents
 79
 119
 89
 84
 0
 371

# **2022 TEAM STATISTICS**

Total First Downs         334         321           Rushing         116         129           Passing         186         163           Penality         32         29           3rd Down: Made/Att         79/200         73/194           3rd Down Pct.         39.5         37.6           4th Down: Made/Att         12/31         11/179           4th Down: Made/Att         12/31         11/179           4th Down: Made/Att         12/31         11/179           4th Down: Made/Att         12/31         28:37           Total Net Yards         5745         5721           Avg. Per Game         337.9         336.5           Total Plays         1051         991           Avg. Per Game         337.9         336.5           Net Yards Rushing         2113         2372           Avg. Per Game         124.3         139.5           Total Rushes         456         479           Net Yards Passing         3632         3349           Avy. Per Game         213.6         197.0           Sacked/Yards Lost         32/258         34/204           Gross Yards         3890         353           Att./Completion		Team	Opp.
Passing         186         163           Penalty         32         29           3rd Down: Made/Att         79/200         73/194           3rd Down: Made/Att         12/31         11/19           4th Down: Made/Att         12/31         11/19           4th Down: Made/Att         12/31         11/19           4th Down: Made/Att         12/31         11/19           4th Down: Made/Att         12/31         28:37           Total Plays         31:23         28:37           Total Net Yards         5745         5721           Avg. Per Game         337.9         336.5           Total Plays         1051         991           Avg. Per Game         124.3         139.5           Total Plays         45.5         5.8           Net Yards Rushing         2113         2372           Avg. Per Game         124.3         139.5           Total Rushes         456         479           Net Yards Passing         3632         3349           Avg. Per Game         213.6         197.0           Sacked/Yards Lost         32/258         34/204           Gross Yards         3890         3553           Att./Com	Total First Downs	334	
Penalty         32         29           3rd Down: Made/Att         79/200         73/194           3rd Down Pct.         39.5         37.6           4th Down: Made/Att         12/31         11/19           4th Down Pct.         38.7         57.9           Possession Avg.         31:23         28:37           Total Net Yards         5745         5721           Avg. Per Game         337.9         336.5           Total Plays         1051         991           Avg. Per Game         124.3         139.5           Net Yards Rushing         2113         2372           Avg. Per Game         124.3         139.5           Total Rushes         456         479           Net Yards Passing         3632         3349           Avg. Per Game         213.6         197.0           Sacked/Yards Lost         32/258         34/204           Gross Yards         3890         3553           Att./Completions         563/364         478/314           Completion Pct.         64.7         65.7           Had Intercepted         12         17           Punts/Average         54/42.8         60/46.3           Net Pu	Rushing	116	129
3rd Down: Made/Att         79/200         73/194           3rd Down: Made/Att         17/200         73/194           3rd Down Pct.         39.5         37.6           4th Down: Made/Att         12/31         11/19           4th Down Pct.         38.7         57.9           Posssession Avg.         31:23         28:37           Total Net Yards         5745         5721           Avg. Per Game         337.9         336.5           Total Plays         1051         991           Avg. Per Game         121.3         2372           Avg. Per Game         124.3         139.5           Total Rushes         456         479           Net Yards Passing         3632         3349           Avg. Per Game         213.6         197.0           Sacked/Yards Lost         32/258         34/204           Gross Yards         3890         3553           Att./Completions         563/364         478/314           Completion Pct.         64.7         65.7           Had Intercepted         12         17           Punts/Average         54/42.8         60/46.3           Net Punting Avg.         54/38.9         60/40.4	Passing	186	163
3rd Down Pct.         39.5         37.6           4th Down: Made/Att         12/31         11/19           4th Down Pct.         38.7         57.9           Possession Avg.         31:23         28:37           Total Net Yards         5745         5721           Avg. Per Game         337.9         336.5           Total Plays         1051         991           Avg. Per Game         124.3         139.5           Total Plays         5.5         5.8           Net Yards Rushing         2113         2372           Avg. Per Game         124.3         139.5           Total Rushes         456         479           Net Yards Passing         3632         3349           Avg. Per Game         213.6         197.0           Sacked/Yards Lost         32/258         34/204           Gross Yards         3890         3553           Att./Completions         563/364         478/314           Completion Pct.         64.7         65.7           Had Intercepted         12         17           Punts/Average         54/32.8         60/46.3           Net Punting Avg.         54/38.9         60/40.4	Penalty	32	29
4th Down: Made/Att         12/31         11/19           4th Down Pct.         38.7         57.9           Possession Avg.         31:23         28:37           Total Net Yards         5745         5721           Avg. Per Game         337.9         336:5           Total Plays         1051         991           Avg. Per Game         2113         2372           Avg. Per Game         124.3         139:5           Total Rushes         456         479           Net Yards Passing         3632         3349           Avg. Per Game         213.6         197.0           Sacked/Yards Lost         32/258         34/204           Gross Yards         3890         3553           Att./Completions         56/3/364         478/314           Completion Pct.         64.7         65.7           Had Intercepted         12         17           Punts/Average         54/42.8         60/46.3           Net Punting Avg.         54/38.9         60/40.4           Penalties/Yards         89/747         100/916           Fumbles/Ball Lost         25/10         19/7           Touchdowns         42         42	3rd Down: Made/Att	79/200	73/194
4th Down Pct.         38.7         57.9           Possession Avg.         31:23         28:37           Total Net Yards         5745         5721           Avg. Per Game         337.9         336.5           Total Plays         1051         991           Avg. Per Play         5.5         5.8           Net Yards Rushing         2113         2372           Avg. Per Game         124.3         139.5           Total Rushes         456         479           Net Yards Passing         3632         3349           Avg. Per Game         213.6         197.0           Sacked/Yards Lost         32/258         34/204           Gross Yards         3890         3553           Att./Completions         563/364         478/314           Completion Pct.         64.7         65.7           Had Intercepted         12         17           Punts/Average         54/42.8         60/46.3           Net Punting Avg.         54/38.9         60/40.4           Penalties/Yards         89/747         100/916           Fumbles/Ball Lost         25/10         19/7           Touchdowns         42         42           Ru	3rd Down Pct.	39.5	37.6
Possession Avg.         31:23         28:37           Total Net Yards         5745         5721           Avg. Per Game         337.9         336.5           Total Plays         1051         991           Avg. Per Play         5.5         5.8           Net Yards Rushing         2113         2372           Avg. Per Game         124.3         139.5           Total Rushes         456         479           Net Yards Passing         3632         3349           Avg. Per Game         213.6         197.0           Sacked/Yards Lost         32/258         34/204           Gross Yards         3890         3553           Att./Completions         563/364         478/314           Completion Pct.         64.7         65.7           Had Intercepted         12         17           Punts/Average         54/42.8         60/46.3           Net Punting Avg.         54/38.9         60/40.4           Penalties/Yards         89/747         100/916           Fumbles/Ball Lost         25/10         19/7           Touchdowns         42         42           Rushing         12         18           Passing	4th Down: Made/Att	12/31	11/19
Total Net Yards         5745         5721           Avg. Per Game         337.9         336.5           Total Plays         1051         991           Avg. Per Play         5.5         5.8           Net Yards Rushing         2113         2372           Avg. Per Game         124.3         139.5           Total Rushes         456         479           Net Yards Passing         3632         3349           Avg. Per Game         213.6         197.0           Sacked/Yards Lost         32/258         34/204           Gross Yards         3890         3553           Att./Completions         563/364         478/314           Completion Pct.         64.7         65.7           Had Intercepted         12         17           Punts/Average         54/42.8         60/46.3           Net Punting Avg.         54/38.9         60/40.4           Penalties/Yards         89/747         100/916           Fumbles/Ball Lost         25/10         19/7           Touchdowns         42         42           Rushing         12         18           Passing         27         22	4th Down Pct.	38.7	57.9
Avg. Per Game         337.9         336.5           Total Plays         1051         991           Avg. Per Play         5.5         5.8           Net Yards Rushing         2113         2372           Avg. Per Game         124.3         139.5           Total Rushes         456         479           Net Yards Passing         3632         3349           Avg. Per Game         213.6         197.0           Sacked/Yards Lost         32/258         34/204           Gross Yards         3890         3553           Att./Completions         563/364         478/314           Completion Pct.         64.7         65.7           Had Intercepted         12         17           Punts/Average         54/32.8         60/46.3           Net Punting Avg.         54/38.9         60/40.4           Penalties/Yards         89/747         100/916           Fumbles/Ball Lost         25/10         19/7           Touchdowns         42         42           Rushing         12         18           Passing         27         22	Possession Avg.	31:23	28:37
Total Plays         1051         991           Avg. Per Play         5.5         5.8           Net Yards Rushing         2113         2372           Avg. Per Game         124.3         139.5           Total Rushes         456         479           Net Yards Passing         3632         3349           Avg. Per Game         213.6         197.0           Sacked/Yards Lost         32/258         34/204           Gross Yards         3890         3553           Att./Completions         563/364         478/314           Completion Pct.         64.7         65.7           Had Intercepted         12         17           Punts/Average         54/42.8         60/46.3           Net Punting Avg.         54/38.9         60/40.4           Penalties/Yards         89/747         100/916           Fumbles/Ball Lost         25/10         19/7           Touchdowns         42         42           Rushing         12         18           Passing         27         22	Total Net Yards	5745	5721
Avg. Per Play         5.5         5.8           Net Yards Rushing         2113         2372           Avg. Per Game         124.3         139.5           Total Rushes         456         479           Net Yards Passing         3632         3349           Avg. Per Game         213.6         197.0           Sacked/Yards Lost         32/258         34/204           Gross Yards         3890         3553           Att./Completions         563/364         478/314           Completion Pct.         64.7         65.7           Had Intercepted         12         17           Punts/Average         54/42.8         60/46.3           Net Punting Avg.         54/38.9         60/40.4           Penalties/Yards         89/747         100/916           Fumbles/Ball Lost         25/10         19/7           Touchdowns         42         42           Rushing         12         18           Passing         27         22		337.9	336.5
Net Yards Rushing         2113         2372           Avg. Per Game         124.3         139.5           Total Rushes         456         479           Net Yards Passing         3632         3349           Avg. Per Game         213.6         197.0           Sacked/Yards Lost         32/258         34/204           Gross Yards         3890         3553           Att./Completions         563/364         478/314           Completion Pct.         64.7         65.7           Had Intercepted         12         17           Punts/Average         54/42.8         60/46.3           Net Punting Avg.         54/38.9         60/40.4           Penalties/Yards         89/747         100/916           Fumbles/Ball Lost         25/10         19/7           Touchdowns         42         42           Rushing         12         18           Passing         27         22		1051	991
Avg. Per Game         124.3         139.5           Total Rushes         456         479           Net Yards Passing         3632         3349           Avg. Per Game         213.6         197.0           Sacked/Yards Lost         32/258         34/204           Gross Yards         3890         3553           Att./Completions         563/364         478/314           Completion Pct.         64.7         65.7           Had Intercepted         12         17           Punts/Average         54/42.8         60/46.3           Net Punting Avg.         54/38.9         60/40.4           Penalties/Yards         89/747         100/916           Fumbles/Ball Lost         25/10         19/7           Touchdowns         42         42           Rushing         12         18           Passing         27         22	Avg. Per Play	5.5	5.8
Total Rushes         456         479           Net Yards Passing         3632         3349           Avg. Per Game         213.6         197.0           Sacked/Yards Lost         32/258         34/204           Gross Yards         3890         3553           Att./Completions         563/364         478/314           Completion Pct.         64.7         65.7           Had Intercepted         12         17           Punts/Average         54/32.8         60/40.4           Net Punting Avg.         54/38.9         60/40.4           Penalties/Yards         89/747         100/916           Fumbles/Ball Lost         25/10         19/7           Touchdowns         42         42           Rushing         12         18           Passing         27         22	Net Yards Rushing	2113	2372
Net Yards Passing         3632         3349           Avg. Per Game         213.6         197.0           Sacked/Yards Lost         32/258         34/204           Gross Yards         3890         3553           Att./Completions         563/364         478/314           Completion Pct.         64.7         65.7           Had Intercepted         12         17           Punts/Average         54/42.8         60/46.3           Net Punting Avg.         54/38.9         60/40.4           Penalties/Yards         89/747         100/916           Fumbles/Ball Lost         25/10         19/7           Touchdowns         42         42           Rushing         12         18           Passing         27         22		124.3	139.5
Avg. Per Game         213.6         197.0           Sacked/Yards Lost         32/258         34/204           Gross Yards         3890         3553           Att./Completions         563/364         478/314           Completion Pct.         64.7         65.7           Had Intercepted         12         17           Punts/Average         54/42.8         60/46.3           Net Punting Avg.         54/38.9         60/40.4           Penalties/Yards         89/747         100/916           Fumbles/Ball Lost         25/10         19/7           Touchdowns         42         42           Rushing         12         18           Passing         27         22	Total Rushes	456	479
Sacked/Yards Lost         32/258         34/204           Gross Yards         3890         3553           Att/Completions         563/364         478/314           Completion Pct.         64.7         65.7           Had Intercepted         12         17           Punts/Average         54/42.8         60/46.3           Net Punting Avg.         54/38.9         60/40.4           Penalties/Yards         89/747         100/916           Fumbles/Ball Lost         25/10         19/7           Touchdowns         42         42           Rushing         12         18           Passing         27         22			
Gross Yards         3890         3553           Att./Completions         563/364         478/314           Completion Pct.         64.7         65.7           Had Intercepted         12         17           Punts/Average         54/42.8         60/46.3           Net Punting Avg.         54/38.9         60/40.4           Penalties/Yards         89/747         100/916           Fumbles/Ball Lost         25/10         19/7           Touchdowns         42         42           Rushing         12         18           Passing         27         22			
Att./Completions 563/364 478/314 Completion Pct. 64.7 65.7 Had Intercepted 12 17 Punts/Average 54/42.8 60/46.3 Net Punting Avg. 54/38.9 66/40.4 Penalties/Yards 89/747 100/916 Fumbles/Ball Lost 25/10 19/7 Touchdowns 42 42 Rushing 12 18 Passing 27 22			
Completion Pct.         64.7         65.7           Had Intercepted         12         17           Punts/Average         54/42.8         60/46.3           Net Punting Avg.         54/38.9         60/40.4           Penalties/Yards         89/747         100/916           Fumbles/Ball Lost         25/10         19/7           Touchdowns         42         42           Rushing         12         18           Passing         27         22			
Had Intercepted   12   17     17			
Punts/Average         54/42.8         60/46.3           Net Punting Avg.         54/38.9         60/40.4           Penalties/Yards         89/747         100/916           Fumbles/Ball Lost         25/10         19/7           Touchdowns         42         42           Rushing         12         18           Passing         27         22			
Net Punting Avg.         54/38.9         60/40.4           Penalties/Yards         89/747         100/916           Fumbles/Ball Lost         25/10         19/7           Touchdowns         42         42           Rushing         12         18           Passing         27         22			
Penalties/Yards         89/747         100/916           Fumbles/Ball Lost         25/10         19/7           Touchdowns         42         42           Rushing         12         18           Passing         27         22			
Fumbles/Ball Lost         25/10         19/7           Touchdowns         42         42           Rushing         12         18           Passing         27         22			
Touchdowns         42         42           Rushing         12         18           Passing         27         22			
Rushing 12 18 Passing 27 22			
Passing 27 22			
Returns 3 2			
	Returns	3	2

# **2022 INDIVIDUAL STATISTICS**

PASSING	Att	Cmp	Yds	Cmp%	Yds/Att	TD	TD%	Int	Int%	LG	Sk/Lost	Rtng
Aa.Rodgers	542	350	3695	64.6	6.82	26	4.8	12	2.2	58t	32/258	91.1
Love	21	14	195	66.7	9.29	1	4.8	0	0.0	63t	0/0	112.2
Team	563	364	3890	64.7	6.91	27	4.8	12	2.1	63t	32/258	91.9
Opponents	478	314	3553	65.7	7.43	22	4.6	17	3.6	84t	34/204	88.3

	TD	TD	TD	TD				
SCORING	Tot	Rul	Rec	Rt	PAT	FG	Saf	Pts
Crosby	0	0	0	0	37/39	25/29	0	112
Watson	9	2	7	0			0	54
A.Jones	7	2	5	0			0	44
Dillon	7	7	0	0			0	42
Lazard	6	0	6	0			0	36
Doubs	3	0	3	0			0	18
Lewis	2	0	2	0			0	14
Tonyan	2	0	2	0			0	12
Campbell	1	0	0	1			0	6
Cobb	1	0	1	0			0	6
Nixon	1	0	0	1			0	6
Aa.Rodgers	1	1	0	0			0	6
Savage	1	0	0	1			0	6
Toure	1	0	1	0			0	6
Deguara	0	0	0	0			1	2
Team	42	12	27	3	37/39	25/29	1	370
Opponents	42	18	22	2	36/40	27/34	0	371
2 Dt Conu	1 10	noc	10	nic.	Toom	22		

2-Pt Conv.: A.Jones, Lewis. Team 2-3. Opponents 1-2.

RUSHING	No.	Yds	Avg	LG	TD
A.Jones	213	1121	5.3	36	2
Dillon	186	770	4.1	27	7
Aa.Rodgers	34	94	2.8	18	1
Watson	7	80	11.4	46t	2
P.Taylor	10	31	3.1	6	0
Doubs	1	11	11.0	11	0
Hill	1	7	7.0	7	0
Lazard	2	0	0.0	1	0
Leavitt	1	0	0.0	0	0
Love	1	-1	-1.0	-1	0
Team	456	2113	4.6	46t	12
Opponents	479	2372	5.0	55t	18
RECEIVING	No.	Yds	Avg	LG	TD
Lazard	60	788	13.1	47	6
A.Jones	59	395	6.7	30	5
Tonyan	53	470	8.9	24	2
					_

Doubs	42	425	10.1	26	3
Watson	41	611	14.9	63t	7
Cobb	34	417	12.3	40	1
Dillon	28	206	7.4	17	0
Watkins	13	206	15.8	55	0
Deguara	13	114	8.8	25	0
Lewis	6	66	11.0	31	2
Toure	5	82	16.4	37t	1
Am.Rodgers	4	50	12.5	22	0
T.Davis	4	26	6.5	23	0
P.Taylor	1	17	17.0	17	0
Winfree	1	17	17.0	17	0
Team	364	3890	10.7	63t	27
Opponents	314	3553	11.3	84t	22

ĺ	INTERCEPTIONS	No.	Yds	Avg	LG	TD
	Alexander	5	59	11.8	29	0
	Douglas	4	26	6.5	22	0
	R.Ford	3	87	29.0	34	0
	Campbell	2	77	38.5	63t	1
	Savage	1	75	75.0	75t	1
	Amos	1	26	26.0	26	0
	Nixon	1	1	1.0	1	0
	Team	17	351	20.6	75t	2
ı	Onnonents	12	0.4	7.0	//∩t	1

 PUNTING O'Donnell
 52
 2313
 44.5
 38.9
 1
 24
 72
 2

 Team
 54
 2313
 42.8
 38.9
 1
 24
 72
 2

 Opponents
 60
 2779
 46.3
 40.4
 2
 19
 68
 0

PUNT						
RETURNS	Ret	FC	Yds	Avg	LG	TD
Am.Rodgers	20	15	139	7.0	20	0
Nixon	11	0	140	12.7	24	0
Cobb	4	1	37	9.3	15	0
Team	35	16	316	9.0	24	0
Opponents	20	18	190	9.5	29	0

KICKOFF					
RETURNS	No.	Yds	Avg	LG	TD
Nixon	35	1009	28.8	105t	1
Am.Rodgers	6	122	20.3	34	0
Doubs	2	39	19.5	21	0
Watson	2	35	17.5	18	0
Ballentine	1	0	0.0	0	0
Deguara	1	0	0.0	0	0
Team	47	1205	25.6	105t	_1
Opponents	61	1415	23.2	42	0

FIELD					
GOALS	1-19	20-29	30-39	40-49	50+
Crosby	0/0	10/10	8/8	6/7	1/4
Team	0/0	10/10	8/8	6/7	1/4
Opponents	1/1	6/6	10/10	7/12	3/5

SACKS	No.
P.Smith	8.5
Gary	6.0
Clark	
Enagbare	3.0
Hollins	2.5
Reed	2.5
Q.Walker	1.5
Wyatt	1.5
Amos	1.0
Barnes	1.0
Douglas	1.0
Wilson	1.0
Lowry	0.5
Team	
Opponents	.32.0





#### 2023 COACHING STAFF

Matt LaFleur, Head Coach

Pro Career: Named the 15th head coach in team history on Jan. 8, 2019. Is entering his fifth season as Green Bay's head coach and his 15th season in the NFL. Has led the Packers to 47 regular-season wins, the second most in NFL history by a coach in his first four seasons (George Seifert, 52 from 1989-92). Has guided Green Bay to a 27-6 regular-season record at home (.818), tops in the NFL since 2019. In 2019-21, became the first coach in league history to win 13-plus games in three straight seasons. Guided the Packers to three consecutive NFC North crowns and the most wins (39) in the league from 2019-21. In 2020, helped the Packers rank No. 1 in the NFL in scoring (509), touchdowns (66) and giveaways (franchise-record 11). Led Green Bay to a 13-3 record in his first season in '19, the biggest one-year win improvement in team history (plusseven). Served as an offensive coordinator for two seasons (Los Angeles Rams, 2017; Tennessee Titans, 2018) and coached guarterbacks for two seasons with the Atlanta Falcons (2015-16) and four seasons with the Washington Redskins (2010-13). Got his start in the NFL coaching ranks as an offensive assistant with the Houston Texans (2008-09). Has been a part of three staffs that have helped their teams lead the NFL in scoring (2016 Falcons, 2017 Rams, 2020 Packers). In Atlanta, tutored QB Matt Ryan, who posted a league-high 117.1 passer rating in 2016 on his way to being named NFL Most Valuable Player and Offensive Player of the Year by The Associated Press. With Washington in 2012. coached QB Robert Griffin III, who became the first QB in team history to win AP Offensive Rookie of the Year. Career record: 49-22.

Background: Played QB at Saginaw Valley State (2000-02), where he guided the Cardinals to three straight NCAA Division II playoff appearances and earned second-team All-Great Lakes Intercollegiate Athletic Conference honors in all three seasons. Ranks No. 3 in school history in passing yards (7,699), completions (560) and passing TDs (67). Played in the National Indoor Football League for the Omaha Beef in 2003 and the Billings Outlaws in 2004. Began his coaching career as an offensive assistant at Saginaw Valley State in 2003 before working as a graduate assistant at Central Michigan in 2004-05. Also coached quarterbacks/wide receivers at Northern Michigan in 2006, served as the offensive coordinator at Ashland (Ohio) University in 2007 and coached quarterbacks at Notre Dame in 2014

Personal: Born Nov. 3, 1979, in Mount Pleasant, Mich. He and his wife, BreAnne, have two sons, Luke and Ty. His younger brother, Mike, is the offensive coordinator for the Los Angeles Rams. Their father, Dennis, coached 22 seasons (1976-97) on the staff at Central Michigan.

#### ASSISTANT COACHES

Joe Barry, defensive coordinator; born July 5, 1970; Murphysboro, Ill. Linebacker Michigan 1989-90, Southern California 1991-93. No pro playing experience. College coach: Southern California 1995 and 2010-11, Northern Arizona 1996-98,

Nevada-Las Vegas 1999. Pro coach: San Francisco 49ers 2000, Tampa Bay Buccaneers 2001-06 and 2009, Detroit Lions 2007-08, San Diego Chargers 2012-14, Washington Redskins 2015-16, Los Angeles Rams 2017-20. Joined Packers in 2021.

Rich Bisaccia, assistant head coach/special teams coordinator; born June 3, 1960; Yonkers, N.Y. Defensive back Yankton College 1979-82. Pro defensive back Philadelphia Stars (USFL) 1983. College coach: Wayne State 1983-87, South Carolina 1988-93, Clemson 1994-98, Mississippi 1999-2001. Pro coach: Tampa Bay Buccaneers 2002-10, San Diego Chargers 2011-12, Dallas Cowboys 2013-17. Oakland/Las Vegas Raiders 2018-21 (interim head coach 12 games, 2021). Joined Packers in 2022.

Luke Butkus, offensive line; born June 26, 1979; Steger, III. Center Illinois 1998-2001. Pro center Rhein Fire (NFLE) 2003, Cologne Centurions (NFLE) 2004. College coach: Oregon 2005-06, Illinois 2012 and 2016-18. Pro coach: Chicago Bears 2007-09, Seattle Seahawks 2010-11, Jacksonville Jaguars 2013-15. Joined Packers in

Tom Clements, quarterbacks: born June 18, 1953; McKees Rocks, Pa. Quarterback Notre Dame 1972-74. Pro quarterback Ottawa Rough Riders (CFL) 1975-78, Hamilton Tiger-Cats (CFL) 1979 and 1981-82, Kansas City Chiefs 1980, Winnipeg Blue Bombers (CFL) 1983-87. College coach: Notre Dame 1992-95. Pro coach: New Orleans Saints 1997-99, Kansas City Chiefs 2000, Pittsburgh Steelers 2001-03, Buffalo Bills 2004-05, Green Bay Packers 2006-16, Arizona Cardinals 2019-20. Rejoined Packers in 2022.

Wendel Davis, defensive quality control; born Aug. 16, 1988; Galveston, Texas. Linebacker Arkansas 2006-09. No pro playing experience. College coach: West Texas A&M 2010-12, Texas A&M-Commerce 2013-14, Texas 2015, Georgia 2016-18, Incarnate Word 2019. Pro coach: Joined Packers in 2019

Ryan Downard, defensive backs; born June 22, 1988; Lima, Ohio. Defensive back Eastern Michigan 2007-10. No pro playing experience. College coach: Toledo 2013, Texas Tech 2013, Bowling Green State 2016-17. Pro coach: Cleveland Browns 2014-15. Joined Packers in 2018.

John Dunn, tight ends; born Aug. 7, 1983; Hendersonville, N.C. Quarterback/tight end North Carolina 2001-03. No pro playing experience. College coach: North Carolina 2004-07, LSU 2008-10, Maryland 2011-15, Connecticut 2018. Pro coach: Chicago Bears 2016-17, New York Jets 2019-20. Joined Packers in 2021.

Chris Gizzi, strength and conditioning coordinator; born March 8, 1975; Cleveland, Ohio. Linebacker

Air Force 1994-97. Pro linebacker Denver Broncos 1998-99, Green Bay Packers 2000-01. College coach: Air Force 1998-99, North Carolina 2013. Pro coach: Joined Packers in 2014.

Ramsen Golpashin, offensive quality control; born Dec. 27, 1988; Culver City, Calif. Offensive lineman Oregon 2008-11. No pro playing experience. College coach: Hawaii 2015, Oregon 2016, California 2017, UCLA 2018-21. Pro coach: Joined Packers in 2022

Rob Grosso, offensive quality control; born Sept. 22, 1993; Buffalo, N.Y. Wide receiver John Carroll 2011-13. No pro playing experience. Pro coach: Denver Broncos 2018, Arizona Cardinals 2019-22. Joined Packers in 2023.

Justin Hood, defensive quality control; born June 27, 1986; Youngstown, Ohio. Safety Ashland 2004-07. No pro playing experience. College coach: Oregon 2011-12, Illinois 2013-14, Capital 2014-15, Davidson 2016-18, Kent State 2019-20. Pro coach: Joined Packers in 2021.

Tim Lester, senior analyst; born Feb. 8, 1977; Wheaton, III. Quarterback Western Michigan 1996-99. Pro quarterback Chicago Enforcers (XFL) 2001, Nashville Kats (AFL) 2001, Carolina Cobras (AFL) 2001, Memphis Xplorers (AFL2) 2002. College coach: Elmhurst 2002-03 and 2008-12 (head coach), Saint Joseph's 2004 (head coach), Western Michigan 2005-06 and 2017-22 (head coach), North Central 2007, Syracuse 2013-15, Purdue 2016. Pro coach: Joined Packers in 2023.

Connor Lewis, assistant quarterbacks; born Aug. 20, 1992; Littleton, Colo. No college or pro playing experience. Pro coach: Joined Packers in 2016.

Ryan Mahaffey, assistant offensive line; born Nov. 28, 1987; Des Moines, Iowa. Fullback/tight end Northern Iowa 2007-10. Pro fullback Baltimore Ravens 2011, Indianapolis Colts 2011, Miami Dolphins 2012. College coach: Northern Iowa 2013, 2016, 2019-20, Notre Dame 2014-15, Western Kentucky 2017-18. Pro coach: Joined Packers in 2021.

Jerry Montgomery, defensive line/running game coordinator; born Sept. 19, 1979; Los Angeles, Calif. Defensive tackle lowa 1998-2001. No pro playing experience. College coach: lowa 2002, North lowa Area CC 2006, Northern lowa 2007-08, Wyoming 2009-10, Michigan 2011-12, Oklahoma 2013-14. Pro coach: Joined Packers in 2015.

Quinshon Odom, coaching assistant (minority fellowship): born Aug. 22, 1991; Lakeland, Fla. Quarterback Shaw 2010-13. No pro playing experience. College coach: Eastern Kentucky 2015, Vanderbilt 2016-17 and 2019-20, Texas 2021. Pro coach: Joined Packers in 2022.



Kirk Olivadotti, inside linebackers; born Jan. 1, 1974: Wilmington, Del. Wide receiver Purdue 1993-96. No pro playing experience. College coach: Marine Maritime Academy 1997, Indiana State 1998-99, Georgia 2011-13. Pro coach: Washington Redskins 2000-2010 and 2014-18. Joined Packers in 2019

Jason Rebrovich, pass rush specialist; born March 15, 1978; Clarence, N.Y. Defensive line Alfred State 1996-97, Cortland 1998-99. No pro playing experience. College coach: Cortland 2001-03 and 2008-10, Concord 2004, Ferris State 2005-07, Syracuse 2011-12. Pro coach: Buffalo Bills 2013-16, Jacksonville Jaguars 2017-20. Joined Packers in 2022

Ben Sirmans, running backs; born Oct. 17, 1970; East Orange, N.J. Running back Maine 1990-93. No pro playing experience. College coach: Maine 1996-99, Kent State 2000-04, Michigan State 2005-06. Boston College 2007-11. Pro coach: St. Louis Rams 2012-15. Joined Packers in 2016.

Adam Stenavich, offensive coordinator; born March 11, 1983: Marshfield, Wis, Tackle Michigan 2002-05. Pro tackle Green Bay Packers 2006, Amsterdam Admirals (NFLE) 2007, Houston Texans 2008-09. College coach: Michigan 2011-13, Northern Arizona 2014, San Jose State 2015-16. Pro coach: San Francisco 49ers 2017-18. Joined Packers in 2019.

Byron Storer, assistant special teams; born May 1, 1984; Modesto, Calif. Fullback California 2002-06. Pro fullback Tampa Bay Buccaneers 2007-09. Pro coach: Tampa Bay Buccaneers 2010-11, San Diego Chargers 2012-13. Oakland/Las Vegas Raiders 2018-21. Joined Packers in 2022.

Jason Vrable, wide receivers/passing game coordinator; born Jan. 23, 1985; South Park, Pa. Quarterback Marietta 2003-06. No pro playing experience. College coach: South Florida 2007, Marietta 2007, Robert Morris 2008, Syracuse 2009-2010. Charleston 2011-12. Pro coach: Buffalo Bills 2013-16, New York Jets 2017-18. Joined Packers in Kyle Wilber, special teams quality control; born April 26, 1989: Orlando, Fla. Defensive end/linebacker Wake Forest 2008-11. Pro defensive end/linebacker Dallas Cowboys 2012-17, Oakland/Las Vegas Raiders 2018-21. Pro coach: Joined Packers in 2023.

Greg Williams, passing game coordinator (defense); born March 12, 1976; Bolingbrook, III. Wide receiver/defensive back North Carolina 1994-97. Pro defensive back Amsterdam Admirals (NFLE) 1999-2000, San Francisco Demons (XFL) 2001, Indiana Firebirds (AFL) 2001-03, Chicago Rush (AFL) 2004-05. College coach: DuPage 2004-05, Arkansas Tech 2006-07, Pittsburgh 2008. Pro coach: San Diego Chargers 2009-15, Indianapolis Colts 2016-17. Denver Broncos 2018. Arizona Cardinals 2019-22. Joined Packers in 2023.

## **RECORD HOLDERS**

INDIVIDUAL RECORDS—CAREER

Rushing (Yds.)	Ahman Green, 2000-06, 2009 8,322
Passing (Yds.)	Brett Favre, 1992-2007
Passing (TDs)	Aaron Rodgers, 2005-22 475
Receiving (No.)	Donald Driver, 1999-2012
Receiving (Yds.)	Donald Driver, 1999-2012
Interceptions	Bobby Dillon, 1952-59
Punting (Avg.)	Tim Masthay, 2010-1544.2
Punt Return (Avg.)	Desmond Howard, 1996, 1999 13.8
Kickoff Return (Avg.)	Travis Williams, 1967-70
Field Goals	Mason Crosby, 2007-22
Touchdowns (Tot.)	Don Hutson, 1935-45
Points	Mason Crosby, 2007-22 1,918
*Sacks	Clay Matthews, 2009-18 83.5
	S—SINGLE SEASON
Rushing (Yds.)	Ahman Green, 2003
Passing (Yds.)	Aaron Rodgers, 2011
D! (TD-)	
Passing (TDs)	Aaron Rodgers, 2020
Receiving (No.)	Davante Adams, 2021
Receiving (No.) Receiving (Yds.)	Davante Adams, 2021
Receiving (No.) Receiving (Yds.) Interceptions	Davante Adams, 2021       .123         Davante Adams, 2021       .1,553         Irv Comp, 1943       .10
Receiving (No.) Receiving (Yds.) Interceptions Punting (Avg.)	Davante Adams, 2021       .123         Davante Adams, 2021       .1,553         Irv Comp, 1943       .10         Corey Bojorquez, 2021       .46.5
Receiving (No.) Receiving (Yds.) Interceptions Punting (Avg.) Punt Return (Avg.)	Davante Adams, 2021     .123       Davante Adams, 2021     1,553       Irv Comp, 1943     .10       Corey Bojorquez, 2021     .46.5       Billy Grimes, 1950     .19.1
Receiving (No.) Receiving (Yds.) Interceptions Punting (Avg.) Punt Return (Avg.) Kickoff Return (Avg.)	Davante Adams, 2021     .123       Davante Adams, 2021     .1,553       Irv Comp, 1943     .10       Corey Bojorquez, 2021     .46.5       Billy Grimes, 1950     .19.1       Travis Williams, 1967     **41.1
Receiving (No.) Receiving (Yds.) Interceptions Punting (Avg.) Punt Return (Avg.)	Davante Adams, 2021       .123         Davante Adams, 2021       .1,553         Irv Comp, 1943       .10         Corey Bojorquez, 2021       .46.5         Billy Grimes, 1950       .19.1         Travis Williams, 1967       **41.1         Chester Marcol, 1972       .33
Receiving (No.) Receiving (Yds.) Interceptions Punting (Avg.) Punt Return (Avg.) Kickoff Return (Avg.)	Davante Adams, 2021       .123         Davante Adams, 2021       .1,553         Irv Comp, 1943       .10         Corey Bojorquez, 2021       .46.5         Billy Grimes, 1950       .19.1         Travis Williams, 1967       .*41.1         Chester Marcol, 1972       .33         Ryan Longwell, 2000       .33
Receiving (No.) Receiving (Yds.) Interceptions Punting (Avg.) Punt Return (Avg.) Kickoff Return (Avg.) Field Goals	Davante Adams, 2021     .123       Davante Adams, 2021     1,553       Irv Comp, 1943     .10       Corey Bojorquez, 2021     .46.5       Billy Grimes, 1950     .19.1       Travis Williams, 1967     .*41.1       Chester Marcol, 1972     .33       Ryan Longwell, 2000     .33       Mason Crosby, 2013     .33
Receiving (No.) Receiving (Yds.) Interceptions Punting (Avg.) Punt Return (Avg.) Kickoff Return (Avg.) Field Goals  Touchdowns (Tot.)	Davante Adams, 2021     .123       Davante Adams, 2021     1,553       Irv Comp, 1943     .10       Corey Bojorquez, 2021     .46.5       Billy Grimes, 1950     .19.1       Travis Williams, 1967     .*41.1       Chester Marcol, 1972     .33       Ryan Longwell, 2000     .33       Mason Crosby, 2013     .33       Ahman Green, 2003     .20
Receiving (No.) Receiving (Yds.) Interceptions Punting (Avg.) Punt Return (Avg.) Kickoff Return (Avg.) Field Goals	Davante Adams, 2021     .123       Davante Adams, 2021     1,553       Irv Comp, 1943     .10       Corey Bojorquez, 2021     .46.5       Billy Grimes, 1950     .19.1       Travis Williams, 1967     .*41.1       Chester Marcol, 1972     .33       Ryan Longwell, 2000     .33       Mason Crosby, 2013     .33

# INDIVIDUAL RECORDS—SINGLE GAME

INDIVIDUAL RECORL	JO-SINGLE GAIVIE
Rushing (Yds.)	Ahman Green, 12-28-03218
Passing (Yds.)	Matt Flynn, 1-1-12
	Aaron Rodgers, 9-15-13480
Passing (TDs)	Matt Flynn, 1-1-12
	Aaron Rodgers, 10-14-12, 11-9-14 6
Receiving (No.)	Don Hutson, 11-22-42
	Davante Adams, 9-13-20
Receiving (Yds.)	Billy Howton, 10-21-56
Interceptions	Bobby Dillon, 11-26-53
	Willie Buchanon, 9-24-78**4
Field Goals	Chris Jacke, 11-11-90, 10-14-96 5
	Ryan Longwell, 9-24-00 5
	Mason Crosby, 10-6-13, 11-22-15, 9-16-18 5
Touchdowns (Tot.)	Paul Hornung, 12-12-65 5
Points	Paul Hornung, 10-8-61
*Sacks	Vonnie Holliday, 12-22-02 5.0

<sup>\*</sup>Sacks became an official statistic in 1982 \*\*NFL record





#### 2023 VETERAN ROSTER

20	23 VETERAN RO	STE	R							
						NFL			′22 (	Games/
No.	Name	Pos.	Ht.	Wt.	Birthdate	Ехр.	College	Hometown	How Acq.	Starts
23	Alexander, Jaire	CB	5-10	196	2-9-97	6	Louisville	Charlotte, N.C.	D1-18	16/16
69	Bakhtiari, David	Т	6-4	310	9-30-91	11	Colorado	San Mateo, Calif.	D4a-13	11/11
35	Ballentine, Corey	CB	5-11	196	4-13-96	5	Washburn	Tecumseh, Kan.	FA-22	8/0
59	Campbell, De'Vondre	LB	6-4	232	7-1-93	8	Minnesota	Fort Myers, Fla.	FA-21	13/13
24	Carpenter, Tariq	LB	6-3	230	12-28-98	2	Georgia Tech	Ludowici, Ga.	D7a-22	14/0
97	Clark, Kenny	DL	6-3	314	10-4-95	8	UCLA	Rialto, Calif.	D1-16	17/17
84	Davis, Tyler	TE	6-4	252	4-2-97	4	Georgia Tech	Bellmore, N.Y.	FA-21	17/1
81	Deguara, Josiah	TE	6-2	238	2-14-97	4	Cincinnati	Folsom, Calif.	D3-20	17/3
28	Dillon, AJ	RB	6-0	247	5-2-98	4	Boston College	Groton, Mass.	D2-20	17/3
87	Doubs, Romeo	WR	6-2	204	4-13-00	2	Nevada	Los Angeles, Calif.	D4a-22	13/7
29	Douglas, Rasul	CB	6-2	209	8-29-94	7	West Virginia	East Orange, N.J.	FA-21	17/12
55	Enagbare, Kingsley	LB	6-4	258	1-18-00	2	South Carolina	Atlanta, Ga.	D5-22	17/7
99	Ford, Jonathan	DL	6-5	338	9-29-98	2	Miami (Fla.)	Fort Lauderdale, Fla.	D7b-22	0*
20	Ford, Rudy	S	6-0	210	11-1-94	7	Auburn	New Hope, Ala.	FA-22	17/6
38	Gaines, Innis	S	6-2	215	8-29-98	2	TCU	Beaumont, Texas	FA-21	7/1
53	Garvin, Jonathan	LB	6-4	257	7-28-99	4	Miami (Fla.)	Lake Worth, Fla.	D7b-20	14/0
52	Gary, Rashan	LB	6-5	277	12-3-97	5	Michigan	Paramus, N.J.	D1a-19	9/9
54	Hamilton, La'Darius	LB	6-2	261	1-18-98	2	North Texas	Corrigan, Texas	FA-21	3/0
67	Hanson, Jake	C/G	6-4	296	4-29-97	3	Oregon	Eureka, Calif.	D6b-20	6/1
47	Hollins, Justin	LB	6-5	248	1-15-96	5	Oregon	Arlington, Texas	W(LAR)-22	6/0
22	Jean-Charles, Shemar	CB	5-10	184	6-20-98	3	Appalachian State	Miramar, Fla.	D5b-21	6/0
74	Jenkins, Elgton	G/T	6-5	311	12-26-95	5	Mississippi State	Clarksdale, Miss.	D2-19	15/15
33	Jones, Aaron	RB	5-9	208	12-2-94	7	Texas-El Paso	El Paso, Texas	D5b-17	17/17
72	Jones, Caleb	Т	6-9	370	2-10-99	2	Indiana	Indianapolis, Ind.	FA-22	0*
6	Leavitt, Dallin	S	5-10	195	8-8-94	5	Utah State	Portland, Ore.	FA-22	17/0
10	Love, Jordan	QB	6-4	219	11-2-98	4	Utah State	Bakersfield, Calif.	D1-20	4/0
58	McDuffie, Isaiah	LB	6-1	227	7-21-99	3	Boston College	Buffalo, N.Y.	D6b-21	17/1
30	Moore, Tarvarius	S	6-1	200	8-16-96	6	Southern Mississippi	Quitman, Miss.	UFA(SF)-23	13/0*
71	Myers, Josh	C/G	6-5	310	7-16-98	3	Ohio State	Miamisburg, Ohio	D2-21	17/17
70	Newman, Royce	G/T	6-5	310	8-17-97	3	Mississippi	Nashville, III.	D4-21	17/6
73	Nijman, Yosh	Т	6-7	314	1-2-96	4	Virginia Tech	Maplewood, N.J.	FA-19	17/13
25	Nixon, Keisean	CB	5-10	200	6-22-97	5	South Carolina	Compton, Calif.	FA-22	17/4
16	O'Donnell, Pat	Р	6-4	220	2-22-91	10	Miami (Fla.)	Lake Worth, Fla.	UFA(Chi)-22	17/0
42	Orzech, Matt	LS	6-3	245	4-12-95	4	Azusa Pacific	Menifee, Calif.	UFA(LAR)-23	17/0*
34	Owens, Jonathan	S	5-11	210	7-22-95	5	Missouri Western	St. Louis, Mo.	FA-23	17/17*
75	Rhyan, Sean	T/G	6-5	321	9-15-00	2	UCLA	San Juan Capistrano, Calif.	D3-22	1/0
76	Runyan, Jon	G	6-4	307	8-8-97	4	Michigan	Philadelphia, Pa.	D6a-20	17/17
26	Savage, Darnell	S	5-11	198	7-30-97	5	Maryland	Bear, Del.	D1b-19	16/13
93	Slaton, T.J.	DL	6-4	330	10-3-97	3	Florida	Plantation, Fla.	D5a-21	17/2
91	Smith, Preston	LB	6-5	265	11-17-92	9	Mississippi State	Stone Mountain, Ga.	UFA(Was)-19	17/17
21	Stokes, Eric	CB	6-1	194	3-1-99	3	Georgia	Covington, Ga.	D1-21	9/9
27	Taylor, Patrick	RB	6-1	217	4-29-98	3	Memphis	Humble, Texas	FA-20	14/0
78	Tenuta, Luke	Т	6-8	314	9-1-99	2	Virginia Tech	Crozet, Va.	W(Ind)-22	3/0
50	Tom, Zach	OL	6-4	304	3-26-99	2	Wake Forest	Baton Rouge, La.	D4b-22	9/5
83	Toure, Samori	WR	6-1	191	3-24-98	2	Nebraska	Portland, Ore.	D7d-22	11/2
7	Walker, Quay	LB	6-4	241	5-8-00	2	Georgia	Cordele, Ga.	D1a-22	17/16
63	Walker, Rasheed	Т	6-6	324	2-13-00	2	Penn State	Waldorf, Md.	D7c-22	1/0
9	Watson, Christian		6-4	208	5-12-99	2	North Dakota State	Tampa, Fla.	D2-22	14/11
45	Wilson, Eric	LB	6-1	230	9-26-94	7	Cincinnati	Redford, Mich.	FA-22	13/0
95	Wyatt, Devonte		6-3	304	3-31-98	2	Georgia	Decatur, Ga.	D1b-22	16/0

<sup>\*</sup> J.Ford inactive for 17 games with Green Bay; C.Jones on reserve/non-football injury for 10 games and inactive for six with Green Bay; Moore played 13 games with San Francisco; Orzech played 17 games with Los Angeles Rams; Owens played 17 games with Houston; Wiggins last active with Arizona in '21.

Players lost through unrestricted free agency (four): WR Allen Lazard (NYJ, 15 games in '22); DL Dean Lowry (MIN, 15); DL Jarran Reed (SEA, 17); TE Robert Tonyan (CHI, 17).

Also played with Packers in '22—S Micah Abernathy (two games), S Johnathan Abram (two), K Ramiz Ahmed (one), S Adrian Amos (17), LB Krys Barnes (six), WR Randall Cobb (13), LS Jack Coco (17), K Mason Crosby (17), LB Tipa Galeai (five), RB Kylin Hill (two), LB Kobe Jones (one), TE Marcedes Lewis (17), QB Aaron Rodgers (17), WR Amari Rodgers (10), WR Sammy Watkins (nine), WR Juwann Winfree (three).





FIRST-YEAR RO	STER						
Name	Pos.	Ht.	Wt.	Birthdate	College	Hometown	How Acq.
Allen, Austin (1)	TE	6-8	253	11-10-98	Nebraska	Aurora, Neb.	FA-22
Banks, Keshawn	LB	6-3	251	12-21-99	San Diego State	Rio Rancho, N.M.	FA
Bonds, Jadakis	WR	6-3	206	11-27-99	Hampton	Williamston, N.C.	FA
Brooks, Karl	DL	6-3	296	5-8-00	Bowling Green	Lansing, Mich.	D6a
Carlson, Anders	K	6-5	219	6-16-98	Auburn	Colorado Springs, Colo.	D6b
Clifford, Sean	QB	6-2	218	7-14-98	Penn State	Cincinnati, Ohio	D5a
Cotton, Jeff (1)	WR	6-2	206	4-17-97	Idaho	Tucson, Ariz.	FA-22
Cox Jr., Brenton	LB	6-4	250	1-30-00	Florida	Stockbridge, Ga.	FA
Delance, Jean (1)	T	6-4	303	1-14-98	Florida	Mesquite, Texas	FA-22
DuBose, Grant	WR	6-2	201	6-20-01	Charlotte	Montgomery, Ala.	D7d
Etling, Danny (1)	QB	6-3	220	7-22-94	LSU	Terre Haute, Ind.	FA-21
Filiaga, Chuck	G	6-6	321	2-22-98	Minnesota	Aledo, Texas	FA
Ford, Tyrell (1)	CB	5-11	188	3-30-98	Waterloo	Niagara Falls, Ontario, Canada	ı FA
Goodson, Tyler (1)	RB	5-9	197	11-10-00	lowa	Suwanee, Ga.	FA-22
Hatcher, Broughton	LS	6-4	242	9-25-99	Old Dominion	Pageland, S.C.	FA
Heath, Malik	WR	6-2	213	3-31-00	Mississippi	Jackson, Miss.	FA
Hooper, William	CB	5-10	180	3-21-00	Northwestern State	Killeen, Texas	FA
Johnson Jr., Anthony	S	6-0	205	12-2-99	Iowa State	St. Petersburg, Fla.	D7c
Kraft, Tucker	TE	6-5	259	11-3-00	South Dakota State	Timber Lake, S.D.	D3
Lewan, Jason	DL	6-6	293	10-15-98	Illinois State	Yorkville, III.	FA
McDonald, Camren	TE	6-4	237	5-30-99	Florida State	Long Beach, Calif.	FA
Melton, Bo (1)	WR	5-11	189	5-18-99	Rutgers	Egg Harbor City, N.J.	FA-22
Moultrie, Antonio	DL	6-4	275	3-24-99	Miami (Fla.)	Pensacola, Fla.	FA
Musgrave, Luke	TE	6-6	253	9-2-00	Oregon State	Bend, Ore.	D2a
Nichols, Lew	RB	5-10	220	8-16-01	Central Michigan	Detroit, Mich.	D7b
Odumegwu, Kenneth	LB	6-6	259	11-29-00	(none)	Anambra State, Nigeria	FA
Pearson, Henry	FB	6-2	249	11-23-99	Appalachian State	Paramus, N.J.	FA
Phillips Jr., Jimmy	LB	6-1	232	4-27-00	Southern Methodist	Mesquite, Texas	FA
Reed, Jayden	WR	5-11	187	4-28-00	Michigan State	Naperville, III.	D2b
Sapp III, Benny	S	5-11	200	6-27-00	Northern Iowa	Eden Prairie, Minn.	FA
Scaife, DJ	С	6-3	321	2-17-00	Miami (Fla.)	Miami, Fla.	W(Mia)
Slayton, Chris (1)	DL	6-4	307	8-6-96	Syracuse	Crete, III.	W(SF)-21
Telfort, Kadeem	T	6-7	322	11-10-98	Alabama-Birmingham	Miami, Fla.	FA
Thomas, Kiondre (1)	CB	6-0	185	2-7-98	Kansas State	Fort Smith, Ark.	FA-22
Valentine, Carrington	CB	6-0	189	9-9-01	Kentucky	Cincinnati, Ohio	D7a
Van Ness, Lukas	LB	6-5	272	7-6-01	Iowa	Barrington, III.	D1
Watts, Duece	WR	6-1	196	12-23-99	Tulane	Petal, Miss.	FA
Whelan, Daniel (1)	Р	6-5	216	2-10-99	California-Davis	Rancho Mirage, Calif.	FA
Wicks, Dontayvion	WR	6-1	206	6-16-01	Virginia	Plaquemine, La.	D5b
Wilson, Emanuel	RB	5-11	226	5-8-99	Fort Valley State	Huntersville, N.C.	FA
Wooden, Colby	DL	6-4	273	12-21-00	Auburn	Lawrenceville, Ga.	D4

The term <u>NFL Rookle</u> is defined as a player who is in his first season of professional football and has not been on the roster of another professional football team for any regular-season or postseason games. A <u>Rookle</u> is designated by an "R" on NFL rosters. Players who have been active in another professional football league or players who have NFL experience, including either preseason training camp or being on an Active List or inactive List, or on Reserve/Injured or Reserve/Physically Unable to Perform for fewer than six regular-season games, are termed <u>NFL First-Year Players</u>. An <u>NFL First-Year Player</u> is designated by a "1" on NFL rosters. Thereafter, a player is credited with an additional year of experience for each season in which he accumulates six games on the Active List or Inactive List, or on Reserve/Injured or Reserve/Physically Unable to Perform.

Log on to www.packers.com for an up-to-date roster.







#### **National Football Conference** West Division

29899 Agoura Road Agoura Hills, CA 91301

Team Colors: Rams Royal and Sol

#### 2023 SCHEDULE

DDECEACON

PRESE/	ASON	
Aug. 12	L.A. Chargers	6:00 PM
	Las Vegas	
Aug. 26		
3		
REGULA	AR SEASON	
Sept. 10	at Seattle	1:25 PM
Sept. 17	San Francisco	1:05 PM
Sept. 25	at Cincinnati (Mon).	5:15 PM
Oct. 1	at Indianapolis	10:00 AM
Oct. 8		
Oct. 15		
Oct. 22	Pittsburgh	1:05 PM
Oct. 29	at Dallas	
Nov. 5	at Green Bay	10:00 AM
	BYE	
Nov. 19	Seattle	1:25 PM
Nov. 26	at Arizona	1:05 PM
Dec. 3	Cleveland	1:25 PM
Dec. 10	at Baltimore	10:00 AM
Dec. 17	Washington	1:05 PM
Dec. 21	New Orleans (Thu)	5:15 PM
Dec. 31	at N.Y. Giants	10:00 AM
TBD	at San Francisco	TBD
	s PT; During the Flex	
	ows, the games initial	
	ınday Night Football,	
	Football, and Thursd	
	all are tentatively sch	neduled and
subje	ct to change.	

Stadium: SoFi Stadium 1001 S. Prairie Ave. Inglewood, CA 90301

Opened: 2020 Capacity: 71,500

Playing Surface: Artificial Turf (Hellas 44oz. Matrix System)

Training Camp: UC Irvine

Irvine, CA 92697

#### CLUB OFFICIALS

Owner/Chairman: E. Stanley Kroenke Chief Operating Officer: Kevin Demoff General Manager: Les Snead Vice President, Football & Business Administration: Tony Pastoors

Administration: Todd Davis, Eric Dickerson, Communications: Artis Twyman, Joanna Hunter, Chase Isaacs, Qadeer Morgan, Tyanna James, Tatum Texada

Community Affairs and Engagement: Molly Higgins, Maria Camacho, Keely Fimbres, Zach Kinkeade, Johnathan Franklin Employee Experience: Oracio Galindo Equipment: Brendan Burger, Stephen Hale, Derek Norman, Kevin Blank Finance: Jeff Brewer, Michael Brandi Football Information: Kassandra Garcia, Ryan Garlisch, Jake Temme, Sarah Bailey, Matthew Shearin

International: Stephanie Cheng Marketing: Kathryn Frederick, Marissa Daly, Margaret Plouffe, Sarah Schuler, Marty Turman, Lexi Vonderlieth, Cory Befort, Jory Hirsh Nutrition: Joey Blake Operations: Sophie Harlan, Vincent Hug,

Chris Hawes, Alexandria Hill

Partnerships: Jennifer Prince, Jason Griffiths, Mike O'Keefe, Brittany Ramos, Athena Chen, Alec Spivack, Chris Edwards, Tyler Potts, Michelle Gable Player Affairs: Jacques McClendon, Jon

Marc Carrier, Casey Africano Player Personnel: Taylor Morton, Brian Xanders, Ray Farmer, Chris Driggers,

James Gladstone, Nicole Blake, JW Jordan, John McKay, Ted Monago Sports Medicine and Performance: Reggie Scott, Byron Cunningham, Justin Lovett,

Zach Witherspoon, John Griffin, Pete Ruby, Jon Hernandez, Mark Dydasco, Lawrence Jones

Technology: Skarpi Hedinsson, Jeff Graves, Boomer Williams, Eniko Somogyi Ticketing: Dan August, Hadley Rossitter, Meagan Roberts, Steven Moore,

Austin Soulard Video: Dan Dmytrisin, Colby Yanagi, Lauren Blonien, James MacRae, Kimo Shearin

#### COACHING HISTORY

Cleveland 1937-45, Los Angeles 1946-94/2016-present St. Louis 1995-2015

(630-619-21)

Records includ	de postseason games	
1937-38	Hugo Bezdek*	1-13-0
1938	Art Lewis	
1939-42	Earl (Dutch) Clark	.16-26-2
1944	Aldo (Buff) Donelli	
1945-46	Adam Walsh	16-5-1
1947	Bob Snyder	6-6-0
1948-49	Clark Shaughnessy	14-8-3
1950-52	Joe Stydahar**	19-9-0
1952-54	Hamp Pool	.23-11-2
1955-59	Sid Gillman	
1960-62	Bob Waterfield***	9-24-1
1962-65	Harland Svare	.14-31-3
1966-70	George Allen	.49-19-4
1971-72	Tommy Prothro	
1973-77	Chuck Knox	.57-20-1
1978-82	Ray Malavasi	
1983-91	John Robinson	.79-74-0
1992-94	Chuck Knox	.15-33-0
1995-96	Rich Brooks	.13-19-0
1997-99	Dick Vermeil	
2000-05	Mike Martz****	.56-36-0
2005	Joe Vitt	
2006-08	Scott Linehan#	.11-25-0
2008	Jim Haslett	2-10-0
2009-11	Steve Spagnuolo	
2012-16	Jeff Fisher##	.31-45-1
2016	John Fassel	0-3-0
2017-	Sean McVay	.67-41-0
* Release	d after three games in 1039	

Released after three games in 1938 \*\* Resigned after one game in 1952

\*\*\* Resigned after eight games in 1962 \*\*\*\* Took medical leave after five games in 2005 # Released after four games in 2008

## Released after 13 games in 2016

## PAID ATTENDANCE, 2022

648,602 (2016)

Home 633,352 Away 545.336 Total 1,178,688 Single-game home record, 88,161 (9/16/16) Single-season home record,

### 2023 DRAFT CHOICES

Rd	Name	Pos	College
2	Steve Avila	G	TCU
3	Byron Young	LB	Tennessee
3	Kobie Turner	DT	Wake Forest
4	Stetson Bennett	QB	Georgia
5	Nick Hampton	LB	Appalachian State
5	Warren McClendon	Τ	Georgia
5	Davis Allen	TE	Clemson
5	Puka Nacua	WR	Brigham Young
6	Tre'Vius Tomlinson	DB	TCU
6	Ochaun Mathis	LB	Nebraska
6	Zach Evans	RB	Mississippi
7	Ethan Evans	Ρ	Wingate
7	Jason Taylor	DB	Oklahoma State
7	Desigan Johnson	DT	Toledo





### **2022 TEAM RECORD**

DECIII A	R SEASON (5-12)	
Date	Opponent	Result
Sept. 8	BUFFALO	L 10-31
Sept. 18	ATLANTA	W 31-27
Sept. 25	at Arizona	W 20-12
Oct. 3	at San Francisco	L 9-24
Oct. 9	DALLAS	L 10-22
Oct. 16	CAROLINA	W 24-10
Oct. 30	SAN FRANCISCO	L 14-31
Nov. 6	at Tampa Bay	L 13-16
Nov. 13	ARIZONA	L 17-27
Nov. 20	at New Orleans	L 20-27
Nov. 27	at Kansas City	L 10-26
Dec. 4	SEATTLE	L 23-27
Dec. 8	LAS VEGAS	W 17-16
Dec. 19	at Green Bay	L 12-24
Dec. 25	DENVER	W 51-14
Jan. 1	at L.A. Chargers	L 10-31
Jan. 8	at Seattle (OT)	L 16-19

### SCORE BY PERIODS

 Team
 76
 108
 52
 71
 0
 307

 Opponents
 71
 110
 79
 121
 3
 —
 384

### 2022 TEAM STATISTICS

ZUZZ TEAWI STAT	131163	
	Team	Opp.
Total First Downs	293	331
Rushing	89	106
Passing	181	203
Penalty	23	22
3rd Down: Made/Att	83/211	84/208
3rd Down Pct.	39.3	40.4
4th Down: Made/Att	15/19	13/20
4th Down Pct.	78.9	65.0
Possession Avg.	29:39	30:21
Total Net Yards	4769	5798
Avg. Per Game	280.5	341.1
Total Plays	1001	1049
Avg. Per Play	4.8	5.5
Net Yards Rushing	1661	1956
Avg. Per Game	97.7	115.1
Total Rushes	411	455
Net Yards Passing	3108	3842
Avg. Per Game	182.8	226.0
Sacked/Yards Lost	59/398	38/250
Gross Yards	3506	4092
Att./Completions	531/347	556/375
Completion Pct.	65.3	67.4
Had Intercepted	15	16
Punts/Average	73/47.0	59/47.6
Net Punting Avg.	73/40.8	59/42.5
Penalties/Yards	76/655	82/691
Fumbles/Ball Lost	16/8	15/6
Touchdowns	32	39
Rushing	15	12
Passing	16	23
Returns	1	4

# 2022 INDIVIDUAL STATISTICS

PASSING	Att	Cmp	Yds	Cmp%	Yds/Att	TD	TD%	Int	Int%	LG	Sk/Lost	Rtng
Stafford	303	206	2087	68.0	6.89	10	3.3	8	2.6	75t	29/208	87.4
Mayfield	129	82	850	63.6	6.59	4	3.1	2	1.6	39	17/91	86.4
Wolford	62	38	390	61.3	6.29	1	1.6	3	4.8	30	7/49	64.6
Perkins	34	19	161	55.9	4.74	1	2.9	2	5.9	20	6/50	53.7
Dixon	2	2	18	100.0	9.00	0	0.0	0	0.0	12	0/0	104.2
Kupp	1	0	0	0.0	0.00	0	0.0	0	0.0		0/0	39.6
Team	531	347	3506	65.3	6.60	16	3.0	15	2.8	75t	59/398	82.3
Opponents	556	375	4092	67.4	7.36	23	4.1	16	2.9	57t	38/250	90.8

	TD	TD	TD	TD				
SCORING	Tot	Ru	Rec	Rt	PAT	FG	Saf	Pts
Gay	0	0	0	0	31/32	28/30	0	115
C.Akers	7	7	0	0			0	42
Kupp	7	1	6	0			0	42
Henderson	3	3	0	0			0	18
Higbee	3	0	3	0			0	18
Jefferson	3	0	3	0			0	18
Al.Robinson	3	0	3	0			0	18
Atwell	2	1	1	0			0	12
M.Brown	1	1	0	0			0	6
Durant	1	0	0	1			0	6
Skowronek	1	1	0	0			0	6
Stafford	1	1	0	0			0	6
Team	32	15	16	1	31/32	28/30	0	307
Opponents	39	12	23	4	36/36	36/40	1	384

Opponents 39 12 23 4 36/36 36/40 1 384 2-Pt Conv: Team 0-0. Opponents 2-3.

RUSHING	No.	Yds	Avg	LG	TD
C.Akers	188	786	4.2	42	7
Henderson	70	283	4.0	23	3
K.Williams	35	139	4.0	17	0
Perkins	19	90	4.7	23	0
M.Brown	18	81	4.5	23t	1
Powell	17	80	4.7	20	0
Kupp	9	52	5.8	20t	1
Mayfield	15	37	2.5	11	0
Atwell	9	34	3.8	11t	1
Wolford	8	32	4.0	14	0
Rivers	9	21	2.3	5	0
Skowronek	1	17	17.0	17t	1
Stafford	13	9	0.7	4	1
Team	411	1661	4.0	42	15
Opponents	455	1956	4.3	72t	12

-  -  -  -  -  -  -  -  -  -  -  -  -  -					
RECEIVING	No.	Yds	Avg	LG	TD
Kupp	75	812	10.8	75t	6
Higbee	72	620	8.6	26	3
Skowronek	39	376	9.6	32	0
Al.Robinson	33	339	10.3	29	3
Jefferson	24	369	15.4	39	3
Powell	24	156	6.5	16	(
Atwell	18	298	16.6	62t	1
Henderson	17	102	6.0	15	(
C.Akers	13	117	9.0	18	(
K.Williams	9	76	8.4	15	(
Hopkins	7	109	15.6	22	(
M.Brown	5	37	7.4	13	(
Rivers	5	29	5.8	14	(
Blanton	2	35	17.5	28	(
Trammell	2	13	6.5	8	(
Gervase	1	12	12.0	12	(
Harris	1	6	6.0	6	0

Team

Opponents

INTERCEPTIONS	No.	Yds	Avg	LG	TD
Ramsey	4	53	13.3	28	0
Durant	3	151	50.3	85t	1
Rapp	2	18	9.0	18	0
Wagner	2	13	6.5	13	0
Scott	2	0	0.0	0	0
Hill	1	5	5.0	5	0
Jones	1	0	0.0	0	0
Lewis	1	0	0.0	0	0
Team	16	240	15.0	85t	1
Opponents	15	2/13	16.2	52	2

 PUNTING
 No.
 Vds
 Avg
 Net TB
 In20
 LG
 B

 Dixon
 71
 3434
 48.4
 40.8
 4
 19
 67
 2

 Team
 73
 3434
 47.0
 40.8
 4
 19
 67
 2

 Opponents
 59
 2810
 47.6
 42.5
 6
 27
 74
 0

PUNT RETURNS	Ret	FC	Yds	Avg	LG	TD
Powell	24	19	177	7.4	22	0
Gervase	1	0	1	1.0	1	0
Ramsey	0	0	5		5	0
Team	25	19	183	7.3	22	0
Onnonents	36	1/1	372	10.3	22	0

KICKOFF					
RETURNS	No.	Yds	Avg	LG	TD
Powell	30	605	20.2	34	0
Higbee	1	7	7.0	7	0
Hoecht	1	22	22.0	22	0
Yeast	1	29	29.0	29	0
Team	33	663	20.1	34	0
Opponents	15	345	23.0	52	0

# GOALS 1-19 20-29 30-39 40-49 50+ Gay 0/0 9/9 8/8 4/4 7/9 Team 0/0 9/9 8/8 4/4 7/9 Opponents 0/0 11/11 12/12 10/13 3/4

SACKS No.	
<b>SACKS No.</b> Floyd	
Wagner	
Donald	
Hoecht4.5	
Gaines	
Murchison	
Ramsey	
Copeland1.0	
Durant	
Hollins	
Lake	
Lewis1.0	
J.Williams	
Team	
Opponents 59.0	



347 3506 10.1 75t 16

375 4092 10.9 57t 23



#### 2023 COACHING STAFF

Sean McVay, Head Coach

Pro Career: Named the 23rd full-time head coach in franchise history on Jan. 12, 2017. McVay became the youngest head coach in modern NFL history. The Rams finished 5-12 in 2022 after an injury-riddled team forced young players to step up. The stars aligned in 2021 as McVay and the Rams went "all in" to win Super Bowl LVI. He finished the regular season 12-5 and became the voungest head coach in NFL history to win a Super Bowl. In 2020, McVay and the Rams posted a 10-6 record, McVay's fourth-consecutive winning season, and earned his third playoff berth in his first four seasons. During the 2019 season the Rams posted a 9-7 record, the third-straight winning season under McVay. In 2018, his second season as head coach, the Rams won 13 games, tied for the second-most single-season wins in franchise history, and competed in the organization's fourth Super Bowl. In his first season in 2017, the Rams won seven more games than the previous season, went from last in the league in scoring to first, and made their first postseason appearance in 13 years. Prior to joining the Rams, McVay was the offensive coordinator (2014-16), tight ends coach (2011-13) and offensive assistant (2010) in Washington. McVay joined Washington prior to 2010 after an undefeated regular season with the Florida Tuskers of the United Football League. The Tuskers finished a perfect 6-0 before losing in the UFL's inaugural championship game. McVay originally entered the National Football League as an offensive assistant with the Tampa Bay Buccaneers. Career record: 67-41-0. Background: Played wide receiver at Miami (Ohio). No pro playing experience. His grandfather, John McVay, served in various administrative roles, including director of research development for the New York Giants (1976) and vice president/director of football operations for the San Francisco 49ers (1983-94), as well as serving as general manager one year in San Francisco (1998-99). John McVay oversaw five Super Bowl championship squads and earned induction into the 49ers Hall of Fame in 2013

**Personal**: Born Jan. 24, 1986, in Marietta, Ga. Son of Tim and Cindy McVay. Has one brother, Ryan.

#### ASSISTANT COACHES

Chris Beake, secondary coach; born Sept. 10, 1972; Kansas City, Mo. Quarterback Air Force 1990-92. No pro playing experience. College coach: Air Force 1994. Pro coach: San Francisco 49ers 1998-2003, Atlanta Falcons 2004-06, Seattle Seahawks 2008-09, Cleveland Browns 2011-12, Denver Broncos 2013-21. Joined Rams in 2022.

Kenneth Black, offensive assistant; born Oct. 5, 1988; Jacksonville, Fla. Quarterback Western Kentucky 2006-08, Prairie View 2009-10. No pro playing experience. College coach: Prairie View 2013-18, Florida A&M 2019-21. Pro coach: Joined Rams in 2022.

Chase Blackburn, special teams coordinator; born June 10, 1983; Bellefontaine, Ohio. Linebacker/defensive end Akron 2002-04, Pro linebacker New York Giants 2005-12, Carolina Panthers 2013-14. No college coaching experience. Pro coach: Carolina Panthers 2016-21, Tennessee Titans 2022. Joined Rams in 2023.

Nick Caley, tight ends; born Jan 22, 1983; Canton, Ohio. Attended John Carroll. No college or pro playing experience. College coach: John Carroll 2005, Akron 2006-07, Auburn 2008, Iowa State 2009-11, Eattenn Illinois 2012, Arkansas 2013, Florida Atlantic 2014. Pro coach: New England Patriots 2015-22. Joined Rams in 2023.

AC Carter, assistant defensive line; born June 21, 1993; New Orleans, La. Defensive lineman Nicholls State 2012-15. No pro playing experience. College coach: Eastern Illinois 2017-2018, Hampton 2019, Kansas 2020-21. Pro coach: Denver Broncos 2022. Joined Rams in 2023.

Joe Coniglio, outside linebackers; born May 28, 1986; Rockford III. Defensive end Miami (Ohio) 2004-08. No pro playing experience. College coach: Kent State 2009-11 and 2019-20, Northern Michigan 2013, Rhode Island 2014-18, Navy 2021-22. Pro coach: Joined Rams in 2023.

Ron Gould, running backs; born Sept. 15, 1965; Tucson, Ariz. Defensive back Oregon 1987, Wichita State 1986, Scottsdale CC 1984-85. No pro playing experience. College coach: Oregon 1990-91, Portland State 1992, Boise State 1993-96, California 1997-2012, UC Davis 2013-16, Stanford 2017-22. Pro coach: Joined Rams in 2023.

Mike Harris, defensive assistant; born July 7, 1993; Bethlehem, Pa. Wide receiver Muhlenberg 2011-14. No pro playing experience. College coach: Wilkes 2015-17, Muhlenberg 2018, John Carroll 2022. Pro coach: Chicago Bears 2019-21. Joined Rams in 2023.

Eric Henderson, run game coordinator/defensive line; born Jan. 8, 1983; New Orleans, La. Defensive end Georgia Tech 2001-05. Pro defensive end Cincinnati Bengals 2006-08, Las Vegas Locomotives (UFL) 2009-11. College coach: Georgia Military College 2012, Oklahoma State 2013-15, Texas-San Antonio 2016. Pro coach: Los Angeles Chargers 2017-18. Joined Rams in 2019.

Nick Jones, offensive assistant; born July 5, 1985; Bowdon, Ga. Offensive lineman Georgia 2003-06. Pro offensive lineman Seattle Seahawks 2007-09. College coach: Georgia 2010-11, Coastal Carolina 2012-17, Air Force 2018, Colorado State 2019. Pro coach: Atlanta Falcons 2020. Joined Rams in 2021. Zak Kromer, assistant offensive line; born May 1, 1994; Rosemary Beach, Fla. Attended Oklahoma. No college or pro playing experience. No college coaching experience. Pro coach: Buffalo Bills 2016. Joined Rams in 2017.

Mike LaFleur, offensive coordinator; born March 3, 1987; Mount Pleasant, Mich. Quarterback/safety Elmhurst 2006-08. No pro playing experience. College coach: Elmhurst 2010, St. Joseph's (Ind.) 2011-12, Davidson 2013. Pro coach: Cleveland Browns 2014, Atlanta Falcons 2015-16, San Francisco 49ers 2017-20, New York Jets 2021-22. Iniped Rams in 2023.

Jimmy Lake, assistant head coach; born Sept. 17, 1976; Walnut Creek, Ca. Eastern Washington 1995-98 and 2014-21, Boise State 2012-13. No pro playing experience. College coach: Eastern Washington 1999-2003, Washington 2004 and 2014-21, Montana State 2005. Pro coach: Tampa Bay Buccaneers 2006-07 and 2010-11, Detroit Lions 2008. Joined Rams in 2023.

Raheem Morris, defensive coordinator; born Sept. 3, 1976; Irvington, N.J. Safety Hofstra 1994-97. Nor playing experience. College coach: Hofstra 1998 and 2000-01, Cornell 1999, Kansas State 2006. Pro coach: Tampa Bay Buccaneers 2002-05 and 2007-11 (head coach 2009-11), Washington Redskins 2012-13, Atlanta Falcons 2015-20 (interim head coach 11 games 2020). Joined Rams in 2021

Jake Peetz, pass game specialist; born April 5, 1983; O'Neill, Neb. Defensive back/long snapper Nebraska 2003-05. No pro playing experience. College coach: Santa Barbara CC 2006, UCLA 2007, Alabama 2013 and 2018, LSU 2021. Pro coach: Jacksonville Jaguars 2012, Washington Redskins 2014, Oakland Raiders 2015-17, Carolina Panthers 2019-0. Joined Rams in 2022.

Aubrey Pleasant, defensive backs/pass game coordinator; born Aug. 20, 1986; Flint, Mich. Defensive back Wisconsin 2005-08. No pro playing experience. College coach: Michigan 2011-12. Pro coach: Washington Redskins 2013-16, Los Angeles Rams 2017-20, Detroit Lions 2021, Green Bay Packers 2022. Joined Rams in 2023.

Zac Robinson, quarterbacks/pass game coordinator; born Sept. 29, 1986; Edmond, Okla. Quarterback Oklahoma State 2006-09. Pro quarterback Seattle Seahawks 2010, Detroit Lions 2010, Cincinnati Bengals 2013. No college coaching experience. Pro coach: Joined Rams in 2019.

Chris Shula, linebackers/pass rush coordinator; born Feb. 5, 1986; Cooper City, Fla. Linebacker Miami (Ohio) 2004-08. No pro playing experience. College coach: Ball State 2010, Indiana 2011-13,





John Carroll 2014. Pro coach: San Diego Chargers 2015-16. Joined Rams in 2017.

Jeremy Springer, assistant special teams; born Feb. 22, 1989; Los Fresnos, Texas. Linebacker Texas-El Paso 2007-11. No pro playing experience. College coach: Texas A&M 2015-17, Arizona 2018-20, Marshall 2021. Pro coach: Joined Rams in 2022.

Ryan Wendell, offensive line; born March 4, 1986; Diamond Bar, Calif. Offensive lineman Fresno State 2004-2007. Pro offensive lineman New England Patriots 2008-16. No college coaching experience. Pro coach: Buffalo Bills 2019-22. Joined Rams in 2023. Eric Yarber, wide receivers; born Sept. 22, 1963; Chicago, Ill. Wide receiver Los Angeles Valley JC 1982-83 and Idaho 1984-85. Pro wide receiver Washington Redskins 1986-87. College coach: Idaho 1996, Nevada-Las Vegas 1997, Oregon State 1999-2002, Washington 2005-06, Arizona State 2007-09, UCLA 2012-16. Pro coach: Seattle Seahawks 1998, San Francisco 49ers 2003-04, Tampa Bay Buccaneers 2011. Joined Rams in

### **RECORD HOLDERS**

INDIVIDUAL RECORD	S—CAREER
Rushing (Yds.)	Steven Jackson, 2004-12
Passing (Yds.)	Jim Everett, 1986-93
Passing (TDs)	Roman Gabriel, 1962-72
Receiving (No.)	Isaac Bruce, 1994-2007
Receiving (Yds.)	Isaac Bruce, 1994-2007
Interceptions	Ed Meador, 1959-70
Punting (Avg.)	Johnny Hekker, 2012-21
Punt Return (Avg.)	Benny Cunningham, 2013-16 27.1
Kickoff Return (Avg.)	Ron Brown, 1984-89, 1991
Field Goals	Jeff Wilkins, 1997-2007
Touchdowns (Tot.)	Marshall Faulk, 1999-2005 85
Points	Jeff Wilkins, 1997-2007
*Sacks	Aaron Donald, 2014-22

INDIVIDO/IL ILLOOILE	ON ON OLE DE NOON
Rushing (Yds.)	Eric Dickerson, 1984
Passing (Yds.)	Matthew Stafford, 2021 4,886
Passing (TDs)	Kurt Warner, 1999
	Matthew Stafford, 2021 41
Receiving (No.)	Cooper Kupp, 2021
Receiving (Yds.)	Cooper Kupp, 2021
Interceptions	Dick (Night Train) Lane, 1952 **14
Punting (Avg.)	Donnie Jones, 2008 50.0
Punt Return (Avg.)	Woodley Lewis, 1952
Kickoff Return (Ava.)	Verda (Vitamin T) Smith, 1950 33.7

INDIVIDUAL RECORDS—SINGLE SEASON

# INDIVIDUAL RECORDS—SINGLE GAME

INDIVIDUAL RECORL	JS—SINGLE GAME
Rushing (Yds.)	Willie Ellison, 12-5-71247
Passing (Yds.)	Norm Van Brocklin, 9-28-51 **554
Passing (TDs)	Many times
	Last time by Jared Goff, 9-27-18
Receiving (No.)	Tom Fears, 12-3-50
Receiving (Yds.)	Willie Anderson, 11-26-89 **336
Interceptions	Many times
	Last time by Keith Lyle, 12-15-96
Field Goals	Greg Zuerlein, 10-1-17
Touchdowns (Tot.)	Many times
	Last time by Todd Gurley, 12-17-17
Points	Many times
	Last time by Todd Gurley, 12-17-17
*Sacks	Gary Jeter, 9-18-88

\*Sacks became an official statistic in 1982 \*\*NFL Record



Field Goals

Points

\*Sacks

Touchdowns (Tot.)



20	23 VETERAN RO	STE	2							
		_				NFL				'22 Games/
	Name	Pos.		Wt.			College	Hometown	How Acq.	Starts
3	Akers, Cam		5'10	217		3	Florida State	Clinton, Miss.	D2A-20	15/9
55	Allen, Brian	OC			10/11/1995	6	Michigan State	Hinsdale, III.	D4A-18	7/7
72	Anchrum Jr., Tremayne	OG		314		2	Clemson	Powder Springs, Ga.	D7C-20	2/1
61	Arcuri, AJ	OT		320	8/13/1997	2	Michigan State	Powell, Ohio	D7C-22	8/1
5	Atwell, Tutu	WR		165	10/7/1999	3	Louisville	Miami, Fla.	D2-21	13/4
95	Brown III, Bobby	DT	6'4	324	8/7/2000	3	Texas A&M	Arlington, Texas	D4A-21	9/1
90	Brown, Earnest		6'5	270	1/8/1999	2	Northwestern	Aubrey, Texas	D5-21	5/3
93	Copeland, Marquise	DT	6'2	287	5/9/1997	3	Cincinnati	Cleveland, Ohio	FA-19	13/1
99	Donald, Aaron	DT	6'1	280	5/23/1991	10	Pittsburgh	Pittsburgh, Pa.	D1B-14	11/11
14	Durant, Cobie		5'11	180	2/9/1998	2	South Carolina State	Lamar, S.C.	D4-22	13/1
4	Fuller, Jordan		6'2	203	3/4/1998	4	Ohio State	Old Tappan, N.J.	D6-20	3/1
44	Hardy, Daniel	LB	6'3	240	12/15/1998	2	Montana State	Beaverton, Ore.	D7A-22	6/0
79	Havenstein, Rob	OT	6'8	330	5/13/1992	9	Wisconsin	Mount Airy, Md.	D2-15	17/17
89	Higbee, Tyler	TE	6'6	255	1/1/1993	8	Western Kentucky	Clearwater, Fla.	D4A-16	17/17
97	Hoecht, Michael	DT	6'4	310	10/5/1997	3	Brown	Oakwood, Ohio	FA-20	17/6
88	Hopkins, Brycen	TE	6'4	245	3/27/1997	4	Purdue	Nashville, Tenn.	D4-20	14/1
35	Hummel, Jacob	LB	6'1	235	1/4/1999	2	Iowa State	West Des Moines, Iowa	FA-22	7/0
77	Jackson, Alaric	OT	6'7	285	7/14/1998	3	Iowa	Detroit, Mich.	FA-21	8/6
12	Jefferson, Van	WR	6'1	200	7/26/1996	4	Florida	Brentwood, Tenn.	D2B-20	11/9
14	Johnson, Tyler	WR	6'1	205	8/25/1998	3	Minnesota	Minneapolis, Minn.	FA-23	2/0*
22	Jolly, Shaun	DC	5'9	180	10/17/1998	2	Appalachian State	Stone Mountain, Ga.	FA-22	2/0
53	Jones, Ernest	LB	6'2	230	11/22/1999	3	South Carolina	Waycross, Ga.	D3-21	17/11
1	Kendrick, Derion	DC	6'0	190	8/24/2000	2	Georgia	Rock Hill, S.C.	D6B-22	15/6
10	Kupp, Cooper	WR	6'2	208	6/15/1993	7	Eastern Washington	Yakima, Wash.	D3A-17	9/9
37	Lake, Quentin	DS	6'1	201	1/29/1999	2	UCLA	Santa Ana, Calif.	D6A-22	9/0
26	LeCounte, Richard	CB	5'11	196	9/11/1998	2	Georgia	Riceboro, Ga.	FA-22	1/0*
84 t	- Long, Hunter	TE	6'5	253	8/19/1998	3	Boston College	Exeter, N.H.	T(Mia)-22	9/0*
82	McCutcheon, Lance	WR	6'3	202	2/28/1999	2	Montana State	Bozeman, Mont.	FA-22	9/1
52	Murchison, Larrell	DT	6'2	297	4/24/1997	4	North Carolina State	Elizabethtown, N.C.	W(Ten)-22	3/0
70	Noteboom, Joe	OT	6'5	321	6/19/1995	6	TCU	Plano, Texas	D3-18	6/6
30	Rivers, Ronnie	RB	5'9	195	1/31/1999	2	Fresno State	Brentwood, Calif.	FA-22	8/1
8	Rochell, Robert		6'2	195	4/26/1998	3	Central Arkansas	Shreveport, La.	D4B-21	17/0
56	Rozeboom, Christian	LB	6'2	230	1/30/1997	3	South Dakota State	Sioux Center, Iowa	FA-21	17/0
11	Rypien, Brett	QB	6'2	202	7/9/1996	5	Boise State	Spokane, Wash.	FA-23	4/2*
65	Shelton, Coleman	OG		299	7/28/1995	5	Washington	Pasadena, Calif.	FA-19	13/13
18	Skowronek, Ben	WR		224	6/27/1997	3	Notre Dame	Fort Wayne, Ind.	D7B-21	14/11
9	Stafford, Matthew	QB		220	2/7/1988	15	Georgia	Highland Park, Texas	T(Det)-21	9/9
96	Thomas II, Keir		6'2	275	1/25/1998	2	Florida State	Miami, Fla.	FA-22	8/0
57	Thomas, Zachary	OT		300	5/26/1998	2	San Diego State	Carlsbad, Calif.	FA-22	1/0
81	Trammell, Austin		5'10	185	7/4/1998	2	Rice	Alexandria, La.	FA-22	6/0
92	Williams, Jonah		6'5	275	8/17/1995	3	Weber State	Meridian, Idaho	FA-21	16/6
23	Williams, Kyren	RB		194	8/26/2000	2	Notre Dame	Kirkwood, Mo.	D5-22	10/0
20	winding, Kyron	IVD	5 /	174	5/20/2000	-	Note Danie	Kirkwood, Ivio.	DJ-22	10/0

<sup>\*</sup> LeCounte played one game with Cleveland; Johnson played two games with Houston; Long played nine games with Mlami; Rypien played four games with Denver.

2

DB 5'10 195 5/8/1999

Kansas State

Greenwood, Ind.

D7B-22

## t - Rams traded for Long (MIA).

2 Yeast, Russ

Players lost through unrestricted free agency (11): P Riley Dixon (DEN, 17 games in '22); OL David Edwards (BUF, four); DL Greg Gaines (TB, 16); K Matt Gay (IND, 17); DB David Long (LV, 12); QB Baker Mayfield (TB, five); LS Matt Orzech (GB, 17); WR Brandon Powell (MIN, 17); DB Taylor Rapp (BUF, 16); DL A'Shawn Robinson (NYG, 10); DB Nick Scott (CIN, 16).

Also played with Rams in '22—TE Kendall Blanton (four games), OL Chandler Brewer (six), DB Terrell Burgess (seven), TE Roger Carter (one), DB TJ Carter (one), G Bobby Evans (12), OLB Leonard Floyd (17), RB Jake Funk (five), LB Jake Gervase (14), DB Grant Haley (four), WR Jacob Harris (seven); RB Darrell Henderson (10), OLB Justin Hollins (10), ILB Travin Howard (one), G Jeremiah Kolone (five), OLB Terrell Lewis (seven), DE Takkarist McKinley (four), TE Jared Pinkney (four), DE Brayden Thomas (one), ILB Bobby Wagner (17), QB John Wolford (three).



13/1



#### FIRST-YEAR ROSTER

Name	FIRST-YEAR ROS	STER						
Anyalebechi, Kelechi   LIB   6'0   240   9/21/2000   Incarnate Word   Pearland, Texas   FA   Avila, Steve   OG   6'3   332   101/6/1999   TCU   Arlington, Texas   D2   Bennett, Stetson   OB   5'111   190   10/28/1997   Georgia   Allanla, Ga.   D4   Brown, Tanner   K   6'0   177   12/28/1999   Oklahoma State   Santa Clarita, Calif.   FA   FA   FA   FA   FA   FA   FA   F	Name	Pos.	Ht.	Wt.	Birthdate	College	Hometown	How Acq.
Avifa, Sleve	Allen, Davis	TE	6'6	245	2/3/2001	Clemson	Calhoun, Ga.	D5
Bennett, Stetson	Anyalebechi, Kelechi	ILB	6'0	240	9/21/2000	Incarnate Word	Pearland, Texas	FA
Bruss, Logan (1)	Avila, Steve	OG	6'3	332	10/16/1999	TCU	Arlington, Texas	D2
Bruss, Logan (1)	Bennett, Stetson	QB	5'11	190	10/28/1997	Georgia	Atlanta, Ga.	D4
Burmeister, Braxton	Brown, Tanner	K	6'0	177	12/28/1999	Oklahoma State	Santa Clarita, Calif.	FA
Carter, T.J. (1)         DE         6'4         289         9/15/1998         Kentucký         Mableton, Ga.         FA-22           Davis, Timarcus         CB         6'0         180         6/6/1998         Arizona State         College Stalton, Texas         FA           Davis, Tyon         CB         6'0         210         6/25/2001         Mississippi State         Montgomery, Ala.         FA           Dunn II, Christopher         K         5'8         175         6/27/1999         North Carolina State         Lexington, N.C.         FA           Evans, Tiyon         RB         5'9         225         6/17/2001         Ususville         Hartsville, S.C.         FA           Evans, Elhan         P         6'3         231         7/19/2001         Wingate         Mt. Airy, N.C.         D7           Evans, Elhan         P         6'3         235         4/5/2000         Michigan         Rochester Hills, Mich.         W(NO)           Hadyon, Nick         LB         6'3         235         4/5/2000         Appalachian State         Anderson, S.C.         D5           Indje, Tanner         DS         5'8         179         10/29/1999         North Carolina State         Orlando, Fla.         FA           <	Bruss, Logan (1)	OG	6'5	309	10/6/1998	Wisconsin	Kimberly, Wis.	D3-22
Davis, Timarcus         CB         6'0         180         6/6/1998         Arizona State         College Station, Texas         FA           Davis, Tyon         CB         6'0         180         5/22/1999         Tulsa         Putnam City, Okla.         FA           Duncan, Collin         DS         6'0         210         6/52/2001         Mississispli State         Month Ontogroup         Ala.         FA           Dunn II, Christopher         K         5'8         175         6/27/1999         North Carolina State         Lexington, N.C.         FA           Evans, Eihan         P         6'3         231         7/19/2001         Louisville         Hartsville, S.C.         FA           Evans, Eihan         P         6'3         231         7/19/2001         Mississippi         Houston, Taxas         D6           Gray, Vincent         DB         6'2         192         12/28/1999         Michigan         Rochester Hills, Mich.         W(NO)           Hampton, Nick         LB         6'3         235         4/5/2000         Appalachian State         Adreson, S.C.         D5           Hudson, Tyler         WR         6'1         10/11/2000         Louisville         Spring, Texas         FA           J	Burmeister, Braxton	WR	6'0	200	9/19/1998	San Diego State	La Jolla, Calif.	FA
Davis, Tyon	Carter, T.J. (1)	DE	6'4	289	9/15/1998	Kentucky	Mableton, Ga.	FA-22
Duncan, Collin   DS   6'0   210   6/25/2001   Mississippi State   Montgomery, Ala.   FA	Davis, Timarcus	CB	6'0	180	6/6/1998	Arizona State	College Station, Texas	FA
Dunn II, Christopher   K   5/8   17/5   6/27/1999   North Carolina State   Lexington, N.C.   FA	Davis, Tyon	CB	6'0	180	5/22/1999	Tulsa	Putnam City, Okla.	FA
Evans Jr., Tiyon	Duncan, Collin	DS	6'0	210	6/25/2001	Mississippi State	Montgomery, Ala.	FA
Evans, Ethan	Dunn II, Christopher	K	5'8	175	6/27/1999	North Carolina State	Lexington, N.C.	FA
Evans, Zach	Evans Jr., Tiyon				6/17/2001	Louisville	Hartsville, S.C.	
Gray, Vincent   DB   6'2   192   12/28/1999   Michigan   Rochester Hills, Mich.   W(NO)   Hampton, Nick   LB   6'3   235   4/5/2000   Appalachian State   Anderson, S.C.   D5   Hudson, Tyler   WR   6'2   197   9/11/2000   Louisville   Spring, Texas   FA   Ingle, Tanner   DS   5'8   179   10/29/1999   North Carolina State   Orlando, Fla.   FA   James Jr., Sam   WR   5'11   185   10/31/1999   West Virginia   Richmond Hill, Ga.   FA   Johnson, Desjuan   DE   6'3   252   9/2/1999   Toledo   Detroit, Mich.   D7   Johnson, Quindell   DS   6'0   201   11/5/1999   Memphis   New Orleans, La.   FA   Jones, Jordan   CB   5'10   186   10/23/1999   Rhode Island   Brooklyn, N.Y.   FA   Maginn, Sean   OC   6'3   298   2/17/1999   Wase Forest   Suwanee, Ga.   FA   Mathis, Ochaun   LB   6'5   260   1/9/1999   Youngstown State   Pittsburgh, Pa.   FA   McClendon Jr., Warren   OT   6'4   300   4/11/2001   Georgia   Brunswick, Ga.   D5   McClutcheon, Cameron   CB   6'1   204   4/3/2000   Western Carolina   Seneca, S.C.   FA   Nacua, Puka   WR   6'2   205   5/29/2000   Brigham Young   Provo, Utah   D5   Sims, Christian   TE   6'2   202   7/9/1996   Boise State   Spokane, Wash.   FA   Sims, Christian   TE   6'2   203   1/28/2000   Wase Forest   Fleming Island, Fla.   FA   Square, DeAndre   LIB   6'1   230   1/28/2000   Wase Forest   Fleming Island, Fla.   FA   Square, DeAndre   LIB   6'0   226   8/15/2000   Roll of State   Fort Worth, Texas   D6   Torrence II, Rashad   DS   5'11   193   3/20/2002   Florida   Marietta, Ga.   FA   Square, DeAndre   LIB   6'0   226   8/16/2000   Cru   Wace, Texas   D6   Torrence II, Rashad   DS   5'11   193   3/20/2002   Florida   Bradenton, Fla.   FA   Ward, Alex   LS   6'4   240   4/22/1999   Central Florida   Fort Walton Beach, Fla.   FA   Woodbey, Jaiden   LIB   6'0   222   1/20/2000   Boston College   Bellflower, Calif.   FA   Woodbey, Jaiden   LIB   6'0   222   1/20/2000   Boston College   Bellflower, Calif.   FA   Woodbey, Jaiden   LIB   6'0   222   1/20/2000   Boston College   Bellflower, Calif	Evans, Ethan	Р	6'3		7/19/2001	Wingate	Mt. Airy, N.C.	D7
Hampton, Nick		RB	5'11	202		Mississippi	Houston, Texas	
Hudson, Tyler   WR   6'2   197   9/11/2000   Louisville   Spring, Texas   FA   Ingle, Tanner   DS   5'8   179   10/29/1999   North Carolina State   Orlando, Fla.   FA   James Jr., Sam   WR   5'11   185   10/31/1999   West Virginia   Richmond Hill, Ga.   FA   Johnson, Desjuan   DE   6'3   252   9/2/1999   Toledo   Detroit, Mich.   D7   Johnson, Quindell   DS   6'0   201   11/5/1999   Memphis   New Orleans, La.   FA   Jones, Jordan   CB   5'10   186   10/23/1999   Rhode Island   Brooklyn, N.Y.   FA   Maginn, Sean   OC   6'3   298   2/17/1999   Wake Forest   Suwanee, Ga.   FA   Mathis, Ochaun   LB   6'5   260   1/9/1999   TCU   Manor, Texas   D6   McCllister Jr., Mike   OC   6'2   305   6/12/1999   TCU   Manor, Texas   D6   McCllister Jr., Mike   OC   6'2   305   6/12/1999   TCU   Manor, Texas   D6   McClutcheon, Cameron   CB   6'1   204   4/3/2000   Western Carolina   Seneca, S.C.   FA   Miller, Grant   OL   6'3   306   9/22/1998   Baylor   Fort Lauderdale, Fla.   FA   Nacua, Puka   WR   6'2   205   5/29/2000   Brigham Young   Provo, Utah   D5   Rypien, Brett   OB   6'2   202   7/9/1996   Boise State   Spokane, Wash.   FA   Sims, Christian   TE   6'2   243   2/15/2001   Bowling Green   Norcross, Ga.   FA   Square, DeAndre   ILB   6'1   230   1/28/2000   Wake Forest   Fleming Island, Fla.   FA   Square, DeAndre   ILB   6'1   230   1/28/2000   Wake Forest   Fleming Island, Fla.   FA   Square, DeAndre   ILB   6'0   226   8/15/2000   CCU   Waco, Texas   D7   Thomas, Zachary (1)   OT   6'5   300   5/26/1999   San Diego State   Carlsbad, Calif.   FA-22   Tomlinson, Tre   CB   5'9   180   1/10/2000   TCU   Waco, Texas   D7   Tomlinson, Tre   CB   5'9   180   1/10/2000   TCU   Waco, Texas   D6   Torrence II, Rashad   DS   5'11   193   3/20/2002   Florida   Marietta, Ga.   FA   Turner, Kobie   DL   6'2   288   4/26/1999   Wake Forest   Clifton, VA   D3   Vincent, Taron   DT   6'1   305   2/5/2000   Boston College   Bellflower, Calif.   FA   Woodbey, Jaiden   ILB   6'0   222   1/20/2000   Boston College   Bellflower, Cal							Rochester Hills, Mich.	W(NO)
Ingle, Tanner						Appalachian State		
James Jr., Sam         WR         5'11         185         10/31/1999         West Virginia         Richmond Hill, Ga.         FA           Johnson, Desjuan         DE         6'3         252         9/2/1999         Toledo         Detroit, Mich.         D7           Johnson, Quindell         DS         6'0         201         11/5/1999         Memphis         New Orleans, La.         FA           Jones, Jordan         CB         5'10         186         10/23/1999         Rhode Island         Brooklyn, N.Y.         FA           Maginn, Sean         OC         6'3         298         2/17/1999         Wake Forest         Suwanee, Ga.         FA           Mathis, Ochaun         LB         6'5         260         1/9/1999         Youngstown State         Pittsburgh, Pa.         FA           McClendon Jr., Warren         OT         6'4         300         4/11/2001         Georgia         Brunswick, Ga.         D5           McCutcheon, Cameron         CB         6'1         204         4/3/2000         Western Carolina         Seneca, S.C.         FA           Miller, Grant         OL         6'3         306         9/22/1998         Baylor         Fort Lauderdale, Fla.         FA           Nacua, Puka <td></td> <td></td> <td></td> <td></td> <td></td> <td></td> <td></td> <td></td>								
Johnson, Desjuan   DE   6'3   252   9/2/1999   Toledo   Detroit, Mich.   D7	J .							
Johnson, Quindell         DS         6'0         201         11/5/1999         Memphis         New Orleans, La.         FA           Jones, Jordan         CB         5'10         186         10/23/1999         Rhode Island         Brooklyn, N.Y.         FA           Maginn, Sean         OC         6'3         298         2/17/1999         Wake Forest         Suwanee, Ga.         FA           Mathis, Ochaun         LB         6'5         260         1/9/1999         TCU         Manor, Texas         D6           McClendon Jr., Warren         OT         6'4         300         4/11/2001         Georgia         Brunswick, Ga.         D5           McClendon Jr., Warren         OT         6'4         300         4/13/2000         Western Carolina         Seneca, S.C.         FA           Miller, Grant         OL         6'3         306         9/22/1998         Baylor         Fort Lauderdale, Fla.         FA           Nacua, Puka         WR         6'2         205         5/29/2000         Brigham Young         Provo, Utah         D5           Rypien, Brett         QB         6'2         202         7/9/1996         Boise State         Spokane, Wash.         FA           Sims, Christian         TE <td></td> <td></td> <td></td> <td></td> <td></td> <td></td> <td></td> <td></td>								
Jones, Jordan   CB   5'10   186   10/23/1999   Rhode Island   Brooklyn, N.Y.   FA   Maginn, Sean   OC   6'3   298   2/17/1999   Wake Forest   Suwanee, Ga.   FA   Mathis, Ochaun   LB   6'5   260   1/9/1999   TCU   Manor, Texas   D6   McAllister Jr., Mike   OC   6'2   305   6/12/1999   Youngstown State   Pittsburgh, Pa.   FA   McClendon Jr., Warren   OT   6'4   300   4/11/2001   Georgia   Brunswick, Ga.   D5   McCutcheon, Cameron   CB   6'1   204   4/3/2000   Western Carolina   Seneca, S.C.   FA   Miller, Grant   OL   6'3   306   9/22/1998   Baylor   Fort Lauderdale, Fla.   FA   Nacua, Puka   WR   6'2   205   5/29/2000   Brigham Young   Provo, Utah   D5   Rypien, Brett   OB   6'2   202   7/9/1996   Boise State   Spokane, Wash.   FA   Sims, Christian   TE   6'2   243   2/15/2001   Bowling Green   Norcross, Ga.   FA   Smith, Xavier   WR   5'9   174   9/21/1997   Florida A&M   Davenport, Fla.   FA   Square, DeAndre   ILB   6'10   226   8/15/2000   Kentucky   Detroit, Mich.   FA   Taylor II, Jason   DS   6'10   204   12/30/1999   Oklahoma State   Fort Worth, Texas   D7   Thomas, Zachary (1)   OT   6'5   300   5/26/1998   San Diego State   Carlsbad, Calif.   FA-22   Tomlinson, Tre   CB   5'9   180   1/10/2000   TCU   Waco, Texas   D6   Torrence II, Rashad   DS   5'11   193   3/20/2002   Florida   Marietta, Ga.   FA   Turner, Kobie   DL   6'2   288   4/26/1999   Wake Forest   Clifton, VA   D3   Vincent, Taron   DT   6'1   305   2/5/2000   Ohio State   Bradenton, Fla.   FA   Ward, Alex   LS   6'4   240   4/22/1999   Central Florida   Fort Walton Beach, Fla.   FA   Woodbey, Jaiden   ILB   6'0   222   1/20/2000   Boston College   Bellflower, Calif.   FA   Woodbey, Jaiden   ILB   6'0   222   1/20/2000   Boston College   Bellflower, Calif.   FA   Woodbey, Jaiden   ILB   6'0   222   1/20/2000   Boston College   Bellflower, Calif.   FA   Ward, Alex   LS   6'4   240   4/22/1999   Central Florida   Fort Walton Beach, Fla.   FA   Woodbey, Jaiden   ILB   6'0   222   1/20/2000   Boston College   Bellflower, Calif.   FA   Woodbey								
Maginn, Sean         OC         6'3         298         2/17/1999         Wake Forest         Suwanee, Ga.         FA           Mathis, Ochaun         LB         6'5         260         1/9/1999         TCU         Manor, Texas         D6           McAllister Jr., Mike         OC         6'2         305         6/12/1999         Youngstown State         Pittsburgh, Pa.         FA           McClutcheon, Cameron         CB         6'1         204         4/3/2000         Western Carolina         Seneca, S.C.         FA           Miller, Grant         OL         6'3         306         9/22/1998         Baylor         Fort Lauderdale, Fla.         FA           Nacua, Puka         WR         6'2         205         5/29/2000         Brigham Young         Provo, Utah         D5           Ryplen, Brett         OB         6'2         202         7/9/1996         Boise State         Spokane, Wash.         FA           Sims, Christian         TE         6'2         243         2/15/2001         Bowling Green         Norcross, Ga.         FA           Smenda Jr., Ryan         ILB         6'1         230         1/28/2000         Wake Forest         Fleming Island, Fla.         FA           Smith, Xavier								
Mathis, Ochaun         LB         6'5         260         1/9/1999         TCU         Manor, Texas         D6           McAllister Jr., Mike         OC         6'2         305         6/12/1999         Youngstown State         Pittsburgh, Pa.         FA           McCutcheon, Cameron         CB         6'4         300         4/11/2001         Georgia         Brunswick, Ga.         D5           McCutcheon, Cameron         CB         6'1         204         4/3/2000         Western Carolina         Seneca, S.C.         FA           Miller, Grant         OL         6'3         306         9/22/1998         Baylor         Fort Lauderdale, Fla.         FA           Nacua, Puka         WR         6'2         205         5/29/2000         Brigham Young         Provo, Utah         D5           Rypien, Brett         OB         6'2         202         7/9/1996         Boise State         Spokane, Wash.         FA           Sims, Christian         TE         6'2         243         2/15/2001         Bowling Green         Norcross, Ga.         FA           Smenda Jr., Ryan         ILB         6'1         230         1/28/2000         Wake Forest         Fleming Island, Fla.         FA           Square, DeAndre <td></td> <td></td> <td></td> <td></td> <td></td> <td></td> <td></td> <td></td>								
McAllister Jr., Mike         OC         6'2         305         6/12/1999         Youngstown State         Pittsburgh, Pa.         FA           McClendon Jr., Warren         OT         6'4         300         4/11/2001         Georgia         Brunswick, Ga.         D5           McCutcheon, Cameron         CB         6'1         204         4/3/2000         Western Carolina         Seneca, S.C.         FA           Miller, Grant         OL         6'3         306         9/22/1998         Baylor         Fort Lauderdale, Fla.         FA           Nacua, Puka         WR         6'2         205         5/29/2000         Brigham Young         Provo, Utah         D5           Rypien, Brett         QB         6'2         202         7/9/1996         Boise State         Spokane, Wash.         FA           Sims, Christian         TE         6'2         243         2/15/2001         Bowling Green         Norcross, Ga.         FA           Smenda Jr., Ryan         ILB         6'1         230         1/28/2000         Wake Forest         Fleming Island, Fla.         FA           Square, DeAndre         ILB         6'0         226         8/15/2000         Kentucky         Detroit, Mich.         FA           Taylor	J .							
McClendon Jr., Warren McClendon Jr., Warren McClendon Jr., Warren McClutcheon, Cameron CB 6'1 204 4/3/2000 Western Carolina Seneca, S.C.         Brunswick, Ga.         D5           McClutcheon, Cameron McCle GB 6'1 204 4/3/2000 Western Carolina Miller, Grant OL 6'3 306 9/22/1998 Baylor Fort Lauderdale, Fla.         FA           Miller, Grant Maler, Grant McCle GB 6'2 205 5/29/2000 Brigham Young Provo, Utah D5         For Lauderdale, Fla.         FA           Nacua, Puka WR 6'2 205 5/29/2000 Brigham Young Rypien, Brett Maler, Wash.         FA         Sigham Young Provo, Utah D5         FA           Rypien, Brett Mgham McCle GB 6'2 202 7/9/1996 Boise State Spokane, Wash.         FA         Spokane, Wash.         FA           Sims, Christian TE 6'2 243 2/15/2001 Bowling Green Norcross, Ga.         FA         Smenda Jr., Ryan ILB 6'1 230 1/28/2000 Wake Forest Fleming Island, Fla.         FA           Smith, Xavier WR 5'9 174 9/21/1997 Florida A&M Davenport, Fla.         FA         Square, DeAndre ILB 6'0 226 8/15/2000 Kentucky Detroit, Mitch.         FA           Taylor II, Jason DS 6'0 204 12/30/1999 Oklahoma State Fort Worth, Texas D7         Thomas, Zachary (1) OT 6'5 300 5/26/1998 San Diego State Carlsbad, Calif.         FA-22           Tomlinson, Tre CB 5'9 180 1/10/2000 TCU Waco, Texas         D6           Torrence II, Rashad DS 5'11 193 3/20/2002 Florida Marietta, Ga.         FA           Turner, Kobie DL 6'2 288 4/26/1999 Wake Forest Clifton, VA         D3           Vincent, Taron DT 6'1 305 2/5/2000 Ohio Stat								
McCutcheon, Cameron         CB         6'1         204         4/3/2000         Western Carolina         Seneca, S.C.         FA           Miller, Grant         OL         6'3         306         9/22/1998         Baylor         Fort Lauderdale, Fla.         FA           Nacua, Puka         WR         6'2         205         5/29/2000         Brigham Young         Provo, Utah         D5           Rypien, Brett         QB         6'2         202         7/9/1996         Boise State         Spokane, Wash.         FA           Sims, Christian         TE         6'2         243         2/15/2001         Bowling Green         Norcross, Ga.         FA           Smenda Jr., Ryan         ILB         6'1         230         1/28/2000         Wake Forest         Fleming Island, Fla.         FA           Smith, Xavier         WR         5'9         174         9/21/1997         Florida A&M         Davenport, Fla.         FA           Square, DeAndre         ILB         6'0         226         8/15/2000         Kentucky         Detroit, Mich.         FA           Taylor II, Jason         DS         6'0         204         12/30/1999         Oklahoma State         Fort Worth, Texas         D7           Tomlinson, Tr						•		
Miller, Grant         OL         6'3         306         9/22/1998         Baylor         Fort Lauderdale, Fla.         FA           Nacua, Puka         WR         6'2         205         5/29/2000         Brigham Young         Provo, Utah         D5           Ryplen, Brett         OB         6'2         202         7/9/1996         Boise State         Spokane, Wash.         FA           Sims, Christian         TE         6'2         243         2/15/2001         Bowling Green         Norcross, Ga.         FA           Smenda Jr., Ryan         ILB         6'1         230         1/28/2000         Wake Forest         Fleming Island, Fla.         FA           Smith, Xavier         WR         5'9         174         9/21/1997         Florida A&M         Davenport, Fla.         FA           Square, DeAndre         ILB         6'0         226         8/15/2000         Kentucky         Detroit, Mich.         FA           Taylor II, Jason         DS         6'0         204         12/30/1999         Oklahoma State         Fort Worth, Texas         D7           Thomas, Zachary (1)         OT         6'5         300         5/26/1998         San Diego State         Carlsbad, Calif.         FA-22           Tomlin								
Nacua, Puka         WR         6'2         205         5/29/2000         Brigham Young         Provo, Utah         D5           Rypien, Brett         QB         6'2         202         7/9/1996         Boise State         Spokane, Wash.         FA           Sims, Christian         TE         6'2         243         2/15/2001         Bowling Green         Norcross, Ga.         FA           Smenda Jr., Ryan         ILB         6'1         230         1/28/2000         Wake Forest         Fleming Island, Fla.         FA           Smith, Xavier         WR         5'9         174         9/21/1997         Florida A&M         Davenport, Fla.         FA           Square, DeAndre         ILB         6'0         226         8/15/2000         Kentucky         Detroit, Mich.         FA           Taylor II, Jason         DS         6'0         204         12/30/1999         Oklahoma State         Fort Worth, Texas         D7           Thomas, Zachary (1)         OT         6'5         300         5/26/1998         San Diego State         Carlsbad, Calif.         FA-22           Tomlinson, Tre         CB         5'9         180         1/10/2000         TCU         Waco, Texas         D6           Torrence II, Rasha								
Rypien, Brett         QB         6'2         202         7/9/1996         Boise State         Spokane, Wash.         FA           Sims, Christian         TE         6'2         243         2/15/2001         Bowling Green         Norcross, Ga.         FA           Smenda Jr., Ryan         ILB         6'1         230         1/28/2000         Wake Forest         Fleming Island, Fla.         FA           Smith, Xavier         WR         5'9         174         9/21/1997         Florida A&M         Davenport, Fla.         FA           Square, DeAndre         ILB         6'0         226         8/15/2000         Kentucky         Detroit, Mich.         FA           Taylor II, Jason         DS         6'0         204         12/30/1999         Oklahoma State         Fort Worth, Texas         D7           Thomas, Zachary (1)         OT         6'5         300         5/26/1998         San Diego State         Carlsbad, Calif.         FA-22           Tomlinson, Tre         CB         5'9         180         1/10/2000         TCU         Waco, Texas         D6           Torrence II, Rashad         DS         5'11         193         3/20/2002         Florida         Marietta, Ga.         FA           Turner, Kobie						,		
Síms, Christian         TE         6'2         243         2/15/2001         Bowling Green         Norcross, Ga.         FA           Smenda Jr., Ryan         ILB         6'1         230         1/28/2000         Wake Forest         Fleming Island, Fla.         FA           Smith, Xavier         WR         5'9         174         9/21/1997         Florida A&M         Davenport, Fla.         FA           Square, DeAndre         ILB         6'0         226         8/15/2000         Kentucky         Detroit, Mich.         FA           Taylor II, Jason         DS         6'0         204         12/30/1999         Oklahoma State         Fort Worth, Texas         D7           Thomas, Zachary (1)         OT         6'5         300         5/26/1998         San Diego State         Carlsbad, Calif.         FA-22           Tomlinson, Tre         CB         5'9         180         1/10/2000         TCU         Waco, Texas         D6           Torrence II, Rashad         DS         5'11         193         3/20/2002         Florida         Marietta, Ga.         FA           Turner, Kobie         DL         6'2         288         4/26/1999         Wake Forest         Clifton, VA         D3           Vincent, Taron<								
Smenda Jr., Ryan         ILB         6'1         230         1/28/2000         Wake Forest         Fleming Island, Fla.         FA           Smith, Xavier         WR         5'9         174         9/21/1997         Florida A&M         Davenport, Fla.         FA           Square, DeAndre         ILB         6'0         226         8/15/2000         Kentucky         Detroit, Mich.         FA           Taylor II, Jason         DS         6'0         204         12/30/1999         Oklahoma State         Fort Worth, Texas         D7           Thomas, Zachary (1)         OT         6'5         300         5/26/1998         San Diego State         Carlsbad, Calif.         FA-22           Tomlinson, Tre         CB         5'9         180         1/10/2000         TCU         Waco, Texas         D6           Torrence II, Rashad         DS         5'11         193         3/20/2002         Florida         Marietta, Ga.         FA           Turner, Kobie         DL         6'2         288         4/26/1999         Wake Forest         Clifton, VA         D3           Vincent, Taron         DT         6'1         305         2/5/2000         Ohio State         Bradenton, Fla.         FA           Ward, Alex								
Smith, Xavier         WR         5'9         174         9/21/1997         Florida A&M         Davenport, Fla.         FA           Square, DeAndre         ILB         6'0         226         8/15/2000         Kentucky         Detroit, Mich.         FA           Taylor II, Jason         DS         6'0         204         12/30/1999         Oklahoma State         Fort Worth, Texas         D7           Thomas, Zachary (1)         OT         6'5         300         5/26/1998         San Diego State         Carlsbad, Calif.         FA-22           Tomlinson, Tre         CB         5'9         180         1/10/2000         TCU         Waco, Texas         D6           Torrence II, Rashad         DS         5'11         193         3/20/2002         Florida         Marietta, Ga.         FA           Turner, Kobie         DL         6'2         288         4/26/1999         Wake Forest         Clifton, VA         D3           Vincent, Taron         DT         6'1         305         2/5/2000         Ohio State         Bradenton, Fla.         FA           Ward, Alex         LS         6'4         240         4/22/1999         Central Florida         Fort Walton Beach, Fla.         FA           Winn, Dresser								
Square, DeAndre         ILB         6'0         226         8/15/2000         Kentucky         Detroit, Mich.         FA           Taylor II, Jason         DS         6'0         204         12/30/1999         Oklahoma State         Fort Worth, Texas         D7           Thomas, Zachary (1)         OT         6'5         300         5/26/1998         San Diego State         Carlsbad, Calif.         FA-22           Tomlinson, Tre         CB         5'9         180         1/10/2000         TCU         Waco, Texas         D6           Torrence II, Rashad         DS         5'11         193         3/20/2002         Florida         Marietta, Ga.         FA           Turner, Kobie         DL         6'2         288         4/26/1999         Wake Forest         Clifton, VA         D3           Vincent, Taron         DT         6'1         305         2/5/2000         Ohio State         Bradenton, Fla.         FA           Ward, Alex         LS         6'4         240         4/22/1999         Central Florida         Fort Walton Beach, Fla.         FA           Winn, Dresser         QB         6'2         215         11/11/1998         Tennessee-Martin         Dresen, Tenn.         FA           Woodbey, Jaide								
Taylor II, Jason         DS         6'0         204         12/30/1999         Oklahoma State         Fort Worth, Texas         D7           Thomas, Zachary (1)         OT         6'5         300         5/26/1998         San Diego State         Carlsbad, Calif.         FA-22           Tomlinson, Tre         CB         5'9         180         1/10/2000         TCU         Waco, Texas         D6           Torrence II, Rashad         DS         5'11         193         3/20/2002         Florida         Marietta, Ga.         FA           Turner, Kobie         DL         6'2         288         4/26/1999         Wake Forest         Clifton, VA         D3           Vincent, Taron         DT         6'1         305         2/5/2000         Ohio State         Bradenton, Fla.         FA           Ward, Alex         LS         6'4         240         4/22/1999         Central Florida         Fort Walton Beach, Fla.         FA           Winn, Dresser         QB         6'2         215         11/11/1998         Tennessee-Martin         Dresen, Tenn.         FA           Woodbey, Jaiden         ILB         6'0         222         1/20/2000         Boston College         Bellflower, Calif.         FA								
Thomas, Zachary (1)         OT         6'5         300         5/26/1998         San Diego State         Carlsbad, Calif.         FA-22           Tomlinson, Tre         CB         5'9         180         1/10/2000         TCU         Waco, Texas         D6           Torrence II, Rashad         DS         5'11         193         3/20/2002         Florida         Marietta, Ga.         FA           Turner, Kobie         DL         6'2         288         4/26/1999         Wake Forest         Clifton, VA         D3           Vincent, Taron         DT         6'1         305         2/5/2000         Ohio State         Bradenton, Fla.         FA           Ward, Alex         LS         6'4         240         4/22/1999         Central Florida         Fort Walton Beach, Fla.         FA           Winn, Dresser         QB         6'2         215         11/11/1998         Tennessee-Martin         Dresen, Tenn.         FA           Woodbey, Jaiden         ILB         6'0         222         1/20/2000         Boston College         Bellflower, Calif.         FA						,		
Tomlinson, Tre         CB         5'9         180         1/10/2000         TCU         Waco, Texas         D6           Torrence II, Rashad         DS         5'11         193         3/20/2002         Florida         Marietta, Ga.         FA           Turner, Kobie         DL         6'2         288         4/26/1999         Wake Forest         Clifton, VA         D3           Vincent, Taron         DT         6'1         305         2/5/2000         Ohio State         Bradenton, Fla.         FA           Ward, Alex         LS         6'4         240         4/22/1999         Central Florida         Fort Walton Beach, Fla.         FA           Winn, Dresser         QB         6'2         215         11/11/1998         Tennessee-Martin         Dresen, Tenn.         FA           Woodbey, Jaiden         ILB         6'0         222         1/20/2000         Boston College         Bellflower, Calif.         FA								
Torrence II, Rashad   DS   5'11   193   3/20/2002   Florida   Marietta, Ga.   FA								
Turner, Kobie         DL         6'2         288         4/26/1999         Wake Forest         Clifton, VA         D3           Vincent, Taron         DT         6'1         305         2/5/2000         Ohio State         Bradenton, Fla.         FA           Ward, Alex         LS         6'4         240         4/22/1999         Central Florida         Fort Walton Beach, Fla.         FA           Winn, Dresser         OB         6'2         215         11/11/1998         Tennessee-Martin         Dresen, Tenn.         FA           Woodbey, Jaiden         ILB         6'0         222         1/20/2000         Boston College         Bellflower, Calif.         FA								
Vincent, Taron         DT         6'1         305         2/5/2000         Ohio State         Bradenton, Fla.         FA           Ward, Alex         LS         6'4         240         4/22/1999         Central Florida         Fort Walton Beach, Fla.         FA           Winn, Dresser         QB         6'2         215         11/11/1998         Tennessee-Martin         Dresen, Tenn.         FA           Woodbey, Jaiden         ILB         6'0         222         1/20/2000         Boston College         Bellflower, Callf.         FA								
Ward, AlexLS6'42404/22/1999Central FloridaFort Walton Beach, Fla.FAWinn, DresserQB6'221511/11/1998Tennessee-MartinDresen, Tenn.FAWoodbey, JaidenILB6'02221/20/2000Boston CollegeBellflower, Callf.FA								
Winn, DresserQB6'221511/11/1998Tennessee-MartinDresen, Tenn.FAWoodbey, JaidenILB6'02221/20/2000Boston CollegeBellflower, Calif.FA								
Woodbey, Jaiden ILB 6'0 222 1/20/2000 Boston College Bellflower, Calif. FA								
,								
	*							

The term <u>NFL Rookie</u> is defined as a player who is in his first season of professional football and has not been on the roster of another professional football team for any regular-season or postseason games. A <u>Rookie</u> is designated by an "R" on NFL rosters. Players who have been active in another professional football league or players who have NFL experience, including either preseason training camp or being on an Active List or Inactive List, or on Reserve/Injured or Reserve/Physically Unable to Perform for fewer than six regular-season games, are termed <u>NFL First-Year Players</u>. An <u>NFL First-Year Player</u> is designated by a "1" on NFL rosters. Thereafter, a player is credited with an additional year of experience for each season in which he accumulates six games on the Active List or Inactive List, or on Reserve/Injured or Reserve/Physically Unable to Perform.

Log on to www.therams.com for an up-to-date roster.





# **MINNESOTA VIKINGS** COACHING HISTORY



#### **National Football Conference North Division**

2600 Vikings Circle Eagan, MN 55121 Telephone: (952) 828-6500

Team Colors: Purple, Gold and White

Aug. 10 at Seattle.....9:00 PM

#### **2023 SCHEDULE**

**PRESEASON** 

Aug. 19	Tennessee	7:00	PΜ						
Aug. 26	Arizona	12:00	PΜ						
REGULAR SEASON									
	Tampa Bay	12:00	PM						
Sept. 14	at Philadelphia (Thu)	7:15	PM						
	L.A. Chargers								
Oct. 1									
Oct. 8									
Oct. 15	at Chicago								
Oct. 23	San Francisco (Mon).								
Oct. 29	at Green Bay								
Nov. 5	at Atlanta								
Nov. 12	New Orleans	12:00	PM						
Nov. 19	at Denver	7:20	PM						
Nov. 27	Chicago (Mon)	7:15	PM						
	BYE								
Dec. 10	at Las Vegas	3:05	PM						
TBD	at Cincinnati								
Dec. 24	Detroit	12:00	PM						
Dec. 31	Green Bay	7:20	PM						
TBD	at Detroit								
* A II 4!	- CT During the Floor	-11							

\*All times CT; During the Flex Scheduling Windows, the games initially scheduled for Sunday Night Football, Monday Night Football, and Thursday Night Football are tentatively scheduled and subject to change.

Stadium: U.S. Bank Stadium 401 Chicago Avenue Minneapolis, MN 55415

Opened: 2016 Capacity: 67,202

Playing Surface: ActGlobal Speed S5

#### Training Camp:

TCO Performance Center 2600 Vikings Circle Eagan, MN 55121

#### CLUB OFFICIALS

Owner/Chairman: Zygi Wilf Owner/President: Mark Wilf Owner/Vice Chairman: Leonard Wilf Ownership Partners:

Scott Landis, David Mandelbaum Owner/Executive Vice President of Strategic Planning and Business Initiatives: Jonathan Wilf

Owner/Executive Vice President of Innovation and Strategy: Steven Wilf General Manager: Kwesi Adofo-Mensah Chief Operating Officer: Andrew Miller Executive Vice President of Public Affairs: Lester Bagley

Executive Vice President of Real Estate Development and Strategic Projects: Don Becker

Executive Vice President of Football Operations: Rob Brzezinski Executive Vice President & Chief People & Culture Officer: Lara Juras

Executive Vice President &

Chief Marketing Officer: Martin Nance Executive Vice President &

Chief Legal Officer: Karin Nelsen Executive Vice President &

Chief Revenue Officer: John Penhollow Executive Vice President & Chief Business Administration Officer: Steve Poppen

Executive Vice President & Chief Communications Officer: Jeff Anderson

Executive Vice President & Chief Financial Officer: Kate Shibilski

Senior Vice President of Player Personnel: Rvan Grigson

Vice President of Football Operations: Demitrius Washington

Director of Player Personnel: Ryan Monnens Senior Personnel Executive: Jamaal Stephenson

Vice President, Premium Sales: Kathleen Coyle

Vice President of Partnerships Activation & Special Projects: Tanya Dreesen Vice President of Content and Production: Bryan Harper

Vice President of Operations and Facilities: Chad Lundeen

Vice President, Corporate Partnership Sales: Nick Maurer

Vice President of Corporate Development & Guest Relations: J.P. Paul

Vice President of Information Technology: Cheryl Nygaard

Vice President of Marketing & Analytics: Aniefre Essien

Vice President of Social Impact: Brett Taber

Executive Director of Player Health and Performance: Tyler Williams

Executive Director of Player Development: Les Pico

Director of Safety and Security: Dave Korus

Director of Equipment Services: Mike Parson

(537-456-11)

Records include postseason games Norm Van Brocklin ......29-51-4 1961-66 Bud Grant.....161-99-5 1967-83 1984 Les Steckel.....3-13-0 1985 1986-91 1992-2001 Dennis Green\*.....101-70-0 Mike Tice ......33-34-0 2001-05 Brad Childress\*\*.....40-37-0 2006-10 Leslie Frazier.....21-33-1 2010-13 2014-21 Mike Zimmer ......74-59-1 Kevin O'Connell.....13-5-0 2022-

\*Resigned after 15 games in 2001 \*\*Released after 10 games in 2010

#### PAID ATTENDANCE, 2022

Single-season home record,

582,796 (2022)

Home 582,796 Away 507,657 Total 1,090,453 Single-game home record, 67,157 (12/23/19)

### **2023 DRAFT CHOICES**

₽d	Name	Pos	College
1	Jordan Addison	WR	Southern California
3	Mekhi Blackmon	DB	Southern California
4	Jay Ward	DB	LSU
5	Jaquelin Roy	NT	LSU
5	Jaren Hall	QB	Brigham Young
7	DeWayne McBride	RB	Alabama-Birmingham





2022 T	EAM RECORD		2022 I
	R SEASON (13-4)		Cousins
Date Sept. 11 Sept. 19	Opponent GREEN BAY at Philadelphia	1 7-24	Mullens Jefferson Wright
Sept. 25	DETROIT	W 28-24	Cook
	at New Orleans		Team
Oct. 9	CHICAGO	W 29-22	Opponen
Oct. 16	CHICAGO at Miami ARIZONA	W 24-16	
Oct. 30			SCORING
Nov. 6			Joseph
Nov. 13	at Buffalo (OT) DALLAS	W 33-30	Cook
Nov. 20			Jefferson
Nov. 24	NEW ENGLAND N.Y. JETS	W 33-26	Thielen
Dec. 4			Mattison
Dec. 11			Osborn
Dec. 17			Hockenso
Dec. 24		W 27-24	Cousins
Jan. 1	at Green Bay at Chicago	L 17-41	Ham
Jan. 8	at Chicago	W 29-13	I.Smith

POSTSEASON (0-1)								
Date	Opponent	Result						
Jan. 15	N.Y. GIANTS	L 24-31						

# SCORE BY PERIODS

Team					6 —	
Opponents	95	132	109	91	0 —	427

# **2022 TEAM STATISTICS**

Rushing     93     1       Passing     244     2       Penalty     45       3rd Down: Made/Att     93/226     82/2       3rd Down Pct.     41.2     38       4th Down: Made/Att     9/19     11/4       4th Down Pct.     47.4     33       Possession Avg.     29:28     30:       Total Net Yards     6145     66       Avg. Per Game     361.5     38t       Total Plays     1123     111       Avg. Per Play     5.5     5       Net Yards Rushing     1661     20	op.
Passing         244         2           Penalty         45         3           3rd Down: Made/Att         93/226         82/2           3rd Down Pct.         41.2         3           4th Down: Made/Att         9/19         11/           4th Down Pct.         47.4         3           Possession Avg.         29:28         30:           Total Net Yards         6145         66           Avg. Per Game         361.5         38!           Total Plays         1123         11123           Avg. Per Play         5.5         5           Net Yards Rushing         1661         20	359
Penalty         45           3rd Down: Made/Att         93/226         82/2           3rd Down Pct.         41.2         33           4th Down: Made/Att         9/19         11/           4th Down Pct.         47.4         3           Possession Avg.         29:28         30:           Total Net Yards         6145         66           Avg. Per Game         361.5         38           Total Plays         1123         11123           Avg. Per Play         5.5         5           Net Yards Rushing         1661         20	113
3rd Down: Made/Att         93/226         82/2           3rd Down Pct.         41.2         31           4th Down: Made/Att         9/19         11           4th Down Pct.         47.4         3           Possession Avg.         29:28         30           Total Net Yards         6145         66           Avg. Per Game         361.5         38           Total Plays         1123         11123           Avg. Per Play         5.5         5           Net Yards Rushing         1661         20	24
3rd Down Pct.     41.2     38       4th Down: Made/Att     9/19     11/       4th Down Pct.     47.4     3       Possession Avg.     29:28     30       Total Net Yards     6145     68       Avg. Per Game     361.5     38       Total Plays     1123     31       Avg. Per Play     5.5     5       Net Yards Rushing     1661     20	22
4th Down: Made/Att     9/19     11/       4th Down Pct.     47.4     33       Possession Avg.     29:28     303       Total Net Yards     6145     66       Avg. Per Game     361.5     381       Total Plays     1123     111       Avg. Per Play     5.5     5       Net Yards Rushing     1661     20	15
4th Down Pct.     47.4     3.       Possession Avg.     29:28     30:       Total Net Yards     6145     66       Avg. Per Game     361.5     38t       Total Plays     1123     111       Avg. Per Play     5.5     5.       Net Yards Rushing     1661     20	8.1
Possession Avg.         29:28         30:           Total Net Yards         6145         66           Avg. Per Game         361.5         38t           Total Plays         1123         11123           Avg. Per Play         5.5         5           Net Yards Rushing         1661         20	29
Total Net Yards         6145         66           Avg. Per Game         361.5         38t           Total Plays         1123         11           Avg. Per Play         5.5         5           Net Yards Rushing         1661         20	7.9
Avg. Per Game         361.5         38t           Total Plays         1123         11           Avg. Per Play         5.5         5           Net Yards Rushing         1661         20	:32
Total Plays         1123         11           Avg. Per Play         5.5         5           Net Yards Rushing         1661         20	800
Avg. Per Play 5.5 S Net Yards Rushing 1661 20	8.7
Net Yards Rushing 1661 20	118
	5.9
Aug Dor Como 07.7 10'	193
	3.1
	63
3	15
Avg. Per Game 263.8 265	5.6
Sacked/Yards Lost 47/334 38/2	
	56
Att./Completions 672/448 617/4	
	6.1
rida intorcoptod	15
Punts/Average 74/46.7 60/44	
Net Punting Avg. 74/42.5 60/40	
Penalties/Yards 88/684 111/9	
Fumbles/Ball Lost 18/8 20/	
	45
3	18
	23
Returns 2	4

# 2022 INDIVIDUAL STATISTICS Att Cmp Yds Cmp% Yds/Att TD TD% Int Int% LG Sk/Lost Rtng

IAJJINU		Λιι	U	шр	ı u.	3 (	2111b /0	ı u.	SITI	u	יוו	ID.	70	ш	III I	/0	LU .	JI	LUS	L	ıνu	ıy
Cousins		643	4	424	4547	7	65.9		7.0	7	29	4.	5	14	2.	2	66	4	6/329	)	92	.5
Mullens		25		21	224	4	84.0		8.9	6	1	4.	0	1	4.	0	37		0/0	) 1	100	.7
Jefferson		2		2	34	4	100.0	1	7.0	0	0	0.	0	0	0.	0	23		0/0	) .	118	.8
Wright		2		1	13	3	50.0		6.5	0	0	0.	0	0	0.	0	13		0/0	)	70	8.
Cook		0		0	(	)					0	-		0	-				1/5	,	-	
Team		672	4	448	4818	3	66.7		7.1	7	30	4.	5	15	2.	2	66	4	7/334	1	93	.1
Opponents	;	617	4	408	4756	6	66.1		7.7	1	23	3.	7	15	2.	4	68t	3	8/241		91	.6
	TD	TD	TD	TD						IN	ITER	CEP	TIC	ONS	N	lo.	Yds	6	Avg	LG	1	ΓD
SCORING	Tot	RuR	ec	Rt	PAT	F	FG Saf	Pts		Р	eters	on				5	92	)	18.4	39		0
Joseph	0	0	0	0 -	40/46	26/	/33 0	118		Н	.Smit	h				5	58	3	11.6	35		0
Cook	10	8	2	0			0	60		В	ynum	1				2	17	7	8.5	12		0
Jefferson	9	1	8	0			0	56		Н	icks					1	19	)	19.0	19		0
Thielen	6	0	6	0			0	38		Μ	letellu	IS				1	(	)	0.0	0		0
Mattison	6	5	1	0			0	36		SI	helley	/				1	(	)	0.0	0		0
Osborn	5	0	5	0			0	30		Te	eam					15	186	5	12.4	39		0
Hockenson	3	0	3	0			0	20		0	ppon	ents				15	290	)	19.3	75	t	2
Cousins	2	2	0	0			0	12														
Ham	2	2	0	0			0	12		P	UNTI	NG	No	o. \	Yds	A۱	∕g N	let	TB In	20	LG	В
I.Smith	2	0	2	0			0	12		W	/right		7	3 3	457	47	.4 42	2.5	1	32	73	1
Kendricks	1	0	0	1			0	6		Te	eam		7	4 3	457	46	.7 42	2.5	1	32	73	1
Mundt	1	0	1	0			0	6		0	ppon	ents	6	0 2	663	44	.4 40	).6	3	27	66	2
Nailor	1	0	1	0			0	6														

 
 Nwangwu
 1
 0
 0
 1
 0
 6

 Reagor
 1
 0
 1
 0
 6

 Team
 50
 18
 30
 2
 40/46
 26/33
 0
 424
 Team Opponents 45 18 23 4 39/39 38/44 0 427 2-Pt Conv: Hockenson, Jefferson, Thielen. Team 3-4. Opponents 2-6.

RUSHING	No.	Yds	Avg	LG	TD
Cook	264	1173	4.4	81t	8
Mattison	74	283	3.8	15	5
Cousins	31	97	3.1	19	2
Reagor	4	25	6.3	17	0
Jefferson	4	24	6.0	10	1
Chandler	6	20	3.3	10	0
Nwangwu	9	14	1.6	8	0
Mullens	4	8	2.0	4	0
Ham	4	7	1.8	3t	2
Osborn	3	6	2.0	5	0
Thielen	1	4	4.0	4	0
Team	404	1661	4.1	81t	18
Opponents	463	2093	4.5	48	18

No. Yds Avg LG TD 128 1809 14.1 64 8

70 716 10.2 36 6

408 4756 11.7 68t 23

Osborn	60	650	10.8	66	5
Hockenson	60	519	8.7	21	3
Cook	39	295	7.6	64t	2
I.Smith	25	182	7.3	17	2
Mundt	19	140	7.4	17	1
Mattison	15	91	6.1	16	1
Ham	10	86	8.6	17	0
Nailor	9	179	19.9	47t	1
Reagor	8	104	13.0	38	1
Ellefson	3	26	8.7	12	0
Nwangwu	2	21	10.5	16	0
Team	448	4818	10.8	66	30

RECEIVING Jefferson

Thielen

Team Opponents

. 1 /	30	4.5	10	2.2	00	4//33	4	73.1	
.71	23	3.7	15	2.4	68t	38/24	1	91.6	
IN	ITERC	EPTIC	ONS	No.	Yds	Avg	LG	TD	
P	etersor	1		5	92	18.4	39	0	
Н	.Smith			5	58	11.6	35	0	
B	ynum			2	17	8.5	12	0	
H	icks			1	19	19.0	19	0	
M	letellus			1	0	0.0	0	0	
SI	helley			1	0	0.0	0	0	
Te	eam			15	186	12.4	39	0	
0	pponer	nts		15	290	19.3	751	2	

PUNTING	No.	Yds	Avg	Net	ТВ	In20	LG	В
Wright	73	3457	47.4	42.5	1	32	73	1
Team	74	3457	46.7	42.5	1	32	73	1
Opponents	60	2663	44.4	40.6	3	27	66	2

PUNT						
RETURNS	Ret	FC	Yds	Avg	LG	TD
Reagor	26	14	167	6.4	25	0
Team	26	14	167	6.4	25	0
Opponents	38	22	293	7.7	35	0

RETURNS	No.	Yds	Avg	LG	TD
Nwangwu	35	920	26.3	97t	1
Mundt	1	0	0.0	0	0
Team	36	920	25.6	97t	1
Opponents	34	890	26.2	105t	1

FIELD					
GOALS	1-19	20-29	30-39	40-49	50+
Joseph	0/0	10/10	5/5	7/8	4/10
Team	0/0	10/10	5/5	7/8	4/10
Opponents	0/0	9/9	6/6	13/16	10/13

SACKS	No
Hunter	
Z.Smith	10.0
Jones	.4.0
Wonnum	.4.0
Hicks	.3.0
Tomlinson	.2.5
Phillips	.1.5
Blacklock	.1.0
Kendricks	.1.0
Tonga	.0.5
<u>Team</u>	38.0
Opponents	





# **MINNESOTA VIKINGS**

#### 2023 COACHING STAFF

Kevin O'Connell, Head Coach

Pro Career: Named the 10th head coach in Vikings history on Feb. 16, 2022. O'Connell joined the Vikings after serving as the offensive coordinator for the Los Angeles Rams from 2020-21, including a Super Bowl LVI victory. Has eight seasons of NFL coaching experience, including three seasons as an offensive coordinator for the Washington Redskins (2019) and Los Angeles Rams (2020-21). In his first season as head coach in 2022, led the Vikings to 13 wins, the most by any first-year head coach in franchise history, earning the club's first division title since 2017. O'Connell had seven players win Player of the Week awards in 2022, the most by a first-year head coach in franchise history. Seven notched Pro Bowl berths and three earned Associated Press All-Pro honors. O'Connell heavily emphasized his team becoming "situational masters" since becoming the 10th head caoch in franchise history, pointing to areas that might not always be prominent on stat sheets, but are crucial to winning games. Minnesota saw immediate improvement in these areas, finishing 11-0 in one-score games during the regular season after going 5-8 in those same situations in 2021. The team also had an NFL-record-tying 10 comeback wins in 2022, including overcoming a 33point halftime deficit in Week 15 against the Colts, the greatest comeback in NFL history. Prior to joining the Vikings in 2022, O'Connell guided Rams QB Matthew Stafford and WR Cooper Kupp to career years in 2021. Kupp was named 2021 NFL Offensive Player of the Year by the Associated Press and Super Bowl LVI MVP. O'Connell worked in Washington, serving as the quarterbacks coach in 2017-18 and the offensive coordinator in 2019. He coached QB Kirk Cousins in 2017, helping him throw for more than 4,000 yards and 27 touchdowns, and record a career-high 342 rushing yards and a league-leading four game-winning drives. O'Connell worked on special projects with the San Francisco 49ers in 2016. He was also the quarterbacks coach in Cleveland during the 2015 season. Career record: 13-5.

Background: Quarterback San Diego State 2004-07. Pro quarterback New England Patriots 2008-09, Detroit Lions 2009, New York Jets 2009-11 and 2012, Miami Dolphins 2011, San Diego Chargers 2012.

Personal: Born May 25, 1985; in Knoxville, Tenn. He and his wife, Leah, have two sons, Kaden and Kolten, and two daughters, Quinn and Callie.

#### ASSISTANT COACHES

Imarjarye Albury, defensive assistant; born May 22, 1993, Miami, Fla. Defensive lineman West Virginia 2012, Florida International 2013-16. No pro playing experience. College coach: Cortland State 2017, Ave Maria 2018, Arkansas 2018-19. Pro coach: Joined Vikings in 2023.

Brian Angelichio, tight ends/passing game coordinator: born Dec. 27, 1972; Ilion, N.Y. Linebacker St. Lawrence 1991-95. No pro playing experience. College coach: SUNY-Brockport 1995, Ithaca 1996-2005, Pittsburgh 2006-10, Rutgers 2011. Pro coach: Tampa Bay Buccaneers 2012-13, Cleveland Browns 2014-15, Green Bay Packers 2016-18, Washington Redskins 2019, Carolina Panthers 2020-21. Joined Vikings in 2022.

Lance Bennett, quality control – defense; born Aug. 9, 1982: Rapid City, S.D. Wide receiver Indiana 2003-06. No pro playing experience. High school coach: Mater Dei 2016-17, Polytechnic Prep 2010-15. Pro coach: Miami Dolphins 2019-21. Joined Vikings in 2023.

Thad Bogardus, assistant inside linebackers; born April 10, 1989; Redding, Conn. Attended Elon. No college or pro playing experience. College coach: Ball State 2011-14. Pro coach: Buffalo Bills 2014, Denver Broncos 2015-16, Los Angeles Rams 2017-22. Joined Vikings in 2023.

Ryan Cordell, pass game specialist/game management coordinator; born May 12, 1990; Bel Air, Md. Attended Notre Dame. No college or pro plange experience. No college coaching experience. Pro coach: San Francisco 49ers 2015-18, Cleveland Browns 2019-21. Joined Vikings in 2022.

Matt Daniels, special teams coordinator; born Sept. 27, 1989; Fayetteville, Ga. Safety Duke 2008-11. Pro safety St. Louis Rams 2012-14, Jacksonville Jaguars 2014-15, San Diego Chargers 2015. College coach: Colorado 2017. Pro coach: Los Angeles Rams 2018-19, Dallas Cowboys 2020-21. Joined Vikings in 2022.

Brian Flores, defensive coordinator; born Feb. 24, 1981; Brooklyn, N.Y. Linebacker Boston College 1999-2002. No pro playing experience. No college coaching experience. Pro coach: New England Patriots 2004-18, Miami Dolphins 2019-21 (head coach), Pittsburgh Steelers 2022. Joined Vikings in 2023.

Dalmin Gibson, assistant special teams; born Sept. 15, 1991. Outside linebacker Dickinson State 2011-14. No pro playing experience. College coach: Wayne State 2014, Dickinson State 2015-16, Colorado 2017-19, Michigan State 2020-21, Southern Illinois 2022. Joined Vikings in 2023.

Pat Hill, assistant defensive line; born Dec. 12, 1987; Shreveport, La. No college playing experience. No pro playing experience. College coads. Morehead State 2016-17, Eastern Michigan 2018, Angelo State 2018, Central Oklahoma 2019, Upper Iowa 2020, Birmingham Southern 2021, LSU 2022. Pro coach: Joined Vikings in 2023.

Michael Hutchings, assistant defensive backs; born March 27, 1995; San Francisco, Calif. Inside linebacker Southern California 2013-16. No pro playing experience. College coach: Southern California 2018-20, Oregon 2021, Western Kentucky 2022. Pro coach: Joined Vikings in 2023. Daronte Jones, defensive backs; born Nov. 11, 1978; Annapolis, Md. Defensive back Temple 1996, Morgan State 1997-2000. No pro playing experience. College coach: Lenoir-Rhyne 2001, Nicholls State 2002, Bowie State 2005-09, UCLA 2010, State 2015, LSU 2021. Pro coach: Montreal Allouettes (CFL) 2011, Miami Dolphins 2016-17, Cincinnati Bengals 2018-19, Minnesota Vikings 2020. Rejoined Vikings in 2022.

Chris Kuper, offensive line; born Dec. 19, 1982; Anchorage, Alaska. Offensive lineman North Dakota 2003-06. Pro offensive lineman Denver Froncos 2006-13. No college coaching experience. Pro coach: Miami Dolphins 2016-18, Denver Broncos 2019-21. Joined Vikings in 2022.

Keenan McCardell, wide receivers; born Jan. 6, 1970; Houston, Texas. Wide receiver Nevada-Las Vegas 1988-90. Pro wide receiver Washington Redskins 1991 and 2007, Cleveland Browns 1992-95, Jacksonville Jaguars 1996-2001, Tampa Bay Buccaneers 2002-03, San Diego Chargers 2004-06. College coach: Maryland 2014-16. Pro coach: Washington Redskins 2010-11, Jacksonville Jaguars 2014-17. Joined Vikings in 2021.

Curtis Modkins, running backs/running game coordinator; born Nov. 15, 1970; Marlin, Texas. Running back TCU 1991-94. No pro playing experience. College coach: TCU 1995-97, New Mexico 1998-2001, Georgia Tech 2002-07. Pro coach: Kansas City Chiefs 2008, Arizona Cardinals 2009, Buffalo Bills 2010-12, Detroit Lions 2013-15, San Francisco 49ers 2016, Chicago Bears 2017, Denver Broncos 2018-21. Joined Vikings in 2022.

Chris O'Hara, quarterbacks; born Nov. 15, 1990, Swoyersville, Pa. Attended Temple. No college or pro playing experience. College coach: Miami (Fla.) 2011-13. Pro coach: Jacksonville Jaguars 2014-16 and 2020, Washington Redskins 2017-19, Los Angeles Rams 2021. Joined Vikings in 2022.

Mike Pettine, assistant head coach, born Sept. 25, 1966: Doylestown, Pa. Free safety Virginia 1985-88. College coach: Pittsburgh 1993-94. Pro coach: Baltimore Ravens 2002-08, New York Jets 2009-12, Buffalo Bills 2013, Cleveland Browns 2014-15 (head coach), Seattle Seahawks 2017, Green Bay Packers 2018-20, Chicago Bears 2021. Joined Vikings in 2022.

Wes Phillips, offensive coordinator; born Feb. 17, 1979; Houston, Texas. Quarterback Texas-El Paso 1997-2001. Pro quarterback San Diego Riptide (AFL2) 2002-03. College coach: Texas-El Paso 2003, West Texas A&M 2004-05, Baylor 2006. Pro coach: Dallas Cowboys 2007-13, Washington Redskins 2014-18, Los Angeles Rams 2019-21. Joined Vikings in 2022.

Justin Rascati, assistant offensive line; born Feb. 8, 1984. Quarterback Louisville 2002-03, James Madison 2004-05. Pro quarterback Peoria Pirates



# -

# **MINNESOTA VIKINGS**

(AFL2) 2006-07. College coach: Weber State 2012-13, Tennessee-Martin 2014-15, Tennessee Tech 2016, Chattanooga 2017-18. Pro coach: Denver Broncos 2019-21. Joined Vikings in 2022.

Chris Rumph, defensive line; born Dec. 21, 1971; St. Matthews, S.C. Linebacker South Carolina 1991-94. No pro playing experience. College coach: South Carolina 1997, South Carolina State 2002, Memphis 2003-05, Clemson 2001-517, Tennessee 2018-19. Pro coach: Houston Texans 2020, Chicago Bears 2021. Joined Vikings in 2022.

**Mike Siravo**, inside linebackers; born March 9, 1976; Pawtucket, R.I. Linebacker Boston College 1997-99. No pro playing experience. College

coach: Boston College 1998-2000 and 2007-12, Columbia 2003-05, Temple 2006 and 2013-16, Baylor 2017-19. Pro coach: Carolina Panthers 2020. Joined Vikings in 2023.

Mike Smith, outside linebackers/pass rush specialist; born Sept. 2, 1981; Lubbock, Texas. Linebacker Texas Tech 2000-03. Pro linebacker Baltimore Ravens 2005-07. College coach: Hawaii 2009, Texas Tech 2013-15. Pro coach: New York Jets 2010-12, Kansas City Chiefs 2016-18, Green Bay Packers 2019-21. Joined Vikings in 2022.

Tony Sorrentino, assistant wide receivers; born June 28, 1983; Parsippany, N.J. Wide receiver College of New Jersey 2001-05. No pro playing experience. College coach: College of New Jersey 2007 and 2012, Minnesota 2009-10, Miami (Fla.) 2011, Tennessee 2017, Florida Atlantic 2018, Northern Illinois 2019-21. Pro coach: Jacksonville Jaquars 2013-16. Jolned Vikings in 2022.

Grant Udinski, assistant quarterbacks/chief of special projects; born Jan. 12, 1996; Doylestown, Pa. Tight end Davidson 2014-15 and Towson 2016-18. No pro playing experience. College coach: Baylor 2019. Pro coach: Carolina Panthers 2020-21. Joined Vikings in 2022.

#### **RECORD HOLDERS**

Rusning (Yas.)	Adrian Peterson, 2007-16 11,747
Passing (Yds.)	Fran Tarkenton, 1961-66, 1972-78 .33,098
Passing (TDs)	Fran Tarkenton, 1961-66, 1972-78 239
Receiving (No.)	Cris Carter, 1990-2001
Receiving (Yds.)	Cris Carter, 1990-2001
Interceptions	Paul Krause, 1968-7953
Punting (Avg.)	Chris Kluwe, 2005-12
Punt Return (Avg.)	Marcus Sherels, 2010-19
Kickoff Return (Avg.)	Cordarrelle Patterson, 2013-16 30.4
Field Goals	Fred Cox, 1963-77
Touchdowns (Tot.)	Cris Carter, 1990-2001
Points	Fred Cox, 1963-77
*Sacks	John Randle, 1990-2000

# INDIVIDUAL RECORDS—SINGLE SEASON

INDIVIDUAL RECORD	3—SINGLE SEASON
Rushing (Yds.)	Adrian Peterson, 20122,097
Passing (Yds.)	Daunte Culpepper, 2004 4,717
Passing (TDs)	Daunte Culpepper, 2004
Receiving (No.)	Justin Jefferson, 2022
Receiving (Yds.)	Justin Jefferson, 2022
Interceptions	Paul Krause, 1975
Punting (Avg.)	Chris Kluwe, 2008
Punt Return (Avg.)	Marcus Sherels, 2013
Kickoff Return (Avg.)	Cordarrelle Patterson, 2013
Field Goals	Gary Anderson, 1998
	Blair Walsh, 2012
Touchdowns (Tot.)	Chuck Foreman, 1975
Points	Gary Anderson, 1998
*Sacks	Jared Allen, 2011

# INDIVIDUAL RECORDS—SINGLE GAME

Rushing (Yds.)	Adrian Peterson, 11-4-07**296
Passing (Yds.)	Tommy Kramer, 11-2-86 (OT)
Passing (TDs)	Joe Kapp, 9-28-69
Receiving (No.)	Rickey Young, 12-16-79
Receiving (Yds.)	Justin Jefferson, 12-11-22
Interceptions	Many Times
	Last time by Darren Sharper, 11-13-05
Field Goals	Rich Karlis, 11-5-89
Touchdowns (Tot.)	Chuck Foreman, 12-20-75 4
	Ahmad Rashad, 9-2-79
	Dalvin Cook, 11-1-20
Points	Chuck Foreman, 12-20-75 24
	Ahmad Rashad, 9-2-79
	Dalvin Cook, 11-1-20
*Sacks	Randy Holloway, 9-16-845.0

\*Sacks became an official statistic in 1982 \*\*NFL record





2023 VETERAN ROSTER	ER
---------------------	----

2023 VETERAN ROSTER										
N	Name	D		18/4	District.	NFL	0-11	H		'22 Games/
No		Pos.			Birthdate		College	Hometown	How Acq.	Starts
33			6-0	226	3/29/00	2	Oklahoma	Columbus, Ohio	D3-22	16/0
27			6-0	186	12/16/98	2	Baylor	Silsbee, Texas	FA-22	2/0
96			6-3	290	7/9/98	3	TCU	Missouri City, Texas	T(Hou)-22	11/0
23			6-0	194	9/28/00	2	Clemson	Dacula, Ga.	D2a-22	6/1
56	J.		6-3	300	6/20/95	5	North Carolina State	Charlotte, N.C.	D1-19	12/12*
64			6-7	315	1/23/97	3	Oregon State	Milwaukie, Ore.	D6a-20	10/3*
93			6-3	290	10/22/93	7	Florida	Shelby, N.C.	FA-22	12/7*
24	, , , , , ,		6-0	200	7/19/98	3	California	Corona, Calif.	D4b-21	17/17
32			5-11	204	5/12/98	2	North Carolina	Nashville, Tenn.	D5b-22	2/0
6			6-2	199	10/5/99	2	Georgia	Everett, Mass.	D1-22	3/0
72		G	6-6	312	5/8/98	4 7	Boise State	Spanaway, Wash.	D2-20	17/17
1 '			5-10	210	8/10/95		Florida State	Miami, Fla.	D2-17	17/17
8			6-3	205	8/19/88	12	Michigan State	Holland, Mich.	FA-18	17/17
71			6-5	315 265	6/2/99	3	Virginia Tech	Upper Marlboro, Md.	D1-21	14/14
52		OLB		294	9/4/96 7/1/94	6 7	Texas-San Antonio Notre Dame	San Antonio, Texas	UFA(NO)-23	15/9*
42	. ,,		6-1 6-1	229	7/1/94	9	Rutgers	Indianapolis, Ind. Parkton, Md.	FA-22 FA-20	0* 17/0*
45			6-3	225	9/18/96	4	Oregon	Norco, Calif.	D4c-20	17/0
21	3		6-2	198	6/22/99	2	Missouri	McKinney, Texas	D4C-20 D4-22	10/2
31	. ,		6-2	185	1/7/98	2	Central Florida	Covington, Ga.	FA-22	3/0*
30			5-11	250	7/22/93	7	Augustana	Duluth, Minn.	FA-22 FA-16	17/4
58			6-1	236	6/27/92	9	Texas	Cincinnati, Ohio	FA-22	17/17
87			6-5	248	7/3/97	5	lowa	Chariton, Ind.	T(Det)-22	10/7
99		OLB		263	10/29/94	9	LSU	Katy, Texas	D3-15	17/17
67			6-3	307	2/11/99	2	LSU	DeSoto, Texas	D2b-22	17/17
25	J . , .		6-1	198	10/2/98	2	Tennessee	Nashville, Tenn.	FA-22	11/0
9		WR		191	3/9/98	2	Syracuse	West Bloomfield, Mich.		0*
18		WR		195	6/16/99	4	LSU	St. Rose, La.	D1a-20	17/17
91		OLB		264	9/29/98	3	Pittsburgh	Chesapeake, Va.	D3d-21	16/0
1			6-0	206	8/4/94	6	Florida Atlantic	Boca Raton, Fla.	FA-21	17/0*
47	Kwenkeu, William	LB	6-1	235	1/8/97	2	Temple	Waldorf, Md.	FA-22	6/0
79	Lowe, Vederian	T	6-6	320	4/17/99	2	Illinois	Rockford, III.	D6a-22	4/0
94	Lowry, Dean	DL	6-6	296	6/9/94	8	Northwestern	Rockford, III.	UFA(GB)-23	15/12*
92	Lynch, James	DL	6-4	295	1/20/99	4	Baylor	Round Rock, Texas	D4b-20	15/1
2	Mattison, Alexander	RB	5-11	215	6/19/98	4	Boise State	San Bernardino, Calif.	D3-19	17/0*
44	Metellus, Josh	S	5-11	207	1/21/98	4	Michigan	Pembroke Pines, Fla.	D6b-20	17/3
12	Mullens, Nick	QB	6-0	210	3/21/95	6	Southern Mississippi	Hoover, Ala.	T(LV)-22	4/0*
86	Mundt, Johnny	TE	6-4	233	11/23/94	6	Oregon	Modesto, Calif.	UFA(LAR)-22	17/12
7			5-11	190	1/18/98	5	Washington	Scottsdale, Ariz.	UFA(Ari)-23	9/9*
34			6-5	252	11/25/98	2	South Carolina	Belmont, N.C.	D7-22	10/0*
83			6-0	190	3/2/99	2	Michigan State	Palmdale, Calif	D6b-22	15/0
26			6-1	210	2/9/98	3	Iowa State	Frisco, Texas	D4a-21	17/0
84			6-5	249	3/21/97	5	San Jose State	Paso Robles, Calif.	UFA(Bal)-23	17/9*
75			6-7	310	9/15/95	6	Pittsburgh	Wilmington, Del.	D2-18	16/16
17			5-11	203	6/10/97	4	Miami	Ypsilanti, Mich.	D5b-20	17/9
90			6-5	282	3/9/99	2	Minnesota	Indianapolis, Ind.	D5a-22	5/0
97	1		6-3	307	1/25/96	6	Stanford	Omaha, Neb.	UFA(Buf)-22	17/17
19		WR		181	9/12/95	5	Florida	Deerfield Beach, Fla.	UFA(LAR)-23	17/6*
13		WR		190	1/12/99	2	East Carolina	Charlotte, N.C.	FA-21	0*
5	J .		5-11	197	1/2/99	4	TCU	Waxahachie, Texas	T(Phi)-22	17/0
62		G/C		314	7/22/92	8	Minnesota State	Omaha, Neb.	UFA(Ind)-22	5/1
59			6-3	245	9/13/94	5	Delaware	Wilmington, Del.	UFA(LAC)-23	17/0
28			5-10		5/15/96	4	Penn State	Mt. Laurel, N.J.	FA-23	4/0
65			6-6	300	9/18/95	4	TCU Notro Domo	Brenham, Texas	FA-22	16/4*
22 50			6-2 6-3	211 300	2/2/89 4/19/97	12 2	Notre Dame	Knoxville, Tenn.	D1b-12 FA-21	14/14 1/0*
95			6-3 6-4	338	4/19/97 7/7/96	3	Arkansas Prigham Voung	Moultrie, Ga.	FA-21 FA-22	
74			6-6	320	2/14/97	3 5	Brigham Young Elon	West Valley, Utah	D6c-19	11/2* 17/1*
43		OLB		252	3/10/98	2	Wake Forest	Fayetteville, N.C. Ottawa, Ontario, Canada		3/0
54		OLB		265	10/3/98	4	Boise State	Long Beach, Calif.	FA-22	3/0 0*
98		OLB		258	10/31/97	4	South Carolina	Stone Mountain, Ga.	D4a-20	16/1
14			6-3	245	6/1/00	2	Tulane	San Ramon, Calif.	FA-22	17/0
14	vviigiit, ixyaii		0-0	240	0/1/00	_	ruidito	Jan Namon, Galli.	177-66	1770







# **MINNESOTA VIKINGS**

Davenport played 15 games with New Orleans; Day last active with Cleveland in '21; Tr.Jackson last active with Los Angeles Rams in '20; Lowry played 15 games with Green Bay; Murphy played nine games with Arizona; Oliver played 17 games with Ballitmore; Powell played 17 games with the Los Angeles Rams; Proehl missed '22 season because of injury; Reid played three games with Tennessee; Weaver active with Cleveland but did not play; Willekes missed '22 season because of injury.

Players lost through unrestricted free agency (five): CB Kris Boyd (ARI, 17); CB Patrick Peterson (PIT, 17); TE Irv Smith (CIN, 0); CB Duke Shelley (LV, 11); DL Dalvin Tomlinson (CLE, 13).

Also played with Vikings in '22—WR Dan Chisena (two games), LB Ryan Connelly (one), CB Cameron Dantzler (10), S Myles Dorn (five), TE Ben Ellefson (four), G Kyle Hinton (two), TE Jacob Hollister (two), C Greg Mancz (one), LB Eric Kendricks (17), CB Chandon Sullivan (17), WR Adam Thielen (17)

### **FIRST-YEAR ROSTER**

Name	Pos.	Ht.	Wt.	Birthdate	College	Hometown	How Acq.
Addison, Jordan	WR	6-0	175	1/27/02	Southern California	Frederick, Md.	D1
Ali, Alan	OL	6-3	301	9/11/98	TCU	Fort Worth, Texas	FA
Avery, Calvin	DL	6-1	343	9/4/99	Illinois	Dallas, Texas	FA
Beauplan, Abraham	LB	6-2	235	2/3/00	Marshall	Boynton Beach, Fla.	FA
Blackmon, Mekhi	CB	5-11	178	3/18/99	Southern California	San Palo Alto, Calif.	D3
Carter II, Andre	OLB	6-6	256	3/28/00	Army	Missouri City, Texas	FA
Chen, Jacky	OL	6-4	302	6/17/00	Pace	Port Jefferson, N.Y.	FA
Coldon, C.J.	CB	6-1	180	9/3/98	Oklahoma	Belleville, III.	FA
Hall, Jaren	QB	6-0	207	3/24/98	Brigham Young	Spanish Fork, Utah	D5b
Huber, Wilson	LB	6-4	241	7/4/98	Cincinnati	Indianapolis, Ind.	FA
Jackson, Lucky	WR	6-0	186	7/17/97	Western Kentucky	Lexington, Ky.	FA
Johnson III, Cephus	WR	6-5	220	9/21/99	Southeastern Louisiana	Mobile, Ala.	FA
Knowles, Malik	WR	6-2	196	8/17/00	Kansas State	Mansfield, Texas	FA
Maag, Garett	WR	6-4	209	4/30/00	North Dakota	Inver Grove Heights, Minn.	FA
McBride, DeWayne	RB	5-10	209	7/8/01	UAB	Starke, Fla.	D7
Ojile, Zach	RB	6-2	238	1/28/99	Minnesota-Duluth	Blaine, Minn.	FA
Pace Jr., Ivan	LB	5-10	231	12/16/00	Cincinnati	Cincinnati, Ohio	FA
Podlesny, Jack	K	6-0	194	3/16/00	Georgia	St. Simons Island, Ga.	FA
Roy, Jaquelin	DL	6-3	305	10/22/00	LSU	Baton Rouge, La.	D5a
Sims, Ben	TE	6-5	250	5/16/00	Baylor	San Antonio, Texas	FA
Thomas, Thayer	WR	6-0	195	5/20/98	North Carolina State	Wake Forest, N.C.	FA
Thompson, NaJee	CB	5-11	205	7/7/00	Georgia Southern	Boiling Springs, S.C.	FA
Schlueter, Sam (1)	OL	6-6	309	8/11/97	Minnesota	Victoria, Minn.	FA
Sokol, Josh (1)	С	6-3	290	12/1/97	Sacred Heart	Hopkinton, Mass.	FA-22
Ward, Jay	S	6-1	188	7/13/00	LSU	Moultrie, Ga.	D4
Whitley, Benton (1)	OLB	6-3	260	2/12/99	Holy Cross	Springfield, Mass.	FA-22
Williams, Jaylin	CB	5-10	195	2/26/00	Indiana	Memphis, Tenn.	FA

The term <u>NFL Rookle</u> is defined as a player who is in his first season of professional football and has not been on the roster of another professional football team for any regular-season or postseason games. A <u>Rookle</u> is designated by an 'R' on NFL rosters. Players who have been active in another professional football league or players who have NFL experience, including either preseason training camp or being on an Active List, or on Reserve/Injured or Reserve/Physically Unable to Perform for fewer than six regular-season games, are termed <u>NFL First-Year Players</u>. An <u>NFL First-Year Player</u> is designated by a "1" on NFL rosters. Thereafter, a player is credited with an additional year of experience for each season in which he accumulates six games on the Active List or Inactive List, or on Reserve/Injured or Reserve/Physically Unable to Perform.

Log on to www.vikings.com for an up-to-date roster.







#### **National Football Conference** South Division

Ochsner Sports Performance Center 5800 Airline Drive

Metairie, LA 70003 Telephone: (504) 733-0255

Team Colors: Old Gold, Black and White

Aug. 13 Kansas City......12:00 PM

#### 2023 SCHEDULE

**PRESEASON** 

-	, lag. 10	rianious sity	
ı	Aug. 20	at L.A. Chargers	6:05 PM
ı	Aug. 27	Houston	
ı	riug. 21	110031011	7.00 1 101
ı	REGUL/	AR SEASON	
	Sept. 10	Tennessee	12:00 PM
	Sept. 18	at Carolina (Mon)	6:15 PM
	Sept. 24	at Green Bay	12:00 PM
	Oct. 1	Tampa Bay	
	Oct. 8	at New England	12:00 PM
	Oct. 15	at Houston	12:00 PM
	Oct. 19	Jacksonville (Thu)	7:15 PM
	Oct. 29	at Indianapolis	12:00 PM
	Nov. 5	Chicago	
	Nov. 12	at Minnesota	12:00 PM
		BYE	
	Nov. 26	at Atlanta	12:00 PM
	Dec. 3	Detroit	12:00 PM
	Dec. 10	Carolina	
	Dec. 17	N.Y. Giants	12:00 PM
-			

Atlanta .. \*All times CT; During the Flex Scheduling Windows, the games initially scheduled for Sunday Night Football, Monday Night Football, and Thursday Night Football are tentatively scheduled and subject to change.

Dec. 21 at L.A. Rams (Thu)......7:15 PM Dec. 31 at Tampa Bay ......12:00 PM

Stadium: Caesars Superdome 1500 Poydras Street New Orleans, LA 70112

Opened: 1975 Capacity: 73,000

Playing Surface: Turf Nation-M6

## Training Camp:

Ochsner Sports Performance Center 5800 Airline Dr. Metairie, LA 70003

#### CLUB OFFICIALS

Owner & Chief Executive Officer: Gayle Benson

President: Dennis Lauscha

Executive Vice President/

General Manager: Mickey Loomis Senior VP, Communications, Broadcasting, Community & Governmental Relations:

Greg Bensel SVP, Marketing and Operations: Ben Hales

Senior Vice President of Finance/ Chief Financial Officer: Ed Lang

Senior Vice President/General Counsel: Vicky Neumeyer

Senior Vice President of Sales: Mike Stanfield VP/Assistant General Manager/

College Personnel: Jeff Ireland Vice President of Football Administration: Khai Harley

Director of Pro Personnel: Michael Parenton Executive Assistant to the GM/EVP: Debbie Gallagher

Assistant College Scouting Director: Cody Rager

National Scouts: Mike Baugh, Terry Wooden Area Scouts: Jon Sandusky, Casey Talley, Joey Vitt Jr., Mike DiJulio, Paul Zimmer,

C.J. Leak Senior College Scouting Analyst: Scott Campbell

Combine Scout: Matt Phillips Pro Scouts: Justin Matthews, Rvan Powell.

Tosan Eyetsemitan
Director of Operations: Derek Stamnos Manager of Team Operations: Grant Mathews Scouting Coordinator: Will Martinez

Scouling Coordinator: Will Martine2
Football Operations Assistants:
Isaiah Macklin, Harry Piper
Equipment Manager: John Baumgartner
Assistant Equipment Managers:

Corey Gaudet, Richard Killian II Equipment Assistant: Ben Steib Director of Sports Medicine: Ben Stollberg Head Athletic Trainer: Shone Gibson Director of Rehabilitation: Jonathan Gress Assistant Athletic Trainers:

Kevin Mangum, Bobby Feeback Assistant Athletic Trainer/

Physical Therapist: John Pfizenmayer Director of Sports Nutrition: Jamie Meeks Video Director: Dave Desposito Assistant Video Director: Joe Alley Video Assistants:

Chris McNeice, Tim Youngblood Vice President of Player Engagement: Fred McAfee

Director of Security: Danny Lawless
Director of Security: Danny Lawless
Director of Sports Science: Matt Rhea
Strength & Conditioning: Charles Byrd,
Matt Clapp, Rob Wenning
Executive Director of Football Communications:

Doug Miller

Director of Football Communications:

Justin Macione Football Communications Coordinator: Davis Friend

Assistant Player Engagement/Legends & Alumni Manager: Evan Meyers Alumni/Legends Development

Coordinator: Dan Simmons Vice President of Production:

Shaneika Dabney-Henderson Vice President of Digital Media: Doug Tatum Director of Photography: Michael C. Hebert Senior Director of IT Security & Administration: Jeff Huffman

Senior IT Operations Director: Jody Barbier Facilities Director: Terry Ashburn Executive Administrative Director: Jay Romig

# COACHING HISTORY

(413-473-5)

Records include postseason games				
1967-70	Tom Fears*	13-34-2		
1970-72	J.D. Roberts	7-25-3		
1973-75	John North**	11-23-0		
1975	Ernie Hefferle	1-7-0		
1976-77	Hank Stram	7-21-0		
1978-80	Dick Nolan***	15-29-0		
1980	Dick Stanfel	1-3-0		
1981-85	O.A. (Bum) Phillips****	27-42-0		
1985	Wade Phillips	1-3-0		
1986-96	Jim Mora#	93-78-0		
1996	Rick Venturi	1-7-0		
1997-99	Mike Ditka	15-33-0		
2000-05	Jim Haslett	46-52-0		
2006-11	Sean Payton			
2012	Aaron Kromer##	2-4-0		
2012	Joe Vitt###	5-5-0		
2013-21	Sean Payton	94-60-0		
2022-	Dennis Allen	7-10-0		

\* Released after seven games in 1970

\*\* Released after six games in 1975

\*\*\* Released after 12 games in 1980 \*\*\*\* Resigned after 12 games in 1985

# Resigned after eight games in 1996

## Interim head coach first six games in 2012 ### Interim head coach final 10 games in 2012

#### PAID ATTENDANCE, 2022

Home 591,015 Away 532,113 Total 1.123.128 Single-game home record, 73,085 (12/26/11) Single-season home record, 591,015 (2022)

### 2023 DRAFT CHOICES

Rd	Name	Pos.	College
1	Bryan Bresee	DT	Clemson
2	Isaiah Foskey	DE	Notre Dame
3	Kendre Miller	RB	TCU
4	Nick Saldiveri	G	Old Dominion
4	Jake Haener	QB	Fresno State
5	Jordan Howden	DB	Minnesota
6	A.T. Perry	WR	Wake Forest





# **2022 TEAM RECORD**

REGULAR SEASON (7-10)					
Date	Opponent	Result			
Sept. 11	at Atlanta	W 27-26			
Sept. 18	TAMPA BAY	L 10-20			
Sept. 25	at Carolina	L 14-22			
Oct. 2	MINNESOTA	L 25-28			
Oct. 9	SEATTLE	W 39-32			
Oct. 16	CINCINNATI	L 26-30			
Oct. 20	at Arizona	L 34-42			
Oct. 30	LAS VEGAS	W 24-0			
Nov. 7	BALTIMORE	L 13-27			
Nov. 13	at Pittsburgh	L 10-20			
Nov. 20	L.A. RAMS	W 27-20			
Nov. 27	at San Francisco	L 0-13			
Dec. 5	at Tampa Bay	L 16-17			
Dec. 18	ATLANTA	W 21-18			
Dec. 24	at Cleveland	W 17-10			
Jan. 1	at Philadelphia	W 20-10			
Jan. 8	CAROLINA	L 7-10			

### SCORE BY PERIODS

Team	65	90	78	97	0 —	330
Opponents	64	103	57	121	0 —	345

# 2022 TEAM STATISTICS

	Team	Opp.
Total First Downs	305	319
Rushing	103	122
Passing	181	159
Penalty	21	38
3rd Down: Made/Att	88/219	97/233
3rd Down Pct.	40.2	41.6
4th Down: Made/Att	4/11	8/19
4th Down Pct.	36.4	42.1
Possession Avg.	29:31	30:29
Total Net Yards	5674	5352
Avg. Per Game	333.8	314.8
Total Plays	1015	1076
Avg. Per Play	5.6	5.0
Net Yards Rushing	1982	2218
Avg. Per Game	116.6	130.5
Total Rushes	465	492
Net Yards Passing	3692	3134
Avg. Per Game	217.2	184.4
Sacked/Yards Lost	38/277	48/279
Gross Yards	3969	3413
Att./Completions	512/338	536/322
Completion Pct.	66.0	60.1
Had Intercepted	14	7
Punts/Average	77/46.4	80/44.5
Net Punting Avg.	77/41.5	80/40.5
Penalties/Yards	99/841	92/798
Fumbles/Ball Lost	23/11	18/7
Touchdowns	37	36
Rushing	12	14
Passing	24	17
Returns	1	5

### 2022 INDIVIDUAL STATISTICS

	EUEE INDIVIDUALE O IATTIO TOO											
PASSING	Att	Cmp	Yds	Cmp%	Yds/Att	TD	TD%	Int	Int%	LG	Sk/Lost	Rtng
Dalton	378	252	2871	66.7	7.60	18	4.8	9	2.4	64	25/189	95.2
J.Winston	115	73	858	63.5	7.46	4	3.5	5	4.3	51	11/74	79.5
Hill	19	13	240	68.4	12.63	2	10.5	0	0.0	68t	2/14	146.3
Team	512	338	3969	66.0	7.75	24	4.7	14	2.7	68t	38/277	93.6
Opponents	536	322	3413	60.1	6.37	17	3.2	7	1.3	78t	48/279	83.8

Орропень	,	JJU	, ,	JZZ	341	5 (	JU. I	
	TD	TD	TD	TD				
SCORING	Tot	Rul	Rec	Rt	PAT	FG	Saf	Pts
Lutz	0	0	0	0	33/33	23/31	0	102
Hill	9	7	2	0			0	54
J.Johnson	7	0	7	0			0	42
Olave	4	0	4	0			0	26
Kamara	4	2	2	0			0	24
Shaheed	3	1	2	0			0	18
Thomas	3	0	3	0			0	18
Ingram	1	1	0	0			0	8
Landry	1	0	1	0			0	8
Callaway	1	0	1	0			0	6
Lattimore	1	0	0	1			0	6
Murray	1	1	0	0			0	6
T.Smith	1	0	1	0			0	6
Trautman	1	0	1	0			0	6
Team	37	12	24	1	33/33	23/31	0	330
Opponents	36	14	17	5	27/30	32/35	0	345
2-Pt Conv:	Ingra	am,	Lan	dry,	Olave	. Tean	1 3-4	1.

2-Pt Conv: Ingram, Landry, Olave. Team 3-4. Opponents 3-6.									
RUSHING	No.	Yds	Avg	LG	TD				
Rushing	No.	Yds	Avg	Long	TD				
1/	000	007	4 0	07	0				

Washington

Opponents

338

Team

Kamara	223	897	4.0	27	2
Hill	96	575	6.0	60t	7
Ingram	62	233	3.8	14	1
Murray	11	57	5.2	10	1
Shaheed	4	57	14.3	44t	1
Dalton	30	54	1.8	14	0
Washington	11	38	3.5	8	0
D.Johnson	12	24	2.0	5	0
J.Winston	5	16	3.2	6	0
Benjamin	4	13	3.3	8	0
Prentice	4	9	2.3	3	0
Jones	2	8	4.0	6	0
Howard	1	1	1.0	1	0
Team	465	1982	4.3	60t	12
Opponents	492	2218	4.5	69t	14
RECEIVING	No.	Yds	Avg	LG	TD
Olave	72	1042	14.5	53t	4
Kamara	57	490	8.6	54	2
J.Johnson	42	508	12.1	41t	7
J.Johnson Shaheed	42 28	508 488	12.1 17.4	41t 68t	7 2
J.Johnson Shaheed Landry	42 28 25	508 488 272	12.1 17.4 10.9	41t 68t 40	7 2 1
J.Johnson Shaheed Landry T.Smith	42 28 25 19	508 488 272 278	12.1 17.4 10.9 14.6	41t 68t 40 48	7 2 1 1
J.Johnson Shaheed Landry T.Smith Trautman	42 28 25 19 18	508 488 272 278 207	12.1 17.4 10.9 14.6 11.5	41t 68t 40 48 22t	7 2 1 1
J.Johnson Shaheed Landry T.Smith Trautman Thomas	42 28 25 19 18 16	508 488 272 278 207 171	12.1 17.4 10.9 14.6 11.5 10.7	41t 68t 40 48 22t 21	7 2 1 1 1 3
J.Johnson Shaheed Landry T.Smith Trautman Thomas Callaway	42 28 25 19 18 16	508 488 272 278 207 171 158	12.1 17.4 10.9 14.6 11.5 10.7 9.9	41t 68t 40 48 22t 21 33	7 2 1 1 1 3 1
J.Johnson Shaheed Landry T.Smith Trautman Thomas Callaway Ingram	42 28 25 19 18 16 16	508 488 272 278 207 171 158 68	12.1 17.4 10.9 14.6 11.5 10.7 9.9 4.3	41t 68t 40 48 22t 21 33 11	7 2 1 1 1 3 1 0
J.Johnson Shaheed Landry T.Smith Trautman Thomas Callaway Ingram Hill	42 28 25 19 18 16 16 16	508 488 272 278 207 171 158 68 77	12.1 17.4 10.9 14.6 11.5 10.7 9.9 4.3 8.6	41t 68t 40 48 22t 21 33 11 30t	7 2 1 1 1 3 1 0 2
J.Johnson Shaheed Landry T.Smith Trautman Thomas Callaway Ingram Hill D.Johnson	42 28 25 19 18 16 16 16 9	508 488 272 278 207 171 158 68 77 47	12.1 17.4 10.9 14.6 11.5 10.7 9.9 4.3 8.6 11.8	41t 68t 40 48 22t 21 33 11 30t 21	7 2 1 1 1 3 1 0 2
J.Johnson Shaheed Landry T.Smith Trautman Thomas Callaway Ingram Hill D.Johnson Prentice	42 28 25 19 18 16 16 16 9 4	508 488 272 278 207 171 158 68 77 47	12.1 17.4 10.9 14.6 11.5 10.7 9.9 4.3 8.6 11.8 3.0	41t 68t 40 48 22t 21 33 11 30t 21 4	7 2 1 1 1 3 1 0 2 0
J.Johnson Shaheed Landry T.Smith Trautman Thomas Callaway Ingram Hill D.Johnson Prentice White	42 28 25 19 18 16 16 16 9 4 3	508 488 272 278 207 171 158 68 77 47 9	12.1 17.4 10.9 14.6 11.5 10.7 9.9 4.3 8.6 11.8 3.0 37.0	41t 68t 40 48 22t 21 33 11 30t 21 4 64	7 2 1 1 1 3 1 0 2 0 0
J.Johnson Shaheed Landry T.Smith Trautman Thomas Callaway Ingram Hill D.Johnson Prentice White Kirkwood	42 28 25 19 18 16 16 16 9 4 3	508 488 272 278 207 171 158 68 77 47 9 74	12.1 17.4 10.9 14.6 11.5 10.7 9.9 4.3 8.6 11.8 3.0 37.0 9.0	41t 68t 40 48 22t 21 33 11 30t 21 4 64 14	7 2 1 1 1 3 1 0 2 0 0 0
J.Johnson Shaheed Landry T.Smith Trautman Thomas Callaway Ingram Hill D.Johnson Prentice White Kirkwood Harty	42 28 25 19 18 16 16 16 9 4 3	508 488 272 278 207 171 158 68 77 47 9 74 18	12.1 17.4 10.9 14.6 11.5 10.7 9.9 4.3 8.6 11.8 3.0 37.0 9.0 6.5	41t 68t 40 48 22t 21 33 11 30t 21 4 64 14 9	7 2 1 1 1 3 1 0 2 0 0 0 0
J.Johnson Shaheed Landry T.Smith Trautman Thomas Callaway Ingram Hill D.Johnson Prentice White Kirkwood Harty Vannett	42 28 25 19 18 16 16 16 9 4 3 2 2 2 2	508 488 272 278 207 171 158 68 77 47 9 74 18 13	12.1 17.4 10.9 14.6 11.5 10.7 9.9 4.3 8.6 11.8 3.0 37.0 9.0 6.5 6.5	41t 68t 40 48 22t 21 33 11 30t 21 4 64 14 9 8	7 2 1 1 1 1 3 1 0 2 0 0 0 0 0
J.Johnson Shaheed Landry T.Smith Trautman Thomas Callaway Ingram Hill D.Johnson Prentice White Kirkwood Harty Vannett Jones	42 28 25 19 18 16 16 16 3 2 2 2 2 2	508 488 272 278 207 171 158 68 77 47 9 74 18 13 13	12.1 17.4 10.9 14.6 11.5 10.7 9.9 4.3 8.6 11.8 3.0 37.0 9.0 6.5 6.5	41t 68t 40 48 22t 21 33 11 30t 21 4 64 14 9 8 7	7 2 1 1 1 3 1 0 2 0 0 0 0 0
J.Johnson Shaheed Landry T.Smith Trautman Thomas Callaway Ingram Hill D.Johnson Prentice White Kirkwood Harty Vannett Jones Benjamin	42 28 25 19 18 16 16 16 2 2 2 2 2 2	508 488 272 278 207 171 158 68 77 47 9 74 18 13 13	12.1 17.4 10.9 14.6 11.5 10.7 9.9 4.3 8.6 11.8 3.0 9.0 6.5 6.5 6.0 9.0	41t 68t 40 48 22t 21 33 11 30t 21 4 64 14 9 8 7	7 2 1 1 1 3 1 0 2 0 0 0 0 0 0
J.Johnson Shaheed Landry T.Smith Trautman Thomas Callaway Ingram Hill D.Johnson Prentice White Kirkwood Harty Vannett Jones	42 28 25 19 18 16 16 16 3 2 2 2 2 2	508 488 272 278 207 171 158 68 77 47 9 74 18 13 13	12.1 17.4 10.9 14.6 11.5 10.7 9.9 4.3 8.6 11.8 3.0 37.0 9.0 6.5 6.5	41t 68t 40 48 22t 21 33 11 30t 21 4 64 14 9 8 7	7 2 1 1 1 3 1 0 2 0 0 0 0 0

INTERCEPTIONS Mathieu Sorensen Lattimore	No. 3 2 1	44 50	Avg 14.7 25.0 12.0	LG 41 36 12t	TD 0 0
D.Davis	1	4	4.0	4	0
Team	7	110	15.7	41	1
Opponents	14	246	17.6	68t	3

PUNTING	No.	Yds	Avg	Net	ΤB	In20	LG	В	
Gillikin	77	3571	46.4	41.5	7	32	68	0	
Team	77	3571	46.4	41.5	7	32	68	0	
Onnonents	۵n	3563	445	40.5	1	36	67	_	

PUNT RETURN	SRet	FC	Yds	Avg	LG	TD
Shaheed	20	25	193	9.7	42	0
Harty	3	7	8	2.7	12	0
Callaway	2	4	25	12.5	21	0
Landry	2	1	17	8.5	14	0
Team	27	37	243	9.0	42	0
Onnonents	26	25	232	2.0	23	0

KICKOFF RETURNS	No.	Yds	Avg	LG	TD
Shaheed	14	320	22.9	31	0
Harty	6	137	22.8	33	0
Washington	4	69	17.3	24	0
Hill	3	69	23.0	26	0
Team	27	595	22.0	33	0
Opponents	23	520	22.6	37	0

	_	
ы	ы	m
1 1	ш	$L\nu$

1-19	20-29	30-39	40-49	50+
0/0	6/6	9/11	4/8	4/6
0/0	6/6	9/11	4/8	4/6
0/0	7/7	8/9	10/11	7/8
	0/0	0/0 6/6 0/0 6/6	0/0 6/6 9/11 0/0 6/6 9/11	0/0 6/6 9/11 4/8

SACKS	No.
Jordan	8.5
Elliss	7.0
D.Davis	6.5
Granderson	5.5
Onyemata	5.0
Street	3.5
J.Gray	2.5
Kpassagnon	2.0
Turner	2.0
Tuttle	2.0
Harris	1.0
Mathieu	1.0
Roach	1.0
Davenport	0.5
Team	.48.0
Opponents	.38.0



0 24

68t

7.0

3969 11.7

322 3413 10.6 78t



#### 2023 COACHING STAFF

Dennis Allen, Head Coach

Pro Career: Dennis Allen was named the 17th head coach in Saints history on Feb. 8, 2022. Now in his 28th year coaching and 22nd in the NFL. Promoted from defensive coordinator, for which he served for six-and-a-half seasons, Allen has been a member of the New Orleans coaching staff for 13 years. In his first season as head coach, the Saints rallied to win three of their last four games, finished in the top 10 in five major defensive categories and improved at least nine spots from the previous year in both total offense and passing offense. Before rejoining the Saints staff in 2015 for his second stint with the team, Allen served as head coach of the Oakland Raiders from 2012-14 and as defensive coordinator of the Denver Broncos in 2011. Prior to his first stint in New Orleans from 2006-10, Allen was also an assistant in Atlanta from 2002-05. Career record:

Background: Earned a bachelor of business administration degree and a master's degree in kinesiology from Texas A&M, where he played safety from 1992-95 and started the final 21 games of his career. Prior to entering the NFL coaching ranks in 2002, Allen served as a graduate assistant at his alma mater from 1996-99 and as secondary coach at Tulsa from 2000-01.

Personal: Born Sept. 22, 1972, in Atlanta, Ga., and raised in Hurst, Texas. He and his wife Alisson have a daughter, Layla, and a son, Garrison.

#### ASSISTANT COACHES

Clancy Barone, tight ends; born July 26, 1963; San Andreas, Calif. Offensive lineman Nevada 1983-84. Sacramento State 1985-86. No pro playing expensive. College coach: American River College 1987-90, Sacramento State 1991-92, Texas A&M 1993, Eastern Illinois 1994-96, Wyoming 1997-99; Houston 2000-02, Texas State 2003. Pro coach: Atlanta Falcons 2004-06, San Diego Chargers 2007-08, Denver Broncos 2009-16, Minnesota Vikings 2017-18, Chicago Bears 2020-21. Joined Saints in 2023.

Bob Bicknell, senior offensive assistant: born Nov. 13, 1969; Holliston, Mass. Tight end Boston College 1989-91. No pro playing experience. College coach: Boston University 1993-97, Temple 2006, Baylor 2017. Pro coach: Frankfurt Galaxy (NFLE) 1998-99, Berlin Thunder (NFLE) 2000-03, Cologne Centurions (NFLE) 2004-05, Kansas City Chiese 2007-09, Buffalo Bills 2010-12, Philadelphia Eagles 2013-15, San Francisco 49ers 2016, Cincinnati Bengals 2018-20. Joined Saints in 2022.

Kodi Burns, wide receivers; born Dec. 24, 1988; Fort Smith, Ark. Quarterback/wide receiver Auburn 2007-10. No pro playing experience. College coach: Arkansas State 2012, Auburn 2013 and 2016-20, Samford 2014, Middle Tennessee 2015, Tennessee 2021. Pro coach: Joined Saints in 2022. Kevin Carberry, assistant offensive line; born May 19, 1983; Oak Lawn, Ill. Defensive lineman Ohio 2002-05. Pro defensive lineman Detroit Lions, 2005, Berlin Thunder (NFLE) 2006, New York Dragons (AFL) 2007, Philadelphia Soul (AFL) 2008. College coach: Kansas 2009-11, Stephen F. Austin 2012-13, Stanford 2018-20. Pro coach: Dallas Cowboys 2014-15, Washington Redskins 2016-17, Los Angeles Rams 2021-22. Joined Saints in 2023.

Pete Carmichael, offensive coordinator; born Oct. 6, 1971; Framingham, Mass. Attended Boston College. No college or pro playing experience. College coach: New Hampshire 1994, Louisiana Tech 1995-99. Pro coach: Cleveland Browns 2000, Washington Redskins 2001, San Diego Chargers 2002-05. Joined Saints in 2006.

Ronald Curry, passing game coordinator/quarterbacks: born May 28, 1979; Hampton, Va. Quarterback North Carolina 1998-2001. Pro wife receiver Oakland Raiders 2002-08. Pro coach: San Francisco 49ers 2013-15. Joined Saints in 2016.

Jahri Evans, offensive assistant; born Aug. 22, 1983; Philadelphia, Pa. Tackle Bloomsburg 2001-05. Pro guard New Orleans Saints 2006-16, Green Bay Packers 2017. No college coaching experience. Pro coach: Joined Saints in 2023.

Phil Galiano, assistant special teams; born Sept. 8, 1977; Norristown, Pa. Safety Shippensburg 1997-99. No pro playing experience. College coach: Dickinson 2000, New Haven 2001, Villanova 2002, Rutgers 2003-06, 2010-11 and 2014-15, Florida International 2007-09, Penn State 2017-18. Pro coach: Tampa Bay Buccaneers 2012-13, Miami Dolphins 2016. Joined Saints in 2019.

Peter Giunta, senior defensive assistant; born Aug. 11, 1956; Salem, Mass. Running back/defensive back Northeastern 1974-77. No pro playing experience. College coach: Penn State 1981-83, Brown 1984-87, Lehigh 1988-90. Pro Coach: Philadelphia Eagles 1991-94, New York Jets 1995-96, St. Louis Rams 1997-2000, Kansas City Chiefs 2001-05, New York Giants 2006-14. Joined Saints in 2016.

Todd Grantham, defensive line; born Sept. 13, 1966; Pulaski, Va. Guard/tackle Virginia Tech 1984-88. College coach: Virginia Tech 1990-95, Michigan State 1996-98, Georgia 2010-13, Louisville 2014-16, Mississippi State 2017, Florida 2018-21, Alabama 2022. Pro coach: Indianapolis Colts 1999-2001, Houston Texans 2002-04, Cleveland Browns 2005-07, Dallas Cowboys 2008-09. Joined Saints in 2023.

Adam Gristick, Defensive assistant; born Feb. 15, 1992; Allentown, Pa. Linebacker Eastern Illinois 2010-14. No pro playing experience. College

coach: Missouri State 2015, Syracuse 2016-17, Eastern Illinois 2018-22. Pro coach: Joined Saints in 2023.

Michael Hodges, linebackers; born Sept. 26, 1986; San Antonio, Texas. Linebacker Air Force 2006, Texas A&M 2008-11. No pro playing experience. College Coach: Fresno State 2012-13, Eastern Illinois 2014-16. Pro coach: Joined Saints in 2017.

Doug Marrone, offensive line: born July 25, 1964; Bronx, N.Y. Offensive lineman Syracuse 1983-85. Pro offensive lineman Mlami Dolphins 1987, New Orleans Saints 1989. College coach: Cortland (N.Y.) State 1992, U.S. Coast Guard Academy 1993, Northeastern 1994, Georgia Tech 1995-99, Georgia 2000, Tennessee 2001, Syracuse (head coach) 2009-12, Alabama 2021. Pro coach: New York Jets 2002-05, New Orleans Saints 2006-08, Buffalo Bills (head coach) 2013-14, Jacksonville Jaguars 2015-20 (head coach 2017-20). Rejoined Saints in 2022.

Michael Martinez, assistant to the head coach; born June 10, 1997; Bellevue, Wash. Attended Dordt University (Iowa). No college or pro playing experience. Pro coach: Joined Saints in 2023.

Sterling Moore, defensive assistant; born Feb. 3, 1990; Antioch, Calif. Cornerback Laney College 2007-08, Southern Methodist 2009-10. Pro cornerback New England Patriols 2011-12, Dallas Cowboys 2012-14, Tampa Bay Buccaneers 2015, New Orleans Saints 2017, Arizona Hotshots (AAF) 2019. Pro coach: Joined Saints in 2021.

Kevin Petry, offensive assistant; born Sept. 30, 1991; New Orleans, La.. Attended LSU. No College or pro playing experience. No college coaching experience. Pro coach: Joined Saints in 2017.

Darren Rizzi, assistant head coach/special teams coordinator: born July 21, 1970: Hillisdale, N.J. Tight end Rhode Island 1988-91. No pro playing experience. College coach: Rhode Island 1992, Colgate 1993, New Haven 1993-97, Northeastern 1998, New Haven (head coach) 1999-2001, Rutgers 2002-07, Rhode Island (head coach) 2008. Pro coach: Miami Dolphins 2009-18. Joined Saints in 2019

Marcus Robertson, secondary; born Oct. 2, 1969; Pasadena, Calif. Defensive back lowa State 1987-90. Pro defensive back Houston Oilers/Tennessee Titans 1991-2000, Seattle Seahawks 2001-02. Pro coach: Tennessee Titans 2007-11, Detroit Lions 2012-13, Oakland Raiders 2014-16, Denver Broncos 2017-18, Arizona Cardinals 2019-22. Joined Saints in 2023.





Joel Thomas, running backs; born Nov. 7, 1974; Port Angeles, Wash. Running back Idaho 1995-98. No pro playing experience. College coach: Purdue 2000-01 and 2006-08, Louisville 2002-03, Idaho 2004-05, Washington 2009-12, Arkansas 2013-14. Pro coach: Joined Saints in 2015.

Jordan Traylor, offensive assistant; born Oct. 16, 1993; Tyler, Texas. Quarterback Texas A&M 2012-15. No pro playing experience. College coach: Texas 2016-17, Arkansas 2018. Pro coach: Joined Saints in 2021.

D.J. Williams, offensive assistant; born Sept. 9, 1992; Zachary, La. Quarterback Grambling State 2011-14. No pro playing experience. No college coaching experience. Joined Saints in 2019.

Joe Woods, defensive coordinator; born June 25, 1970: Vandergrift, Pa. Defensive back Illinois State 1988-91. No pro playing experience. College coach: Muskigum College 1992, Eastern Michigan 1993, Northwestern State 1994, Grand Valley State 1995-96, Kent State 1997, Hofstra 1998-200, Western Michigan 2001-03. Pro coach: Tampa Bay

Buccaneers 2004-05, Minnesota Vikings 2006-13, Oakland Raiders 2014, Denver Broncos 2015-18, San Francisco 49ers 2019, Cleveland Browns 2020-2022, Joined Saints in 2023.

Brian Young, pass rush specialist; born July 8, 1977, Lawton, Okla. Defensive tackle Texas El-Paso 1996-99. Pro defensive tackle St. Louis Rams 2000-03, New Orleans Saints 2004-08. Pro coach: Joined Saints in 2009.

#### **RECORD HOLDERS**

**Points** 

\*Sacks

INDIVIDUAL RECORDS—CAREER			
Rushing (Yds.)	Mark Ingram II, 2011-18, 2021-226,500		
Passing (Yds.)	Drew Brees, 2006-2068,010		
Passing (TDs)	Drew Brees, 2006-20 491		
Receiving (No.)	Marques Colston, 2006-15		
Receiving (Yds.)	Marques Colston, 2006-15 9,759		
Interceptions	Dave Waymer, 1980-89		
Punting (Avg.)	Thomas Morstead, 2009-20		
Punt Return (Avg.)	Mel Gray, 1986-88		
Kickoff Return (Avg.)	Walt Roberts, 1967		
Field Goals	Morten Andersen, 1982-94302		
Touchdowns (Tot.)	Marques Colston, 2006-15		

Cameron Jordan, 2011-22 .......115.5

# INDIVIDUAL RECORDS—SINGLE SEASON

Rushing (Yds.) Passing (Yds.) Passing (TDs)	George Rogers, 1981       1,674         Drew Brees, 2011       5,476         Drew Brees, 2011       46
Receiving (No.) Receiving (Yds.)	Michael Thomas, 2019 **149 Michael Thomas, 2019
Interceptions Punting (Avg.)	Dave Whitsell, 1967
Punt Return (Avg.) Kickoff Return (Avg.)	Mel Gray, 1987
Field Goals Touchdowns (Tot.)	Wil Lutz, 2019
Points *Sacks	John Kasay, 2011       .147         Pat Swilling, 1991       .17.0         La'Roi Glover, 2000       .17.0

#### INDIVIDUAL RECORDS—SINGLE GAME

INDIVIDO/IL ILLOOI	NDO SHIELE OF WILL
Rushing (Yds.)	George Rogers, 9-4-83
Passing (Yds.)	Drew Brees, 11-19-06
Passing (TDs)	Drew Brees, 11-1-15
Receiving (No.)	Michael Thomas, 9-9-18
Receiving (Yds.)	Michael Thomas, 11-4-18
Interceptions	Tommy Myers, 9-3-78
	Dave Waymer, 10-6-85
	Reggie Sutton, 10-18-87
	Gene Atkins, 12-22-91
	Sammy Knight, 9-9-01
Field Goals	Many times
	Last time by John Carney, 9-26-04
Touchdowns (Tot.)	Alvin Kamara, 12-25-20

Touchdowns (Tot.) Points \*Sacks

> \*Sacks became an official statistic in 1982 \*\*NFL Record

Alvin Kamara, 12-25-20 .....\*\*36

Last time by Cameron Jordan, 11-28-19





202	23 VETERAN R	OSTER	2							
				Wt.	Dirthdata	NFL	Collogo	Hamataun	How Aca	'22 Games/
No.	Name	Pos.					College	Hometown	How Acq.	Starts
24 29	Abram, Johnathan Adebo, Paulson	S CB		205 192	10/25/96 7/3/99	5 3	Mississippi State Stanford	Columbia, Miss. Mansfield, Texas	UFA(Sea)-23 D3-13	15/8* 13/12
0	Amadi, Ugo	S		201	5/16/97	5 5	Oregon	Nashville, Tenn.	FA-23	3/0*
53	Baun, Zack	LB		225	12/30/96	4	Wisconsin	Brown Deer, Wis.	D3a-20	13/1
26	Benjamin, Eno	RB		207	4/13/99	3	Arizona State	Wylie, Texas	FA-22	15/3*
4	Carr, Derek	QB		215	3/28/91	10	Fresno State	Bakersfield, Calif.	FA-23	15/15*
43	Connelly, Ryan	LB		234	10/3/95	4	Wisconsin	Eden Prairie, Minn.	FA-23	1/0*
56	Davis, Demario	LB		248	1/11/89	12	Arkansas State	Brandon, Miss.	UFA(NYJ)-18	17/17
50	Dowell, Andrew	LB		225	11/16/96	4	Michigan State	Lakewood, Ohio	FA-19	17/0
79	Durant, Yasir	G/T		330	9/18/98	3	Missouri	Philadelphia, Pa.	FA-22	1/0
11	Edwards, Bryan	WR		215	11/13/98	4	South Carolina	Conway, S.C.	FA-23	7/1*
5	Gillikin, Blake		6-2	196	1/21/98	4	Penn State	Atlanta, Ga.	FA-20	17/17
96	Granderson, Carl	DE		261	12/18/96	5	Wyoming	Sacramento, Calif.	FA-19	16/4
48	Gray, J.T.	DB		202	1/18/96	6	Mississippi State	Clarksdale, Miss.	FA-18	15/0
95	Heflin, Jack	DT	6-3	304	3/8/98	2	lowa	Prophetstown, III.	FA-23	1/0*
7	Hill, Taysom	TE	6-2	221	8/23/90	7	Brigham Young	Pocatello, Idaho	W(GB)-17	16/8
74	Hurst, James	OL	6-5	310	12/17/91	11	North Carolina	Plainfield, Ind.	FA-20	16/16
52	Jackson, D'Marco	LB	6-1	233	7/20/98	2	Appalachian State	Spartanburg, S.C.	D5-22	0/0*
81	James, Jesse	TE	6-7	261	6/4/94	9	Penn State	McKeesport, Pa.	FA-23	2/0*
83	Johnson, Juwan	TE		231	9/13/96	4	Oregon	Glassboro, N.J.	FA-20	16/12
28	Johnson Jr. Lonnie	DB		213	5/31/97	5	Kentucky	Gary, Ind.	UFA(Ten)-23	12/0*
94	Jordan, Cameron	DE		287	7/10/89	13	California	Chandler, Ariz.	D1a-11	16/16
41	Kamara, Alvin		5-10	215	7/25/95	7	Tennessee	Atlanta, Ga.	D3a-17	15/13
66	Kidd, Lewis	OL		311	6/14/99	2	Montana State	Minneapolis, Minn.	FA-22	13/1
18	Kirkwood, Keith	WR		210	12/26/94	5	Temple	Neptune Township, N.J.		5/1
92	Kpassagnon, Tanoh	DE		289	6/14/94	7	Villanova	Ambler, Pa.	UFA(KC)-21	15/5
54	Lalos, Niko	DE		269	6/25/97	2	Dartmouth	Akron, Ohio	FA-22	0/0*
23	Lattimore, Marshon	CB		192	5/20/96	7 8	Ohio State	Cleveland, Ohio	D1a-17	7/7
3 60	Lutz, Wil Martin, Koda	G	5-11	184 304	7/7/94 8/21/95	2	Georgia State	Newnan, Ga. Manvel, Texas	FA-16 FA-23	17/0 0/0*
32	Martin, Koda Mathieu, Tyrann	S		190	5/13/92	11	Syracuse LSU	New Orleans, La.	FA-23	17/17
6	Maye, Marcus	S		207	3/9/93	7	Florida	Melbourne, Fla.	UFA(NYJ)-22	10/10
78	McCoy, Erik	C/G		303	8/27/97	5	Texas A&M	Lufkin, Texas	D2-19	13/13
38	Monday, Smoke	S		199	2/19/99	2	Auburn	Atlanta, Ga.	FA-22	0/0*
82	Moreau, Foster	TE		250	5/6/97	5	LSU	New Orleans, La.	FA-23	15/14*
74	Norton, Storm		6-7	317	5/16/94	4	Toledo	Toledo, Ohio	FA-23	12/0*
12	Olave, Chris	WR	6-1	189	6/27/00	2	Ohio State	San Marcos, Calif.	D1a-22	15/9
75	Peat, Andrus	G/T	6-7	316	11/4/93	9	Stanford	Tempe, Ariz.	D1a-15	11/11
70	Penning, Trevor	Т	6-7	325	5/15/99	2	Northern Iowa	Mason City, Iowa	D1b-22	6/1
46	Prentice, Adam	FB	6-0	245	1/16/97	3	South Carolina	Clovis, Calif.	W(Den)-21	11/2
37	Pride, Troy	DB	5-11	193	1/19/98	3	Notre Dame	Greer, S.C.	FA-23	0/0*
71	Ramczyk, Ryan	T		314	4/22/94	7	Wisconsin	Stevens Point, Wis.	D1b-17	16/16
97	Roach, Malcolm	DL		290	6/9/98	4	Texas	Baton Rouge, La.	FA-20	13/3
21	Roby, Bradley	CB		194	5/1/92	10	Ohio State	Suwanee, Ga.	T(Hou)-21	13/10
51	Ruiz, Cesar	C/G		93	6/14/99	4	Michigan	Camden, N.J.	D1-20	14/14
99	Saunders, Khalen	DT		324	8/0/96	5	Western Illinois	St. Louis, Mo.	UFA(KC)-23	16/0*
22	Shaheed, Rashid	WR/RS		180	8/31/98	2	Weber State	San Diego, Calif.	FA-22	12/6
93	Shepherd, Nathan	DT		315	10/9/93	6	Fort Hays State	Ajax, Ontario, Canada		17/3*
10 42	Smith, Tre'Quan	WR LB		210 241	1/7/96 12/31/95	5 5	Central Florida TCU	Delray Beach, Fla.	D3-18 FA-22	15/6 6/0*
1	Summers, Ty Taylor, Alontae	CB		199	12/3/1/93	2	Tennessee	San Antonio, Texas Manchester, Tenn.	D2-22	13/9
13	Thomas, Michael	WR		212	3/3/93	8	Ohio State	Woodland Hills, Calif.	D2-22 D2a-16	3/3
76	Throckmorton, Calvin	OL		311	8/16/96	2	Oregon	Bellevue, Wash.	FA-21	14/6
82	Trautman, Adam	TE		253	2/5/97	4	Dayton	Williamsburg, Mich.	D3b-20	15/12
98	Turner, Payton	DE		270	1/7/99	3	Houston	Houston, Texas	D1-21	8/0
89	Washington, James	WR		213	4/2/96	6	Oklahoma State	Stamford, Texas	FA-23	2/0*
20	Werner, Pete	LB		242	6/5/99	3	Ohio State	Indianapolis, Ind.	D2-21	12/11
30	Williams, Jamaal	RB		224	4/3/95	7	Brigham Young	Fontana, Calif.	UFA(Det)-23	17/9*
2	Winston, Jameis	QB		231	1/6/94	9	Florida State	Hueytown, Ala.	UFA(TB)-20	3/3
49	Wood, Zach	LS		255	1/10/93	7	Southern Methodist	Rowlett, Texas	FA-17	17/0
27	Yiadom, Isaac	CB		188	2/20/96	6	Boston College	Worcester, Mass.	FA-22	9/0*
67	Young, Landon		6-7	321	8/2/97	3	Kentucky	Lexington, Ky.	D6-21	16/2
91	Zuniga, Jabari	DE	6-3	264	8/14/97	2	Florida	Marietta, Ga.	FA-22	1/0
1										





\* Abram played eight games with Las Vegas, two with Green Bay and five with Seattle; Amadi played two games with Tennessee and one with Kansas City; Benjamin played 10 games with Arizona, two with Houston and three with New Orleans; Carr played 15 games with Las Vegas; Connelly played one game with Minnesota; Edwards played seven games with Atlanta; Heflin played one game with New York Giants; Jackson missed '22 season because of injury; James played two games with Cleveland; Johnson played 12 games with Tennessee; Lalos last active with New York Giants in '20; Monday missed '22 season because of injury; Moreau played 15 games with Las Vegas; Pride last active with Carolina in '20; Saunders played 16 games with Kansas City; Shepherd played 17 games with New York Jets; Storm played 12 games with the Los Angeles Chargers; Summers played three games with Jacksonville and three with New Orleans; Washington played three games with Dallas; Williams played 17 games with Detroit; Yiadom played three games with Houston and six with New Orleans.

Players lost through unrestricted free agency (nine): QB Andy Dalton (CAR, 14 games in '22); DE Marcus Davenport (MIN, 15); LB Kaden Elliss (ATL, 17); DB Justin Evans (PHI, 15); T Ethan Greenidge (ATL, 0); WR/RS Deonte Harty (BUF, four); DT David Onyemata (ATL, 17); DL Kentavius Street (PHI, 17); DT Shy Tuttle (CAR, 17).

Also played with Saints in '22—G/C Josh Andrews (eight games), WR Marquez Callaway (14), OL Wyatt Davis (one), DB DaMarcus Fields (two), LB Chase Hansen (11), CB Chris Harris (nine), TE J.P. Holtz (six), RB Jordan Howard (three), RB Mark Ingram (10), RB David Johnson (five), TB Tony Jones (two), WR Jarvis Landry (nine), RB Latavius Murray (one), S Daniel Sorensen (17), DB Bryce Thompson (six), TE Nick Vannett (three), RB Dwayne Washington (12), WR Kevin White (seven).

#### FIRST-YEAR ROSTER

FIRST-YEAR RU	JOIEK						
Name	Pos.	Ht.	Wt.	Birthdate	College	Hometown	How Acq.
Anderson, Nick	LB	5-11	230	1/27/00	Tulane	Vicksburg, Miss.	FA
Baker, Kawaan (1)	WR	6-1	215	8/24/98	South Alabama	Atlanta, Ga.	FA-22
Bargas, Jake (1)	FB	6-2	250	11/28/96	North Carolina	Boca Raton, Fla.	FA
Bresee, Bryan	DT	6-5	305	10/6/01	Clemson	Damascus, Md.	D1
Cage, Jerron	DL	6-2	305	11/25/98	Ohio State	Cincinnati, Ohio	FA
Davis, Shaq	WR	6-5	215	2/8/00	South Carolina State	Summerville, S.C.	FA
Emili, Prince (1)	DT	6-2	300	9/18/98	Pennsylvania	Clarkstown, N.Y.	FA-22
Evans, Mark	OL	6-4	295	10/11/99	Arkansas-Pine Bluff	Houston, Texas	FA
Flowers, Malik	WR/RS	6-2	202	6/23/99	Montana	Fontana, Calif.	FA
Forristall, Miller (1)	TE	6-5	245	3/11/98	Alabama	Cartersville, Ga.	FA
Foskey, Isaiah	DE	6-5	265	10/30/00	Notre Dame	Concord, Calif.	D2
Frye, Adrian	DB	6-0	205	1/21/99	Texas Tech	Houston, Texas	FA
Grupe, Blake	K	5-7	156	11/5/98	Notre Dame	Sedalia, Mo.	FA
Haener, Jake	QB	6-1	200	3/10/99	Fresno State	Corona, Calif.	D4b
Hedley, Lou	P	6-4	220	6/27/93	Miami (Fla.)	Mandurah, Australia	FA
Howden, Jordan	DB	6-0	209	5/14/00	Minnesota	San Diego, Calif.	D5
Johnson, Anthony	DB	6-2	205	6/12/99	Virginia	Hollywood, Fla.	FA
Krull, Lucas (1)	TE	6-6	260	7/11/98	Pittsburgh	Shawnee, Kan.	FA-22
Lashley, Scott	OL	6-7	315	7/13/98	Mississippi State	West Point, Miss.	FA
Merritt, Kirk (1)	WR	6-1	214	1/5/97	Arkansas State	Destrehan, La.	FA-22
Merriweather, Ellis	RB	6-2	225	4/7/99	Massachusetts	Alpharetta, Ga.	FA
Miller, Kendre	RB	6-0	220	6/11/02	TCU	Mount Enterprise, Texas	D3
Orji, Anfernee	LB	6-2	230	10/6/00	Vanderbilt	Rockwall, Texas	FA
Perry, A.T.	WR	6-5	205	10/26/99	Wake Forest	Lake Worth, Fla.	D6
Pihlstrom, Alex	OL	6-6	305	4/28/99	Illinois	Glen Ellyn, III.	FA
Saldiveri, Nick	OL	6-6	316	8/14/00	Old Dominion	Monroe, N.C.	D4a
Sewell, Nephi (1)	LB	6-0	228	12/19/98	Utah	St. George, Utah	FA-22
Thompson, SaRodorick	RB	6-0	220	10/1/99	Texas Tech	Irving, Texas	FA

The term <u>NFL Rookie</u> is defined as a player who is in his first season of professional football and has not been on the roster of another professional football team for any regular-season or postseason games. A <u>Rookie</u> is designated by an "R" on NFL rosters. Players who have been active in another professional football league or players who have NFL experience, including either preseason training camp or being on an Active List or Inactive List, or on Reserve/Injured or Reserve/Physically Unable to Perform for fewer than six regular-season games, are termed <u>NFL First-Year Players</u>. An <u>NFL First-Year Player</u> is designated by a "1" on NFL rosters. Thereafter, a player is credited with an additional year of experience for each season in which he accumulates six games on the Active List or Inactive List, or on Reserve/Injured or Reserve/Physically Unable to Perform.

Log on to www.neworleanssaints.com for an up-to-date roster.







#### **National Football Conference East Division**

Quest Diagnostics Training Center 1925 Giants Drive East Rutherford, NJ 07073 Telephone: (201) 935-8111

Team Colors: Blue. Red and White

7:00 PM

#### 2023 SCHEDULE

**PRESEASON** 

Aug 11 at Detroit

Aug. 11	at Detroit	/.UU F IVI
Aug. 18	Carolina	7:00 PM
Aug. 26	N.Y. Jets	6:00 PM
3		
REGUL#	AR SEASON	
Sept. 10	Dallas	8:20 PM
Sept. 17	at Arizona	4:05 PM
Sept. 21	at San Francisco (Thu)	8:15 PM
Oct. 2	Seattle (Mon)	
Oct. 8	at Miami	1:00 PM
Oct. 15	at Buffalo	8:20 PM
Oct. 22	Washington	1:00 PM
Oct. 29	N.Y. Jets	1:00 PM
Nov. 5	at Las Vegas	4:25 PM
Nov. 12	at Dallas	
Nov. 19	at Washington	
Nov. 26	New England	
	BYE	
Dec. 11	Green Bay (Mon)	8:15 PM
Dec. 17	at New Orleans	
Dec. 25	at Philadelphia (Mon)	4:30 PM
Dec. 31	L.A. Rams	
TBD	Philadelphia	TBD
*All time.	s ET; During the Flex Sci	
	ows, the games initially s	
	nday Night Football, Moi	

Stadium: MetLife Stadium East Rutherford, NJ 07073

Night Football, and Thursday Night Football are tentatively scheduled and

Opened: 2010 Capacity: 82,500

subject to change.

Playing Surface: FieldTurf Core

# Training Camp:

Quest Diagnostics Training Center 1925 Giants Drive East Rutherford, NJ 07073

CLUB OFFICIALS
President/CEO/Board Director: John K. Mara Chairman of the Board/EVP: Steve Tisch Treasuer/Board Director: Jonathan Tisch Sr. Player Personnel Executive/Board Director: Chris Mara Board Director: Chris Mara Board Director: Susan McDonnell Board Director: Laurie Tisch General Manager: De Schoen Assistant General Manager: Brandon Brown Chief Business Officer: Pete Guelli Sr. Vice President and Chief Security Officer: Jerry Meade Sr. Vice President Officer: Christine Procops Sr. Vice President of Football Operations and Strategy: Kevin Abrams
Sr. Vice President, Medical Services: Romnie Barries

Sr. Vice President, Medical Services:
Ronnie Barnes
Sr. Vice President and General Counsel:
Rich Hernandez, Esq.
Sr. Vice President of HR & DEI: Celeste Bell
Sr. Vice President, Communications: Pat Hanlon
Sr. Vice President, Corporate Partnerships:
Jessica Slenker
Sr. Vice President, Finance & Accounting:
Steven Hamrahi
Sr. Vice President, Finance & Brand
Strategy: Nilay Shah
Vice President, Community Relations: Frank Mara
Vice President, Community and Corporate
Relations: Allison Strangeby
Vice President, Strategy and Business
Intelligence: Russell Scibetti
Vice President and Executive Producer:
Don Sperling
Vice President, Information Technology:
Justin Warren

Don Sperling
Vice President, Information Technology:
Justin Warren
Vice President, Team Operations: Jim Phelan
Vice President of Legal Services: Debra Agosta
Vice President of Sales and Service:
Kevin Frattura
Vice President of Strategic Communications:
Jennifer Escalante
Vice President, Production & Events:
Christine Baluyot
Vice President of Premium Sales: Christie Landi
Director of Player Personnel: Tim McDonnell
Assistant Director of Player Personnel:
Dennis Hickey
Director of Football Operations: Ed Triggs
Executive Pro Scouting: Chris Rossetti
Director of Football Operations: Ed Triggs
Executive Pro Scout: Jeremiah Davis
Pro Scouts: Nick La Testa, Corey Lockett,
Marquis Pendleton
College Scouts: Blaise Bell, Jeremy Breit,
Hannah Burnett, Marcus Cooper, Mike
Derice, Scott Hamel, Patrick Hanscomb,
Justin Markus, Brendan Prophett
Sr. Director of Football Communications:
Dion Dargin
Director, Team Operations: Jeff Conroy

Detice, South Gainer, Faines hamsonia, Justin Markus, Brendan Prophett Sr. Director of Football Communications: Dion Dargin Director, Team Operations: Jeff Conroy Director of Player Engagement: Ashley Lynn Director of Ticketing: Amy Mattins Director of Ticketing: Amy Mattins Director of Ticketing: Amy Mattins Director of Cinematography & Football Content: Michael Becton Creative & Brand Director: Doug Murphy Director of Cinematography Director Matthew Swensen Assistant Head Athletic Trainer: Steve Kennelly Assistant Athletic Trainers: Michael Baum, Philip Buzzerio Director of Strength and Performance: Craig Fitzgerald Director of Strength and Performance Nutrition: Steve Smith Director of Wellness and Clinical Services: Lani Lawrence, PsyD Director, Rehabilitation: Leigh Weiss Head Equipment Manager: Jackie Miles Assistant Video Directors: Carmen Pizzano, Steve Venditti Director of Community Relations and Youth Football: Ethan Medley Director of IT, Applications and Development: Julie Glisky

# COACHING HISTORY

(740-664-34)

(, ,				
Records include postseason games				
1925	Bob Folwell			
1926	Joe Alexander	8-4-1		
1927-28	Earl Potteiger	15-8-3		
1929-30	LeRoy Andrews*	24-5-1		
1930	Benny Friedman-			
	Steve Owen	2-0-0		
1931-53	Steve Owen	153-108-17		
1954-60	Jim Lee Howell	55-29-4		
1961-68	Allie Sherman	57-54-4		
1969-73	Alex Webster	29-40-1		
1974-76	Bill Arnsparger**	7-28-0		
1976-78	John McVay	14-23-0		
1979-82	Ray Perkins	24-35-0		
1983-90	Bill Parcells	85-52-1		
1991-92	Ray Handley	14-18-0		
1993-96	Dan Reeves	32-34-0		
1997-2003	Jim Fassel	60-56-1		
2004-15	Tom Coughlin	110-93-0		
2016-17	Ben McAdoo***	13-16-0		
2017	Steve Spagnuolo	1-3-0		
2018-19	Pat Shurmur	9-23-0		
2020-21	Joe Judge	10-23-0		
2022-	Brian Daboll	10-8-1		

\*Released after 15 games in 1930 \*\*Released after seven games in 1976 \*\*\*Released after 12 games in 2017

#### PAID ATTENDANCE, 2022

Home 683,296 Away 526,077 Total 1,209,373 Single-game home record, 82,287 (1/1/12) Single-season home record, 683,296 (2022)

### 2023 DRAFT CHOICES

Rd	Name	Pos	College
1	Deonte Banks	DB	Maryland
2	John Michael Schmitz	С	Minnesota
3	Jalin Hyatt	WR	Tennessee
5	Eric Gray	RB	Oklahoma
6	Tre Hawkins	DB	Old Dominion
7	Jordon Riley	DT	Oregon
7	Gervarrius Owens	DB	Houston





### **2022 TEAM RECORD**

REGULA	R SEASON (9-7-1)	
Date	Opponent	Result
Sept. 11	at Tennessee	W 21-20
Sept. 18	CAROLINA	W 19-16
Sept. 26	DALLAS	L 16-23
Oct. 2	CHICAGO	W 20-12
Oct. 9	at Green Bay	W 27-22
Oct. 16	BALTIMORE	W 24-20
Oct. 23	at Jacksonville	W 23-17
Oct. 30	at Seattle	L 13-27
Nov. 13	HOUSTON	W 24-16
Nov. 20	DETROIT	L 18-31
Nov. 24	at Dallas	L 20-28
Dec. 4	WASHINGTON (OT)	T 20-20
Dec. 11	PHILADELPHIA	L 22-48
Dec. 18	at Washington	W 20-12
Dec. 24	at Minnesota	L 24-27
Jan. 1	INDIANAPOLIS	W 38-10
Jan. 8	at Philadelphia	L 16-22

# POSTSEASON (1-1)

Date	Opponent	Result
Jan. 15	at Minnesota	W 31-24
Jan. 21	at Philadelphia	L 7-38

 SCORE BY PERIODS

 Team
 39
 112
 89
 125
 0 —
 365

 Opponents
 77
 104
 90
 100
 0 —
 371

# 2022 TEAM STATISTICS

	Team	Орр.
Total First Downs	352	370
Rushing	150	134
Passing	170	200
Penalty	32	36
3rd Down: Made/Att	78/212	72/205
3rd Down Pct.	36.8	35.1
4th Down: Made/Att	10/21	11/17
4th Down Pct.	47.6	64.7
Possession Avg.	30:13	29:47
Total Net Yards	5676	6089
Avg. Per Game	333.9	358.2
Total Plays	1089	1078
Avg. Per Play	5.2	5.6
Net Yards Rushing	2519	2451
Avg. Per Game	148.2	144.2
Total Rushes	520	469
Net Yards Passing	3157	3638
Avg. Per Game	185.7	214.0
Sacked/Yards Lost	49/274	41/271
Gross Yards	3431	3909
Att./Completions	520/346	568/349
Completion Pct.	66.5	61.4
Had Intercepted	6	6
Punts/Average	75/46.2	67/45.7
Net Punting Avg.	75/40.1	67/41.6
Penalties/Yards	106/827	111/819
Fumbles/Ball Lost	19/10	28/13
Touchdowns	40	37
Rushing	21	16
Passing	17	21
Returns	2	0

#### 2022 INDIVIDUAL STATISTICS

ı	2022 1140	2022 INDIVIDUAL STATISTICS											
l	PASSING	Att	Cmp	Yds	Cmp%	Yds/Att	TD	TD%	Int	Int%	LG	Sk/Lost	Rtng
l	Jones	472	317	3205	67.2	6.79	15	3.2	5	1.1	65t	44/243	92.5
l	Webb	40	23	168	57.5	4.20	1	2.5	0	0.0	25t	0/0	75.8
l	Taylor	8	6	58	75.0	7.25	1	12.5	1	12.5	19t	3/18	94.8
l	Cager	0	0	0			0		0			1/2	
l	Gillan	0	0	0			0		0			1/11	
l	Team	520	346	3431	66.5	6.60	17	3.3	6	1.2	65t	49/274	91.1
l	Opponents	568	349	3909	61.4	6.88	21	3.7	6	1.1	61	41/271	89.9

	TD	TD	TD	TD				
SCORING	Tot	Ru	Rec	Rt	PAT	FG	Saf	Pts
Gano	0	0	0	0	32/34	29/32	0	119
Barkley	10	10	0	0			0	62
Jones	7	7	0	0			0	42
Hodgins	4	0	4	0			0	26
James	4	0	4	0			0	24
Bellinger	3	1	2	0			0	20
Slayton	2	0	2	0			0	12
Breida	1	1	0	0			0	6
Brightwell	1	1	0	0			0	6
Cager	1	0	1	0			0	6
Collins	1	0	0	1			0	6
Golladay	1	0	1	0			0	6
Myarick	1	0	1	0			0	6
W.Robinson	1	0	1	0			0	6
Shepard	1	0	1	0			0	6
Thibodeaux	1	0	0	1			0	6
Webb	1	1	0	0			0	6
Team	40	21	17	2	32/34	29/32	0	365
Opponents	37	16	21		34/36		1	371
2-Pt Conv. F	Rark	lev	Rel	lina	or Hor	daine	Tear	n ?_

2-Pt Conv: Barkley, Bellinger, Hodgins. Team 3-6. Opponents 1-1.

RUSHING Barkley Jones Breida Brightwell Taylor Webb Toney James Bellinger W.Robinson Gillan	No. 295 120 54 31 5 6 2 2 1 2 2	Yds 1312 708 220 141 70 41 23 6 2 -1	Avg 4.4 5.9 4.1 4.5 14.0 6.8 11.5 3.0 2.0 5 -1.5	LG 68 25 18 25 32 14t 19 4 2t 4	TD 10 7 1 1 0 1 0 0 1 0 0
Team	520	2519	4.8	68	21
Opponents	469	2451	5.2	49	16
RECEIVING	No.	Yds	Avg	LG	TD
James	57	569	10.0	33	4
Barkley	57	338	5.9	41	0
Slayton	46	724	15.7	55	2
Hodgins	33	351	10.6	29	4
Bellinger	30	268	8.9	24	2
W.Robinson	23	227	9.9	19	1
Breida	20	118	5.9	16	0
Shepard	13	154	11.8	65t	1
Cager	13	118	9.1	20	1
Sills	11	106	9.6	24	0
Hudson	10	132	13.2	27	0
M.Johnson	9	99	11.0	18	0
Myarick	7	65	9.3	23	1
Golladay	6	81	13.5	25t	1
Brightwell	5	39	7.8	12	0
Vannett	4	42	10.5	15	0
Toney	2	0	0.0	2	0
Team	346	3431	9.9	65t	17
Opponents	349	3909	11.2	61	21

INTERCEPTIONS	No. '	Yds	Avg	LG	TD
Love	2	44	22.0	27	0
Belton	2	0	0.0	0	0
Collins	1	52	52.0	52t	1
R.Williams	1	1	1.0	1	0
Team	6	97	16.2	52t	1
Opponents	6	73	12.2	38	0

PUNTING	No.	Yds	Avg	Net	TΒ	In20	LG	В
Gillan	74	3463	46.8	40.1	9	26	69	1
Team	75	3463	46.2	40.1	9	26	69	1
Opponents	67	3065	45.7	41.6	5	26	66	1

PUNT						
RETURNS	Ret	FC	Yds	Avg	LG	TD
James	24	14	174	7.3	23	0
Jackson	3	1	5	1.7	3	0
D.Holmes	1	0	0	0.0	0	0
Pinnock	1	0	0	0.0	0	0
Team	29	15	179	6.2	23	0
Opponents	28	24	277	9.9	46	0

KICKOFF RETURNS	No.	Yds	Avg	LG	TD
Brightwell	26	555	21.3	47	0
Team	26	555	21.3	47	0
Opponents	30	769	25.6	66	0

FIELD					
GOALS	1-19	20-29	30-39	40-49	50+
Gano	0/0	2/2	9/10	10/11	8/9
Team	0/0	2/2	9/10	10/11	8/9
Opponents	0/0	12/12	11/11	9/12	5/8

CACKC	NI-
SACKS	No.
Lawrence	7.5
Ojulari	5.5
Thibodeaux	4.0
Ward	
L.Williams	
R.Anderson	
McFadden	2.0
Ximines	2.0
McCloud	1.5
Pinnock	1.5
Collins	
Crowder	
Ellis	1.0
Fox	1.0
Gilbert	1.0
Love	1.0
McKinney	
J.Smith	
(Team)	
J.Davis	0.5
Team	.41.0
Opponents	.49.0
••	





#### 2023 COACHING STAFF

Brian Daboll, Head Coach

Career: Daboll was named Giants Head Coach on Jan. 29, 2022. Daboll joined the Bills in 2018 as coordinator under coach Sean McDermott. The previous year, he helped lead the University of Alabama to its 17th national championship as the Crimson Tide's offensive coordinator and quarterbacks coach. In 2020, Daboll was voted Associated Press NFL Assistant Coach of the Year after the Bills finished 13-3 and ended the Patriots' streak of 11 consecutive division titles. Daboll has 20 years of NFL coaching experience. He spent 11 seasons with the New England Patriots (2000-06, 2013-16) in a variety of roles and helped the franchise win five Super Bowls (XXXVI, XXXVIII, XXXIX, XLIX and LI). Daboll began his coaching career at age 24 in 2000 — Bill Belichick's first year with the team as a defensive coaching assistant. He was promoted to wide receivers coach in 2002. Daboll left the Patriots to become the Jets' quarterbacks coach from 2007-08. He has been an offensive coordinator for the Cleveland Browns (2009-10), Miami Dolphins (2011) and Kansas City Chiefs (2012). Prior to entering the NFL, Daboll spent one year (1997) as a volunteer assistant at the College of William & Mary, where he first met McDermott, before serving two seasons (1998-99) as a graduate assistant for Nick Saban at Michigan State. Career record: 10-8-1.

Background: Played safety at Rochester from 1995-97. No pro playing experience. College coach: William & Mary 1997, Michigan State 1998-99, Alabama 2017. Pro coach: New England Patriots 2000-06 and 2013-16, New York Jets 2007-08, Cleveland Browns 2009-10, Miami Dolphins 2011, Kansas City Chiefs 2012, Buffalo Bills 2018-21.

**Personal**: Born April 14, 1975, in Welland, Ontario, Canada.

## ASSISTANT COACHES

Angela Baker, offensive assistant; born Nov. 19, 1992; Olean, N.Y. Attended Slippery Rock. No college playing experience. Pro quarterback/wide receiver/safety Pittsburgh Passion (WFA) 2012-20. College coach: Redlands 2021. Pro coach: Joined Giants in 2022.

Andy Bischoff, tight ends; born Dec. 8, 1970; Fargo, N.D. Center South Dakota 1990-94. No pro playing experience. No college playing experience. No college coaching experience. Pro coach: Montreal Alouettes (CFL) 2008-12, Chicago Bears 2013-14, Baltimore Ravens 2015-20, Houston Texans 2021. Joined Giants in 2022.

Anthony Blevins, assistant special teams; born July 23, 1976; Birmingham, Ala. Cornerback Alabama-Birmingham 1996-98. Pro cornerback Birmingham Steeldogs (AFL2) 2000, Birmingham Thunderbolts (XFL) 2000-01. College coach: Tennessee-Martin 2008, Tennessee State 2009-11, Alabama-Birmingham 2012. Pro coach: Arizona Cardinals 2013-17. Joined Giants in 2018.

Ben Burress, defensive assistant; native of Sumter, S.C. No college or pro playing experience. College coach: Furman 2011-13. Pro coach: Carolina Panthers 2015-17, Arizona Cardinals 2018. Joined Giants in 2019.

Bryan Cox, assistant defensive line; born Feb. 17, 1968: East St. Louis, Ill. Linebacker Western Illinois 1986-91. Pro linebacker Miami Dolphins 1991-95, Chicago Bears 1996-97, New York Jets 1998-2000, New England Patriots 2001, New Orleans Saints 2002. No college coaching experience. Pro coach: New York Jets 2006-08, Cleveland Browns 2009-10, Miami Dolphins 2011, Tampa Bay Buccaneers 2012-13, Atlanta Falcons 2014-16. Joined Giants in 2022

Christian Daboll, offensive assistant. Attended Penn State. No college or pro playing experience. College coach: Alabama 2019, Penn State 2020-22. Pro coach: Joined Giants in 2023.

John Egorugwu, inside linebackers; born May 21, 1986; Kansas City, Mo. Linebacker William Jewell 2004-07. No pro playing experience. College coach: William Jewell 2010-11, Missouri 2012-14, Vanderbill 2021. Pro coach: Baltimore Ravens 2015-16, Buffalo Bills 2017-20. Joined Giants in 2022.

Mike Groh, wide receivers; born Dec. 19, 1971; Charlottesville, Va. Quarterback Virginia 1991-95. Pro quarterback Rhein Fire (WLAF) 1997. College coach: Virginia 2001-08, Alabama 2009 and 2011-12, Louisville 2010. Pro coach: New York Jets 2000, Chicago Bears 2013-15, Los Angeles Rams 2016, Philadelphia Eagles 2017-19, Indianapolis Colts 2020-21. Joined Giants in 2022.

Jerome Henderson, defensive backs; born Aug. 8, 1969; Portsmouth, Va. Defensive back Clemson 1987-90. Pro cornerback New England Patriots 1991-92 and 1996, Buffalo Bills 1993-94, Philadelphia Eagles 1995, New York Jets 1997-98. Pro coach: New York Jets 2007-08, Cleveland Browns 2009-11, Dallas Cowboys 2012-15, Allanta Falcons 2016-19. Joined Giants in 2020.

Bobby Johnson, offensive line; born Feb. 28, 1973; Akron, Ohio. Tackle Miami (Ohio) 1991-94. No pro playing experience. College coach: Akron 1995-98, Miami (Ohio) 1999-2004, Indiana 2005-09. Pro coach: Buffalo Bills 2010-11, Jacksonville

Jaguars 2012, Detroit Lions 2013-14, Oakland Raiders 2015-17, Indianapolis Colts 2018, Buffalo Bills 2019-21. Joined Giants in 2022.

Christian Jones, assistant quarterbacks; born Sept. 21, 1993; Houston, Texas. Wide receiver Northwestern 2011-16. No pro playing experience. College coach: Northwestern 2017, Texas 2018. Pro coach: Minnesota Vikings 2019-21. Joined Giants in 2022.

Mike Kafka, offensive coordinator; born July 25, 1987; Chicago, III. Quarterback Northwestern 2006-09. Pro quarterback Philadelphia Eagles 2010-12, New England Patriots 2013, Tampa Bay Buccaneers 2014, Minnesota Vikings 2015. College coach: Northwestern 2016. Pro coach: Kansas City Chiefs 2017-21. Joined Giants in 2022.

Cade Knox, offensive assistant/game manager; born Nov. 14, 1997; Chandler, Ariz. Quarterback/ wide receiver Harvard 2016-20. No pro playing experience. No college coaching experience. Pro coach: Joined Giants in 2022.

Don Martindale, defensive coordinator; born May 19, 1963; Dayton, Ohio. Linebacker Defiance 1981-84. No pro playing experience. College coach: Defiance 1986-87, Notre Dame 1994-95, Cincinnati 1996-98, Western Illinois 1999, Western Kentucky 2001-03. Pro coach: Oakland Raiders 2004-08, Denver Broncos 2009-10, Baltimore Ravens 2012-21. Joined Giants in 2022.

Thomas McGaughey, special teams coordinator; born May 8, 1973; Chicago, III. Safety Houston 1991-95. Pro safety Barcelona Dragons (NFLE) 1997. College coach: Houston 1997 and 2003-04, LSU 2011-13. Pro coach: Kansas City Chiefs 2002, Denver Broncos 2005-06, New York Giants 2007-10, New York Jets 2014, San Francisco 49ers 2015, Carolina Panthers 2016-17. Rejoined Giants in 2018.

Jeff Nixon, running backs; born Oct. 16, 1974; Rochester, Pa. No college or pro playing experience. College coach: Penn State 1997, Princeton 1998, Shippensburg 1999-2002, Chattanooga 2003-05, Temple 2006, Baylor 2017-19. Pro coach: Philadelphia Eagles 2007-10, Miami Dolphins 2011-15, San Francisco 49ers 2016, Carolina Panthers 2020-22. Jolned Giants in 2023.

Andre Patterson, defensive line; born June 12, 1960; Camden, Ark. Offensive lineman Contra Costa (Calif.) CC 1980 and Montana 1981. No pro playing experience. College coach: Montana 1982, Weber State 1988, Western Washington 1989, Cornell 1990-91, Washington State 1992-93, Cal





Poly 1994-96, Nevada-Las Vegas 2008-09, Texas-El Paso 2010-12, Florida International 2013. Pro coach: New England Patriots 1997, Minnesota Vikings 1998-99, Dallas Cowboys 2000-02, Cleveland Browns 2003-04, Denver Broncos 2005-06, Minnesota Vikings 2014-21. Joined Giants in

Chris Smith, assistant offensive line. Center Holy Cross 2005-08. No pro playing experience. College coach: Buffalo 2010-11, Northern Colorado 2012-13, New Haven 2014-16, Holy Cross 2017-22. Pro coach: Joined Giants in 2023.

Stephen Thomas, assistant special teams; Brooklyn, N.Y. Defensive back Buffalo 2002-07. No pro playing experience. College coach: Cortland 2007-08, Delaware 2009-10, Southern Miss 2011, Princeton 2012-14 and 2016-18. Pro coach: Philadelphia Eagles 2015, Detroit Lions 2019-22. Joined Giants in 2023.

Shea Tierney, quarterbacks; born Oct. 19, 1986; Philadelphia, Pa. Attended North Carolina State. No college or pro playing experience. College coach: North Carolina State 2010-12, Alabama 2016-17. Pro coach: Philadelphia Eagles 2013-15, Buffalo Bills 2018-21. Joined Giants in 2022.

### **RECORD HOLDERS**

INDIVIDUAL RECORDS—CAREER

INDIVIDONE NEODIND	O OTHELIN
Rushing (Yds.)	Tiki Barber, 1997-2006
Passing (Yds.)	Eli Manning, 2004-1957,023
Passing (TDs)	Eli Manning, 2004-19
Receiving (No.)	Amani Toomer, 1996-2008
Receiving (Yds.)	Amani Toomer, 1996-2008 9,497
Interceptions	Emlen Tunnell, 1948-58
Punting (Avg.)	Steve Weatherford, 2011-14
Punt Return (Avg.)	Ward Cuff, 1941-45
Kickoff Return (Avg.)	Rocky Thompson, 1971-73 27.2
Field Goals	Pete Gogolak, 1966-74
Touchdowns (Tot.)	Frank Gifford, 1952-64
Points	Pete Gogolak, 1966-74646
*Sacks	Michael Strahan, 1993-2007 141.5
INDIVIDUAL RECORD	
Rushing (Yds.)	Tiki Barber, 2005
Passing (Yds.)	Eli Manning, 2011
Passing (TDs)	Y.A. Tittle, 1963
Receiving (No.)	Steve Smith, 2009
Receiving (Yds.)	Victor Cruz, 2011
Interceptions	Otto Schnellbacher, 1951
	Jim Patton, 1958
Punting (Avg.)	Steve Weatherford, 201247.5
Punt Return (Avg.)	Merle Hapes, 1942
Kickoff Return (Avg.)	John Salscheider, 1949
Field Goals	Ali Haji-Sheikh, 1983
	Jay Feely, 2005
	John Carney, 2008
Touchdowns (Tot.)	Joe Morris, 1985

Michael Strahan, 2001 . . . . . . . . . +22.5

INDIVIDUAL RECORD	S—SINGLE GAME
Rushing (Yds.)	Tiki Barber, 12-30-06
Passing (Yds.)	Phil Simms, 10-13-85
Passing (TDs)	Y.A. Tittle, 10-28-62
Receiving (No.)	Saquon Barkley, 9-16-18
Receiving (Yds.)	Del Shofner, 10-28-62
Interceptions	Many times
	Last time by Terry Kinard, 9-20-87
Field Goals	Joe Danelo, 10-18-816
Touchdowns (Tot.)	Ron Johnson, 10-2-72 4
	Earnest Gray, 9-7-80
	Rodney Hampton, 9-24-95 4
Points	Ron Johnson, 10-2-72
	Earnest Gray, 9-7-80
	Rodney Hampton, 9-24-95
*Sacks	Osi Umenyiora, 9-30-07 6.0

\*Sacks became an official statistic in 1982 \*\*NFL Record +Tied for NFL Record



Points

\*Sacks

202	23 VETERAN	ROS	TER							
						NFL				'22 Games/
	Name	Pos.	Ht.	Wt.	Birthdate		3	Hometown	How Acq.	Starts
77	Anderson, Jack	G	6-4	314	10/11/1998	3	Texas Tech	Frisco, Texas	W(Phi)-22	14/3
90	Anderson, Ryder	DL	6-6	276	10/15/1998	2	Indiana	Katy, Texas	FA-22	7/2
26	Barkley, Saquon	RB	6-0	232	2/9/1997	6	Penn State	Coplay, Pa.	D1-18	16/16
43	Beavers, Darrian	ILB	6-4	255	7/5/1999	2	Cincinnati	Cincinnati, Ohio	D6-22	0/0
82 24	Bellinger, Daniel Belton, Dane	TE S	6-6 6-1	255 190	9/22/2000	2	San Diego State	Las Vegas, Nev.	D4-22 D4-22	12/11 15/5
68	Bredeson, Ben	G	6-5	315	12/7/2000 2/20/1998	4	lowa Michigan	Tampa, Fla. Hartland, Wis.	T(Bal)-21	11/8
31	Breida, Matt	RB	5-10		2/28/1995	7	Georgia Southern	Brooksville, Fla.	UFA(Buf)-22	17/1
23	Brightwell, Gary	RB	6-1	218	2/28/1998	3	Arizona	Chester, Pa.	D6-21	17/0
47	Brown, Cam	ILB	6-5	233	4/1/1998	4	Penn State	Burtonsville, Md.	D6-20	17/0
91	Butler, Vernon	DT	6-4	325	6/14/1994	7	Louisiana Tech	Summit, Miss.	FA-22	1/0
83	Cager, Lawrence	TE	6-5	220	8/20/1997	3	Georgia	Baltimore, Md.	FA-22	7/4
0	Campbell, Parris	WR	6-1	208	7/16/1997	5	Ohio State	Akron, Ohio	UFA(Ind)-23	17/16*
52	Coughlin, Carter	ILB	6-3	236	7/21/1997	4	Minnesota	Eden Prairie, Minn.	D7-20	17/0
80	Crowder, Jamison	WR	5-9	177	6/17/1993	9	Duke	Monroe, N.C.	UFA(Buf)-23	4/0*
70	Cunningham, Korey	T	6-6	254	5/17/1995	6	Cincinnati	Montevallo, Ala.	FA-22	1/0
98	Davidson, D.J.	DL	6-5	325	9/19/1999	2	Arizona State	Mesa, Ariz.	D5-22	5/0
57	Davis, Jarrad	ILB	6-1	245	11/16/1994	7	Florida	Kingsland, Ga.	FA-22	4/1
67	Davis, Wyatt	G	6-4	315	2/17/1999	3	Ohio State	Bellflower, Calif.	FA-22	3/0
75	Ezeudu, Joshua	OL	6-4	320	9/19/1999	2	North Carolina	Lawrenceville, Ga.	D3-22	10/2
28	Flott, Cor'Dale	CB	6-2	175	8/24/2001	2	LSU	Saraland, Ala.	D3-22	11/6
49	Fox, Tomon	OLB	6-2	253	3/16/1998	2	North Carolina	Lawrenceville, Ga.	FA-22	16/1
9	Gano, Graham	K	6-2	202	4/9/1987	14	Florida State	Arbroath, Scotland	FA-20	17/17
6	Gillan, Jamie	P	6-1	207	7/4/1997	5	Arkansas-Pine Bluff	Leonardtown, Md.	FA-22	17/17
64	Glowinski, Mark	G	6-4	310	5/3/1992	9	West Virginia	Wilkes-Barre, Pa.	UFA(Ind)-22	16/16
62	Hamilton, Devery	OL	6-6	311	4/19/1998	2	Duke	Ellicott City, Md.	FA-22	9/0
63 18	Hassenauer, J.C. Hodgins, Isaiah	C WR	6-2 6-3	295 201	9/1/1994	4	Alabama Oregon State	Woodbury, Minn.	FA-23	17/0*
30	Holmes, Darnay	CB	5-10		10/21/1998 6/23/1998	4	UCLA	San Jose, Calif. Pasadena, Calif.	W(Buf)-22 D4-20	11/6 15/2
22	Jackson, Adoree'	CB	5-10		9/18/1995	7	Southern California	Belleville, III.	FA-21	10/10
15	Johnson, Collin	WR	6-6	220	9/23/1997	4	Texas	Los Angeles, Calif.	W(Jac)-21	0/0
8	Jones, Daniel	QB	6-5	230	5/27/1997	5	Duke	Charlotte, N.C.	D1-19	16/16
59	Kreiter, Casey	LS	6-1	250	8/13/1990	8	lowa	DeWitt, Iowa	FA-20	17/17
97	Lawrence II, Dexter		6-4	342	11/12/1997	5	Clemson	Wake Forest, N.C.	D1-19	16/16
66	Lemieux, Shane	G	6-4	310	5/12/1997	4	Oregon	Yakima, Wash.	D5-20	1/1
21	McCain, Bobby	S	5-9	196	8/18/1993	9	Memphis	Sylacauga, Ala.	UFA(Was)-23	17/16*
44	McCloud, Nick	CB	6-0	193	7/9/1998	2	Notre Dame	Rock Hill, S.C.	W(Buf)-22	14/8
41	McFadden, Micah	ILB	6-2	232	1/3/2000	2	Indiana	Tampa, Fla.	D5-22	17/7
60	McKethan, Marcus	OL	6-7	335	5/19/2000	2	North Carolina	Barnwell, S.C.	D5-22	0/0
29	McKinney, Xavier	S	6-0	201	8/9/1999	4	Alabama	Rosewell, Ga.	D2-20	9/9
88	Mickens, Jaydon	WR	5-11		4/21/1994	6	Washington	Los Angeles, Calif.	FA-22	0/0
85	Myarick, Chris	TE	6-5	261	10/6/1995	4	Temple	Philadelphia, Pa.	FA-22	16/8
73	Neal, Evan	T	6-7	350	9/19/2000	2	Alabama	Okeechobee, Fla.	D1-22	13/13
93	Nuñez-Roches, Rakee		6-2	307	7/3/1993	9		Phenix City, Ala.	UFA(TB)-23	17/10*
51	Ojulari, Azeez	OLB	6-3	240	6/16/2000	3	Georgia	Austell, Ga.	D2-21	7/5
58	Okereke, Bobby	ILB	6-2	235	7/29/1996	5	Stanford	Santa Ana, Calif.	UFA(ind)-23	17/16*
20	Oruwariye, Amani	CB	6-2	202	2/9/1996	5	Penn State	Tampa, Fla.	UFA(Det)-23	14/5*
74	Peart, Matt	T	6-7	318	6/11/1997	4	Connecticut	Kingston, Jamaica	D3-20	9/0
79 27	Phillips, Tyre	G S	6-5 6-0	344 200	1/29/1997 6/30/1999	4	Mississippi State Pittsburgh	Grenada, Miss.	W(Bal)-22	12/5 14/5
33	Pinnock, Jason	CB	6-1	193	11/10/1997	3	Central Florida	Windsor, Conn.	W(NYJ)-22 D3-21	2/2
91	Robinson, Aaron Robinson, A'Shawn			320	3/21/1995	8	Alabama	Deerfield Beach, Fla. Fort Worth, Texas	UFA(LAR)-23	10/10*
17	Robinson, Wan'Dale		5-8	185	1/5/2001	2	Kentucky	Frankfort, Ky.	D2-22	6/3
3	Shepard, Sterling	WR	5-10		2/10/1993	8	Oklahoma	Oklahoma City, Okla.	D2-22 D2-16	3/2
13	Sills V, David	WR	6-3	211	5/29/1996	3	West Virginia	Wilmington, Del.	FA-19	9/5
86	Slayton, Darius	WR	6-1	194	1/12/1997	5	Auburn	Norcross, Ga.	D5-19	16/11
94	Smith, Elerson	OLB	6-7	245	7/17/1998	3	Northern Iowa	Minneapolis, Minn.	D4-21	5/0
19	Smith, Jeff	WR	6-1	195	4/21/1997	5	Boston College	St. Petersburg, Fla.	FA-23	11/0*
89	Sweeney, Tommy	TE	6-5	260	7/1/1995	5	Boston College	Ramsey, N.J.	FA-23	5/0*
2	Taylor, Tyrod	QB	6-1	217	8/3/1989	13	Virginia Tech	Hampton, Va.	UFA(Hou)-22	3/0
5	Thibodeaux, Kayvor		6-5	258	12/15/2000	2	Oregon	South Central Los Angeles, Calif.		14/14
78	Thomas, Andrew	Т	6-5	315	1/22/1999	4	Georgia	Lithonia, Ga.	D1-20	16/16
	Waller, Darren	TE	6-6	238	9/13/1992	7	Georgia Tech	Acworth, Ga.	T(LV)-23	9/6*
55	Ward, Jihad	OLB	6-5	287	5/11/1994	8	Illinois	Philadelphia, Pa.	UFA(Jac)-22	17/11
99	Williams, Leonard	DL	6-5	302	6/20/1994	9	Southern California	Daytona Beach, Fla.	T(NYJ)-19	12/12
			6-0	195	9/12/1996	3	Oklahoma State	Shreveport, La.	D6-21	3/1
25	Williams, Rodarius	CB	0-0	175	7/12/17/0	J	Oldanoma State	Oth Ot oport, Eas	D0 21	3/ 1

2023 NFL Record & Fact Book





- \* Campbell played 17 games with Indianapolis; Crowder played four games with Buffalo; Hassenauer played 17 games with Pittsburgh; Johnson missed '22 season because of injury; McCain played 17 games with Washington; Nuñez-Roches played 17 games with Tampa Bay; Okereke played 17 games with Indianapolis; Oruwariye played 14 games with Detroit; Robinson played 10 games with the Los Angeles Rams; Smith played 11 games with the New York Jets; Sweeney played five games with Buffalo; Waller played nine games with Las Vegas.
- t- Giants traded for Waller (LV).

Players lost through unrestricted free agency (four): C Jon Feliciano (SF, 15 games in '22); C Nick Gates (WAS, 10); WR Richie James (KC, 17); S Julian Love (SEA, 16).

Also played with Giants in '22—LB Austin Calitro (five games), S Landon Collins (six), LB Tae Crowder (13), DL Justin Ellis (17), WR Kenny Golladay (12), TE Tanner Hudson (11), S Tony Jefferson (nine), WR Marcus Johnson (14), DL Henry Mondeaux (11), CB Fabian Moreau (15), LB Quincy Roche (three), LB Jaylon Smith (13), WR Kadarius Toney (two), TE Nick Vannett (six), QB Davis Webb (one), RB Antonio Williams (two), DL Nick Williams (eight).

#### FIRST-YEAR ROSTER

1	FIRST LAK KUS	IER						
	Name	Pos.	Ht.	Wt.	Birthdate	College	Hometown	How Acq.
	Baldonado, Habakkuk	OLB	6-5	260	9/6/1999	Pittsburgh	Rome, Italy	FA
	Banks, Deonte	CB	6-2	205	4/3/2001	Maryland	Baltimore, Md.	D1
	Brown, Troy	ILB	6-1	220	4/30/1999	Mississippi	Flint, Mich.	FA
	Cook, Alex	S	6-1	196	5/21/1999	Washington	Sacramento, Calif.	FA
	Corbin, Jashaun (1)	RB	5-11	203	8/20/2000	Florida State	Rockledge, Fla.	FA-22
	DeVito, Tommy	QB	6-2	210	8/7/1998	Illinois	Cedar Grove, N.J.	FA
	Ford-Wheaton, Bryce	WR	6-3	224	3/9/2000	West Virginia	Fuquay-Varina, N.C.	FA
	Gilbert, Zyon (1)	CB	6-0	193	2/4/1999	Florida Atlantic	Montgomery, Ala.	FA-22
	Gray, Eric	RB	5-10	211	11/4/1999	Oklahoma	Memphis, Tenn.	D5
	Green, Gemon	CB	6-2	186	10/20/1999	Michigan	DeSoto, Texas	FA
	Hawkins III, Tre	CB	6-3	195	8/1/2000	Old Dominion	Temple, Texas	D6
	Hyatt, Jalin	WR	6-0	185	9/25/2001	Tennessee	Irmo, S.C.	D3
	Johnson, Dyontae	ILB	6-2	230	9/28/2000	Toledo	Detroit, Mich.	FA
	Johnson, Leonard	CB	6-0	194	7/3/1998	Duke	Hayden, Ala.	FA
	Jones, Ryan	TE	6-3	247	8/20/1999	East Carolina	Charlotte, N.C.	FA
	Lyons, Cameron	LS	6-0	225	1/11/1999	North Carolina-Charlotte	Morgantown, W.Va.	FA
	Miller, Dre (1)	TE	6-3	224	4/18/1998	Maine	Old Town, Maine	FA-22
	Owens, Gervarrius	S	6-0	200	10/14/1999	Houston	Moore, Okla.	D7
	Pimpleton, Kalil (1)	WR	5-9	175	12/9/1998	Central Michigan	Muskegon, Mich.	FA-22
	Polk, Makai (1)	WR	6-3	197	8/4/2001	Mississippi State	Richmond, Calif.	FA-22
	Riley, Jordon	DT	6-5	325	5/19/1998	Oregon	New Bern, N.C.	D7
	Schmitz Jr., John Michael	С	6-4	320	4/19/1999	Minnesota	Flossmoor, III.	D2
	Thompson, Trenton (1)	S	6-1	196	12/18/1997	San Diego State	Palm Springs, Calif.	FA-22

The term <u>NFL Rookle</u> is defined as a player who is in his first season of professional football and has not been on the roster of another professional football team for any regular-season or postseason games. A <u>Rookle</u> is designated by an 'R\*' on NFL rosters. Players who have been active in another professional football league or players who have NFL experience, including either preseason training camp or being on an Active List or inactive List, or on Reserve/Injured or Reserve/Physically Unable to Perform for fewer than six regular-season games, are termed <u>NFL First-Year Players</u>. An <u>NFL First-Year Player</u> is designated by a "1" on NFL rosters. Thereafter, a player is credited with an additional year of experience for each season in which he accumulates six games on the Active List or Inactive List, or on Reserve/Injured or Reserve/Physically Unable to Perform.

Log on to www.giants.com for an up-to-date roster.







#### **National Football Conference East Division**

NovaCare Complex One NovaCare Way Philadelphia, PA 19145 Telephone: (215) 463-2500

Team Colors: Midnight Green, Silver, Black and White

#### **2023 SCHEDULE**

### DDECEVCUN

I ILLOLI	10011	
Aug. 12	at Baltimore	7:00 PM
Aug. 17	Cleveland	7:30 PM
Aug. 24	Indianapolis	8:00 PM

#### REGULAR SEASON

KLUULF	AK SLASON	
Sept. 10	at New England	4:25 PM
Sept. 14	Minnesota (Thu)	8:15 PM
Sept. 25	at Tampa Bay (Mon)	7:15 PM
Oct. 1	Washington	1:00 PM
Oct. 8	at L.A. Rams	4:05 PM
Oct. 15	at N.Y. Jets	4:25 PM
Oct. 22	Miami	8:20 PM
Oct. 29	at Washington	1:00 PM
Nov. 5	Dallas	4:25 PM
	BYE	
Nov. 20	at Kansas City (Mon)	8:15 PM
Nov. 26	Buffalo	4:25 PM
Dec. 3	San Francisco	
Dec. 10	at Dallas	8:20 PM
Dec. 17	at Seattle	
Dec. 25	N.Y. Giants (Mon)	
Dec. 31	Arizona	
TBD	at N.Y. Giants	
*All time:	s ET; During the Flex S	Scheduling

Windows, the games initially scheduled for Sunday Night Football, Monday Night Football, and Thursday Night Football are tentatively scheduled and

Philadelphia, PA 19148

subject to change.

Stadium: Lincoln Financial Field One Lincoln Financial Field Way

Opened: 2003 Capacity: 69.879

Playing Surface: Natural Grass

#### Training Camp:

NovaCare Complex One NovaCare Way Philadelphia, PA 19145

CLUB OFFICIALS
Chairman and Chief Executive Officer:
Jeffrey Lurie
President: Don Smolenski
Exec. VP/General Manager: Howie Roseman
Assistant General Manager: Alec Halaby
Sr. Advisor to the General Manager/
Chief Security Officer: Dom DiSandro
Sr. VP & Chief of Staff to the Office of the
Chairman/CEO: Tina D'Orazio
Sr. VP, General Counsel and Administrative
Officer: Alleen Dagrosa

Sr. VP, General Counsel and Administrative Officer. Aileen Dagrosa
Sr. VP, Chief Operaling Officer: Frank Gumienny
Sr. VP, Chief Operaling Officer: Frank Gumienny
Sr. VP, Communications: Bob Lange
Sr. VP, Communications: Bob Lange
Sr. VP, Corporate Partnerships: Brian Napoli
VP of Software Innovation: Anthony Cozzi
VP of Equipment Operations: Greg Delimitros
VP of Football Technology: Patrick Dolan
VP of Football Technology: Patrick Dolan
VP of Football Administration: Jake Rosenberg
VP of Sports Medicine/Head Athletic Trainer:
Tom Hunkele

VP of Sports Medicine/Head Athletic Trainer:
Tom Hunkele
VP of Player Performance: Ted Rath
VP of Financial Operations: Greg McDonald
VP of Financial Reporting: Tony Orazi
VP of Human Resources: Kristie Pappal
VP, Deputy General Counsel: Maria Axelrod
VP of Content & Production: Eric Long
VP of Business Data & Analytics: Tanmay Patel
VP of Football Communications: Brett Strohsacker
VP of Community Polaticas: Ulifa Literacy

VP of Producial Confinal lications: Julie Hirshey
VP of Community Relations: Julie Hirshey
VP of Information Technology: John Pawling
VP of Marketing: Brian Papson
VP of Premium Development & Services: Greg DeLuca

VP of Copporate Parlner Activation: Tracy Foster VP of Pacific Parlner Activation: Tracy Foster VP of Facilities Operations: Ryan Hummel VP of Ticket & Fan Services: Laini DeLawter VP of Grounds: Tony Leonard Sr. Personnel Director/Advisor to the

Sr. Personnel Director/Advisor to the General Manager: Dave Caldwell Sr. Personnel Director/Advisor to the General Manager: Matt Russell Sr. Director of Player Engagement: Paul Lancaster Sr. Director of College Scouling: Anthony Patch Director, Office of Chairman/CEO: Lee Ann Hartley

3r. Director of College Scouling: Anthony Patch Director, Office of Chairman/CEO: Lee Ann Hartley Director of Player Development: Connor Bawin Director of Football Operations and Strategy: Adam Berry Director of Video Operations: Kevin Dougherty Director of Video Operations: Kevin Dougherty Director of Football Analytics: James Gliman Director of Football Operations: Jeff Scott Football Operations Director: Katie David Director of Football Operations: Jeff Scott Football Operations Director: Katie David Director of Scouling: Brandon Hunt Director of Player Personnel: Charles Walls Director of Player Personnel: Alan Wolking Director of Proscouling: Max Gruder Director of Proscouling: Max Gruder Director of Performance Nutrition/Assistant Strength & Conditioning Coach: Mike Minnis Head Strength and Conditioning Coach: Mike Minnis Head Strength and Conditioning Coach: Fernando Noriega Director of Production: Stacy Kelleher Director of Digital Strategy: Sarah Zangrilli Director of Digital Strategy: Sarah Zangrilli Director of Metwork Operations: Bill Mizell Director of Marketing: Poorya Nayerahmadi Director of Entertainment Groups: Barbara Zaun Director of Facilities: Tom Brennan Director of Facilities: Tom Brennan Director of Facilities: Security: JP Hayslip Director of Ticketing: Kevin Soril Director of Metwork Operations.

Norman Vossschulte

Director of Merchandise: Emily McNichol

Director of Event Operations: Chris Sharkoski

Exec. Director, Eagles Autism Foundation:

Ryan Hammond

### COACHING HISTORY

#### (633-651-26)

(000-001-20)							
Records inc	lude postseason games						
1933-35	Lud Wray	9-21-1					
1936-40	Bert Bell	10-44-2					
1941-50	Earle (Greasy) Neale*.	61-40-4					
1951	Alvin (Bo) McMillin**	2-0-0					
1951	Wayne Millner	2-8-0					
1952-55	Jim Trimble	25-20-3					
1956-57	Hugh Devore	7-16-1					
1958-60	Lawrence (Buck) Shaw	20-16-1					
1961-63	Nick Skorich	15-24-3					
1964-68	Joe Kuharich	28-41-1					
1969-71	Jerry Williams***	7-22-2					
1971-72	Ed Khayat						
1973-75	Mike McCormack	16-25-1					
1976-82	Dick Vermeil	57-51-0					
1983-85	Marion Campbell****	17-29-1					
1985	Fred Bruney	1-0-0					
1986-90	Buddy Ryan	43-38-1					
1991-94	Rich Kotite	37-29-0					
1995-98	Ray Rhodes	30-36-1					
1999-2012	Andy Reid	.140-102-1					
2013-15	Chip Kelly#	26-22-0					
2015	Pat Shurmur	1-0-0					
2016-20	Doug Pederson	46-39-1					
2021-	Nick Sirianni	25-13-0					

\* Co-coach with Walt Kiesling in Philadelphia-Pittsburgh merger in 1943

\*\* Retired after two games in 1951

\*\*\* Released after three games in 1971

\*\*\*\* Released after 15 games in 1985

# Released after 15 games in 2015

### PAID ATTENDANCE, 2022

Home 614,532 Away 540,062 Total 1,154,594 Single-game home record,

72,111 (11/1/81) Single-season home record, 614,532 (2022)

## 2023 DDAET CHOICES

20	23 DRALL	CHOICES	
Rd	Name	Pos	College
1	Jalen Carter	DT	Georgia
1	Nolan Smith	LB	Georgia
3	Tyler Steen	G	Alabama
3	Sydney Brown	DB	Illinois
4	Kelee Ringo	DB	Georgia
6	Tanner McKee	QB	Stanford
7	Moro Ojomo	DT	Texas





# 2022 TEAM RECORD

REGULAR SEASON	(1/1 2)

KLOULAN SLASON (14-3)							
Date	Opponent	Result					
Sept. 11	at Detroit	W 38-35					
Sept. 19	MINNESOTA	W 24-7					
Sept. 25	at Washington	W 24-8					
Oct. 2	JACKSONVILLE	W 29-21					
Oct. 9	at Arizona	W 20-17					
Oct. 16	DALLAS	W 26-17					
Oct. 30	PITTSBURGH	W 35-13					
Nov. 3	at Houston	W 29-17					
Nov. 14	WASHINGTON	L 21-32					
Nov. 20	at Indianapolis	W 17-16					
Nov. 27	GREEN BAY	W 40-33					
Dec. 4	TENNESSEE	W 35-10					
Dec. 11	at N.Y. Giants	W 48-22					
Dec. 18	at Chicago	W 25-20					
Dec. 24	at Dallas	L 34-40					
Jan. 1	NEW ORLEANS	L 10-20					
Jan. 8	N.Y. GIANTS	W 22-16					

## POSTSEASON (2-1)

W 38-7 Jan. 21 N.Y. GIANTS Jan. 29 SAN FRANCISCO W 31-7 Feb. 12 Kansas City (SB LVII) L 35-38

### SCORE BY PERIODS

Team	89	207	82	99	0 —	477
Opponents	84	91	56	113	0 —	344

# **2022 TEAM STATISTICS**

Team	Opp.
385	325
161	115
195	186
29	24
102/222	86/223
45.9	38.6
22/32	15/25
68.8	60.0
30:33	29:27
6614	5125
389.1	301.5
1124	1072
5.9	4.8
2509	2068
147.6	121.6
544	446
4105	3057
241.5	179.8
44/259	70/491
4364	3548
536/350	556/350
65.3	62.9
9	17
56/43.7	73/48.9
56/39.0	73/43.4
90/682	95/798
23/10	22/10
59	40
32	15
	22
2	3
	385 161 195 29 102/222 45.9 22/32 68.8 30:33 6614 389.1 1124 5.9 2509 147.6 544 4105 241.5 44/259 4364 536/350 65.3 956/43.7 56/39.0 90/682 23/10 59 32 25/20 25/20 23/2

# 2022 INDIVIDUAL STATISTICS

ZUZZ INDIVIDUAL STATISTICS												
PASSING	Att	Cmp	Yds	Cmp%	Yds/Att	TD	TD%	Int	Int%	LG	Sk/Lost	Rtng
Hurts	460	306	3701	66.5	8.05	22	4.8	6	1.3	68	38/231	101.5
Minshew	76	44	663	57.9	8.72	3	3.9	3	3.9	78t	6/28	83.4
Team	536	350	4364	65.3	8.14	25	4.7	9	1.7	78t	44/259	99.0
Opponents	556	350	3548	62.9	6.38	22	4.0	17	3.1	63t	70/491	81.6

	TD	TD	TD	TD				
SCORING	Tot	Ru	Rec	Rt	PAT	FG	Saf	Pts
Elliott	0	0	0	0	51/53	20/23	0	111
Hurts	13	13	0	0			0	82
Brown	11	0	11	0			0	66
Sanders	11	11	0	0			0	66
D.Smith	7	0	7	0			0	42
Gainwell	4	4	0	0			0	24
Goedert	3	0	3	0			0	18
B.Scott	3	3	0	0			0	18
Watkins	3	0	3	0			0	18
Dicker	0	0	0	0	2/2	2/2	0	8
Bradberry	1	0	0	1			0	6
Minshew	1	1	0	0			0	6
Pascal	1	0	1	0			0	6
Sweat	1	0	0	1			0	6
Team	59	32	25	2	53/55	22/25	0	477
Opponents	40	15	22	3	34/36	22/25	1	344
2. Dt Conv.	Hurt	c 2	Taa	m í	1.1 Or	nonon	tc 1	2

2-Pt Conv: Hurts 2. Team 2-4. Opponents 1-3.

RUSHING	No.	Yds	Avg	LG	TD
Sanders	259	1269	4.9	40t	11
Hurts	165	760	4.6	42	13
Gainwell	53	240	4.5	13	4
B.Scott	54	217	4.0	21	3
Sermon	2	19	9.5	14	0
Minshew	7	3	0.4	3	1
Watkins	3	1	0.3	4	0
Pascal	1	0	0.0	0	0
Team	544	2509	4.6	42	32
Opponents	446	2068	4.6	50	15

Opponents	446	2068	4.6	50	15
RECEIVING	No.	Yds	Avg	LG	TD
D.Smith	95	1196	12.6	45	7
Brown	88	1496	17.0	78t	11
Goedert	55	702	12.8	31	3
Watkins	33	354	10.7	53t	3
Gainwell	23	169	7.3	20	0
Sanders	20	78	3.9	16	0
Pascal	15	150	10.0	34t	1
Stoll	11	123	11.2	26	0
Calcaterra	5	81	16.2	40	0
B.Scott	5	15	3.0	5	0
Team	350	4364	12.5	78t	25
Opponents	350	3548	10.1	63t	22

INTERCEPTIONS	No.	Yds	Avg	LG	TD
Gardner-Johnson	6	54	9.0	25	0
Bradberry	3	54	18.0	27t	1
Slay	3	17	5.7	19	0
J.Scott	2	13	6.5	13	0
Sweat	1	42	42.0	42t	1
Blankenship	1	4	4.0	4	0
Maddox	1	2	2.0	2	0
Team	17	186	10.9	42t	2
Opponents	9	110	12.2	59t	2

PUNTING	No.	Yds	Avg	Net	TΒ	In20	LG	В
Siposs	44	2005	45.6	39.6	3	16	59	1
Kern	10	408	40.8	36.6	0	1	53	0
Elliott	1	35	35.0	35.0	0	0	35	0
Team	56	2448	43.7	39.0	3	17	59	1
	70	05/0	40.0					_

Opponents 73 3569 48.9 43.4 4 27 67 0

PUNT						
RETURNS	Ret	FC	Yds	Avg	LG	TD
Covey	33	18	308	9.3	27	0
D.Smith	2	0	15	7.5	12	0
Team	35	18	323	9.2	27	0
Opponents	25	14	203	8.1	20	0

KICKOFF					
RETURNS	No.	Yds	Avg	LG	TD
B.Scott	15		27.1	66	0
Covey	10	206	20.6	26	0
Watkins	5	51	10.2	17	0
Team	30	663	22.1	66	0
Opponents	30	784	26.1	63	0

#### FIELD **GOALS** 1-19 20-29 30-39 40-49 Elliott 0/0 8/9 1/2 5/6 6/6 Dicker 0/0 1/1 0/0 1/1 0/0 0/0 8/9 5/6 Team Opponents 0/0 4/6

SACKS	10.
Reddick16	6.0
B.Graham	1.0
Hargrave	1.0
Sweat1	1.0
Cox	7.0
M.Williams	4.0
Edwards	2.0
White	1.5
Gardner-Johnson	1.0
Maddox	1.0
McPhearson	1.0
Suh	1.0
Tuipulotu	1.0
(Team)	1.0
Joseph	
Team	_
Opponents	
11	





#### 2023 COACHING STAFF

#### Nick Sirianni, Head Coach

Pro Career: Nick Sirianni was named head coach of the Philadelphia Eagles on Jan. 24, 2021, after having served as the Indianapolis Colts' offensive coordinator (2018-20). Prior to joining the Colts, Sirianni spent five years (2013-17) as a member of the Los Angeles/San Diego Chargers' coaching staff, including two seasons as wide receivers coach (2016-17), two seasons as quarterbacks coach (2014-15), and one season as an offensive quality control coach (2013). Sirianni broke into the NFL coaching ranks with the Kansas City Chiefs (2009-12), serving as wide recievers coach (2012) and offensive quality control coach (2009-11).

Background: Was a three-year starter at wide receiver for Mount Union, winning three NCAA Division III national championships. Also played one year (2005) in the Atlantic Indoor Football League with the Canton Legends. Began coaching as defensive backs coach at Mount Union (2004-05) and wide receivers coach at Indiana University of Pennsylvania (2006-08).

Personal: A native of Jamestown, N.Y. His brother, Mike, is currently the head coach at Washington & Jefferson College (Washington, Pa.) and his brother, Jay, and father, Fran, are former head coaches Southwestern Central High School in Jamestown, N.Y. He and his wife, Brett, have two sons, Jacob and Miles, and one daughter, Taylor.

#### ASSISTANT COACHES

Marcus Brady, senior offensive assistant; born Sept. 24, 1979; San Diego, Calif. Quarterback Cal State Northridge 1998-2001. Pro quarterback Toronto Argonauts (CFL) 2002-03, Hamilton Tiger-Cats (CFL) 2004-05, Montreal Alouettes (CFL) 2006-08. Pro coach: Montreal Alouettes (CFL) 2009-12, Toronto Argonauts (CFL) 2013-17, Indianapolis Colts 2018-22. Joined Eagles in 2023.

**Tyler Brown**, special teams assistant; born April 16, 1991; Marlton, N.J. No pro playing experi- ence. College coach: Temple 2014-15, Michigan 2016-20. Pro coach: Joined Eagles in 2021.

Michael Clay, special teams coordinator; born Aug. 30, 1991; San Jose, Calif. Linebacker Oregon 2009-12. Pro linebacker Miami Dolphins 2013. Pro coach: Philadelphia Eagles 2014-15, San Francisco 49ers 2016-20. Rejoined Eagles in 2021.

Sean Desai, defensive coordinator; born April 21, 1983; Shelton, Conn. No pro playing experience. College coach: Temple 2007-10, Miami (Fla.) 2011, Boston College 2012. Pro coach: Chicago Bears 2013-21, Seattle Seahawks 2022. Joined Eagles in 2023.

Mike DiAngelo, defensive quality control; born May 21, 1984; Steubenville, Ohio. Quarterback Baldwin Wallace 2002-05. No pro playing experience. College coach: Concord 2006, Washington & Jefferson 2007-12, Arizona 2013-18, Mississippi 2019, Illinois 2020, Louisiana-Monroe 2021, Jacksonville State 2022. Pro coach: Joined Eagles in 2023.

Eric Dickerson, offensive quality control; born Nov. 26, 1993. Offensive lineman South Carolina State 2013-16. No pro playing experience. College coach: South Carolina State 2017, Duke 2018-20. Pro coach: Joined Eagles in 2021.

D.J. Eliot, linebackers; born Aug. 14, 1976; Edmond, Okla. Linebacker Wyoming 1995-98. No pro playing experience. College coach: Wyoming 1999, Houston 2000-01, Miami (Fla.) 2002, Texas State 2003-05, Tulsa 2006, Rice 2007-09, Florida State 2010-12, Kentucky 2013-16, Colorado 2017-18, Kansas 2019-20, Temple 2022. Pro coach: Joined Eagles in 2023.

Roy Istvan, assistant offensive line; born Dec. 27, 1968; Stratford, Conn. Offensive lineman Southern Connecticut State 1986-89. No pro playing experience. College coach: Southern Connecticut State 1990-2000, Buffalo 2001-05, Milford Academy 2006-07, Rhode Island 2008-13, Cornell 2014-16, Keiser 2018. Pro coach: Joined Eagles in 2019.

Brian Johnson, offensive coordinator; born Feb. 16, 1987; Baylown, Texas. Quarterback Utah 2004-08. No pro playing experience. College coach: Utah 2010-13, Mississippi State 2014-16, Houston 2017, Florida 2018-20. Pro coach: Joined Eagles in 2021.

Taver Johnson, assistant defensive backs; born July 8, 1972; Cincinnati, Ohio, Linebacker Wittenberg 1990-93. No pro playing experience. College coach: Wittenberg 1994-95, Millikin 1996-98, Notre Dame 1999, Miami (Ohio) 2000-03 and 2005-06, Ohio State 2007-11 and 2018, Arkansas 2012-13, Purdue 2014-16, Temple 2017, Eastern Michigan 2022. Pro coach: Cleveland Browns 2004, Oakland/Las Vegas Raiders 2019-21. Joined Eagles in 2023.

D.K. McDonald, defensive backs; born Aug. 28, 1979; Orville, Ohio. Cornerback Edinboro 1997-2000. No pro playing experience. College coach: Edinboro 2003-05, Indiana (Pa.) 2006-10, William & Mary 2011, Toledo 2012-15, Iowa State 2016-20. Pro coach: Joined Eagles in 2021.

Jason Michael, tight ends; born Oct. 15, 1978; Louisa, Ky. Quarterback Western Kentucky 1999-2002. No pro playing experience. College coach: Tennessee 2003-04 and 2008. Pro coach: Oakland Raiders 2005, New York Jets 2006-07, San Francisco 49ers 2009-10, San Diego Chargers 2011-13, Tennessee Titans 2014-17, Arizona Cardinals 2018, Indianapolis Colts 2019-20. Joined Eagles in 2021.

Aaron Moorehead, wide receivers; born Nov. 5, 1980; Aurora, Colo. Wide receiver Illinois 1999-2002. Pro wide receiver Indianapolis Colts 2003-07. College coach: New Mexico 2009, Stanford 2010-12, Virginia Tech 2013-14, Texas A&M 2015-17, Vanderbilt 2018-19. Pro coach: Joined Eagles in 2000.

T.J. Paganetti, run game specialist/assistant tight ends coach; born Aug. 4, 1989, Bedford, Mass. Attended Oregon. No pro play-ing experience. College coach: Oregon 2007-12, 2015-16. Pro coach: Philiadelphia Eagles 2013-14. Rejoined Eagles in 2017.

Joe Pannunzio, assistant special teams coordinator; born July 4, 1959; Pueblo, Colo. Quarterback Southern Colorado 1978-81. No pro playing experience. College coach: Southern Colorado 1981, Mesa College 1982-84 and 1987-90, Kansas 1985-86, TCU 1990-91, Minnesota 1992-94, Mississippi 1995-98, Auburn 1999, Murray State 2000-05, Miami (Fla.) 2006-10, Alabama 2011-14 and 2017-18. Pro coach: Philadelphia Eagles 2015-16. Rejoined Eagles in 2019

Matt Patricia, senior defensive assistant; born Sept. 13, 1974; Sherill, N.Y. Offensive lineman Rensselaer Polytechnic 1992-95. No pro playing experience. College coach: Rensselaer Polytechnic 1996, Amherst College 1999-2000, Syracuse 2001-03. Pro coach: New England Patriols 2004-17 and 2021-22, Detroit Lions (head coach) 2018-20. Joined Eagles in 2023.

Kevin Patullo, passing game coordinator/associate head coach; born July 14, 1981; Hillsborough, N.J. Quarterback and wide receiver South Florida 1999-2002. No pro playing experience. College coach: South Florida 2003-04, Arizona 2004-06, Texas A&M 2017. Pro coach: Kansas City Chiefs 2007-08, Buffalo Bills 2010-12, Tennessee Titans 2014, New York Jets 2015-16, Indianapolis Colts 2018-20. Joined Eagles in 2021.

Tracy Rocker, defensive line; born April 9, 1966, Allanta, Ga. Defensive tackle Auburn 1986-89. Pro defensive tackle Washington Redskins 1989-90, Orlando Thunder (WLAF) 1991. High school coach: Auburn (Ala.) 1992-93. College coach: West Alabama 1994-96, Troy State 1997-2001, Cincinnati



2002, Arkansas 2003-07, Mississippi 2008, Auburn 2009-10, Georgia 2014-16, Tennessee 2017-19, South Carolina 2020. Pro coach: Tennessee Titans 2011-13. Joined Eagles in 2021.

Tyler Scudder, assistant linebackers; born May 6, 1986; Gettysburg, Pa. Attended West Virginia. No pro playing experience. College coach: Plymouth State (N.H.) 2009, Indiana (Pa.) 2010-12, Western Michigan 2013, Duquesne 2014-17, Iowa State 2018-20. Pro coach: Joined Eagles in 2021.

Jemal Singleton, running backs/assistant head coach; born Dec. 7, 1975; Incirlik, Turkey. Running back Air Force 1996-98. No pro playing experience. College coach: Air Force 2000-06, Oklahoma State 2011-14, Arkansas 2015. Pro coach: Indianapolis Colts 2016-17, Oakland Raiders 2018, Cincinnati Bengals 2019-20. Joined Eagles in 2021.

Jeff Stoutland, run game coordinator/offensive line; born Feb. 10, 1962; New York, N.Y. Linebacker Southern Connecticut State 1980-83. No pro playing experience. College coach: Southern Connecticut State 1984-85 and 1988-92, Syracuse 1986-87 and 1997-99, Cornell 1993-96, Michigan State 2000-06, Miami (Fla.) 2007-10, Alabama 2011-12. Pro coach: Joined Eagles in 2013.

Alex Tanney, quarterbacks; born Nov. 11, 1987; Lexington, III. Quarterback Monmouth 2007-11. Pro quarterback Kansas City Chiefs 2012, Dallas Cowboys 2013, Cleveland Browns 2013, Tampa Bay Buccaneers 2014, Tennessee Titans 2014-17, Buffalo Bills 2015, Indianapolis Colts 2015, New York Giants 2018-20. Pro coach: Joined Eagles in 2021.

Jeremiah Washburn, defensive ends/outside linebackers; born June 17, 1977; Shelby, N.C. Guard Arkansas 1995-99. No pro playing experience. College coach: Arkansas 2000-01. Pro coach: Carolina Panthers 2002, Baltimore Ravens 2003-08, Detroit Lions 2009-15, Miami Dolphins 2016 and 2018, Chicago Bears 2017. Joined Eagles in 2019.

Ronell Williams, nickels; born Feb. 2, 1992; Chester, Pa. Linebacker West Chester 2010-14, No. pro playing experience. College coach: Widener 2016, Temple 2017-18. Pro coach: Chicago Bears 2019-22. Joined Eagles in 2023.

Tyler Yelk, assistant to the head coach; born June 19, 1985; Arlington, Wis. Defensive back Minnesota-Duluth 2004-08. No pro playing experience. College coach: Minnesota-Duluth 2009-12, Western Illinois 2013-15. South Dakota 2016-17. Northern Illinois 2018, Temple 2019-21, Idaho 2022. Pro coach: Joined Eagles in 2023.

### **RECORD HOLDERS**

INDIVIDUAL RECORDS—CAREER					
Rushing (Yds.)	LeSean McCoy, 2009-146,792				
Passing (Yds.)	Donovan McNabb, 1999-2009 32,873				
Passing (TDs)	Donovan McNabb, 1999-2009 216				
Receiving (No.)	Harold Carmichael, 1971-83 589				
Receiving (Yds.)	Harold Carmichael, 1971-83 8,978				
Interceptions	Bill Bradley, 1969-76				
	Eric Allen, 1988-94				
	Brian Dawkins, 1996-2008				
Punting (Avg.)	Cameron Johnston, 2018-20				
Punt Return (Avg.)	Ernie Steele, 1942-48				
Kickoff Return (Avg.)	Josh Huff, 2014-16				
Field Goals	David Akers, 1999-2010				
Touchdowns (Tot.)	Harold Carmichael, 1971-8379				
Points	David Akers, 1999-2010				
*Sacks	Reggie White, 1985-92				
INDIVIDITAL RECORD	DS_SINGLE SEASON				

INDIVIDUAL RECORDS—SINGLE SEASON							
Rushing (Yds.)	LeSean McCoy, 2013 1,607						
Passing (Yds.)	Carson Wentz, 2019						
Passing (TDs)	Carson Wentz, 2017						
Receiving (No.)	Zach Ertz, 2018						
Receiving (Yds.)	A.J. Brown, 2022						
Interceptions	Bill Bradley, 1971						
Punting (Avg.)	Cameron Johnson, 2018						
Punt Return (Avg.)	Steve Van Buren, 1944						
Kickoff Return (Avg.)	Russ Craft, 1950						
Field Goals	Caleb Sturgis, 2016						
Touchdowns (Tot.)	LeSean McCoy, 2011						
Points	Cody Parkey, 2014						
*Sacks	Reggie White, 1987						

### INI

INDIVIDUAL RECORDS—SINGLE GAME								
Rushing (Yds.)	LeSean McCoy, 12-8-13217							
Passing (Yds.)	Nick Foles, 12-23-18							
Passing (TDs)	Adrian Burk, 10-17-54							
	Nick Foles, 11-3-13							
Receiving (No.)	Zach Ertz, 12-20-14							
Receiving (Yds.)	Tommy McDonald, 12-10-61							
Interceptions	Russ Craft, 9-24-50							
Field Goals	Tom Dempsey, 11-12-726							
Touchdowns (Tot.)	Many times							
	Last time by Brian Westbrook, 11-27-08							
Points	Bobby Walston, 10-17-5425							
*Sacks	Clyde Simmons, 9-15-91 4.5							
	Hugh Douglas, 10-18-98 4.5							

\*Sacks became an official statistic in 1982 \*\*NFL record





.02	3 VETERAN	KUS	IER			NFL				'22 Game
lo. I	Name	Pos.	Ht.	Wt.	Birthdate		College	Hometown	How Acq.	Star
16	Arnold, Dan	TE	6-6	240	3/15/95	6	Wisconsin-Platteville	Janesville, Wis.	FA-23	17
96 I	Barnett, Derek	DE	6-3	259	6/25/96	7	Tennessee	Brentwood, Tenn.	D1-17	
2 1	Blankenship, Reed	S	6-1	203	3/2/99	2	Middle Tennessee State	Lester, Ala.	FA-22	10
9 1	Book, lan	QB	6-0	206	3/30/98	3	Notre Dame	El Dorado Hills, Calif.	W(NO)-22	(
4 1	Bradberry, James	CB	6-1	212	8/4/93	8	Samford	Pleasant Grove, Ala.	FA-22	17/
	Bradley, Shaun	LB	6-1	240	4/8/97	4	Temple	Mount Holly, N.J.	D6a-20	15
1 1	Brown, A.J.	WR	6-1	226	6/30/97	5	Mississippi	Starkville, Miss.	T(Ten)-22	17/
1 (	Calcaterra, Grant	TE	6-4	240	12/4/98	2	Southern Methodist	Rancho Santa Margarita, Calif.	D6b-22	1
5 (	Cleveland, Tyrie	WR	6-2	205	9/20/97	4	Florida	Houston, Texas	FA-22	
3 (	Covey, Britain	WR	5-8	173	3/18/97	2	Utah	Provo, Utah	FA-22	1
(	Cox, Fletcher	DT	6-4	310	12/13/90	12	Mississippi State	Yazoo City, Miss.	D1-12	17.
	Davis, Jordan	DT	6-6	336	1/12/00	2	Georgia	Charlotte, N.C.	D1-22	1
7	Dean, Nakobe	LB	5-11	231	12/13/00	2	Georgia	Horn Lake, Miss.	D3-22	1
)	Dickerson, Landon	G	6-6	332	9/30/98	3	Alabama	Hudson, N.C.	D2-21	17.
3 1	Driscoll, Jack	T/G	6-5	312	4/1/97	4	Auburn	Madison, Conn.	D4b-20	1
<b>i</b>	Edmunds, Terrell	S	6-1	217	1/20/97	6	Virginia Tech	Danville, Va.	FA-23	15
1 1	Elliott, Jake	K	5-9	167	1/21/95	7	Memphis	La Grange, III.	FA-17	1
3 1	Elliss, Christian	LB	6-3	231	1/2/99	2	Idaho	Highlands Ranch, Colo.	FA-21	
d I	Elliss, Noah	DT	6-4	346	3/31/99	2	Idaho	Highlands Ranch, Colo.	FA-22	
) [	Evans, Justin	S	6-0	199	8/26/95	6	Texas A&M	Wiggins, Miss.	UFA(NO)-23	1
. (	Gainwell, Kenneth	RB	5-9	200	3/14/99	3	Memphis	Yazoo City, Miss.	D5-21	1
. (	Goedert, Dallas	TE	6-5	256	1/3/95	6	South Dakota State	Britton, S.D.	D2-18	12
. (	Graham, Brandon	DE	6-2	265	4/3/88	14	Michigan	Detroit, Mich.	D1-10	1
	Hurts, Jalen	QB	6-1	223	8/7/98	4	Oklahoma	Channelview, Texas	D2-20	15
· .	Jackson, Tarron	DE	6-2	254	6/22/98	3	Coastal Carolina	Aiken, S.C.	D6b-21	
١.	Jackson, Tyree	TE	6-7	249	11/7/97	3	Buffalo	Norton Shores, Mich.	FA-21	
١.	Jobe, Josh	CB	5-11	190	4/9/98	2	Alabama	Miami, Fla.	FA-22	1
) .	Johnson, Fred	T	6-7	326	6/5/97	5	Florida	Royal Palm Beach, Fla.	FA-22	
} .	Johnson, Kyron	LB	6-0	235	7/24/98	2	Kansas	Arlington, Texas	D6a-22	1
,	Johnson, Lane	T	6-6	325	5/8/90	11	Oklahoma	Groveton, Texas	D1-13	15
3.	Johnson, Patrick	LB	6-2	248	1/10/98	3	Tulane	Chattanooga, Tenn.	D7-21	1
0.	Johnson, Roderick	T	6-7	301	11/28/95	5	Florida State	Florissant, Mo.	FA-22	
١.	Jurgens, Cam	C/G	6-3	303	8/21/99	2	Nebraska	Beatrice, Neb.	D2-22	1
7	Keene, Dalton	TE	6-4	251	4/14/99	3	Virginia Tech	Littleton, Colo.	FA-23	
2	Kelce, Jason	С	6-3	295	11/5/87	14	Cincinnati	Cleveland, Ohio	D6a-11	17
5 1	Lovato, Rick	LS	6-2	249	9/9/92	7	Old Dominion	Middletown, N.J.	FA-16	1
) [	Maddox, Avonte	CB	5-9	184	3/31/96	6	Pittsburgh	Detroit, Mich.	D4a-18	
3 1	Mailata, Jordan	Т	6-8	365	3/31/97	6	(none)	Sydney, Australia	D7-18	16
1	Mariota, Marcus	QB	6-4	223	10/30/93	8	Oregon	Honolulu, Hawaii	FA-23	13
' 1	McPhearson, Zech	CB	5-11	191	3/21/98	3	Texas Tech	Upper Marlboro, Md.	D4-21	1
	Morrow, Nicholas	LB	6-0	225	10/7/95	6	Greenville	Huntsville, Ala.	UFA(Chi)-23	17
	Opeta, Sua	G	6-4	305	8/15/96	4	Weber State	Stansbury Park, Utah	FA-19	
	Penny, Rashaad	RB	5-11	220	2/2/96	6	San Diego State	Norwalk, Calif.	UFA(Sea)-23	
	Reddick, Haason	LB	6-1	240	9/22/94	7	Temple	Camden, N.J.	UFA(Car)-22	17
	Robinson, Janarius	DE	6-5	258	5/4/98	3	Florida State	Panama, City, Fla.	FA-22	
	Scott, Boston	RB	5-6	203	4/27/95	5	Louisiana Tech	Zachary, La.	FA-18	1
	Scott, Josiah	CB	5-9	185	4/5/99	4	Michigan State	Hamilton, Ohio	T(Jax)-21	1
	Sermon, Trey	RB	6-0	215	1/30/99	3	Ohio State	Marietta, Ga.	W(SF)-22	
) :	Siposs, Arryn	Р	6-2	212	11/25/92	3	Auburn	Melbourne, Australia	FA-21	1
	Slay, Darius	CB	6-0	190	1/1/91	11	Mississippi State	Brunswick, Ga.	T(Det)-20	17
	Smith, DeVonta	WR	6-0	170	11/14/98	3	Alabama	Amite, La.	D1-21	17
	Stoll, Jack	TE	6-4	247	1/28/98	3	Nebraska	Aurora, Colo.	FA-21	17
	Street, Kentavius	DT	6-2	287	5/8/96	5	North Carolina State		UFA(NO)-23	1
	Sweat, Josh	DE	6-5	265	3/29/97	6	Florida State	Chesapeake, Va.	D4b-18	16
	Swift, D'Andre	RB	5-9	208	1/14/99	4	Georgia	Philadelphia, Pa.	T(Det)-23	1
	Taylor, Davion	LB	6-1	230	8/5/98	3	Colorado	Magnolia, Miss.	D3-20	
	Tom, Cameron	С	6-4	300	6/21/95	5	Southern Mississippi		FA-22	
	Toth, Brett	T/G	6-6	304	9/1/96	5	Army	Charleston, S.C.	W(Ari)-20	
	Tuipulotu, Marlon	DT	6-2	307	5/31/99	3	Southern California	Independence, Ore.	D6a-21	
	Wallace, K'Von	S		205	7/25/97	4	Clemson	Highland Springs, Va.	D4a-21	1
	Ward, Greg	WR	5-11	190	7/12/95	4	Houston	Tyler, Texas	FA-19	'
	Watkins, Quez	WR	6-0	193	6/9/99	4	Southern Mississippi		D6b-20	1
	Williams, Greedy	CB	6-2	185	12/3/97	5	LSU	Shreveport, La.	UFA(Cle)-23	1
	Williams, Milton		6-3	290		3	Louisiana Tech	Crowley, Texas		
	vvintallia, iVIIIIOII	DT	0-3	<b>27U</b>	4/6/99	3	Louisiana 1801	Crowley, rexas	D3-21	1





- \* Arnold played 17 games with Jacksonville; Blair played three games with Carolina; Cleveland played six games with Denver; Edmunds played 15 game with Pittsburgh; Evans played 15 games with New Orleans; F.Johnson played five games with Tampa Bay; R.Johnson last active with Miami in '21; Keene last active with New England in '20; Mariota played 13 games with Atlanta; Morrow played 17 games with Chicago; Penny played five games with Seattle; Street played 17 games with New Orleans; Swift played 14 games with Detroit; Williams played 11 games with Cleveland; Zaccheaus played 17 games with Atlanta.
- t- Eagles traded for Swift (DET).

Players lost through unrestricted free agency (10): T Andre Dillard (TEN, 12 games in '22); LB T.J. Edwards (CHI, 17); S Marcus Epps (LV, 17); CB C.J. Gardner-Johnson (DET, 12); DT Javon Hargrave (SF, 17); QB Gardner Minshew (IND, 5); WR Zach Pascal (ARI, 17); RB Miles Sanders (CAR, 17); G Isaac Seumalo (PIT, 17); LB Kyzir White (ARI, 17).

Also played with Eagles in '22—DT Linval Joseph (eight games), P Brett Kern (four), DE Robert Quinn (six), DT Ndamukong Suh (eight).

FIRST-YEAR	<b>ROSTER</b>
------------	---------------

ı	FIRST-TEAR RUS	SIEK						
	Name	Pos.	Ht.	Wt.	Birthdate	College	Hometown	How Acq.
	Allen, Devon (1)	WR	6-1	190	12/12/94	Oregon	Phoenix, Ariz.	FA-22
	Brooks, Kennedy (1)	RB	5-11	213	10/8/98	Oklahoma	Mansfield, Texas	FA-22
	Brown, Sydney	S	5-10	211	3/21/00	Illinois	London, Ontario, Canada	D3b
	Carter, Jalen	DT	6-3	314	4/4/01	Georgia	Apopka, Fla.	D1a
	Garner, Mekhi	CB	6-2	212	1/11/00	LSU	Mesquite, Texas	FA
	Good-Jones, Julian (1)	G	6-5	313	3/2/97	Iowa State	Cedar Rapids, Iowa	FA
	Goodrich, Mario (1)	CB	6-0	186	1/12/00	Clemson	Lee's Summit, Mo.	FA-22
	Haselwood, Jadon	WR	6-2	215	4/15/01	Arkansas	Atlanta, Ga.	FA
	Leo, Matt (1)	DE	6-7	280	5/8/92	Iowa State	Adelaide, Australia	FA-20
	McCollum, Tristin (1)	S	6-3	195	5/3/99	Sam Houston State	Galveston, Texas	FA
	McKee, Tanner	QB	6-6	231	4/27/00	Stanford	Corona, Calif.	D6
	Ngata, Joseph	WR	6-3	217	1/9/01	Clemson	Folsom, Calif.	FA
	Ojomo, Moro	DT	6-3	292	8/15/01	Texas	Katy, Texas	D7
	Okorafor, Chim	T	6-6	315	5/12/99	Benedictine	Upland, Calif.	FA
	Rambo, Charleston (1)	WR	6-1	185	8/10/99	Miami (Fla.)	Cedar Hill, Texas	FA
	Reid, Trevor	T	6-4	311	4/28/00	Louisville	Griffin, Ga.	FA
	Ricks, Eli	CB	6-2	188	9/26/01	Alabama	Rancho Cucamonga, Calif	FA
	Ringo, Kelee	CB	6-2	207	6/27/02	Georgia	Tacoma, Wash.	D4
	Robinson, Tyrese (1)	G	6-3	317	8/21/99	Oklahoma	Boyd, Texas	FA-22
	Russell, Brady	TE	6-3	247	8/31/98	Colorado	Fort Collins, Colo.	FA
	Smith, Nolan	LB	6-2	238	1/18/01	Georgia	Savannah, Ga.	D1b
	Steen, Tyler	G	6-6	321	6/24/00	Alabama	Miami, Fla.	D3a
I	VanSumeren, Ben	LB	6-2	231	5/5/00	Michigan State	Bay City, Mich.	FA
l	Zentner, Ty	Р	6-2	199	6/7/98	Kansas State	Topeka, Kan.	FA

The term <u>NFL Rookie</u> is defined as a player who is in his first season of professional football and has not been on the roster of another professional football team for any regular-season or postseason games. A <u>Rookie</u> is designated by an "R" on NFL rosters. Players who have been active in another professional football league or players who have NFL experience, including either preseason training camp or being on an Active List or Inactive List, or on Reserve/Injured or Reserve/Physically Unable to Perform for fewer than six regular-season games, are termed <u>NFL First-Year Players</u>. An <u>NFL First-Year Player</u> is designated by a "1" on NFL rosters. Thereafter, a player is credited with an additional year of experience for each season in which he accumulates six games on the Active List or Inactive List, or on Reserve/Injured or Reserve/Physically Unable to Perform.







# **SAN FRANCISCO 49ERS**



#### **National Football Conference** West Division

4949 Marie P. DeBartolo Way Santa Clara, CA 95054 Telephone: (408) 562-4949

Team Colors: 49ers Gold and 49ers Red

#### **2023 SCHEDULE**

PRESEASON

	Aug. 13	at Las Vegas1:00 PM
		Denver5:30 PM
		L.A. Chargers7:00 PM
	. 3	3
	REGULA	AR SEASON
	Sept. 10	at Pittsburgh10:00 AM
		at L.A. Rams1:05 PM
		N.Y. Giants (Thu)5:15 PM
		Arizona1:25 PM
		Dallas5:20 PM
		at Cleveland10:00 AM
	Oct. 23	
	Oct. 29	Cincinnati1:25 PM
		BYE
	Nov. 12	at Jacksonville10:00 AM
	Nov. 19	Tampa Bay1:05 PM
	Nov. 23	at Seattle (Thanksgiving) 5:20 PM
	Dec. 3	at Philadelphia1:25 PM
	Dec. 10	Seattle1:05 PM
	Dec. 17	at Arizona1:05 PM
	Dec. 25	Baltimore (Mon)5:15 PM
	Dec. 31	at Washington10:00 AM
	TBD	L.A. RamsTBD
		es PT; During the Flex Scheduling
ı		or in banning and i for borrodding

Windows, the games initially scheduled for Sunday Night Football, Monday Night Football, and Thursday Night Football are tentatively scheduled and subject to change.

Stadium: Levi's® Stadium Santa Clara, CA 95054 Opened: 2014

Capacity: 68,500 Playing Surface: Natural Grass

Training Camp:

SAP Performance Facility 4949 Marie P. DeBartolo Way Santa Clara, CA 95054

#### **CLUB OFFICIALS**

OWNERSHIP OWNERSHIP
Co-Chairman: Denise DeBartolo York
Co-Chairman: John York
Chief Executive Officer: Jed York
Ownership: Gideon Yu
Ownership: Mark Wan
Ownership: John M. Sobrato

Ownership: John M. Sobrato

MANAGEMENT
General Manager: John Lynch
President: Al Guido
President: Al Guido
President and Seys: Enterprises & Executive Vice
President of Football Operations: Paraag Marathe
Assistant General Manager: Adam Peters
Chief People Officer: Harpreet Basran
Chief Markeling Officer: Alex Chang
Chief Mexicum Officer: Alex Chang
Chief Mexicum Officer: Brano Perkovich
Chief Inancial Officer: Paten Perkovich
Chief Financial Officer: Peter Wilhelm
Executive Vice President & General Counsel:
Jihad Beauchman
Executive Vice President & General Manager:
Francine Melendez Hudphes
Executive Vice President: Patity Inglis
Costa Kladianos
Vice President | Septice & Ticketing: Dustin
Albertson
Vice President | Septice & Ticketing: Dustin
Albertson
Vice President | Septice & Ticketing: Dustin
Albertson

Costa Kladianos

Vice President, Sales, Service & Ticketing: Dustin
Albertson

Vice President, Football Technology/Video:
Michael Bracken

Vice President, Content, Digital & Social:
David Eisenberg

Vice President, Saldium Event Operations: Nelson Ferreira

Vice President, Saldium Event Operations: Nelson Ferreira

Vice President, Football Administration: Brian Hampton

Vice President, Football Administration: Brian Hampton

Vice President, Corporate Partnerships: Kevin Hillton

Vice President, Corporate Partnerships: Kevin Hillton

Vice President, Corporate Development: Sean Kundu

Vice President, Community Impact. Jennil Luke

Vice President, Foommunity Impact. Jennil Luke

Vice President, Hers Enterprises: Colin Meador

Head of Player Health & Performance: Ben Peterson

Vice President, Teonball Communications: Corry Rush

Vice President, Saldium Operations & Strategic

Planning: Ryan van Maarth

Vice President, Stadium Operations & Strategic

Planning: Ryan van Maarth

Vice President, Thospitality: Nick Wolfe

Executive Director, San Francisco 49ers Foundation:

Justin Prettyman

Senior Director, Brand Markeling: Allie Dicken

Executive Director, San Francisco 49ers Foundation: Justin Prettyman Senior Director, Partnership Sales: Ryan Connors Senior Director, Pardnership Sales: Ryan Connors Senior Director, Brand Marketing: Allie Dicken Senior Director, Frand Marketing: Allie Dicken Senior Director, Ticketing & Public Events: Brad Dugan Head of Levis Stadium Evenis: Emily Eskin Senior Director, Inclusion & Culture: Christina Jefferson Senior Director, Game Presentation & Live Events: Laura Johnson Senior Director, Accounting: Chris Steele Senior Counsel, Stadium Capital Projects: Kevin Wang Director, Foliamer: Alexa Action Director, College Scouting: Tariq Ahmad Director, College Scouting: Tariq Ahmad Director, Communications & Public Affairs: Ellie Caple Director, Office of the CEO: Angele Cory Director, Office of the CEO: Angele Cory Director, Reconditioning: Ryan Donahue Director, Reconditioning: Ryan Donahue Director, Production: Ryan Donahue Director, Pro Scouling: RJ Gillen Per Cainers

Director, Reconditioning, Ryan Jonanue
Director, Philanthropy & Strategic Partnerships:
Austin Fleishour
Director, For Scouting, RJ Gillen
Director, Groundskeeping; Matthew Greiner
Director, Groundskeeping; Matthew Greiner
Director, Groundskeeping; Matthew Greiner
Director, Greilities; Bill Höwell
Creative Director; Aaron Llavore
Director Greiner; Dustin Little
Director Enterprise Applications; Cat Lizcano
Director Photography Services: Terrell Lloyd
Director, Membership Services: Brandon Lohmann
Director Photography Services: Brandon Lohmann
Director, Membership Services: Brandon Lohmann
Director, Nutrition; Jordan Mazur
Director, Nutrition; Jordan Mazur
Director, Flagure Engagement; Austin Moss II
Director, Flagure Engagement; Austin Moss II
Director, Guidium & Event Operations; Dale Moul
Director, Guidium & Event Operations; Dale Moul
Director, Stalium & Event Operations; Dale Moul
Director, Stalium & Event Director, Stalium & Event Services
Director, Stalium & Event Services
Director, Stalium & Event Services
Director, Stalium & Event Services
Director, Stalium Logistics; Julian Sakti
Director, Stalium Logistics; Julian Sakti
Director, Stalium Capitalion; Meagan Schreiner
Director, Stalium Capitalion; Meagan Schreiner
Director, Stalium Services, Services, Services
Director, Functional Perdomance; Carly Townsend
Director, Functional Perdomance; Carly Townsend
Director, Functional Perdomance; Elliott Williams
Assistant Director, College Scouling; Justin Chabot

# COACHING HISTORY

(610-519-14)

(	-,						
	Records include postseason games						
1950-54	Lawrence (Buck) Shaw .	33-25-2					
1955	Norman (Red) Strader.	4-8-0					
1956-58	Frankie Albert	19-17-1					
1959-63	Howard (Red) Hickey*.	27-27-1					
1963-67	Jack Christiansen	26-38-3					
1968-75	Dick Nolan	56-56-5					
1976	Monte Clark	8-6-0					
1977	Ken Meyer	5-9-0					
1978	Pete McCulley**	1-8-0					
1978	Fred O'Connor	1-6-0					
1979-88	Bill Walsh	102-63-1					
1989-96	George Seifert	108-35-0					
1997-2002	Steve Mariucci	60-43-0					
2003-04	Dennis Erickson	9-23-0					
2005-08	Mike Nolan***	18-37-0					
2008-10	Mike Singletary****	18-22-0					
2010	Jim Tomsula	1-0-0					
2011-14	Jim Harbaugh	49-22-1					
2015	Jim Tomsula						
2016	Chip Kelly	2-14-0					
2017-	Kyle Shanahan						
* Res	signed after three games in 19						

\*\* Released after nine games in 1978

\*\*\* Released after seven games in 2008

\*\*\*\* Released after 15 games in 2010

#### PAID ATTENDANCE, 2022

Home 627,551 Away 542.681 Total 1,170,232 Single-game home record, 69.732 (1/12/13) Single-season home record, 627.551 (2022)

## 2023 DRAFT CHOICES

		0	
Rd	Name	Pos	College
3	Ji'Ayir Brown	DB	Penn State
3	Jake Moody	K	Michigan
3	Cameron Latu	TE	Alabama
5	Darrell Luter	DB	South Alabama
5	Robert Beal	DE	Georgia
6	Dee Winters	LB	TCU
7	Brayden Willis	TE	Oklahoma
7	Ronnie Bell	WR	Michigan
7	Jalen Graham	LB	Purdue





REGULA	REGULAR SEASON (13-4)							
Date	Opponent	Result						
Sept. 11	at Chicago	L 10-19						
Sept. 18	SEATTLE	W 27-7						
Sept. 25	at Denver	L 10-11						
Oct. 3	L.A. RAMS	W 24-9						
Oct. 9	at Carolina	W 37-15						
Oct. 16	at Atlanta	L 14-28						
Oct. 23	KANSAS CITY	L 23-44						
Oct. 30	at L.A. Rams	W 31-14						
Nov. 13	L.A. CHARGERS	W 22-16						
Nov. 21	at Arizona	W 38-10						
Nov. 27	NEW ORLEANS	W 13-0						
Dec. 4	MIAMI	W 33-17						
Dec. 11	Tampa Bay	W 35-7						
Dec. 15	at Seattle	W 21-13						
Dec. 24	WASHINGTON	W 37-20						
Jan. 1	at Las Vegas (OT)	W 37-34						
Jan. 8	ARIZONA	W 38-13						

# POSTSEASON (2-1)

Jan. 14	SEATTLE	W 41-23
Jan. 22	DALLAS	W 19-12
Jan. 29	at Philadelphia	L 7-31

# SCORE BY PERIODS

Team	81	159	98	109	3 —	450
Opponents	64	73	73	67	0 —	277

# 2022 TEAM STATISTICS

	Team	Opp.
Total First Downs	347	291
Rushing	132	77
Passing	188	188
Penalty	27	26
3rd Down: Made/Att	95/211	85/218
3rd Down Pct.	45.0	39.0
4th Down: Made/Att	7/17	10/25
4th Down Pct.	41.2	40.0
Possession Avg.	31:48	28:12
Total Net Yards	6216	5110
Avg. Per Game	365.6	300.6
Total Plays	1047	1026
Avg. Per Play	5.9	5.0
Net Yards Rushing	2360	1321
Avg. Per Game	138.8	77.7
Total Rushes	504	389
Net Yards Passing	3856	3789
Avg. Per Game	226.8	222.9
Sacked/Yards Lost	31/193	44/307
Gross Yards	4049	4096
Att./Completions	512/338	593/389
Completion Pct.	66.0	65.6
Had Intercepted	9	20
Punts/Average	61/43.9	75/47.9
Net Punting Avg.	61/39.7	75/42.0
Penalties/Yards	94/730	96/832
Fumbles/Ball Lost	16/8	21/10
Touchdowns	53	33
Rushing	20	11
Passing	30	20
Returns	3	2

### 2022 INDIVIDUAL STATISTICS

LULL HIDITIDONE CINTIONIO												
PASSING	Att	Cmp	Yds	Cmp%	Yds/Att	TD	TD%	Int	Int%	LG	Sk/Lost	Rtng
Garoppolo	308	207	2437	67.2	7.91	16	5.2	4	1.3	57t	18/100	103.0
Purdy	170	114	1374	67.1	8.08	13	7.6	4	2.4	54t	11/84	107.3
Lance	31	15	194	48.4	6.26	0	0.0	1	3.2	44	2/9	55.0
J.Johnson	2	1	10	50.0	5.00	0	0.0	0	0.0	10	0/0	64.6
McCaffrey	1	1	34	100.0	34.00	1	100.0	0	0.0	34t	0/0	158.3
Team	512	338	4049	66.0	7.91	30	5.9	9	1.8	57t	31/193	102.3
Opponents	593	389	4096	65.6	6.91	20	3.4	20	3.4	77t	44/307	82.7

	TD	TD	TD	TD				
SCORING	Tot	Ru	Rec	Rt	PAT	FG	Saf	Pts
Gould	0	0	0	0	50/51	27/32	0	131
Kittle	11	0	11	0			0	66
McCaffrey	10	6	4	0			0	60
Aiyuk	8	0	8	0			0	48
Samuel	5	3	2	0			0	30
Coleman	2		1	0			0	12
Garoppolo	2	2	0	0			0	12
Juszczyk	2	1	1	0			0	12
McCloud	2		1	0			0	12
Mitchell	2	2	0	0			0	12
Wilson	2	2	0	0			0	12
Dwelley	1	0	1	0			0	6
Greenlaw	1	0	0	1			0	6
Hufanga	1	0	0	1			0	6
Jennings	1	0	1	0			0	6
Mason	1	1	0	0			0	6
Moseley	1	0	0	1			0	6
Purdy	1	1	0	0			0	6
Wishnowsk	y 0	0	0	0	1/2	0/0	0	1
Team	53	20	30	3	51/53	27/32	0	450
Opponents	33	11	20	2	27/30	16/21	2	277
2-Pt Conv:	Tear	n 0-	O. O	ממו	nents	0-3.		

RUSHING	No.	Yds	Avg	LG	TD
McCaffrey	159	746	4.7	38t	6
Wilson	92	468	5.1	41	2
Mitchell	45	279	6.2	37	2
Mason	43	258	6.0	55	1
Samuel	42	232	5.5	51	3
Davis-Price	34	99	2.9	20	0
McCloud	4	78	19.5	71t	1
Lance	16	67	4.2	13	0
Garoppolo	23	33	1.4	6	2
Coleman	12	26	2.2	14	1
Juszczyk	7	26	3.7	9	1
Aiyuk	2	23	11.5	16	0
Purdy	22	13	0.6	13	1
Gray	1	9	9.0	9	0
J.Johnson	2	3	1.5	4	0
Team	504	2360	4.7	71t	20
Opponents	389	1321	3.4	25t	11
RECEIVING	No.	Yds	Avg	LG	TD

Opponents	389	1321	3.4	25t	11
RECEIVING	No.	Yds	Avg	LG	TD
Aiyuk	78	1015	13.0	54	8
Kittle	60	765	12.8	54t	11
Samuel	56	632	11.3	57t	2
McCaffrey	52	464	8.9	38	4
Jennings	35	416	11.9	44	1
Juszczyk	19	200	10.5	35	1
McCloud	14	243	17.4	42	1
Wilson	10	91	9.1	16	0
Kroft	4	57	14.3	28	0
Dwelley	3	105	35.0	56	1
Coleman	3	44	14.7	30	1
Mitchell	3	7	2.3	5	0
Gray	1	10	10.0	10	0
Team	338	4049	12.0	57t	30
Opponents	389	4096	10.5	77t	20

INTERCEPTIONS	No.	Yds	Avg	LG	TD	
Gipson	5	141	28.2	56	0	
Hufanga	4	61	15.3	52t	1	
J.Ward	3	0	0.0	0	0	
Moseley	1	41	41.0	41t	1	
Odum	1	25	25.0	25	0	
Warner	1	20	20.0	20	0	
C.Ward	1	9	9.0	9	0	
Lenoir	1	8	8.0	8	0	
Greenlaw	1	0	0.0	0	0	
Jackson	1	0	0.0	0	0	
Womack	1	0	0.0	0	0	
Team	20	305	15.3	56	2	
Opponents	9	75	8.3	27	0	

PUNTING I	No.	Yds	Avg	Net	ΤВ	In20	LG	В
Wishnowsky	61	2676	43.9	39.7	5	32	74	0
Team	61	2676	43.9	39.7	5	32	74	0
Onnonents	75	3580	17 Q	42 N	1	25	67	_

PUNT RETURN	S Ret	FC	Yds	Avg	LG	TD
McCloud	33	21	356	10.8	35	0
Team	33	21	356	10.8	35	0
Onnonents	17	17	153	9.0	29	0

#### CICKOFF

RETURNS	No.	Yds	Avg	LG	Ш
McCloud	26	599	23.0	39	
Team	26	599	23.0	39	
Opponents	51	1097	21.5	54	

FIELD GOALS	1-19	20-29	30-39	40-49	50+
Gould	0/0	13/14	5/5	7/11	2/2
Team	0/0	13/14	5/5	7/11	2/2
Opponents	0/0	4/4	4/5	5/7	3/5

SACKS	No.
Bosa	.18.5
Ebukam	5.0
Omenihu	4.5
Jackson	3.0
Givens	
Hufanga	
Warner	
Willis	
Flannigan-Fowles	
Hyder	
Lenoir	
Ridgeway	
Burks	
Gipson	
<u>Team</u>	
Opponents	.31.0





#### 2023 COACHING STAFF

Kyle Shanahan, Head Coach

Pro Career: Kyle Shanahan became the 20th head coach in franchise history on Feb. 6, 2017, after spending the prior two seasons as offensive coordinator of the Atlanta Falcons. Has 19 seasons of coaching experience at the NFL level, including time as an offensive coordinator with the Atlanta Falcons (2015-16), Cleveland Browns (2014), Washington Redskins (2010-13) and Houston Texans (2008-09). In six of his nine seasons as an offensive coordinator (2008-09, 2012-13 and 2015-16), and two as head coach of the 49ers (2019 and 2021), Shanahan has directed an offense that ranked in the top 10 in the NFL in yards gained. In 2019, Shanahan led the 49ers to Super Bowl LIV in his third season with the team, winning Coach of the Year honors (Sporting News) and NFC Coach of the Year (Committee of 101). Shanahan later guided the team to back-to-back NFC Championship Game appearances (2021-22). Following the 2016 season, Shanahan was named Associated Press Assistant Coach of the Year, Coordinator of the Year by the Sporting News and Assistant Coach of the Year by the Pro Football Writers of America after a record-setting performance by the Falcons offense en route to capturing the NFC South division title and an appearance in Super Bowl LI. Career record: 58-49.

Background: Played wide receiver at Duke (1998-99) and Texas (2001-02). Began coaching career at UCLA (2003), then served as an NFL assistant coach for the Tampa Bay Buccaneers (2004-05), Houston Texans (2006-09), Washington Redskins (2010-13), Cleveland Browns (2014) and Atlanta Falcons (2015-16).

Personal: Born Dec. 14, 1979; Minneapolis, Minn.

#### ASSISTANT COACHES

Cameron Brown, defensive quality control; born May 27, 1997; Westlake, Ohio. Defensive end Case Western 2016-19. No pro playing experience. College coach: Case Western 2021-22. Pro coach: Iniped 49ers in 2023.

Daniel Bullocks, defensive backs; born Feb. 28, 1983; Chattanooga, Tenn. Safety Nebraska 2001-05. Pro safety Detroit Lions 2006-09. College coach: Northern lowa 2012-14, Eastern Michigan 2015-16. Pro coach: Jacksonville Jaguars 2016. loiped 49ers in 2017

James Cregg, assistant offensive line; born Aug. 18, 1973; Syracuse, N.Y. Offensive lineman Colorado State 1992-95. No pro playing experience. College coach: Colorado State 1996-99, Colgate 2000-03, Idaho 2004-06, Tennessee 2009, Southern California 2010-13, LSU 2018-20. Pro coach: Oakland Raiders 2007-08, Denver Broncos 2014-16, Los Angeles Chargers 2017. Joined 49ers in 2022

Brian Fleury, tight ends; born Jan. 22, 1980; Germantown, Md. Quarterback Towson 1999-2002. No pro playing experience. College coach: Maryland 2003-04, Sacred Heart 2005-08, Towson 2009-12. Pro coach: Buffalo Bills 2013, Cleveland Browns 2014-15, Miami Dolphins 2016-18. Joined 49ers in 2019.

Chris Foerster, offensive line/run game coordinator; born Oct. 12, 1961; Milwaukee, Wis. Center Colorado State 1979-82. No pro playing experience. College coach: Colorado State 1988-87, Stanford 1988-91, Minnesota 1992. Pro coach: Minnesota Vikings 1993-95, Tampa Bay Buccaneers 1996-2001, Indianapolis Colts 2002-03, Miami Dolphins 2004 and 2016-17, Baltimore Ravens 2005-07, San Francisco 49ers 2008-09 and 2015, Washington Redskins 2010-14. Rejoined 49ers in 2020

Joe Graves, assistant offensive line; born Jan. 18, 1994; Toledo, Ohio. Offensive lineman Southeastern Louisiana 2012-15. No pro playing experience. College coach: Southeastern Louisiana 2016-17, Louisiana Monroe 2018-20, Georgia Southern 2021. Pro coach: Joined 49ers in 2022.

Brian Griese, quarterbacks; born March 18, 1975; Miami, Fla. Quarterback Michigan 1993-97. Pro quarterback Denver Broncos 1998-2002, Miami Dolphins 2003, Tampa Bay Buccaneers 2004-05 and 2008, Chicago Bears 2006-07. Pro coach: Joined 49ers in 2022.

Leonard Hankerson, wide receivers; born Jan. 30, 1989; Fort Lauderdale, Fla. Wide receiver Miami (Fla.) 2007-10. Pro wide receiver Washington Redskins 2011-14, Atlanta Falcons 2015, Buffalo Bills 2015, New England Patriots 2015. College coach: Massachusetts 2017-18, Stephen F. Austin 2019-20. Pro coach: Joined 49ers in 2021.

Matthew Harper, assistant special teams; born Nov. 26, 1984; Secaucus, N.J. Safety City College of San Francisco 2004-05, Oregon 2006-07. No pro playing experience. College coach: City College of San Francisco 2008, Oregon 2009-12. Pro coach: Philadelphia Eagles 2013-20. Joined 49ers in 2021.

Andrew Hayes-Stoker, assistant defensive backs; born Jan. 9, 1979; Arlington, Texas. Running back TCU 1999-2002. No pro playing experience. College coach: Texas A&M 2005, Florida International 2013, Illinois 2016-20. Pro coach: Chicago Bears 2006-12, Tampa Bay Buccaneers 2014-15, Joined 49ers in 2021.

Johnny Holland, linebackers; born March 11, 1965; Bellville, Texas. Linebacker Texas A&M 1983-86. Pro linebacker Green Bay Packers 1987-93. Pro coach: Green Bay Packers 1995-99, Seattle Seahawks 2000-02, Detroit Lions 2003-05, Houston Texans 2006-10, Virginia Destroyers (UFL) 2011, Oakland Raiders 2012, Saskatchewan Roughriders (CFL) 2013, British Columbia Lions (CFL) 2014-15, Cleveland Browns 2016. Joined 49ers in 2017.

Kris Kocurek, defensive line; born Nov. 15, 1978; Rockdale, Texas. Defensive tackle Texas Tech 1997-2000. Pro defensive tackle Tennessee Titans 2001-02. College coach: Texas Tech 2003, Texas A&M-Kingsville 2004-05, Texas A&M-Commerce 2006, West Texas A&M 2007, Stephen F. Austin 2008. Pro coach: Detroit Lions 2009-17, Miami Dolphins 2018. Jolined 49ers in 2019.

Klay Kubiak, assistant quarterbacks; born Oct. 10, 1988; Houston, Texas. Quarterback Colorado State 2007-10. No pro playing experience. No college coaching experience (Strake Jesuit College Preparatory head coach, 2018-20). Pro coach: Joined 49ers in 2021.

Klint Kubiak, offensive passing game specialist; born Feb. 17, 1987; Houston, Texas. Safety Colorado State 2005-09. No pro playing experience. College coach: Texas A&M 2010-12, Kansas 2015. Pro coach: Minnesota Vikings 2013-14 and 2019-21, Denver Broncos 2016-18 and 2022. Joined 49ers in 2023.

Anthony Lynn, assistant head coach/running backs; born Dec. 21, 1968; McKinney, Texas. Running Back Texas Tech 1988-91. Pro running back Denver Broncos 1993 and 1997-99, San Francisco 49ers 1995-96. Pro coach: Denver Broncos 2000-02, Jacksonville Jaguars 2003-04, Dallas Cowboys 2005-06, Cleveland Browns 2007-08, New York Jets 2009-14, Buffalo Bills 2015-16, Los Angeles Chargers (head coach) 2017-20, Detroit Lions 2021. Joined 49ers in 2022.

August Mangin, special teams quality control/game management specialist; born Jan. 6, 1987; Lewisville, Texas. Fullback LSU 2005-09. No pro playing experience. College coach: Northwestern State 2011 and 2014-17, Alabama 2018, LSU 2012-13 and 2019-20. Pro coach: Joined 49ers in 2021.

Asauni Rufus, offensive quality control: born Dec. 12, 1995: Bakersfield, Calif. Defensive back Nevada 2014-18. No pro playing experience. College coach: Notre Dame 2019-20, Vanderbilt 2021. Pro coach: Joined 49ers in 2022.

Brian Schneider, special teams coordinator; born May 16, 1971; San Diego, Calif. Linebacker Colorado State 1989-93. No pro playing experience. College coach: Colorado State 1994-2002, UCLA 2003-05, lowa State 2006, Air Force 2007, Southern California 2009. Pro coach: Oakland Raiders 2007-08, Seattle Seahawks 2010-20. Joined 49ers in 2022.

Deuce Schwartz, offensive quality control; born Dec. 28, 1993; Englewood, N.J. Quarterback Union 2012. No pro playing experience. College coach: Georgia 2020, Missouri 2021. Pro coach: Buffalo Bills 2015-16, New Orleans Saints 2017-18, Cleveland Browns 2019. Joined 49ers in 2022.



Nick Sorensen, defensive passing game specialist/nickels; born July 31, 1978; Winter Haven, Fla. Safety Virginia Tech 1997-2000. Pro safety St. Louis Rams 2001-02, Jacksonville Jaguars 2003-06, Cleveland Browns 2007-10. Pro coach: Seattle Seahawks 2012-20, Jacksonville Jaguars 2021. Joined 49ers in 2022.

Darryl Tapp, assistant defensive line; born Sept. 13, 1984; Chesapeake, Va. Defensive lineman Virginia Tech 2002-05. Pro defensive lineman Seattle Seahawks 2006-09, Philadelphia Eagles 2010-12, Washington Redskins 2013, Detroit Lions 2014-15, New Orleans Saints 2016, Tampa Bay Buccaneers 2017. College coach: Central Michigan 2018, Vanderbilt 2019, Virginia Tech 2020. Pro coach: New Orleans Saints 2017. Joined 49ers in 2021

Robert Turner Jr., running backs; born May 6, 1949; East Chicago, Ind. Defensive back Indiana State 1968-71. No pro playing experience. College coach: Indiana State 1975-82, Fresno State 1983-88, Ohio State 1989-90, Purdue 1991-94. Pro coach: Denver Broncos 1995-2009, Washington Redskins 2010-13. Atlanta Falcons 2015-16. Joined 49ers in 2017.

Jacob Webster, defensive quality control; born Jan. 27, 1998; Nashville, Tenn. Tight end Tennessee-Chattanooga 2016-20. No pro playing experience. College coach: Missouri 2021, Wisconsin 2022. Pro coach: Joined 49ers in 2023.

Steve Wilks, defensive coordinator; born Aug. 8, 1969: Charlotte, N.C. Defensive back Appalachian State 1987-91. Pro wide receiver and defensive back Charlotte Rage (AFL) 1993. College coach: Johnson C. Smith 1995-96, Savannah State 1997-99, Illinois State 2000, Appalachian State 2001, East Tennessee State 2002, Bowling Green 2003, Notre Dame 2004, Washington 2005, Missouri 2021. Pro coach: Chicago Bears 2006-08, San Diego Chargers 2009-11, Carolina Panthers 2012-17 and 2022 (interim head coach 12 games), Arizona Cardinals (head coach) 2018. Cleveland Browns 2019. Joined 49ers in 2023.

#### RECORD HOLDERS

INDIVIDUAL RECORDS—CAREER						
Rushing (Yds.)	Frank Gore, 2005-14					
Passing (Yds.)	Joe Montana, 1979-9235,124					
Passing (TDs)	Joe Montana, 1979-92					
Receiving (No.)	Jerry Rice, 1985-2000					
Receiving (Yds.)	Jerry Rice, 1985-2000 19,247					
Interceptions	Ronnie Lott, 1981-90					
Punting (Avg.)	Andy Lee, 2004-1446.2					
Punt Return (Avg.)	Ted Ginn Jr., 2010-12					
Kickoff Return (Avg.)	Abe Woodson, 1958-6429.4					
Field Goals	Ray Wersching, 1977-87					
Touchdowns (Tot.)	Jerry Rice, 1985-2000					
Points	Jerry Rice, 1985-2000					
*Sacks	Bryant Young, 1994-2007 89.5					

INDIVIDUAL RECOR	DS—SINGLE SEASON
Rushing (Yds.)	Frank Gore, 2006

INDIVIDUAL RECORD	DS—SINGLE SEASON
Rushing (Yds.)	Frank Gore, 2006
Passing (Yds.)	Jeff Garcia, 2000
Passing (TDs)	Steve Young, 1998
Receiving (No.)	Jerry Rice, 1995
Receiving (Yds.)	Jerry Rice, 1995
Interceptions	Dave Baker, 1960
	Ronnie Lott, 1986
Punting (Avg.)	Andy Lee, 2011
Punt Return (Avg.)	Jimmy Williams, 2002
Kickoff Return (Avg.)	Joe Arenas, 1953
Field Goals	David Akers, 2011
Touchdowns (Tot.)	Jerry Rice, 1987
Points	David Akers, 2011
*Sacks	Aldon Smith, 2012

NDIVIDUAL RECORD	S—SINGLE GAME
Rushing (Yds.)	Frank Gore, 11-19-06
Passing (Yds.)	Joe Montana, 10-14-90
Passing (TDs)	Joe Montana, 10-14-90 6
Receiving (No.)	Terrell Owens, 12-17-00
Receiving (Yds.)	Jerry Rice, 12-18-95289
nterceptions	Dave Baker, 12-4-60
Field Goals	Ray Wersching, 10-16-83 6
	Jeff Wilkins, 9-29-96
	Robbie Gould, 12-17-17
Touchdowns (Tot.)	Jerry Rice, 10-14-905
Points	Jerry Rice, 10-14-9030
Sacks	Fred Dean, 11-13-83 6.0

\*Sacks became an official statistic in 1982 \*\*Tied NFL Record





202	23 VETERAN RO	STER							
No	Nome	Dan	114 \0.00	Diethaloto	NFL	Callaga	Hamataum	Haur Aan	'22 Games/
No.	Name	Pos.		. Birthdate		College	Hometown	How Acq.	Starts
11	Allyuk, Brandon	WR	6-0 20			Arizona State	Reno, Nev.	D1b-20	17/17
4	Allen, Brandon	QB	6-2 20			Arkansas	Fayetteville, Ark.	FA-23	1/0*
91	Armstead, Arik	DL	6-7 29			Oregon	Elk Grove, Calif.	D1-15	9/9
65	Banks, Aaron	OL	6-5 32			Notre Dame	El Cerrito, Calif.	D2-21	16/16
58	Barrett, Alex	DL	6-2 25			San Diego State	Mesa, Ariz.	FA-19	0*
97	Bosa, Nick	DL	6-4 26			Ohio State	Fort Lauderdale, Fla.	D1-19	16/16
64	Brendel, Jake	OL	6-4 29			UCLA	Plano, Texas	FA-20	17/17
56	Bryant, Austin	DL		0 11/12/96		Clemson	Thomasville, Ga.	UFA(Det)-23	9/0*
74	Burford, Spencer	OL		0 7/19/2000		Texas-San Antonio	San Antonio, Texas	D4-22	16/16
48	Burks, Oren	LB	6-3 23			Vanderbilt	Lorton, Va.	UFA(GB)-22	17/3
17	Conley, Chris	WR	6-3 20			Georgia	Dallas, Ga.	UFA(Ten)-22	9/1*
14	Darnold, Sam	QB	6-3 22		6	Southern California	San Clemente, Calif.	UFA(Car)-23	6/6*
62	Davidson, Marlon	DL	6-3 30			Auburn	Greenville, Ala.	FA-23	0*
93	Davis, Kalia	DL		0 10/2/1998		Central Florida	Pensacola, Fla.	D6b-22	0*
32	Davis-Price, Tyrion	RB		9 10/23/2000		LSU	Baton Rouge, La.	D3a-22	6/0
82	Dwelley, Ross	TE	6-5 23			San Diego	El Dorado Hills, Calif.	FA-18	12/0
55	Feliciano, Jon	OL	6-4 32			Miami (Fla.)	Davie, Fla.	UFA(NYG)-23	15/15*
94	Ferrell, Clelin	DL	6-4 26			Clemson	Richmond, Va.	FA-23	16/4*
45	Flannigan-Fowles, Dem		6-2 21			Arizona	Tucson, Ariz.	FA-19	17/0
88	Fumagalli, Troy	TE	6-6 24			Wisconsin	Aurora, III.	FA-23	0*
31	Gipson Sr., Tashaun	S	6-1 21			Wyoming	Dallas, Texas	FA-22	17/17
90	Givens, Kevin	DL	6-1 28		4	Penn State	Newark, N.J.	FA-19	13/11
	- Gonzalez, Zane	K	6-0 20			Arizona State	Deer Park, Texas	T(Car)-23	0*
6	Gray, Danny	WR	6-0 20			Southern Methodist	Dallas, Texas	D3b-22	13/0
57	Greenlaw, Dre	LB	6-0 23			Arkansas	Fayetteville, Ark.	D5-19	15/15
98	Hargrave, Javon	DL	6-2 30			South Carolina State		FA-23	17/17*
38	Hartsfield, Myles	DB	5-11 21		4	Mississippi	Sayreville, N.J.	UFA(Car)-23	15/10*
29	Hufanga, Talanoa	S	6-0 20			Southern California	Corvallis, Ore.	D5c-21	17/17
92	Hyder Jr., Kerry	DL	6-2 27		8	Texas Tech	Austin, Texas	FA-22	16/1
67	Ismael, Keith	OL	6-3 31			San Diego State	San Francisco, Calif.	FA-22	0*
95	Jackson, Drake	DL		3 4/12/2001	2	Southern California	Corona, Calif.	D2-22	15/0
15	Jennings, Jauan	WR	6-3 21		3	Tennessee	Murfreesboro, Tenn.	D7-20	16/4
44	Juszczyk, Kyle	FB	6-1 23		11	Harvard	Lodi, Ohio	UFA(Bal)-17	16/12
99	Kinlaw, Javon	DT	6-5 31			South Carolina	Charleston, S.C.	D1a-20	6/6
85	Kittle, George	TE	6-4 25			lowa	Norman, Okla.	D5a-17	15/15
5	Lance, Trey	QB	6-4 22			North Dakota State	Marshall, Minn.	D1-21	2/2
2	Lenoir, Deommodore	DB	5-10 20			Oregon	Los Angeles, Calif.	D5b-21	17/13
24	Mason, Jordan	RB		3 5/24/1999		Georgia Tech	Gallatin, Tenn.	FA-22	16/0
23	McCaffrey, Christian	RB	5-11 20			Stanford	Highlands Ranch, Colo.	T(Car)-22	17/16*
3	McCloud, Ray-Ray	WR	5-9 19			Clemson	Tampa, Fla.	UFA(Pit)-22	17/2
96	McGill, T.Y.	DL	6-0 29			North Carolina State	Jesup, Ga.	FA-22	9/0
68	McKivitz, Colton	OL	6-6 30			West Virginia	Jacobsburg, Ohio	D5-20	13/1
25	Mitchell, Elijah	RB	5-10 20			Louisiana	Erath, La.	D6-21	5/1
76	Moore, Jaylon	OL	6-4 31			Western Michigan	Detroit, Mich.	D5a-21	17/2
84	Newsome, Dazz	WR	5-10 18			North Carolina	Hampton, Va.	FA-22	0*
30	Odum, George	S	6-1 20			Central Arkansas	Millington, Tenn.	UFA(Ind)-22	17/0
22	Oliver, Isaiah	CB	6-0 20			Colorado	Phoenix, Ariz.	UFA(Atl)-23	12/5*
47	Parker, A.J.	CB	5-11 18			Kansas State	Bartlesville, Okla.	FA-23	3/0*
46	Pepper, Taybor	LS	6-4 24		6	Michigan State	Saline, Mich.	FA-20	17/0
75	Pryor, Matt	OL		2 12/16/94		Texas Christian	Lakewood, Calif.	UFA(Ind)-23	16/9*
13	Purdy, Brock	QB	6-1 22			Iowa State	Gilbert, Ariz.	D7-22	9/5
59	Robinson, Curtis		6-3 23			Stanford	Santa Ana, Calif.	FA-21	3/0
19	Samuel, Deebo		6-0 21			South Carolina	Inman, S.C.	D2-19	13/12
83	Snead IV, Willie	WR		5 10/17/92		Ball State	Muskegon, Mich.	FA-22	4/0
20	Thomas, Ambry	CB	6-0 19			Michigan	Detroit, Mich.	D3b-21	15/0
7	Ward, Charvarius	CB	6-1 19			Middle Tennessee State		UFA(KC)-22	17/17
54	Warner, Fred	LB	6-3 23			Brigham Young	San Marcos, Calif.	D3a-18	17/17
71	Williams, Trent	T	6-5 32			Oklahoma	Longview, Texas	T(Was)-20	14/14
18	Wishnowsky, Mitch	P	6-2 22			Utah	Perth, Australia	D4-19	17/0
89	Woerner, Charlie	TE	6-5 24			Georgia	Tiger, Ga.	D6-20	17/2
26	Womack III, Samuel	CB		9 7/7/1999		Toledo	Detroit, Mich.	D5-22	16/1
63	Zakelj, Nick	OL	6-6 31	6 6/22/1999	2	Fordham	Broadview Heights, Ohio	D6A-22	5/0







- \* Allen played one game with Cincinnati; Barrett last active with San Francisco in '20; Bryant played nine games with Detroit; Darnold played six games with Carolina; Davidson missed '22 season because of injury; Davis missed '22 season because of injury; Feliciano played 15 games with the New York Giants; Ferrell played 16 games with Las Vegas; Fumagalli last active with Denver in '20; Gonzalez missed '22 season because of injury; Hargrave played 17 games with Philadelphia; Hartsfield played 15 games with Carolina; Ismael last active with Washington in '21; McCaffrey played 11 games with San Francisco and six with Carolina; Newsome last active with Chicago in '21; Oliver played 12 games with Allanta; Parker played three games with Detroit; Pryor played 16 games with Indianapolis.
- t- 49ers traded for Gonzalez (CAR).

Players lost through unrestricted free agency (12): LB Azeez Al-Shaair (TEN, 12 games in '22); OL Daniel Brunskill (TEN, 14); DL Samson Ebukam (IND, 15); OB Jimmy Garoppolo (LV, 11); DL Maurice Hurst (CLE, 0); T Mike McGlinchey (DEN, 17); DB Tarvarius Moore (GB, 13); CB Emmanuel Moseley (DET, 5); DL Charles Omenihu (KC, 17); DL Hassan Ridgeway (HOU, 12); DB Jimmie Ward (HOU, 12); DL Jordan Willis (LV, nine).

Also played with 49ers in '22—RB Tevin Coleman (five games); DL Michael Dwumfour (two); K Robbie Gould (17); OL Blake Hance (seven); CB Janoris Jenkins (two); CB Dontae Johnson (two); OB Josh Johnson (two); TE Tyler Kroft (11); RB Marlon Mack (two); DL Akeem Spence (seven); DL Kemoko Turay (three); WR Malik Turner (three); RB Jeff Wilson (eight).

#### FIRST-VEAR ROSTER

FIRST-YEAR RO	SIER						
Name	Pos.	Ht.	Wt.	Birthdate	College	Hometown	How Acq.
Awatt, Ronald	RB	5-11	205	10/30/1997	Texas-El Paso	Wolfforth, Texas	FA
Beal Jr., Robert	DL	6-4	250	8/18/1999	Georgia	Duluth, Ga.	D5b
Bell, Ronnie	WR	6-0	190	1/28/2000	Michigan	Kansas City, Mo.	D7b
Brown, Ji'Ayir	S	5-11	202	1/25/2000	Penn State	Trenton, N.J.	D3a
Colletto, Jack	FB	6-3	237	11/19/1998	Oregon State	Camas, Wash.	FA
Fisher, Joey	OL	6-4	296	11/11/1997	Shepherd	Clear Spring, Md.	FA
Graham, Jalen	LB	6-3	220	1/11/2000	Purdue	Detroit, Mich.	D7c
Gutierrez, Alfredo (1)	OL	6-9	332	12/29/1995	Mexico	Tijuana, Mexico	FA-21
Hawkins, Tayler (1)	S	6-1	205	12/27/1997	San Diego State	Palm Springs, Calif.	FA-22
Jamison, D'Shawn	CB	5-9	185	6/4/1999	Texas	Houston, Texas	FA
Knight, Qwuantrezz (1)	CB	6-0	199	10/10/1997	UCLA	Havana, Fla.	FA-22
Laborn, Khalan	RB	5-10	204	6/1/1999	Marshall	Virginia Beach, Va.	FA
Latu, Cameron	TE	6-5	244	2/24/2000	Alabama	Holladay, Utah	D3c
Luciano, Corey	OL	6-4	307	8/14/1998	Washington	Danville, Calif.	FA
Luter Jr., Darrell	CB	6-0	190	4/24/2000	South Alabama	Hattiesburg, Miss.	D5a
Manning, Ilm	OL	6-2	294	7/23/1999	Hawaii	Glendale, Ariz.	FA
Martin, Tay (1)	WR	6-3	185	12/14/1997	Oklahoma State	Houma, La.	FA-22
McCrary-Ball, Marcelino	(1) LB	6-0	214	3/23/1999	Indiana	Roswell, Ga.	FA-22
Moody, Jake	K	6-1	210	11/23/1999	Michigan	Northville, Mich.	D3b
Poe, Jason (1)	OL	6-1	300	7/27/1998	Mercer	Fitzgerald, Ga.	FA-22
Sori-Marin, Mariano	LB	6-2	236	12/15/1999	Minnesota	New Lenox, III.	FA
Swilling, Tre (1)	CB	6-1	196	3/26/1999	Georgia Tech	New Orleans, La.	FA
Waege, Spencer	DL	6-5	295	5/6/1999	North Dakota State	Watertown, S.D.	FA
Watson, Leroy (1)	OL	6-5	311	6/10/1998	Texas-San Antonio	Snellville, Ga.	FA-22
Willis, Brayden	TE	6-4	240	11/11/1999	Oklahoma	Arlington, Texas	D7a
Winstead, Isaiah	WR	6-4	213	8/9/1999	East Carolina	Highland Springs, Va.	FA
Winters, Dee	LB	5-11	227	10/17/2000	TCU	Burton, Texas	D6
Wyatt, Shae	WR	6-0	188	9/27/1998	Tulane	Omaha, Neb.	FA
Young, Avery	S	6-0	198	9/12/1999	Rutgers	Coatesville, Pa.	FA

The term <u>NFL Rookle</u> is defined as a player who is in his first season of professional football and has not been on the roster of another professional football leam for any regular-season or postseason games. A <u>Rookle</u> is designated by an 'R\*' on NFL rosters. Players who have been active in another professional football league or players who have NFL experience, including either preseason training camp or being on an Active List, or on Reserve/Injured or Reserve/Physically Unable to Perform for fewer than six regular-season games, are termed <u>NFL First-Year Players</u>. An <u>NFL First-Year Player</u> is designated by a "1" on NFL rosters. Thereafter, a player is credited with an additional year of experience for each season in which he accumulates six games on the Active List or Inactive List, or on Reserve/Injured or Reserve/Physically Unable to Perform.

Log on to www.49ers.com for an up-to-date roster.







#### **National Football Conference** West Division

Virginia Mason Athletic Center 12 Seahawks Way Renton, WA 98056 Telephone: (425) 203-8000

Team Colors: College Navy, Wolf Grey, Action Green

#### **2023 SCHEDULE**

PRESEASON

Aug 10	Minnesota	7:00 DM				
Aug. 19						
Aug. 26	at Green Bay	10:00 AM				
REGUL/	AR SEASON					
Sept. 10	L.A. Rams	1:25 PM				
Sept. 17	at Detroit	10:00 AM				
Sept. 24	Carolina	1:05 PM				
Oct. 2	at N.Y. Giants (Mon).					
	BYF					
Oct. 15	at Cincinnati	10:00 AM				
Oct. 22	Arizona	1:05 PM				
Oct. 29	Cleveland					
Nov. 5	at Baltimore					
Nov. 12	Washington					
Nov. 19	at L.A. Rams					
Nov. 23	San Francisco (Thanksg	ivina)5:20 PM				
Nov. 30	at Dallas (Thu)					
Dec. 10	at San Francisco					
Dec. 17	Philadelphia					
Dec. 24	at Tennessee					
Dec. 31	Pittsburgh	1:05 PM				
TBD	at Arizona					
*All times PT; During the Flex Scheduling						
	ows, the games initially					
	ınday Night Football, N					
	Football, and Thursda					
	all are tentatively sche					
1						

Stadium: Lumen Field Seattle, WA 98134 Opened: 2002 Capacity: 68,740 Playing Surface: FieldTurf

subject to change.

Training Camp:

Virginia Mason Athletic Center Renton, WA 98056

#### CLUB OFFICIALS

Owner: Paul G. Allen Trust Chair, Seahawks; Trustee of Paul G. Allen Trust: Jody Allen

Vice Chair, Seahawks: Bert Kolde President, Seahawks and First & Goal Inc.:

Chuck Arnold Executive VP of Football Operations/ Head Coach: Pete Carroll Executive Vice President/

General Manager: John Schneider
Assistant General Manager: Nolan Teasley
Chief Strategy Officer: Jeff Dunn
Chief Legal Officer: Ed Goines Chief Human Resources Officer:

Cindy Kelley Chief Communications Officer:

Dave Pearson Chief Financial Officer: Karen Spencer Chief Revenue Officer: Amy Sprangers Chief Operating Officer: David Young Vice President/Human Resources:

Sarita Carter Vice President/General Counsel: Alen Cisija

Vice President/Business Strategy & Analytics: Jeff Dunn

Vice President/Outreach & External Affairs: Mike Flood

Vice President/Finance: Peter Fonfara Vice President/Operations & General Manager of Lumen Field: Zach Hensley Vice President/Player Engagement:

Maurice Kelly Vice President/Tickets & Premium:

Chris Lawrence Vice President/Digital & Emerging Media:

Kenton Olson Vice President/Marketing & Brand:

Jeff Richards
Vice President/Technology: Chip Suttles
Vice President/Football Administration: Matt Thomas

Vice President/Diversity, Equity & Inclusion: Karen Wilkins-Mickey Vice President/Corporate Partnerships:

Lisa Young Vice President/Player Personnel: Trent Kirchner

Senior Director of Player Personnel:

Matt Berry Director of College Scouting: Aaron Hineline

Director of Pro Personnel: Willie Schneider Football Consultant: Steve Hutchinson Personnel Executive: Jason Barnes Vice President/Coaching Operations:

Matt Capurro Vice President/Health &

Player Performance: Sam Ramsden Head Athletic Trainer: David Stricklin Senior Director of Video Operations:

Rob Porteus Director of Media Service Operations: Julie Barber

Director of Communications: Jeff Garza Director of Business Communications: Kaitlin Goodall

Director of Equipment: Erik Kennedy
Director of Security: Dave Love
Director of I.T./Information Security Officer:

Sterling Monroe Director of Broadcasting: Brian O'Connell

John Wright Director of Team Travel: Jeremy Young

Director of Fields & Conversion:

#### COACHING HISTORY

(400-377-1)

Records include postseason games .....35-59-0 Jack Patera\*.... 1976-82 1982 Mike McCormack ...... ....4-3-0 1983-91 Chuck Knox.....83-67-0 1992-94 Tom Flores .....14-34-0 1995-98 Dennis Erickson...... .....31-33-0 1999-2008 Mike Holmgren.....90-80-0 2009 Jim Mora .....5-11-0 2010-Pete Carroll ...... ....138-90-1

## \*Released after two games in 1982 PAID ATTENDANCE, 2022

Home 601.473 Away 533,777 Total 1,135,250 Single-game home record, 68,681 (12/16/00) Single-season home record,

#### 2022 DRAFT CHOICES

601,473 (2022)

2	JZ3 DRAFI CF	101	CES
Rd	Name	Pos	College
1	Devon Witherspoon	CB	Illinois
1	Jaxon Smith-Njigba	WR	Ohio State
2	Derick Hall	LB	Auburn
2	Zach Charbonnet	RB	UCLA
4	Anthony Bradford	G	LSU
4	Cameron Young	NT	Mississippi State
5	Mike Morris	DE	Michigan
5	Olusegun Oluwatimi	С	Michigan
6	Jerrick Reed II	S	New Mexico
7	Kenny McIntosh	RB	Georgia





#### **2022 TEAM RECORD**

REGULAR SEASON (9-8)						
Date	Opponent	Result				
Sept. 12	DENVER	W 17-16				
Sept. 18	at San Francisco	L 7-27				
Sept. 25	ATLANTA	L 23-27				
Oct. 2	at Detroit	W 48-45				
Oct. 9	at New Orleans	L 32-39				
Oct. 16	ARIZONA	W 19-9				
Oct. 23	at L.A. Chargers	W 37-23				
Oct. 30	N.Y. GIANTS	W 27-13				
Nov. 6	at Arizona	W 31-21				
Nov. 13	at Tampa Bay	L 16-21				
Nov. 27	LAS VEGAS (OT)	L 34-40				
Dec. 4	at L.A. Rams	W 27-23				
Dec. 11	CAROLINA	L 24-30				
Dec. 15	SAN FRANCISCO	L 13-21				
Dec. 24	at Kansas City	L 10-24				
Jan. 1	N.Y. JETS	W 23-6				
Jan. 8	L.A. RAMS (OT)	W 19-16				

PU313EA3UN (0-1)						
Date	Opponent	Resul				
Jan. 14	at San Francisco	L 23-4				

## SCORE BY PERIODS

Team	97	113	69	125	3 —	407
Opponents	85	149	61	100	6 —	401

#### 2022 TEAM STATISTICS

LOLL ILAMOTA	Team	Орр.
Total First Downs	346	347
Rushing	106	130
Passing	206	188
Penalty	34	29
3rd Down: Made/Att	76/201	96/227
3rd Down Pct.	37.8	42.3
4th Down: Made/Att	12/21	11/28
4th Down Pct.	57.1	39.3
Possession Avg.	28:43	31:17
Total Net Yards	5976	6149
Avg. Per Game	351.5	361.7
Total Plays	1044	1117
Avg. Per Play	5.7	5.5
Net Yards Rushing	2042	2554
Avg. Per Game	120.1	150.2
Total Rushes	425	525
Net Yards Passing	3934	3595
Avg. Per Game	231.4	211.5
Sacked/Yards Lost	46/348	45/296
Gross Yards	4282	3891
Att./Completions	573/399	547/343
Completion Pct.	69.6	62.7
Had Intercepted	12	14
Punts/Average	66/48.5	62/47.2
Net Punting Avg.	66/44.4	62/42.9
Penalties/Yards	106/854	98/818
Fumbles/Ball Lost	19/11	24/11
Touchdowns	44	46
Rushing	12	21
Passing	30	23
Returns	2	2

#### 2022 INDIVIDUAL STATISTICS

PASSING	Att	Cmp	Yds	Cmp%	Yds/Att	TD	TD%	Int	Int%	LG	Sk/Lost	Rtng
G.Smith	572	399	4282	69.8	7.49	30	5.2	11	1.9	54	46/348	100.9
Dallas	1	0	0	0.0	0.00	0	0.0	1	100.0		0/0	0.0
Team	573	399	4282	69.6	7.47	30	5.2	12	2.1	54	46/348	100.0
Opponents	547	343	3891	62.7	7.11	23	4.2	14	2.6	81	45/296	87.3

Орронони	_	0			007			
	TD	TD	TD	TD				
SCORING	Tot	Rul	Rec	Rt	PAT	FG	Saf	Pts
Myers	0	0	0	0	41/42	34/37	0	143
Lockett	9	0	9	0			0	54
Walker	9	9	0	0			0	54
Metcalf	6	0	6	0			0	36
Fant	4	0	4	0			0	24
Goodwin	4	0	4	0			0	24
Dissly	3	0	3	0			0	18
Parkinson	2	0	2	0			0	12
Penny	2	2	0	0			0	12
Homer	1	0	1	0			0	6
M.Jackson	1	0	0	1			0	6
Mabry	1	0	1	0			0	6
G.Smith	1	1	0	0			0	6
Woolen	1	0	0	1			0	6
Team	44	12	30	2	41/42	34/37	0	407
Opponents	46	21	23	2	39/42	26/32	1	401
2-Pt Conv	Tear	n 0	20	nna	nents	3-3		

Opponents	40 21 2	J Z J7/	+2 20/3	12 1	40
2-Pt Conv:	Team 0-2	Opponen	ts 3-3		
27100		Орронон	10 0 0.		
DITISHING	No	νdς	Δνα	LG	TI

Walker	228	1050	4.6	74t	9
G.Smith	68	366	5.4	25	1
Penny	57	346	6.1	41t	2
Dallas	35	186	5.3	27	0
Homer	19	74	3.9	16	0
T.Jones	8	16	2.0	7	0
Eskridge	2	10	5.0	6	0
Goodwin	2	5	2.5	7	0
Igwebuike	3	4	1.3	4	0
Bellore	1	3	3.0	3	0
Dickson	2	-18	-9.0	-8	0
Team	425	2042	4.8	74t	12
Opponents	525	2554	4.9	86t	21
RECEIVING	No.	Yds	Avg	LG	TD
Metcalf	90	1048	11.6	54	6
Metcalf	90	1048	11.6	54	6 9 4
Metcalf Lockett	90 84	1048 1033	11.6 12.3	54 40t	6
Metcalf Lockett Fant	90 84 50	1048 1033 486	11.6 12.3 9.7	54 40t 51	6 9 4
Metcalf Lockett Fant Dissly	90 84 50 34	1048 1033 486 349	11.6 12.3 9.7 10.3	54 40t 51 38t	6 9 4 3 4
Metcalf Lockett Fant Dissly Goodwin	90 84 50 34 27	1048 1033 486 349 387	11.6 12.3 9.7 10.3 14.3	54 40t 51 38t 38	6 9 4 3 4 0 2
Metcalf Lockett Fant Dissly Goodwin Walker	90 84 50 34 27 27	1048 1033 486 349 387 165	11.6 12.3 9.7 10.3 14.3 6.1	54 40t 51 38t 38 33	6 9 4 3 4

Treadwell	6	42	7.0	17	
Penny	4	16	4.0	6	
Hart	3	20	6.7	15	
T.Jones	3	18	6.0	9	
Young	2	24	12.0	12	
C.Johnson	2	21	10.5	11	
Mabry	1	7	7.0	7t	
Igwebuike	1	3	3.0	3	
Team	399	4282	10.7	54	,

Opponents 343 3891 11.3 81 23

16 157 9.8 27

7 58 8.3 16

0

0

0

Homer Eskridge

INTERCEPTIONS	No.	Yds	Avg	LG	TD
Woolen	6	47	7.8	40t	1
Diggs	4	70	17.5	27	0
Barton	2	11	5.5	10	0
M.Jackson	1	22	22.0	22	0
Neal	1	13	13.0	13	0
Team	14	163	11.6	40t	1
Opponents	12	184	15.3	31	1

PUNTING	No.	Yds	Avg	Net	TΒ	In20	LG	В
Dickson	66	3199	48.5	44.4	3	22	68	0
Team	66	3199	48.5	44.4	3	22	68	0
Opponents	62	2926	47.2	42.9	8	23	73	0

PUNT						
RETURNS	Ret	FC	Yds	Avg	LG	TD
Dallas	14	11	102	7.3	20	0
Crawford	1	0	0	0.0	0	0
Lockett	1	8	7	7.0	7	0
Team	16	19	109	6.8	20	0
Opponents	35	12	207	5.9	21	0

KICKOFF					
RETURNS	No.	Yds	Avg	LG	TD
Dallas	12	270	22.5	30	0
Igwebuike	11	308	28.0	50	0
Eskridge	7	150	21.4	29	0
Team	30	728	24.3	50	0
Opponents	38	794	20.9	39	0

FIELD					
GOALS	1-19	20-29	30-39	40-49	50+
Myers	0/0	9/9	15/16	4/6	6/6
Team	0/0	9/9	15/16	4/6	6/6
Opponents	0/0	5/6	8/8	10/11	3/7

SACKS Nwosu Taylor Jefferson Irvin Ford Mafe Barton Bryant Harris Woods Pagelos	9.5 5.5 3.5 3.0 3.0 2.0 2.0 2.0
	2.0
Neal	1.0
Team	.45.0





#### 2023 COACHING STAFF

# Pete Carroll, Executive VP of Football Operations/Head Coach

Pro Career: Named as Seattle's eighth head coach on Jan. 11, 2010. Led Seattle to its first Super Bowl title in franchise history in 2013 after posting a 13-3 record and a 43-8 victory over Denver in Super Bowl XLIVIII, followed by a consecutive appearance in Super Bowl XLIX vs. New England. Pro coaching background: Buffalo Bills (defensive backs 1985-89), NY. Jets (defensive coordinator 1990-93, head coach 1994), San Francisco 49ers (defensive coordinator 1995-96). From 1997-99, he was the New England Patriots head coach, posting a 27-21 record and two playoff appearances. Career record: 172-123-1.

Background: A two-time All-Pacific Coast Conference safety at Pacific (1971-72), where he earned his degree in business administration (1973) and a secondary teaching credential as well as a master's degree in physical education (1976). No pro playing experience. College coach: Pacific 1974-76 and 1983, Arkansas 1977, Iowa State 1978, Ohio State 1979, North Carolina State 1980-82 and Southern California, where he served as head coach from 2001-09 and posted a 97-19 record, won seven consecutive Pac-10 titles (2002-08) and two national championships.

Personal: Born Sept. 15, 1951, in San Francisco, Calif. He and his wife, Glena, have three children and seven grandchildren.

#### ASSISTANT COACHES

Roy Anderson, secondary, born Oct. 5, 1979; Tallahassee, Fla. Quarterback Howard 1997-2001. No pro playing experience. College coach: LSU 2019. Pro coach: Baltimore Ravens 2009-11, Indianapolis Colts 2012-15, San Francisco 49ers 2016, Chicago Bears 2017-18, Minnesota Vikings 2020-22. Joined Seahawks in 2023.

Nate Carroll, senior offensive assistant; born March 24, 1987; Edina, Minn. Attended Southern California. No college or pro playing experience. No college coaching experience. Pro coach: Joined Seahawks in 2010.

Andy Dickerson, offensive line: born Jan. 29, 1982; Wilmington, Del. Offensive lineman Tufts 1999-2002. No pro playing experience. College coach: Tufts 2003. Pro coach: New York Jets 2006-08 and 2011, Cleveland Browns 2009-10. St. Louis/Los Angeles Rams 2012-20. Joined Seahawks in 2021.

Thomas Garcia, strength and conditioning assistant; born Nov. 12, 1978; Farmington, N.M. Attended Texas Tech. No college or pro playing experience. No college coaching experience. Pro coach: Joined Seahawks in 2019.

John Glenn, linebackers: born July 20, 1981; Scranton, Pa. Linebacker East Stroudsburg 2002-05. No pro playing experience. College coach: Washington 2010-11. Pro coach: Joined Seahawks in 2012. Clint Hurtt, defensive coordinator; Nov. 7, 1978; Rochester, N.Y. Defensive lineman Miami (Fla.) 1997-2000. No pro playing experience. College coach: Miami (Fla.) 2001-04 and 2006-09, Florida International 2005, Louisville 2010-13. Pro coach: Chicago Bears 2014-16. Joined Seahawks in 2017.

Larry Izzo, special teams coordinator; born Sept. 26, 1974; Fort Belvoir, Va. Linebacker Rice 1992-95. Pro linebacker Miami Dolphins 1996-2000, New England Patriots 2001-08, New York Jets 2009. No college coaching experience. Pro coach: New York Giants 2011-15, Houston Texans 2016-17. Joined Seahawks in 2018.

Donovan Jackson, offensive assistant; born in Winston-Salem, N.C. Offensive/defensive lineman Norfolk State 2003-07. No pro playing experience. College coach: Norfolk State 2014, Savannah State 2015, LSU 2018. Pro coach: Joined Seahawks in 2023.

BT Jordan, pass rush specialist; born in New Orleans, La. Offensive lineman Ouachita Baptist 2006, Missouri SAT 2007-09. No pro playing experience. College coach: Missouri S&T 2012, McKendree 2013, Austin Peay 2013-15, Michigan State 2022. Pro coach: Joined Seahawks in 2023.

Kerry Joseph, assistant quarterbacks; born Oct. 4, 1973; New Iberia, La. Quarterback McNeese State 1992-95. Pro safety Seattle Seahawks 1998-2001. College coach: McNeese State 2016-18, Southeast Louisiana State 2019. Pro coach: Joined Seahawks in 2020.

Keli'i Kekuewa, assistant offensive line; born Dec. 2, 1992; Keeau, Hawaii. Center Arizona Western JC 2010-11 and Bowling Green 2012-13. No pro playing experience. College coach: Wake Forest 2015-16, Minnesota 2017, Henderson State 2018, Notre Dame 2019. Pro coach: Joined Seahawks in 2020.

Sanjay Lal, offensive passing game coordinator/wide receivers; born July 23, 1969; London, England. Wide receiver Washington 1990-92. Pro wide receiver Oakland Raiders 1995, St. Louis Rams 1998, Scottish Claymores (NFLE) 1999. College coach: Los Medanos College 2003, St. Mary's College 2004, California 2004-06. Pro coach: Oakland Raiders 2007-11, N.Y. Jets 2012-14, Buffalo Bills 2015-16, Indianapolis Colts 2017, Dallas Cowboys 2018-19, Seattle Seahawks 2020, Jacksonville Jaguars 2021. Rejoined Seahawks in 2022.

Damione Lewis, assistant defensive line/defensive tackles; born March 1, 1978; Sulphur Springs, Texas. Defensive tackle Miami (Fla.) 1997-2000. Pro defensive tackle St. Louis Rams 2001-05, Carolina Panthers 2006-09, Houston Texans 2010. Pro coach: Joined Seahawks in 2020.

Ivan Lewis, head strength and conditioning: born Sept. 14, 1978; Idaho Falls, Idaho. Attended Idaho. No college or pro playing experience. College coach: San Diego 2002-03, Southern California 2006-08 and 2014-18, Washington 2009-13. Pro coach: San Diego Chargers 2004-05. Jolned Seahawks in 2019.

Pat McPherson, tight ends; born April 15, 1969; Santa Clara, Calif. Linebacker Santa Clara 1991-92. No pro playing experience. No college coaching experience. Pro coach: San Francisco 49ers 1996, Denver Broncos 1998-2008. Joined Seahawks in 2010.

Chad Morton, run game coordinator/running backs; born April 4, 1977; Torrance, Calif. Running back Southern California 1995-99. Pro running back New Orleans Saints 2000, New York Jets 2001-02, Washington Redskins 2003-04, New York Giants 2005-06. No college coaching experience. Pro coach: Green Bay Packers 2009-13. Joined Seahawks in 2014.

Greg Olson, quarterbacks; born March 1, 1963; Richland, Wash. Quarterback Spokane Falls JC 1981-82, Central Washington 1983-84. No pro playing experience. College coach: Washington State 1987-89, Central Washington 1990-93, Idaho 1994-96, Purdue 1997-2000 and 2002. Pro coach: San Francisco 49ers 2001, Chicago Bears 2003, Detroit Lions 2004-05, St. Louis Rams 2006-07, Tampa Bay Buccaneers 2008-09 and 2009-11, Jacksonville Jaguars 2012 and 2015-16, Oakland/Las Vegas Raiders 2013-14 and 2018-21, Los Angeles Rams 2017 and 2022. Joined Seahawks in 2023.

Mark Philipp, strength and conditioning assistant; born Nov. 12, 1982; San Bernardino, Calif. Defensive tackle Southern Illinois 2002-05. No pro playing experience. College coach: Oregon State 2009-13, Southern California 2014 and 2018, Nebraska 2015-17. Pro coach: Joined Seahawks in 2019

Robbie Picazo, offensive assistant; born May 24, 1991; Rancho Santa Margarita, Calif. Quarterback Stanford 2009-12. No pro playing experience. College coach: Stanford 2013-17, Rice 2018-21. Pro coach: Houston Texans 2022. Joined Seahawks in 2023.

Karl Scott, defensive passing game coordinator/senior assistant; born May 2, 1985; Houston, Texas. Defensive back McMurry 2003-06. No pro playing experience. College coach: Delta State 2007, Tusculum 2008-11, Southeastern Louisiana 2012-14, Louisiana Tech 2015, Texas Tech 2016-17, Alabama 2018-20. Pro coach: Minnesota Vikings 2021. Joined Seahawks in 2022.

DeShawn Shead, assistant defensive backs/cornerbacks; born June 28, 1989; Palmdale, Calif. Defensive back Portland State 2008-11. Pro





defensive back Seattle Seahawks 2012-17, Detroit Lions 2018, New Orleans Saints 2019. No college coaching experience. Pro coach: Joined Seahawks in 2021.

Carl Smith, associate head coach; born April 26, 1948; Wasco, Calif. Quarterback Bakersfield College 1966-67, defensive back Cal Poly SLO 1969-70. No pro playing experience. College coach: Cal Poly SLO 1971, Colorado 1972-73, Louisiana-Lafayette 1974-78, Lamar 1979-81, North Carolina State 1982, Southern California 2004. Pro coach: Philadelphia Stars (USFL) 1983-85, New Orleans Saints 1986-96, New England Patriots 1997-99, Cleveland Browns 2001-03 and 2009-10, Seattle Seahawks 2011-18, Houston Texans 2019-20. Rejoined Seahawks in 2021.

Tracy Smith, assistant special teams; born Feb. 23, 1982; Beaumont, Texas. Attended LSU. No college or pro playing experience. College coach: Utah State 2006-08. Pro coach: Cleveland Browns 2009-10, Seattle Seahawks 2011, San Francisco 49ers 2012-14, Oakland Raiders 2015-17,

Houston Texans 2018-20. Rejoined Seahawks in 2021

Grant Steen, strength and conditioning assistant; born Oct. 22, 1980; Emmetsburg, Iowa. Linebacker Iowa 2000-03. No pro playing experience. College coach: Hawaii-Manoa 2010-13, Washington 2013, Southern California 2014-15, Stanford 2016, Minnesota 2017. Pro coach: Joined Seahawks in 2019.

Neiko Thorpe, defensive assistant; born Feb. 11, 1990; Tucker, Ga. Cornerback Auburn 2008-11. Pro cornerback Kansas City Chiefs 2012, Oakland Raiders 2014-15, Seattle Seahawks 2016-20. No college coaching experience. Pro coach: Joined Seahawks in 2022.

Will Tukuafu, defensive assistant/defensive line; born Jan. 3, 1984; Salt Lake City, Utah. Defensive end Oregon 2007-10. Pro fullback San Francisco 49ers 2011-13, Seattle Seahawks 2014-16. No college coaching experience. Pro coach: Joined Seahawks in 2021.

Danny van Dijk, strength and conditioning assistant; born Nov. 20, 1987; Sydney, Australia. Atlended Australian College of Physical Education. No college or pro playing experience. Pro coach: Joined Seahawks in 2019.

Shane Waldron, offensive coordinator; born Aug. 17, 1979; Portland, Ore. Tight end Tufts 1999-2002. No pro playing experience. College coach: Notre Dame 2005-07, Massachusetts 2012-15. Pro coach: New England Patriots 2002-04 and 2008-09, Hartford Colonials (UFL) 2010, Washington Redskins 2016, Los Angeles Rams 2017-20. Joined Seahawks in 2021.

Jamie Yanchar, assistant strength and conditioning, born Dec. 29, 1963: Cleveland, Ohio. Attended Louisville. No college or pro playing experience. College coach: Southern California 1990-2009, Pro coach: Joined Seahawks in 2010.

#### RECORD HOLDERS

INDIVIDUAL RECORD	S—CAREER	INDIVIDUAL RECORDS—SINGLE GAME				
Rushing (Yds.)	Shaun Alexander, 2000-07 9,429	Rushing (Yds.)	Shaun Alexander, 11-11-01			
Passing (Yds.)	Russell Wilson, 2012-21	Passing (Yds.)	Russell Wilson, 10-29-17			
Passing (TDs)	Russell Wilson, 2012-21292	Passing (TDs)	Dave Krieg, 12-2-84, 9-15-85, 11-28-88 .5			
Receiving (No.)	Steve Largent, 1976-89		Warren Moon, 10-26-97 5			
Receiving (Yds.)	Steve Largent, 1976-8913,089		Matt Hasselbeck, 11-23-03, 9-24-06 5			
Interceptions	Dave Brown, 1976-86 50		Russell Wilson, 11-29-15, 12-13-15,			
Punting (Avg.)	Michael Dickson, 2018-22		11-3-19, 9-20-20, 9-27-20 5			
Punt Return (Avg.)	Charlie Rogers, 1999-2001	Receiving (No.)	Steve Largent, 10-18-87			
Kickoff Return (Avg.)	Leon Washington, 2010-12		Tyler Lockett, 10-25-20			
Field Goals	Steven Hauschka, 2011-16	Receiving (Yds.)	Steve Largent, 10-18-87261			
Touchdowns (Tot.)	Shaun Alexander, 2000-07	Interceptions	Kenny Easley, 9-3-84			
Points	Norm Johnson, 1982-90		Eugene Robinson, 12-6-92			
*Sacks	Jacob Green, 1980-9197.5		Darryl Williams, 9-21-97			
INDIVIDUAL DECORE	AC CINICI E CEACON		Lofa Tatupu, 12-2-07			
INDIVIDUAL RECORD		Field Cools	Marcus Trufant, 12-9-07			
Rushing (Yds.)	Shaun Alexander, 2005	Field Goals	Norm Johnson, 9-20-87, 12-18-88 5			
Passing (Yds.) Passing (TDs)	Geno Smith, 2022		Olindo Mare, 10-24-10, 11-14-10 5 Todd Peterson, 9-26-99 5			
Receiving (No.)	Russell Wilson, 2020		Steven Hauschka, 11-13-11			
Receiving (Yds.)	Tyler Lockett, 2020	Touchdowns (Tot.)	Shaun Alexander, 9-29-02			
Interceptions	John Harris, 1981	Points	Shaun Alexander, 9-29-02			
interceptions	Kenny Easley, 1984	*Sacks	Many times			
Punting (Avg.)	Michael Dickson, 2020	Jacks	(last time by Chris Clemons, 9-24-12) 4.0			
Punt Return (Avg.)	Charlie Rogers, 1999		(last line by offins ofernoris, 721 12)			
Kickoff Return (Avg.)	Leon Washington, 2012		*Sacks became an official statistic in 1982			
Field Goals	Todd Peterson, 1999		Cache Decame an omeiar statistic in 1702			
	Jason Myers, 2022					
Touchdowns (Tot.)	Shaun Alexander, 2005					



Points

\*Sacks





#### 2023 VETERAN ROSTER

No.   Name	202	23 VETERAN	ROS	TER							
33 Adams, Jamal							NFL				
95   Adams, Myles   DT 6-2   290   3/9/1998   4   Rice   Affingtion, Texas   FA-20   10/0   3/2   Blount, Joey   FS 6-1   201   11/16/1998   2   Virginia   Affination, Texas   FA-20   10/0   3/2   Blount, Joey   FS 6-1   201   11/16/1998   2   Virginia   Affination, Texas   FA-20   11/0   3/2   Blount, Joey   FS 6-1   201   11/16/1998   2   Virginia   Affination, Texas   D1-20   16/16   3/2   Brown, Tre									Hometown		
A Bellore, Nick   FB/LB   6-1   220   5/12/1999   3   Central Michigan   St. Paul, Minn.   FA-19   1-6/0   35   Blount, Joey   FS   6-1   201   11/16/1998   2   Virginia   Allanta, Ga.   FA-22   11/0   6-8   Brown, Evan   C   6-3   320   9/16/1997   3   Oktobren Michigan   Houston, Texas   UFA/(Del)-23   4/1/2   22   Brown, Tre   CB   5-10   185   9/24/1997   3   Oktobren Michigan   Dentrol, Cleveland, Ohio   D4-21   6/0   6/0   8   Bryant, Coby   CB   6-1   193   3/29/1999   2   Cincinnati   Cleveland, Ohio   D4-22   17/6   6/7   Corsa, Charles   T   6-5   311   11/25/2000   2   Mississippi State   Laurel, Miss.   D1-22   17/17   4/0   Curban, Jake   T   6-5   316   11/29/1998   3   California   Laurel, Miss.   D1-22   17/17   Allar, Dalas, Declay   RB   5-10   214   9/16/1998   4   Miami (Fla.)   Brunswick, Ga.   D4-20   15/0   D1-22   17/17   D1-22   D1											
September   FS   6-1   201   11/16/1998   2   Virginia   Allanta, Ga   FA-22   11/0   6-5   Brooks, Jordyn   LB   60   240   10/21/1997   4   Taxes Tech   Houston, Toxas   0.1-20   16/16   6-8   Brown, Teva   C   6-3   320   9/16/1996   6   Southern Methodist   Southlake, Texas   UFA(Del)-23   14/12*   22   Brown, Teva   C   6-3   320   9/16/1996   6   Southern Methodist   Southlake, Texas   UFA(Del)-23   14/12*   11/16*   14/12*		. ,							J .		
56 Brooks, Jordyn											
63 Brown, Evan								3			
22 Brown, Tre											
8 Byant, Coby										٠, ,	
11   Bush, Devin											
Forman											
24   Dickson, Michael   P   6-2   208   1/41/1996   6   Texas   Sydney, Australia   D5c-18   17/0											
31   Dallas, Dec.lay   R8   5-10   214   9/16/1998   4   Miami (Fla.)   Brunswick, Ga.   D4b-20   15/0											
Dickson, Michael   P   6-2   208   1/4/19/96   6   Texas   Sydney, Australia   D5c-18   17/0											
Boliggs, Quandre		Dallas, DeeJay				9/16/1998		Miami (Fla.)	Brunswick, Ga.	D4b-20	15/0
B8											
24 Dunn, Isalah   CB 6-0 193 1/31/1999   3 Oregon State   Antioch, Calif.   W(NYJ)-22 5/0		Diggs, Quandre				1/22/1993	9	Texas	Houston, Texas	T(Det)-19	17/17
Felwards Jr., Mario   DE   6-3   280   1/25/1994   9   Denton, Texas   Florida State   FA-23   13/7*		Dissly, Will				7/8/1996		Washington	Bozeman, Mont.	D4-18	15/15
Eskridge, Dee		Dunn, Isaiah	CB	6-0	193	1/31/1999		Oregon State	Antioch, Calif.	W(NYJ)-22	5/0
64         Faollu, Austin         NT         6-3         287         1/9/1999         2         Oregon         Santa Ana, Calif.         FA-23         0/0°           87         Fant, Noah         TE         4         249         1/120/19797         5         lowa         Omaha, Neb.         T(Den)-22         17/16           64         Haynes, Phil         G         6-4         322         10/19/1995         5         Wake Forest         Raleigh, N.C.         D4b-19         15/3           64         Hewitt, Jarrod         DT         6-1         290         11/3/1997         3         Virginia Tech         Vonice, Fla.         FA-21         00/0           64         Hewitt, Jarrod         DT         6-1         290         11/3/1997         3         Virginia Tech         Vonice, Fla.         FA-21         00/0           64         Hewitt, Jacrod         C         6-2         29         2/22/1994         8         TCU         E1 Campo, Fexas         D6-16         00           30         Jackson, Michael         CB         6-1         210         1/10/1997         5         Minos Lot         Celevaland, Ohio         UFA/(PCP)-13         31/10           4         Lock, Drew		Edwards Jr., Mario				1/25/1994		Denton, Texas	Florida State		13/7*
87         Fant, Noah         TE         6-4         249 11/20/1997         5 Iowa         Omaha, Neb.         T(Den)-22         17/16           78         Forsythe, Stone         T         6-8         307 12/29/1997         5 Iowa         Omaha, Neb.         T(Den)-22         17/16           64         Hayes, Phil         G         6-4         322 10/19/1995         5 Wake Forest         Raleigh, N.C.         D4b-19         11/3           64         Hewitt, Jarrod         DT         6-1         290 11/3/1997         3 Virginia Tech         Venice, Fla.         FA-21         0/0           62         Hunt, Joey         C         6-2 299 2/22/1994         8 TCU         El Campo, Texas         D6-16         0/0           30         Jackson, Michael         CB         6-1         210 1/10/1997         5 Miami (Fla.)         Birmingham, Ala.         FA-21         3/0           55         Jones, DreMont         DE         6-3         281 1/5/1997         4 LSU         Celveland, Ohio         UFA(Den)-23         13/13*           68         Lewis, Damien         G         6-2         2287 13/21/1997         4 LSU         Canton, Miss.         D3-20         16/16           Lock, Drew         OB         6-4	1	Eskridge, Dee	WR	5-9	190	3/23/1997	3	Western Michigan	Bluffton, Ind.	D2-21	10/0
78         Forsylhe, Stone         T         6-8         307 12/29/1997         3         Florida         Winter Garden, Fla.         D6-21         17/1           60         Haynes, Phil         G         6-4         322 10/19/1995         5         Wake Forest         Raleigh, N.C.         D4b-19         15/3           64         Hewitt, Jarod         DT         6-1         290         11/3/1997         3         Virginia Tech         Venice, Fla.         FA-21         0/0           30         Jackson, Michael         CB         6-1         210         11/01/1997         5         Miami (Fla.)         Birmingham, Ala.         FA-21         17/17           88         Johnson, Cade         WR         5-10         184         4/10/1998         3         South Dakota State         Papillion, Neb.         FA-21         3/0           55         Jones, DreiMont         DE         6-3         281         15/1997         5         Ohio State         Cleveland, Ohio         UFA(Den)-23         13/13*           68         Lewis, Damien         G         6-2         227         13/21/1997         4         LSU         Canton, Miss.         D3-20         16/16           12 Lock, Drew         QB         6	64	Faoliu, Austin	NT	6-3	287	1/9/1999		Oregon	Santa Ana, Calif.	FA-23	0/0*
60         Haynes, Phill         G         6-4         322         10/19/1995         5         Wake Forest         Raleigh, N.C.         D4b-19         15/3           64         Hewitt, Jarrod         DT         6-1         290         11/3/1997         3         Virginia Tech         Venice, Fla.         FA-21         0/0           62         Hunt, Joey         C         6-2         299         2/22/1994         8         TCU         El Campo, Texas         D6-16         0/0           30         Jackson, Michael         CB         6-1         210         11/0/1997         5         Milami (Fla.)         Birmingham, Ala.         FA-21         17/17           85         Jones, Dre'Mont         DE         6-3         281         1/5/1997         5         Ohio State         Cleveland, Ohio         UFA(Den)-23         13/13*           68         Lewis, Damien         G         6-2         237         3/21/1997         4         LSU         Canton, Miss.         D3-20         16/16           2         Lock, Drew         QB         6-4         228         11/10/1996         5         Missouri         Columbia, Mo.         T(Den)-22         0/0           16         Lockett, Tyler	87	Fant, Noah	TE	6-4	249	11/20/1997		Iowa	Omaha, Neb.	T(Den)-22	17/16
64   Hewitt, Jarrod   DT   6-1   290   11/3/1997   3   Virginia Tech   Venice, Fla.   FA-21   0/0   62   Hunt, Joey   C   6-2   299   2/2/1994   8   TCU   El Campo, Texas   D6-16   0/0   0/0   30   Jackson, Michael   C8   6-1   210   11/0/1997   5   Miami (Fla.)   Birmingham, Ala.   FA-21   17/17   7   7   7   7   7   7   7   7   7	78	Forsythe, Stone	T	6-8	307	12/29/1997	3	Florida	Winter Garden, Fla.	D6-21	17/1
62         Hunt, Joey         C         6-2         299         2/22/1994         8         TCU         El Campo, Texas         D6-16         0/0           30         Jackson, Michael         CB         6-1         210         1/10/1997         5         Miami (Fla.)         Birmingham, Ala.         FA-21         17/17           88         Johnson, Cade         WR         5-10         184         4/10/1998         3         South Dakota State         Papillion, Neb.         FA-21         3/0           55         Jones, Dre Mont         DE         6-3         281         1/15/1997         5         Ohlo State         Cleveland, Ohio         UFA(Den)-23         13/13*           68         Lewis, Damien         G         6-2         327         3/21/1997         4         LSU         Canton, Miss.         D3-20         16/16           1         Lock, Drew         QB         6-4         228         11/10/1996         5         Missouri         Columbia, Mo.         T(Den)-22         0/0           1         Lock, Drew         QB         6-4         228         11/15/1998         2         Washington State         Everett, Wash.         D3-22         16/16*           2         Lucas, Abrah	60	Haynes, Phil	G	6-4	322	10/19/1995	5	Wake Forest	Raleigh, N.C.	D4b-19	15/3
30 Jackson, Michael	64	Hewitt, Jarrod	DT	6-1	290	11/3/1997	3	Virginia Tech	Venice, Fla.	FA-21	0/0
88 Johnson, Cade         WR         5-10         184         4/10/1998         3         South Dakota State         Papillion, Neb.         FA-21         3/0           55 Jones, DreMont         DE         6-3         281         1/5/1997         5         Ohio State         Cleveland, Ohio         UFA(Den)-23         13/13*           68 Lewis, Damien         G         6-2         327         3/21/1997         4         LSU         Canton, Miss.         D3-20         16/16           2 Lock, Drew         OB         6-4         228         11/10/1996         5         Missouri         Columbia, Mo.         T(Den)-22         0/0           16 Lockett, Tyler         WR         5-10         182         9/28/1992         9         Kansas State         Tulsa, Okla.         D3-15         16/16           20 Love, Julian         FS         5-11         195         3/19/1998         2         Washington State         Everett, Wash.         D3-22         16/16           20 Love, Julian         FS         5-11         195         3/11/1998         2         Washington State         Everett, Wash.         D3-22         16/16           8         Mabry, Tyler         TE         6-3         224         11/13/1998 <t< td=""><td>62</td><td>Hunt, Joey</td><td>С</td><td>6-2</td><td>299</td><td>2/22/1994</td><td>8</td><td>TCU</td><td>El Campo, Texas</td><td>D6-16</td><td>0/0</td></t<>	62	Hunt, Joey	С	6-2	299	2/22/1994	8	TCU	El Campo, Texas	D6-16	0/0
55         Jones, Dre'Mont         DE         6-3         281         1/5/1997         5         Ohio State         Cleveland, Ohio         UFA(Den)-23         13/13*           68         Lewis, Damien         G         6-2         327         3/21/1997         4         LSU         Canton, Miss.         D3-20         16/16           2         Lock, Drew         QB         6-4         228         11/10/1996         5         Missouri         Columbia, Mo.         T(Den)-22         0/0           16         Lock, Drew         QB         6-4         228         11/10/1996         5         Missouri         Columbia, Mo.         T(Den)-22         0/0           16         Lockett, Tyler         WB         5-10         182         9/28/1992         9         Kansas State         Tulsa, Okla         D3-15         16/16           20         Love, Julian         FS         5-11         195         3/19/1998         5         Notre Dame         Westchester, III.         UFA((NG)-23         16/16           72         Lucas, Abraham         T         6-6         322         10/15/1998         2         Washington State         Everett, Wash.         D3-22         16/16           8         Maprim	30	Jackson, Michael	CB	6-1	210	1/10/1997	5	Miami (Fla.)	Birmingham, Ala.	FA-21	17/17
68         Lewis, Damien         G         6-2         327         3/21/1997         4         LSU         Canton, Miss.         D3-20         16/16           2         Lock, Drew         QB         6-4         228         11/10/1996         5         Missouri         Columbia, Mo.         T(Den)-22         0/0           16         Locket, Tyler         WR         5-10         182         9/28/1992         9         Kansas State         Tulsa, Okla.         D3-15         16/16           20         Love, Julian         FS         5-11         182         9/28/1992         9         Kansas State         Tulsa, Okla.         D3-15         16/16           20         Locket, Tyler         TE         6-3         321         71/19/1998         2         Washington State         Everett, Wash.         D3-22         16/16           85         Mabry, Tyler         TE         6-3         247         11/21/1996         4         Maryland         Ypsilanti, Mich.         FA-20         2/0           53         Mafe, Boye         LB         6-4         251         11/21/1996         3         Minnesota         Minnesota         Minnesota         Minnesota         Minnesota         Minnesota         Minneso	88	Johnson, Cade	WR	5-10	184	4/10/1998	3	South Dakota State	Papillion, Neb.	FA-21	3/0
2         Lock, Drew         QB         6-4         228         11/10/1996         5         Missouri         Columbia, Mo.         T(Den)-22         0/0           16         Lockett, Tyler         WR         5-10         182         9/28/1992         9         Kansas State         Tulsa, Okla.         D3-15         16/16           20         Love, Julian         FS         5-11         195         3/19/1998         5         Notre Dame         Westchester, III.         UFA(NYG)-23         16/16           72         Lucas, Abraham         T         6-6         322         10/15/1998         2         Washington State         Everett, Wash.         D3-22         16/16           85         Mabry, Tyler         TE         6-3         247         11/21/1996         4         Maryland         Ypsilanti, Mich.         FA-20         2/0           53         Mafe, Boye         LB         6-4         261         11/30/1998         2         Minnesota         Minnetonka, Minn.         D2a-22         17/3           73         Merdill, Formet         NT         6-0         322         8/15/1996         3         Arkansas State         Willend, Mo.         FA-23         00°           14         M	55	Jones, Dre'Mont	DE	6-3	281	1/5/1997	5	Ohio State	Cleveland, Ohio	UFA(Den)-23	13/13*
16         Lockett, Tyler         WR         5-10         182         9/28/1992         9         Kansas State         Tulsa, Okla.         D3-15         16/16           20         Love, Julian         FS         5-11         195         3/19/1998         5         Notre Dame         Westchester, Ill.         UFA(NYG)-23         16/16*           72         Lucas, Abraham         T         6-6         322         10/15/1998         2         Washington State         Everett, Wash.         D3-22         16/16           85         Mahry, Tyler         TE         6-3         247         11/21/1996         4         Maryland         Ypsilanti, Mich.         FA-20         2/0           53         Mafe, Boye         LB         6-4         261         11/30/1998         2         Minnesota         Minnetonka, Minn.         D2a-22         17/3           73         Merill, Forrest         NT         6-0         322         8/15/1996         3         Arkansas State         Willard, Mo.         FA-23         0/0*           14         Metcalf, DK         WR         6-4         235         12/14/1997         5         Mississispip         Oxford, Miss.         D2b-19         17/17           91	68	Lewis, Damien	G	6-2	327	3/21/1997	4	LSU	Canton, Miss.	D3-20	16/16
20         Love, Julian         FS         5-11         195         3/19/1998         5         Notre Dame         Westchester, III.         UFA(NYG)-23         16/16*           72         Lucas, Abraham         T         6-6         322         10/15/1998         2         Washington State         Everett, Wash.         D3-22         16/16*           85         Mabry, Tyler         TE         6-3         247         11/21/1996         4         Maryland         Ypsilanti, Mich.         FA-20         2/0           53         Mafe, Boye         LB         6-4         261         11/30/1998         2         Minnesota         Minnetonka, Minn.         D2a-22         17/3           73         Merrill, Forrest         NT         6-0         322         8/15/1996         3         Arkansas State         Willard, Mo.         FA-23         0/0*           14         Metcalf, DK         WR         6-4         235         12/14/1997         5         Mississispipi         Oxford, Miss.         D2b-19         17/17           91         Mone, Bryan         DT         6-3         345         10/21/995         5         Mississispipi         Oxford, Miss.         D2b-19         17/17           9	2	Lock, Drew	QB	6-4	228	11/10/1996	5	Missouri	Columbia, Mo.	T(Den)-22	0/0
72         Lucas, Abraham         T         6-6         322         10/15/1998         2         Washington State         Everett, Wash.         D3-22         16/16           85         Mabry, Tyler         TE         6-3         247         11/2/11/996         4         Maryland         Ypsilantl, Mich.         FA-20         20           53         Mafe, Boye         LB         6-4         261         11/30/1998         2         Minnesota         Minnetonka, Minn.         D2a-22         17/3           73         Merrill, Forrest         NT         6-0         322         8/15/1996         3         Arkansas State         Willard, Mo.         FA-23         0/0°           14         Metcalf, DK         WR         6-4         235         12/14/1997         5         Mississippi         Oxford, Miss.         D2b-19         17/17           91         Mone, Bryan         DT         6-3         345         10/20/1995         5         Michigan         Salt Lake City, Utah         FA-19         13/3           5         Myers, Jasson         K         5-10         5/12/1991         9         Marist         Chula Vista, Calif.         UFA(NYJ)-19         17/17           4         Onujiogu, Joshua <td>16</td> <td>Lockett, Tyler</td> <td>WR</td> <td>5-10</td> <td>182</td> <td>9/28/1992</td> <td>9</td> <td>Kansas State</td> <td>Tulsa, Okla.</td> <td>D3-15</td> <td>16/16</td>	16	Lockett, Tyler	WR	5-10	182	9/28/1992	9	Kansas State	Tulsa, Okla.	D3-15	16/16
85         Mabry, Tyler         TE         6-3         247         11/21/1996         4         Maryland         Ypsilanti, Mich.         FA-20         2/0           53         Mafe, Boye         LB         6-4         261         11/30/1998         2         Minnesota         Minnetonka, Minn.         D2a-22         17/3           73         Merrill, Forrest         NT         6-0         322         8/15/1996         3         Arkansas State         Willard, Mo.         FA-23         0/°           14         Metcalf, DK         WR         6-4         235         12/14/1997         5         Mississippi         Oxford, Miss.         D2b-19         17/17           91         Mone, Bryan         DT         6-3         345         10/20/1995         5         Michigan         Salt Lake City, Utah         FA-19         13/3           5         Myers, Jason         K         5-10         190         5/12/1991         9         Marist         Chula Vista, Calif.         UFA(LAC)-22         17/17           49         Onujiogu, Joshua         LB         6-2         251         12/28/1998         2         Framingham State         Wareham, Mass.         FA-22         1/0           49 <td< td=""><td>20</td><td>Love, Julian</td><td>FS</td><td>5-11</td><td>195</td><td>3/19/1998</td><td>5</td><td>Notre Dame</td><td>Westchester, III.</td><td>UFA(NYG)-23</td><td>16/16*</td></td<>	20	Love, Julian	FS	5-11	195	3/19/1998	5	Notre Dame	Westchester, III.	UFA(NYG)-23	16/16*
53         Mafe, Boye         LB         6-4         261         11/30/1998         2         Minnesota         Minnetonka, Minn.         D2a-22         17/3           73         Mertill, Forrest         NT         6-0         322         8/15/1996         3         Arkansas State         Willard, Mo.         FA-23         0/0*           14         Metcalf, DK         WR         6-4         235         12/14/1997         5         Mississippi         Oxford, Miss.         D2b-19         17/17           91         Mone, Bryan         DT         6-3         345         10/20/1995         5         Michigan         Salt Lake City, Utah         FA-19         13/3           5         Myers, Jason         K         5-10         190         5/12/1991         9         Marist         Chula Vista, Calif.         UFA(NYJ)-19         17/0           10         Nwosu, Uchenna         LB         6-2         251         12/28/1996         6         Southern California         Carson, Calif.         UFA(LAC)-22         17/17           49         Onujiogu, Joshua         LB         6-2         251         13/1999         4         Stanford         Simi Valley, Calif.         D4-20         17/2           84 <td>72</td> <td>Lucas, Abraham</td> <td>T</td> <td>6-6</td> <td>322</td> <td>10/15/1998</td> <td>2</td> <td>Washington State</td> <td>Everett, Wash.</td> <td>D3-22</td> <td>16/16</td>	72	Lucas, Abraham	T	6-6	322	10/15/1998	2	Washington State	Everett, Wash.	D3-22	16/16
73         Merrill, Forrest         NT         6-0         322         8/15/1996         3         Arkansas State         Willard, Mo.         FA-23         0/0*           14         Metcalf, DK         WR         6-4         235         12/14/1997         5         Mississisppi         Oxford, Miss.         D2b-19         17/17           91         Mone, Bryan         DT         6-3         345         10/20/1995         5         Mississisppi         Oxford, Miss.         D2b-19         17/17           91         Mone, Bryan         DT         6-3         345         10/20/1995         5         Mississisppi         Oxford, Miss.         D2b-19         17/17           91         Mone, Bryan         DT         6-3         345         10/20/1995         5         Mississisppi         Chula Vista, Calif.         UFA(IVJ)-19         17/0           10         Nwosu, Uchenna         LB         6-2         251         12/28/1996         6         Southern California         Carson, Calif.         UFA(LAC)-22         17/17           49         Onujiogu, Joshua         LB         6-2         252         3/3/1998         2         Framingham State         Wareham, Mass.         FA-22         17/0	85	Mabry, Tyler	TE	6-3	247	11/21/1996	4	Maryland	Ypsilanti, Mich.	FA-20	2/0
14         Metcalf, DK         WR         6-4         235         12/14/1997         5         Mississippi         Oxford, Miss.         D2b-19         17/17           91         Mone, Bryan         DT         6-3         345         10/20/1995         5         Michigan         Salt Lake City, Utah         FA-19         13/3           5         Myers, Jason         K         5-10         190         5/12/1991         9         Marist         Chula Vista, Calif.         UFA(LAC)-21         17/10           10         Nwosu, Uchenna         LB         6-2         251         12/28/1996         6         Southern California         Carson, Calif.         UFA(LAC)-22         17/17           49         Onujiogu, Joshua         LB         6-2         252         3/3/1998         2         Framingham State         Wareham, Mass.         FA-22         1/0           84         Parkinson, Colby         TE         6-7         251         1/17/1999         4         Stanford         Simi Valley, Calif.         D4a-20         17/2           90         Reed, Jarran         DE         6-3         306         12/16/1992         8         Alabama         Goldsboro, N.C.         D2-16         17/14*	53	Mafe, Boye	LB	6-4	261	11/30/1998	2	Minnesota	Minnetonka, Minn.	D2a-22	17/3
91         Mone, Bryan         DT         6-3         345         10/20/1995         5         Michigan         Salt Lake City, Utah         FA-19         13/3           5         Myers, Jason         K         5-10         190         5/12/1991         9         Marist         Chula Vista, Calif.         UFA(NYJ)-19         17/0           10         Nwosu, Uchenna         LB         6-2         251         12/28/1996         6         Southern California         Carson, Calif.         UFA(NYJ)-19         17/7           49         Onujiogu, Joshua         LB         6-2         252         3/3/1998         2         Framingham State         Wareham, Mass.         FA-22         17/7           49         Onujiogu, Joshua         LB         6-6-7         251         1/7/1999         4         Stanford         Simi Valley, Calif.         D4a-20         17/12           90         Reed, Jarran         DE         6-3         306         12/16/1992         8         Alabama         Goldsboro, N.C.         D2-16         17/14*           59         Robinson, Alton         LB         6-0         236         2/2/1999         3         Army         Naperville, III.         FA-21         5/0           98 </td <td>73</td> <td>Merrill, Forrest</td> <td>NT</td> <td>6-0</td> <td>322</td> <td>8/15/1996</td> <td>3</td> <td>Arkansas State</td> <td>Willard, Mo.</td> <td>FA-23</td> <td>0/0*</td>	73	Merrill, Forrest	NT	6-0	322	8/15/1996	3	Arkansas State	Willard, Mo.	FA-23	0/0*
5         Myers, Jason         K         5-10         190         5/12/1991         9         Marist         Chula Vista, Calif.         UFA(NYJ)-19         17/0           10         Nwosu, Uchenna         LB         6-2         251         12/28/1996         6         Southern California         Carson, Calif.         UFA(LAC)-22         17/17           49         Onujiogu, Joshua         LB         6-2         252         3/3/1998         2         Framingham State         Wareham, Mass.         FA-22         1/0           84         Parkinson, Colby         TE         6-7         251         1/17/1999         4         Stanford         Simi Valley, Calif.         D4a-20         17/2           90         Reed, Jarran         DE         6-3         306         12/16/1992         8         Alabama         Goldsboro, N.C.         D2-16         17/14*           59         Rhattigan, Jon         LB         6-0         236         2/2/1999         3         Army         Naperville, III.         FA-21         5/0           98         Robinson, Alton         LB         6-3         259         6/2/1998         4         Syracuse         Converse, Texas         D5-20         0/0           7	14	Metcalf, DK	WR	6-4	235	12/14/1997	5	Mississippi	Oxford, Miss.	D2b-19	17/17
10         Nwosu, Uchenna         LB         6-2         251         12/28/1996         6         Southern California         Carson, Calif.         UFA(LAC)-22         17/17           49         Onujiogu, Joshua         LB         6-2         252         3/3/1998         2         Framingham State         Wareham, Mass.         FA-22         1/0           84         Parkinson, Colby         TE         6-7         251         1/17/1999         4         Stanford         Simi Valley, Calif.         D4a-20         17/12           90         Reed, Jarran         DE         6-3         306         12/16/1992         8         Alabama         Goldsboro, N.C.         D2-16         17/14*           59         Rhattigan, Jon         LB         6-0         236         2/2/1999         3         Army         Naperville, Ill.         FA-21         5/0           98         Robinson, Alton         LB         6-3         259         6/2/1998         4         Syracuse         Converse, Texas         D5-20         0/0           7         Smith, Geno         OB         6-3         221         10/1999         1         West Virginia         Miramar, Fla.         FA-19         17/17           47         <	91	Mone, Bryan	DT	6-3	345	10/20/1995	5	Michigan	Salt Lake City, Utah	FA-19	13/3
49         Onujiogu, Joshua         LB         6-2         252         3/3/1998         2         Framingham State         Wareham, Mass.         FA-22         1/0           84         Parkinson, Colby         TE         6-7         251         1/7/1999         4         Stanford         Simi Valley, Calif.         D4a-20         17/2           90         Reed, Jarran         DE         6-3         306         12/16/1992         8         Alabama         Goldsboro, N.C.         D2-16         17/14*           59         Rhattigan, Jon         LB         6-0         236         2/2/1999         3         Army         Naperville, Ill.         FA-21         5/0           98         Robinson, Alton         LB         6-3         259         6/2/1998         4         Syracuse         Converse, Texas         D5-20         0/0           7         Smith, Geno         OB         6-3         221         10/10/1990         11         West Virginia         Miramar, Fla.         FA-19         17/7           47         Steele, Chris         CB         6-1         190         9/27/2000         2         Southern California         Downey, Calif.         FA-22         0/0           52         Taylor	5	Myers, Jason	K	5-10	190	5/12/1991	9	Marist	Chula Vista, Calif.	UFA(NYJ)-19	17/0
84         Parkinson, Colby         TE         6-7         251         1/7/1999         4         Stanford         Simi Valley, Calif.         D4a-20         17/2           90         Reed, Jarran         DE         6-3         306         12/16/1992         8         Alabama         Goldsboro, N.C.         D2-16         17/14*           59         Rhattigan, Jon         LB         6-0         236         2/2/1999         3         Army         Naperville, Ill.         FA-21         5/0           98         Robinson, Alton         LB         6-0         236         2/2/1998         4         Syracuse         Converse, Texas         D5-20         0/0           7         Smith, Geno         OB         6-3         221         10/10/1990         11         West Virginia         Miramar, Fla.         FA-19         17/17           47         Steele, Chris         CB         6-1         190         9/2/1/2000         2         Southern California         Downey, Calif.         FA-22         0/0           52         Taylor, Darrell         LB         6-4         267         3/24/1997         4         Tennessee         Hopewell, Va.         D2-20         16/3           15         Thompson, C	10	Nwosu, Uchenna	LB	6-2	251	12/28/1996	6	Southern California	Carson, Calif.	UFA(LAC)-22	17/17
90         Reed, Jarran         DE         6-3         306         12/16/1992         8         Alabama         Goldsboro, N.C.         D2-16         17/14*           59         Rhattigan, Jon         LB         6-0         236         2/2/1999         3         Army         Naperville, III.         FA-21         5/0           98         Robinson, Alton         LB         6-3         259         6/2/1998         4         Syracuse         Converse, Texas         D5-20         0/0           7         Smith, Geno         QB         6-3         221         10/10/1990         11         West Virginia         Miramar, Fla.         FA-19         17/17           47         Steele, Chris         CB         6-1         190         9/2/7/2000         2         Southern California         Downey, Calif.         FA-22         0/0           52         Taylor, Darriell         LB         6-4         267         3/24/1997         4         Tennessee         Hopewell, Va.         D2-20         16/3           15         Thompson, Cody         WR         6-2         205         1/11/1996         5         Toledo         Huron, Ohio         FA-19         0/0           36         Thompson, Darwin	49	Onujiogu, Joshua	LB	6-2	252	3/3/1998	2	Framingham State	Wareham, Mass.	FA-22	1/0
59         Rhattigan, Jon         LB         6-0         236         2/2/1999         3         Army         Naperville, III.         FA-21         5/0           98         Robinson, Alton         LB         6-3         259         6/2/1998         4         Syracuse         Converse, Texas         D5-20         0/0           7         Smith, Geno         OB         6-3         221         10/10/1990         11         West Virginia         Miramar, Fla.         FA-19         17/17           47         Steele, Chris         CB         6-1         190         9/2/7/2000         2         Southern California         Downey, Calif.         FA-22         0/0           52         Taylor, Darrell         LB         6-4         267         3/24/1997         4         Tennessee         Hopewell, Va.         D2-20         16/3           15         Thompson, Cody         WR         6-2         205         1/11/1996         5         Toledo         Huron, Ohio         FA-19         0/0           36         Thompson, Darwin         RB         5-8         200         2/12/1997         5         Utah State         Tulsa, Okla.         FA-22         0/0           54         Wagner, Bobby	84	Parkinson, Colby	TE	6-7	251	1/7/1999	4	Stanford	Simi Valley, Calif.	D4a-20	17/2
98         Robinson, Alton         LB         6-3         259         6/2/1998         4         Syracuse         Converse, Texas         D5-20         0/0           7         Smith, Geno         QB         6-3         221         10/10/1990         11         West Virginia         Miramar, Fla.         FA-19         17/17           47         Steele, Chris         CB         6-1         190         9/27/2000         2         Southern California         Downey, Calif.         FA-22         0/0           52         Taylor, Darrell         LB         6-4         267         3/24/1997         4         Tennessee         Hopewell, Va.         D2-20         16/3           15         Thompson, Cody         WR         6-2         25         1/11/1996         5         Toledo         Huron, Ohio         FA-19         0/0           36         Thompson, Darwin         RB         5-8         200         2/12/1997         5         Utah State         Tulsa, Okla.         FA-22         0/0           54         Wagner, Bobby         LB         6-0         242         6/27/1990         12         Utah State         Orlario, Calif.         D2-12         17/17*           9         Walker III, Kennet	90	Reed, Jarran	DE	6-3	306	12/16/1992	8	Alabama	Goldsboro, N.C.	D2-16	17/14*
7         Smith, Geno         QB         6-3         221         10/10/1990         11         West Virginia         Miramar, Fla.         FA-19         17/17           47         Steele, Chris         CB         6-1         190         9/27/2000         2         Southern California         Downey, Calif.         FA-22         0/0           52         Taylor, Darrell         LB         6-4         267         3/24/1997         4         Tennessee         Hopewell, Va.         D2-20         16/3           15         Thompson, Cody         WR         6-2         205         1/11/1996         5         Toledo         Huron, Ohio         FA-19         0/0           36         Thompson, Darwin         RB         5-8         200         2/12/1997         5         Utah State         Tulsa, Okla.         FA-22         0/0           54         Wagner, Bobby         LB         6-0         242         6/27/1990         12         Utah State         Ontario, Calif.         D2-12         17/17*           9         Walker III, Kenneth         RB         5-9         211         10/20/2000         2         Michigan State         Arlington, Tenn.         D2b-22         15/11           27         W	59	Rhattigan, Jon	LB	6-0	236	2/2/1999	3	Army	Naperville, III.	FA-21	5/0
47         Steele, Chris         CB         6-1         190         9/27/2000         2         Southern California         Downey, Calif.         FA-22         0/0           52         Taylor, Darrell         LB         6-4         267         3/24/1997         4         Tennessee         Hopewell, Va.         D2-20         16/3           15         Thompson, Cody         WR         6-2         205         1/11/1996         5         Toledo         Huron, Ohio         FA-19         0/0           36         Thompson, Darwin         RB         5-8         200         2/12/1997         5         Utah State         Tulsa, Okla.         FA-22         0/0           54         Wagner, Bobby         LB         6-0         242         6/27/1990         12         Utah State         Ontario, Calif.         D2-12         17/17*           9         Walker III, Kenneth         RB         5-9         211         10/20/2000         2         Michigan State         Arlington, Tenn.         D2b-22         15/11           27         Woolen, Tariq         CB         6-4         210         5/2/1999         2         Texas-San Antonio         Forth Worth, Texas         D5a-22         17/17	98	Robinson, Alton	LB	6-3	259	6/2/1998	4	Syracuse	Converse, Texas	D5-20	0/0
52         Taylor, Darrell         LB         6-4         267         3/24/1997         4         Tennessee         Hopewell, Va.         D2-20         16/3           15         Thompson, Cody         WR         6-2         205         1/11/1996         5         Toledo         Huron, Ohio         FA-19         0/0           36         Thompson, Darwin         RB         5-8         200         2/12/1997         5         Utah State         Tulsa, Okla.         FA-22         0/0           54         Wagner, Bobby         LB         6-0         242         6/27/1990         12         Utah State         Ontario, Calif.         D2-12         17/17*           9         Walker III, Kenneth         RB         5-9         211         10/20/2000         2         Michigan State         Arlington, Tenn.         D2-b-22         15/11           27         Woolen, Tariq         CB         6-4         210         5/2/1999         2         Texas-San Antonio         Forth Worth, Texas         D5a-22         17/17	7	Smith, Geno	QB	6-3	221	10/10/1990	11	West Virginia	Miramar, Fla.	FA-19	17/17
15         Thompson, Cody         WR         6-2         205         1/11/1996         5         Toledo         Huron, Ohio         FA-19         0/0           36         Thompson, Darwin         RB         5-8         200         2/12/1997         5         Utah State         Tulsa, Okla.         FA-22         0/0           54         Wagner, Bobby         LB         6-0         242         6/27/1990         12         Utah State         Ontario, Calif.         D2-12         17/17*           9         Walker III, Kenneth         RB         5-9         211         10/20/2000         2         Michigan State         Arlington, Tenn.         D2b-22         15/11           27         Woolen, Tariq         CB         6-4         210         5/2/1999         2         Texas-San Antonio         Forth Worth, Texas         D5a-22         17/17	47	Steele, Chris	CB	6-1	190	9/27/2000	2	Southern California	Downey, Calif.	FA-22	0/0
36         Thompson, Darwin         RB         5-8         200         2/12/1997         5         Utah State         Tulsa, Okla.         FA-22         0/0           54         Wagner, Bobby         LB         6-0         242         6/27/1990         12         Utah State         Ontario, Calif.         D2-12         17/17*           9         Walker III, Kenneth         RB         5-9         211         10/20/2000         2         Michigan State         Arlington, Tenn.         D2b-22         15/11           27         Woolen, Tariq         CB         6-4         210         5/2/1999         2         Texas-San Antonio         Forth Worth, Texas         D5a-22         17/17	52	Taylor, Darrell	LB	6-4	267	3/24/1997	4	Tennessee	Hopewell, Va.	D2-20	16/3
36         Thompson, Darwin         RB         5-8         200         2/12/1997         5         Utah State         Tulsa, Okla.         FA-22         0/0           54         Wagner, Bobby         LB         6-0         242         6/27/1990         12         Utah State         Ontario, Calif.         D2-12         17/17*           9         Walker III, Kenneth         RB         5-9         211         10/20/2000         2         Michigan State         Arlington, Tenn.         D2b-22         15/11           27         Woolen, Tariq         CB         6-4         210         5/2/1999         2         Texas-San Antonio         Forth Worth, Texas         D5a-22         17/17	15	Thompson, Cody	WR	6-2	205	1/11/1996	5	Toledo	Huron, Ohio	FA-19	0/0
54         Wagner, Bobby         LB         6-0         242         6/27/1990         12         Utah State         Ontario, Calif.         D2-12         17/17*           9         Walker III, Kenneth         RB         5-9         211         10/20/2000         2         Michigan State         Arlington, Tenn.         D2b-22         15/11           27         Woolen, Tariq         CB         6-4         210         5/2/1999         2         Texas-San Antonio         Forth Worth, Texas         D5a-22         17/17	36		RB	5-8	200	2/12/1997	5	Utah State		FA-22	0/0
27         Woolen, Tariq         CB 6-4 210 5/2/1999 2 Texas-San Antonio Forth Worth, Texas         D5a-22 17/17	54		LB	6-0	242	6/27/1990	12	Utah State		D2-12	17/17*
27         Woolen, Tariq         CB 6-4 210 5/2/1999         2 Texas-San Antonio         Forth Worth, Texas         D5a-22         17/17	9	Walker III, Kenneth	RB	5-9	211	10/20/2000	2	Michigan State	Arlington, Tenn.	D2b-22	15/11
·	27	Woolen, Tariq	CB	6-4			2	Texas-San Antonio		D5a-22	17/17
	83	Young, Dareke	WR	6-2	224	6/4/1999	2	Lenior-Rhyne	Raleigh, N.C.	D7b-22	13/0





\* Brown played 14 games with Detroit; Bush played 17 games with Pittsburgh; D.Jones played 13 games with Denver; Edwards played 13 games with Tennessee; Faoliu last active with Dallas in '21; Love played 16 games with the New York Giants; Merrill missed '22 season because of injury; Reed played 17 games with Green Bay; Wagner played 17 games with the Los Angeles Rams.

Players lost through unrestricted free agency (seven): S Johnathan Abram (NO, five games in '22); LB Cody Barton (WAS, 17); DE L.J. Collier (ARI, eight); C Kyle Fuller (DEN, 17); WR Marquise Goodwin (CLE, 13); RB Travis Homer (CHI, 10); RB Rashaad Penny (PHI, five).

Also played with Seahawks in '22—C Austin Blythe (17 games), CB Artie Burns (three), CB Justin Coleman (12), CB Xavier Crawford (six), DE Poona Ford (17), LB Cullen Gillaspia (six), DE Shelby Harris (15), WR Penny Hart (nine), RB Godwin Igwebuike (five), LB Bruce Irvin (11), G Gabe Jackson (15), DE Quinton Jefferson (17), LB Alexander Johnson (one), LB Darryl Johnson (four), LB Christian Jones (three), S Josh Jones (12), CB Sidney Jones (three), RB Tony Jones (four), LB Tanner Muse (17), S Ryan Neal (14), S Teez Tabor (10), LS Carson Tinker (17), WR Laquon Treadwell (six), NT Al Woods (14).

#### **FIRST-YEAR ROSTER**

FIRST-TEAR RO	SIEK						
Name	Pos.	Ht.	Wt.	Birthdate	College	Hometown	How Acq.
Ahlers, Holton	QB	6-3	227	11/10/1999	East Carolina	Greenville, N.C.	FA
Anderson, MJ	DE	6-3	273	1/15/2001	Iowa State	St. Louis, Mo.	FA
Bobo, Jake	WR	6-4	207	8/4/1998	UCLA	Belmont, Mass.	FA
Boykin, Lance	CB	6-2	198	8/31/2000	Coastal Carolina	High Point, N.C.	FA
Bradford, Anthony	G	6-4	332	4/28/2001	LSU	Muskegon, Mich.	D4a
Bright, Cam	LB	6-0	228	2/23/1999	Washington	Montgomery, Ala.	FA
Bush, Arquon	CB	6-0	187	5/10/2000	Cincinnati	Cleveland, Ohio	FA
Campbell, James	CB	5-11	183	1/17/1999	Montana State	Palatka, Fla.	FA
Charbonnet, Zach	RB	6-1	214	1/8/2001	UCLA	Camarillo, Calif.	D2b
Cooper, Robert	NT	6-1	309	7/16/2000	Florida State	Lilburn, Ga.	FA
Eiland, Greg (1)	T	6-8	321	2/1/1998	Mississippi State	Philadelphia, Miss.	FA-21
Garrett, Chris (1)	LB	6-4	245	7/15/1998	Concordia-St. Paul	Milwaukee, Wis.	FA-22
Gindorff, Noah	TE	6-6	267	2/12/1999	North Dakota State	Crosby, Minn.	FA
Hall, Derick	LB	6-3	254	3/19/2001	Auburn	Gulfport, Miss.	D2a
Hall, John	WR	6-3	194	12/7/1997	Northwood	Macomb, Mich.	FA
Hebert, Griffin	TE	6-1	239	4/2/1999	Louisiana Tech	Lafayette, La.	FA
Johnson, C.J.	WR	6-1	225	11/4/2000	East Carolina	Greenville, N.C.	FA
Jones, Vi (1)	LB	6-2	225	5/5/1998	North Carolina State	Austin, Texas	FA-22
Landers, Matt	WR	6-4	200	6/16/1999	Arkansas	St. Petersburg, Fla.	FA
Lindsey, Tyjon	WR	5-8	171	1/7/1999	Oregon State	Corona, Calif.	FA
Maijeh, Ifeanyi	DE	6-1	289	9/22/1999	Rutgers	Brooklyn, N.Y.	FA
McIntosh, Kenny	RB	6-0	204	3/3/2000	Georgia	Fort Lauderdale, Fla.	D7
McKenzie, Jalen (1)	T	6-5	315	7/10/1999	Southern California	Concord, Calif.	FA-22
Morris, Mike	DE	6-6	295	4/22/2001	Michigan	Belle Glade, Fla.	D5a
O'Connell, Patrick	LB	6-1	227	12/31/1998	Montana	Kalispell, Mont.	FA
Okada, Ty	SS	5-11	193	6/4/1999	Montana State	Woodbury, Minn.	FA
Oluwatimi, Olu	С	6-2	309	8/5/1999	Michigan	Upper Marlboro, Md.	D5b
Osling III, Morrell	FS	6-1	195	1/17/1999	UCLA	Lancaster, Calif.	FA
Randolph, Kendall	G	6-4	300	11/14/1998	Alabama	Madison, Ala.	FA
Reed II, Jerrick	SS	5-9	196	8/7/2000	New Mexico	Olive Branch, Miss.	D6
Smith, Chris	RB	5-9	194	9/8/1999	Louisiana-Lafayette	Louisville, Miss.	FA
Smith, Tyreke (1)	LB	6-3	255	2/14/2000	Ohio State	Cleveland, Ohio	D5b-22
Smith-Njigba, Jaxon	WR	6-0	197	2/14/2002	Ohio State	Rockwall, Texas	D1b
Stoll, Chris	LS	6-2	255	8/3/1998	Penn State	Westerville, Ohio	FA
Sutherland, Jonathan	SS	5-11	202	8/9/1998	Penn State	Alexandria, Va.	FA
Tavai, Jonah	NT	5-10	283	12/13/2000	San Diego State	Manhattan Beach, Calif.	FA
Winston Jr., Easop (1)	WR	5-11	190	12/17/1996	Washington State	San Francisco, Calif.	FA-22
Witherspoon, Devon	CB	6-0	185	12/11/2000	Illinois	Pensacola, Fla.	D1a
Young, Cameron	NT	6-3	304	6/8/2000	Mississippi State	Crosby, Miss.	D4b
Young, Christian	SS	6-1	221	7/18/2000	Arizona	Houston, Texas	FA

The term <u>NFL Rookie</u> is defined as a player who is in his first season of professional football and has not been on the roster of another professional football team for any regular-season or postseason games. A <u>Rookie</u> is designated by an 'R' on NFL rosters. Players who have been active in another professional football league or players who have NFL experience, including either preseason training camp or being on an Active List or lnactive List, or on Reserve/Injured or Reserve/Physically Unable to Perform for fewer than six regular-season games, are termed <u>NFL First-Year Players</u>. An <u>NFL First-Year Player</u> is designated by a 'To nNFL rosters. Thereafter, a player is credited with an additional year of experience for each season in which he accumulates six games on the Active List or Inactive List, or on Reserve/Injured or Reserve/Physically Unable to Perform.

Log on to www.seahawks.com for an up-to-date roster.





#### TAMPA BAY BUCCANEERS



#### **National Football Conference** South Division

AdventHealth Training Center One Buccaneer Place Tampa, FL 33607 Telephone: (813) 870-2700

Team Colors: Red, Pewter, Orange & Black

7.00 DM

#### **2023 SCHEDULE**

Aug 11 Dittchurgh

**PRESEASON** 

Aug. 11	Pittsburgh	/:00 PM
Aug. 19	at N.Y. Jets	7:30 PM
Aug. 26	Baltimore	7:00 PM
3		
REGUL/	AR SEASON	
Sept. 10	at Minnesota	1:00 PM
Sept. 17	Chicago	1:00 PM
Sept. 25	Philadelphia (Mon)	7:15 PM
Oct. 1	at New Orleans	
	BYE	
Oct. 15	Detroit	1:00 PM
Oct. 22	Atlanta	1:00 PM
Oct. 26	at Buffalo (Thu)	8:15 PM
Nov. 5	at Houston	
Nov. 12	Tennessee	1:00 PM
Nov. 19	at San Francisco	
Nov. 26	at Indianapolis	
Dec. 3	Carolina	
Dec. 10	at Atlanta	
Dec. 17	at Green Bay	
Dec. 24	Jacksonville	
Dec. 31	New Orleans	
TBD	at Carolina	

\*All times ET; During the Flex Scheduling Windows, the games initially scheduled for Sunday Night Football, Monday Night Football, and Thursday Night Football are tentatively scheduled and subject to change.

Stadium: Raymond James Stadium Tampa, FL 33607

Opened: 1998 Capacity: 65,844 Playing Surface: Grass

Training Camp:

AdventHealth Training Center One Buccaneer Place Tampa, FL 33607

#### CLUB OFFICIALS

Owner/Co-Chairman: Bryan Glazer Owner/Co-Chairman: Joel Glazer Owner/Co-Chairman: Edward Glazer Owner/President, Tampa Bay Buccaneers

Foundation & Glazer Vision Foundation: Darcie Glazer Kassewitz Owner: Avram Glazer Owner: Kevin Glazer Chief Operating Officer: Brian Ford General Manager: Jason Licht Vice President of Football Administration:

Vice President of Football Administration: Mike Greenberg Vice President of Player Personnel: John Spytek Director of Player Personnel: Mike Biehl Director of Player Personnel: Rob McCartney Vice President of Player Engagement: Duke Presion Senior Director of Football Research:

Senior Director of Football Research:
Jacqueline Davidson
Senior Director of Football Technology: Spencer Dille
Director of Football Operations: Shelhon Quarles
Director of Team Security: Andres Trescastro
Senior Director of Team Operations: Tim Jarocki
Assistant Directors of Pro Scouting:
Shane Scannell, Alex Smith
Assistant Director of College Scouting: Byron Kiefer
National Scouts: Andy Speyer, Tony Hardie,
Antwon Murray

National Scouts: Andy Speyer, Tony Hardie, Antwon Murray Pro Scout: Sean Conley College Scouts: Donovan Cotton, Brian McLaughlin, Cesar Rivera Combine Scout: Zach Smith Scouling Analyst: Shannon Hogue Scouting Assistants: Emmett Clifford, Korey Finnie Scouting Cordinator: Pelghoton Roth Football Technology Assistant: Joseph Larwa Director of Athlete Performance: Greg Skaggs Director of Performance Science: David Hamilton Director of Performance Nutrition: Jessica Pastuf Head Athletic Trainer: Bobby Slater Head Equipment Manager: Brad Berlin Video Director: Brett Greene Video Director: Brett Greene Assistant Video Director: Matt Taylor Chief Financial Officer: Joe Fada Chief Commercial Officer: Atul Khosla Chief Commercial Officer: Atul Khosla Chief Legal Officer: Dan Malasky Chief Ticketing & Member Relations Officer: Ben Milsom Chief Marketing Officer: James Ruth Chief Impact Officer: Vicky Free Sistrunk Vice President of Community Impact: Tara Battiato Vice President of Digital & Media: Christi Bedan Vice President of Corporate Partnership Marketing: Marc Budine Vice President of Guest & Member Relations: Chris Cook Vice President of Communications: Nelson Luis

Vice President of Communications: Nelson Luis Vice President of Human Resources: Kristin Hamwey Vice President of Information Technology: Charles Harris Vice President of Corporate

Vice President of Corporate
Partnership Development: Adam Smith
Vice President of Ticket Sales & Member
Relations Strategy: Amy Taylor
Vice President of Creative: Steve Vollmer
Assistant General Counsel: Emily Lekahal
Senior Director of Facilities: Bill Burch
Senior Director of Lewis Sales Pobley Co.

Senior Director of Luxury Sales: Bobby Carney Senior Director of Luxury Suite Services: Lauren Compton

Senior Director of Ticket Sales & Member Relations Strategy: Nellie Fidura Senior Director of Community Impact: Steve Fidura Senior Director of Events and Entertainment: Jim Mackes Senior Director of Communications: Michael Pehanich Senior Director of Broadcast Operations: Jeff Ryan Senior Director of Ticket Sales: Mike Vanduyn Senior Director of Ticket Operations: Amy Weber Director of Purchasing: Vince Cesario Director of Human Resources; Keisha Gray Director of Partner Marketing: Alison Holme Director of New Business Development: Matt Kaiser Director of Sales: Dave Leutwyler Director of Production: Stephen Lynch Director of Accounting/Controller: Steve Radomsky Director of Facility Security: Thomas Rowan Director of Venue Technology: Dan Roy Senior Writer: Scott Smith

## COACHING HISTORY

(310-453-1)

(310-433-1)	,									
Records include postseason games										
1976-84	76-84 John McKay									
1985-86	Leeman Bennett	4-28-0								
1987-90	Ray Perkins*	19-41-0								
1990-91	Richard Williamson	4-15-0								
1992-95	Sam Wyche	23-41-0								
1996-2001	Tony Dungy	56-46-0								
2002-08	Jon Gruden	60-57-0								
2009-11	Raheem Morris	17-31-0								
2012-13	Greg Schiano	11-21-0								
2014-15	Lovie Smith	8-24-0								
2016-18	Dirk Koetter	19-29-0								
2019-21	Bruce Arians	36-19-0								
2022-	Todd Bowles	8-10-0								
*Released after 13 games in 1990										

#### PAID ATTENDANCE, 2022

590,127 (2022)

Home 590.127 Away 551,393 Total 1.141.520 Single-game home record, 73,523 (12/7/97) Single-season home record,

#### 2023 DRAFT CHOICES

Rd	Name	Pos	College
1	Calijah Kancey	DL	Pittsburgh
2	Cody Mauch	G N	North Dakota State
	Yaya Diaby	OLB	Louisville
5	SirVocea Dennis	LB	Pittsburgh
5	Payne Durham	TE	Purdue
6	Josh Hayes	DB	Kansas State
6	Trey Palmer	WR	Nebraska
6	Jose Ramirez	OLB	Eastern Michigan





2022	I EAIVI	RECURD

REGULAR SEASON (8-9)									
Date	Result								
Sept. 11	at Dallas	W 19-3							
Sept. 18	at New Orleans	W 20-10							
Sept. 25	GREEN BAY	L 12-14							
Oct. 2	KANSAS CITY	L 31-41							
Oct. 9	ATLANTA	W 21-15							
Oct. 16	at Pittsburgh	L 18-20							
Oct. 23	at Carolina	L 3-21							
Oct. 27	BALTIMORE	L 22-27							
Nov. 6	L.A. RAMS	W 16-13							
Nov. 13	SEATTLE	W 21-16							
Nov. 27	at Cleveland (OT)	L 17-23							
Dec. 5	NEW ORLEANS	W 17-16							
Dec. 11	at San Francisco	L 7-35							
Dec. 18	CINCINNATI	L 23-34							
Dec. 25	at Arizona (OT)	W 19-16							
Jan. 1	CAROLINA	W 30-24							
Jan. 8	at Atlanta	L 17-30							

POSTSE	ASON (0-1)		
Jan. 16	DALLAS	L	14-31

 SCORE BY PERIODS

 Team
 51
 96
 45
 118
 3
 —
 313

 Opponents
 74
 82
 80
 116
 6
 —
 358

#### 2022 TEAM STATISTICS

	Team	Орр.
Total First Downs	346	314
Rushing	79	103
Passing	240	186
Penalty	27	25
3rd Down: Made/Att	92/246	87/236
3rd Down Pct.	37.4	36.9
4th Down: Made/Att	15/27	14/24
4th Down Pct.	55.6	58.3
Possession Avg.	29:12	30:48
Total Net Yards	5894	5513
Avg. Per Game	346.7	324.3
Total Plays	1159	1073
Avg. Per Play	5.1	5.1
Net Yards Rushing	1308	2052
Avg. Per Game	76.9	120.7
Total Rushes	386	458
Net Yards Passing	4586	3461
Avg. Per Game	269.8	203.6
Sacked/Yards Lost	22/160	45/331
Gross Yards	4746	3792
Att./Completions	751/499	570/364
Completion Pct.	66.4	63.9
Had Intercepted	10	10
Punts/Average	79/48.8	88/48.8
Net Punting Avg.	79/41.6	88/43.5
Penalties/Yards	99/793	97/863
Fumbles/Ball Lost	17/12	25/10
Touchdowns	32	41
Rushing	5	12
Passing	26	29
Returns	1	0

## **2022 INDIVIDUAL STATISTICS**

	PASSING	Att	Cmp	Yds	Cmp%	Yds/Att	TD	TD%	Int	Int%	LG	Sk/Lost	Rtng
	Brady	733	490	4694	66.8	6.40	25	3.4	9	1.2	63t	22/160	90.7
ı	Trask	9	3	23	33.3	2.56	0	0.0	0	0.0	9	0/0	42.4
ı	Gabbert	8	6	29	75.0	3.63	1	12.5	0	0.0	13	0/0	119.3
	Fournette	1	0	0	0.0	0.00	0	0.0	1	100.0		0/0	0.0
ı	Team	751	499	4746	66.4	6.32	26	3.5	10	1.3	63t	22/160	89.8
1	Opponents	570	364	3792	63.9	6.65	29	5.1	10	1.8	69t	45/331	92.7

	TD	TD	TD	TD				
SCORING	Tot	Rul	Rec	Rt	PAT	FG:	Saf	Pts
Succop	0	0	0	0	24/25	31/38	0	117
Evans	6	0	6	0			0	36
Fournette	6	3	3	0			0	36
Gage	5	0	5	0			0	32
Godwin	3	0	3	0			0	20
R.White	3	1	2	0			0	18
Jones	2	0	2	0			0	12
Otton	2	0	2	0			0	12
Brady	1	1	0	0			0	6
Edwards	1	0	0	1			0	6
Kieft	1	0	1	0			0	6
Perriman	1	0	1	0			0	6
Rudolph	1	0	1	0			0	6
Team	32	5	26	1	24/25	31/38	0	313
Opponents	41	12	29	0	36/36	24/27	0	358
2-Pt Conv:	Gag	e, G	оdи	in.	Team 2	2-7.		

rouiii	-	-			L 1120 0 1100	0 0 10
Opponents	41	12	29	0	36/36 24/27	0 358
2-Pt Conv: (	Gag	e, G	odw	in.	Team 2-7.	
Opponents .	2-4					

RUSHING	No.	Yds	Avg	LG	TD
Fournette	189	668	3.5	23	3
R.White	129	481	3.7	35	1
Vaughn	17	53	3.1	12	0
Jones	5	45	9.0	15	0
Bernard	8	28	3.5	8	0
Thompkins	2	26	13.0	17	0
Miller	1	8	8.0	8	0
Godwin	3	5	1.7	2	0
Darden	1	2	2.0	2	0
Brady	29	-1	0.0	2	1
Perriman	2	-7	-3.5	0	0
Team	386	1308	3.4	35	5
Opponents	458	2052	4.5	60	12

Perriman	2	-7	-3.5	0	(
Team	386	1308	3.4	35	5
Opponents	458	2052	4.5	60	12
RECEIVING	No.	Yds	Avg	LG	TD
Godwin	104	1023	9.8	44	3
Evans	77	1124	14.6	63t	6
Fournette	73	523	7.2	44	3
Gage	51	426	8.4	23	Ę
R.White	50	290	5.8	20	2
Otton	42	391	9.3	35	2
Jones	24	299	12.5	48	2 2 2
Miller	23	185	8.0	23	0
Brate	20	174	8.7	21	0
Perriman	9	110	12.2	28t	1
Kieft	7	80	11.4	19	1
Thompkins	5	32	6.4	13	0
Beasley	4	17	4.3	5	(
Rudolph	3	28	9.3	12	1
Vaughn	3	19	6.3	11	0
Darden	2	26	13.0	25	0
Bernard	2	-1	5	6	(
Team	499	4746	9.5	63t	26
Opponents	364	3792	10.4	69t	29

INTERCEPTIONS	No.	Yds	Avg	LG	TD
Edwards	2	68	34.0	68t	1
Murphy-Bunting	2	33	16.5	33	0
Dean	2	24	12.0	24	0
Winfield	1	15	15.0	15	0
C.Davis	1	0	0.0	0	0
Neal	1	0	0.0	0	0
Ryan	1	0	0.0	0	0
Team	10	140	14.0	68t	1
Opponents	10	80	8.0	39	0

PUNTING	No.	Yds	Avg	Net	TΒ	In20	LG	В
Camarda	79	3859	48.8	41.6	10	22	74	0
Team	79	3859	48.8	41.6	10	22	74	0
Onnononto	00	4207	40.0	42 E	- 1	20	7.0	$\overline{}$

PUNT RETURNS	Ret	FC	Yds	Avg	LG	TD
Darden	31	18	330	10.6	24	0
Thompkins	6	10	61	10.2	14	0
Delaney	1	0	0	0.0	0	0
Team	38	28	391	10.3	24	0
Opponents	32	21	374	11.7	42	0

KICKOFF RETURN	ISNo.	Yds	Avg	LG	TD
Thompkins	12	263	21.9	54	0
R.White	11	244	22.2	30	0
Darden	3	67	22.3	25	0
Bernard	1	14	14.0	14	0
Kieft	1	7	7.0	7	0
Team	28	595	21.3	54	0
Opponents	34	878	25.8	89	0

FIELD GOALS	1-19	20-29	30-39	40-49	50+
Succop	0/0	10/11	7/8	12/12	2/7
Team	0/0	10/11	7/8	12/12	2/7
Opponents	0/0	7/7	6/7	4/4	7/9

SACKS	No.
Vea	.6.5
Nelson	.5.5
D.White	.5.5
Tryon-Shoyinka	.4.0
Winfield	.4.0
Nassib	.3.5
Barrett	.3.0
David	.3.0
Hall	.2.5
Nunez-Roches	.2.0
Avery	.1.0
Edwards	.1.0
Hicks	.1.0
Senat	.1.0
(Team)	.1.0
Neal	.0.5
Team	45.0
Opponents	22.0





## TAMPA BAY BUCCANEERS

#### 2023 COACHING STAFF

Todd Bowles, Head Coach

Pro Career: Todd Bowles enters his second season. as head coach of the Buccaneers following three seasons as the team's defensive coordinator (2019-21). Bowles led the Buccaneers to an NFC South title in his first year as the head coach in Tampa Bay, joining Jon Gruden as the only coaches in franchise history to accomplish that feat in Year 1. The playcaller for a defense that finished top 10 in the NFL in total yards per game (324.3 yards/game), yards per play (5.14 avg.), pass defense (203.5 passing yards/game), net yards per attempt (6.1), sacks (45.0) and tackles for loss (89), while limiting opponents to the fifth-fewest first downs per game (18.5) and the sixth-lowest third-down conversion percentage (36.9). On offense, Tristan Wirfs made his second Pro Bowl as part of an offensive line that led the league in fewest sacks allowed/pass attempt (2.8). In addition, Tampa Bay ranked second in the NFL in passing offense (279.8 yards/game) and boasted a pair of 1,000-yard receivers, Mike Evans and Chris Godwin. Godwin finished eighth in the NFL with 104 receptions, second in franchise history. In three seasons as defensive coordinator (2019-21), Bowles transformed the unit into one of the NFL's most productive, opportunistic defenses. Tampa Bay ranked third in the league in both takeaways (82) and sacks (142), joining Pittsburgh as the only teams to place in the top five of both categories. In addition to sacks and takeaways under Bowles' guidance, the Buccaneers led the NFL in fewest rushing vards per game (82.5), fewest rushing yards per attempt (3.72), quarterback hits (352), defensive fumble recoveries (37) and passes defensed (241), ranked second in strip sacks (26), third in tackles for loss (262), fourth in forced fumbles (52), tied for fourth in defensive touchdowns (nine), fifth in fewest yards per play allowed (5.13), fifth in fewest passing yards per attempt (6.78), sixth in red-zone defense efficiency (54.7), seventh in third-down conversion rate (37.6), ninth in total defense (334.1 yards per game) and ninth in goal-to-go efficiency (68.6). From 2020-21. the Buccaneers allowed the sixth-fewest points per game (21.5) and the fifth-fewest yards per game (329.4). In six postseason contests during that span, Tampa Bay tallied 16 takeaways, seven more than any other team. The architect behind a historic defensive performance that catapulted the Buccaneers to a Super Bowl LV victory, Bowles and the Bucs held the explosive Kansas City offense to nine points and without a touchdown for the first time in 54 games with Patrick Mahomes as the starting quarterback. Bowles joined the Buccaneers after four seasons as head coach of the New York Jets (2015-18). Under Bowles, the Jets posted one of the best run defenses in the NFL, holding teams to just 4.0 yards per carry, the sixth-lowest figure in the NFL during that span, and allowed only 44 rushing touchdowns, tied for eighth-fewest in that time frame. Bowles' Jets defense also allowed opponents to convert only 36.0 percent of third downs, the fourthlowest mark in the league. Opposing passers completed just 60.6 percent of their attempts against the Jets under Bowles, the third-lowest mark in the NFL. Nine New York players earned Pro Bowl berths: Darrelle Revis (2015), Muhammad Wilkerson

(2015), Chris Ivory (2015), Brandon Marshall (2015), Nick Mangold (2015), Leonard Williams (2016), Jamal Adams (2018), Jason Myers (2018) and Andre Roberts (2018). Prior to serving as Jets head coach, Bowles spent two seasons as defensive coordinator of the Arizona Cardinals (2013-14). where he won Assistant Coach of the Year honors from the PFWA and AP in 2014. During Bowles' time in Arizona, the Cardinals defense allowed the thirdfewest rushing touchdowns (14), fifth-fewest points per game (19.5) and fifth-fewest rushing yards per game (96.6). Bowles' defenses in Arizona also showed a knack for takeaways, recording the fifthmost interceptions (38) and most defensive touchdowns (nine) in the NFL. Bowles saw cornerback Patrick Peterson earn first-team AP All-Pro honors in 2013 and Pro Bowl honors both years (2013-14). Defensive end John Abraham (2013), cornerback Antonio Cromartie (2014) and defensive end Calais Campbell (2014) also earned Pro Bowl selections. Bowles spent one year with the Philadelphia Eagles (2012) as the team's secondary coach, before being named interim defensive coordinator for the final 10 games of the season. Before Philadelphia, Bowles was the Dolphins' assistant head coach/secondary coach for four seasons (2008-11). In 2011, he was named interim head coach for the final three games, going 2-1. Bowles also worked as Cowboys defensive backs coach from 2005-07, coaching three players to the Pro Bowl (safety Ken Hamlin, cornerback Terence Newman and safety Roy Williams). His NFL coaching career began in 2000 as the defensive backs coach of the New York Jets prior to four years with the Cleveland Browns, working as the team's nickel package coach (2001-03) and secondary coach (2004). Career record: 34-51.

Background: Bowles got his start as the defensive coordinator for Morehouse College in 1997, followed by a two-year stint as defensive coordinator at Grambling State (1998-99). He played collegiately at Temple, and despite going undrafted in 1986, played eight years in the NFL, with Washington (1986-90 and 1992-93) and San Francisco (1991), starting on the 1987 Washington team that won Super Bowl XI. Following his retirement as a player, Bowles spent two seasons (1995-96) with the Green Bay Packers' player personnel department.

**Personal**: An Elizabeth, N.J., native, he and his wife, Taneka, have three sons, Todd Jr., Troy and Tyson.

#### ASSISTANT COACHES

Keith Armstrong, special teams coordinator; born Dec. 15, 1963; Trenton, N.J. Running back Temple 1983-86. No pro playing experience. College coach: Temple 1987, Miami (Fla.) 1988, Akron 1989, Oklahoma State 1990-92, Notre Dame 1993. Pro coach: Atlanta Falcons 1994-96 and 2008-18, Chicago Bears 1997-2000, Miami Dolphins 2001-07. Joined Buccaneers in 2019.

Tim Atkins, assistant secondary; born July 19, 1979; Omaha, Neb. No collegiate or pro playing experience. College coach: Whittier 2004-05, Florida Atlantic 2008-09. Pro coach: Miami Dolphins 2006-07, Florida Tuskers (UFL) 2010, Buffalo Bills 2011-12, Cleveland Browns 2014-15, New York Jets 2016-18. Joined Buccaneers in 2019.

Corey Bichey, assistant strength & conditioning; born Feb. 26, 1990; Ambridge, Pa. Offensive lineman Indiana State 2008-12. No pro playing experience. College coach: Indiana State 2012, Cincinnati 2012-13, Arkansas 2013-17, Mississippi State 2018-19. Pro coach: Joined Buccaneers in 2020.

Dave Canales, offensive coordinator; born May 7, 1981; Carson, Calif. Wide receiver Azusa Pacific 1999-2003. No pro playing experience. College coach: El Camino College 2006-08, Southern California 2009. Pro coach: Seattle Seahawks 2010-22. Joined Buccaneers in 2023.

Mike Chiurco, defensive assistant; born May 25, 1968. No college or pro playing experience. College coach: Ohio State 1989-91. Pro coach: Arizona Cardinals 2013-17. Joined Buccaneers in 2019.

George Edwards, outside linebackers; born Jan. 16, 1967; Siler City, N.C. Linebacker Duke 1985-89. No pro playing experience. College coach: Florida 1991, Appalachian State 1992-95, Duke 1996, Georgia 1997. Pro coach: Dallas Cowboys 1998-2001 and 2020-22, Washington Redskins 2002-03, Cleveland Browns 2004, Miami Dolphins 2005-09 and 2012-13, Buffalo Bills 2010-11, Minnesota Vikings 2014-19. Joined Buccaneers in 2023.

Sarah Evans, senior manager of coaching operations; born Aug. 4, 1993; Miami, Fla. No college or pro playing experience. Pro coach: Joined Buccaneers in 2016 (joined coaching staff in 2023). Joey Fitzgerald, defensive quality control; born Aug. 8, 1986; Fort Lauderdale, Fla. Quarterback Hampden-Sydney 2005-08. No pro playing experience. College coach: Florida Atlantic 2009-12, Mississippi State 2013-14, Eastern Kentucky 2015, Virginia College at Wise 2016, Southeastern Louisiana 2017, Florida 2018, Louisiana-Monroe 2019-20, Northwestern State 2021. Pro coach: Joined Buccaneers in 2022.

Larry Foote, pass game coordinator/inside linebackers: born June 12, 1990; Detroit, Mich. Linebacker Michigan 1998-2001. Pro linebacker Pittsburgh Steelers 2002-08 and 2010-13, Detroit Lions 2009, Arizona Cardinals 2014. Pro coach: Arizona Cardinals 2015-18. Joined Buccaneers in 2019.

Joe Gilbert, offensive line; born Jan. 22, 1965; Horseheads, N.Y. Offensive lineman Hamilton 1984-87. No pro playing experience. College coach: Albany 1987-88, Pennsylvania 1989-90, Northeastern 1991-93, Maine 1994-99, Mansfield (head coach) 2000, Toledo 2001-03 and 2007, Central Florida 2004-06, Houston 2008, Illinois 2009-11, Arizona 2018. Pro coach: Indianapolis Colts 2012-17. Joined Buccaneers in 2019.

Harold Goodwin, assistant head coach/run game coordinator; born Nov. 14, 1973; Columbia, S.C. Offensive lineman Michigan 1992-95. No pro playing experience. College coach: Michigan 1995-97, Eastern Michigan 1998-99, Central Michigan 2000-03. Pro coach: Chicago Bears 2004-06, Pittsburgh Steelers 2007-11, Indianapolis Colts 2012, Arizona Cardinals 2013-17. Joined Buccaneers in 2019.

Brad Idzik, wide receivers; born Oct. 20, 1991; Mercer Island, Wash. Wide receiver Lehigh 2010 and Wake Forest 2011-14. No pro playing experience. College coach: Stanford 2014-18. Pro coach: Seattlle Seahawks 2019-22. Joined Buccaneers in 2023.





Maral Javadifar, director of rehabilitation/performance coach: born March 17, 1990: Queens, N.Y. Attended Pace. No collegiate or pro playing experience. Pro coach: Joined Buccaneers in 2019.

Rashad Johnson, defensive assistant; born Jan. 2, 1986; Sulligent, Ala. Safety Alabama 2005-08. Pro safety Arizona Cardinals 2009-15. Tennessee Titans 2016. No college coaching experience. Pro coach: Joined Buccaneers in 2023.

Jeff Kastl, offensive quality control; born March 3, 1984; Clinton Township, Mich. Quarterback Michigan 2002-06. No pro playing experience. College coach: Central Michigan 2007, Ashland 2009-11, Auburn 2012, Michigan 2013-14, LSU 2015. Texas-San Antonio 2016-19. Indiana State 2020-21. Pro coach: Joined Buccaneers in 2022.

Thaddeus Lewis, quarterbacks: born Nov. 19, 1987: Opa-locka, Fla. Quarterback Duke 2006-09. Pro quarterback Cleveland Browns 2012, Buffalo Bills 2013. Houston Texans 2014. College coach: UCLA 2018-19. Pro coach: Joined Buccaneers in 2021.

Tom Moore, senior offensive assistant: born Nov. 7. 1938; Owatonna, Minn. Quarterback Iowa 1958-60. No pro playing experience. College coach: Iowa 1961-62. Dayton 1965-68. Wake Forest 1969. Georgia Tech 1970-71, Minnesota 1972-73 and 1975-76. Pro coach: Pittsburgh Steelers 1977-89. Minnesota Vikings 1990-93, Detroit Lions 1994-96, New Orleans Saints 1997, Indianapolis Colts 1998-2010, New York Jets 2011, Tennessee Titans 2012, Arizona Cardinals 2013-17. Joined Buccaneers in

Skip Peete, running backs; born Jan. 30, 1963; Phoenix, Ariz. Wide receiver Kansas 1984-85. No pro playing experience. College coach: Pittsburgh 1988-92, Michigan State 1993-94, Rutgers 1995, UCLA 1996-97. Pro coach: Oakland Raiders 1998-2006. Dallas Cowbovs 2007-12 and 2020-22. Chicago Bears 2013-14, Los Angeles Rams 2016-19. Joined Buccaneers in 2023.

Anthony Piroli, head strength & conditioning; born May 26, 1985; Aliquippa, Pa. No college or pro playing experience. College coach: Indiana (Pa.) 2007. Pittsburgh 2008-09, Mississippi State 2014 and 2018. Pro coach: Arizona Cardinals 2015-17. Joined Buccaneers in 2019.

David Raih, senior offensive analyst; born Sept. 9, 1980; Edina, Minn. Quarterback Iowa 1999-2002. No pro playing experience. College coach: UCLA 2008-09, Iowa 2010-12, Texas Tech 2013, Vanderbilt 2021. Pro coach: Green Bay Packers 2014-18, Arizona Cardinals 2019-20. Joined Buccaneers in 2023.

Nick Rapone, safeties; born April 25, 1956; New Castle, Pa. Wide receiver Temple 1974-77. No pro playing experience. College coach: Pittsburgh 1979-80 and 1989-92, East Tennessee State 1981-82, Temple 1983-88 and 1999-2005 Connecticut 1995-98, Delaware 2006-12. Pro coach: Arizona Cardinals 2013-17. Joined Buccaneers in 2019.

Kacy Rodgers, run game coordinator/defensive line; born June 24, 1969; Humboldt, Tenn. Defensive end/linebacker Tennessee 1988-91. Pro linebacker Pittsburgh Steelers 1992, Shreveport Pirates (CFL) 1994. College coach: Tennessee-Martin 1994-97, Louisiana-Monroe 1998, Middle Tennessee State 1999-2001, Arkansas 2002. Pro coach: Dallas Cowbovs 2003-07. Miami Dolphins 2008-14. New York Jets 2015-18. Joined Buccaneers in 2019.

Kevin Ross, cornerbacks; born Jan. 16, 1962; Camden, N.J. Defensive back Temple 1980-83. Pro defensive back Kansas City Chiefs 1984-93 and

INDIVIDUAL RECORDS—SINGLE GAME

1997. Atlanta Falcons 1994-95. San Diego Chargers 1996. Pro coach: Minnesota Vikings 2003-05, San Diego Chargers 2007-08, New York Sentinels (UFL) 2009, Oakland Raiders 2010-11, Arizona Cardinals 2013-17. Joined Buccaneers in 2019.

Jordan Somerville, assistant quarterbacks; born Jan. 28, 1996; Tempe, Ariz. Attended Arizona State. No college or pro playing experience. College coach: Arizona State 2019, New Mexico 2020-21, Oregon 2022. Pro coach: Joined Buccaneers in 2023

Keith Tandy, special teams assistant; born Feb. 12, 1989; Hopkinsville, Ky. Defensive back West Virginia 2008-11. Pro defensive back Tampa Bay Buccaneers 2012-17. Atlanta Falcons 2018. Pro coach: Joined Buccaneers in 2020.

John Van Dam, tight ends; born Aug. 18, 1984; East Lansing, Mich. Quarterback Michigan State 2006-08. No pro playing experience. College coach: Augustana 2008-11, Alabama 2012-13, Michigan 2014, Florida 2015, Southern Illinois 2016-17, Lafavette 2018. Pro coach: Joined Buccaneers in

Chad Wade, assistant strength & conditioning; born Dec. 5, 1973: Weeping Water, Neb. Offensive lineman Nebraska-Wesleyan 1992-94. No pro playing experience. College coach: Nebraska 1996-2013. Pro coach: Joined Buccaneers in 2014.

DeAndre Ward, assistant strength & conditioning; born Dec. 10, 1993; Wetumpka, Ala. Linebacker Mississippi State 2013-16. No pro playing experience. College coach: Cincinnati 2018-19. Mississippi State 2020-21. Pro coach: Joined Buccaneers in 2022.

#### **RECORD HOLDERS**

INDIVIDUAL RECORDS—CAREER

IIIDITIDONE NEGOTID	0 0,1112211		0022 02
Rushing (Yds.)	James Wilder, 1981-89 5,957	Rushing (Yds.)	Doug Martin, 11-4-12
Passing (Yds.)	Jameis Winston, 2015-19	Passing (Yds.)	Doug Williams, 11-16-80 486
Passing (TDs)	Jameis Winston, 2015-19121	Passing (TDs)	Steve DeBerg, 9-13-875
Receiving (No.)	Mike Evans, 2014-22		Brad Johnson, 11-3-02 5
Receiving (Yds.)	Mike Evans, 2014-22		Josh Freeman, 12-26-10 5
Interceptions	Ronde Barber, 1997-2012		Jameis Winston, 11-22-15 5
Punting (Avg.)	Josh Bidwell, 2004-08		Tom Brady, 10-4-20, 9-19-21, 10-10-215
Punt Return (Avg.)	Clifton Smith, 2008-09	Receiving (No.)	Chris Godwin, 12-5-21
Kickoff Return (Avg.)	Aaron Stecker, 2000-03 23.8	Receiving (Yds.)	Vincent Jackson, 10-21-12216
Field Goals	Martín Gramatica, 1999-2004 137	Interceptions	Ronde Barber, 12-23-01, 12-4-05 3
Touchdowns (Tot.)	Mike Evans, 2014-22		Aqib Talib, 9-21-08
Points	Martín Gramatica, 1999-2004 592		Andrew Adams, 12-2-183
*Sacks	Warren Sapp, 1995-2003	Field Goals	Martín Gramatica, 12-29-02 5
		Touchdowns (Tot.)	Jimmie Giles, 10-20-85 4
INDIVIDUAL RECORD	S-SINGLE SEASON		Doug Martin, 11-4-12
Rushing (Yds.)	James Wilder, 1984		Leonard Fournette, 11-28-21 4
Passing (Yds.)	Tom Brady, 2021	Points	Jimmie Giles, 10-20-85
Passing (TDs)	Tom Brady, 2021		Doug Martin, 11-4-12
Receiving (No.)	Keyshawn Johnson, 2001106		Leonard Fournette, 11-28-21
Receiving (Yds.)	Mike Evans, 2018	*Sacks	Marcus Jones, 10-19-00
Interceptions	Ronde Barber, 2001		Simeon Rice, 10-12-03
Punting (Avg.)	Jake Camarda, 2022		Shaquil Barrett, 9-22-194.0
Punt Return (Avg.)	Jacquez Green, 1998		
Kickoff Return (Avg.)	Clifton Smith, 2009		*Sacks became an official statistic in 1982
Field Goals	Martín Gramatica, 2002		
	Matt Bryant, 2008		
Touchdowns (Tot.)	Mike Evans, 202114		

Shaquil Barrett, 2019 ......19.5





Points



# TAMPA BAY BUCCANEERS

#### 2023 VETERAN ROSTER

20	23 VETERAN RO	OSTE	R							
						NFL				'22 Games/
	Name	Pos.			Birthdate		College	Hometown	How Acq.	Starts
7	Barrett, Shaquil	OLB	6-2	250	11/17/1992	10	Colorado State	Baltimore, Md.	UFA(Den)-19	8/8
52	Britt, K.J.	LB	6-0	235	6/4/1999	3	Auburn	Oxford, Ala.	D5-21	12/0
5	Camarda, Jake		6-1	193	4/20/1999	2	Georgia	Norcross, Ga.	D4b-22	17/0
37	Chesley, Anthony	CB	6-0	190	5/31/1996	3	Coastal Carolina	Temple Hills, Md.	FA-22	7/0
82	Dafney, Dominique	TE	6-3	235	6/3/1997	2	Indiana State	Charlotte, N.C.	FA-23	0*
54	David, Lavonte	LB	6-1	233	1/23/1990	12	Nebraska	Miami, Fla.	D2-12	17/17
24	Davis III, Carlton	CB	6-1	206	12/31/1996	6	Auburn	Miami, Fla.	D2c-18	13/13
35	Dean, Jamel	CB	6-1	206	10/15/1996	5	Auburn	Cocoa, Fla.	D3a-19	15/15
30	Delaney, Dee	DB	5-11	200	2/20/1995	3	Miami (Fla.)	Beaufort, S.C.	FA-21	17/0
22	Edmonds, Chase	RB	5-9	205	4/13/1996	6	Fordham	Harrisburg, Pa.	UFA(Mia)-23	13/3*
13	Evans, Mike	WR	6-5	231	8/21/1993	10	Texas A&M	Galveston, Texas	D1-14	15/15
71	Feiler, Matt	OL	6-6	330	7/7/1992	7	Bloomsburg	Strasburg, Pa.	FA-23	17/17*
3	Gage Jr., Russell	WR	6-0	184	1/22/1996	6	LSU	Baton Rouge, La.	UFA(Atl)-22	13/4
96	Gaines, Greg	DL	6-1	312	5/6/1996	5	Washington	La Habra, Calif.	UFA(LAR)-23	16/12*
57	Gilbert III, Ulysees	LB	6-0	230	8/9/1997	4	Akron	Ocala, Fla.	FA-22	3/0
49	Gill, Cam	OLB	6-3	240	12/14/1997	4	Wagner	Douglasville, Ga.	FA-20	0/0
14	Godwin, Chris	WR	6-1	209	2/27/1996	7	Penn State	Middletown, Del.	D3a-17	15/13
67	Goedeke, Luke	G	6-5	312	11/21/1998	2	Central Michigan	Whitelaw, Wis.	D2b-22	11/8
70	Hainsey, Robert	OL	6-4	306	8/12/1998	3	Notre Dame	Pittsburgh, Pa.	D3-21	17/17
90	Hall, Logan	DL	6-6	283	4/22/2000	2	Houston	Belton, Texas	D2a-22	17/1
66	Jensen, Ryan	С	6-4	319	5/27/1991	10	Colorado State-Pueblo	Fort Morgan, Colo.	UFA(Bal)-18	0/0
41	Kieft, Ko	TE	6-5	265	1/20/1998	2	Minnesota	Sioux Center, Iowa	D6-22	17/12
25	Laird, Patrick	RB	6-1	205	8/17/1995	4	California	San Luis Obispo, Calif	FA-22	0/0
60	Leverett, Nick	OL	6-4	310	1/11/1997	3	Rice	Salisbury, N.C.	FA-20	11/10
6	Mayfield, Baker	QB	6-1	215	4/14/1995	6	Oklahoma	Austin, Texas	UFA(LAR)-23	12/10*
27	McCollum, Zyon	CB	6-2	199	5/3/1999	2	Sam Houston State	Galveston, Texas	D5-22	13/3
4	McLaughlin, Chase	K	6-1	175	4/9/1996	5	Illinois	Cypress, Texas	UFA(Ind)-23	16/0*
75	Molchon, John	G	6-5	309	2/2/1997	4	Boise State	Las Vegas, Nev.	FA-20	1/0
19	Moore, David	WR	6-0	219	1/15/1995	5	East Central	Gainesville, Texas	FA-23	0/0*
23	Neal, Ryan	S	6-3	200	12/24/1995	4	Southern Illinois	Merrillville, Ind.	FA-23	14/10*
98	Nelson, Anthony	OLB	6-7	271	3/4/1997	5	Iowa	Urbandale, Iowa	D4-19	17/8
79	O'Connor, Patrick	DL	6-4	270	11/1/1993	5	Eastern Michigan	Chicago, III.	FA-17	17/0
88	Otton, Cade	TE	6-5	247	4/15/1999	2	Washington	Tumwater, Wash.	D4a-22	16/11
51	Russell, J.J.	LB	6-1	225	10/12/1998	2	Memphis	Grenada, Miss.	FA-22	6/0
95	Senat, Deadrin	DT	6-1	305	7/22/1994	5	South Florida	Immokalee, Fla.	FA-22	12/0
77	Skule, Justin	Т	6-6	315	11/23/1996	4	Vanderbilt	Clifton, Va.	FA-22	1/0
64	Stinnie, Aaron	G	6-3	312	2/18/1994	6	James Madison	Charlottesville, Va.	W(Ten)-19	0/0
83	Thompkins, Deven	WR	5-8	155	12/23/1999	2	Utah State	Fort Myers, Fla.	FA-22	5/0
2	Trask, Kyle		6-5	236	3/6/1998	3	Florida	Manvel, Texas	D2-21	1/0
97	Triner, Zach		6-3	245	1/30/1991	5	Assumption	Marshfield, Mass.	FA-19	17/0
9	Tryon-Shoyinka, Joe	OLB		259	4/30/1999	3	Washington	Renton, Wash.	D1-21	17/16
34	Turner, Nolan		6-1		11/29/1997	2	Clemson	Vestavia Hills, Ala.	FA-22	5/0
21	Vaughn, Ke'Shawn	RB	5-10	214	5/4/1997	4	Vanderbilt	Nashville, Tenn.	D3-20	15/0
50	Vea, Vita		6-4	347	2/5/1995	6	Washington	Milpitas, Calif.	D1-18	15/15
73	Walton, Brandon		6-5	300	3/18/1998	2	Florida Atlantic	Largo, Fla.	W(Pit)-21	11/2
89	Wells, David		6-6	260	5/2/1995	3	San Diego State	Clovis, Calif.	FA-22	0/0
45	White, Devin		6-0	237	2/17/1998	5	LSU	Springhill, La.	D1-19	17/17
1	White, Rachaad		6-0	214	1/12/1999	2	Arizona State	Kansas City, Mo.	D3-22	17/8
31	Winfield Jr., Antoine		5-9	203	8/16/1998	4	Minnesota	The Woodlands, Texas		13/13
78	Wirfs, Tristan		6-5	320	1/24/1999	4	lowa	Mount Vernon, Iowa	D1-20	13/13
11	Wolford, John		6-1		10/16/1995	4	Wake Forest	Jacksonville, Fla.	FA-23	3/3*
l		20	0 1	_00	. 5, . 5, 1 , 7 5					515

.





# **TAMPA BAY BUCCANEERS**

\* Dafney last active with Green Bay in '21; Edmonds played eight games with Miami and five with Denver; Feiler played 17 games with the Los Angeles Chargers; Gaines played 16 games with the Los Angeles Rams; Mayfield played seven games with Carolina and five with the Los Angeles Rams; McLaughlin played 16 games with Indianapolis; Moore last active with Green Bay in '21; Neal played 14 games with Seattle; Wolford played three games with the Los Angeles Rams.

Players lost through unrestriced free agency (seven): S Mike Edwards (KC, 13 games in '22); OB Blaine Gabbert (KC, one); WR Scotty Miller (ATL, 15); CB Sean Murphy-Bunting (TEN, 12); S Keanu Neal (PIT, 17); DL Rakeem Nuñez-Roches (NYG, 17); T Josh Wells (JAC, 11).

Also played with Buccaneers in '22—WR Cole Beasley (two games), TE Cameron Brate (11), WR Jaelon Darden (12), LB Olakunle Fatukasi (13), RB Leonard Fournette (16), OL Fred Johnson (five), G Shaq Mason (17), OLB Ifeadi Odenigbo (two), T Donovan Smith (13), DB Ryan Smith (one), K Ryan Succop (17), OLB Kenny Young (four).

CID	CT V	EVD	DUC.	TED

FIRST-YEAR ROS	SIER						
Name	Pos.	Ht.	Wt.	Birthdate	College	Hometown	How Acq.
Banks, Jeremy	LB	6-1	220	9/23/1999	Tennessee	Cordova, Tenn.	FA
Barber, Taye	WR	5-10	190	10/24/1999	TCU	Cypress, Texas	FA
Bates, Jake	K	5-10	202	3/3/1999	Arkansas	Tomball, Texas	FA
Bouyer-Randle, Brandon	OLB	6-2	240	5/2/1997	Connecticut	Battle Creek, Mich.	FA
Brewer, C.J.	DL	6-2	290	11/22/1997	Coastal Carolina	Bowdon, Ga.	FA
Brown Jr., Ronnie	RB	6-0	190	4/12/2000	Shepherd	Baltimore, Md.	FA
Deckers, Evan	LS	6-4	244	2/23/1999	Duke	Avon, Conn.	FA
Dennis, SirVocea	LB	6-1	230	3/9/2000	Pittsburgh	Syracuse, N.Y.	D5a
Diaby, Yaya	OLB	6-4	270	5/30/1999	Louisville	Atlanta, Ga.	D3
Durham, Payne	TE	6-5	255	6/15/2000	Purdue	Suwanee, Ga.	D5b
Dzansi, Silas	T	6-5	335	6/13/1998	Virginia Tech	Woodbridge, Va.	FA
Gardner, Don (1)	CB	6-1	180	12/9/1997	South Dakota State	Chicago, III.	FA-22
Geiger Sr., Kaylon (1)	WR	5-10	180	11/1/1997	Texas Tech	Fort Worth, Texas	FA-22
Greene, Mike (1)	DT	6-3	293	5/3/1999	James Madison	Richmond, Va.	FA-22
Haggard, Luke	T	6-7	297	1/3/2000	Indiana	Petaluma, Calif.	FA
Hayes, Josh	DB	6-0	190	4/24/1999	Kansas State	Lakeland, Fla.	D6a
Hermanns, Grant (1)	T	6-7	300	3/5/1998	Purdue	Albuquerque, N.M.	FA-22
Isaac, Keenan	CB	6-3	190	2/17/2000	Alabama State	Midfield, Ala.	FA
Izien, Christian	S	5-10	200	6/8/2000	Rutgers	Far Rockaway, N.Y.	FA
Jarrett, Rakim	WR	6-0	192	1/24/2001	Maryland	Palmer Park, Md.	FA
Kancey, Calijah	DL	6-0	280	3/1/2001	Pittsburgh	Miami, Fla.	D1
Lowe, Duron (1)	CB	5-10	190	11/29/1997	Liberty	Overland Park, Kan.	FA-22
Mauch, Cody	OL	6-6	303	1/15/1999	North Dakota State	Hankinson, N.D.	D2
Merriweather, Kaevon	S	6-2	195	12/20/1999	lowa	Belleville, Mich.	FA
Miller, Ryan	WR	6-1	209	2/20/2000	Furman	Jackson, Tenn.	FA
Murray, Chris	G	6-2	308	7/8/2000	Oklahoma	Palmdale, Calif.	FA
Niese, Michael (1)	T	6-5	295	1/13/1998	Temple	Chesterfield, Mo.	FA
O'Neal, Raiqwon	T	6-4	305	1/12/2000	UCLA	Conway, S.C.	FA
Palmer, Trey	WR	6-1	190	4/2/2001	Nebraska	Kentwood, La.	D6b
Pitts Jr., Derrek	CB	6-1	193	8/8/1998	North Carolina State	Dunbar, W.Va	FA
Previlon, Willington (1)	DL	6-5	285	5/19/1997	Rutgers	Orange, N.J.	FA-21
Ramirez, Jose	OLB	6-2	252	5/9/1999	Eastern Michigan	Lake Alfred, Fla.	D6c
Rashed Jr., Hamilcar (1)	OLB	6-2	251	1/2/1998	Oregon State	Phoenix, Ariz.	FA-22
Snowden, Charles (1)	OLB	6-7	245	3/27/1998	Virginia	Silver Spring, Md.	FA-22
Taula, Tanner	TE	6-6	255	12/6/1998	Illinois State	Blue Springs, Mo.	FA
Tucker, Sean	RB	5-9	207	10/25/2001	Syracuse	Owings Mills, Md.	FA
Verity, Jake (1)	K	6-1	201	12/23/1997	East Carolina	Bremen, Ga.	FA
Warner, Kade	WR	6-1	204	9/29/1998	Kansas State	Scottsdale, Ariz.	FA
Watts, Markees	OLB	6-1	240	12/7/1999	North Carolina-Charlotte	Lancaster, S.C.	FA
Whitehead, Kedrick Jr.	S	5-11	195	11/20/1999	Delaware	Middletown, Del.	FA

The term <u>NFL Rookle</u> is defined as a player who is in his first season of professional football and has not been on the roster of another professional football team for any regular-season or postseason games. A <u>Rookle</u> is designated by an 'R' on NFL rosters. Players who have been active in another professional football league or players who have NFL experience, including either preseason training camp or being on an Active List, or on Reserve/Injured or Reserve/Physically Unable to Perform for fewer than six regular-season games, are termed <u>NFL First-Year Players</u>. An <u>NFL First-Year Player</u> is designated by a "1" on NFL rosters. Thereafter, a player is credited with an additional year of experience for each season in which he accumulates six games on the Active List or Inactive List, or on Reserve/Injured or Reserve/Physically Unable to Perform.

Log on to www.buccaneers.com for an up-to-date roster.







#### **National Football Conference East Division**

OrthoVirginia Training Center at Commanders Park 21300 Coach Gibbs Drive Ashburn, VA 20147 Telephone: (703) 726-7000

Team Colors: Burgundy and Gold

#### 2023 SCHEDULE

PRESE <i>F</i>	ASON	
Aug. 11	at Cleveland	7:30 PM
Aug. 21	Baltimore	8:00 PM
Aug. 26	Cincinnati	6:00 PM

#### DECLII AD SEASON

REGULAR SEASON								
Sept. 10	Arizona	.1:00	PM					
Sept. 17	at Denver	.4:25	PM					
	Buffalo							
Oct. 1	at Philadelphia	.1:00	PM					
Oct. 5	Chicago (Thu)	.8:15	PΜ					
Oct. 15	at Atlanta	.1:00	PΜ					
Oct. 22	at N.Y. Giants	.1:00	PM					
Oct. 29	Philadelphia	.1:00	PΜ					
Nov. 5	at New England	.1:00	PΜ					
Nov. 12	at Seattle	.4:25	PM					
Nov. 19	N.Y. Giants	.1:00	PM					
Nov. 23	at Dallas (Thanksgiving)	.4:30	PM					
Dec. 3	Miami	.1:00	PM					
	BYE							
Dec. 17	at L.A. Rams	.4:05	PM					
Dec. 24	at N.Y. Jets	.1:00	PM					
Dec. 31	San Francisco	.1:00	PM					
TBD	Dallas	1	BD					
*All time:	s ET; During the Flex Sch	edulir	1g					
14/:	46	ll	iI					

Windows, the games initially scheduled for Sunday Night Football, Monday Night Football, and Thursday Night Football are tentatively scheduled and subject to change.

Stadium: FedExField 1600 FedEx Way Landover, MD 20785

Opened: 1997 Capacity: 67,617

Playing Surface: Natural Grass

#### Training Camp:

OrthoVirginia Training Center at Commanders Park 21300 Coach Gibbs Drive Ashburn, VA 20147

#### **CLUB OFFICIALS**

Owners: Dan & Tanya Snyder Head Coach: Ron Rivera Team President: Jason Wright General Manager: Martin Mayhew Executive Vice President of Player Personnel/Football: Marty Hurney Senior Vice President, Football Administration:

Rob Rogers Chief of Staff: Matt Young

Chief Legal Officer and SVP of Business Affairs: Mali Friedman

Chief People Officer: Andre Chambers Chief Communications Officer: Jean Medina Chief Brand & Strategy Officer: Amina Bulman Senior Vice President Operations &

Guest Experience: Trista Langdon Senior Advisor to the Team President: Doug Williams

Senior Director of Player Personnel: Eric Stokes Director of Pro Scouting: Chris Polian

Director of Pro Scouling. Crims Pollari Director of College Scouting: Tim Gribble Pro Scouts: Brent Caprio, Connor Barringer College Scouts: Jeff Beathard, Chuck Cook, Peter Picerelli, Harrison Ritcher, Ron Rose,

Paul Skansi, Roger Terry, David Whittington BLESTO Scout: Tyler Clayfor

Senior Director, Player Development: Malcolm Blacken

Director of Football Operations: Bryan Porter Football Operations Assistant: Matt Pederson Football Personnel Assistant: Ashley Cohrs Head Athletic Trainer: Al Bellamy Director, Athletic Performance: Brett Nenaber Assistant Athletic Trainers: Mark McCracken,

Masahiro Takahagi, Lindsay Gately, Doug Quon Physical Therapist: Jeff Ruiz Video Director: Mike Bracken

Assistant Video Director: Mike Adams Video Assistants: Will Krom, Aaron Clem Co-Equipment Managers:

Drew Curls, Justin Brooks

Assistant Equipment Manager: Jerelle Leveritte Senior Vice President, Broadcasting: Julie Donaldson

Vice President, Controller: Tim Ennis Vice President, Guest Experience:

Joey Colby-Begovich
Vice President, Information Technology:

John Winborne

Vice President, Live Events, Ticket Service & Operations: Taylor Laurer Vice President, Marketing: Patrick Arthur

Vice President, Partnership Marketing & Strategy: Nicole Huberman

Vice President, Partnership Sales: Anthony Cangelosi Vice President, People Operations: Tina Buss Vice President, Premium Hospitality: Terry Roy Vice President of Public Affairs: Joe Maloney Vice President, Strategic and

Corporate Finance: Lauren John Vice President, Ticket Sales: Andrew Sidney Director of Football Communications:

Sean DeBarbieri Senior Manager of Football Communications: Charlie Mule

Football Communications Coordinator: Jerod Carrier

Football Communications Assistant: Samantha Fristachi

Senior Manager of Corporate Communications: Rebekah Katz

Vice President, Community Relations & Executive Director of the Washington Commanders Charitable Foundation: Valerie Biberaj Director of Alumni Relations: Tim Hightower

#### COACHING HISTORY

#### Boston 1932-36 (648-650-29)

Records in	clude postseason games	
1932	Lud Wray4-4-2	
1933-34	William (Lone Star) Dietz11-11-2	
1935	Eddie Casey2-8-1	
1936-42	Ray Flaherty56-23-3	
1943	Arthur (Dutch) Bergman7-4-1	
1944-45	Dudley DeGroot14-6-1	
1946-48	Glen (Turk) Edwards16-18-1	
1949	John Whelchel*3-3-1	
1949-51	Herman Ball**4-16-0	
1951	Dick Todd5-4-0	
1952-53	Earl (Curly) Lambeau10-13-1	
1954-58	Joe Kuharich26-32-2	
1959-60	Mike Nixon4-18-2	
1961-65	Bill McPeak21-46-3	
1966-68	Otto Graham17-22-3	
1969	Vince Lombardi7-5-2	
1970	Bill Austin6-8-0	
1971-77	George Allen69-35-1	
1978-80	Jack Pardee24-24-0	
1981-92	Joe Gibbs140-65-0	
1993	Richie Petitbon4-12-0	
1994-2000	Norv Turner***50-60-1	
2000	Terry Robiskie1-2-0	
2001	Marty Schottenheimer8-8-0	
2002-03	Steve Spurrier12-20-0	
2004-07	Joe Gibbs31-36-0	
2008-09	Jim Zorn12-20-0	
2010-13	Mike Shanahan24-41-0	
2014-19	Jay Gruden****35-50-1	
2019	Bill Callahan3-8-0	
2020-	Ron Rivera22-28-1	

\* Released after seven games in 1949

\*\* Released after three games in 1951

\*\*\* Released after 13 games in 2000

\*\*\*\* Released after five games in 2019

#### PAID ATTENDANCE, 2022

Home 441,289 Away 539,192 Total 980.481

Single-game home record, 90.910 (12/30/07) Single-season home record,

711,471 (2007) \*NFL Record

20	2023 DRAFT CHOICES											
Rd	Name	Pos	College									
1	<b>Emmanuel Forbes</b>	CB	Mississippi State									
2	Jartavius Martin	DB	Illinois									
	Ricky Stromberg	С	Arkansas									
4	Braeden Daniels	T	Utah									
5	K.J. Henry	DE	Clemson									
6	Chris Rodriguez	RB	Kentucky									
7	Andre Jones	DE	Louisiana-Lafayette									





#### **2022 TEAM RECORD**

	R SEASON (8-8-1)	5 "
Date	Opponent	Result
Sept. 11	JACKSONVILLE	W 28-22
Sept. 18	at Detroit	L 27-36
Sept. 25	PHILADELPHIA	L 8-24
Oct. 2	at Dallas	L 10-25
Oct. 9	TENNESSEE	L 17-21
Oct. 13	at Chicago	W 12-7
Oct. 23	GREEN BAY	W 23-21
Oct. 30	at Indianapolis	W 17-16
Nov. 6	MINNESOTA	L 17-20
Nov. 14	at Philadelphia	W 32-21
Nov. 20	at Houston	W 23-10
Nov. 27	ATLANTA	W 19-13
Dec. 4	at N.Y. Giants (OT)	T 20-20
Dec. 18	N.Y. GIANTS	L 12-20
Dec. 24	at San Francisco	L 20-37
Jan. 1	CLEVELAND	L 10-24
Jan. 8	DALLAS	W 26-6

 SCORE BY PERIODS

 Team
 54
 93
 71
 103
 0
 321

 Opponents
 59
 107
 80
 97
 0
 343

#### **2022 TEAM STATISTICS**

LULL ILAW SIAI	131103	
	Team	Opp.
Total First Downs	339	286
Rushing	124	102
Passing	184	155
Penalty	31	29
3rd Down: Made/Att	81/230	67/210
3rd Down Pct.	35.2	31.9
4th Down: Made/Att	12/25	12/25
4th Down Pct.	48.0	48.0
Possession Avg.	33:02	26:58
Total Net Yards	5615	5178
Avg. Per Game	330.3	304.6
Total Plays	1140	998
Avg. Per Play	4.9	5.2
Net Yards Rushing	2143	1926
Avg. Per Game	126.1	113.3
Total Rushes	538	441
Net Yards Passing	3472	3252
Avg. Per Game	204.2	191.3
Sacked/Yards Lost	48/311	43/279
Gross Yards	3783	3531
Att./Completions	554/344	514/308
Completion Pct.	62.1	59.9
Had Intercepted	16	9
Punts/Average	83/46.8	87/47.6
Net Punting Avg.	83/43.0	87/43.2
Penalties/Yards	92/805	85/707
Fumbles/Ball Lost	21/7	17/9
Touchdowns	36	38
Rushing	9	10
Passing	24	26
Returns	3	2

#### 2022 INDIVIDUAL STATISTICS

2022 INDIVIDUAL STATISTICS												
PASSING	Att	Cmp	Yds	Cmp%	Yds/Att	TD	TD%	Int	Int%	LG	Sk/Lost	Rtng
Wentz	276	172	1755	62.3	6.36	11	4.0	9	3.3	75t	26/159	80.2
Heinicke	259	161	1859	62.2	7.18	12	4.6	6	2.3	61	19/141	89.6
Howell	19	11	169	57.9	8.89	1	5.3	1	5.3	52	3/11	83.0
Team	554	344	3783	62.1	6.83	24	4.3	16	2.9	75t	48/311	84.7
Opponents	514	308	3531	59.9	6.87	26	5.1	9	1.8	61	43/279	90.2

	TD	TD	TD.	TD				
SCORING	Tot	Rul	Rec	Rt	PAT	FG	Saf	Pts
Slye	0	0	0	0	24/28	25/30	0	99
Dotson	7	0	7	0			0	44
Gibson	5	3	2	0			0	30
McLaurin	5	0	5	0			0	30
Samuel	5	1	4	0			0	30
Robinson	3	2	1	0			0	18
Brown	2	0	2	0			0	12
Fuller	2	0	0	2			0	12
Bates	1	0	1	0			0	6
Heinicke	1	1	0	0			0	6
Howell	1	1	0	0			0	6
Milne	1	0	1	0			0	6
Thomas	1	0	1	0			0	6
Toohill	1	0	0	1			0	6
Wentz	1	1	0	0			0	6
McKissic	0	0	0	0			0	2
Payne	0	0	0	0			1	2
Team	36	9	24	3	24/28	25/30	1	321
Opponents	38	10	26	2	35/37	26/29	1	343
2-Pt Conv:	Dots	on,	Мск	İSS	ic. Tea	m 2-7.		
Opponents	0-1.							

RUSHING	No.	Yds	Avg	LG	TD
Robinson	205	797	3.9	24	2
Gibson	149	546	3.7	20	3
Samuel	38	187	4.9	21	1
Williams	37	152	4.1	23	0
Heinicke	28	96	3.4	15	1
McKissic	22	95	4.3	33	0
Wentz	22	86	3.9	18	1
Patterson	17	78	4.6	14	0
Howell	5	35	7.0	10	1
McLaurin	7	29	4.1	12	0
Rogers	2	26	13.0	24	0
Brown	1	15	15.0	15	0
Bonnafon	3	8	2.7	5	0
Dotson	2	-7	-3.5	3	0
Team	538	2143	4.0	33	9
Opponents	441	1926	4.4	71t	10

Opponents	441	1926	4.4	/11	10
RECEIVING	No.	Yds	Avg	LG	TD
McLaurin	77	1191	15.5	52	5
Samuel	64	656	10.3	49t	4
Gibson	46	353	7.7	26	2
Thomas	39	323	8.3	27	1
Dotson	35	523	14.9	61	7
McKissic	27	173	6.4	14	0
Bates	14	108	7.7	20	1
Robinson	9	60	6.7	18	1
Sims	8	89	11.1	21	0
Williams	7	40	5.7	21	0
Milne	6	37	6.2	12	1
Brown	5	143	28.6	75t	2
Rogers	5	64	12.8	23	0
C.Turner	2	23	11.5	18	0
Team	344	3783	11.0	75t	24
Opponents	308	3531	11.5	61	26

INTERCEPTIONS	No.	Yds	Avg	LG	TD
Forrest	4	1	0.3	1	0
Fuller	3	66	22.0	37t	2
Allen	1	1	1.0	1	0
Johnson	1	0	0.0	0	0
Team	9	68	7.6	37t	2
Opponents	16	141	8.8	63t	1

PUNTING	No.	Yds	Avg	Net	TΒ	In20	LG	В
Way	83	3885	46.8	43.0	5	37	68	0
Team	83	3885	46.8	43.0	5	37	68	0
Opponents	87	4137	47.6	43.2	2	34	66	0

PUNT						
RETURNS	Ret	FC	Yds	Avg	LG	TD
Milne	40	22	311	7.8	19	0
Erickson	4	4	25	6.3	13	0
Team	44	26	336	7.6	19	0
Opponents	34	26	219	6.4	23	0

KICKOFF					
RETURNS	No.	Yds	Avg	LG	TD
Gibson	21	486	23.1	45	0
Milne	15	300	20.0	33	0
Patterson	4	97	24.3	27	0
Williams	1	19	19.0	19	0
Team	41	902	22.0	45	0
Opponents	15	350	23.3	52	0

Орропена		10	200 20	.0 02	U
FIELD GOALS	1-19	20-29	30-39	40-49	50+
Slye	1/1	8/8	4/5	8/10	4/6
Team	1/1	8/8	4/5	8/10	4/6
Onnonents	0/0	9/9	6/7	8/8	3/5

SACKS         N           Payne         11           Sweat         8           Allen         7           Obada         9           Davis         3           Smith-Williams         3           St-Juste         2           Curl         1           Johnson         1           Mayo         1           Toohill         1	3.0 7.5 1.0 3.0 3.0 1.0 1.0
	3.0





#### 2023 COACHING STAFF

Ron Rivera, Head Coach

Pro Career: Became the 30th coach in Washington history on Jan. 1, 2020. In eight-plus seasons with the Carolina Panthers, Rivera guided the team to a Super Bowl appearance, an NFC Championship and three NFC South titles. He is a two-time (2013 and 2015) Associated Press NFL Coach of the Year award winner. Rivera inherited a 2-14 Carolina team as a rookie head coach in 2011 and guided it back to relevance with four playoffs appearances in a five-year span (2013-17). In 2015, Rivera led the Panthers to the second Super Bowl appearance in team history following a franchise-best 15-1 record and a third consecutive NFC South championship. In the process, Carolina became the fourth team in the Super Bowl era to start a season 14-0, joining the 1972 Miami Dolphins, 2007 New England Patriots and 2009 Indianapolis Colts. Carolina's 18-game regular-season winning streak was the longest in NFC history. In 2014, the Panthers became the first team since 1970 to overcome a six-game losing streak and win its division. In 2013, Rivera directed Carolina to 12 wins, the NFC South title and its first playoff appearance since 2008. Before joining Washington, Rivera coached for the Panthers (2011-19), San Diego Chargers (2007-10), Chicago Bears (2004-06, 1997-98) and Philadelphia Eagles (1999-2003). In 2006, the Bears defense led the NFL with 44 takeaways, helping propel Chicago to an appearance in Super Bowl XLI. He is just the third Latino head coach in NFL history, joining Tom Flores (Oakland Raiders 1979-87 and Seattle Seahawks 1992-94) and Tom Fears (New Orleans Saints 1967-70). Career record: 86-77-1. Background: Linebacker California (1980-83). Finished as the school's all-time leader in sacks (22) and tackles (336). Played with the Chicago Bears (1984-92), primarily as an outside linebacker. He was a member of the 1985 Super Bowl XX winning team. Personal: Born Jan. 7, 1962, in Fort Ord, Calif. He and his wife, Stephanie, have two children-Christopher and Courtney.

#### ASSISTANT COACHES

Juan Castillo, run game coordinator; born Oct. 8, 1959, Port Isabel, Texas. Linebacker Texas A&I 1977-80. Pro linebacker San Antonio Gunslingers (USFL) 1984-85. College coach: Texas A&M-Kingsville 1982-85 and 1990-94, Michigan 2019. Pro coach: Philadelphia Eagles 1995-2012, Baltimore Ravens 2013-16. Buffalo Bills 2017-18, Chicago Bears 2020-21. Joined Commanders in 2022.

Jack Del Rio, defensive coordinator; born April 4, 1963, Castro Valley, Calif. Linebacker Southern California 1983-84. Pro linebacker New Orleans Saints 1985-86, Kansas City Chiefs 1987-88, Dallas Cowboys 1989-91, Minnesota Vikings 1992-95. No college coaching experience. Pro coach: New Orleans Saints 1997-98, Baltimore Ravens 1999-2001, Carolina Parnthers 2002, Jacksonville Jaguars 2003-11 (head coach), Denver Broncos 2012-14, Oakland Raiders 2015-17 (head coach). Joined Washington in 2020.

Luke Del Rio, assistant quarterbacks/offensive quality control: born Nov. 6, 1994, Minneapolis, Minn. Quarterback Alabama 2013, Oregon State 2014 and Florida 2015-17. No pro playing experience. No college coaching experience. Pro coach: Joined Washington in 2020.

Chad Englehart, strength and conditioning; born June 5, 1981, New Orleans, La. Attended Southeastern Louisiana. No college or pro playing experience. College coach: New Orleans 2006. Pro coach: Florida Tuskers (UFL) 2009. Joined Washington in 2010.

Bobby Engram, wide receivers; born Jan. 7, 1973; Camden, S.C. Wide receiver Penn State 1991-95. Pro wide receiver Chicago Bears 1996-2000, Seattlle Seahawks 2001-08, Kansas City Chiefs 2009. College coach: Wisconsin 2022. Pro coach: San Francisco 49ers 2011, Pittsburgh Steelers 2012-13, Baltimore Ravens 2014-21. Joined Washington in 2023.

Cristian Garcia, assistant defensive backs/nickel coach: Linebacker Florida 2015-17. No pro playing experience. College coach: Nevada-Las Vegas 2018-19, Georgia Tech 2020. Pro coach: Joined Commanders in 2021.

Ben Jacobs, assistant special teams; April 17, 1988, Las Vegas, Nev. Linebacker Fresno State 2008-11. Pro linebacker: Cleveland Browns 2011-12, Carolina Panthers 2013-19. No college coaching experience. Pro coach: Joined Washington in 2020.

Randy Jordan, running backs; born June 6, 1970, Henderson, N.C. Running back North Carolina 1989-92. Pro running back Los Angeles/Oakland Raiders 1993 and 1998-2002, Jacksonville Jaguars 1995-97. College coach: Nebraska 2004-07, Texas A&M 2008-11, North Carolina 2012-13. Pro coach: Oakland Raiders 2003. Joined Washington in 2014.

Nate Kaczor, special teams coordinator; born April 8, 1967, Scott City, Kan. Center Utah State 1987-89. No pro playing experience. College coach: Utah State 1991-99, Nebraska-Kearney 2000-03, Idaho 2004-05, Louisiana-Monroe 2006-07. Pro coach: Jacksonville Jaguars 2008-11, Tennessee Titans 2012-15, Tampa Bay Buccaneers 2016-18. Joined Washington in 2019.

Ryan Kerrigan, assistant defensive line; born Aug. 16, 1988; Muncie, Ind. Defensive lineman Purdue 2007-10. Pro defensive lineman/linebacker Washington 2011-20, Philadelphia Eagles 2021. No college coaching experience. Pro coach: Joined Washington in 2022.

Jennifer King, assistant running backs; born Aug. 6, 1986. Played basketball and softball Guilford College 2002-06. Pro quarterback/wide receiver Carolina Phoenix (WFA) 2006-17, New York Sharks (WFA) 2018, D.C. Divas (WFA) 2019. College coach: Greensboro College (basketball) 2006-16, Johnson & Wales Charlotte (basketball) 2016-18 (head coach), Dartmouth 2019. Pro coach: Carolina Panthers 2018-19, Arizona Hotshots (AAF) 2018-19. Joined Washington in 2020.

Kavan Latham, asst. strength and conditioning; born Dec. 5, 1988, Delran, N.J. Defensive tackle College of New Jersey 2007-10. No pro playing experience. College coach: College of New Jersey 2010-11. Pro coach: New York Jets 2014-16. Joined Washington in 2017

Brett Nenaber, director of athletic performance; born Jan. 28, 1985, Tempe Ariz. Safety Arizona State 2007. No pro playing experience. College coach: Arizona State 2010-12. Pro coach: Carolina Panthers 2013-19. Joined Washindton in 2020.

Tavita Pritchard, quarterbacks. Born Feb. 20, 1987. Quarterback Stanford 2006-09. No pro playing experience. College coach: Stanford 2010-22. Pro coach: Joined Washington in 2023.

Tyrae Reid Jr., offensive assistant. Quarterback Bowie State 2009-12. No pro playing experience. College coach: McDaniel College 2014-15, Bowie State 2015-20. Pro coach: Joined Washington in 2022

Vincent Rivera, assistant linebackers/defensive quality control; born Dec. 23, 1993, Cypress, Calif. Running back San Diego 2012-13 and California 2014-16. No pro playing experience. No college coaching experience. Pro coach: Carolina Panthers 2018-19. Joined Washinqton in 2020.

Richard Rodgers, senior defensive assistant/ safeties; born Oct. 28, 1961; St. Louis, Mo. Defensive back California 1980-83. Pro linebacker/wide receiver Chicago Bruisers (AFL) 1987, Denver Dynamite (AFL) 1987, Los Angeles Cobras (AFL) 1988, Sacramento Attack (AFL) 1992. College coach: Diablo Valley (Calif.) C.C. 1989-94, San Jose State, 1995-96, Portland State 1997-2000, New Mexico State 2001-04, Holy Cross 2005-11. Pro coach: Carolina Panthers 2012-19. Joined Washington in 2020

Steve Russ, linebackers; born Sept. 16, 1972, Lake Forest, Minn. Linebacker Air Force 1990-94. Pro linebacker Denver Broncos 1997-2000. College coach: Ohio 2001-04, Syracuse 2005-07, Wake Forest 2008-11, Air Force 2012-17. Pro coach: Carolina Panthers 2018-19. Joined Washington in 2020.

Jake Sankal, assistant strength and conditioning/nutritionist: born Sept. 6, 1985, Mentor, Ohio. Attended Wooster. No college or pro playing experience. No college coaching experience. Pro coach: Joined Washington in 2016.



Todd Storm, tight ends; born March 8, 1989, Laurium, Mich. Defensive end Michigan Tech 2009-12. Pro defensive end Cleveland Gladiators (AFL) 2013. College coach: Michigan Tech 2014, Central Michigan 2015-16, Michigan 2017. Pro coach: Carolina Panthers 2018-19. Joined Washington in

Shane Toub, offensive quality control; born Nov. 15, 1993; Gurnee, III. Offensive line Dayton 2013-16. No pro playing experience. College coach: Illinois 2017. Pro coach: Chicago Bears 2018-21, Kansas City Chiefs 2022. Joined Washington in 2023.

Brent Vieselmeyer, defensive backs. Linebacker Redlands and Concordia (Wis.) 1995-98. No pro playing experience. College coach: Houston Baptist 2013-14, Kansas 2018. Pro coach: Oakland Raiders 2015-18. Joined Washington in 2020.

Travelle Wharton, offensive line; born May 19, 1981, Greenville, S.C. Offensive lineman South Carolina 2000-03. Pro offensive lineman Carolina Panthers 2004-11 and 2013, Cincinnati Bengals 2012. College coach: South Carolina 2015. Pro coach: Carolina Panthers 2018-19. Joined Washington in 2020.

Ken Zampese, senior offensive advisor/game management; born July 19, 1967, Santa Monica, Calif. Wide receiver/kick returner San Diego 1985-88. No pro playing experience. College coach: San Diego 1989, Southern California 1990-91, Northern Arizona 1992-95, Miami (Fla.) 1996-97, Florida 2019. Pro coach: Philadelphia Eagles 1998, Green Bay Packers 1999, St. Louis Rams 2000-02, Cincinnati Bengals 2003-2017, Cleveland Browns 2018. Joined Washington in 2020.

Jeff Zgonina, defensive line. Defensive tackle Purdue 1989-92. Pro defensive tackle Pittsburgh Steelers 1993-94, Carolina Panthers 1995, Atlanta Falcons 1996, St. Louis Rams 1997 and 1999-2002, Indianapolis Colts 1998, Miami Dolphins 2003-06, Houston Texans 2007-09. No college coaching experience. Pro coach: Houston Texans 2013, New York Giants 2016, San Francisco 49ers 2017-18. Joined Washington in 2020.

#### **RECORD HOLDERS**

#### INDIVIDUAL RECORDS—CAREER

Rushing (Yds.) Passing (Yds.) Passing (TDs) Receiving (No.) Receiving (Yds.) Interceptions Punting (Avg.) Punt Return (Avg.) Kickoff Return (Avg.) Field Goals Touchdowns (Tot.) Points *Sacks	John Riggins, 1976-79, 1981-85
*Sacks	Ryan Kerrigan, 2011-1995.5

#### INDIVIDUAL RECORDS—SINGLE SEASON

INDIVIDUAL RECORD	3—3INGLE SEASON	
Rushing (Yds.)	Alfred Morris, 2012	,613
Passing (Yds.)	Kirk Cousins, 2016	,917
Passing (TDs)	Sonny Jurgensen, 1967	31
Receiving (No.)	Pierre Garçon, 2013	.113
Receiving (Yds.)	Santana Moss, 2005	,483
Interceptions	Dan Sandifer, 1948	13
Punting (Avg.)	Sammy Baugh, 1940 **	51.4
Punt Return (Avg.)	Johnny Williams, 1952	15.3
Kickoff Return (Avg.)	Mike Nelms, 1981	.29.7
Field Goals	Dustin Hopkins, 2016	34
Touchdowns (Tot.)	John Riggins, 1983	24
Points	Mark Moseley, 1983	.161
*Sacks	Dexter Manley, 1986	.18.5

#### INDIVIDUAL RECORDS—SINGLE GAME

INDIVIDUAL RECORD	3—3INGLE GAIVIL	
Rushing (Yds.)	Gerald Riggs, 9-17-89	.221
Passing (Yds.)	Brad Johnson, 12-26-99	471
Passing (TDs)	Sammy Baugh, 10-31-43, 11-23-47	6
<b>.</b> ,	Mark Rypien, 11-10-91	
Receiving (No.)	Roy Helu, 11-6-11	
Receiving (Yds.)	Anthony Allen, 10-4-87	
Interceptions	Sammy Baugh, 11-14-43	.**4
,	Dan Sandifer, 10-31-48	.**4
	DeAngelo Hall, 10-24-10	.**4
Field Goals	Many times	5
	Last time by Dustin Hopkins, 9-25-16	
Touchdowns (Tot.)	Dick James, 12-17-61	4
	Larry Brown, 12-16-73	4
Points	Dick James, 12-17-61	
	Larry Brown, 12-16-73	.24
*Sacks	Dexter Manley, 10-2-88	.4.0
	Ken Harvey, 11-23-97	.4.0
	Phillip Daniels, 12-18-05	.4.0
	Brian Orakpo, 12-13-09	.4.0
	Ryan Kerrigan, 9-14-14	.4.0

\*Sacks became an official statistic in 1982 \*\*NFL Record





2022	VETERA	IN DOSTED	

202	2023 VETERAN ROSTER									
١					D:	NFL	0.11			'22 Games/
No.	Name	Pos.			Birthdate		College	Hometown	How Acq.	Starts
93	Allen, Jonathan		6-3	300		7	Alabama	Ashburn, Va.	D1-17	16/16
92	Anderson, Abdullah		6-4	295		5	Bucknell	Atlantic City, N.J.	FA-23	16/8*
30	Apke, Troy		6-1	205		6	Penn State	Pittsburgh, Pa.	FA-22	2/0
48	Armah, Alex	RB	6-1	255		7	West Georgia	Lawrenceville, Ga.	FA-22	3/0
64 57	Bada, David		6-4 6-2	293	4/24/1995 11/13/1996	3 5	(none) Utah	Munich, Germany	FA-22 FA-23	2/0 17/11*
87	Barton, Cody Bates, John	LB TE	6-6	256		3	Boise State	Salt Lake City, Utah Lebanon, Ore.	D4-23	16/7
56	Bradley-King, William		6-4		12/22/1997	3	Baylor	Kansas City, Mo.	D7a-21	1/0
12	Brissett, Jacoby		6-4		12/11/1992	8	North Carolina State	West Palm Beach, Fla.	FA-23	16/11*
2	Brown, Dyami		6-0	185	11/1/1999	3	North Carolina	Charlotte, N.C.	D3b-21	15/0
35	Butler, Percy		6-0	190	5/5/2000	2	Louisiana	Plaquemine, La.	D4-22	15/0
40	Castro-Fields, Tariq		6-1	197		2	Penn State	Upper Marlboro, Md.	W(SF)-22	2/0
77	Charles, Saahdig	G/T	6-4	322	7/26/1999	4	LSU	New Orleans, La.	D4a-20	13/3
54	Cheeseman, Camaron	LS	6-4	230	4/26/1998	3	Michigan	New Albany, Ohio	D6-21	17/0
76	Cosmi, Sam	T	6-7	309	2/16/1999	3	Texas	Humble, Texas	D2-21	14/6
31	Curl, Kamren	S	6-2	198	3/3/1999	4	Arkansas	San Diego, Calif.	D7a-20	12/12
3	Dantzler Sr., Cameron	CB	6-2	190	11/3/1998	4	Mississippi State	Hammond, La.	W(Min)-23	10/9*
52	Davis, Jamin	LB	6-4		12/12/1998	3	Kentucky	Honolulu, Hawaii	D1-21	16/15
1	Dotson, Jahan		5-11		3/22/2000	2	Penn State	Nazareth, Pa.	D1-22	12/10
46	Eifler, Milo	LB	6-1	228	2/13/1998	3	Illinois	Oakland, Calif.	FA-21	10/0
22	Forrest, Darrick		6-0	200		3	Cincinnati	Columbus, Ohio	D5-21	17/11
16	Fromm, Jake			215		3	Georgia	Warner Robins, Ga.	FA-22	0/0
29	Fuller, Kendall	CB	5-11			8	Virginia Tech	Baltimore, Md.	UFA(KC)-20	17/17
63 24	Gates, Nick Gibson, Antonio	C RB	6-6 6-2	221	11/27/1995 6/23/1998	5 4	Nebraska Memphis	Las Vegas, Nev. Stockbridge, Ga.	FA-23 D3-20	10/8* 15/6
45	Harris, DeJon	LB	6-0	245		4	Arkansas	New Orleans, La.	FA-22	5/0
80	Hodges, Curtis		6-8	240	7/3/1999	2	Arizona State	Mesa, Ariz.	FA-22	0/0*
34	Holmes, Christian	CB	6-1		11/14/1997	2	Oklahoma State	Leland, Miss.	D7b-22	17/2
14	Howell, Sam	QB	6-1	225	11/16/2000	2	North Carolina	Waynesville, N.C.	D5a-22	1/1
47	Hudson, Khaleke	LB	6-0	220	12/6/1997	4	Michigan	McKeesport, Pa.	D5b-20	13/1
36	Johnson, Danny	CB	5-9	181	11/17/1995	6	Southern	Jackson, La.	FA-18	11/4
60	Jones-Smith, Jaryd		6-7	345	9/3/1995	5	Pittsburgh	Camden, N.J.	FA-23	0/0*
19	Kemp, Marcus	WR		208		7	Hawaii	Ogden, Utah	FA-23	3/0*
69	Larsen, Tyler		6-4	325	7/8/1991	8	Utah State	Salt Lake City, Utah	FA-21	9/8
72 78	Leno Jr., Charles Lucas, Cornelius	T T	6-3	307 327		10 10	Boise State	Oakland, Calif	FA-21	17/17 16/12
98	Mathis, Phidarian	DT	6-8 6-4	312		2	Kansas State Alabama	New Orleans, La. Wisner, La.	UFA(Chi)-20 D2-22	1/0*
51	Mayo, David			240		9	Texas State	Scappoose, Ore.	FA-21	13/3
83	McGowan, Kyric		5-11		11/1/1999	2	Georgia Tech	Dalton, Ga.	FA-22	2/0
17	McLaurin, Terry	WR		210		5	Ohio State	Indianapolis, Ind.	D3-19	17/17
15	Milne, Dax	WR	6-1	190	6/23/1999	3	Brigham Young	South Jordan, Utah	D7c-21	15/1
67	Monteiro, Aaron	T	6-6	315	3/25/1997	3	Boston College	Brockton, Mass.	FA-22	0/0
68	Norwell, Andrew	G	6-6		10/25/1991	10	Ohio State	Cincinnati, Ohio	FA-22	16/16
97	Obada, Efe		6-6		4/13/1992	5	(none)	Nigeria	FA-22	17/1
32	Patterson, Jaret	RB	5-9		12/23/1999	3	Buffalo	Glendale, Md.	FA-21	3/0
75 94	Paul, Chris	G	6-4	324	11/19/1998	2	Tulsa Alabama	Houston, Texas	D7a-22 D1-18	1/1 17/17
79	Payne, Daron Potoae, Benning		6-3 6-3	290		4	Washington	Irondale, Ala. DuPont, Wash.	FA-22	2/0
39	Reaves, Jeremy	S	5-11		8/29/1996	6	South Alabama	Pensacola, Fla.	FA-18	17/3
91	Ridgeway, John		6-5	321	5/7/1999	2	Arkansas	Bloomington, III.	W(Dal)-22	15/4
8	Robinson Jr., Brian	RB	6-1	225	3/22/1999	2	Alabama	Tuscaloosa, Ala.	D3-22	12/9
88	Rogers, Armani	TE	6-5	225	12/4/1997	2	Ohio	Los Angeles, Calif.	FA-22	11/3
73	Roullier, Chase		6-4	312		7	Wyoming	Burnsville, Minn.	D6a-17	2/2
10	Samuel, Curtis		5-11			7	Ohio State	Brooklyn, N.Y.	UFA(Car)-21	17/12
66	Scott, Trent		6-5	320		6	Grambling State	Huntsville, Ala.	FA-23	8/1*
6	Slye, Joey		5-11			5	Virginia Tech	Albuquerque, N.M.	FA-21	17/0
96 25	Smith-Williams, James		6-3	265		4	North Carolina State Minnesota	Raleigh, N.C.	D7b-20	14/14
61	St-Juste, Benjamin Sutherland, Keaton		6-3 6-5	200 315	9/8/1997 2/12/1997		Texas A&M	Montreal, Quebec, Canada Flower Mound, Texas	D3a-21 FA-22	12/12 0/0
90	Sweat, Montez		6-6	262		5	Mississippi State	Stone Mountain, Ga.	D1b-19	17/17
82	Thomas, Logan		6-6		7/1/1991	10	Virginia Tech	Lynchburg, Va.	UFA(Det)-20	
95	Toohill, Casey		6-5	250		4	Stanford	San Diego, Calif.	W(Phi) -20	16/0
85	Turner, Cole		6-6	240			Nevada	Clackamas, Ore.	D5b-22	10/2
5	Way, Tress		6-1			10	Oklahoma	Tulsa, Okla.	W(Chi)-14	17/0
37	Wildgoose, Rachad		5-10			3	Wisconsin	Miami, Fla.	W(NYJ)-22	15/3
41	Williams, Jonathan	RB	5-11			8	Arkansas	Dallas, Texas	FA-21	13/2
71	Wylie, Andrew			304		6	Eastern Michigan	Laporte, Mich.	FA-23	17/17*
99	Young, Chase	DE	6-5	265	4/14/1999	4	Ohio State	Upper Marlboro, Md.	D1-20	3/2

2023 NFL Record & Fact Book







\* Anderson played 16 games with Atlanta; Barton played 17 games with Seattle; Brissett played in 16 games with Cleveland; Dantzler played 10 games with Minnesota; Gates played 10 games with the New York Giants; Jones-Smith last active with Baltimore in '21; Kemp played three games with Kansas City; Scott played eight games with Pittsburgh; Wylie played 17 games with Kansas City.

Players lost through unrestricted free agency (five): QB Taylor Heinicke (ATL, nine games in '22); LB Cole Holcomb (PIT, seven); G Wes Martin (CLE, six); G Wes Schweitzer (NYJ, seven); WR Cam Sims (LV, 17).

Also played with Commanders in '22—DB William Jackson (four games), DT Donovan Jeter (one), C Nick Martin (four), S Bobby McCain (17), G Trai Turmer (16), QB Carson Wentz (eight).

#### **FIRST-YEAR ROSTER**

FIRST-TEAR ROS	ILK						
Name	Pos.	Ht.	Wt.	Birthdate	College	Hometown	How Acq.
Akingbulu, Alex (1)	T	6-5	300	12/28/1997	Fresno State	Carson, Calif.	FA-22
Allen, Kazmeir	WR	5-9	175	2/29/2000	UCLA	Tulare, Calif.	FA
Bowens, Zion	WR	6-1	185	8/13/1999	Hawaii	Long Beach, Calif.	FA
Brooks, Mason	OL	6-6	315	10/11/1999	Mississippi	Cedar Park, Texas	FA
Daniels, Braeden	T	6-4	297	8/22/2000	Utah	Carrollton, Texas	D4
DeMorat, Tim	QB	6-4	220	10/18/1999	Fordham	Merritt Island, Fla.	FA
Fields, DaMarcus (1)	CB	6-0	200	3/11/1998	Texas Tech	Taylor, Texas	FA-22
Forbes Jr., Emmanuel (1)	CB	6-0	173	1/13/2001	Mississippi State	Grenada, Miss.	D1
Gardner, Ferrod (1)	LB	6-1	215	3/26/1997	Louisiana	Dayton, Ohio	FA
Henderson, Xavier	S	6-1	210	7/12/1999	Michigan State	Reynoldsburg, Ohio	FA
Henry, K.J.	DE	6-4	255	1/27/1999	Clemson	Winston Salem, N.C.	D5
Jones Jr., Andre	DE	6-5	258	10/25/1998	Louisiana	Varnado, La.	D7
Laufenberg, Nolan (1)	G	6-3	315	3/25/1999	Air Force	Castle Rock, Colo.	FA-21
Martin, Jartavius	DB	6-0	195	4/17/2000	Illinois	Lehigh Acres, Fla.	D2
Pryor, Joshua	DE	6-4	280	10/25/1999	Bowie State	Baltimore, Md.	FA
Rodriguez Jr., Chris	RB	5-11	224	9/26/1999	Kentucky	McDonough, Ga.	D6
Sample, Jalen	WR	6-6	200	3/19/1999	Minnesota State	Onalaska, Wis.	FA
Smith, Kendall	S	6-1	205	1/3/1999	Illinois	Bolingbrook, III.	FA
Stirgus, DJ	CB	6-1	202	9/8/2000	Missouri Western	Benton, Ark.	FA
Stromberg, Ricky	C/G	6-4	313	11/10/2000	Arkansas	Tulsa, Okla.	D3
Tinsley, Mitchell	WR	6-1	205	9/15/1999	Penn State	Lee's Summit, Mo.	FA
Tremayne, Brycen	WR	6-4	212	11/18/1999	Stanford	Los Angeles, Calif.	FA
Whiteside, Nick	CB	6-1	200	5/1/2000	Saginaw Valley State	Auburn Hills, Mich.	FA

The term <u>NFL Rookie</u> is defined as a player who is in his first season of professional football and has not been on the roster of another professional football team for any regular-season or postseason games. A <u>Rookie</u> is designated by an "R" on NFL rosters. Players who have been active in another professional football league or players who have NFL experience, including either preseason training camp or being on an Active List or Inactive List, or on Reserve/Injured or Reserve/Physically Unable to Perform for fewer than six regular-season games, are termed <u>NFL First-Year Players</u>. An <u>NFL First-Year Player</u> is designated by a "1" on NFL rosters. Thereafter, a player is credited with an additional year of experience for each season in which he accumulates six games on the Active List or Inactive List, or on Reserve/Injured or Reserve/Physically Unable to Perform.





# 2022 Season in Review

Trades	238
Preseason Standings and Results, 2022	241
Regular-Season Standings and Results, 2022	242
Week-by-Week Standings, 2022	245
Players of the Week, Month, 2022	251
Pro Football Awards, 2022	252
All-Pro Teams, 2022	252
Attendance, 2022	253
Top Rushing, Passing, Receiving, and Sack Performances, 2022	254
Team and Individual Statistics 2022	256





# -

#### **TRADES**

#### **2022 TRADES**

(since June 1, 2022)

Carolina's fourth-round selection in 2024 from the Panthers to Cleveland for QB **Baker Mayfield** (July 12).

Chicago's seventh-round selection in 2024 from the Bears to New England for WR N'Keal Harry (July 13).

Miami's seventh-round selection in 2023 (#238) and TE Adam Shaheen from the Dolphins to Houston for the Texans' sixth-round selection in 2023 (#179) (Aug. 10).

- TE J.J. Arcega-Whiteside from Philadelphia to Seattle for S Ugochukwu Amadi (Aug. 15).
- S Tyree Gillespie from Las Vegas conditionally to Tennessee for the Titans' seventh-round selection in 2024 (Aug. 17).
- QB **Nick Mullens** from Las Vegas to Minnesota for the Vikings' seventh-round selection in 2024 (Aug. 22).
- G Cody Ford from Buffalo to Arizona for the Cardinals' fifth-round selection in 2023 (#137) (Aug. 22).
- G Cole Van Lanen from Green Bay to Jacksonville for the Jaguars' seventh-round selection in 2023 (#242) (Aug. 23).

Tennessee's sixth-round selection in 2024 from the Titans to Philadelphia for the Eagles' seventh-round selection in 2024 and S Ugochukwu Amadi (Aug. 24).

Carolina's seventh-round selection in 2023 (#226) and the Panthers' sixth-round selection in 2024 from the Panthers to Jack-sonville for WR Laviska Shenault (Aug. 30).

Tennessee's fifth-round selection in 2024 from the Titans to Carolina for T Dennis Daley and the Panthers' seventh-round selection in 2024 (Aug. 30).

Indianapolis' sixth-round selection in 2023 (#181) from the Colts to Tampa Bay for the Buccaneers' seventh-round selection in 2023 (#236) and LB **Grant Stuard** (Aug. 30).

Minnesota's seventh-round selection in 2023 (#241) and LB Malik Reed from Denver to Pittsburgh for the Steelers' sixth-round selection in 2023 (#195) (Aug. 30).

S Chauncey Gardner-Johnson and New Orleans' seventh-round selection in 2025 to Philadelphia for the Eagles' fifthround selection in 2023 (#165) and Tennessee's sixth-round selection in 2024 (Aug. 30). CB Trayvon Mullen from Las Vegas to Arizona for the Cardinals' sixth-round selection in 2023 (#180) (Aug. 30).

T Jesse Davis from Minnesota conditionally to Pittsburgh for the Steelers' seventh-round selection in 2025 (Aug. 30).

Minnesota's sixth-round selection in 2023 (#201) from the Vikings to Houston for DT Ross Blacklock and the Texans' seventh-round selection in 2023 (#219) (Aug. 30).

Houston's seventh-round selection in 2023 (#219) and Minnesota's fifth-round selection in 2024 from the Vikings to Philadelphia for WR Jalen Reagor (Aug. 31).

Las Vegas' sixth-round selection in 2024 from the Raiders to New England for T **Justin Herron** and the Patriots' seventh-round selection in 2024 (Sept. 21).

LB **Deion Jones** and Atlanta's seventhround selection in 2024 from the Falcons to Cleveland for the Browns' sixth-round selection in 2024 (Oct. 10).

Arizona's sixth-round selection in 2024 and the Cardinals' seventh-round selection in 2025 from the Cardinals to Carolina for WR Robbie (Chosen) Anderson (Oct. 17).

San Francisco's second-round selection in 2023 (#61), the 49ers' third-round selection in 2023 (#93), the 49ers' fourth-round selection in 2023 (#132) and the 49ers' fifth-round selection in 2024 from the 49ers to Carolina for RB Christian McCaffrey (Oct. 21).

New York Jets' fifth-round selection in 2023 (#143) from the Jets to Jacksonville for RB James Robinson (Oct. 25).

Dallas' sixth-round selection in 2023 (#204) from the Cowboys to Las Vegas for NT **Johnathan Hankins** and the Raiders' seventh-round selection in 2024 (Oct. 25).

LB Robert Quinn from Chicago to Philadelphia for the Eagles' fourth-round selection in 2023 (#133) (Oct. 27).

Kansas City's third-round selection in 2023 (#100) and the Chiefs' sixth-round selection in 2023 (#209) from the Chiefs to New York Giants for WR Kadarius Toney (Oct 27)

LB Roquan Smith from Chicago to Baltimore for the Ravens' second-round selection in 2023 (#53), the Ravens' fifth-round selection in 2023 (#157) and LB A.J. Klein (Nov. 1).

Detroit's fourth-round selection in 2023 (#119), the Lions' fifth-round selection in 2024 and TE T.J. Hockenson to Minnesota

for the Vikings' second-round selection in 2023 (#55) and the Vikings' third-round selection in 2024 (Nov. 1).

Chicago's second-round selection in 2023 (#32) from the Bears to Pittsburgh for WR Chase Claypool (Nov. 1).

Miami's fifth-round selection in 2023 (#155) from the Dolphins to San Francisco for RB Jeffery Wilson (Nov. 1).

CB William Jackson from Washington conditionally to Pittsburgh for the Steelers' seventh-round selection in 2025 (Nov. 1).

Denver's fifth-round selection in 2025 and LB **Bradley Chubb** from the Broncos to Miami for RB **Chase Edmonds**, San Francisco's first-round selection in 2023 (#29) and the Dolphins' fourth-round selection in 2024 (Nov. 1).

S **Dean Marlowe** from Atlanta to Buffalo for the Bills' seventh-round selection in 2023 (#245) (Nov. 1).

WR Calvin Ridley from Atlanta to Jacksonville for the Jaguars' fifth-round selection in 2023 (#159) and the Jaguars' sixthround selection in 2024 (Nov. 1).

Miami's fourth-round selection in 2024 from Denver to New York Jets for DE **Jake Martin** and the Jets' fifth-round selection in 2024 (Nov. 1).

CB Rashad Fenton from Kansas City conditionally to Atlanta for the Falcons' seventh-round selection in 2023 (#225) (Nov. 1)

Buffalo's fifth-round selection in 2023 (#162) and RB Zack Moss from the Bills to Indianapolis for RB Nyheim Hines (Nov. 1).

#### **2023 TRADES**

(through May 31, 2023)

Chicago's first-round selection in 2023 (#1) from the Bears to Carolina for the Panthers' first-round selection in 2023 (#9), San Francisco's second-round selection in 2023 (#61), the Panthers' first-round selection in 2024, the Panthers' second-round selection in 2025 and WR D.J. Moore (March 15).

TE Darren Waller from Las Vegas to New York Giants for Kansas City's thirdround selection in 2023 (#100) (March 15).

Dallas' fifth-round selection in 2023 (#176) from the Cowboys to Indianapolis for CB **Stephon Gilmore** (March 15).

CB Jalen Ramsey from Los Angeles Rams to Miami for New England's thirdround selection in 2023 (#77) and TE Hunter Long (March 15).





New York Jets' seventh-round selection in 2023 (#230) and G Shaquille Mason from Tampa Bay to Houston for the Texans' sixth-round selection in 2023 (#179) (March 15).

Buffalo's seventh-round selection in 2023 (#245) from Atlanta to New England for TE Jonnu Smith (March 15).

S Chuck Clark from Baltimore to New York Jets for the Jets' seventh-round selection in 2024 (March 15).

Dallas' fifth-round selection in 2023 (#161) and the Cowboys' sixth-round selection in 2024 from the Cowboys to Houston for WR **Brandin Cooks** (March 19).

New York Jets' third-round selection in 2023 (#74) and WR Elijah Moore from the Jets to Cleveland for the Browns' second-round selection in 2023 (#42) (March 23).

San Francisco's seventh-round selection in 2025 from the 49ers to Carolina for K Zane Gonzalez and the Panthers' seventh-round selection in 2025 (March 27).

Jacksonville's fifth-round selection in 2023 (#159) from Atlanta to Detroit for CB **Jeff Okudah** (April 13).

Los Angeles Rams' seventh-round selection in 2023 (#251) and WR Allen Robinson from the Rams to Pittsburgh for the Steelers' seventh-round selection in 2023 (#234) (April 21).

Green Bay's first-round selection in 2023 (#15), the Packers' fifth-round selection in 2023 (#170) and QB Aaron Rodgers from the Packers to New York Jets for the Jets' first-round selection in 2023 (#13), Cleveland's second-round selection in 2023 (#42), San Francisco's sixth-round selection in 2023 (#207), the Jets' second-round selection in 2024 and the Jets' first-round selection in 2024 (April 26).

Philadelphia's third-round selection in 2023 (#94) and the Eagles' fifth-round selection in 2024 from the Eagles to Arizona for the Cardinals' third-round selection in 2023 (#66) (April 27).

Arizona's first-round selection in 2023 (#3) and the Cardinals' fourth-round selection in 2023 (#105) from the Cardinals to Houston for Cleveland's first-round selection in 2023 (#12), the Texans' second-round selection in 2023 (#33), the Texans' first-round selection in 2024 and the Texans' third-round selection in 2024 (April 27).

Los Angeles Rams' first-round selection in 2023 (#6) and Detroit's third-round selection in 2023 (#81) from the Lions to Arizona for Cleveland's first-round selection in 2023 (#12), the Cardinals' second-round selection in 2023 (#34) and the Cardinals' fifth-round selection in 2023 (#168) (April 27).

Carolina's first-round selection in 2023 (#9) from Chicago to Philadelphia for New Orleans' first-round selection in 2023 (#10) and the Eagles' fourth-round selection in 2024 (April 27).

New England's first-round selection in 2023 (#14) from the Patriots to Pittsburgh for the Steelers' first-round selection in 2023 (#17) and the Steelers' fourth-round selection in 2023 (#120) (April 27).

New York Giants' first-round selection in 2023 (#25), the Giants' fifth-round selection in 2023 (#160) and Baltimore's seventh-round selection in 2023 (#240) from the Giants to Jacksonville for the Jaguars' first-round selection in 2023 (#24) (April 27).

Buffalo's first-round selection in 2023 (#27) and the Bills' fourth-round selection in 2023 (#130) from the Bills to Jacksonville for New York Giants' first-round selection in 2023 (#25) (April 27).

Tennessee's second-round selection in 2023 (#41), the Titans' third-round selection in 2023 (#72) and the Titans' third-round selection in 2024 from the Titans to Arizona for Houston's second-round selection in 2023 (#33) and Detroit's third-round selection in 2023 (#81) (April 28).

Indianapolis' second-round selection in 2023 (#35) from the Colts to Las Vegas for the Raiders' second-round selection in 2023 (#38) and the Raiders' fifth-round selection in 2023 (#141) (April 28).

Atlanta's second-round selection in 2023 (#44) and Tennessee's fourth-round selection in 2023 (#110) from the Falcons to Indianapolis for Las Vegas' second-round selection in 2023 (#38) (April 28).

Detroit's second-round selection in 2023 (#48) and Jacksonville's fifth-round selection in 2023 (#159) from the Lions to Green Bay for the Packers' second-round selection in 2023 (#45) (April 28).

Detroit's second-round selection in 2023 (#48) from Green Bay to Tampa Bay for the Buccaneers' second-round selection in 2023 (#50) and Houston's sixth-round selection in 2023 (#179) (April 28).

Minnesota's second-round selection in 2023 (#55) and Detroit's sixth-round selection in 2023 (#194) from the Lions to Kansas City for Miami's fourth-round selection in 2023 (#122), the Chiefs' seventh-round selection in 2023 (#249) and the Chiefs' second-round selection in 2023 (#63) (April 28).

San Francisco's second-round selection in 2023 (#61) and Chicago's fifth-round selection in 2023 (#136) from the Bears to Jacksonville for the Jaguars' second-round selection in 2023 (#56) (April 28).

Philadelphia's second-round selection in 2023 (#62) from the Eagles to Houston for the Texans' third-round selection in 2023 (#65), New Orleans' sixth-round selection in 2023 (#188) and New York Jets' seventh-round selection in 2023 (#230) (April 28).

Denver's third-round selection in 2023 (#68) and the Broncos fifth-round selection in 2023 (#139) from the Broncos to Detroit for the Lions' second-round selection in 2023 (#63) and Denver's sixth-round selection in 2023 (#183) (April 28).

Los Angeles Rams' third-round selection in 2023 (#69) and Green Bay's sixth-round selection in 2023 (#191) from the Rams to Houston for Cleveland's third-round selection in 2023 (#73) and Dallas' fifth-round selection in 2023 (#161) (April 28).

Cleveland's third-round selection in 2023 (#73) from Los Angeles Rams to New York Giants for the Giants' third-round selection in 2023 (#89) and the Giants' fourth-round selection in 2023 (#128) (April 28)

Pittsburgh's third-round selection in 2023 (#80) from the Steelers to Carolina for San Francisco's third-round selection in 2023 (#93) and San Francisco's fourth-round selection in 2023 (#132) (April 28).

Denver's fourth-round selection in 2023 (#108) and the Broncos' third-round selection in 2024 from the Broncos to Seattle for the Seahawks' third-round selection in 2023 (#83) (April 28).

Minnesota's third-round selection in 2023 (#87) from the Vikings to San Francisco for the 49ers' third-round selection in 2023 (#102), the 49ers' fifth-round selection in 2023 (#164) and Denver's seventh-round selection in 2023 (#222) (April 28).

Cincinnati's third-round selection in 2023 (#92) from the Bengals to Kansas City for





#### **TRADES**

the Chiefs' third-round selection in 2023 (#95) and the Chiefs' sixth-round selection in 2023 (#217) (April 28).

Miami's fourth-round selection in 2023 (#122), Denver's fifth-round selection in 2023 (#139) and Arizona's fifth-round selection in 2023 (#168) from Detroit to Arizona for the Cardinals' third-round selection in 2023 (#96) (April 28).

Chicago's fourth-round selection in 2023 (#103) from the Bears to New Orleans for the Saints' fourth-round selection in 2023 (#115) and Philadelphia's fifth-round selection in 2023 (#165) (April 29).

Las Vegas' fourth-round selection in 2023 (#109) and the Raiders' fifth-round selection in 2023 (#174) from the Raiders to Houston for the Texans' fourth-round selection in 2023 (#104) and New York Giants' sixth-round selection in 2023 (#203) (April 29).

Philadelphia's third-round selection in 2024 from the Eagles to Houston for Arizona's fourth-round selection in 2023 (#105) (April 29).

Pittsburgh's fourth-round selection in 2023 (#120) and Las Vegas' sixth-round selection in 2023 (#184) from New England to New York Jets for the Jets' fourth-round selection in 2023 (#112) (April 29).

Kansas City's fourth-round selection in 2023 (#134) and the Chiefs' fifth-round selection in 2024 from the Chiefs to Minnesota for Detroit's fourth-round selection in 2023 (#119) (April 29).

New Orleans' seventh-round selection in 2023 (#227) and the Saints' fourth-round selection in 2024 from the Saints to Jacksonville for the Jaguars' fourth-round selection in 2023 (#127) (April 29).

Kansas City's seventh-round selection in 2023 (#249) and RB **D'Andre Swift** from Detroit to Philadelphia for Houston's seventh-round selection in 2023 (#219) and the Eagles' fourth-round selection in 2025 (April 29).

Atlanta's fifth-round selection in 2023 (#144) and Las Vegas' sixth-round selection in 2023 (#214) from the Raiders to New England for the Patriots' fourth-round selection in 2023 (#135) (April 29).

Arizona's fifth-round selection in 2023 (#137) from Buffalo to Washington for the

Commanders' fifth-round selection in 2023 (#150) and the Commanders' sixth-round selection in 2023 (#215) (April 29).

Las Vegas' fifth-round selection in 2023 (#141) from Indianapolis to Minnesota for the Vikings' fifth-round selection in 2023 (#158) and the Vikings' sixth-round selection in 2023 (#211) (April 29).

Los Angeles Rams' fifth-round selection in 2023 (#167) from the Rams to Houston for Las Vegas' fifth-round selection in 2023 (#174) and the Texans' seventh-round selection in 2023 (#259) (April 29).

Dallas' sixth-round selection in 2023 (#204) and Arizona's seventh-round selection in 2023 (#220) from Las Vegas to New York Jets for Green Bay's fifth-round selection in 2023 (#170) (April 29).

Los Angeles Rams' fifth-round selection in 2023 (#171) from the Rams to Tampa Bay for the Buccaneers' fifth-round selection in 2023 (#175) and the Buccaneers' seventh-round selection in 2023 (#252) (April 29).

New York Jets' seventh-round selection in 2023 (#230) and Philadelphia's seventh-round selection in 2023 (#248) from the Eagles to Houston for Green Bay's sixth-round selection in 2023 (#191) (April 29).

Dallas' fifth-round selection in 2024 from the Cowboys to Kansas City for Chicago's sixth-round selection in 2023 (#178) (April 20)

Green Bay's sixth-round selection in 2023 (#191) from Philadelphia to Tampa Bay for the Buccaneers' fifth-round selection in 2024 (April 29).

Pittsburgh's sixth-round selection in 2023 (#195) from Denver to New Orleans for Philadelphia's sixth-round selection in 2024 and the Saints' seventh-round selection in 2023 (#257) (April 29).

Buffalo's sixth-round selection in 2023 (#205) from the Bills to Houston for New York Jets' seventh-round selection in 2023 (#230) and Dallas' sixth-round selection in 2024 (April 29).

Washington's sixth-round selection in 2023 (#215) from Buffalo to Los Angeles Rams for Tampa Bay's seventh-round selection in 2023 (#252) and Denver's sixth-round selection in 2024 (April 29).

Baltimore's sixth-round selection in 2024 from the Ravens to Cleveland for the Browns' seventh-round selection in 2023 (#229) (April 29).

LB Za'Darius Smith, Minnesota's sixthround selection in 2025 and the Vikings' seventh-round selection in 2025 from the Vikings to Cleveland for the Browns' fifthround selection in 2024 and the Browns' fifth-round selection in 2025 (May 16).

K Riley Patterson from Jacksonville conditionally to Detroit for a seventh-round selection in 2026 (May 25).







#### **2022 PRESEASON RESULTS**

NFL/HALL OF FAME GAME Thursday, Aug. 4 (Canton, Ohio) Las Vegas 27, Jacksonville 11

PRESEASON WEEK 1 RESULTS Thursday, Aug. 11 N.Y. Giants 23, NEW ENGLAND 21

N.Y. Giants 23, NEW ENGLAND 2 BALTIMORE 23, Tennessee 10

Friday, Aug. 12 Atlanta 27, DETROIT 23 Cleveland 24, JACKSONVILLE 13 Arizona 36, CINCINNATI 23 N.Y. Jets 24, PHILADELPHIA 21 SAN FRANCISCO 28, Green Bay 21

Saturday, Aug. 13 CHICAGO 19, Kansas City 14

Carolina 23, WASHINGTON 21 BUFFALO 27, Indianapolis 24 PITTSBURGH 32, Seattle 25 Miami 26, TAMPA BAY 24 HOUSTON 17, New Orleans 13 DENVER 17, Dallas 7 L.A. Rams 29, L.A. CHARGERS 22

Sunday, Aug. 14 LAS VEGAS 26, Minnesota 20

PRESEASON WEEK 2 RESULTS Thursday, Aug. 18 Chicago 27, SEATTLE 11

Friday, Aug. 19 NEW ENGLAND 20, Carolina 10 GREEN BAY 20, New Orleans 10 Houston 24, L.A. RAMS 20

Saturday, Aug. 20 BUFFALO 42, Denver 15 Detroit 27, INDIANAPOLIS 26 KANSAS CITY 24, Washington 14 Pittsburgh 16, JACKSONVILLE 15 Las Vegas 15, MIAMI 13 San Francisco 17, MINNESOTA 7 TENNESSEE 13, Tampa Bay 3 Dallas 32, L.A. CHARGERS 18

Sunday, Aug. 21 Philadelphia 21, CLEVELAND 20 N.Y. GIANTS 25, Cincinnati 22 Baltimore 24, ARIZONA 17

Monday, Aug. 22 N.Y. JETS 24, Atlanta 16 PRESEASON WEEK 3 Thursday, Aug. 25 KANSAS CITY 17, Green Bay 10 HOUSTON 17, San Francisco 0

Friday, Aug. 26 CAROLINA 21, Buffalo 0 DALLAS 27, Seattle 26 NEW ORLEANS 27, L.A. Chargers 10 LAS VEGAS 23, New England 6

Saturday, Aug. 27
ATLANTA 28, Jacksonville 12
CINCINNATI 16, L.A. Chargers 7
BALTIMORE 17, Washington 15
Chicago 21, CLEVELAND 20
MIAMI 48, Philadelphia 10
TENNESSEE 26, Arizona 23
INDIANAPOLIS 27, Tampa Bay 10
DENVER 23, Minnesota 13

Sunday, Aug. 28 N.Y. JETS 31, N.Y. Giants 27 PITTSBURGH 19, Detroit 9

#### PRESEASON STANDINGS, 2022


AMERICAN FOOTBALL CONFERENCE

East Division	W	L	T Pct.	Pts.	OP
N.Y. Jets	3	0	0 1.000	79	64
Buffalo	2	1	0 .667	69	60
Miami	2	1	0 .667	87	49
New England	1	2	0 .333	47	56
North Division	w	ı	T Pct.	Pts.	OP
Baltimore	3	0	0 1.000	64	42
	3	0		67	49
Pittsburgh	3 1	-			
Cleveland		2	0 .333	64	55
Cincinnati	1	2	0 .333	61	68
South Division	W	L	T Pct.	Pts.	OP
Houston	3	0	0 1.000	58	33
Tennessee	2	1	0 .667	49	49
Indianapolis	1	2	0 .333	77	64
Jacksonville	0	4	0 .000	51	95
Sacksonvine	Ü		0 .000	01	70
West Division	W	L	T Pct.	Pts.	OP
Las Vegas	4	0	0 1.000	91	50
Denver	2	1	0 .667	55	62
Kansas City	2	1	0 .667	55	43
L.A. Chargers	0	3	0 .000	50	88
L.M. Orlangers	U	J	0 .000	50	00

#### NATIONAL FOOTBALL CONFERENCE

East Division Dallas N.Y. Giants Philadelphia Washington	W 2 2 1 0	L 1 1 2 3	T 0 0 0	Pct667 .667 .333 .000	Pts. 66 75 52 50	OP 61 74 92 64
North Division Chicago Green Bay Detroit Minnesota	W 3 1 1 0	L 0 2 2 3	T 0 0 0	Pct. 1.000 .333 .333 .000	Pts. 67 51 59 40	OP 45 55 72 66
South Division Carolina Atlanta New Orleans Tampa Bay	W 2 2 1 0	L 1 1 2 3	T 0 0 0	Pct667 .667 .333 .000	Pts. 54 71 50 37	OP 41 59 47 66
West Division San Francisco Arizona L.A. Rams	W 2 1	L 1 2	T 0 0	Pct. .667 .333	Pts. 45 76 56	OP 45 73 62





2	2022	AFC REG	UL	AR-	SEASON R	ES	ULT	S, BY TEA	M		
BAI	LTIMORF	RAVENS (10-7) .	DFI	NVER R	RONCOS (5-12)	KAI	NSAS CI	TY CHIEFS (14-3)	NF	W ENGI A	AND PATRIOTS (8-9)
W	24- 9	at N.Y. Jets	L	16-17	at Seattle	W	44-21	at Arizona	L	7-20	at Miami
Ĺ	38-42	Miami	W	16- 9	Houston	W	27-24	L.A. Chargers	W	17-14	at Pittsburgh
W	37-26	at New England	l w	11-10	San Francisco	L	17-20	at Indianapolis	L	26-37	Baltimore
L	20-23	Buffalo	L	23-32	at Las Vegas	W	41-31	at Tampa Bay	Ī	24-27	at Green Bay (OT)
W	19-17	Cincinnati	L	9-12	Indianapolis (OT)	W	30-29	Las Vegas	W	29- 0	Detroit
Ĺ	20-24	at N.Y. Giants	l Ē		at L.A. Chargers (OT)	L	20-24	Buffalo	W	38-15	at Cleveland
W	23-20	Cleveland	Ĺ	9-16	N.Y. Jets	W	44-23	at San Francisco	l Ľ	14-33	Chicago
W	27-22	at Tampa Bay	W	21-17	at Jacksonville+	W	20-17	Tennessee (OT)	W	22-17	at N.Y. Jets
W	27-13	at New Orleans	l ï	10-17	at Tennessee	W	27-17	Jacksonville	W	26- 3	Indianapolis
W	13- 3	Carolina	Ĺ	16-22	Las Vegas (OT)	W	30-27	at L.A. Chargers	W	10- 3	N.Y. Jets
L	27-28	at Jacksonville	Ĺ	10-23	at Carolina	W	26-10	L.A. Rams	l Ľ	26-33	at Minnesota
W	10- 9	Denver	Ĺ	9-10	at Baltimore	l ï	24-27	at Cincinnati	ΙĹ	10-24	Buffalo
W	16-14	at Pittsburgh	Ĺ	28-34	Kansas City	l w	34-28	at Denver	l w	27-13	at Arizona
Ĺ	3-13	at Cleveland	l w	24-15	Arizona	W	30-24	at Houston (OT)	l ï	24-30	at Las Vegas
W	17- 9	Atlanta	l ï	14-51	at L.A. Rams	W	24-10	Seattle	ΙĹ	18-22	Cincinnati
L	13-16	Pittsburgh	Ĺ	24-27	at Kansas City	w	27-24	Denver	W	23-21	Miami
Ĺ	16-27	at Cincinnati	W	31-28	L.A. Chargers	W	31-13	at Las Vegas	l Ľ	23-35	at Buffalo
	FFALO BIL				TEXANS (3-13-1)			RAIDERS (6-11)			JETS (7-10)
W	31-10	at L.A. Rams	T	20-20	Indianapolis (OT)	L	19-24	at L.A. Chargers	L	9-24	Baltimore
W	41- 7	Tennessee	ΙĹ	9-16	at Denver	Ĺ	23-29	Arizona (OT)	l w	31-30	at Cleveland
L	19-21	at Miami	Ĺ	20-23	at Chicago	ΙĹ	22-24	at Tennessee	l Ľ	12-27	Cincinnati
W	23-20	at Baltimore	L	24-34	L.A. Chargers	l w	32-23	Denver	l w	24-20	at Pittsburgh
W	38- 3	Pittsburgh	l w	13- 6	at Jacksonville	L	29-30	at Kansas City	W	40-17	Miami
W	24-20	at Kansas City	L	20-38	at Las Vegas	l w	38-20	Houston	W	27-10	at Green Bay
W	27-17	Green Bay	Ĺ	10-17	Tennessee	L	0-24	at New Orleans	W	16- 9	at Denver
L	17-20	at N.Y. Jets	L	17-29	Philadelphia	l L	20-27	at Jacksonville	L	17-22	New England
L	30-33	Minnesota (OT)	L	16-24	at N.Y. Giants	l L	20-27		W	20-17	Buffalo
W	31-23	Cleveland%	L	10-24		l w	20-25	Indianapolis at Denver (OT)	L	3-10	
W	28-25	at Detroit	L	15-30	Washington at Miami	l W	40-34	,	W	31-10	at New England Chicago
W	24-10	at New England	L	14-27	Cleveland	l w	27-20	at Seattle (OT) L.A. Chargers	L	22-27	at Minnesota
W	20-12	N.Y. Jets	L	23-27	at Dallas	L	16-17	at L.A. Rams	Ĺ	12-20	at Nillinesota at Buffalo
W	32-29	Miami	L	24-30	Kansas City (OT)	l w	30-24	New England	ΙĹ	17-20	Detroit
W	35-13		W	19-14	at Tennessee	L	10-13	at Pittsburgh	Ĺ	3-19	Jacksonville
W	35-13	at Chicago	L	3-31	Jacksonville	l L	34-37		L	6-23	at Seattle
		New England BENGALS (12-4)	W	32-31	at Indianapolis	li	13-31	San Francisco (OT)	L	6-23 6-11	at Miami
L	20-23	Pittsburgh (OT)			DLIS COLTS (4-12-1)			Kansas City LES CHARGERS (10-7)	PIT		H STEELERS (9-8)
Ĺ	17-20	at Dallas	T	20-20	at Houston (OT)	W W	24-19	Las Vegas	W	23-20	at Cincinnati (OT)
W	27-12	at N.Y. Jets	Ľ	0-24	at Jacksonville	L	24-17	at Kansas City	L	14-17	New England
W	27-12	Miami	W	20-17	Kansas City	L	10-38	Jacksonville	L	17-29	at Cleveland
L	17-19	at Baltimore	L	17-24	Tennessee	l w	34-24	at Houston	ΙĹ	20-24	N.Y. Jets
W	30-26	at New Orleans	W	12- 9	at Denver (OT)	W	30-28	at Cleveland	ΙĹ	3-38	at Buffalo
W	35-17	Atlanta	W	34-27	Jacksonville	W	19-16	Denver (OT)	l w	20-18	Tampa Bay
L	13-32	at Cleveland	L	10-19	at Tennessee	L	23-37	Seattle	L	10-16	at Miami
W	42-21	Carolina	Ĺ	16-17	Washington	W	20-17	at Atlanta	Ĺ	13-35	at Philadelphia
W	37-30	at Pittsburgh	Ĺ	3-26	at New England	L	16-22	at San Francisco	l w	20-10	New Orleans
W	20-16	at Tennessee	W	25-20	at Las Vegas	Ĺ	27-30	Kansas City	L	30-37	Cincinnati
W	27-24	Kansas City	L	16-17	Philadelphia	l w	25-24	at Arizona	l w	24-17	at Indianapolis
W	23-10	Cleveland	L	17-24		L	20-27		W	19-16	at Indianapolis at Atlanta
W	34-23	at Tampa Bay	L	19-54	Pittsburgh at Dallas	l W	23-17	at Las Vegas Miami	L	14-16	Baltimore
W	22-18	at New England	L	36-39	at Minnesota (OT)	l w	17-14	Tennessee	l w	24-16	at Carolina
W	27-16	Baltimore	L	3-20	L.A. Chargers	W	20- 3	at Indianapolis	W	13-10	Las Vegas
		BROWNS (7-10)	L	10-38	at N.Y. Giants	l w	31-10	L.A. Rams	W	16-13	at Baltimore
W	26-24	at Carolina	L	31-32	Houston	"	28-31	at Denver	W	28-14	Cleveland
I	30-31	N.Y. Jets	_		/ILLE JAGUARS (9-8) .			PHINS (9-8)			TITANS (7-10)
W	29-17		L	22-28	at Washington	W	20- 7		L	20-21	N.Y. Giants
		Pittsburgh	W		at washington Indianapolis	l w		New England	L		
L	20-23 28-30	at Atlanta	W	24- 0 38-10	at L.A. Chargers	W W	42-38	at Baltimore	l W	7-41 24-22	at Buffalo
L		L.A. Chargers					21-19	Buffalo at Cinainnati			Las Vegas
L	15-38	New England	L	21-29	at Philadelphia	L	15-27	at Cincinnati	W	24-17	at Indianapolis
L	20-23	at Baltimore	L	6-13	Houston	L	17-40	at N.Y. Jets	W	21-17	at Washington
W	32-13	Cincinnati	L	27-34	at Indianapolis	L	16-24	Minnesota	W	19-10	Indianapolis
Ļ	17-39	at Miami	L	17-23	N.Y. Giants	W	16-10	Pittsburgh	W	17-10	at Houston
L	23-31	at Buffalo%	L	17-21	Denver+	W	31-27	at Detroit	L	17-20	at Kansas City (OT)
W	23-17	Tampa Bay (OT)	W	27-20	Las Vegas	W	35-32	at Chicago	W	17-10	Denver
W	27-14	at Houston	L	17-27	at Kansas City	W	39-17	Cleveland	W	27-17	at Green Bay
L	10-23	at Cincinnati	W	28-27	Baltimore	W	30-15	Houston	L	16-20	Cincinnati
W	13- 3	Baltimore	L	14-40	at Detroit	L	17-33	at San Francisco	Ļ	10-35	at Philadelphia
L	10-17	New Orleans	W	36-22	at Tennessee	L	17-23	at L.A. Chargers	L	22-36	Jacksonville
W	24-10	at Washington	W	40-34	Dallas (OT)	L	29-32	at Buffalo	L	14-17	at L.A. Chargers
L	14-28	at Pittsburgh	W	19- 3	at N.Y. Jets	L	20-26	Green Bay	L	14-19	Houston
			W	31- 3	at Houston	L	21-23	at New England	L	13-27	Dallas
			1 147	20-16	Tennessee	l w	11- 6	N.Y. Jets	L	16-20	at Jacksonville
			W	20-10	1611163366	l vv	11 0	14.1.5005	-		+London; %Detroit





		2	U 2.2	2 141	CKEGOL	.IV-	JL	SON KESC	<b>,</b>	<b>5</b> , .	31 ILAW
ARI		Ardinals (4-13)	DAI		)WBOYS (12-5)	1		A VIKINGS (13-4)	SA		CISCO 49ERS (13-4) .
L	21-44	Kansas City	L	3-19	Tampa Bay	W	23- 7	Green Bay	L	10-19	at Chicago
W	29-23	at Las Vegas (OT)	W	20-17	Cincinnati	L	7-24	at Philadelphia	W	27-7	Seattle
L	12-20	L.A. Rams	W	23-16	at N.Y. Giants	W	28-24	Detroit	L W	10-11	at Denver
W	26-16 17-20	at Carolina	W	25-10 22-10	Washington	W	28-25 29-22	at New Orleans+	W	24- 9 37-15	L.A. Rams at Carolina
L	9-19	Philadelphia at Seattle	L	17-26	at L.A. Rams at Philadelphia	W	24-16	Chicago at Miami	L	14-28	at Atlanta
W	42-34	New Orleans	W	24- 6	Detroit	W	34-26	Arizona	L	23-44	Kansas City
L	26-34	at Minnesota	W	49-29	Chicago	W	20-17	at Washington	W	31-14	at L.A. Rams
Ĺ	21-31	Seattle	Ľ	28-31	at Green Bay (OT)	W	33-30	at Buffalo (OT)	W	22-16	L.A. Chargers
W	27-17	at L.A. Rams	W	40- 3	at Minnesota	Ľ	3-40	Dallas	W	38-10	at Arizona^
L	10-38	San Francisco <sup>^</sup>	W	28-20	N.Y. Giants	W	33-26	New England	W	13- 0	New Orleans
L	24-25	L.A. Chargers	W	54-19	Indianapolis	W	27-22	N.Y. Jets	W	33-17	Miami
L	13-27	New England	W	27-23	Houston	L	23-34	at Detroit	W	35- 7	Tampa Bay
L	15-24	at Denver	L	34-40	at Jacksonville (OT)	W	39-36	Indianapolis (OT)	W	21-13	at Seattle
L	16-19	Tampa Bay (OT)	W	40-34	Philadelphia	W	27-24	N.Y. Giants	W	37-20	Washington
Ļ	19-20	at Atlanta	W	27-13	at Tennessee	L	17-41	at Green Bay	W	37-34	at Las Vegas (OT)
L	13-38	at San Francisco	L	6-26	at Washington	W	29-13	at Chicago	W	38-13	Arizona
- 1		ALCONS (7-10)			ONS (9-8) .			ANS SAINTS (7-10)			EAHAWKS (9-8)
L	26-27 27-31	New Orleans	L W	35-38 36-27	Philadelphia Washington	W	27-26 10-20	at Atlanta	W	17-16 7-27	Denver
l w	27-23	at L.A. Rams at Seattle	L	24-28	Washington at Minnesota	L	14-22	Tampa Bay at Carolina	L	23-27	at San Francisco Atlanta
W	23-20	Cleveland	L	45-48	Seattle	L	25-28	Minnesota+	W	48-45	at Detroit
L	15-21	at Tampa Bay	Ĺ	0-29	at New England	W	39-32	Seattle	L	32-39	at New Orleans
l w	28-14	San Francisco	ΙĹ	6-24	at Dallas	L	26-30	Cincinnati	W	19- 9	Arizona
Ĺ	17-35	at Cincinnati	L	27-31	Miami	Ĺ	34-42	at Arizona	W	37-23	at L.A. Chargers
W	37-34	Carolina (OT)	W	15- 9	Green Bay	W	24- 0	Las Vegas	W	27-13	N.Y. Giants
L	17-20	L.A. Chargers	W	31-30	at Chicago	L	13-27	Baltimore	W	31-21	at Arizona
L	15-25	at Carolina	W	31-18	at N.Y. Giants	L	10-20	at Pittsburgh	L	16-21	at Tampa Bay#
W	27-24	Chicago	L	25-28	Buffalo	W	27-20	L.A. Rams	L	34-40	Las Vegas (OT)
L	13-19	at Washington	W	40-14	Jacksonville	L	0-13	at San Francisco	W	27-23	at L.A. Rams
L	16-19	Pittsburgh	W	34-23	Minnesota	L	16-17	at Tampa Bay	L	24-30	Carolina
Ļ	18-21	at New Orleans	W	20-17	at N.Y. Jets	W	21-18	Atlanta	L	13-21	San Francisco
L W	9-17 20-19	at Baltimore	L W	23-37	at Carolina	W	17-10 20-10	at Cleveland	L W	10-24 23- 6	at Kansas City N.Y. Jets
W	30-17	Arizona Tampa Bay	W	41-10 20-16	Chicago at Green Bay	I	7-10	at Philadelphia Carolina	W	19-16	L.A. Rams (OT)
		PANTHERS (7-10)			PACKERS (8-9)			GIANTS (9-7-1)			BUCCANEERS (8-9)
L	24-26	Cleveland	L	7-23	at Minnesota	W	21-20	at Tennessee	W	19- 3	at Dallas
L	16-19	at N.Y. Giants	W	27-10	Chicago	W	19-16	Carolina	W	20-10	at New Orleans
W	22-14	New Orleans	W	14-12	at Tampa Bay	L	16-23	Dallas	L	12-14	Green Bay
L	16-26	Arizona	W	27-24	New England (OT)	W	20-12	Chicago	L	31-41	Kansas City
L	15-37	San Francisco	L	22-27	N.Y. Giants+	W	27-22	at Green Bay+	W	21-15	Atlanta
L	10-24	at L.A. Rams	Ļ	10-27	N.Y. Jets	W	24-20	Baltimore	L	18-20	at Pittsburgh
W	21-3	Tampa Bay	L	21-23	at Washington	W	23-17	at Jacksonville	L	3-21	at Carolina
L	34-37 21-42	at Atlanta (OT)	L	17-27 9-15	at Buffalo at Detroit	L W	13-27 24-16	at Seattle Houston	L W	22-27 16-13	Baltimore
l w	25-15	at Cincinnati Atlanta	W	31-28	Dallas (OT)	L	18-31	Detroit	W	21-16	L.A. Rams Seattle#
L	3-13	at Baltimore	Ľ	17-27	Tennessee	Ĺ	20-28	at Dallas	L	17-23	at Cleveland (OT)
W	23-10	Denver	Ĺ	33-40	at Philadelphia	Ī	20-20	Washington (OT)	W	17-16	New Orleans
W	30-24	at Seattle	W	28-19	at Chicago	Ĺ	22-48	Philadelphia	L	7-35	at San Francisco
L	16-24	Pittsburgh	W	24-12	L.A. Rams	W	20-12	at Washington	L	23-34	Cincinnati
W	37-23	Detroit	W	26-20	at Miami	L	24-27	at Minnesota	W	19-16	at Arizona (OT)
L	24-30	at Tampa Bay	W	41-17	Minnesota	W	38-10	Indianapolis	W	30-24	Carolina
W	10- 7	at New Orleans	L	16-20	Detroit	L	16-22	at Philadelphia	L	17-30	at Atlanta
		EARS (3-14)			ES RAMS (5-12) .			PHIA EAGLES (14-3)			N COMMANDERS (8-8-1)
W	19-10	San Francisco	L	10-31	Buffalo	W	38-35	at Detroit	W	28-22	Jacksonville
L	10-27	at Green Bay	W	31-27	Atlanta	W	24- 7	Minnesota at Washington	L	27-36	at Detroit
W L	23-20 12-20	Houston at N.Y. Giants	W L	20-12 9-24	at Arizona at San Francisco	W	24- 8 29-21	at Washington Jacksonville	L	8-24 10-25	Philadelphia at Dallas
Ĺ	22-29	at Minnesota	Ĺ	10-22	Dallas	W	20-17	at Arizona	L	17-21	Tennessee
ΙĽ	7-12	Washington	W	24-10	Carolina	W	26-17	Dallas	W	12- 7	at Chicago
W	33-14	at New England	Ľ	14-31	San Francisco	W	35-13	Pittsburgh	W	23-21	Green Bay
L	29-49	at Dallas	Ĺ	13-16	at Tampa Bay	W	29-17	at Houston	W	17-16	at Indianapolis
L	32-35	Miami	Ĺ	17-27	Arizona	L	21-32	Washington	L	17-20	Minnesota
L	30-31	Detroit	L	20-27	at New Orleans	W	17-16	at Indianapolis	W	32-21	at Philadelphia
L	24-27	at Atlanta	L	10-26	at Kansas City	W	40-33	Green Bay	W	23-10	at Houston
L	10-31	at N.Y. Jets	L	23-27	Seattle	W	35-10	Tennessee	W	19-13	Atlanta
L	19-28	Green Bay	W	17-16	Las Vegas	W	48-22	at N.Y. Giants	T	20-20	at N.Y. Giants (OT)
Ļ	20-25	Philadelphia	L	12-24	at Green Bay	W	25-20	at Chicago	L	12-20	N.Y. Giants
L	13-35 10-41	Buffalo at Detroit	W	51-14 10-31	Denver at L.A. Chargers	L	34-40	at Dallas New Orleans	L	20-37 10-24	at San Francisco Cleveland
L	13-29	Minnesota	L	16-19	at Seattle (OT)	L W	10-20 22-16	N.Y. Giants	W	26- 6	Dallas
-	13-27	WIIIIII	L	10-19	at Statilt (UT)	VV	22-10	IV. T. GIdHIS			Alias; ^Mexico City; #Munich
			1			1			1	LONGOT	, mence only, minuffell





## **2022 NFL STANDINGS**

#### **FINAL STANDINGS**

#### AMERICAN FOOTBALL CONFERENCE

East Division  * Buffalo  # Miami New England N.Y. Jets	W 13 9 8 7	L 3 8 9	T 0 0 0	Pct. .813 .529 .471 .412	Pts. 455 397 364 296	OP 286 399 347 316
North Division  * Cincinnati  # Baltimore Pittsburgh Cleveland	W 12 10 9 7	L 4 7 8 10	T 0 0 0	Pct. .750 .588 .529 .412	Pts. 418 350 308 361	OF 322 315 346 381
South Division	W	L	T	Pct.	Pts.	<b>OP</b>
* Jacksonville Tennessee Indianapolis Houston	9 7 4 3	8 10 12 13	0 0 1 1	.529 .412 .265 .206	404 298 289 289	359 427 420

#### NATIONAL FOOTBALL CONFERENCE

IN THOMAL TOOTE	, ILL 001					
East Division	W	L	Т	Pct.	Pts.	OP
* Philadelphia	14	3	0	.824	477	344
# Dallas	12	5	0	.706	467	342
# N.Y. Giants	9	7	1	.559	365	371
Washington	8	8	1	.500	321	343
North Division	W	L	Т	Pct.	Pts.	OP
* Minnesota	13	4	0	.765	424	427
Detroit	9	8	0	.529	453	427
Green Bay	8	9	0	.471	370	371
Chicago	3	14	0	.176	326	463
South Division	W	L	Т	Pct.	Pts.	OP
* Tampa Bay	8	9	0	.471	313	358
Carolina	7	10	0	.412	347	374
New Orleans	7	10	0	.412	330	345
Atlanta	7	10	0	.412	365	386
West Division	W	L	Т	Pct.	Pts.	OP
* San Francisco	13	4	0	.765	450	277

<sup>\*</sup> Division champion

L.A. Rams

# Seattle

Arizona

Miami finished ahead of Pittsburgh based on head-to-head victory. L.A. Chargers finished ahead of Baltimore based on better conference record (7-5 to Ravens' 6-6). San Francisco finished ahead of Minnesota based on better conference record (10-2 to Vikings' 8-4). Seattle finished ahead of Detroit based on head-to-head victory.

8 0 .529

.294

.235

12 0 13 0

5

4 13

407 401

340 449

384 307

#### SUPER WILD CARD WEEKEND

Saturday, Jan. 14

(NFC) SAN FRANCISCO 41, Seattle 23 (AFC) JACKSONVILLE 31, L.A. Chargers 30

Sunday, Jan. 15

(AFC) BUFFALO 34, Miami 31 (NFC) N.Y. Giants 31, MINNESOTA 24 (AFC) CINCINNATI 24, Baltimore 17

Monday, Jan. 16

(NFC) Dallas 31, TAMPA BAY 14

#### **DIVISIONAL PLAYOFFS**

Saturday, Jan. 21

(AFC) KANSAS CITY 27, Jacksonville 20 (NFC) PHILADELPHIA 38, N.Y. Giants 7

Sunday, Jan. 22

(AFC) Cincinnati 27, BUFFALO 10 (NFC) SAN FRANCISCO 19, Dallas 12

#### **CHAMPIONSHIP GAMES**

Sunday, Jan. 29

(NFC) PHILADELPHIA 31, San Francisco 7 (AFC) KANSAS CITY 23, Cincinnati 20

#### **SUPER BOWL LVII**

Sunday, Feb. 12

Kansas City (AFC) 38, Philadelphia (NFC) 35 at State Farm Stadium, Arizona

Home teams in playoff games are indicated in CAPS.



<sup>#</sup> Wild Card team



SECOND WEEK STANDINGS

#### **2022 WEEK BY WEEK**

THIRD WEEK STANDINGS

FIRST WEEK ST	LVVID	INIC				
American Footb				nco		
East Division	W	L		Pct.	Pts.	OP
Miami	1	0	0	1.000	20	7
Buffalo	1	0	0	1.000	31	10
N.Y. Jets	0	1	0	.000	9	24
New England	0	1	0	.000	7	20
North Division	w	Ĺ	T	Pct.	Pts.	OP
Pittsburgh	1	0	0	1.000	23	20
Baltimore	1	0	0	1.000	23	9
Cleveland	1	0	0	1.000	26	24
Cincinnati	0	1	0	.000	20	23
South Division	w	ı,	T	Pct.	Pts.	OP
Houston	0	0	1	.500	20	20
Indianapolis	0	0	i	.500	20	20
Tennessee	0	1	0	.000	20	21
Jacksonville	0	1	0	.000	22	28
West Division	w	ı.	T	Pct.	Pts.	OP
L.A. Chargers	1	0	0	1.000	24	19
Kansas City	1	0	0	1.000	44	21
Denver	0	1	0	.000	16	17
Las Vegas	0	1	0	.000	19	24
National Footba					17	24
East Division	W	L	T	Pct.	Pts.	OP
Philadelphia	1	0	0	1.000	38	35
Washington	1	0	0	1.000	28	22
N.Y. Giants	1	0	0	1.000	21	20
Dallas	0	1	0	.000	3	19
North Division	w	ı,	T	Pct.	Pts.	OP
Minnesota	1	0	0	1.000	23	7
Chicago	i	0	0	1.000	19	10
Detroit	0	1	0	.000	35	38
Green Bay	0	1	0	.000	7	23
South Division	w	ı.	T	Pct.	Pts.	OP
New Orleans	1	0	0	1.000	27	26
Tampa Bay	1	0	0	1.000	19	3
Carolina	0	1	0	.000	24	26
Atlanta	0	1	0	.000	26	27
West Division	w	Ĺ	T	Pct.	Pts.	OP
Seattle	1	0	0	1.000	17	16
Arizona	0	1	0	.000	21	44
L.A. Rams	0	1	0	.000	10	31
San Francisco	0	1	0	.000	10	19
Jan HallCisco	U	- 1	U	.000	10	17

American Football Conference East Division W LT Pct. Pts. OP 0 0 1.000 62 Miami 45 Buffalo 0 0 1.000 72 17 N.Y. Jets 1 0 .500 40 24 New England .500 North Division Pct. Pts. W L Т Pittsburgh 1 0 .500 37 37 Baltimore .500 51 1 0 62 Cleveland .500 0 56 55 1 2 0 00037 Cincinnati n 43 South Division W Pct Pts ΩP I T 28 .500 .Jacksonville 1 0 46 Houston 0 1 1 250 29 36 Indianapolis Λ 1 1 .250 20 44 Tennessee 0 2 0 000 27 62 West Division W LT Pct. Pts. OP Kansas City 0 0 1.000 71 45 Denver .500 32 26 1 0 L.A. Chargers 1 .500 Las Vegas 0 2 0 .000 42 National Football Conference Pct. Pts. East Division W LT Philadelphia 0 0 1.000 62 42 N.Y. Giants 1.000 40 0 0 36 Washington 1 0 .500 55 58 Dallas 500 23 36 1 n North Division W I T Pct Pts ΩP Minnesota 1 n .500 30 31 Green Bay 1 0 500 34 33 Detroit 1 0 .500 71 65 Chicago 1 0 .500 29 37 South Division W L T Pct. Pts. ΩP Tampa Bay 0 0 1.000 39 13 New Orleans 1 0 .500 37 Carolina 0 .000 40 45 Atlanta 000 53 58 West Division W L Τ Pct. Pts. San Francisco 1 0 .500 37 26 L.A. Rams .500 41 58 1 0 Arizona 500 50 67 1 0 24 Seattle .500 1 0

American Football Conference East Division WLT Pct. Pts. 0 0 1.000 83 Miami Buffalo 1 0 .667 91 N.Y. Jets 2 0 .333 52 New England 2 0 .333 50 71 North Division W L T Pct. Pts. ΩP Cleveland 0 .667 85 72 Baltimore 1 0 .667 99 77 Pittsburgh 2 0 .333 54 66 64 Cincinnati 2 0 333 55 South Division ΩP W I T Pct Pts 38 Jacksonville 1 0 .667 84 40 Indianapolis 1 1 500 61 Tennessee 2 0 .333 51 84 Houston 0 2 1 .167 10 50 West Division W LT Pct. Pts. ΩP Kansas City 2 1 0 .667 88 65 Denver 43 1 0 .667 36 L.A. Chargers 2 0 .333 58 Las Vegas 0 3 0 000 National Football Conference East Division W LT Pct. Pts. ΩP Philadelphia 0 0 1.000 86 50 3 Dallas 46 1 0 .667 52 N.Y. Giants 2 1 0 .667 56 59 Washington 333 63 82 2 0 North Division W I T Pct. Pts. ΩP Minnesota 2 1 0 .667 58 55 Green Bay 1 0 .667 48 15 Chicago 1 0 .667 52 57 Detroit 2 0 .333 95 03 South Division W LT Pct. Pts. OP Tampa Bay 2 0 .667 51 27 Carolina 2 0 .333 59 New Orleans 0 .333 51 68 Atlanta 0 .333 80 81 West Division W LT Pct. Pts. 0P L.A. Rams 0 .667 61 70 San Francisco 2 0 .333 47 37 Arizona 2 0 333 62 87 47 2 0 .333 Seattle

WEEK 1 RESULTS Thursday, Sept. 8

Buffalo 31, L.A. RAMS 10

Sunday, Sept. 11
New Orleans 27, ATLANTA 26
Cleveland 26, CAROLINA 24
CHICAGO 19, San Francisco 10
Pittsburgh 23, CINCINNATI 20 (OT)
Philadelphia 38, DETROIT 35
HOUSTON 20, Indianapolis 20 (OT)
MIAMI 20, New England 7
Baltimore 24, N.Y. JETS 9
WASHINGTON 28, Jacksonville 22
Kansas City 44, ARIZONA 21
L.A. CHARGERS 24, Las Vegas 19
MINNESOTA 23, Green Bay 7
N.Y. Giants 21, TENNESSEE 20
Tampa Bay 19, DALLAS 3

Monday, Sept. 12 SEATTLE 17, Denver 16

In the 2022 week-by-week section, home teams indicated by ALL CAPS.
"For game recaps, box scores, and video highlights, please visit www.NFL.com/scores.

WEEK 2 RESULTS Thursday, Sept. 15 KANSAS CITY 27, L.A. Chargers 24

Sunday, Sept. 18
Miami 42, BALTIMORE 38
N.Y. Jets 31, CLEVELAND 30
DETROIT 36, Washington 27
JACKSONVILLE 24, Indianapolis 0
Tampa Bay 20, NEW ORLEANS 10
N.Y. GIANTS 19, Carolina 16
New England 17, PITTSBURGH 14
LA. RAMS 31, Atlanta 27
SAN FRANCISCO 27, Seattle 7
DALLAS 20, Cincinnati 17
DENVER 16, Houston 9
Arizona 29, LAS VEGAS 23 (OT)
GREEN BAY 27, Chicago 10

Monday, Sept. 19 BUFFALO 41, Tennessee 7 PHILADELPHIA 24, Minnesota 7 WEEK 3 RESULTS Thursday, Sept. 22 CLEVELAND 29, Pittsburgh 17

Sunday, Sept. 25
CAROLINA 22, New Orleans 14
CHICAGO 23, Houston 20
INDIANAPOLIS 20, Kansas City 17
MIAMI 21, Buffalo 19
MINNESOTA 28, Detroit 24
Baltimore 37, NEW ENGLAND 26
Cincinnati 27, N.Y. JETS 12
TENNESSEE 24, Las Vegas 22
Philadelphia 24, WASHINGTON 8
Jacksonville 38, L.A. CHARGERS 10
L.A. Rams 20, ARIZONA 12
Atlanta 27, SEATTLE 23
Green Bay 14, TAMPA BAY 12
DENVER 11, San Francisco 10

Monday, Sept. 26 Dallas 23, N.Y. GIANTS 16





FOURTH WEEK	стл	NDING	22	
American Footb				
East Division	W	L T	Pct. Pts.	OP
Miami	3	1 0	.750 98	91
Buffalo	3	1 0	.750 114	58
N.Y. Jets	2	2 0	.500 76	101
New England	1	3 0	.250 74	98
North Division	w	LT	Pct. Pts.	OP
Cleveland	2	2 0	.500 105	95
Baltimore	2	2 0	.500 100	100
Cincinnati	2	2 0	.500 91	70
Pittsburgh	1	3 0	.250 74	90
South Division	w	LT	Pct. Pts.	OP
Jacksonville	2	2 0	.500 105	67
Tennessee	2	2 0	.500 75	101
Indianapolis	1	2 1	.375 57	85
Houston	0	3 1	.125 73	93
West Division	W	ĹΤ	Pct. Pts.	OP
Kansas City	3	1 0	.750 129	96
L.A. Chargers	2	2 0	.500 92	108
Denver	2	2 0	.500 66	68
Las Vegas	1	3 0	.250 96	100
National Footba	II Co	nferen	ce	
East Division	W	LT	Pct. Pts.	OP
Philadelphia	4	0 0	1.000 115	71
Dallas	3	1 0	.750 71	62
N.Y. Giants	3	1 0	.750 76	71
Washington	1	3 0	.250 73	107
North Division	W	LT	Pct. Pts.	OP
Minnesota	3	1 0	.750 86	80
Green Bay	3	1 0	.750 75	69
Chicago	2	2 0	.500 64	77
Detroit	1	3 0	.250 140	141
South Division	W	LT	Pct. Pts.	OP
Tampa Bay	2	2 0	.500 82	68
Atlanta	2	2 0	.500 103	101
Carolina	1	3 0	.250 78	85
New Orleans	1	3 0	.250 76	96
West Division	W	LΤ	Pct. Pts.	OP
San Francisco	2	2 0	.500 71	46
L.A. Rams	2	2 0	.500 70	94
Arizona	2	2 0	.500 88	103
Seattle	2	2 0	.500 95	115

WEEK 4 RESULTS Thursday, Sept. 29 CINCINNATI 27, Miami 15

Sunday, Oct. 2 Minnesota 28, New Orleans 25+

Minnesota 28, New Orleans 25+
ATLANTA 23, Cleveland 20
Buffalo 23, BALTIMORE 20
DALLAS 25, Washington 10
Seattle 48, DETROIT 45
L.A. Chargers 34, HOUSTON 24
Tennessee 24, INDIANAPOLIS 17
N.Y. GIANTS 20, Chicago 12
PHILADELPHIA 29, Jacksonville 21
N.Y. Jets 24, PITTSBURGH 20
Arizona 26, CAROLINA 16
GREEN BAY 27, New England 24 (OT)
LAS VEGAS 32, Denver 23
Kansas City 41, TAMPA BAY 31

Monday, Oct. 3 SAN FRANCISCO 24, L.A. Rams 9

+Played in London

FIFTH WEEK STANDINGS American Football Conference East Division W L T Pct. Pts. OP 1 0 Buffalo .800 152 61 N.Y. Jets .600 116 Miami .600 115 131 New England 3 0 .400 103 North Division W L Pct. Pts. ΩP Т Baltimore 0 .600 138 117 Cleveland 3 0 .400 133 125 Cincinnati 3 0 .400 108 89 Pittsburgh 77 .200 128 4 0 Pct. Pts. South Division W I T ΩP Tennessee 2 0 .600 96 118 Indianapolis 2 500 69 94 .Jacksonville 3 0 .400 111 80 Houston 3 .300 86 QQ West Division W L Т Pct. Pts. OP .800 159 Kansas City 4 1 0 125 L.A. Chargers 122 .600 136 Denver 3 0 75 Las Vegas 200 National Football Conference East Division W Pct. Pts. ΩP LT Philadelphia 0 1.000 135 5 0 88 Dallas 93 1 0 .800 72 N.Y. Giants 1 0 .800 103 93 Washington 90 4 0 .200 128 North Division W I T Pct Pts ΩP Minnesota 4 1 0 .800 115 102 Green Bay 3 2 0 .600 97 96 Chicago 3 0 .400 86 106 Detroit 4 0 .200 140 170 South Division W L Τ Pct. Pts. OP Tampa Bay 2 0 .600 103 83 New Orleans 3 0 .400 115 128 Atlanta 3 0 .400 118 122 Carolina .200 93 122 West Division W LT Pct. Pts. OP San Francisco 2 0 .600 108 61 3 0 .400 80 L.A. Rams 116 Arizona 400 105 3 0 123 Seattle 2 3 0 .400 127 154

WEEK 5 RESULTS Thursday, Oct. 6 Indianapolis 12, DENVER 9 (OT)

Sunday, Oct. 9
N.Y. Giants 27, Green Bay 22+
BUFFALO 38, Pittsburgh 3
L.A. Chargers 30, CLEVELAND 28
Houston 13, JACKSONVILLE 6
MINNESOTA 29, Chicago 22
NEW ENGLAND 29, Detroit 0
NEW ORLEANS 39, Seattle 32
N.Y. JETS 40, Miami 17
TAMPA BAY 21, Atlanta 15
Tennessee 21, WASHINGTON 17
San Francisco 37, CAROLINA 15
Philadelphia 20, ARIZONA 17
Dallas 22, L.A. RAMS 10
BALTIMORE 19, Cincinnati 17

Monday, Oct. 10 KANSAS CITY 30, Las Vegas 29

+Played in London

SIXTH WEEK STANDINGS American Football Conference East Division W LT Pct. Pts. 5 Buffalo 1 0 .833 176 N.Y. Jets 4 2 0 .667 Miami 3 0 .500 131 New England 3 0 .500 141 113 North Division W Pct. Pts. LT 3 0 Baltimore 3 .500 158 141 .500 Cincinnati 3 3 0 138 115 Cleveland 4 0 .333 148 163 Pittsburgh 97 4 0 333 146 South Division WLT Pct. Pts. ΩP Tennessee 3 2 0 .600 96 118 Indianapolis 3 2 1 583 103 121 Jacksonville 4 0 .333 138 114 Houston 3 300 86 QQ West Division W L T Pct. Pts. ΩP .667 179 Kansas City 4 2 0 149 L.A. Chargers 2 0 .667 141 Denver .333 QQ Las Vegas 4 0 200 125 National Football Conference East Division W LT Pct. Pts. Philadelphia 0 0 1.000 161 105 6 N.Y. Giants 5 1 0 .833 127 113 Dallas 2 0 .667 110 98 Washington 4 0 .333 102 135 North Division W LT Pct Pts ΩP Minnesota 5 1 0 .833 139 118 Green Bay 3 3 0 .500 107 123 Chicago 2 4 0 .333 93 118 Detroit 4 0 .200 140 170 South Division W L T Pct. Pts. ΩP Tampa Bay 3 3 0 .500 121 103 Atlanta 3 3 0 .500 146 New Orleans 4 0 .333 141 Carolina 5 0 .167 103 146 West Division W LT Pct. Pts. OP 3 0 San Francisco 3 .500 122 89 L.A. Rams .500 104 3 3 0 126 Seattle 3 0 500 146 163

WEEK 6 RESULTS Thursday, Oct. 13 Washington 12, CHICAGO 7

2 4 0

.333 114 142

Arizona

Sunday, Oct. 16
ATLANTA 28, San Francisco 14
New England 38, CLEVELAND 15
N.Y. Jets 27, GREEN BAY 10
INDIANAPOLIS 34, Jacksonville 27
MINNESOTA 24, Miami 16
Cincinnati 30, NEW ORLEANS 26
N.Y. GIANTS 24, Baltimore 20
PITTSBURGH 20, Tampa Bay 18
L.A. RAMS 24, Carolina 10
SEATTLE 19, Arizona 9
Buffalo 24, KANSAS CITY 20
PHILADELPHIA 26, Dallas 17

Monday, Oct. 17 L.A. CHARGERS 19, Denver 16 (OT)

Byes: Detroit, Houston, Las Vegas, Tennessee





EIGHTH WEEK STANDINGS

East Division

New England

North Division

South Division W

Buffalo

Miami

N.Y. Jets

Baltimore

Cincinnati

Cleveland

Pittsburgh

Tennessee

Indianapolis

.Jacksonville

Kansas City

West Division

L.A. Chargers

East Division

Philadelphia

N.Y. Giants

Washington

Minnesota

Green Bay

Chicago

Detroit

Atlanta

North Division

South Division

Thursday, Oct. 27

Houston

Denver

Dallas

Las Vegas

American Football Conference

W LT

W LT

3 4 1

W L T

5 2 0

4

W LT

6 2 0 .750

6

W I T

> 6 1 0

> 3 5 0

> 3 5 0

W L Τ

National Football Conference

1 0

3 0 .625 176

3 0

4 0 .500

3 0 .625 208 183

4 0 .500 186

5 0

6.0

I T

2 0

6 0

3 0

5 0

5 0

0 0

2 0

4 0

6 0

4 0

5

Pct. Pts. OP

.625 178 192

177

Pct. Pts. OP

.250 120 197

438 129 157

.250 172 158

.214 116 154

.714 223 172

.571 164 189

.375 121 132

286 163 174

1.000 196 118

183

.750 163 157

375 145 173

.375 155 181

.143 173 225

Pct. Pts. OP

199

176 147

118 157

200

.500 200 205

133

172

163

164

ΩP

.857 203

.375 200

Pct Pts

Pct. Pts. ΩP

Pct Pts

500 142

Pct. Pts. ΩP

.857 173 144

714 132 138

#### 2022 WEEK BY WEEK

	SEVENTH WEEK	(STA	AND	NI	GS		
	American Footb	all C	onf	ere	nce		
	East Division	W	L	Τ	Pct.	Pts.	OP
	Buffalo	5	1	0	.833	176	81
	N.Y. Jets	5	2	0	.714	159	137
	Miami	4	3	0	.571	147	165
	New England	3	4	0	.429	155	146
	North Division	W	L	Τ	Pct.	Pts.	OP
	Baltimore	4	3	0	.571	181	161
	Cincinnati	4	3	0	.571	173	132
	Cleveland	2	5	0	.286	168	186
	Pittsburgh	2	5	0	.286	107	162
	South Division	W	L	Τ	Pct.	Pts.	OP
	Tennessee	4	2	0	.667	115	128
	Indianapolis	3	3	1	.500	113	140
	Jacksonville	2	5	0	.286	155	137
	Houston	1	4	1	.250	106	137
	West Division	W	L	T	Pct.	Pts.	OP
	Kansas City	5	2	0	.714	223	172
	L.A. Chargers	4	3	0	.571	164	189
	Las Vegas	2	4	0	.333	163	150
	Denver	2	5	0	.286	100	115
	National Footba						
	East Division	W	L	T	Pct.	Pts.	OP
	Philadelphia	6	0	0	1.000	161	105
	N.Y. Giants	6	1	0	.857	150	130
	Dallas	5	2	0	.714	134	104
	Washington	3	4	0	.429	125	156
	North Division	W	L	T	Pct.	Pts.	OP
	Minnesota	5	1	0	.833	139	118
	Green Bay	3	4	0	.429	128	146 132
	Chicago Detroit	ა 1	5	0	.429 .167	126 146	194
	South Division	W	o I	T	Pct.	Pts.	0P
		3	4	0	.429	124	124
	Tampa Bay Atlanta	3	4	0	.429	163	171
	Carolina	2 2	5	0	.286	124	149
	New Orleans	2	5	0	.286	175	200
	West Division	W	o I	T	Pct.	Pts.	0P
	Seattle	4	3	0	.571	183	186
	L.A. Rams	3	3	0	.500	103	126
	San Francisco	3	4	0	.429	145	133
	Arizona	3	4	0	.429	156	176
	1	-		-	/	.00	
J							

Tampa Bay 3 5 0 .375 146 151 New Orleans .375 5 0 Carolina 6 0 .250 158 186 West Division W L T Pct. Pts. OP Seattle 3 0 .625 210 199 San Francisco 4 0 .500 L.A. Rams 4 0 429 5 0 .375 182 210 Arizona WEEK 8 RESULTS

Baltimore 27, TAMPA BAY 22

Sunday, Oct. 30 Denver 21, JACKSONVILLE 17+ ATLANTA 37, Carolina 34 (OT) DALLAS 49, Chicago 29 Miami 31, DETROIT 27 MINNESOTA 34, Arizona 26 NEW ORLEANS 24, Las Vegas 0 New England 22, N.Y. JETS 17 PHILADELPHIA 35, Pittsburgh 13 Tennessee 17, HOUSTON 10 Washington 17, INDIANAPOLIS 16 San Francisco 31, L.A. RAMS 14 SEATTLE 27, N.Y. Giants 13 BUFFALO 27, Green Bay 17

Monday, Oct. 31 CLEVELAND 32, Cincinnati 13

Byes: Kansas City, L.A. Chargers

+Played in London

NINTH WEEK STANDINGS American Football Conference WLT East Division Pct. Pts. 2 0 .750 220 118 Buffalo N.Y. Jets 6 3 0 .667 196 Miami 3 0 .667 213 224 New England 4 0 .556 203 166 North Division W L T Pct. Pts. ΩP Baltimore 6 3 0 .667 235 196 Cincinnati .556 228 185 4 0 Cleveland 5 0 .375 200 3 Pittsburgh 250 120 197 6 0 South Division W I T Pct Pts ΩP 158 Tennessee 5 3 0 .625 149 Indianapolis 3 5 1 389 132 183 Jacksonville. 3 6 0 .333 199 178 Houston 6 1 .188 133 183 West Division W LT Pct. Pts. ΩP .750 243 189 Kansas City 6 2 0 L.A. Chargers .625 184 206 3 0 .375 5 0 Denver 121 132 Las Vegas 6 0 250 183 201 National Football Conference East Division W LT Pct. Pts. Philadelphia 8 0 0 1.000 225 135 2 0 .750 183 Dallas 6 133 N.Y. Giants 2 0 .750 163

157 6 Washington 444 159 Δ 5 0 192 North Division W I T Pct. Pts. ΩP Minnesota 1 0 .875 193 161 Green Bay 3 6.0 333 154 188 Chicago 3 6 0 .333 187 216 Detroit 6 0 .250 188 234 South Division W LT Pct. Pts. OP Tampa Bay 4 5 0 .444 162 164 Atlanta 4 5 0 .444 217 225 .333 212 New Orleans 6 0 227 Carolina 7 0 .222 179 228 West Division W LT Pct. Pts. OP Seattle 3 0 .667 241 220 6 San Francisco 4 0 .500 176 147 L.A. Rams 5 0 375 131 173 Arizona 6 0 .333 203 241

Thursday, Nov. 3 Philadelphia 29, HOUSTON 17 Sunday, Nov. 6

WEEK 9 RESULTS

L.A. Chargers 20, ATLANTA 17 Miami 35, CHICAGO 32 CINCINNATI 42, Carolina 21 DETROIT 15, Green Bay 9 JACKSONVILLE 27, Las Vegas 20 NEW ENGLAND 26, Indianapolis 3 N.Y. JETS 20. Buffalo 17 Minnesota 20, WASHINGTON 17 Seattle 31, ARIZONA 21 TAMPA BAY 16, L.A. Rams 13 KANSAS CITY 20, Tennessee 17 (OT)

Monday, Nov. 7 Baltimore 27, NEW ORLEANS 13

Byes: Cleveland, Dallas, Denver, N.Y. Giants, Pittsburgh, San Francisco

#### WEEK 7 RESULTS Thursday, Oct. 20

ARIZONA 42, New Orleans 34

Sunday, Oct. 23 BALTIMORE 23, Cleveland 20 CAROLINA 21, Tampa Bay 3 CINCINNATI 35, Atlanta 17 DALLAS 24, Detroit 6 N.Y. Giants 23, JACKSONVILLE 17 TENNESSEE 19, Indianapolis 10 WASHINGTON 23, Green Bay 21 N.Y. Jets 16, DENVER 9 LAS VEGAS 38, Houston 20 Seattle 37, L.A. CHARGERS 23 Kansas City 44, SAN FRANCISCO 23 MIAMI 16, Pittsburgh 10

Monday, Oct. 24 Chicago 33, NEW ENGLAND 14

Byes: Buffalo, L.A. Rams, Minnesota, Philadelphia





TENTH WEEK S	TANI	JINGS	
American Footb			ice
East Division	W	L T	Pct. Pts. OP
Miami	7	3 0	.700 252 241
N.Y. Jets	6	3 0	.667 196 176
Buffalo	6	3 0	.667 250 151
New England	5	4 0	.556 203 166
North Division	w	LT	Pct. Pts. OP
Baltimore	6	3 0	.667 235 196
Cincinnati	5	4 0	.556 228 185
Cleveland	3	6 0	.333 217 238
Pittsburgh	3	6.0	.333 140 207
South Division	w	ΙΤ	Pct. Pts. OP
Tennessee	6	3 0	.667 166 168
Indianapolis	4	5 1	.450 157 203
Jacksonville	3	7 0	.300 216 205
Houston	1	7 1	.167 149 207
West Division	w	ĹŤ	Pct. Pts. OP
Kansas City	7	2 0	.778 270 206
L.A. Chargers	5	4 0	.556 200 228
Denver	3	6 0	.333 131 149
Las Vegas	2	7 0	.222 203 226
National Footba			
East Division	W	LT	Pct. Pts. OP
Philadelphia	8	1 0	.889 246 167
N.Y. Giants	7	2 0	.778 187 173
Dallas	6	3 0	.667 211 164
Washington	5	5 0	.500 191 213
North Division	W	LT	Pct. Pts. OP
Minnesota	8	1 0	.889 226 191
Green Bay	4	6 0	.400 185 216
Detroit	3	6 0	.333 219 264
Chicago	3	7 0	.300 217 247
South Division	W	LΤ	Pct. Pts. OP
Tampa Bay	5	5 0	.500 183 180
Atlanta	4	6 0	.400 232 250
Carolina	3	7 0	.300 204 243
New Orleans	3	7 0	.300 222 247
West Division	W	LΤ	Pct. Pts. OP
Seattle	6	4 0	.600 257 241
San Francisco	5	4 0	.556 198 163
Arizona	4	6 0	.400 230 258
L.A. Rams	3	6 0	.333 148 200

WEEK 10 RESULTS Thursday, Nov. 10 CAROLINA 25, ATLANTA 15

Sunday, Nov. 13

Tampa Bay 21, Seattle 16#
Minnesota 33, BUFFALO 30 (OT)
Detroit 31, CHICAGO 30
KANSAS CITY 27, Jacksonville 17
MIAMI 39, Cleveland 17
N.Y. GIANTS 24, Houston 16
PITTSBURGH 20, New Orleans 10
TENNESSEE 17, Denver 10
Indianapolis 25, LAS VEGAS 20
GREEN BAY 31, Dallas 28 (OT)
Arizona 27, L.A. RAMS 17
SAN FRANCISCO 22, L.A. Chargers 16

Monday, Nov. 14 Washington 32, PHILADELPHIA 21

Byes: Baltimore Cincinnati, New England, N.Y. Jets

#Played in Munich

ELEVENTH WEEK STANDINGS American Football Conference East Division W LT Pct. Pts. OP 3 0 .700 252 241 Buffalo 7 3 0 281 174 .600 213 New England 169 N.Y. Jets 4 0 .600 199 186 North Division W LT Pct. Pts. ΩP Baltimore 3 0 .700 248 199 Cincinnati 4 0 265 215 6 .600 Cleveland 7 0 240 3 .300 269 7 0 Pittsburgh 300 170 244 Pct. Pts. South Division W I T ΩP Tennessee 3 0 700 193 185 Indianapolis 4 6 1 409 173 220 .Jacksonville 3 7 0 .300 216 205 Houston 8 1 .150 159 230 West Division W LT Pct. Pts. OP Kansas City 8 2 0 .800 300 233 .500 227 258 L.A. Chargers 7 0 Las Vegas .300 225 242 Denver 7 0 147 National Football Conference East Division W Pct. Pts. OF LT Philadelphia 1 0 .900 263 183 Dallas .700 251 3 0 167 N.Y. Giants 3 0 .700 205 204 Washington 5 0 545 214 223 North Division W I T Pct. Pts. ΩP Minnesota 8 2 0 .800 229 231 Detroit 4 6 0 400 250 282 Green Bay 4 7 0 .364 202 243 Chicago 8 0 .273 241 274 South Division W L Pct. Pts. OP Tampa Bay 5 0 .500 183 180 .455 259 274 Atlanta 6 0 New Orleans 7 0 .364 249 267 Carolina 8 0 .273 207 256 West Division W LT Pct. Pts. OP San Francisco .600 236 173 6 Seattle .600 4 0 257 241 6

WEEK 11 RESULTS Thursday, Nov. 17

Arizona

L.A. Rams

Tennessee 27, GREEN BAY 17

7 0

3 7 0

.364 240 296

.300 168 227

Sunday, Nov. 20
ATLANTA 27, Chicago 24
BALTIMORE 13, Carolina 3
BUFFALO 31, Cleveland 23%
Washington 23, HOUSTON 10
Philadelphia 17, INDIANAPOLIS 16
NEW ENGLAND 10, N.Y. Jets 3
NEW ORLEANS 27, L.A. Rams 20
Detroit 31, N.Y. GIANTS 18
Las Vegas 22, DENVER 16 (OT)
Dallas 40, MINNESOTA 3
Cincinnati 37, PITTSBURGH 30
Kansas City 30, L.A. CHARGERS 27

Monday, Nov. 21 San Francisco 38, Arizona 10<sup>^</sup>

Byes: Jacksonville, Miami, Seattle, Tampa Bay

%Played in Detroit ^Played in Mexico City TWELFTH WEEK STANDINGS

American Football Conference WLT East Division Pct. Pts. 8 .727 282 256 Miami 3 0 Buffalo 8 3 0 .727 309 199 N.Y. Jets .636 230 New England 5 0 .545 239 202 North Division W LT Pct. Pts. 4 0 Baltimore .636 275 227 Cincinnati 4 0 285 231 .636 Cleveland 7 0 .364 263 4 286 Pittsburgh 7 0 364 194 261 South Division W LT Pct Pts ΩP Tennessee 4 0 .636 209 205 Indianapolis 4 7 1 375 190 244 Jacksonville 4 7 0 .364 244 232 Houston 9 .136 174 260 1 West Division W L T Pct. Pts. ΩP .818 326 243 Kansas City 9 2 0 L.A. Chargers 5 0 6 .545 252 282 7 0 Las Vegas .364 265 276 Denver 8 0 273 157 National Football Conference East Division W Pct. Pts. LT Philadelphia 10 1 0 .909 303 216 .727 279 Dallas 8 3 0 187 N.Y. Giants 4 0 .636 225 232 Washington 583 233 5 0 236 North Division W LT Pct Pts ΩP Minnesota Q 2 0 7 0 .818 262 257 Detroit Λ 364 275 310 Green Bay 4 8 0 .333 235 283 Chicago 9 0 .250 251 305 South Division W LT Pct. Pts. OP Tampa Bay 5 6 0 455 200 203 5 7 0 .417 272 Atlanta 293 Carolina 8 0 .333 230 266 New Orleans 8 0 .333 249 280 West Division W LT Pct. Pts. San Francisco 4 0 .636 249 173 Seattle 5 0 .545 291 281 6 Arizona 8 0 .333 264 321 3 8 0 L.A. Rams .273 178 253

WEEK 12 RESULTS

Thursday, Nov. 24 Buffalo 28, DETROIT 25 DALLAS 28, N.Y. Giants 20 MINNESOTA 33, New England 26

Sunday, Nov. 27
CAROLINA 23, Denver 10
CLEVELAND 23, Tampa Bay 17 (OT)
JACKSONVILLE 28, Baltimore 27
MIAMI 30, Houston 15
N.Y. JETS 31, Chicago 10
Cincinnati 20, TENNESSEE 16
WASHINGTON 19, Atlanta 13
L.A. Chargers 25, ARIZONA 24
Las Vegas 40, SEATTLE 34 (OT)
KANSAS CITY 26, L.A. Rams 10
SAN FRANCISCO 13, New Orleans 0

Monday, Nov. 28 Pittsburgh 24, INDIANAPOLIS 17

2023 NFL Record & Fact Book

PHILADELPHIA 40, Green Bay 33





THIRTEENTH W			
American Footb			
East Division	W	L T	Pct. Pts. OP
Buffalo	9	3 0	.750 333 209
Miami	8	4 0	.667 299 289
N.Y. Jets	7	5 0	.583 252 223
New England	6	6 0	.500 249 226
North Division	W	L T	Pct. Pts. OP
Baltimore	8	4 0	.667 285 236
Cincinnati	8	4 0	.667 312 255
Cleveland	5	7 0	.417 290 300
Pittsburgh	5	7 0	.417 213 277
South Division	W	LΤ	Pct. Pts. OP
Tennessee	7	5 0	.583 219 240
Indianapolis	4	8 1	.346 209 298
Jacksonville	4	8 0	.333 258 272
Houston	1	10 1	.125 188 287
West Division	W	LT	Pct. Pts. OP
Kansas City	9	3 0	.750 350 270
L.A. Chargers	6	6 0	.500 272 309
Las Vegas	5	7 0	.417 292 296
Denver	. 3	9 0	.250 166 204
National Footba			
East Division	W	LT	Pct. Pts. OP
Philadelphia	11	1 0	.917 338 226
Dallas	9	3 0	.750 333 206
N.Y. Giants	7	4 1	.625 245 252
Washington	.7	5 1	.577 253 256
North Division	W	LT	Pct. Pts. OP
Minnesota	10	2 0	.833 289 279
Detroit	5	7 0	.417 315 324
Green Bay	5	8 0	.385 263 302
Chicago	3 <b>W</b>	10 0 L T	.231 270 333
South Division	•••		Pct. Pts. OP
Tampa Bay	6 5	6 0	.500 217 219
Atlanta	-	8 0	.385 288 312
Carolina	4	8 0	.333 230 266
New Orleans	4	9 0	.308 265 297
West Division San Francisco	W	L T 4 0	Pct. Pts. OP .667 282 190
	8 7		
Seattle Arizona	4	5 0 8 0	.583 318 304 .333 264 321
I.A. Rams	3	9 0	.333 264 321
L.M. Rallis	3	7 0	.200 201 200

WEEK 13 RESULTS Thursday, Dec. 1 Buffalo 24, NEW ENGLAND 10

Sunday, Dec. 4
Pittsburgh 19, ATLANTA 16
BALTIMORE 10, Denver 9
Green Bay 28, CHICAGO 19
DETROIT 40, Jacksonville 14
Cleveland 27, HOUSTON 14
MINNESOTA 27, N.Y. Jets 22
N.Y. GIANTS 20, Washington 20 (OT)
PHILADELPHIA 35, Tennessee 10
Seattle 27, L.A. RAMS 23
SAN FRANCISCO 33, Miami 17
CINCINNATI 27, Kansas City 24
LAS VEGAS 27, L.A. Chargers 20
DALLAS 54, Indianapolis 19

Monday, Dec. 5 TAMPA BAY 17, New Orleans 16

Byes: Arizona, Carolina

FOURTEENTH V					
American Footb East Division	ali C W	onr	ere T	nce Pct. Pts.	. OP
Buffalo	10	3	0	.769 353	
Miami	8	5	0	.615 316	
New England	7	6	0	.538 276	
N.Y. Jets	7	6	0	.538 264	
North Division	w	Ľ	Ť	Pct. Pts	
Baltimore	9	4	0	.692 301	
Cincinnati	9	4	0	.692 335	
Cleveland	5	8	0	.385 300	
Pittsburgh	5	8	0	.385 227	293
South Division	W	Ĺ	Ť	Pct. Pts	. OP
Tennessee	7	6	0	.538 241	276
Jacksonville	5	8	0	.385 294	294
Indianapolis	4	8	1	.346 209	298
Houston	1	11	1	.115 211	314
West Division	W	L	Τ	Pct. Pts.	. OP
Kansas City	10	3	0	.769 384	298
L.A. Chargers	7	6	0	.538 295	
Las Vegas	5	8	0	.385 308	
Denver	3	10	0	.231 194	238
National Footba					
East Division	W	L	Τ	Pct. Pts.	
East Division Philadelphia#	<b>W</b> 12	L 1	T 0	Pct. Pts. .923 386	248
East Division Philadelphia# Dallas	<b>W</b> 12 10	1 3	T 0 0	Pct. Pts .923 386 .769 360	248 229
East Division Philadelphia# Dallas Washington	W 12 10 7	1 3 5	T 0 0	Pct. Pts. .923 386 .769 360 .577 253	248 229 256
East Division Philadelphia# Dallas Washington N.Y. Giants	W 12 10 7 7	L 1 3 5 5	T 0 0 1	Pct. Pts. .923 386 .769 360 .577 253 .577 267	248 229 256 300
East Division Philadelphia# Dallas Washington N.Y. Giants North Division	W 12 10 7 7 W	1 3 5 L	T 0 0 1 1 T	Pct. Pts923 386 .769 360 .577 253 .577 267 Pct. Pts.	248 229 256 300 OP
East Division Philadelphia# Dallas Washington N.Y. Giants North Division Minnesota	W 12 10 7 7 W 10	1 3 5 L 3	T 0 0 1 1 T 0	Pct. Pts923 386 .769 360 .577 253 .577 267 Pct. Pts769 312	248 229 256 300 OP
East Division Philadelphia# Dallas Washington N.Y. Giants North Division Minnesota Detroit	W 12 10 7 7 W 10 6	L 1 3 5 L 3 7	T 0 0 1 1 T 0 0	Pct. Pts .923 386 .769 360 .577 253 .577 267 Pct. Pts .769 312 .462 349	248 229 256 300 <b>OP</b> 313 347
East Division Philadelphia# Dallas Washington N.Y. Giants North Division Minnesota Detroit Green Bay	W 12 10 7 7 W 10 6 5	L 1 3 5 L 3 7 8	T 0 0 1 1 T 0 0	Pct. Pts .923 386 .769 360 .577 253 .577 267 Pct. Pts .769 312 .462 349 .385 263	248 229 256 300 OP 313 347 302
East Division Philadelphia# Dallas Washington N.Y. Giants North Division Minnesota Detroit Green Bay Chicago	W 12 10 7 7 W 10 6 5 3	L 1 3 5 L 3 7 8 10	T 0 0 1 1 T 0 0 0 0 0	Pct. Pts .923 386 .769 360 .577 253 .577 267 Pct. Pts .769 312 .462 349 .385 263 .231 270	248 229 256 300 <b>OP</b> 313 347 302 333
East Division Philadelphia# Dallas Washington N.Y. Giants North Division Minnesota Detroit Green Bay Chicago South Division	W 12 10 7 7 W 10 6 5 3	L 1 3 5 5 L 3 7 8 10 L	T 0 0 1 1 T 0 0 0 T	Pct. Pts .923 386 .769 360 .577 253 .577 267 Pct. Pts .769 312 .462 349 .385 263 .231 270 Pct. Pts	248 229 256 300 OP 313 347 302 333 OP
East Division Philadelphia# Dallas Washington N.Y. Giants North Division Minnesota Detroit Green Bay Chicago South Division Tampa Bay	W 12 10 7 7 W 10 6 5 3 W	L 1 3 5 L 3 7 8 10 L 7	T 0 0 1 1 T 0 0 0 T 0	Pct. Pts .923 386 .769 360 .577 253 .577 267 Pct. Pts .769 312 .462 349 .231 270 Pct. Pts .462 224	248 229 256 300 OP 313 347 302 333 OP 254
East Division Philadelphia# Dallas Washington N.Y. Giants North Division Minnesota Detroit Green Bay Chicago South Division Tampa Bay Carolina	W 12 10 7 7 W 10 6 5 3 W 6 5	L 1 3 5 5 L 3 7 8 10 L 7 8	T 0 0 1 1 T 0 0 0 T 0 0	Pct. Pts .923 386 .769 360 .577 253 .577 267 Pct. Pts .769 312 .462 349 .231 270 Pct. Pts .462 224 .385 260	248 229 256 300 OP 313 347 302 333 OP 254 290
East Division Philadelphia# Dallas Washington N.Y. Giants North Division Minnesota Detroit Green Bay Chicago South Division Tampa Bay Carolina Atlanta	W 12 10 7 7 W 10 6 5 3 W 6 5 5	L 1 3 5 5 L 3 7 8 10 L 7 8 8	T 0 0 1 1 T 0 0 0 T 0 0 0 0	Pct. Pts .923 386 .769 360 .577 253 .577 267 Pct. Pts .769 312 .462 349 .385 263 .231 270 Pct. Pts .462 224 .385 260 .385 288	248 229 256 300 <b>OP</b> 313 347 302 333 <b>OP</b> 254 290 312
East Division Philadelphia# Dallas Washington N.Y. Giants North Division Minnesota Detroit Green Bay Chicago South Division Tampa Bay Carolina Atlanta New Orleans	W 12 10 7 7 W 10 6 5 3 W 6 5 5 4	L 1 3 5 5 L 3 7 8 10 L 7 8 8 9	T 0 0 1 1 T 0 0 0 T 0 0 0 0 0	Pct. Pts. 923 386 .769 360 .577 253 .577 267 Pct. Pts. 769 312 .462 349 .231 270 Pct. Pts. 462 224 .385 260 .385 288 .308 265	248 229 256 300 <b>OP</b> 313 347 302 333 <b>OP</b> 254 290 312 297
East Division Philadelphia# Dallas Washington N.Y. Giants North Division Minnesota Detroit Green Bay Chicago South Division Tampa Bay Carolina Atlanta New Orleans West Division	W 12 10 7 7 W 10 6 5 3 W 6 5 5	L 1 3 5 5 L 3 7 8 10 L 7 8 8	T 0 0 1 1 T 0 0 0 T 0 0 T T	Pct. Pts .923 386 .769 360 .577 257 Pct. Pts .769 312 .462 349 .385 260 .385 260 .385 260 .385 286 .385 286 Pct. Pts	248 229 300 OP 313 347 302 333 OP 254 290 312 5297
East Division Philadelphia# Dallas Washington N.Y. Giants North Division Minnesota Detroit Green Bay Chicago South Division Tampa Bay Carolina Atlanta New Orleans	W 12 10 7 7 W 10 6 5 3 W 6 5 5 4 W	L 1 3 5 5 L 3 7 8 10 L 7 8 8 9 L	T 0 0 1 1 T 0 0 0 T 0 0 0 0 0	Pct. Pts. 923 386. 7.69 365. 577 267 267 Pct. Pts. 385 263. 231 27C Pct. Pts. 462 348 266 2385 288 308 265 Pct. Pts. 692 317	248 229 300 OP 313 347 302 333 OP 254 290 312 5 297 OP
East Division Philadelphia# Dallas Washington N.Y. Giants North Division Minnesota Detroit Green Bay Chicago South Division Tampa Bay Carolina Atlanta New Orleans West Division San Francisco	W 12 10 7 7 W 10 6 5 3 W 6 5 5 4 W 9	L 1 3 5 5 L 3 7 8 8 10 L 7 8 8 9 L 4	T 0 0 1 1 T 0 0 0 T 0 0 T 0	Pct. Pts. 923 386. 7.69 365. 577 267 267 Pct. Pts. 385 263. 231 27C Pct. Pts. 462 348 266 2385 288 308 265 Pct. Pts. 692 317	248 229 3256 300 OP 313 347 302 333 OP 254 290 312 297 OP 197
East Division Philadelphia# Dallas Washington N.Y. Giants North Division Minnesota Detroit Green Bay Chicago South Division Tampa Bay Carolina Atlanta New Orleans West Division San Francisco Seattle	W 12 10 7 7 W 10 6 5 3 W 6 5 5 4 W 9 7	L 1 3 5 5 L 3 7 8 10 L 7 8 8 9 L 4 6	T 0 0 1 1 T 0 0 0 T 0 0 T 0 0	Pct. Pts. 923 386. 7.69 312 577 267 Pct. Pts. 385 265 231 270 Pct. Pts. 462 244 62 345 285 286 308 265 Pct. Pts. 692 311 5538 342	248 229 300 OP 313 347 302 333 OP 254 290 312 297 OP 197 334 348
East Division Philadelphia# Dallas Washington N.Y. Giants North Division Minnesota Detroit Green Bay Chicago South Division Tampa Bay Carolina Atlanta New Orleans West Division San Francisco Seattle Arizona	W 12 10 7 7 W 10 6 5 3 W 6 5 5 4 W 9 7 4 4	L 1 3 5 5 L 3 7 8 10 L 7 8 8 9 L 4 6 9 9	T 0 0 1 1 T 0 0 0 0 T 0 0 0 T 0 0 0	Pct. Pts. 923 386	248 229 3256 300 OP 313 347 302 333 OP 254 290 312 297 OP 197 334 348

WEEK 14 RESULTS Thursday, Dec. 8 L.A. RAMS 17, Las Vegas 16

Sunday, Dec. 11
BUFFALO 20, N.Y. Jets 12
CINCINNATI 23, Cleveland 10
DALLAS 27, Houston 23
DETROIT 34, Minnesota 23
Philadelphia 48, N.Y. GIANTS 22
Baltimore 16, PITTSBURGH 14
Jacksonville 36, TENNESSEE 22
Kansas City 34, DENVER 28
Carolina 30, SEATTLE 24
SAN FRANCISCO 35, Tampa Bay 7
L.A. CHARGERS 23, Miami 17

Monday, Dec. 12 New England 27, ARIZONA 13

Byes: Atlanta, Chicago, Green Bay, Indianapolis, New Orleans, Washington

FIFTEENTH WEEK STANDINGS American Football Conference East Division WLT Pct. Pts. OP Buffalo# 11 3 0 .786 385 250 Miami 8 6 0 .571 345 344 New England 7 0 .500 300 269 .500 281 263 N.Y. Jets 7 0 North Division LT Pct. Pts. OP Cincinnati 10 4 0 .714 369 288 Baltimore 5 0 .643 304 263 Cleveland 8 0 .429 313 326 6 Pittsburgh .429 251 309 6 8 0 South Division W I T Pct. Pts. ΩP .500 255 293 Tennessee 7 0 Jacksonville 6 8 0 429 334 328 .321 245 337 Indianapolis 4 9 1 Houston 1 12 1 .107 235 344 West Division W LT Pct. Pts. ΩP Kansas City\*# 11 3 0 .786 414 322 L.A. Chargers 8 .571 312 340 6 0 Las Vegas 8 0 .429 338 337 6 .286 218 253 Denver 4 10 0 National Football Conference East Division W LT Pct. Pts. OP Philadelphia# 1 0 .929 411 268 13 Dallas# .714 394 269 10 4 0 N.Y. Giants 5 1 .607 287 312 8 Washington .536 265 276 6 1 North Division W I T Pct Pts ΩP Minnesota\*# 11 3 0 .786 351 349 Detroit 7 0 .500 369 364 Green Bay 8 0 .429 287 314 Chicago 3 11 0 .214 290 358 South Division WLT Pct. Pts. OP Tampa Bay 6 8 0 .429 247 288 Carolina 9 0 .357 276 314 New Orleans 9 0 .357 286 315 Atlanta 9 0 .357 306 333 West Division W LT Pct. Pts. OP San Francisco\*# 10 4 0 .714 338 210 Seattle 7 0 .500 355 355 Arizona 4 10 0 .286 292 372 L.A. Rams .286 230 320 4 10 0 \*Clinched division title #Clinched playoff berth

WEEK 15 RESULTS Thursday, Dec. 15 San Francisco 21, SEATTLE 13

Saturday, Dec. 17 MINNESOTA 39, Indianapolis 36 (OT) CLEVELAND 13, Baltimore 3 BUFFALO 32, Miami 29

Sunday, Dec. 18
Pittsburgh 24, CAROLINA 16
Philadelphia 25, CHICAGO 20
Kansas City 30, HOUSTON 24 (OT)
JACKSONVILLE 40, Dallas 34 (OT)
NEW ORLEANS 21, Atlanta 18
Detroit 20, N.Y. JETS 17
DENVER 24, Arizona 15
LAS VEGAS 30, New England 24
L.A. CHARGERS 17, Tennessee 14
Cincinnati 34, TAMPA BAY 23
N.Y. Giants 20, WASHINGTON 12

Monday, Dec. 19 GREEN BAY 24, L.A. Rams 12





SIXTEENTH WE American Footb				
East Division	ali C W	I	ere T	Pct. Pts. OP
Buffalo#*	12	3	0	.800 420 263
Miami	8	3 7	0	.533 365 370
New England	7	8	0	.467 318 291
N.Y. Jets	7	8	0	.467 284 282
North Division	w	ı	T	Pct. Pts. OP
Cincinnati#	11	4	0	.733 391 306
Baltimore#	10	5	0	.667 321 272
Pittsburgh	7	8	0	.467 264 319
Cleveland	6	9	0	.400 323 343
South Division	w	Ĺ	T	Pct. Pts. OP
Jacksonville	7	8	0	.467 353 331
Tennessee	7	8	0	.467 269 312
Indianapolis	4	10	1	.300 248 357
Houston	2	12	i	.167 254 358
West Division	w	Ĺ	Ť	Pct. Pts. OP
Kansas City#*	12	3	0	.800 438 332
L.A. Chargers#	9	6	0	.600 332 343
Las Vegas	6	9	0	.400 348 350
Denver	4	11	0	.267 232 304
National Footha	II Co	nfei	en	CP
National Footba			en T	
East Division	W	L	T	Pct. Pts. OP
				Pct. Pts. OP .867 445 308
East Division Philadelphia# Dallas#	<b>W</b> 13	<b>L</b>	T 0	Pct. Pts. OP .867 445 308 .733 434 303
East Division Philadelphia# Dallas# N.Y. Giants	W 13 11	L 2 4	T 0 0	Pct. Pts. OP .867 445 308 .733 434 303
East Division Philadelphia# Dallas# N.Y. Giants Washington	W 13 11 8	L 2 4 6	T 0 0	Pct. Pts. OP .867 445 308 .733 434 303 .567 311 339
East Division Philadelphia# Dallas# N.Y. Giants	W 13 11 8 7	L 2 4 6 7 L	T 0 0 1	Pct. Pts. OP .867 445 308 .733 434 303 .567 311 339 .500 285 313 Pct. Pts. OP
East Division Philadelphia# Dallas# N.Y. Giants Washington North Division	W 13 11 8 7 W	L 2 4 6 7	T 0 0 1 1 T	Pct. Pts. OP .867 445 308 .733 434 303 .567 311 339 .500 285 313 Pct. Pts. OP
East Division Philadelphia# Dallas# N.Y. Giants Washington North Division Minnesota#* Detroit	W 13 11 8 7 W 12	L 2 4 6 7 L 3	T 0 0 1 1 T 0	Pct. Pts. OP .867 445 308 .733 434 303 .567 311 339 .500 285 313 Pct. Pts. OP .800 378 373
East Division Philadelphia# Dallas# N.Y. Giants Washington North Division Minnesota#* Detroit Green Bay	W 13 11 8 7 W 12 7	L 2 4 6 7 L 3 8	T 0 0 1 1 T 0 0	Pct. Pts. OP .867 445 308 .733 434 303 .567 311 339 .500 285 313 Pct. Pts. OP .800 378 373 .467 392 401
East Division Philadelphia# Dallas# N.Y. Giants Washington North Division Minnesota#* Detroit	W 13 11 8 7 W 12 7	L 2 4 6 7 L 3 8	T 0 0 1 1 T 0 0 0 0	Pct. Pts. OP .867 445 308 .733 434 303 .567 311 339 .500 285 313 Pct. Pts. OP .800 378 373 .467 392 401 .467 313 334
East Division Philadelphia# Dallas# N.Y. Giants Washington North Division Minnesota#* Detroit Green Bay Chicago	W 13 11 8 7 W 12 7 7	L 2 4 6 7 L 3 8 8	T 0 0 1 1 T 0 0 0 0 0	Pct. Pts. OP .867 445 308 .733 434 303 .567 311 339 .500 285 313 Pct. Pts. OP .800 378 373 .467 392 401 .467 313 334 .200 303 393
East Division Philadelphia# Dallas# N.Y. Giants Washington North Division Minnesota#* Detroit Green Bay Chicago South Division	W 13 11 8 7 W 12 7 7 3 W	L 2 4 6 7 L 3 8 12 L	T 0 0 1 1 T 0 0 0 T	Pct. Pts. OP .867 445 308 .733 434 303 .567 311 33 Pct. Pts. OP .800 378 373 .467 392 401 .467 313 334 .200 303 393 Pct. Pts. OP
East Division Philadelphia# Dallas# N.Y. Giants Washington North Division Minnesota#* Detroit Green Bay Chicago South Division Tampa Bay	W 13 11 8 7 W 12 7 7 3 W	L 2 4 6 7 L 3 8 8 12 L 8	T 0 0 1 1 T 0 0 0 T 0	Pct. Pts. OP .867 445 308 .733 434 303 .567 311 339 .500 285 313 Pct. Pts. OP .800 378 373 .467 392 401 .467 313 334 .200 303 393 .200 407 .467 266 304
East Division Philadelphia# Dallas# N.Y. Giants Washington North Division Minnesota#* Detroit Green Bay Chicago South Division Tampa Bay Carolina	W 13 11 8 7 W 12 7 7 3 W 7 6	L 2 4 6 7 L 3 8 8 12 L 8 9	T 0 0 1 1 T 0 0 0 T 0 0	Pct. Pts. OP .867 445 308 .733 434 303 .567 311 339 .500 285 313 Pct. Pts. OP .800 378 373 .467 392 401 .467 313 334 .200 303 393 Pct. Pts. OP .467 266 304 .400 313 337
East Division Philadelphia# Dallas# N.Y. Giants Washington North Division Minnesota#* Detroit Green Bay Chicago South Division Tampa Bay Carolina New Orleans	W 13 11 8 7 W 12 7 7 3 W 7 6 6	L 2 4 6 7 L 3 8 8 12 L 8 9 9	T 0 0 1 1 T 0 0 0 T 0 0 0	Pct. Pts. OP .867 445 30 .733 434 303 .567 311 339 .500 285 313 Pct. Pts. OP .467 392 401 .467 392 401 .467 313 334 .400 303 393 Pct. Pts. OP .467 266 304 .400 313 337 .400 303 325
East Division Philadelphia# Dallas# N.Y. Giants Washington North Division Minnesota#* Detroit Green Bay Chicago South Division Tampa Bay Carolina New Orleans Atlanta	W 13 11 8 7 W 12 7 3 W 7 6 6 5	L 2 4 6 7 L 3 8 8 12 L 8 9 9 10	T 0 0 1 1 T 0 0 0 T 0 0 0 0 0	Pct. Pts. OP
East Division Philadelphia# Dallas# N.Y. Giants Washington North Division Minnesota#* Detroit Green Bay Chicago South Division Tampa Bay Carolina New Orleans Atlanta West Division	W 13 11 8 7 W 12 7 3 W 7 6 6 5 W 11 7	L 2 4 6 7 L 3 8 8 12 L 8 9 9 10 L	T 0 0 0 1 1 T 0 0 0 0 T 0 0 T	Pct. Pts. OP .867 445 308 .733 434 303 .567 311 339 .500 285 313 Pct. Pts. OP .800 378 373 .407 392 401 .467 313 334 .200 303 393 .200 303 393 .200 907 .467 266 304 .400 313 337 .400 303 325 .333 315 350 Pct. Pts. OP
East Division Philadelphia# Dallas# N.Y. Giants Washington North Division Minnesota#* Detroit Green Bay Chicago South Division Tampa Bay Carolina New Orleans Atlanta West Division San Francisco#*	W 13 11 8 7 W 12 7 7 3 W 7 6 6 5 W 11	L 2 4 6 7 L 3 8 8 12 L 8 9 9 10 L 4	T 0 0 0 1 1 T 0 0 0 0 T 0 0 0 T 0	Pct. Pts. OP
East Division Philadelphia# Dallas# N.Y. Giants Washington North Division Minnesota#* Detroit Green Bay Chicago South Division Tampa Bay Carolina New Orleans Atlanta West Division San Francisco#* Seattle	W 13 11 8 7 W 12 7 3 W 7 6 6 5 W 11 7	L 2 4 6 7 L 3 8 8 12 L 8 9 9 10 L 4 8	T 0 0 0 1 1 T 0 0 0 0 T 0 0 0 T 0 0	Pct. Pts. OP .867 445 308 .733 434 303 .567 311 339 .500 285 313 Pct. Pts. OP .467 266 304 .400 313 337 200 .303 395 .333 315 350 Pct. Pts. OP .733 375 230 .467 365 379

#Clinched playoff berth
WEEK 16 RESULTS
Thursday, Dec. 22

Jacksonville 19, N.Y. JETS 3

Saturday, Dec. 24
BALTIMORE 17, Atlanta 9
CAROLINA 37, Detroit 23
Buffalo 35, CHICAGO 13
New Orleans 17, CLEVELAND 10
KANSAS CITY 24, Seattle 10
MINNESOTA 27, N.Y. Giants 24
Cincinnati 22, NEW ENGLAND 18
HOUSTON 19, TENNESSEE 14
SAN FRANCISCO 37, Washington 20
DALLAS 40, Philadelphia 34
PITTSBURGH 13, Las Vegas 10

Sunday, Dec. 25 GREEN BAY 26, Miami 20 L.A. RAMS 51, Denver 14 Tampa Bay 19, ARIZONA 16 (OT)

Monday, Dec. 26 L.A. Chargers 20, Indianapolis 3

SEVENTEENTH WEEK STANDINGS American Football Conference East Division W Pct. Pts. 0P .781 420 263 Buffalo#' New England 8 0 341 312 Miami 8 8 0 .500 386 393 N.Y. Jets .438 290 305 North Division W LT Pct. Pts. ΩP Cincinnati#\* 11 4 .719 391 306 Baltimore# 10 6 0 .625 334 288 .500 Pittsburgh 8 0 280 332 8 .438 347 9 0 Cleveland 353 South Division W I T Pct Pts ΩP .Jacksonville 8 8 0 .500 384 334 Tennessee 9 0 438 282 339 Indianapolis 4 11 281 258 395 Houston 2 13 1 .156 257 389 West Division W L Т Pct. Pts. OP Kansas City#\* 13 3 0 .813 465 356 363 L.A. Chargers# 10 6 0 .625 353 Las Vegas 10 0 .375 382 387 6 Denver 4 12 0 250 256 National Football Conference East Division W Pct. Pts. OF LT Philadelphia# 3 0 .813 455 328 Dallas# 12 4 0 .750 461 316 N.Y. Giants# 9 .594 349 349 6 Washington 469 8 295 337 North Division W I T Pct Pts ΩP Minnesota#\* 12 4 0 .750 395 414 Detroit 8 8 0 500 433 411 Green Bay 8 8 0 .500 354 351 Chicago 3 13 0 .188 313 434 South Division W Т Pct. Pts. OP L .500 296 328 Tampa Bav#\* 8 8 0 9 0 New Orleans 7 .438 323 335 Carolina 10 0 .375 337 367 6 Atlanta 10 0 .375 335 369 West Division Pct. Pts. OP L San Francisco#\* .750 412 264 12 Seattle 8 0 .500 388 385 8 L.A. Rams 5 11 0 313 291 365 4 12 0 .250 327 411 Arizona \*Clinched division title

WEEK 17 RESULTS Thursday, Dec. 29 Dallas 27, TENNESSEE 13

#Clinched playoff berth

Sunday, Jan. 1
ATLANTA 20, Arizona 19
DETROIT 41, Chicago 10
Jacksonville 31, HOUSTON 3
KANSAS CITY 27, Denver 24
NEW ENGLAND 23, Miami 21
N.Y. GIANTS 38, Indianapolis 10
New Orleans 20, PHILADELPHIA 10
TAMPA BAY 30, Carolina 24
Cleveland 24, WASHINGTON 10
San Francisco 37, LAS VEGAS 34 (OT)
SEATTLE 23, N.Y. Jets 6
GREEN BAY 41, Minnesota 17
LA. CHARGERS 31, LA. Rams 10
Pittsburgh 16, BALTIMORE 13

Monday, Jan. 2 Buffalo at CINCINNATI (cancelled) EIGHTEENTH WEEK STANDINGS American Football Conference **East Division** W L T .794 455 286 Buffalo#\* 13 Miami# 9 8 0 .529 397 399 New England 8 9 0 .471 364 347 N.Y. Jets 10 0 .412 296 316 North Division W Pct. Pts. ΩP LT Cincinnati#\* 12 4 1 .735 418 322 7 0 Baltimore# 315 10 .588 350 9 8 0 .529 Pittsburgh 308 346 Cleveland 10 0 381 .412 361 South Division W I T Pct Pts ΩP Jacksonville#\* Q 8 0 529 404 350 Tennessee 7 10 0 412 298 359 Indianapolis 4 12 .265 289 427 Houston 3 13 1 .206 289 420 West Division W LT Pct. Pts. ΩP Kansas City#\* 14 3 0 .824 496 369 7 0 L.A. Chargers# 10 .588 391 384 11 0 Las Vegas .353 395 418 6 Denver 12 0 294 287 359 National Football Conference **East Division** W Pct. Pts. LT Philadelphia#\* 14 3 0 .824 477 344 Dallas# 12 5 0 .706 467 342 7 1 N.Y. Giants# Q .559 365 371 Washington .500 321 343 8 8 North Division W I T Pct Pts ΩP Minnesota#\* 13 4 0 .765 424 427 Detroit Q 8 0 529 453 427 Green Bay 8 9 0 .471 370 371 Chicago 3 14 0 .176 326 463 South Division W Pct. Pts. OP Tampa Bay#\* 8 9 0 471 313 358 Carolina 7 10 0 .412 347 374 New Orleans 10 0 .412 330 345 Atlanta 10 0 .412 365 386 West Division W LT Pct. Pts. OP San Francisco#\* 13 4 0 .765 450 277 Seattle# 8 0 .529 407 401 L.A. Rams 5 12 0 294 307 384 .235 340 449 Arizona 4 13 0 \*Clinched division title

WEEK 18 RESULTS Saturday, Jan. 7 Kansas City 31, LAS VEGAS 13 JACKSONVILLE 20. Tennessee 16

#Clinched playoff berth

Sunday, Jan. 8
ATLANTA 30, Tampa Bay 17
BUFFALO 35, New England 23
Minnesota 29, CHICAGO 13
CINCINNATI 27, Baltimore 16
Houston 32, INDIANAPOLIS 31
MIAMI 11, N.Y. Jets 6
Carolina 10, NEW Orleans 7
PITTSBURGH 28, Cleveland 14
DENVER 31, L.A. Chargers 28
PHILADELPHIA 22, N.Y. Giants 16
SEATTLE 19, L.A. Rams 16 (OT)
SAN FRANCISCO 38, Arizona 13
WASHINGTON 26, Dallas 6
Detroit 20, GREEN BAY 16





S Jordan Poyer, Buffalo

LB Matt Milano, Buffalo

LB Melvin Ingram, Miami

DL Quinnen Williams, N.Y. Jets

S Derwin James, L.A. Chargers

LB Roquan Smith, Baltimore

DE Brandon Graham, Philadelphia

LB Kayvon Thibodeaux, N.Y. Giants

DE Cameron Jordan, New Orleans

DE Brandon Graham, Philadelphia

DT Ed Oliver, Buffalo

Defense

# 2022 PLAYERS OF THE WEEK/MONTH

2022 AFC PLA	AYERS OF THE WEEK
	Offense
Week 1	QB Patrick Mahomes, Kansas City
Week 2	QB Tua Tagovailoa, Miami
Week 3	QB Trevor Lawrence, Jacksonville
Week 4	QB Patrick Mahomes, Kansas City
Week 5	QB Josh Allen, Buffalo
Week 6	QB Josh Allen, Buffalo
Week 7	QB Joe Burrow, Cincinnati
Week 8	RB Derrick Henry, Tennessee
Week 9	RB Joe Mixon, Cincinnati
Week 10	RB Jonathan Taylor, Indianapolis
Week 11	TE Travis Kelce, Kansas City
Week 12	RB Josh Jacobs, Las Vegas
Week 13	QB Joe Burrow, Cincinnati
Week 14	QB Trevor Lawrence, Jacksonville

#### 2022 AFC PLAYERS OF THE MONTH

Week 15

Week 16

Week 17

Week 18

	Offense
September	QB Lamar Jackson, Baltimore
October	RB Derrick Henry, Tennessee
November	QB Patrick Mahomes, Kansas City
Dec./Jan.	RB Jerick McKinnon, Kansas City

QB Josh Allen, Buffalo

QB Joe Burrow, Cincinnati

WR Jerry Jeudy, Denver

RB Austin Ekeler, L.A. Chargers

#### 2022 NFC PLAYERS OF THE WEEK

	Offense	Defense
Week 1	RB Saquon Barkley, N.Y. Giants	LB Uchenna Nwosu, Seattle
Week 2	WR Amon-Ra St. Brown, Detroit	CB Darius Slay, Philadelphia
Week 3	RB Cordarrelle Patterson, Atlanta	DE Brandon Graham, Philadelph
Week 4	QB Geno Smith, Seattle	LB Haason Reddick, Philadelphi
Week 5	TE Taysom Hill, New Orleans	LB Micah Parsons, Dallas
Week 6	QB Marcus Mariota, Atlanta	CB Tariq Woolen, Seattle
Week 7	QB Daniel Jones, N.Y. Giants	CB Marco Wilson, Arizona
Week 8	RB Christian McCaffrey, San Francisco	LB Za'Darius Smith, Minnesota
Week 9	QB Justin Fields, Chicago	S Kerby Joseph, Detroit
Week 10	WR Justin Jefferson, Minnesota	LB Devin White, Tampa Bay
Week 11	RB Tony Pollard, Dallas	DL Aidan Hutchinson, Detroit
Week 12	QB Jalen Hurts, Philadelphia	DE Brian Burns, Carolina
Week 13	QB Jalen Hurts, Philadelphia	DL Nick Bosa, San Francisco
Week 14	QB Baker Mayfield, L.A. Rams	DE Brandon Graham, Philadelph
Week 15	QB Kirk Cousins, Minnesota	LB Kayvon Thibodeaux, N.Y. Gia
Week 16	RB D'Onta Foreman, Carolina	DL Nick Bosa, San Francisco
Week 17	WR Mike Evans, Tampa Bay	DE Cameron Jordan, New Orlea
Week 18	RB Jamaal Williams, Detroit	S Quandre Diggs, Seattle

#### 2022 NFC PLAYERS OF THE MONTH Offense

September	QB Jalen Hurts, Philadelphia
October	QB Geno Smith, Seattle
November	WR Justin Jefferson, Minnesota
Dec./Jan.	RB Christian McCaffrey, San Francisco

	Defetise
	LB Devin White, Tampa Bay
	LB Za'Darius Smith, Minnesota
	DL Nick Bosa, San Francisco
0	LB Haason Reddick, Philadelphia

#### Defense Special Teams

S Minkah Fitzpatrick, Pittsburgh K Cade York, Cleveland CB Jaylen Watson, Kansas City P Braden Mann, N.Y. Jets DE Trey Hendrickson, Cincinnati P Corliss Waitman, Denver K Evan McPherson, Cincinnati LB Matthew Judon, New England K Chase McLaughlin, Indianapolis DL Quinnen Williams, N.Y. Jets K Dustin Hopkins, L.A. Chargers CB Sauce Gardner, N.Y. Jets K Randy Bullock, Tennessee DE Dre'Mont Jones, Denver K Nick Folk, New England LB Justin Houston, Baltimore K Cameron Dicker, L.A. Chargers LB Alex Highsmith, Pittsburgh P Ryan Stonehouse, Tennessee DB Marcus Jones, New England P JK Scott, L.A. Chargers DE Chandler Jones, Las Vegas WR Donovan Peoples-Jones, Cleveland LB Josh Uche, New England DE Calais Campbell, Baltimore S Rayshawn Jenkins, Jacksonville P Tommy Townsend, Kansas City DT Cameron Heyward, Pittsburgh K Riley Patterson, Jacksonville DB Kyle Dugger, New England P Corey Bojorquez, Cleveland LB Josh Allen, Jacksonville RB Nyheim Hines, Buffalo

#### Special Teams

P Tommy Townsend, Kansas City P Ryan Stonehouse, Tennessee K Tyler Bass, Buffalo K Cameron Dicker, L.A. Chargers

#### Special Teams

CB Zech McPhearson, Philadelphia K Graham Gano, N.Y. Giants P Pat O'Donnell, Green Bay K Greg Joseph, Minnesota K Cameron Dicker, Philadelphia P Ryan Wright, Minnesota K Cairo Santos, Chicago TE Will Dissly, Seattle P Jake Camarda, Tampa Bay K Joey Slye, Washington RB Cordarrelle Patterson, Atlanta RB Kene Nwangwu, Minnesota K Michael Badgley, Detroit K Eddy Pineiro, Carolina WR Kalif Raymond, Detroit K Greg Joseph, Minnesota CB Keisean Nixon, Green Bay K Jake Elliott, Philadelphia

## Special Teams

P Mitch Wishnowsky, San Francisco P Tress Way, Washington K Joey Slye, Washington K Younghoe Koo, Atlanta

#### 2022 NFL ROOKIES OF THE MONTH

	Offerise (College)
September	WR Chris Olave, New Orleans (Ohio State)
October	RB Kenneth Walker, Seattle (Michigan State

OCIODEI	ND Refinetti Walker, Seattle (Michigan State)
November	WR Christian Watson, Green Bay (North Dakota Stat
Dec./Jan.	QB Brock Purdy, San Francisco (Iowa State)

#### Defense (College)

LB Devin Lloyd, Jacksonville (Utah) CB Tariq Woolen, Seattle (Texas-San Antonio) DL Aidan Hutchinson, Detroit (Michigan) DL Aidan Hutchinson, Detroit (Michigan)





# 2022 PRO FOOTBALL AWARDS/ALL-PRO TEAMS

#### 2022 PRO FOOTBALL AWARDS

#### ASSOCIATED PRESS

Most Valuable Player Patrick Mahomes Offensive Player of the Year Justin Jefferson Defensive Player of the Year Nick Bosa Garrett Wilson Offensive Rookie of the Year Defensive Rookie of the Year Sauce Gardner Comeback Player of the Year Geno Smith Coach of the Year Brian Daboll Assistant Coach of the Year DeMeco Ryans

#### THE SPORTING NEWS

Offensive Player of the Year
Defensive Player of the Year
Nick Bosa
Rookie of the Year
Comeback Player of the Year
Coach of the Year
Coordinator of the Year
Executive of the Year
Defeco Ryans
Executive of the Year

#### PRO FOOTBALL WRITERS OF AMERICA (PFWA)

Patrick Mahomes Most Valuable Player Offensive Player of the Year Justin Jefferson Defensive Player of the Year Nick Bosa Rookie of the Year Sauce Gardner Offensive Rookie of the Year Garrett Wilson Defensive Rookie of the Year Sauce Gardner Comeback Player of the Year Geno Smith Most Improved Player of the Year Geno Smith Coach of the Year Brian Daboll Assistant Coach of the Year DeMeco Rvans Executive of the Year Howie Roseman

### SUPER BOWL LVII MOST VALUABLE PLAYER

Pete Rozelle Trophy Patrick Mahomes

### WALTER PAYTON NFL MAN OF THE YEAR

Man of the Year Dak Prescott

# ART ROONEY SPORTSMANSHIP AWARD

Art Rooney Sportsmanship Award Calais Campbell

# DEACON JONES AWARD

2022 Leader in Quarterback Sacks Nick Bosa

# FEDEX AIR & GROUND NFL PLAYERS OF THE YEAR FedEx Air NFL Player of the Year Joe Burrow

FedEx Air NFL Player of the Year Josh Jacobs

#### SALUTE TO SERVICE AWARD PRESENTED BY USAA Salute to Service Ron Rivera

# NEXT GEN STATS MOMENT OF THE YEAR

Moment of the Year Justin Jefferson (Catch at Buffalo)

#### BUD LIGHT CELLY OF THE YEAR

Celebration of the Year Cincinnati Bengals

# HEAD & SHOULDERS NEVER NOT WORKING PROTECTION PLAY OF THE YEAR

Protection Play of the Year George Kittle

## ANGRY RUN OF THE YEAR

Run of the Year Dameon Pierce

# DON SHULA NFL HIGH SCHOOL COACH OF THE YEAR

AFC Matt Gallagher NFC Clive Harding

#### 2022 ALL-PRO TEAMS

#### 2022 PFWA ALL-NFL TEAM

Selected by Professional Football Writers of America

#### Offense:

Patrick Mahomes, Kansas City Quarterback Nick Chubb, Cleveland Running Back Josh Jacobs, Las Vegas Running Back Tyreek Hill, Miami Wide Receiver Justin Jefferson, Minnesota Wide Receiver Travis Kelce, Kansas City Tight End Jason Kelce, Philadelphia Center Joel Bitonio, Cleveland Guard Zack Martin, Dallas Guard Lane Johnson, Philadelphia Trent Williams, San Francisco Tackle Tackle

#### Defense:

Nick Bosa, San Francisco
Myles Garrett, Cleveland
Chris Jones, Kansas City
Ouinnen Williams, N.Y. Jets
Micah Parsons, Dallas
Haason Reddick, Philadelphia
Fred Warner, San Francisco
Sauce Gardner, N.Y. Jets
Pat Surtain II, Denver
Minkah Fitzpatrick, Pittsburgh
Talanoa Hufanga, San Francisco

#### Special Teams:

Daniel Carlson, Las Vegas Tommy Townsend, Kansas City Keisean Nixon, Green Bay Marcus Jones, New England Jeremy Reaves, Washington Defensive End Defensive End Defensive Tackle Defensive Tackle Outside Linebacker Outside Linebacker Middle Linebacker Cornerback

Placekicker Punter Kick Returner Punt Returner Special Teams Player

Safety

Safety





# 2022 ALL-PRO TEAMS/PAID ATTENDANCE

### 2022 ASSOCIATED PRESS ALL-PRO TEAM

Selected by the Associated Press

Offense:

Patrick Mahomes, Kansas City Quarterback Josh Jacobs, Las Vegas Running Back Davante Adams, Las Vegas Wide Receiver Tyreek Hill, Miami Wide Receiver Justin Jefferson, Minnesota Wide Receiver Travis Kelce, Kansas City Tight End Jason Kelce, Philadelphia Center Joel Bitonio, Cleveland Left Guard Zack Martin, Dallas Right Guard Lane Johnson, Philadelphia Right Tackle Trent Williams, San Francisco Left Tackle

Defense:

Nick Bosa, San Francisco Edge Rusher Micah Parsons, Dallas Edge Rusher Chris Jones, Kansas City Interior Lineman Quinnen Williams, N.Y. Jets Interior Lineman Matt Milano, Buffalo Linebacker Roguan Smith, Baltimore Linebacker Fred Warner, San Francisco Linebacker Sauce Gardner, N.Y. Jets Cornerback Pat Surtain II. Denver Cornerback Minkah Fitzpatrick, Pittsburgh Safety Talanoa Hufanga, San Francisco Safety Special Teams: Daniel Carlson, Las Vegas Placekicker Tommy Townsend, Kansas City Punter

Kick Returner

Punt Returner

Special Teamer

Defensive Lineman

Defensive Lineman

Defensive Lineman

Defensive Lineman

Linebacker

Linebacker

Linebacker

Cornerback

Cornerback

Safety

Safety

Long Snapper

2022 PFWA ALL-ROOKIE TEAM

Keisean Nixon, Green Bay

Marcus Jones, New England

Jeremy Reaves, Washington

Andrew DePaola, Minnesota

Selected by Professional Football Writers of America Offense:

Brock Purdy, San Francisco Ouarterback Tyler Allgeier, Atlanta Running Back Kenneth Walker, Seattle Running Back Chris Olave, New Orleans Wide Receiver Garrett Wilson, N.Y. Jets Wide Receiver Chigoziem Okonkwo, Tennessee Tight End Tyler Lindenbaum, Baltimore Center Zion Johnson, L.A. Chargers Guard Dylan Parham, Las Vegas Guard Braxton Jones, Chicago Tackle Tyler Smith, Dallas Tackle

Defense:
Jordan Davis, Philadelphia
Aidan Hutchinson, Detroit
George Karlaftis, Kansas City
Kayvon Thibodeaux, N.Y. Giants
Devin Lloyd, Jacksonville
Malcolm Rodriguez, Detroit
Quay Walker, Green Bay
Sauce Gardner, N.Y. Jets
Tariq Woolen, Seattle
Kyle Hamilton, Baltimore

Jalen Pitre, Houston Special Teams:

Cameron Dicker, L.A. Chargers
Ryan Stonehouse, Tennessee
Dallas Flowers, Indianapolis
Marcus Jones, New England
Brenden Schooler, New England
Special Teams Player

2022 SPORTING NEWS ALL-PRO TEAM

Selected by NFL head coaches

Offense:

Patrick Mahomes, Kansas City Quarterback Saguon Barkley, N.Y. Giants Running Back Derrick Henry, Tennessee Running Back Davante Adams, Las Vegas Wide Receiver Justin Jefferson, Minnesota Wide Receiver Travis Kelce, Kansas City Tight End Lane Johnson, Philadelphia Offensive Tackle Trent Williams, San Francisco Offensive Tackle Joel Bitonio, Cleveland Guard Chris Lindstrom, Atlanta Guard Jason Kelce, Philadelphia Center Defense: Nick Bosa, San Francisco Defensive End Myles Garrett, Cleveland Defensive End Aaron Donald, L.A. Rams Defensive Tackle Jeffery Simmons, Tennessee Defensive Tackle

Aaron Donald, L.A. Rams Jeffery Simmons, Tennessee Matthew Judon, New England Micah Parsons, Dallas Fred Warner, San Francisco Sauce Gardner, N.Y. Jets Pat Surtain II, Denver Minkah Fitzpatrick, Pittsburgh Derwin James, L.A. Chargers Special Teams:

Jason Myers, Seattle Ryan Stonehouse, Tennessee Kene Nwangwu, Minnesota Marcus Jones, New England Defensive End Defensive Tack Defensive Tack Defensive Tack Linebacker Linebacker Cornerback Cornerback Safety

Placekicker Punter Kick Returner Punt Returner

#### 2022 NFL PAID ATTENDANCE BREAKDOWN

Games	Attendance	Average	
NFL Prese	ason Total		
48	2,908,872	60,602	
NFL Regul	ar-Season Total		
271	18,096,245	66,776	
NFL Posts	eason Total		
12	830,023	69,169	
NFL All Ga	mes		
331	21,835,140	65,967	

#### 1-MILLION CLUB

During the 2022 regular season, 31 of 32 teams drew more than 1 million in paid attendance combined, for both home and road games. Last season, Dallas led the NFL in regular-season home (779,247) and combined (1,329,212) paid attendance, while Denver led in regular-season road paid attendance (618,192).

For complete year-by-year attendance records, see pages 333-334.





TEN BEST RUSHING PERFORM	ANCI	ES, 20	22
	Att.	Yards	TD
<ol> <li>Josh Jacobs</li> </ol>	33	229	2
Las Vegas at Seattle, Nov. 27 (OT)  2. Derrick Henry	32	219	2
Tennessee at Houston, Oct. 30 3. Justin Fields Chicago vs. Miami, Nov. 6	15	178	1
Chicago vs. Miami, Nov. 6 4. Austin Ekeler L.A. Chargers at Cleveland, Oct. 9	16	173	1
Rhamondre Stevenson     New England at Las Vegas, Dec. 18	19	172	1
Kenneth Walker III     Seattle at L.A. Chargers, Oct. 23	23	167	2
7. D'Onta Foreman Carolina vs. Detroit, Dec. 24	21	165	1
8. Saquon Barkley N.Y. Giants at Tennessee, Sept. 11	18	164	1
9. Jonathan Taylor Indianapolis at Houston, Sept. 11 (OT)	31	161	1
Rhamondre Stevenson New England vs. Detroit, Oct. 9	25	161	0
3			

There were 113 100-yard rushing performances in 2022.

M	· · <b>j</b> , · ···	00-Yd. Games	
	Derrick Henry, Tennessee		
	Josh Jacobs, Las Vegas		
	Travis Etienne, Jacksonville	5	
	D'Onta Foreman, Carolina	5	
	Aaron Jones, Green Bay	5	
	Christian McCaffrey, Carolina-San Francisco	5	
	Kenneth Walker III, Seattle	5	
	Saquon Barkley, N.Y. Giants		
	Cam Akers, L.A. Rams		
	Justin Fields, Chicago	3	
	Tony Pollard, Dallas	3	
	Miles Sanders, Philadelphia		
	Tyler Allgeier, Atlanta		
	Dalvin Cook, Minnesota		
	J.K. Dobbins, Baltimore		
	Austin Ekeler, L.A. Chargers		
	Lamar Jackson, Baltimore		
	Raheem Mostert, Miami		
	Latavius Murray, New Orleans-Denver		
	Cordarrelle Patterson, Atlanta		
	Dameon Pierce, Houston		
	Rhamondre Stevenson, New England		
	Jonathan Taylor, Indianapolis		
	Jamaal Williams, Detroit		
	Jeff Wilson, San Francisco-Miami		
	22 players tied with		

TEN BEST PASSING PERFORM	ANC	ES	202	22
	Att.C	omp	.Yds.	TD
Joe Burrow	42	34	481	3
Cincinnati vs. Atlanta, Oct. 23				
2. Tua Tagovailoa	50	36	469	6
Miami at Baltimore, Sept. 18				
3. Kirk Cousins	54	34	460	4
Minnesota vs. Indianapolis, Dec. 17 (OT)				
Patrick Mahomes	68	43	446	1
Kansas City vs. Tennessee, Nov. 6 (OT)				
5. Tom Brady	45	34	432	3
Tampa Bay vs. Carolina, Jan. 1				
6. Kirk Cousins	41	31	425	2
Minnesota at Detroit, Dec. 11	• • •	٠.	.20	-
7. Josh Allen	31	20	424	4
Buffalo vs. Pittsburgh, Oct. 9	٠.			
8. Patrick Mahomes	34	25	423	3
Kansas City at San Francisco, Oct. 23	01	20	120	J
9. Josh Allen	63	12	400	2
Buffalo at Miami, Sept. 25	03	42	400	_
10. Matt Ryan	58	12	389	3
	00	42	309	3
Indianapolis vs. Jacksonville, Oct. 16				

There were 93 300-yard passing performances in 2022.

<b>DST 300-YARD PASSING PERFO</b> Player, Team	ORMANCES, 20 300-Yd. Game
Patrick Mahomes, Kansas City	
Josh Allen, Buffalo	
Tom Brady, Tampa Bay	
Joe Burrow, Cincinnati	
Jared Goff, Detroit	
Justin Herbert, L.A. Chargers	
Jalen Hurts, Philadelphia	
Trevor Lawrence, Jacksonville	
Geno Smith, Seattle	
Tua Tagovailoa, Miami	
Kirk Cousins, Minnesota	
Matt Dyan Indianapolis	
Matt Ryan, Indianapolis	
Carson Wentz, Washington	
Derek Carr, Las Vegas	
Joe Flacco, N.Y. Jets	
Mac Jones, New England	
Daniel Jones, N.Y. Giants	
Davis Mills, Houston	
Kyler Murray, Arizona	
Mike White, N.Y. Jets	
Zach Wilson, N.Y. Jets	
16 players tied with	





TEN BEST RECEIVING PERFORM			
Justin Jefferson	No. 11	Yards 223	TD 0
Minnesota at Detroit, Dec. 11 2. Mike Evans	10	207	3
Tampa Bay vs. Carolina, Jan. 1 3. Justin Jefferson	10	193	1
Minnesota at Buffalo, Nov. 13 (OT) 4. Tyreek Hill	11	190	2
Miami at Baltimore, Sept. 18 5. Tyreek Hill	12	188	0
Miami at Detroit, Oct. 30  6. Justin Jefferson	9	184	2
Minnesota vs. Green Bay, Sept. 11 7. A.J. Brown	9	181	0
Philadelphia at Chicago, Dec. 18 8. T.J. Hockenson	8	179	2
Detroit vs. Seattle, Oct. 2 9. Tyreek Hill	12	177	0
Miami vs. Minnesota, Oct. 16 Davante Adams	8	177	2
Las Vegas vs. L.A. Chargers, Dec. 4			

There were 176 100-yard receiving performances in 2022.

	/ING PERFORMANCES, 20 100-Yd. Games	
Davante Adams, Las Vegas	8	3
Stefon Diggs, Buffalo		7
Tyreek Hill, Miami		7
Travis Kelce, Kansas City .		ć
Jaylen Waddle, Miami		6
A.J. Brown, Philadelphia		5
Amari Cooper, Cleveland .		5
	a	
Ja'Marr Chase, Cincinnati		4
	 پر	
	t	
	rs	
Miko Evans, Tampa Pav		2
viikė Evalis, lailipa day		) 1
Tyler Lockett, Seattle		5
D.J. Moore, Carolina		3
	ay	
Keenan Allen, L.A. Charger	S	2
Tyler Boyd, Cincinnati		2
Evan Engram, Jacksonville		2
Chris Godwin, Tampa Bay .		2
T.J. Hockenson, Detroit-Mir	nesota	2
DeAndre Hopkins, Arizona		2
Zay Jones, Jacksonville		2
DK Metcalf, Seattle		2
K.J. Osborn, Minnesota		2
	5	
	lis	
	as City	

P QUARTERBACK SACK PERFORMANCES, 2	2022
•	No.
Alex Highsmith     Pittsburgh at Cincinnati, Sept. 11 (OT)	3.0
Khalil Mack L.A. Chargers vs. Las Vegas, Sept. 11	3.0
Aidan Hutchinson Detroit vs. Washington, Sept. 18	3.0
Deatrich Wise New England vs. Baltimore, Sept. 25	3.0
Demarcus Lawrence Dallas at N.Y. Giants, Sept. 26	3.0
Za'Darius Smith	3.0
Minnesota vs. Arizona, Oct. 30 Javon Hargrave	3.0
Philadelphia at Houston, Nov. 3 Matthew Judon	3.0
New England vs. Indianapolis, Nov. 6 Josh Uche	3.0
New England vs. Indianapolis, Nov. 6 Nick Bosa	3.0
San Francisco vs. Miami, Dec. 4 Chandler Jones	3.0
Las Vegas vs. L.A. Chargers, Dec. 4 Brandon Graham	3.0
Philadelphia at N.Y. Giants, Dec. 11  Josh Uche	3.0
New England at Arizona, Dec. 12  J.J. Watt	3.0
Arizona at Denver, Dec. 18	
James Houston Detroit vs. Chicago, Jan. 1	3.0
Cameron Jordan New Orleans at Philadelphia, Jan. 1	3.0

There were 16 three-plus-sack performances in 2022.

MOST THREE-SACK PERFORM	ANCES, 2022
	Three-Sack Games
Josh Uche, New England	
Nick Bosa, San Francisco	
Brandon Graham, Philadelphia	
Javon Hargrave, Philadelphia	
Alex Highsmith, Pittsburgh	
James Houston, Detroit	
Aidan Hutchinson, Detroit	
Chandler Jones, Las Vegas	
Cameron Jordan, New Orleans	
Matthew Judon, New England	
Demarcus Lawrence, Dallas	
Khalil Mack, L.A. Chargers	
Za'Darius Smith, Minnesota	
J.J. Watt, Arizona	
Deatrich Wise, New England	

For week-by-week listings of top performances from 1970 to the present, please visit www.NFL.com/stats/topperformers.



#### 2022 TEAM STATISTICS, AFC AMERICAN FOOTBALL CONFERENCE OFFENSE KC Bal Buf Cin Cle Den Hou Ind Jac LV LAC Mia NE NYJ Pit Ten First Downs Rushina Passing Penalty Rushes Net Yds. Gained Avg. Gain 5.2 5.2 3.8 4.7 4.4 3.7 4.3 4.7 4.7 4.8 3.8 4.3 4.3 4.2 4.1 4.4 Avg. Yds. per Game 160.0 139.5 95.5 146.5 113.8 86.8 109.8 124.5 115.9 121.1 89.6 99.2 106.6 99.2 121.9 125.4 Passes Attempted Completed % Completed 61.5 62.9 68.5 62.0 60.4 60.8 65.9 66.1 66.8 61.3 68.2 66.3 56.9 63.7 62.5 Total Yds. Gained Times Sacked Yds Lost Net Yds Gained Avg. Yds. per Game 178.8 258.1 265.0 202.6 211.3 196.7 232 9 297.8 231 4 269.6 265.4 200.6 171 4 Net Yds. per Pass Play 5.78 6.80 6.48 5.90 5.67 5.42 5.17 6.34 7.48 6.33 6.11 7.29 6.09 5.57 5.60 5.77 9.68 Yds. Gained per Comp. 10.67 11.89 | 10.81 11.07 10.35 10.53 12.07 11.65 9.88 12.95 10.66 11.32 10.06 11.32 11.61 Combined Net Yds. Gained % Total Yds. Rushing 47.2 35.1 26.5 42 0 35.0 30.6 35.2 34.8 28.0 34 4 25.0 27.2 33 9 31.2 37.8 42 2 % Total Yds. Passing 52.8 64.9 73.5 58.0 65.0 69.4 64.8 65.2 72.0 65.6 75.0 72.8 66.1 68.8 62.2 57.8 397.6 349.1 325.1 283.5 357.4 352.5 359.3 314.6 318.2 296.8 Avg. Yds. per Game 338.8 360.5 311.6 413.6 364.5 322.6 **Ball Control Plays** 5 1 Avg. Yds. per Play 5.5 6.1 5.5 5.3 5 1 4 7 5.7 5.7 5.3 6.1 5.3 5.0 Avg. Time of Poss. 31:55 31:31 29:29 29:42 29:56 30:29 31:10 29:35 28:25 29:49 30:16 29:20 28:54 28:44 31:13 29:16 Third Down Efficiency 41.7 50.3 46.1 38.1 29.1 30.3 32.9 41.9 48.7 39.9 43.6 36.2 34.9 34.6 44.9 36.5 Had Intercepted Yds. Opp Returned Ret. by Opp. for TD **Punts** Yds. Punted Avg. Yds. per Punt 45.9 46.7 45.4 48.5 46.6 48.1 44.1 49.3 50.4 48.9 43.6 46.4 41.7 46.9 44.5 53.1 Punt Returns Yds. Returned 10.3 9.6 8.3 9.8 7.9 5.9 Avg. Yds. per Return 10.7 9.5 8.5 6.7 5.8 11.7 5.8 10.7 11.4 8.4 Returned for TD Kickoff Returns Yds Returned Avg. Yds. per Return 24.4 25.2 20.6 23.0 17.5 23.3 27.8 24.9 19.2 20.9 19.0 18.9 23.8 21.5 21.3 21.4 n n n n Returned for TD n n n n n **Fumbles** Lost Q Out of Bounds Own Rec. for TD R Opp. Rec. by Opp. Rec. for TD Penalties Yds. Penalized Total Points Scored





Total TDs

TDs Rushing

TDs Passing

TDs on Ret. and Rec.

Extra Point Kicks Att.

2Pt Conversions Att

Field Goals Made

% Successful

Field Goals Attempted

Extra Point Kicks

2Pt Conversions

Safeties

86.0

87.1 82.8 75.0 77.8



82.1 85.7 75.0 91.9 93.9 81.3 86.5 81.1

93.5

								202	2 T	EΑN	/I SI	ΓΑΤ	IST	ICS	. Д	FC
AMERICAN FOOTBA	LL C	ONFEI	RENC	E DEF	ENSE							.,		.00	, , ,	
	Bal	Buf	Cin	Cle	Den	Hou	Ind	Jac	KC	LV	LAC	Mia	NE	NYJ	, Pit	. Te
First Downs	323	313	295	329	324	372	344	350	337	360	318	336	314	310	314	33
Rushing	91	103	102	129	109	150	127	114	102	126	119	98	90	117	95	(
Passing	206	181	173	166	180	196	184	211	207	206	175	200	194	166	196	2
Penalty	26	29	20	34	35	26	33	25	28	28	24	38	30	27	23	
Rushes	406	387	407	488	438	573	511	470	419	460	457	422	441	492	442	3
Net Yds. Gained	1566	1673	1706	2295	1866	2894	2109	1951	1823	2087	2478	1751	1793	2068	1838	13
Avg. Gain	3.9	4.3	4.2	4.7	4.3	5.1	4.1	4.2	4.4	4.5	5.4	4.1	4.1	4.2	4.2	_;
Avg. Yds. per Game	92.1	104.6	106.6	135.0	109.8	170.2	124.1	114.8	107.2	122.8	145.8	103	105.5	121.6	108.1	7
Passes Attempted	593	570	559	519	605	522	537	601	619	590	505	624	596	556	542	6
Completed	394	362	329 58.9	315	392 64.8	336 64.4	365	385	408	399	310	416	364 61.1	347	332	4
% Completed	66.4 4252	63.5	3828	60.7 3547	3819	3775	68.0 3836	64.1 4258	65.9 4144	67.6 4321	61.4 3693	66.7 4282	4029	62.4 3526	61.3 4066	49
Total Yds. Gained Times Sacked	4252	40	3028	34	36	3775	3830	4258	55	4321	3093	4282	4029 54	3526 45	4000	49
Yds. Lost	305	288	163	211	245	217	267	203	388	192	287	290	348	306	287	2
Net Yds. Gained	3947	3433	3665	3336	3574	3558	3569	4055	3756	4129	3406	3992	3681	3220	3779	46
Avg. Yds. per Game	232.2		229.1	196.2	210.2	209.3	209.9	238.5	220.9	242.9	200.4	234.8	216.5	189.4	222.3	27
Net Yds. per Pass Play		5.63	6.22	6.03	5.58	6.34	6.14	6.38	5.57	6.69	6.25	6.01	5.66	5.36	6.49	6
Yds. Gained per Comp		10.28	11.64	11.26	9.74	11.24	10.51	11.06	10.16	10.83	11.91	10.29	11.07	10.16	12.25	11
Combined Net		10.20	11101	11120	7		10.01	11100	10110	10.00		TOIL	11107	10110	TEILO	ļ.,
/ds. Gained	5513	5106	5371	5631	5440	6452	5678	6006	5579	6216	5884	5743	5474	5288	5617	59
% Total Yds. Rushing	28.4	32.8	31.8	40.8	34.3	44.9	37.1	32.5	32.7	33.6	42.1	30.5	32.8	39.1	32.7	2
% Total Yds. Passing	71.6	67.2	68.2	59.2	65.7	55.1	62.9	67.5	67.3	66.4	57.9	69.5	67.2	60.9	67.3	7
Avg. Yds. per Game	324.3	319.1	335.7	331.2	320.0	379.5	334.0	353.3	328.2	365.6	346.1	337.8	322	311.1	330.4	35
Ball Control Plays	1047	997	996	1041	1079	1134	1092	1106	1093	1077	1002	1086	1091	1093	1024	11
Avg. Yds. per Play	5.3	5.1	5.4	5.4	5.0	5.7	5.2	5.4	5.1	5.8	5.9	5.3	5.0	4.8	5.5	
Avg. Time of Poss.	28:50	30:25	28:05	28:29	30:31	31:35	30:11	30:18	30:04	29:44	29:31	30:40	31:06	31:16	28:47	30
hird Down Efficiency	34.9	37.5	39.6	39.5	34.1	38.9	37.9	43.2	38.3	41.7	39.2	41.6	40.2	38.1	39.4	3
ntercepted By	14	17	13	11	15	16	10	14	11	6	14	8	19	12	20	
Yds. Returned By	105	165	133	57	89	253	141	232	225	141	166	115	383	69	152	1
Returned for TD	0	1	0	1	0	1	2	2	2	1	1	0	5	0	1	L
Punts	68	63	63	64	85	73	75	60	68	56	66	67	71	77	68	
Yds. Punted	3180	2921	2991	2945	4374	3458	3478	2788	3240	2666	3223	2925	3187	3428	3148	37
Avg. Yds. per Punt	46.8	46.4	47.5	46.0	51.5	47.4	46.4	46.5	47.6	47.6	48.8	43.7	44.9	44.5	46.3	4
Punt Returns	22	16	25	26	44	45	26	29	22	25	19	30	34	32	24	-
Yds. Returned	149	145	266	319	362	401	192	203	176	274	58	312	267	363	137	1
Avg. Yds. per Return	6.8	9.1	10.6	12.3	8.2	8.9	7.4	7.0	8.0	11.0	3.1	10.4	7.9	11.3	5.7	1
Returned for TD	0.0	0	0	0	0	1	0	0	0	0	0	0	0	2	0	Ι.
Cickoff Returns	26	48	37	29	21	37	34	41	33	29	15	26	52	12	47	T
Yds. Returned	552	970	792	648	445	703	783	882	770	582	317	724	1333	251	1152	1
Avg. Yds. per Return	21.2	20.2	21.4	22.3	21.2	19.0	23.0	21.5	23.3	20.1	21.1	27.8	25.6	20.9	24.5	2
Returned for TD	0	0	0	0	0	0	0	0	0	0	0	1	3	0	0	
umbles	19	24	21	26	23	30	20	23	16	14	22	20	24	19	14	
Lost	11	11	11	9	8	11	11	13	9	7	10	6	11	4	3	
Out of Bounds	0	0	3	1	1	0	3	4	1	2	0	2	4	0	1	
Own Rec. for TD	0	0	1	0	0	0	0	0	0	0	1	0	0	0	0	
Opp. Rec. by	8	13	6	9	9	9	14	13	11	4	9	6	9	9	5	
Opp. Rec. for TD	1		0	0	1	3	1	0	0	1	0	1	2	0	1	-
Penalties	79	89	100	88	106	95	89	90	98	93	80	84	89	90	96	[
Yds. Penalized	650	754	832	714	922	773	725	683	734	758	762	799	699	707	717	8
Total Points Scored	315	286	322	381	359	420	427	350	369	418	384	399	347	316	346	:
Total TDs	32	32	32	42	35	48	50	39	43	48	43	45	40	31	37	
TDs Rushing	11	10	12	22	12	25	20	14	10	20	17	15	7	14	7	
TDs Passing	20	21	17	20	20	15 8	25	25	33	25	24	27	28	15 2	29	
TDs on Ret. and Rec. Extra Point Kicks	1 28	1 27	26	35	30	44	5 41	0 30	0 40	3 40	2 40	3 38	5 33	29	32	
Extra Point Kicks  Extra Point Kicks Att.	28 29	28	26	35	30	44	41	30	40	40	40	38 40	36	31	34	
	29 1	28	1 1	39	1	45	43	32 4	40	3	1	40	36 1	0	34	
	- 1						7	7	3	6	2	5 5	3	0	2	
2Pt Conversions	2	А	) ?	)											. /	1
2Pt Conversions 2Pt Conversions Att.	3	4	3	3	3	2										
2Pt Conversions 2Pt Conversions Att. Safeties	0	1	0	1	0	0	0	0	0	0	0	2	0	1	0	
2Pt Conversions 2Pt Conversions Att.			l .													



2022 TEAN	/I ST	ГАТ	IST	ICS	, NI	-C										
NATIONAL FOOTBA																
	Ari	Atl	Car	Chi	Dal	Det	GB	LAR	Min	NO	NYG	Phi	SF	Sea	ТВ	Wa
First Downs	326	330	281	278	347	376	334	293	382	305	352	385	347	346	346	3
Rushing	115	152	119	148	129	114	116	89	93	103	150	161	132	106	79	1
Passing	189	148	138	109	194	228	186	181	244	181	170	195	188	206	240	1
Penalty	22	30	24	21	24	34	32	23	45	21	32	29	27	34	27	_
Rushes Net Yds. Gained	434 1873	559 2718	483 2210	558 3014	531 2298	480 2179	456 2113	411 1661	404 1661	465 1982	520 2519	544 2509	504 2360	425 2042	386 1308	21
Avg. Gain	4.3	4.9	4.6	5.4	4.3	4.5	4.6	4.0	4.1	4.3	4.8	4.6	4.7	4.8	3.4	21
Avg. Yds. per Game	110.2	159.9	130.0	177.3	135.2	128.2	124.3	97.7	97.7	116.6	148.2	147.6	138.8	120.1	76.9	120
Passes Attempted	664	415	457	377	556	588	563	531	672	512	520	536	512	573	751	5
Completed	433	257	267	223	355	383	364	347	448	338	346	350	338	399	499	3
% Completed	65.2	61.9	58.4	59.2	63.8	65.1	64.7	65.3	66.7	66.0	66.5	65.3	66.0	69.6	66.4	6
Total Yds. Gained	3966	2927	3246	2598	3911	4444	3890	3506	4818	3969	3431	4364	4049	4282	4746	37
Times Sacked	46	37	36	58	27	24	32	59	47	38	49	44	31	46	22	
Yds. Lost	340	228	250	379	175	163	258	398	334	277	274	259	193	348	160	3
Net Yds. Gained	3626	2699	2996	2219	3736	4281	3632	3108	4484	3692	3157	4105	3856	3934	4586	34
Avg. Yds. per Game	213.3	158.8	176.2	130.5	219.8	251.8	213.6	182.8	263.8	217.2	185.7	241.5	226.8	231.4	269.8	20
Net Yds. per Pass Play	5.11	5.97	6.08	5.10	6.41	7.00	6.10	5.27	6.24	6.71	5.55	7.08	7.10	6.36	5.93	5
Yds. Gained per Comp	9.16	11.39	12.16	11.65	11.02	11.60	10.69	10.10	10.75	11.74	9.92	12.47	11.98	10.73	9.51	11
Combined Net																
Yds. Gained	5499	5417	5206	5233	6034	6460	5745	4769	6145	5674	5676	6614	6216	5976	5894	56
% Total Yds. Rushing	34.1	50.2	42.5	57.6	38.1	33.7	36.8	34.8	27.0	34.9	44.4	37.9	38.0	34.2	22.2	3
% Total Yds. Passing	65.9	49.8	57.5	42.4	61.9	66.3	63.2	65.2	73.0	65.1	55.6	62.1	62.0	65.8	77.8	6
Avg. Yds. per Game	323.5	318.6	306.2	307.8	354.9	380.0	337.9	280.5	361.5	333.8	333.9	389.1	365.6	351.5	346.7	33
Ball Control Plays	1144	1011	976	993	1114	1092	1051	1001	1123	1015	1089	1124	1047	1044	1159	1
Avg. Yds. per Play	4.8 29:52	5.4	5.3 28:20	5.3 29:31	5.4 29:21	5.9 29:55	5.5 31:23	4.8 29:39	5.5 29:28	5.6 29:31	5.2	5.9 30:33	5.9 31:48	5.7	5.1	22
Avg. Time of Poss.  Third Down Efficiency	35.2	29:48 41.8	31.7	40.9	45.5	40.8	39.5	39.3	41.2	40.2	30:13	45.9	45.0	28:43	29:12 37.4	33
Had Intercepted	17	41.0	13	40.9	45.5	40.6	12	39.3	15	14	30.0	43.9	45.0	12	10	3
Yds. Opp Returned	185	171	166	93	354	99	94	243	290	246	73	110	75	184	80	-
Ret. by Opp. for TD	1	0	2	1	3	2	1	2 73	2 / 2	3	0	2	0	1	0	
Punts	68	62	81	67	68	52	54	73	74	77	75	56	61	66	79	
Yds. Punted	3157	2845	3925	3038	3291	2525	2313	3434	3457	3571	3463	2448	2676	3199	3859	38
Avg. Yds. per Punt	46.4	45.9	48.5	45.3	48.4	48.6	42.8	47.0	46.7	46.4	46.2	43.7	43.9	48.5	48.8	4
Punt Returns	35	18	34	23	29	20	35	25	26	27	29	35	33	16	38	١.
Yds. Returned	289	292	216	198	303	264	316	183	167	243	179	323	356	109	391	
Avg. Yds. per Return	8.3	16.2	6.4	8.6	10.4	13.2	9.0	7.3	6.4	9.0	6.2	9.2 0	10.8	6.8	10.3	
Returned for TD  Kickoff Returns	31	28	31	38	22	34	0 47	33	36	0 27	0 26	30	0 26	30	28	
Yds. Returned	686	634	747	996	526	889	1205	663	920	595	555	663	599	728	595	(
Avg. Yds. per Return	22.1	22.6	24.1	26.2	23.9	26.1	25.6	20.1	25.6	22.0	21.3	22.1	23.0	24.3	21.3	2
Returned for TD	0	1	0	0	0	0	1	0	25.0	0	0	0	23.0	0	0	_
Fumbles	25	21	29	33	14	16	25	16	18	23	19	23	16	19	17	
Lost	8	12	8	10	5	9	10	8	8	11	10	10	8	11	12	
Out of Bounds	3	0	2	3	1	Ó	3	0	0	1	3	1	1	1	1	
Own Rec. for TD	0	1	1	0	0	0	0	0	0	0	0	0	0	0	0	
Opp. Rec. by	9	7	7	9	17	10	7	6	10	7	13	10	10	11	10	
Opp. Rec. for TD	2	0	1	0	3	0	0	0	1	0	1	0	1	0	0	
Penalties	118	68	104	80	104	90	89	76	88	99	106	90	94	106	99	
Yds. Penalized	916	594	862	754	842	773	747	655	684	841	827	682	730	854	793	8
Total Points Scored	340	365	347	326	467	453	370	307	424	330	365	477	450	407	313	
Total TDs	37	38	36	37	55	54	42	32	50	37	40		53	44	32	
TDs Rushing	15	17	16	18	24	23	12	15	18	12	21	32	20	12	5	
TDs Passing	17	17	16	19	28	29	27	16	30	24	17	25	30	30	26	
TDs on Ret. and Rec.	5	4	4	0	3	.2	3	1	2	1	2		3	2	1	
Extra Point Kicks	24	33	30	27	50	47	37	31	40	33	32		51	41	24	
Extra Point Kicks Att.	27	35	32	32	53	49	39	32	46	33	34		53	42	25	
2Pt Conversions	5	3	1	1	0	4	2	0	3	3	3		0	0	2	
2Pt Conversions Att.	9	3	4	5	2	5	3	0	4	4	6	4	0	2	7	
Safeties	0	1	0	0	_	1	1	0	0	0	0	0	0	0	0	
Field Goals Made	28	32	33	25	29	24	25	28	26	23	29		27	34	31	
Field Goals Attempted	32	37	35	27	32	30	29	30		31	32	25	32	37 91.9	38	0
% Successful	87.5	86.5	94.3	92.6	90.6	80.08	86.2	93.3	78.8	74.2	90.6	88.0	84.4	91.9	81.6	8





NATIONAL	ECOTRALI	CONFERENCE	DEEENISE

NATIONAL FOOTBA	LL CO	ONFER	RENCE	DEF	ENSE											
	Ari	Atl	Car	Chi	Dal	Det	GB	LAR	Min	NO	NYG	Phi	SF	Sea	ТВ	Was
First Downs	363	351	346	361	327	377	321	331	359	319	370	325	291	347	314	286
Rushing	124	136	125	151	119	135	129	106	113	122	134	115	77	130	103	102
Passing	218	200	194	184	174	209	163	203	224	159	200	186	188	188	186	155
Penalty	21	15	27	26	34	33	29	22	22	38	36	24	26	29	25	29
Rushes	446	500	488	542	497	477	479	455	463	492	469	446	389	525	458	441
Net Yds. Gained	2016	2214	2085	2674	2198	2491	2372	1956	2093	2218	2451	2068	1321	2554	2052	1926
Avg. Gain	4.5	4.4	4.3	4.9	4.4	5.2	5.0	4.3	4.5	4.5	5.2	4.6	3.4	4.9	4.5	4.4
Avg. Yds. per Game	118.6	130.2	122.6	157.3	129.3	146.5	139.5	115.1	123.1	130.5	144.2	121.6	77.7	150.2	120.7	113.3
Passes Attempted	593	561	580	481	550	560	478	556	617	536	568	556	593	547	570	514
Completed	414	372	383	323	345	353	314	375	408	322	349	350	389	343	364	308
% Completed	69.8	66.3	66.0	67.2	62.7	63.0	65.7	67.4	66.1	60.1	61.4	62.9	65.6	62.7	63.9	59.9
Total Yds. Gained Times Sacked	4181 36	4090	4098 35	3840 20	3767 54	4446 39	3553 34	4092 38	4756 38	3413 48	3909 41	3548 70	4096 44	3891 45	3792 45	3531 43
Yds. Lost	266	148	230	124	352	267	204	250	241	279	271	491	307	296	331	279
Net Yds. Gained	3915	3942	3868	3716	3415	4179	3349	3842	4515	3134	3638	3057	3789	3595	3461	3252
Avg. Yds. per Game	230.3	231.9	227.5	218.6	200.9	245.8	197.0	226.0	265.6	184.4	214.0	179.8	222.9	211.5	203.6	191.3
Net Yds. per Pass Play		6.77	6.29	7.42	5.65	6.98	6.54	6.47	6.89	5.37	5.97	4.88	5.95	6.07	5.63	5.84
Yds. Gained per Comp		10.99	10.70	11.89	10.92	12.59	11.32	10.91	11.66	10.60	11.20	10.14	10.53	11.34	10.42	11.46
Combined Net		10177	10170	11107	10172	12.07	11102	10171	11100	10.00	11120	10111	10.00	11101	10.12	
Yds. Gained	5931	6156	5953	6390	5613	6670	5721	5798	6608	5352	6089	5125	5110	6149	5513	5178
% Total Yds. Rushing	34.0	36.0	35.0	41.8	39.2	37.3	41.5	33.7	31.7	41.4	40.3	40.4	25.9	41.5	37.2	37.2
% Total Yds. Passing	66.0	64.0	65.0	58.2	60.8	62.7	58.5	66.3	68.3	58.6	59.7	59.6	74.1	58.5	62.8	62.8
Avg. Yds. per Game	348.9	362.1	350.2	375.9	330.2	392.4	336.5	341.1	388.7	314.8	358.2	301.5	300.6	361.7	324.3	304.6
Ball Control Plays	1075	1082	1103	1043	1101	1076	991	1049	1118	1076	1078	1072	1026	1117	1073	998
Avg. Yds. per Play	5.5	5.7	5.4	6.1	5.1	6.2	5.8	5.5	5.9	5.0	5.6	4.8	5.0	5.5	5.1	5.2
Avg. Time of Poss.	30:08	30:12	31:40	30:29	30:39	30:05	28:37	30:21	30:32	30:29	29:47	29:27	28:12	31:17	30:48	26:58
Third Down Efficiency	42.9	45.9	41.1	49.0	37.7	45.1	37.6	40.4	38.1	41.6	35.1	38.6	39.0	42.3	36.9	31.9
Intercepted By	11	10	10	14	16	12	17	16	15	7	6	17	20	14	10	9
Yds. Returned By	246	124	189	201	60	157	351	240	186	110	97	186	305	163	140	68
Returned for TD	3	1	2	0	0	1	2	1	0	1	1	2	2	1	1	2
Dumto	71	55	78	51	71	e e	60	59	/0	00	67	73	75	()	88	07
Punts Yds. Punted	71 3365	2446	3581	2485	71 3273	55 2540	2779	2810	60 2663	80 3563	3065	3569	75 3589	62 2926	4297	87 4137
Avg. Yds. per Punt	47.4	44.5	45.9	48.7	46.1	46.2	46.3	47.6	44.4	44.5	45.7	48.9	47.9	47.2	48.8	47.6
Punt Returns	37	25	27	31	32	30	20	36	38	26	28	25	17	35	32	34
Yds. Returned	337	250	231	281	258	313	190	372	293	232	277	203	153	207	374	219
Avg. Yds. per Return	9.1	10.0	8.6	9.1	8.1	10.4	9.5	10.3	7.7	8.9	9.9	8.1	9.0	5.9	11.7	6.4
Returned for TD	0	0	0.0	0	0.1	0	0	0	0	0.7	0	0.1	0	0	0	0.1
Kickoff Returns	20	21	33	32	21	34	61	15	34	23	30	30	51	38	34	15
Yds. Returned	424	471	738	823	509	746	1415	345	890	520	769	784	1097	794	878	350
Avg. Yds. per Return	21.2	22.4	22.4	25.7	24.2	21.9	23.2	23.0	26.2	22.6	25.6	26.1	21.5	20.9	25.8	23.3
Returned for TD	0	0	0	1	0	0	0	0	1	0	0	0	0	0	0	0
Fumbles	23	12	16	25	28	19	19	15	20	18	28	22	21	24	25	17
Lost	9	7	7	9	17	10	7	6	10	7	13	10	10	11	10	9
Out of Bounds	1	0	2	2	0	4	1	0	1	1	3	2	2	1	2	2
Own Rec. for TD	0	0	0	0	0	0	0	0	0	1	0	0	1	0	0	0
Opp. Rec. by	8	12	8	10	5	8	10	8	8	11	10	10	8	11	12	7
Opp. Rec. for TD	1	0	0	1	0	1	0	1	0	1	0	1	0	1	0	1
Penalties	94	100	105	84	98	103	100	82	111	92	111	95	96	98	97	85
Yds. Penalized	757	804	866	647	851	818	916	691	926	798	819	798	832	818	863	707
Total Points Scored	449	386	374	463	342	427	371	384	427	345	371	344	277	401	358	343
Total TDs	52	41	44 17	57	35 9	51 22	42	39 12	45 18	36	37	40	33 11	46 21	41 12	38 10
TDs Rushing	21 29	15		31 22	23		18			14	16	15	20			
TDs Passing TDs on Ret. and Rec.	29 2	26	25 2	4	23	26 3	22	23 4	23 4	17 5	21 0	22 3	20	23 2	29 0	26 2
Extra Point Kicks	48	33	36	50	28	3 40	36	36	39	5 27	34	34	27	39	36	35
Extra Point Kicks Att.	50	36	40	50 52	28 29	45	40	36 36	39	30	34 36	34 36	30	42	36	37
2Pt Conversions	1	30	40	52 4	1	45	1 1	2	39	30	30 1	30 1	0	42	30 2	0
2Pt Conversions Att.	2	5	4	5	5	6	2	3	6	6	1	3	3	3	4	1
Safeties	0	0	0	0	0	1	0	1	0	0	1	1	2	1	0	1
Field Goals Made	29	33	24	21	34	25	27	36	38	32	37	22	16	26	24	26
Field Goals Attempted	31	38	33	29	40	30	34	40		35	43	25	21	32	27	29
% Successful	93.5															





# 2022 TEAM STATISTICS

	AFC	AFC	AFC	AFC	NFC	NFC	NFC	NFC		
				Defense					NFL	NFI
E' I D		Average	l	Average		Average	1	Average		Averag
First Downs	5299	331.2	5278	329.9	5367	335.4	5388	336.8	10666	333.
Rushing	1756 3106	109.8 194.1	1765 3056	110.3 191.0	1930 2981	120.6 186.3	1921 3031	120.1 189.4	3686 6087	115. 190.
Passing Penalty	437	27.3	457	28.6	456	28.5	436	27.3	893	27.
Rushes	7072	442.0	7203	450.2	7698	481.1	7567	472.9	14770	461.
Net Yds. Gained	31304	1956.5	31205	1950.3	34590	2161.9	34689	2168.1	65894	2059.
Avg. Gain	31304	4.4	31203	4.3	34370	4.5	34007	4.6		4.
Avg. Yds. per Game		115.9		115.6		127.2		127.5		121.
Passes Attempted	9288	580.5	9209	575.6	8781	548.8	8860	553.8	18069	564.
Completed	5914	369.6	5893	368.3	5691	355.7	5712	357.0	11605	362.
% Completed		63.7		64.0		64.8		64.5		64.
Total Yds. Gained	65105	4069.1	64032	4002.0	61930	3870.6	63003	3937.7	127035	3969.
Times Sacked	653	40.8	646	40.4	644	40.3	651	40.7	1297	40.
Yds. Lost	4250	265.6	4261	266.3	4347	271.7	4336	271.0	8597	268.
Net Yds. Gained	60855	3803.4	59771	3735.7	57583	3598.9	58667	3666.7	118438	3701.
Avg. Yds. per Game		225.4		221.4		211.7		215.7		218.
Net Yds. per Pass Play		6.12		6.07		6.11		6.17		6.1
Yds. Gained per Comp.		11.01		10.87		10.88		11.03		10.9
Combined Net	02150	E7E0.0	90976	E/0/ 0	02172	E7/00	02254	5834.8	104222	E7/0
Yds. Gained % Total Yds. Rushing	92159	5759.9 34.0	90976	5686.0 34.3	92173	5760.8 37.5	93356	37.2	184332	5760. 35.
% Total Yds. Passing		66.0		65.7		62.5		62.8		64.
Avg. Yds. per Game		341.3		336.9		338.9		343.2		340
Ball Control Plays	17013	1063.3	17058	1066.1	17123	1070.2	17078	1067.4	34136	1066.
Avg. Yds. per Play		5.4		5.3		5.4		5.5		5
Third Down Efficiency		39.2		38.7		39.6		40.2		39.
Interceptions	221	13.8	214	13.4	197	12.3	204	12.8	418	13.
Yds. Returned	2794	174.6	2575	160.9	2604	162.8	2823	176.4	5398	168.
Returned for TD	17	1.1	18	1.1	21	1.3	20	1.3	38	1.
Punts	1104	69.0	1108	69.3	1096	68.5	1092	68.3	2200	68.
Yds. Punted	51743	3233.9	51741	3233.8	51086	3192.9	51088	3193.0	102829	3213.
Avg. Yds. per Punt		46.9		46.7		46.6		46.8		46.
Punt Returns	484	30.3	478	29.9	467	29.2	473	29.6	951	29.
Yds. Returned	4285	267.8	4260	266.3	4165	260.3	4190	261.9	8450	264.
Avg. Yds. per Return		8.9		8.9		8.9		8.9		8.
Returned for TD Kickoff Returns	503	0.1 31.4	519	0.2 32.4	508	0.1 31.8	492	30.8	1011	31.
Yds. Returned	11202	700.1	11552	722.0	11903	743.9	11553	722.1	23105	722.
Avg. Yds. per Return	11202	22.3	11002	22.3	11903	23.4	11000	23.5	23103	22.
Returned for TD	3	0.2	4	0.3	3	0.2	2	0.1	6	0.
Fumbles	331	20.7	334	20.9	335	20.9	332	20.8	666	20.
Lost	146	9.1	141	8.8	147	9.2	152	9.5	293	9.
Out of Bounds	25	1.6	24	1.5	23	1.4	24	1.5	48	1.
Own Rec. for TD	3	0.2	3	0.2	2	0.1	2	0.1	5	0
Opp. Rec.	140	8.8	146	9.1	152	9.5	146	9.1	292	9
Opp. Rec. for TD	11	0.7	13	0.8	10	0.6	8	0.5	21	0
Penalties	1529	95.6	1481	92.6	1503	93.9	1551	96.9	3032	94.
Yds. Penalized	12617	788.6	12065	754.1	12359	772.4	12911	806.9	24976	780.
Total Points Scored	5798	362.4	5798	362.4	6062	378.9	6062	378.9	11860	370
Total TDs	633	39.6	638	39.9	682	42.6	677	42.3	1315	41
TDs Rushing	218	13.6	225	14.1	269	16.8	262	16.4	487	15
TDs Passing	375	23.4	373	23.3	375	23.4	377	23.6	750	23
TDs on Ret. and Rec.	40 E44	2.5	40	2.5	38	2.4	38	2.4	78 1122	2
Extra Point Kicks	546	34.1	545	34.1	577 41E	36.1	578	36.1	1123	35
Extra Point Kicks Att. 2Pt Conversions	572	35.8	573	35.8	615	38.4	614	38.4	1187	37
2Pt Conversions 2Pt Conversions Att.	25 54	1.6 3.4	28 60	1.8 3.8	31 65	1.9 4.1	28 59	1.8 3.7	56 119	1
Safeties	9	0.6	5	0.3	4	0.3	8	0.5	119	
Field Goals Made	462	28.9	453	28.3	441	27.6	450	28.1	903	0. 28.
Field Goals Nade Field Goals Attempted	552	34.5	531	33.2	510	31.9	531	33.2	1062	33.

<u></u>



2022 TEAM STATISTICS

2022 CLUB LEAD	ERS	
	Offense	Defense
First Downs	Kansas City 408	Washington 286
Rushing	Baltimore 167	San Francisco 77
Passing	Kansas City 272	Washington 155
Penalty	Minnesota 45	Atlanta 15
Rushes	Atlanta 559	Buffalo 387
Net Yds. Gained	Chicago 3014	Tennessee 1307
Avg. Gain	Chicago 5.4	Tennessee 3.4
Passes Attempted	Tampa Bay 751	Green Bay 478
Completed	Tampa Bay 499	Washington 308
% Completed	Seattle 69.6	Cincinnati 58.9
Total Yds. Gained	Kansas City 5250	New Orleans 3413
Times Sacked	Tampa Bay 22	Philadelphia 70
Yds. Lost	Tampa Bay 160	Philadelphia 491
Net Yds. Gained	Kansas City 5062	Philadelphia 3057
Net Yds. per Pass Play	Kansas City 7.5	Philadelphia 4.9
Yds. Gained per Comp.	Miami 12.9	Denver 9.7
Combined Net Yds. Gained	Kansas City 7032	Buffalo 5106
% Total Yds. Rushing	Chicago 57.6	Tennessee 21.9
% Total Yds. Passing	Tampa Bay 77.8	Houston 55.1
Ball Control Plays	Tampa Bay 1159	Green Bay 991
Avg. Yds. per Play	Kansas City 6.4	Philadelphia 4.8
Avg. Time of Poss.	Washington 33:02	
Third Down Efficiency	Buffalo 50.3	Washington 31.9
nterceptions		Pittsburgh/San Francisco 20
Yds. Returned		New England 383
Returned for TD		New England 5
Punts	Denver 96	
Yds. Punted	Tennessee 4779	
Avg. Yds. per Punt	Tennessee 53.1	
Punt Returns	Washington 44	Buffalo 16
Yds. Returned	New England 418	L.A. Chargers 58
Avg. Yds. per Return	Atlanta 16.2	L.A. Chargers 3.1
Returned for TD Cleveland/E	Detroit/New England 1	
Kickoff Returns	Green Bay 47	N.Y. Jets 12
Yds. Returned	Green Bay 1205	N.Y. Jets 251
Avg. Yds. per Return	Indianapolis 27.8	Houston 19.0
Returned for TD	Buffalo 2	
Total Points Scored	Kansas City 496	San Francisco 277
Total TDs	Kansas City 61	N.Y. Jets 31
TDs Rushing	Philadelphia 32	New England/Pittsburgh 7
TDs Passing	Kansas City 41	Houston/N.Y. Jets 15
	New England 8	Atlanta/Cleveland/
TDs on Ret. and Rec.		
TDs on Ret. and Rec.	-	Jacksonville/Kansas City/
TDs on Ret. and Rec.		
TDs on Ret. and Rec.  Extra Point Kicks	Philadelphia 53	N.Y. Giants/Tampa Bay 0
Extra Point Kicks	Philadelphia 53 Arizona 5	N.Y. Giants/Tampa Bay 0
Extra Point Kicks 2-Point Conversions	Arizona 5	N.Y. Giants/Tampa Bay 0
Extra Point Kicks 2-Point Conversions Safeties	Arizona 5 Buffalo/N.Y. Jets 2	N.Y. Giants/Tampa Bay 0 Cincinnati 26 
Extra Point Kicks 2-Point Conversions	Arizona 5	Jacksonville/Kansas City/ N.Y. Giants/Tampa Bay 0 Cincinnati 26  San Francisco 16 San Francisco 21

NFL CLUB F	RANK	INGS	BY YA	RDS		
	Offen			Defei		
	Total	Rush	Pass	Total	Rush	Pass
Arizona	22	22	18	21	14	24
Atlanta	24	3 2	31	27	23	25
Baltimore	16	2	28	9T	3	26
Buffalo	2	7	7	6	5	15
Carolina	29	10	29	22	18	22
Chicago	28	*1	32	29	31	17
Cincinnati	8	29	5	16	7	23
Cleveland	14	6	22	14	25	5
Dallas	11	9	14	12	22	8
Denver	21	21	19	7	10	12
Detroit	4	11	8	32	29	30
Green Bay	17	15	17	17	26	6
Houston	31	31	25	30	32	10
Indianapolis	27	23	23	15	21	11
Jacksonville	10	14	10	24	12	28
Kansas City	*1	20	*1	11	8	18
Las Vegas	12	17	11T	28	19	29
L.A. Chargers	9	30	3	20	28	7
L.A. Rams	32	27T	27	19	13	21
Miami	6	25T	4	18	4	27
Minnesota	7	27T	6	31	20	31
New England	26	24	20	8	6	16
New Orleans	19	19	16	5	24	2
N.Y. Giants	18	4	26	25	27	14
N.Y. Jets	25	25T	15	4	16T	3
Philadelphia	3	.5	9	2	16T	*1
Pittsburgh	23	16	24	13	9	19
San Francisco	5	8	13	*1	2	20
Seattle _	13	18	11 T	26	30	13
Tampa Bay	15	32	2	9T	15	9
Tennessee	30	13	30	23	*1	32
Washington	20	12	. 21	3	11	4
T—Tied for position	n; ^—Le	ague Lea	ader			
		- · · · - ·				

# AFC TAKEAWAYS/GIVEAWAYS

		Ta	keaway	/S	G	Net		
		Int	Fum	Total	Int	Fum	Total	Diff.
-	New England	19	11	30	14	9	23	+7
	Cincinnati	13	11	24	12	6	18	+6
	Jacksonville	14	13	27	9	13	22	+5
	L.A. Chargers	14	10	24	10	9	19	+5
	Baltimore	14	11	25	13	8	21	+4
	Pittsburgh	20	3	23	14	5	19	+4
	Buffalo	17	10	27	14	13	27	0
	Cleveland	11	9	20	12	9	21	-1
	Denver	15	8	23	15	9	24	-1
	Houston	16	11	27	19	9	28	-1
	Kansas City	11	9	20	12	11	23	-3
	Tennessee*	14	6	20	11	12	23	-3 -3 -7
	Miami	8	6	14	15	6	21	-7
	N.Y. Jets	12	4	16	14	9	23	-7
	Las Vegas	6	7	13	17	4	21	-8
	Indianapolis	10	11	21	20	14	34	-13
	Totals	214	140	354	221	146	367	-13

# NFC TAKEAWAYS/GIVEAWAYS

	Ta	keaway	/S	G	iveawa	/S	Net
	Int	Fum	Total	Int	Fum	Total	Diff.
San Francisco	20	10	30	9	8	17	+13
Dallas	16	17	33	18	5	23	+10
Philadelphia	17	10	27	9	10	19	+8
Detroit	12	10	22	7	8	15	+7
N.Y. Giants	6	13	19	6	10	16	+3
Green Bay	17	7	24	12	10	22	+2
Minnesotá	15	10	25	15	8	23	+2
Seattle	14	11	25	12	11	23	+2
L.A. Rams	16	6	22	15	8	23	-1
Chicago	14	9	23	15	10	25	-2
Tampa Bay	10	10	20	10	12	22	-2
Atlanta	10	7	17	9	12	21	-4
Carolina	10	7	17	13	8	21	-4
Arizona	11	9	20	17	8	25	-5
Washington	9	9	18	16	7	23	-5
New Orleans	7	7	14	14	11	25	-11
Totals	204	152	356	197	146	343	+13







# 2022 INDIVIDUAL STATISTICS—SCORING

2022 INDIVIDUAL STATISTICS-	-SCORING
SCORING POINTS	NFL TOP 10 SCORERS—KICKERS  XP XPA FG FGA PTS
NFC: 143 Jason Myers, Seattle AFC: 142 Justin Tucker, Baltimore	Myers, Jason, Sea. 41 42 34 37 143 Tucker, Justin, Bal. 31 32 37 43 142 Carlson, Daniel, L.V. 35 36 34 37 137
TOUCHDOWNS  AFC: 18 Austin Ekeler, L.A. Chargers  NFC: 17 Jamaal Williams, Detroit	Maher, Brett, Dal.     50     53     29     32     137       Gould, Robbie, S.F.     50     51     27     32     133       Bass, Tyler, Buf.     48     50     27     31     129       Koo, Younghoe, Atl.     33     35     32     37     129
EXTRA-POINT KICKS  NFC: 51 Jake Elliott, Philadelphia  AFC: 48 Tyler Bass, Buffalo	Pineiro, Eddy, Čar.     30     32     33     35     129       Folk, Nick, N.E.     32     35     32     37     126       Patterson, Riley, Jac.     36     37     30     35     126
TWO-POINT EXTRA POINT PLAYS  AFC: 2 Diontae Johnson, Pittsburgh  NFC: 2 Zach Ertz, Arizona 2 T.J. Hockenson, Detroit-Minnesota 2 Jalen Hurts, Philadelphia	NFL TOP 10 SCORERS—NONKICKERS  TD TDR TDP TDM 2-PT. PTS  Ekeler, Austin, LA-C 18 13 5 0 0 108  Williams, Jamaal, Det. 17 17 0 0 1 104
FIELD GOALS AFC: 37 Justin Tucker, Baltimore NFC: 34 Jason Myers, Seattle	Adams, Davante, L.V. 14 0 14 0 0 84 Hurts, Jalen, Phi. 13 13 0 0 2 82 Chubb, Nick, Cle. 13 12 1 0 1 86 Henry, Derrick, Ten. 13 13 0 0 0 78
FIELD-GOAL ATTEMPTS  AFC: 43 Justin Tucker, Baltimore  NFC: 38 Ryan Succop, Tampa Bay	McCaffrey, Christian, CarS.F.     13     8     5     0     0     78       Kelce, Travis, K.C.     12     0     12     0     1     74       Elliott, Ezekiel, Dal.     12     12     0     0     0     72       Jacobs, Josh, L.V.     12     12     0     0     0     72       Pollard, Tony, Dal.     12     9     3     0     0     72
AFC: 62 Harrison Butker, Kansas City vs. Buffalo, Oct. 16 NFC: 61 Greg Joseph, Minnesota vs. N.Y. Glants, Dec. 24	AFC—INDIVIDUAL SCORERS
MOST POINTS, GAME AFC: 30 Joe Mixon, Cincinnati vs. Carolina, Nov. 6 (5 TD)	KICKERS         XP         XPA         FG         FGA         PTS           Tucker, Justin, Bal.         31         32         37         43         142           Carlson, Daniel, L.V.         35         36         34         37         137           Bass, Tyler, Buf.         48         50         27         31         129
NFC: 20 D'Onta Foreman, Carolina at Atlanta, Oct. 30 (3 TD, 1 X2) - (OT) 20 Jalen Hurts, Philadelphia at Chicago, Dec. 18 (3 TD, 1 X2)	Folk, Ničk, N.E. 32 35 32 37 128 Patterson, Riley, Jac. 36 37 30 35 126 Sanders, Jason, Mia. 41 44 26 32 119 Zuerlein, Greg, NYJ 28 29 30 37 118
TEAM LEADERS, POINTS  AFC:  BALTIMORE, 142, Justin Tucker; BUFFALO, 129, Tyler Bass; CINCINNATI, 112, Evan McPherson; CLEVELAND, 107, Cade York'; DENVER, 109, Brandon McManus; HOUSTON, 111, Ka'imi Fairbaim; INDIANAPOLIS, 111, Chase McLaughlin; JACKSONVILLE, 126, Riley Patterson; KANSAS CITY, 92, Harrison Bulker; LAS VEGAS, 137, Daniel Carlson; LA. CHARGERS, 108, Austin Ekeler; MIAMI, 119, Jason Sanders; NEW ENGLAND, 128, Nick Folk; N.Y. JETS, 118, Greg Zuerlein; PITTSBURGH, 78, Chris Boswell; TENNESSEE, 79, Randy Bullock.	McPherson, Evan, Cin. 40 44 24 29 112 Fairbairn, Ka'imi, Hou. 24 24 29 31 117 McLaughlin, Chase, Ind. 21 21 30 36 111 McManus, Brandon, Den. 25 27 28 36 109 * York, Cade, Cle. 35 37 24 32 107 Butker, Harrison, K.C. 38 41 18 24 92 * Dicker, Cameron, PhiLA-C 24 24 21 22 82 Bullock, Randy, Ten. 28 28 17 20 75 Boswell, Chris, Pit. 18 18 20 28 78 Wright, Matthew, K.CPitK.C. 15 15 15 18 66 Hopkins, Dustin, LA-C 12 12 9 10 35 Bertolet, Taylor, LA-C 6 6 3 3 15 * Shudak, Caleb, Ten. 1 1 3 4 10
NFC: ARIZONA, 83, Matt Prater; ATLANTA, 129, Younghoe Koo; CAROLINA, 129, Eddy Pineiro; CHICAGO, 90, Cairo Santos; DALLAS, 137, Brett Maher; DETROIT, 104, Jamaal Williams; GREEN BAY, 112, Mason Crosby; L.A. RAMS, 115, Mat Gay; MINNESOTA, 118, Greg Joseph; NEW ORLEANS, 102, Wil	Sciba, Nick, Pit. 1 1 2 2 7 Lambo, Josh, Ten. 3 4 0 0 3 Reid, Justin, K.C. 1 2 0 0 1
Lutz; N.Y. GIANTS, 119, Graham Gano; PHILADELPHIA, 111, Jake Elliott; SAN FRANCISCO, 131, Robbie Gould; SEAT- TLE, 143, Jason Myers; TAMPA BAY, 117, Ryan Succop; WASHINGTON, 99, Joey Slye.	NONKICKERS   TD TDR TDP TDM 2-PT. PTS
TEAM CHAMPION  AFC: 496 Kansas City  NFC: 477 Philadelphia	Kelcé, Travis, K.C.     12     0     12     0     1     74       Jacobs, Josh, L.V.     12     12     0     0     0     72       Diggs, Stefon, Buf.     11     0     11     0     0     6       McKinnon, Jerick, K.C.     10     1     9     0     1     6       Harris, Najee, Pit.     10     7     3     0     60
* Player that was a rookie in 2022	Chase, Ja'Marr, Cin.       9       0       9       0       54         Cooper, Amari, Cle.       9       0       9       0       54         Hill, Tyreek, Mia.       9       1       7       1       0       54         Mixon, Joe, Cin.       9       7       2       0       0       54         Kirk, Christian, Jac.       8       0       8       0       0       48         Waddle, Jaylen, Mia.       8       0       8       0       0       44         Allen, Josh, Buf.       7       7       0       0       1       44         Higgins, Tee, Cin.       7       0       7       0       1       44





			202	22 I	NDI	VIDUAL STATISTICS—SCORING
Т	D TD	R TDP	TDM	2-PT.	PTS	TD TDR TDP TDM 2-PT. PTS
Davis, Gabe, Buf.	7	0 7	0	0	42	Bateman, Rashod, Bal. 2 0 2 0 0 12
Meyers, Jakobi, N.E.		0 6	0	1		Berrios, Braxton, NYJ 2 2 0 0 0 12
		6 0	0	1	38	Brissett, Jacoby, Cle. 2 2 0 0 12
Edwards-Helaire, Clyde, K.C. Hardman, Mecole, K.C.		3 3 2 4	0	0	36 36	Burkhead, Rex, Hou. 2 0 1 1 0 12 * Burks, Treylon, Ten. 2 0 1 1 0 12
Jeudy, Jerry, Den.		0 6	0	0	36	Collins, Nico, Hou. 2 0 2 0 0 12
Knox, Dawson, Buf.		0 6	0	0	36	Cracraft, River, Mia. 2 0 2 0 0 12
Perine, Samaje, Cin.		2 4	0	0	36	Davis, Corey, NYJ 2 0 2 0 0 12
Singletary, Devin, Buf. Stevenson, Rhamondre, N.E.		5 1 5 1	0	0	36 36	* Dulcich, Greg, Den. 2 0 2 0 0 12 Fortson, Jody, K.C. 2 0 2 0 0 12
Wilson, Jeff, S.FMia.		5 1	0	0	36	Freiermuth, Pat, Pit. 2 0 2 0 0 12
Akins, Jordan, Hou.		0 5	0	1	32	Gordon, Melvin, Den. 2 2 0 0 12
Andrews, Mark, Bal.		0 5	0	1	32	Gray, Noah, K.C. 2 1 1 0 0 12
Boyd, Tyler, Cin. Etienne, Travis, Jac.		0 5 5 0	0	1 1	32 32	Henry, Hunter, N.E. 2 0 2 0 0 12 Hooper, Austin, Ten. 2 0 2 0 0 12
Jones, Zay, Jac.		0 5	0	1	32	* Horvath, Zander, LA-C 2 0 2 0 0 12
*Pickens, George, Pit.		1 4	0	1	32	Howard, O.J., Hou. 2 0 2 0 0 12
Burrow, Joe, Cin.		5 0	0	0	30	Hurst, Hayden, Cin. 2 0 2 0 0 12
Drake, Kenyan, Bal.		4 1	0	0	30	Ingold, Alec, Mia. 2 1 1 0 0 12
Duvernay, Devin, Bal. Gesicki, Mike, Mia.		1 3 0 5	1	0	30 30	Jackson, Deon, Ind.         2         1         1         0         0         12           Kelley, Joshua, LA-C         2         2         0         0         0         12
* Hall, Breece, NYJ		4 1	0	0	30	Mack, Marlon, Den. 2 1 1 0 0 12
Lawrence, Trevor, Jac.		5 0	0	0	30	Mills, Davis, Hou. 2 2 0 0 0 12
McKenzie, Isaiah, Buf.		1 4	0	0	30	Moore, Chris, Hou. 2 0 2 0 0 12
Mostert, Raheem, Mia.  * Pacheco, Isiah, K.C.		3 2 5 0	0	0	30 30	Moreau, Foster, L.V. 2 0 2 0 0 12 Oliver, Josh, Bal. 2 0 2 0 0 12
* Pierce, Dameon, Hou.		4 1	0	0	30	* Pierce, Alec, Ind. 2 0 2 0 0 12
Robinson, James, JacNYJ		3 2	0	0	30	* Quitoriano, Teagan, Hou. 2 0 2 0 0 12
Engram, Evan, Jac.		0 4	0	1	26	Renfrow, Hunter, L.V. 2 0 2 0 0 12
Everett, Gerald, LA-C Mahomes, Patrick, K.C.		0 4 4 0	0	1 1	26 26	Robinson, Demarcus, Bal. 2 0 2 0 0 12 Sherfield, Trent, Mia. 2 0 2 0 0 12
Allen, Keenan, LA-C		0 4	0	0	24	Smythe, Durham, Mia. 2 1 1 0 0 12
Hilliard, Dontrell, Ten.	4	0 4	0	0	24	Sutton, Courtland, Den. 2 0 2 0 0 12
Hines, Nyheim, IndBuf.		1 1	2	0	24	Tannehill, Ryan, Ten. 2 2 0 0 0 12
Hollins, Mack, L.V. Hunt, Kareem, Cle.		0 4 3 1	0	0	24 24	Tomlinson, Eric, Den. 2 0 2 0 0 12 Trubisky, Mitchell, Pit. 2 2 0 0 0 12
Irwin, Trenton, Cin.		0 4	0	0	24	Uzomah, C.J., NYJ 2 0 2 0 0 12
Njoku, David, Cle.		0 4	0	0	24	Valdes-Scantling, Marque, K.C. 2 0 2 0 0 12
Peoples-Jones, Donovan, Cle.		0 3	1	0	24	Ward, Denzel, Cle. 2 0 0 2 0 12
Pittman, Michael, Ind.		0 4 4 0	0	0	24	Watson, Justin, K.C. 2 0 2 0 0 12 Watt. Derek. Pit. 2 1 1 0 0 12
Taylor, Jonathan, Ind. Williams, Mike, LA-C		4 0 0 4	0	0	24 24	Watt, Derek, Pit. 2 1 1 0 0 12 Wilson, Zach, NYJ 2 1 1 0 0 12
* Wilson, Garrett, NYJ		0 4	0	0	24	Woods, Robert, Ten. 2 0 2 0 0 12
Agnew, Jamal, Jac.		0 3	0	1	20	Huntley, Tyler, Bal. 1 1 0 0 1 8
* Okonkwo, Chigoziem, Ten.		0 3	0	1	20	* Shakir, Khalil, Buf. 1 0 1 0 1 8
Palmer, Josh, LA-C Alie-Cox, Mo, Ind.		0 3 0 3	0	1	20 18	Abdullah, Ameer, L.V. 1 0 1 0 0 6 Adams, Andrew, Ten. 1 0 0 1 0 6
Campbell, Parris, Ind.		0 3	0	0	18	Ahmed, Salvon, Mia. 1 1 0 0 0 6
Carter, DeAndre, LA-C	3	0 3	0	0	18	Allen, Josh, Jac. 1 0 0 1 0 6
Carter, Michael, NYJ		3 0	0	0	18	* Badie, Tyler, Den. 1 0 1 0 0 6
Conklin, Tyler, NYJ * Cook, James, Buf.		0 3 2 1	0	0	18 18	Bell, Blake, K.C. 1 0 1 0 0 6 Blackmon, Julian, Ind. 1 0 0 1 0 6
Cooks, Brandin, Hou.		0 3	0	0	18	Bolden, Brandon, L.V. 1 0 1 0 0 6
Dobbins, J.K., Bal.		2 1		0	18	Bourne, Kendrick, N.E. 1 0 1 0 0 6
Dugger, Kyle, N.E.		0 0		0		Brown, John, Buf. 1 0 1 0 0 6
Edmonds, Chase, Mia.		2 1 3 0	0	0	18 18	Bryant, Harrison, Cle. 1 0 1 0 0 6 Callahan, Bryce, LA-C 1 0 0 1 0 6
Edwards, Gus, Bal. Harris, Damien, N.E.		3 0	0	0	18	Callahan, Bryce, LA-C 1 0 0 1 0 6 Campbell, Tyson, Jac. 1 0 0 1 0 6
Hasty, JaMycal, Jac.	3	2 1	0	0	18	Cisco, Andre, Jac. 1 0 0 1 0 6
Jackson, Lamar, Bal.		3 0	0	0	18	Claypool, Chase, Pit. 1 0 1 0 0 6
<ul> <li>Jones, Marcus, N.E.</li> <li>Jones, Marvin, Jac.</li> </ul>		0 1 0 3	2	0	18 18	Cole, Keelan, L.V. 1 0 1 0 0 6 * Conner, Snoop, Jac. 1 1 0 0 0 6
* Likely, Isaiah, Bal.		0 3	0	0	18	* Domann, JoJo, Ind. 1 0 0 1 0 6
Parker, DeVante, N.E.		0 3	0	0	18	Dorsett, Phillip, Hou. 1 0 1 0 0 6
* Pickett, Kenny, Pit.		3 0	0	0	18	Dulin, Ashton, Ind. 1 0 1 0 0 6
Smith-Schuster, JuJu, K.C.  * Thornton Tyguan N.F.		0 3	0	0	18 10	Evans, Chris, Cin. 1 0 1 0 0 6
<ul> <li>* Thornton, Tyquan, N.E.</li> <li>Toney, Kadarius, K.C.</li> </ul>		1 2 1 2	0	0	18 18	Fields II, Tony, Cle. 1 0 0 1 0 6 Fitzpatrick, Minkah, Pit. 1 0 0 1 0 6
Waller, Darren, L.V.		0 3	0	0	18	Gay, Willie Jr., K.C. 1 0 0 1 0 6
Westbrook-Ikhine, Nick, Ten.		0 3	0	0	18	Gilliam, Reggie, Buf. 1 0 1 0 0 6
Wilson, Russell, Den.		3 0	0	0	18	Greenard, Jonathan, Hou. 1 0 0 1 0 6
<ul> <li>Woods, Jelani, Ind.</li> <li>Agholor, Nelson, N.E.</li> </ul>		0 3 0 2		0	18 12	Harmon, Duron, L.V. 1 0 0 1 0 6 * Harris, Kevin, N.E. 1 1 0 0 0 6
, ignolor, 140/3011, 14.E.		. Z	- 0		12	1 1 0 0 0 0





2022 INDIVID	UA	L S	STA	TIS	STI	CS-	-SCORING					
	TD	TDR	TDP	TDM	2-PT.	PTS	1	ΧР	XPA	FG	FGA	PTS
* Heyward, Connor, Pit.	1	0	1	0	0	6	Seibert, Austin, Det.	12	12	3	5	21
Howard, Xavien, Mia.	1	0	0	1	0	6	Ammendola, Matt, K.CAriz	5	7 5	5	7 5	20
Ingram, Melvin, Mia.	1	0	0	1	0	6	Blankenship, Rodrigo, IndAriz Vizcaino, Tristan, Ariz	4	3	4	2	16 9
Jenkins, Rayshawn, Jac.	1	0	0	1	0	6	Eberle, Dominik, Det.	2	4	1	1	5
* Johnson, Brandon, Den. Johnson, Ty, NYJ	1	0	1	0	0	6 6	Wishnowsky, Mitch, S.F.	1	2	0	0	1
Jones, Chandler, L.V.	1	0	0	1	0	6	, ,					
* Jones, Jack, N.E.	i	0	0	i	0	6						
Jones, Jonathan, N.E.	1	0	0	1	0	6		TDR				
Jones, Mac, N.E.	1	1	0	0	0	6	Williams, Jamaal, Det. 17 Hurts, Jalen, Phi. 13	17 13	0	0	1	104 82
Jones, Ronald, K.C.	1	1	0	0	0	6	McCaffrey, Christian, CarS.F. 13		5	0	0	78
* Knight, Bam, NYJ McLeod, Rodney, Ind.	1	1	0	0	0	6 6	Elliott, Ezekiel, Dal. 12		0	0	0	72
McMillan, Raekwon, N.E.	1	0	0	1	0	6	Pollard, Tony, Dal. 12	9	3	0	0	72
Milano, Matt, Buf.	i	0	0	i	0	6	Brown, A.J., Phi. 11		11	0	0	66
Montgomery, Ty, N.E.	1	Ō	1	0	0	6	Kittle, George, S.F. 11	0	11	0	0	66
Moore, Elijah, NYJ	1	0	1	0	0	6	Sanders, Miles, Phi. 11 Barkley, Saguon, NY-G 10		0	0	0	66
Morris, Quintin, Buf.	1	0	1	0	0	6	Barkley, Saquon, NY-G 10 Cook, Dalvin, Min. 10		2	0	1	62 60
Moss, Zack, Ind.	1	1	0	0	0	6	Jefferson, Justin, Min. 9		8	0	1	56
Ogunbowale, Dare, Hou.	1	1	0	0	0	6 6	Hill, Taysom, N.O. 9		2	Ö	0	54
Okwuegbunam, Albert, Den. Ossai, Joseph, Cin.	1	0	0	1	0	6	Lamb, CeeDee, Dal. 9	0	9	0	0	54
Parham, Donald, LA-C	1	0	1	0	0	6	Lockett, Tyler, Sea. 9	-	9	0	0	54
Parks, Will, NYJ	1	Ō	0	1	0	6	Patterson, Cordarrelle, Atl. 9	-	0	1	0	54
Robertson, Amik, L.V.	1	0	0	1	0	6	* Walker, Kenneth, Sea. 9  * Watson, Christian, G.B. 9		0 7	0	0	54
Rodgers, Amari, Hou.	1	0	1	0	0	6	* Watson, Christian, G.B. 9 Swift, D'Andre, Det. 8	2 5	3	0	1	54 50
Ryan, Matt, Ind.	1	1	0	0	0	6	Aiyuk, Brandon, S.F. 8		8	0	0	48
Saubert, Eric, Den. Schwartz, Anthony, Cle.	1	0	1	0	0	6 6	Conner, James, Ariz 8		1	0	0	48
Snell, Benny, Pit.	1	1	0	0	0	6	Fields, Justin, Chi. 8	8	0	0	0	48
* Strong, Pierre, N.E.	i	i	0	0	0	6	* Dotson, Jahan, Was. 7		7	0	1	44
Swaim, Geoff, Ten.	1	0	1	0	0	6	Jones, Aaron, G.B. 7		5	0	1	44
Van Ginkel, Andrew, Mia.	1	0	0	1	0	6	Akers, Cam, LA-R 7 Dillon, AJ, G.B. 7		0	0	0	42 42
* Virgil, Jalen, Den.	1	0	1	0	0	6	Johnson, Juwan, N.O. 7		7	0	0	42
* Warren, Jaylen, Pit.	1	1	0	0	0	6	Jones, Daniel, NY-G 7		ó	0	0	42
Watson, Deshaun, Cle.  * Watson, Jaylen, K.C.	1	1	0	0	0	6 6	Kmet, Cole, Chi. 7		7	0	0	42
White, Mike, NYJ	1	1	0	0	0	6	Kupp, Cooper, LA-R 7		6	0	0	42
Wilcox, Mitchell, Cin.	1	0	1	0	0	6	Moore, D.J., Car. 7		7	0	0	42
* Willis, Malik, Ten.	1	1	0	0	0	6	Smith, DeVonta, Phi. 7		7	0	0	42
Johnson, Diontae, Pit.	0	0	0	0	2	4	Hockenson, T.J., DetMin. 6 Thielen, Adam, Min. 6		6 6	0	2 1	40 38
Clark, Frank, K.C.	0	0	0	0	0	^2	Evans, Mike, T.B. 6		6	0	0	36
* Johnson, Jermaine, NYJ	0	0	0	0	0	^2 ^2	Fournette, Leonard, T.B. 6		3	0	0	36
Joseph-Day, Sebastian, LA- Lindsay, Phillip, Ind.	0	0	0	0	1	2	Lazard, Allen, G.B. 6		6	0	0	36
Lopez, Roy, Hou.	0	0	0	0	0	^2	Mattison, Alexander, Min. 6	5	1	0	0	36
Oliver, Ed, Buf.	0	0	0	0	0	^2	Metcalf, DK, Sea. 6		6	0	0	36
Purcell, Mike, Den.	0	0	0	0	0	^2	Montgomery, David, Chi. 6		1	0	0	36
Thomas, Mike, Cin.	0	0	0	0	1	2	St. Brown, Amon-Ra, Det. 6 Foreman, D'Onta, Car. 5		6 0	0	0 1	36 32
Reid, Justin, K.C.	0	0	0	0	0	#1	Gage, Russell, T.B. 5		5	0	i	32
AS a fatur. To a m. cafatu craditad t	- Ma	u Ena	land a	nd N V	lote:		Gibson, Antonio, Was. 5		2	0	0	30
^Safety; Team safety credited t #Scored kicking extra point	o ive	N EIIG	iaiiu ai	IIU IV. I.	Jeis,		Herbert, Khalil, Chi. 5	4	1	0	0	30
"Scored kicking extra point							McLaurin, Terry, Was. 5		5	0	0	30
							Osborn, K.J., Min. 5	0	5	0	0	30
NFC—INDIVIDUAL SCOR	ERS						Samuel, Curtis, Was. 5		4	0	0	
KICKERS			XPA		FGA		Samuel, Deebo, S.F. 5 Schultz, Dalton, Dal. 5	3	2 5	0	0	30 30
Myers, Jason, Sea.		41	42	34	37	143	Ertz, Zach, Ariz 4	0	4	0	2	28
Maher, Brett, Dal.		50	53 E1	29	32	137	* Allgeier, Tyler, Atl. 4	3	1	0	1	26
Gould, Robbie, S.F. Koo, Younghoe, Atl.		50 33	51 35	27 32	32 37	131 129	Hodgins, Isaiah, NY-G 4	0	4	0	1	26
Pineiro, Eddy, Car.		30	32	33	35	129	* London, Drake, Atl. 4	0	4	0	1	26
Gano, Graham, NY-G		32	34	29	32	119	* Olave, Chris, N.O. 4	0	4	0	1	26
Joseph, Greg, Min.		40	46	26	33	118	Fant, Noah, Sea. 4	0	4	0	0	24
Succop, Ryan, T.B.		24	25	31	38	117	Gainwell, Kenneth, Phi. 4 Gallup, Michael, Dal. 4	4	0	0	0	24
Gay, Matt, LA-R		31	32	28	30	115	Gallup, Michael, Dal. 4 Goodwin, Marquise, Sea. 4	0	4	0	0	24 24
Crosby, Mason, G.B.		37	39	25	29	112	James, Richie, NY-G 4	0	4	0	0	24
Elliott, Jake, Phi.		51	53	20	23	111	Kamara, Alvin, N.O. 4	2	2	0	0	24
Badgley, Mike, ChiDet. Lutz, Wil, N.O.		33 33	33 33	24 23	28 31	105 102	Mariota, Marcus, Atl. 4	4	0	0	0	24
Slye, Joey, Was.		33 24	33 28	23 25	30	99	Pruitt, MyCole, Atl. 4	0	4	0	0	24
Santos, Cairo, Chi.		27	32	21	23	99	Wright, Brock, Det. 4	0	4	0	0	24
Prater, Matt, Ariz		17	18	22	25	83	Zylstra, Shane, Det. 4	0	4	0	0	24





				2022	2	NDI	VIDUAL STATIS	STI	ICS-	–S	COI	SIN	IG
	TD	TDR	TDP	TDM 2	PT.	PTS		TD	TDR	TDP	TDM	2-PT.	Р
Bellinger, Daniel, NY-G	3	1	2	0	1	20	Campbell, De'Vondre, G.B			0	1	0	
Godwin, Chris, T.B.	3	0	3	0	1	20	Clement, Corey, Ariz	1		0	0	0	
Murray, Kyler, Ariz Blackshear, Raheem, Car.	3	3	0	0	1	20 18	Cobb, Randall, G.B. Collins, Landon, NY-G	1 1	-	1	0	0	
Brown, Marquise, Ariz	3	0	3	0	0	18	Collins, Zaven, Ariz	1		0	i	0	
Brown, Noah, Dal.	3	0	3	Ō	0	18	* Davis, Malik, Dal.	1		0	0	0	
Chark, DJ, Det.	3	0	3	0	0	18	* Durant, Cobie, LA-R	1	-	0	1	0	
Dissly, Will, Sea.	3	0	3	0	0	18	Dwelley, Ross, S.F.	1	_	1	0	0	
Doubs, Romeo, G.B. Goedert, Dallas, Phi.	3	0	3	0	0	18 18	Edwards, Mike, T.B. Golladay, Kenny, NY-G	1 1	-	0 1	1	0	
Hendershot, Peyton, Dal.	3	1	2	0	0	18	Greenlaw, Dre, S.F.	1		0	1	0	
Henderson, Darrell, LA-R	3	3	0	Ō	0	18	Harry, N'Keal, Chi.	1		1	0	0	
Higbee, Tyler, LA-R	3	0	3	0	0	18	Hawkins, Jaylinn, Atl.	1		0	1	0	
Hopkins, DeAndre, Ariz	3	0	3	0	0	18	Haynes, Marquis, Car.	1		0	1	0	
Jefferson, Van, LA-R Pettis, Dante, Chi.	3	0	3	0	0	18 18	Heinicke, Taylor, Was. Homer, Travis, Sea.	1 1		0 1	0	0	
Reynolds, Josh, Det.	3	0	3	0	0	18	Hooker, Malik, Dal.	1		0	1	0	
Robinson, Allen, LA-R	3	0	3	Ō	0	18	* Howell, Sam, Was.	1		0	0	0	
Robinson, Brian, Was.	3	2	1	0	0	18	Hufanga, Talanoa, S.F.	1		0	1	0	
Scott, Boston, Phi.	3	3	0	0	0	18	Huntley, Caleb, Atl.	1		0	0	0	
Shaheed, Rashid, N.O. Thomas, Michael, N.O.	3	1	2	0	0	18 18	* Ingram, Keaontay, Ariz Jackson, Donte, Car.	1 1		0	0 1	0	
Tremble, Tommy, Car.	3	0	3	0	0	18	Jackson, Mike, Sea.	1		0	i	0	
Watkins, Quez, Phi.	3	0	3	Ō	0	18	Jennings, Jauan, S.F.	1		1	0	0	
White, Rachaad, T.B.	3	1	2	0	0	18	Jordan, Mike, Car.	1		0	1	0	
Zaccheaus, Olamide, Atl.	3	0	3	0	0	18	Kendricks, Eric, Min.	1		0	1	0	
Benjamin, Eno, Ariz Green, A.J., Ariz	2	2	0	0	1	14 14	* Kieft, Ko, T.B. Lattimore, Marshon, N.O.	1 1		1	0	0	
Lewis, Marcedes, G.B.	2	0	2	0	i	14	Lawrence, DeMarcus, Dal.			0	i	0	
Atwell, Tutu, LA-R	2	1	1	Ō	0	12	Luvu, Frankie, Car.	1		0	1	0	
Brown, Dyami, Was.	2	0	2	0	0	12	Mabry, Tyler, Sea.	1		1	0	0	
Byrd, Damiere, Atl.	2	0	2	0	0	12	Marshall Jr., Terrace, Car.	1		1	0	0	
Carter, Lorenzo, Atl. Coleman, Tevin, S.F.	2	0 1	0	2	0	12 12	* Mason, Jordan, S.F. Mayfield, Baker, Car.	1 1		0	0	0	
Cousins, Kirk, Min.	2	2	0	0	0	12	* McBride, Trey, Ariz	1		1	0	0	
Darnold, Sam, Car.	2	2	0	Ō	0	12	Milne, Dax, Was.	1		1	0	0	
Dortch, Greg, Ariz	2	0	2	0	0	12	Minshew, Gardner, Phi.	1		0	0	0	
Ferguson, Jake, Dal.	2	0	2	0	0	12	* Mitchell, James, Det.	1	-	1	0	0	
Fuller, Kendall, Was. Garoppolo, Jimmy, S.F.	2	0	0	2	0	12 12	Moore, Rondale, Ariz Moseley, Emmanuel, S.F.	1 1		1	0	0	
Ham, C.J., Min.	2	2	0	0	0	12	Mundt, Johnny, Min.	1		1	0	0	
Hubbard, Chuba, Car.	2	2	0	Ō	0	12	Murphy, Byron, Ariz	1		0	1	0	
Jackson, Justin, Det.	2	1	1	0	0	12	Myarick, Chris, NY-G	1		1	0	0	
Jones, Julio, T.B.	2	0	2	0	0	12	* Nailor, Jalen, Min.	1		1	0	0	
Jones, Velus, Chi. Juszczyk, Kyle, S.F.	2	1 1	1 1	0	0	12 12	Nixon, Keisean, G.B. Nwangwu, Kene, Min.	1 1		0	1 1	0	
McCloud, Ray-Ray, S.F.	2	1	1	0	0	12	Okudah, Jeff, Det.	1		0	i	0	
Mitchell, Elijah, S.F.	2	2	0	0	0	12	Parsons, Micah, Dal.	1	0	0	1	0	
Mooney, Darnell, Chi.	2	0	2	0	0	12	Pascal, Zach, Phi.	1		1	0	0	
Otton, Cade, T.B. Parkinson, Colby, Sea.	2	0	2	0	0	12 12	Perriman, Breshad, T.B. Prescott, Dak, Dal.	1 1		1	0	0	
Penny, Rashaad, Sea.	2	2	0	0	0	12	* Purdy, Brock, S.F.	1		0	0	0	
Pitts, Kyle, Atl.	2	0	2	Ö	0	12	Raymond, Kalif, Det.	1		Ő	1	0	
Pringle, Byron, Chi.	2	0	2	0	0	12	Reagor, Jalen, Min.	1		1	0	0	
Shenault, Laviska Jr., Car.					0	12	* Robinson, Wan'Dale, NY-C	1	0		-	0	
Slayton, Darius, NY-G Smith, Irv, Min.	2	0	2	0	0	12 12	Rodgers, Aaron, G.B. Rudolph, Kyle, T.B.	1 1		0 1	0	0	
Smith, Shi, Car.	2	0	2	0	0	12	Savage, Darnell, G.B.	1		0	1	0	
Tonyan, Robert, G.B.	2	0	2	Ō	0	12	Shepard, Sterling, NY-G	1		1	0	0	
Hodge, KhaDarel, Atl.	1	0	1	0	1	8	Simmons, Isaiah, Ariz	1		0	1	0	
Ingram, Mark, N.O.	1	1	0	0	1	8	Skowronek, Ben, LA-R Smith, Geno, Sea.	1		0	0	0	
Landry, Jarvis, N.O. Anderson, Robbie, Car.	1 1	0	1 1	0	1	8 6	Smith, Geno, Sea. Smith, Tre'Quan, N.O.	1 1		0 1	0	0	
Banjo, Chris, Ariz	1	0	0	1	0	6	Stafford, Matthew, LA-R	1		0	0	0	
Bates, John, Was.	1	0	1	0	0	6	St. Brown, Equanimeous,			1	0	0	
Bradberry, James, Phi.	1	0	0	1	0	6	Sweat, Josh, Phi.	1	0	0	1	0	
Brady, Tom, T.B.	1	1 1	0	0	0	6	* Thibodeaux, Kayvon, NY-0			0	1	0	
			0	0	0	6	Thomas, Logan, Was.	1	0	1	0	0	
Breida, Matt, NY-G	1				Λ	4		1	Λ	Λ	1	Λ	
Breida, Matt, NY-G Brightwell, Gary, NY-G	1	1	0	0	0	6 6	Toohill, Casey, Was.	1 1		0 1	1	0	
Breida, Matt, NY-G					0 0 0	6 6 6		1 1 1	0	0 1 1	1 0 0	0 0 0	



	TD	TDR	TDP	TDM	2-PT.	PTS
Wentz, Carson, Was.	1	1	0	0	0	6
Williams, Avery, Atl.	1	1	0	0	0	6
Williams, Darrel, Ariz	1	1	0	0	0	6
* Williams, Jameson, Det.	1	0	1	0	0	6
Wilson, Marco, Ariz	1	0	0	1	0	6
* Woolen, Tariq, Sea.	1	0	0	1	0	6
Alford, Dee, Atl.	0	0	0	0	0	^2
Deguara, Josiah, G.B.	0	0	0	0	0	^2
Goff, Jared, Det.	0	0	0	0	1	2
McKissic, J.D., Was.	0	0	0	0	1	2
Payne, Daron, Was.	0	0	0	0	0	^2
Wesco, Trevon, Chi.	0	0	0	0	1	2
Wishnowsky, Mitch, S.F.	0	0	0	0	0	#1

<sup>^</sup> Safety: Team safety credited to N.Y. Giants, Philadelphia, Seattle and Tampa Bay.

# AMERICAN FOOTBALL CONFERENCE—SCORING

	TD	TDR	TDP	TDM	XKG	XKAtt	X2G	X2Att	FG	FGA	SAF	POINTS
Kansas City	61	18	41	2	50	55	3	5	24	32	1	496
Buffalo	53	15	35	3	48	50	2	3	27	31	2	455
Cincinnati	50	14	35	1	40	44	3	6	24	29	0	418
Jacksonville	45	16	25	4	36	37	4	7	30	35	0	404
Miami	46	12	30	4	41	44	0	2	26	32	1	397
Las Vegas	43	12	28	3	35	36	0	4	34	37	0	395
L.A. Chargers	42	15	26	1	40	40	2	2	31	33	1	391
New England	39	12	19	8	32	35	1	4	32	37	0	364
Cleveland	42	19	19	4	35	37	1	3	24	32	0	361
Baltimore	34	14	19	1	31	32	2	2	37	43	0	350
Pittsburgh	29	16	12	1	26	26	3	3	34	44	0	308
Tennessee	34	16	16	2	32	33	1	1	20	24	0	298
N.Y. Jets	29	13	15	1	28	29	0	0	30	37	2	296
Houston	29	7	20	2	24	24	1	5	29	31	1	289
Indianapolis	28	8	17	3	23	23	1	5	32	39	0	289
Denver	29	11	18	0	25	27	1	2	28	36	1	287
AFC Total	633	218	375	40	546	572	25	54	462	552	9	5798
AFC Average	39.6	13.6	23.4	2.5	34.1	35.8	1.6	3.4	28.9	34.5	0.6	362.4

# NATIONAL FOOTBALL CONFERENCE—SCORING

	TD	TDR	TDP	TDM	XKG	XKAtt	X2G	X2Att	FG	FGA	SAF	POINTS
Philadelphia	59	32	25	2	53	55	2	4	22	25	0	477
Dallas	55	24	28	3	50	53	0	2	29	32	0	467
Detroit	54	23	29	2	47	49	4	5	24	30	1	453
San Francisco	53	20	30	3	51	53	0	0	27	32	0	450
Minnesota	50	18	30	2	40	46	3	4	26	33	0	424
Seattle	44	12	30	2	41	42	0	2	34	37	0	407
Green Bay	42	12	27	3	37	39	2	3	25	29	1	370
Atlanta	38	17	17	4	33	35	3	3	32	37	1	365
N.Y. Giants	40	21	17	2	32	34	3	6	29	32	0	365
Carolina	36	16	16	4	30	32	1	4	33	35	0	347
Arizona	37	15	17	5	24	27	5	9	28	32	0	340
New Orleans	37	12	24	1	33	33	3	4	23	31	0	330
Chicago	37	18	19	0	27	32	1	5	25	27	0	326
Washington	36	9	24	3	24	28	2	7	25	30	1	321
Tampa Bay	32	5	26	1	24	25	2	7	31	38	0	313
L.A. Rams	32	15	16	1	31	32	0	0	28	30	0	307
NFC Total	682	269	375	38	577	615	31	65	441	510	4	6062
NFC Average	42.6	16.8	23.4	2.4	36.1	38.4	1.9	4.1	27.6	31.9	0.3	378.9
NFL Total	1315	487	750	78	1123	1187	56	119	903	1062	13	11860
NFL Average	41.1	15.2	23.4	2.4	35.1	37.1	1.8	3.7	28.2	33.2	0.4	370.6

<sup>\*</sup> Player that was a rookie in 2022



### **FIELD GOALS**

### FIELD-GOAL PERCENTAGE

AFC: .950 Cameron Dicker\*, L.A. Chargers NFC: .943 Eddy Pineiro, Carolina

### FIELD GOALS

AFC: 37 Justin Tucker, Baltimore NFC: 34 Jason Myers, Seattle

# FIELD-GOAL ATTEMPTS

AFC: 43 NFC: 38 Justin Tucker, Baltimore Ryan Succop, Tampa Bay

# FIELD GOALS, GAME

AFC: 6 Tyler Bass, Buffalo vs. Cleveland, Nov. 20

(six attempts)

NFC: 5 Greg Joseph, Minnesota at New Orleans, Oct. 2

(five attempts)

# LONGEST FIELD GOAL

Harrison Butker, Kansas City vs. Buffalo, Oct. 16 Greg Joseph, Minnesota vs. N.Y. Giants, Dec. 24 AFC: 62 NFC: 61

### AVERAGE YARDS MADE

NFC: 42.6 Graham Gano, N.Y. Giants AFC: 41.5 Chris Boswell, Pittsburgh

\* Player that was a rookie in 2022

### AMERICAN FOOTBALL CONFERENCE—FIELD GOALS

	FG	FGA	Pct	Long
L.A. Chargers	31	33	.939	48
Houston	29	31	.935	56
Las Vegas	34	37	.919	57
Buffalo	27	31	.871	56
New England	32	37	.865	54
Baltimore	37	43	.860	58
Jacksonville	30	35	.857	53
Tennessee	20	24	.833	51
Cincinnati	24	29	.828	59
Indianapolis	32	39	.821	54
Miami	26	32	.813	55
N.Y. Jets	30	37	.811	60
Denver	28	36	.778	55
Pittsburgh	34	44	.773	59
Cleveland	24	32	.750	58
Kansas City	24	32	.750	62
AFC Total	462	552		62
AFC Average	28.9	34.5	.837	

#### NATIONAL FOOTBALL CONFERENCE—FIELD GOALS

	FG	FGA	Pct	Long
Carolina	33	35	.943	54
L.A. Rams	28	30	.933	58
Chicago	25	27	.926	51
Seattle	34	37	.919	56
Dallas	29	32	.906	60
N.Y. Giants	29	32	.906	57
Philadelphia	22	25	.880	56
Arizona	28	32	.875	57
Atlanta	32	37	.865	54
Green Bay	25	29	.862	56
San Francisco	27	32	.844	51
Washington	25	30	.833	58
Tampa Bay	31	38	.816	54
Detroit	24	30	.800	53
Minnesota	26	33	.788	61
New Orleans	23	31	.742	60
NFC Total	441	510		61
NFC Average	27.6	31.9	.865	
League Total	903	1062		62
League Average	28.2	33.2	.850	





FC—INDIVIDUAL FIELD GOALS							Avg	Avg	Avg	
Dicker, Cameron, PhiLA-C	1-19 Yards 0-0	20-29 Yards 7-7 1.000	30-39 Yards 7-7 1.000	<b>40-49</b> <b>Yards</b> 7-7 1.000	<b>50 or</b> <b>Longer</b> 0-1 .000	<b>Totals</b> 21-22 .955	Yds Att 34.8	Yds Made 34.0	Yds Miss 52.0	Lor
Fairbairn, Ka'imi, Hou.	0-0	7-7 1.000	7-8 .875	9-10 .900	6-6 1.000	29-31 .935	39.3	39.0	42.5	
Carlson, Daniel, L.V.	0-0	9-9 1.000	11-11 1.000	3-4 .750	11-13 .846	34-37 .919	39.9	38.9	51.3	
Bass, Tyler, Buf.	0-0	4-4 1.000	11-13 .846	10-11 .909	2-3 .667	27-31 .871	40.3	39.6	45.0	
Folk, Nick, N.E.	1-1 1.000	9-9 1.000	8-8 1.000	10-14 .714	4-5 .800	32-37 .865	38.5	37.3	46.4	
Tucker, Justin, Bal.	0-0	13-13 1.000	11-11 1.000	4-5 .800	9-14 .643	37-43 .860	38.9	36.1	56.2	
Patterson, Riley, Jac.	0-0	8-8 1.000	10-11 .909	10-13 .769	2-3 .667	30-35 .857	37.3	36.4	42.8	
Bullock, Randy, Ten.	0-0	5-5 1.000	5-5 1.000	6-8 .750	1-2 .500	17-20 .850	39.5	37.8	48.7	
McLaughlin, Chase, Ind.	0-0	7-7 1.000	5-6 .833	9-11 .818	9-12 .750	30-36 .833	42.4	41.0	49.2	
Wright, Matthew, K.CPitK.C	0-0	1-1 1.000	6-7 .857	6-8 .750	2-2 1.000	15-18 .833	40.6	40.1	42.7	
McPherson, Evan, Cin.	1-1 1.000	5-6 .833	4-4 1.000	9-13 .692	5-5 1.000	24-29 .828	39.7	39.3	41.6	
Sanders, Jason, Mia.	0-0	5-6 .833	7-7 1.000	12-13 .923	2-6 .333	26-32 .813	40.7	39.0	47.7	
Zuerlein, Greg, NYJ	0-0	5-5 1.000	10-10 1.000	9-11 .818	6-11 .545	30-37 .811	42.2	39.8	52.3	
McManus, Brandon, Den.	0-0	6-7 .857	4-6 .667	10-10 1.000	8-13 .615	28-36 .778	43.0	41.4	48.6	
Butker, Harrison, K.C.	0-0	7-7 1.000	4-5 .800	4-5 .800	3-7 .429	18-24 .750	39.5	36.3	49.0	
York, Cade, Cle.	0-0	5-5 1.000	9-12 .750	6-8 .750	4-7 .571	24-32 .750	40.4	38.5	46.1	
Boswell, Chris, Pit.	0-0	4-4 1.000	4-5 .800	5-10 .500	7-9 .778	20-28 .714	42.6	41.5	45.6	
Nonqualifiers)										
Hopkins, Dustin, LA-C	0-0	2-2 1.000	6-6 1.000	1-2 .500	0-0	9-10 .900	35.0	33.4	49.0	
Shudak, Caleb, Ten.	0-0	1-1 1.000	2-3 .667	0-0	0-0	3-4 .750	32.5	31.7	35.0	
Bertolet, Taylor, LA-C	0-0	3-3 1.000	0-0	0-0	0-0	3-3 1.000	26.7	26.7		
Sciba, Nick, Pit.	0-0	1-1 1.000	1-1 1.000	0-0	0-0	2-2 1.000	33.5	33.5		
AFC Totals	3-3	115-118	133-148	130-164	81-119	462-552	39.7	38.3	47.3	
NFL Totals	1.000 4-4 1.000	.975 233-239 .975	.899 265-288 .920	.793 247-307 .805	.681 154-224 .688	.837 903-1062 .850	39.3	37.9	47.3	

268



	202	2 IND	IVID	JAL S	TAT	STICS	—FI	ELD	GOA	LS
NFC—INDIVIDUAL FIELD GOALS							Avg	Avg	Avg	
Pineiro, Eddy, Car.	1-19 Yards 0-0	20-29 Yards 2-2 1.000	30-39 Yards 16-17 .941	<b>40-49</b> <b>Yards</b> 13-14 .929	50 or Longer 2-2 1.000	<b>Totals</b> 33-35 .943	Yds Att 39.1	Yds Made 39.2	Yds Miss 36.5	Long 54
Gay, Matt, LA-R	0-0	9-9 1.000	8-8 1.000	4-4 1.000	7-9 .778	28-30 .933	38.8	37.6	56.0	58
Myers, Jason, Sea.	0-0	9-9 1.000	15-16 .938	4-6 .667	6-6 1.000	34-37 .919	36.8	36.3	42.0	56
Santos, Cairo, Chi.	0-0	4-4 1.000	7-7 1.000	6-7 .857	4-5 .800	21-23 .913	38.7	37.9	48.0	51
Gano, Graham, NY-G	0-0	2-2 1.000	9-10 .900	10-11 .909	8-9 .889	29-32 .906	43.0	42.6	47.3	57
Maher, Brett, Dal.	0-0	9-9 1.000	5-5 1.000	6-7 .857	9-11 .818	29-32 .906	40.8	39.4	54.7	60
Prater, Matt, Ariz	0-0	1-1 1.000	10-10 1.000	6-8 .750	5-6 .833	22-25 .880	42.0	41.3	47.3	57
Elliott, Jake, Phi.	0-0	6-6 1.000	8-9 .889	1-2 .500	5-6 .833	20-23 .870	38.0	37.0	44.3	56
Koo, Younghoe, Atl.	0-0	9-9 1.000	7-7 1.000	9-10 .900	7-11 .636	32-37 .865	40.1	38.1	53.4	54
Crosby, Mason, G.B.	0-0	10-10 1.000	8-8 1.000	6-7 .857	1-4 .250	25-29 .862	37.5	35.2	52.3	56
Badgley, Mike, ChiDet.	0-0	6-7 .857	7-7 1.000	9-11 .818	2-3 .667	24-28 .857	37.9	36.8	44.0	53
Gould, Robbie, S.F.	0-0	13-14 .929	5-5 1.000	7-11 .636	2-2 1.000	27-32 .844	34.4	33.7	37.8	51
Slye, Joey, Was.	1-1 1.000	8-8 1.000	4-5 .800	8-10 .800	4-6 .667	25-30 .833	38.0	36.4	46.0	58
Succop, Ryan, T.B.	0-0	10-11 .909	7-8 .875	12-12 1.000	2-7 .286	31-38 .816	37.8	35.8	46.3	54
Joseph, Greg, Min.	0-0	10-10 1.000	5-5 1.000	7-8 .875	4-10 .400	26-33 .788	39.8	36.4	52.6	61
Lutz, Wil, N.O.	0-0	6-6 1.000	9-11 .818	4-8 .500	4-6 .667	23-31 .742	39.5	37.3	46.0	60
Nonqualifiers)										
Ammendola, Matt, K.CAriz	1-1 1.000	3-3 1.000	1-2 .500	0-1 .000	0-0	5-7 .714	28.0	23.8	38.5	31
Blankenship, Rodrigo, IndAriz	0-0	2-2 1.000	0-0	1-2 .500	1-1 1.000	4-5 .800	38.4	37.5	42.0	50
Seibert, Austin, Det.	0-0	0-0	1-1 1.000	2-3 .667	0-1 .000	3-5 .600	45.0	41.0	51.0	48
Vizcaino, Tristan, Ariz	0-0	0-0	1-1 1.000	1-1 1.000	0-0	2-2 1.000	41.0	41.0		46
Eberle, Dominik, Det.	0-0	0-0	0-0	1-1	0-0	1-1	49.0	49.0		49
NFC Totals	1-1	118-121	132-140	1.000 117-143	73-105	1.000 <b>441-510</b>	38.9	37.5	47.3	61
NFL Totals	1.000 4-4 1.000	.975	.943 265-288 .920	.818 247-307 .805	.695	.865 903-1062 .850	39.3	37.9	47.3	62

Leader based on overall percentage, minimum 16 field goals

\* Player that was a rookie in 2022







#### 2022 INDIVIDUAL STATISTICS—RUSHING RUSHING NFL TOP 10 RUSHERS Yards Avg Long Jacobs, Josh, L.V. 340 1653 4.9 86t 12 YARDS Henry, Derrick, Ten. 349 1538 4.4 56 13 AFC: 1653 Josh Jacobs, Las Vegas NFC: Saquon Barkley, N.Y. Giants Chubb, Nick, Cle. 302 1525 5.0 41t 12 1312 Barkley, Saquon, NY-G 295 1312 4.4 10 68 Sanders, Miles, Phi. 259 1269 4.9 40t 11 YARDS, GAME Cook, Dalvin, Min. 264 1173 4.4 81t 8 AFC: 229 Josh Jacobs, Las Vegas at Seattle, Nov. 27 Fields, Justin, Chi. 160 1143 7.1 67t 8 (33 attempts, two TD) (OT) McCaffrey, Christian, Car.-S.F. 244 8 NFC: 178 Justin Fields, Chicago vs. Miami, Nov. 6 1139 47 49 (15 attempts, one TD) Etienne, Travis, Jac. 220 1125 51 62t 5 Jones, Aaron, G.B. 1121 LONGEST 86 Josh Jacobs, Las Vegas at Seattle, AFC: AFC-INDIVIDUAL RUSHERS Nov. 27 - TD - (OT) Att Yards TD NFC: 81 Dalvin Cook, Minnesota at Buffalo, Avg Long Nov. 13 - TD - (OT) Jacobs, Josh, L.V. 340 1653 4.9 86t 12 1538 Henry, Derrick, Ten. 349 4 4 56 13 ATTEMPTS Chubb, Nick, Cle. 302 1525 5.0 41t 12 AFC: 349 Derrick Henry, Tennessee Etienne, Travis, Jac. 1125 220 5.1 62t 5 NFC: 295 Saguon Barkley, N.Y. Giants Stevenson, Rhamondre, N.E. 210 1040 5.0 10 5 Harris, Najee, Pit. 272 1034 3.8 36 7 ATTEMPTS, GAME Pierce, Dameon, Hou. 939 75t 4.3 4 Saquon Barkley, N.Y. Giants vs. Houston, 35 NFC: Ekeler, Austin, LA-C 204 915 4.5 72t 13 Nov. 13 (152 yards, 1 TD) Mostert, Raheem, Mia. 181 891 4.9 67 3 AFC: 33 Josh Jacobs, Las Vegas at Seattle Taylor, Jonathan, Ind. 192 861 4.5 66t 4 Nov. 27 (229 yards, 2 TD) - (OT) 5 Wilson, Jeff, S.F.-Mia. 176 860 49 41 830 YARDS PER ATTEMPT Pacheco, Isiah, K.C. 170 4.9 31 5 Singletary, Devin, Buf. 177 819 4.6 331 5 Justin Fields, Chicago NFC: 210 39 7 AFC: 6.8 Lamar Jackson, Baltimore Mixon, Joe, Cin. 814 40 Jackson, Lamar, Bal. 112 764 6.8 791 3 **TOUCHDOWNS** 7 Allen, Josh, Buf. 124 762 6.1 44 NFC: 17 Jamaal Williams, Detroit Murray, Latavius, N.O.-Den. 171 760 4.4 52 6 AFC: Austin Ekeler, L.A. Chargers Dobbins, J.K., Bal. 92 520 5.7 2 13 Derrick Henry, Tennessee Cook, James, Buf. 89 507 5.7 33 2 Drake, Kenyan, Bal. 109 482 4.4 40 4 TEAM LEADERS, YARDS Hunt, Kareem, Cle. 123 468 3.8 241 3 BALTIMORE, 764, Lamar Jackson: BUFFALO, 819, Devin AFC: Hall, Breece, NYJ 80 463 5.8 4 Singletary; CINCINNATI, 814, Joe Mixon; CLEVELAND, Harris, Damien, N.E. 106 462 4.4 30 3 1525, Nick Chubb; DENVER, 703, Latavius Murray; HOUS-Moss, Zack, Buf.-Ind. 4.9 93 456 43 1 TON, 939, Dameon Pierce\*; INDIANAPOLIS, 861, Jonathan Edwards, Gus, Bal. 87 433 5.0 37 3 Taylor; JACKSONVILLE, 1125, Travis Etienne; KANSAS Robinson, James, Jac.-NYJ 39 3 110 425 501 CITY, 830, Isiah Pacheco\*; LAS VEGAS, 1653, Josh Jacobs; Carter, Michael, NYJ 114 402 3.5 25 3 L.A. CHARGERS, 915, Austin Ekeler; MIAMI, 891, Raheem Perine, Samaje, Cin. 95 394 4.1 29 2 Mostert; NEW ENGLAND, 1040, Rhamondre Stevenson; 1 Warren, Jaylen, Pit. 77 379 4.9 31 N.Y. JETS, 463, Breece Hall\*; PITTSBURGH, 1034, Najee Mahomes, Patrick, K.C. 61 358 5.9 20 4 Harris: TENNESSEE, 1538, Derrick Henry, Gordon, Melvin, Den. 90 318 3.5 17 2 Edwards-Helaire, Clyde, K.C. 3 71 302 4.3 NFC: ARIZONA, 782, James Conner; ATLANTA, 1035, Tyler All-300 48 Knight, Bam, NYJ 85 3.5 1 geier\*; CAROLINA, 914, D'Onta Foreman; CHICAGO, 1143, Lawrence, Trevor, Jac. 62 291 4.7 24 5 Justin Fields; DALLAS, 1007, Tony Pollard; DETROIT, 1066, McKinnon, Jerick, K.C. 72 291 4.0 30 1 Jamaal Williams; GREEN BAY, 1121, Aaron Jones; L.A. Kelley, Joshua, LA-C 69 287 4.2 22 2 RAMS, 786, Cam Akers; MINNESOTA, 1173, Dalvin Cook; Wilson, Russell, Den. 3 55 277 5.0 19 NEW ORLEANS, 897, Alvin Kamara; N.Y. GIANTS, 1312, Hill, Justice, Bal. 49 262 5.3 0 34 Saquon Barkley; PHILADELPHIA, 1269, Miles Sanders; Burrow, Joe, Cin. 75 257 3.4 23 5 SAN FRANCISCO, 746, Christian McCaffrey; SEATTLE, Edmonds, Chase, Mia.-Den. 2 68 245 3.6 28 1050, Kenneth Walker III\*; TAMPA BAY, 668, Leonard Four-Brissett, Jacoby, Cle. 49 243 5.0 22 2 nette; WASHINGTON, 797, Brian Robinson\*. Pickett, Kenny, Pit. 55 237 4.3 23 3 Jackson, Deon, Ind. 68 236 3.5 17 1 **TEAM CHAMPION** Williams, Javonte, Den. 47 204 43 17 0 3014 Chicago NFC: 194 Hasty, JaMycal, Jac. 46 4.2 61t 2 AFC: 2720 Baltimore Watson, Deshaun, Cle. 36 175 4.9 21 Johnson, Ty, NYJ 30 160 5.3 32t 1 Herbert, Justin, LA-C 54 147 2.7 23 0 \* Player that was a rookie in 2022 Hilliard, Dontrell, Ten. 22 145 30 0 6.6 Huntley, Tyler, Bal. 43 137 32 14 1 Ogunbowale, Dare, Hou. 42 123 2.9 11 1 Willis, Malik, Ten. 27 123 46 17 1 Freeman, Royce, Hou. 41 117 29 11 0



Mills, Davis, Hou.

Michel, Sony, LA-C

2.9

17t 2

12 0

32 108 3.4

36



Boone, Mike, Den.   24   102   43   18   0				20	22 II	NDI	VIDUAL STATISTICS—RUSHING
Carr. Derek, L.V. 24 102 4.3 20 0 0 ** Chestnut, Julius, Ten. 9 12 13.3 5 Jones, Mar. N.E. 47 102 2.2 15 1 1 ** Ford, Jorems, Cole. 8 12 15 9 9 Mison, Zach, NYJ 28 102 3.6 18 1 1 100 100 100 40 4 1 1 Kirchell, Ryan, Ten. 48 102 2.3 6 18 1 1 1 1 100 11 Strong, Pierre, N.E. 10 100 100 104 4 1 1 Kirchell, Ryan, Ten. 48 102 2.9 17. 2 1 Taynor, Julius, Ten. 9 12 13.3 5 Jones, John Mar. 100 100 100 4 1 1 Kirchell, Ryan, Ten. 49 98 2.9 17. 2 1 Taynor, Julius, Ten. 9 12 13.9 5 Jones, John Mar. 100 100 100 100 100 100 100 100 100 10			Yards	Avg	Long		Att Yards Avg Long T
Jones, Mex. NE. 47 102 2.2 15 1 1 1 Strong, Plerre, NE. 10 100 100 44 1 1 1 100 11 11 100 11 11 100 11 11 100 11 11	Boone, Mike, Den.						
Wilson, Zach, NYJ							
Strong, Plerre, N.E.   10   100   100   04   1   1   1   2   5   5   5   5   1   2   2   5   5   5   5   5   6   1   2   5   5   5   5   6   1   2   5   5   5   5   6   6   6   6   6   6							
Tannehil, Ryan, Ten.   34   98   2.9   17   2							
Haskins, Haskan, Ten.   25   93   3,7   12   0   Mohie, Mike, NYJ   6   9   15   4	J						
Berrios, Braxton, NY   9							
Snell, Benny, Pit. 20 90 45 16 1 9 0 Northway, Mark, Bal. 3 8 2 7 4 8 Piblinger, Sam, Ind. 17 87 5.1 19 0 0 Northway, Power Bal. 12 86 7.2 30 0 0 Divernay, Devin Bal. 12 86 7.2 30 0 0 Divernay, Devin Bal. 12 86 7.2 30 0 0 Divernay, Devin Bal. 12 86 7.2 30 0 0 Divernay, Devin Bal. 12 86 7.2 30 0 0 Divernay, Devin Bal. 12 86 7.2 30 0 Divernay, Devin Bal. 12 86 7.2 30 0 Divernay, Devin Bal. 12 86 7.2 30 0 Divernay, Devin Bal. 12 86 7.2 30 0 Divernay, Devin Bal. 12 86 7.2 30 0 Divernay, Devin Bal. 12 86 7.2 30 0 Divernay, Devin Bal. 12 86 7.2 30 0 Divernay, Devin Bal. 12 80 Divernay, Devin Bal. 12 86 7.2 30 0 Divernay, Devin Bal. 12 80 Divernay, Devin Bal. 12 80 Divernay, Devin Bal. 12 80 Divernay, Devin Bal. 12 80 Divernay, Devin Bal. 12 80 Divernay, Devin Bal. 13 9 Divernay, Devin Bal. 13 9 Divernay,							
Ehlinger, Sam, Ind.							
Agnow, Jamal, Jac.         12         86         7.2         30         0         Chäse, JaMlarr, Cin.         5         8         1.6         6         4         5         18         1         Dulin, Ashton, Ind.         2         8         4.0         5           Unich, Mark Marlon, Den.         16         84         5.3         17         1         5         16         84         5.3         17         1         7         1         Dulin, Ashton, Ind.         2         8         4.0         8           Stidham, Jarett, L.V.         14         84         6.0         11         0         Horvalt, Zander, LAC.         4         8         2.0         3           Toney, Kafatus, NY-G.K.C.         7         7         82         11.7         32         1         Hovalt, Zander, Mal.         6         8         1.3         2           Jones, Ronald, K.C.         17         70         4.1         13         1         Cocke, Brandin, Hou.         2         7         3.5         5           Sims, Steven, Pit.         13         70         4.2         2         0         Elacop, Joe, NYJ         3         6         2         2         1         4							
Diverapy, Devin, Bal.    1							3. 4
Mack, Marlon, Den.         16         84         5.3         17         1         Foles, Nick, Ind.         2         8         4.0         8         4.0         3         1         7         1         Foles, Nick, Ind.         2         8         4.0         3         3         3         3         3         3         1         2         3         3         3         3         1         2         1         2         4         8         4         0         3         3         1         0         0         1         0         3         3         1         0         0         1         0         3         1         0         0         0         4         0         2         1         4         6         8         1.3         2         2         3         1         6         0         3         1         6         0         7         1.4         6         3         1         1         6         3         9         1         0         0         7         1.4         6         3         1         1         6         1         2         2         1         4         4         0							
Slidham, Jarrett, L.V.							
Toney, Kadarius, NY-G-K.C.         7         82         11.7         32         1         Ingold, Alec, Mia         6         8         1.3         2         D           Driskel, Jeff, Hou.         20         75         3.8         10         0         Diskel, Jeff, Hou.         20         75         3.8         10         0         Diskel, Jeff, Hou.         20         75         3.8         10         0         Diskel, Jeff, Hou.         2         7         3.5         5         7         1.4         6         Jones, Ronald, K.C.         5         7         1.4         6         Jones, Ronald, K.C.         17         70         4.1         22         0         Rodgers, Amari, Hou.         2         7         3.5         5         4           Sims, Steven, Pit.         17         70         4.1         22         0         Rodgers, Amari, Hou.         2         7         3.5         5         4           Jagovalioa, Tua, Mia         24         70         2.9         18         0         18         18         1.0         1.0         1.0         1.0         1.0         1.0         1.0         1.0         1.0         1.0         1.0         1.0         1.0 <td< td=""><td></td><td></td><td></td><td></td><td></td><td></td><td></td></td<>							
Burkfised, Rex, Hou         26         80         3.1         9         0         Wilson, Ced, Mia         1         8         8.0         8         7.0         1         8         10.0         0         Dines, Roadd, K.C.         17         70         4.1         13         1         0         20         75         3.8         10         0         20         75         3.8         10         0         20         75         3.5         5         7         1.4         6         39         1         Cookes, Brandin, Hou         2         7         3.5         5         5         5         7         3.5         5         7         1.4         6         7         1.2         6         7         3.5         5         7         1.4         6         2.7         3.5         5         5         5         5         6         2.0         8         6         2.0         1.7         3.5         5         7         1.2         6         8         0.0         9         1.5         5         5         7         1.2         6         8         1.2         1.2         4         1.2         1.2         1.2         1.2         1.2							
Driskel, Jeff, Hou							3
Jones, Ronald, K.C. 77 70 4.1 13 1 1							
Ryan, Matt. Ind.  77 70 2.6 3.9 1  Rodgers, Amari, Hou. 2 7 3.5 4  Rypien, Brett. Den.  Ryan, Mai.  70 2.6 3.9 1  Rodgers, Amari, Hou. 2 7 3.5 4  Rypien, Brett. Den.  80 2.7 1.2 6  Rypien, Brett. Den.  81 2.0 6 2.0 7  Rypien, Brett. Den.  82 2.0 1  Rypien, Brett. Den.  83 6 2.0 7  Rypien, Brett. Den.  84 57 1.2 6  Rodgers, Amari, Hou. 2 7 3.5 4  Rypien, Brett. Den.  84 6 2.0 7  85 6 2.0 7  86 2.0 7  87 2.1 1  88 6 2.0 7  88 2.5 9  89 12 0  89 2.5 1.0 1							
Síms (Steven, Pt         13         70         5.4         22         0         Rypáen, Bzett, Den.         6         7         1.2         6           Tagovalloa, Tua, Mía         24         70         2.9         18         0         Flacco, Joe, NYJ         3         6         2.0         7           While, Zamir, L.V.         17         70         4.1         22         0         Refice, Travis, K.C.         2         5         5.5         4           Bolden, Brandon, L.V.         17         66         3.9         12         0         Moore, Elijah, NYJ         5         5         1         0           Campbell, Parris, Ind.         5         58         11.6         28         0         Sulton, Courlland, Den.         1         5         5         5           Schwartz, Anthony, Cle.         4         57         14.3         31         1         Maris, Kevin, Nr.         1         4 <th< td=""><td></td><td></td><td></td><td></td><td></td><td></td><td></td></th<>							
Tagovalloa, Tua, Mila,   24   70   29   18   0   Mile, Zamir, L.V.   17   70   4.1   22   0     Kelce, Travis, K.C.   2   5   2.5   4     Bolden, Brandon, L.V.   17   66   3.9   12   0     Kelce, Travis, K.C.   2   5   2.5   4     Bolden, Brandon, L.V.   17   66   3.9   12   0     Kelce, Travis, K.C.   2   5   2.5   4     Bolden, Brandon, L.V.   17   66   3.9   12   0     Kelce, Travis, K.C.   2   5   2.5   4     Bolden, Brandon, L.V.   17   66   3.9   12   0     Kelce, Travis, K.C.   2   5   2.5   4     Bolden, Brandon, L.V.   17   66   3.9   12   0     Kelce, Travis, K.C.   2   5   2.5   4     Bolden, Brandon, L.V.   18   58   116   18   1     Landon, John, L.   1   5   5.0   5   5   5   5   5   5   5   5   5							9
Wiffler, Zamir, L.V. 17 70 4.1 22 0 0 Rolea, Brandon, L.V. 17 66 3.9 12 0 More, Elijah, NYJ 5 5 5.1 0. 10 Ahmed, Salvon, Mia. 12 64 5.3 11t 1 Smith, Jonnu, N.E. 1 5 5.0 5 SWitten, Courlland, Den. 1 5 5.0 5 SWitten, Curlland, Den. 1 5 5.0 5 SWitten, Den. 1 5 5.0 5 SW							31
Bolden, Brandon, L.V.							
Ahmed, Salvon, Mia.    12							
Campbell, Parris, Ind.  5 58 11.6 28 0 Wilkins, Jordan, Ind.  5 58 11.6 28 0 Wilkins, Jordan, Ind.  5 58 11.6 28 0 Wilkins, Jordan, Ind.  5 58 11.6 28 0 Wilkins, Jordan, Ind.  5 50 5 Wilkins, Jordan, Ind.  5 50 5 Wilkins, Jordan, Ind.  5 50 5 Wilkins, Jordan, Ind.  5 50 5 Wilkins, Jordan, Ind.  5 50 5 Wilkins, Jordan, Ind.  6 6 18 1 1 Daniel, Chase, LA-C 1 4 4.0 4 Johnson, Duke, Buf.  9 55 6.1 18 1 Daniel, Chase, LA-C 1 4 4.0 4 Johnson, Duke, Buf.  9 54 6.0 14 0 Math, Racey, Ind.  10 2 1 2 4 2.0 4 Marris, Kevin, N.E.  18 52 2.9 14t 1 Daniel, Chase, LA-C 1 4 4.0 4 Johnson, Duke, Buf.  9 54 6.0 14 0 Math, Racey, Ind.  10 2 1 2 4 2.0 4 Marris, Kevin, N.E.  11 0 2 2 0 2 Wilkins, Ogretinand, Den.  11 5 5.0 5 Wilkins, Jordan, Ind.  12 42 0 4 Johnson, Duke, Buf.  12 4 2.0 4 Johnson, Duke, Buf.  12 4 2.0 4 Johnson, Duke, Buf.  13 4 4.0 4 Johnson, Duke, Buf.  14 4.0 4 Johnson, Duke, Buf.  2 4 2.0 4 Johnson, Duke, Buf.  2 5 5 0 12 0 Johnson, Duke, Buf.  3 10 0 Johnson, Duke, Buf.  3 10 0 Johnson, Duke, Buf.  4 1.0 0 Johnson, Duke, Buf.  4 1.0 0 Johnson, Duke, Buf.  4 1.0 0 Johnson, Duke, Buf.  4 1.0 0 Johnson, Duke, Buf.  4 1.0 0 Johnson, Duke, Buf.  4 1.0 0 Johnson, Duke, Buf.  4 1.0 0 Johnson, Duke							1 3 1
Wilkins, Jordan, Ind.         13         58         4,5         9         0         Allen, Marcus, Pit.         1         4         4,0         4           Schwartz, Anthony, Cle.         4         57         14,3         311         1         Daniel, Chase, LA-C         1         4,0         4           Streveler, Chris, NYJ         9         55         6.1         18         12         20         4         2.0         4         4.0         4           Harris, Kevin, N.E.         18         52         2.9         14t         1         Daniel, Chase, LA-C         1         4         4.0         4           Burks, Treylon, Ten.         4         47         11.8         20         0         Wilkon, Garrett, NYJ         4         4.0         4           Conner, Snoop, Jac.         12         42         3.5         8         1         Moore, Chris, NVJ         4         4.0         7           Spiller, Isalah, LA-C         18         41         2.3         11         0         Conkin, Tyler, NYJ         4         4.0         7           Jeudy, Jerry, Den.         4         40         10.0         14         0         Davis, Ashlyn, NYJ         1 <t< td=""><td></td><td></td><td></td><td></td><td></td><td></td><td></td></t<>							
Schwartz, Anthony, Cle.  4 57 14.3 31t 1  NcKenzie, Isaiah, Buf.  9 55 6.1 18 1 1  Streveler, Chris, NYJ  9 54 6.0 14 0  McMath, Racey, Iren.  1 4 4.0 4  Harris, Kevin, N.E.  18 52 2.9 14t 1  Daniel, Chase, LP.C.  1 4 4.0 4  Harris, Kevin, N.E.  18 52 2.9 14t 1  Dzigbo, Devine, Den.  3 4 1.3 4  Lozgbo, Devine, Den.  3 4 1.0 7  Dzobs, Joshua, Ten.  8 44 5.5 11 0  Conner, Snoop, Jac.  2 3 1.5 2  Conner, Snoop, Jac.  1 4 40 10.0 17  Dzobs, Joshua, Ten.  8 41 2.3 11 0  Stewart, M.J., Hou.  1 3 3.0 3  Stewart, M.J., Hou.  1 3 3.0 3  Stewart, M.J., Hou.  1 3 3.0 3  Stewart, M.J., Hou.  1 3 3.0 3  Stewart, M.J., Hou.  1 3 3.0 3  Stewart, M.J., Hou.  1 2 2.0 2  Jeudy, Jerry, Den.  Bourne, Kendrick, N.E.  6 39 6.5 29 0  Doszewski, Gunner, Pit.  1 9 38 2.0 9 2  Hines, Nyheim, Ind-Buf.  Hill, Tyreek, Mia.  7 32 4.6 10 1  Sarbyleer, Mia.  7 32 4.6 10 1  Sarbyleer, Mia.  7 32 4.6 10 1  Sarbyleer, Josh, Davine, Ben.  8 39 4.9 18 0  Peoples-Jones, Donovan, Cle. 1 2 2.0 2  Gray, Noah, K.C.  1 1 1.0 11  Hardman, Mecole, K.C.  4 31 7.8 251 2  Hardman, Mecole, K.C.  4 31 7.8 251 2  Washington, Montrell, Den.							
McKenzie, Isaiah Buf.         9         55         6.1         18         1         Johnson, Duke, Buf.         2         4         2.0         4           Alterier, Chris, NYJ         9         54         6.0         14         0         McMath, Racey, Ten.         1         4         4.0         4           Harris, Kevin, N.E.         18         52         2.9         14t         1         Ozigbo, Devine, Den.         3         4         1.3         4           Burks, Treylon, Ten.         4         47         11.8         20         0         Palmer, Josh, LA-C         1         4         4.0         4         4         1.0         7           Dobbs, Joshua, Ten.         8         44         5.5         11         0         Conner, Soop, Jac.         1         4         4         1.0         7           Obbs, Joshua, Ten.         8         44         5.5         11         0         Conkin, Tyler, NYJ         4         4         1.0         7           Obmilins, Mack, L.V.         4         40         10.0         17         0         Davis, Ashtyn, NYJ         1         2         2.0         2         2           Olszewski, Gunner, Pit.							
Streveler, Chris, NYJ							
Harris, Kevin, M.E.  18 52 2.9 14tl 1  Lindsay, Phillip, Ind.  15 49 3.3 15 0  Daylison, Garrett, NYJ 4 4 1.0 7  Dobbs, Joshua, Ten.  8 44 5.5 11 0  Conner, Snoop, Jac.  Conner, Snoop, Jac.  Spiller, Islaih, LA-C  18 41 2.3 11 0  Stewart, M.J., Hou.  1 3 3.0 3  Hollins, Mack, L.V.  4 40 10.0 17 0  Davis, Ashtyn, NYJ 1 2 2.0 2  Bourne, Kendrick, N.E.  6 39 6.5 29 0  Olszewski, Gunner, Pit.  8 39 4.9 18 0  Olszewski, Gunner, Pit.  19 38 20 9 2  Bourne, Kendrick, N.E.  Olszewski, Gunner, Pit.  Hill, Tyreek, Mia.  7 32 4.6 10 1  Hill, Tyreek, Mia.  7 32 4.6 10 1  Hill, Tyreek, Mia.  7 32 4.6 10 1  Hill, Tyreek, Mia.  7 32 4.6 10 1  Hill, Tyreek, Mia.  7 32 4.6 10 1  Hill, Tyreek, Mia.  7 32 4.6 10 1  Smythe, Durham, Mia. 2 1 1.0 0.0 0  McFarland, Anthony, Pit.  6 30 5.0 14 0  Washington, Montrell, Den.  5 30 6.0 19 0  Washington, Montrell, Den.  5 30 6.0 19 0  Washington, Montrell, Den.  6 30 5.0 16 0  Gaskin, Myles, Mia.  10 26 2.6 10 0  Malliams, Trayveon, Cin.  Bridgewater, Feddy, Mia.  10 26 2.6 10 0  Malliams, Trayveon, Cin.  Bridgewater, Feddy, Mia.  10 26 2.6 10 0  Mard, Jonathan, Ten.  Moore, Chris, Hou.  3 3 1.0 3  Stewart, M.J., Hou.  1 3 3.0 3  3 1.0 3  Stewart, M.J., Hou.  1 3 3.0 3  3 0.0 3  Davis, Ashtyn, NYJ 1 2 2.0 2  2 0.0 Conkins, Hou.  3 3 1.0 3  Stewart, M.J., Hou.  1 3 3.0 3  3 1.0 0  Davis, Ashtyn, NYJ 1 1 2 2.0 2  2 0.0 Conkins, Hou.  3 3 1.0 3  3 1.0 0  Davis, Ashtyn, NYJ 1 1 2 2.0 2  2 0.0 Conkow, Chigoziem, Ten.  3 2 0.7 6  Peoples-Jones, Donovan, Cle. 1 2 2.0 2  2 0.0 Conkow, Chigoziem, Ten.  3 2 0.7 6  Peoples-Jones, Donovan, Cle. 1 2 0.0 0  Peoples-Jones, Donovan, Cle. 1 2 0.0 0  Peoples-Jones, Donovan, Cle. 1 1 1.0 0  I sabella, Andy, Bal.  1 1 1.0 1  I slabella, Andy, Bal.  1 1 1.0 0  I sabella, Andy, Bal.  1 1 0 0 0.0 0  McFarland, Anthony, Pit.  6 30 5.0 14 0  Granson, Kylen, Ind.  1 0 0.0 0  Washington, Montrell, Den.  5 30 6.0 19 0  Granson, Kylen, Ind.  1 0 0 0 0  Granson, Kylen, Ind.  1 0 0 0 0 0  Granson, Kylen, Ind.  1 0 0 0 0 0  Granson, Kylen, Ind.  1 0 0 0 0 0  Malliams, Tr							
Lindsay, Phillip, Ind.  15							1 1 1 1 1 1 1 1 1 1 1 1 1 1 1 1 1 1 1 1
Burks, Treylon, Ten.							3
Dobbs, Joshua, Ten.         8         44         5.5         11         0         Conklin, Tyler, NYJ         2         3         1.5         2           Conner, Snoop, Jac.         12         42         3.5         8         1         Moore, Chris, Hou.         3         3         1.0         3           Spiller, Isalah, LA-C         18         41         2.3         11         0         Stewarf, MJ, Hou.         1         3         3.0         3           Hollins, Mack, L.V.         4         40         10.0         17         0         Moore, Chris, Hou.         1         3         3.0         3           Bourne, Kendrick, N.E.         6         39         6.5         29         0         Okonkwo, Chigoziem, Ten.         3         2         0.7         6           Olszewski, Gunner, Pit.         8         39         4.9         18         0         7         6         9         2         6         7         6         9         2         7         6         6         3         9         1         1         1         1         1         1         1         1         1         1         1         1         1         1							
Conner, Snoop, Jac. 12 42 3.5 8 1 Moore, Chris, Hou. 3 3 1.0 3 Spiller, Isalah, LA-C 18 41 2.3 11 0 Slewart, M.J., Hou. 1 3 3.0 3 Slewart, M.J., Hou. 1 3 3.0 3 Slewart, M.J., Hou. 1 3 3.0 3 Slewart, M.J., Hou. 1 1 2 2.0 2 Clean, Moreau, Foster, L.V. 0 2 2 2 Slewart, M.J., Hou. 1 1 2 2.0 2 Clean, Slewart, Moreau, Foster, L.V. 0 2 2 2 Slewart, M.J., Hou. 1 1 3 3.0 3 Slewart, Moreau, Foster, L.V. 0 2 2 2 Slewart, M.J., Hou. 1 1 2 2.0 2 Clean, Slewart, Moreau, Foster, L.V. 0 2 2.0 2 Clean, Slewart, Moreau, Foster, L.V. 1 1 1.0 11 Slewart, Moreau, Foster, L.V. 1 1 1.0 11 Slewart, Moreau, Foster, L.V. 1 1 1.0 11 Slewart, Moreau, Foster, L.V. 1 1 1 1.0 11 Slewart, Moreau, Foster, L.V. 1 1 1 1.0 11 Slewart, Moreau, Foster, L.V. 1 2 2.0 2 2 2 1 Slewart, M.J., Hou. 1 1 1 1.0 1 1 Slewart, M.J., Hou. 1 1 1.0 1 1 Slewart, M.J., Hou. 1 1 1 1.0 1 1 Slewart, M.J., Hou. 1 1 1 1.0 1 1 Slewart, M.J., Hou. 1 1 1 1.0 1 1 Slewart, M.J., Hou. 1 1 1 1.0 1 1 Slewart, M.J., Hou. 1 1 1 1.0 1 1 Slewart, M.J., Hou. 1 1 1 1.0 1 1 Slewart, M.J., Hou. 1 1 1 1.0 1 1 Slewart, M.J., Hou. 1 1 1 1.0 1 1 Slewart, M.J., Hou. 1 1 1 1 1.0 1 1 Slewart, M.J., Hou. 1 1 1 1 1 1 1 1 1 1 1 1 1 1 1 1 1 1 1							
Spiller, Isaiah, LA-C   18							, , , , , , , , , , , , , , , , , , , ,
Hollins, Mack, L.V.			41		11	0	
Jeudy, Jerry, Den.							
Bourne, Kendrick, N.E.		4	40		14	0	
Olszewski, Gunner, Pit.		6	39	6.5	29	0	
Trubisky, Mitchell, Pit. 19 38 2.0 9 2   Gray, Noah, K.C. 1 1 1 1.0 1t Hines, Nyheim, IndBuf. 24 33 1.4 9 1 1   Isabella, Andy, Bal. 1 1 1.0 1.							
Hines, Ñyheim, IndBuf. 24 33 1.4 9 1 1 Isabella, Andy, Bal. 1 1 1.0 1 Hill, Tyreek, Mia. 7 32 4.6 10 1 Smythe, Durham, Mia. 2 1 0.5 1t Hardman, Mecole, K.C. 4 31 7.8 25t 2 Badie, Tyler, Den. 1 0 0.0 0 McFarland, Anthony, Pit. 6 30 5.0 14 0 Beck, Andrew, Den. 2 0 0.0 1 Pittman, Michael, Ind. 3 30 10.0 19 0 Everett, Gerald, LA-C 1 0 0.0 0 Washington, Montrell, Den. 5 30 6.0 19 0 Fejedelem, Clayton, Mia. 1 0 0.0 0 Washington, Montrell, Den. 6 30 5.0 16 0 Granson, Kylen, Ind. 1 0 0.0 0 Bridgewater, Teddy, Mia. 3 27 9.0 11 0 Keenum, Case, Buf. 5 0 0.0 4 Heyward, Connor, Pit. 2 27 13.5 21 0 Keenum, Case, Buf. 5 0 0.0 4 Heyward, Connor, Pit. 2 27 13.5 21 0 Adams, Davante, L.V. 3 -1 -0.3 4 Turner, D.J., L.V. 4 26 6.5 18 0 Allen, Brandon, Cin. 3 -1 -0.3 4 Allen, Brandon, Cin. 3 -1 -0.3 2 Waddle, Jaylen, Mia. 3 26 8.7 9 0 Montgomery, Ty, N.E. 2 -2 -1.0 0 Johnson, Diontae, Pit. 7 25 3.6 8 0 Diggs, Stefon, Buf. 1 -3 -3.0 -3 Ward, Jonathan, Ten. 5 25 5.0 12 0 Valdes-Scantling, Marque, K.C. 1 -3 -3.0 -3 Pickens, George, Pit. 3 24 8.0 12 0 Valdes-Scantling, Marque, K.C. 1 -3 -3.0 -3 Pickens, George, Pit. 4 20 5.0 7 0 Beathard, C.J., Jac. 4 -4 -1.0 -1 Hamler, K.J, Den. 2 23 11.5 14 0 Felton, Demetric, Cle. 1 -4 -4.0 -4 Thompson, Skylar, Mia. 14 21 1.5 9 0 Beathard, C.J., Jac. 4 -4 -1.0 -1 Abdullah, Ameer, L.V. 4 20 5.0 7 0 Woods, Mike, Cle. 1 -5 -5.0 -5 Njoku, David, Cle. 2 -8 -4.0 -2 Davis, Mike, Bal. 8 18 2.3 10 0 Meyers, Jakobi, N.E. 2 -11 -5.5 7 Carter, DeAndre, LA-C 2 -15 -7.5 -5 Johnson, D'Ernest, Cle. 4 17 4.3 7 0 Ricard, Patrick, Bal. 7 16 5.3 19t 1 Carter, Dalay, N.E. 3 16 5.3 19t 1 Allen, Kyle, Hou. 6 13 2.2 5 0 0		19	38	2.0	9	2	
Hill, Tyreek, Mia. 7 32 4.6 10 1 Smythe, Durham, Mia. 2 1 0.5 1t Hardman, Mecole, K.C. 4 31 7.8 25t 2 8 Badie, Tyler, Den. 1 0 0.0 0 0 McFarland, Anthony, Pit. 6 30 5.0 14 0 Beck, Andrew, Den. 2 0 0.0 1 Everett, Gerald, LA-C 1 0 0.0 0 0 Washington, Montrell, Den. 5 30 6.0 19 0 Fejedelem, Clayton, Mia. 1 0 0.0 0 0 Williams, Trayveon, Cin. 6 30 5.0 16 0 Granson, Kylen, Ind. 1 0 0.0 0 0 Williams, Trayveon, Cin. 6 30 5.0 16 0 Granson, Kylen, Ind. 1 0 0.0 0 0 Williams, Trayveon, Cin. 6 30 5.0 16 0 Granson, Kylen, Ind. 1 0 0.0 0 0 Williams, Trayveon, Cin. 6 30 5.0 16 0 Granson, Kylen, Ind. 1 0 0.0 0 0 0 0 0 0 0 0 0 0 0 0 0 0 0		24	33	1.4	9	1	
Hardman, Mecole, K.C. 4 31 7.8 25t 2 * Badie, Tyler, Den. 1 0 0.0 0 McFarland, Anthony, Pit. 6 30 5.0 14 0 Beck, Andrew, Den. 2 0 0.0 1 1 Pittman, Michael, Ind. 3 30 10.0 19 0 Everett, Gerald, LA-C 1 0 0.0 0 Washington, Montrell, Den. 5 30 6.0 19 0 Fejedelem, Clayton, Mia. 1 0 0.0 0 Williams, Trayveon, Cin. 6 30 5.0 16 0 Granson, Kylen, Ind. 1 0 0.0 0 Williams, Trayveon, Cin. 6 30 5.0 16 0 Granson, Kylen, Ind. 1 0 0.0 0 Williams, Trayveon, Cin. 6 30 5.0 16 0 Granson, Kylen, Ind. 1 0 0.0 0 Williams, Myles, Mia. 3 27 9.0 11 0 Keenum, Case, Buf. 5 0 0.0 4 Heyward, Connor, Pit. 2 27 13.5 21 0 Zappe, Bailey, N.E. 10 0 0.0 5 Gaskin, Myles, Mia. 10 26 2.6 10 0 Adams, Davante, L.V. 3 -1 -0.3 4 Turner, D.J., L.V. 4 26 6.5 18 0 Montgomery, Ty, N.E. 2 -2 -1.0 0 Montgomery, Ty, N.E. 2 -2 -1.0 0 Diggs, Stefon, Buf. 1 -3 -3.0 -3 Moore, Skyy, K.C. 3 24 8.0 12 0 Farley, Matthias, L.V. 1 -3 -3.0 -3 Moore, Skyy, K.C. 3 24 8.0 12 0 Waddles-Scantling, Marque, K.C. 1 -3 -3.0 -3 Moore, Skyy, K.C. 3 24 8.0 12 0 Farley, Matthias, L.V. 1 -3 -3.0 -3 Farley, Matthias, L.V. 1 -3 -3.0 -3 Waldes-Scantling, Marque, K.C. 1 -3 -3.0 -3 Waldes-Scantling, Marque, K.C. 1 -3 -5.0 -5 -1.0 -1 Modullah, Ameer, L.V. 4 20 5.0 7 0 Beathard, C.J., Jac. 4 -4 -1.0 -1 Felton, Demetric, Cle. 1 -4 -4.0 -4 Woods, Mike, Cle. 1 -5 -5.0 -5 -5 -1.0 -1 Modullah, Ameer, L.V. 4 20 5.0 7 0 Montgomery, Leader based on most yards gained ** Player that was a rookie in 2022 -15 -7.5 -5 Johnson, D'Ernest, Cle. 4 17 4.3 7 0 Ricard, Patrick, Bal. 7 16 2.3 5 0 Moley, Hou. 6 13 2.2 5 0 Malen, Kyle, Hou. 6 13 2.2 5 0 Malen, Kyle, Hou.		7	32	4.6	10	1	
Pittman, Michael, Ind.         3         30         10.0         19         0         Everett, Gerald, LA-C         1         0         0.0         0           Washington, Montrell, Den.         5         30         6.0         19         0         Fejedelem, Clayton, Mia.         1         0         0.0         0           Williams, Trayveon, Cin.         6         30         5.0         16         0         Granson, Kylen, Ind.         1         0         0.0         0           Bridgewater, Teddy, Mia.         3         27         9.0         11         0         Ceanum, Case, Buf.         5         0         0.0         4           Heyward, Connor, Pit.         2         27         13.5         21         0         Zappe, Balley, N.E.         10         0         0.0         5           Gaskin, Myles, Mia.         10         26         2.6         10         0         Adams, Davante, L.V.         3         -1         -0.3         4           Turner, D.J., L.V.         4         26         6.5         18         0         Allen, Brandon, Cin.         3         -1         -0.3         2           Waddle, Jaylen, Mia.         3         2.6         8.7		4	31	7.8	25t	2	
Washington, Montrell, Den.         5         30         6.0         19         0         Fejedelem, Clayton, Mia.         1         0         0.0         0           Williams, Trayveon, Cin.         6         30         5.0         16         0         Granson, Kylen, Ind.         1         0         0.0         0           Bridgewater, Teddy, Mia.         3         27         9.0         11         0         Keenum, Case, Buf.         5         0         0.0         4           Heyward, Connor, Pit.         2         27         13.5         21         0         Keenum, Case, Buf.         5         0         0.0         4           Heyward, Connor, Pit.         2         27         13.5         21         0         Xeenum, Case, Buf.         5         0         0.0         5           Gaskin, Myles, Mia.         10         26         2.6         10         0         Adams, Davante, L.V.         3         -1         -0.3         4           Turner, D.J., L.V.         4         26         6.5         18         0         Allen, Brandon, Cin.         3         -1         -0.3         2           Waddle, Jylen, Mia.         1         25         5.5         5.0<	McFarland, Anthony, Pit.	6	30	5.0	14	0	Beck, Andrew, Den. 2 0 0.0 1
Williams, Trayveon, Cin.         6         30         5.0         16         0         Granson, Kylen, Ind.         1         0         0.0         0           Bridgewater, Teddy, Mia.         3         27         9.0         11         0         Keenum, Case, Buf.         5         0         0.0         4           Heyward, Connor, Pit.         2         27         13.5         21         0         * Zappe, Bailey, N.E.         10         0         0.0         5           Gaskin, Myles, Mia.         10         26         2.6         10         0         Adams, Davante, L.V.         3         -1         -0.3         4           Turner, D.J., L.V.         4         26         6.5         18         0         Allen, Brandon, Cin.         3         -1         -0.3         2           Waddle, Jaylen, Mia.         3         26         8.7         9         0         Montgomery, Ty, N.E.         2         -2         -1.0         0           Johnson, Diontae, Pit.         7         25         3.6         8         0         Diggs, Stefon, Buf.         1         -3         -3.0         -3           Ward, Jonathan, Ten.         5         25         5.0         12 <td>Pittman, Michael, Ind.</td> <td>3</td> <td>30</td> <td>10.0</td> <td>19</td> <td>0</td> <td>Everett, Gerald, LA-C 1 0 0.0 0</td>	Pittman, Michael, Ind.	3	30	10.0	19	0	Everett, Gerald, LA-C 1 0 0.0 0
Bridgewater, Teddy, Mia.   3   27   9.0   11   0   Keenum, Case, Buf.   5   0   0.0   4     Heyward, Connor, Pit.   2   27   13.5   21   0   * Zappe, Bailey, N.E.   10   0   0.0   5     Gaskin, Myles, Mia.   10   26   2.6   10   0   Adams, Davante, L.V.   3   -1   -0.3   4     Turner, D.J., L.V.   4   26   6.5   18   0   Allen, Brandon, Cin.   3   -1   -0.3   2     Waddle, Jaylen, Mia.   3   26   8.7   9   0   Montgomery, Ty, N.E.   2   -2   -1.0   0     Johnson, Diontae, Pit.   7   25   3.6   8   0   Diggs, Stefon, Buf.   1   -3   -3.0   -3     Ward, Jonathan, Ten.   5   25   5.0   12   0   Farley, Matthias, L.V.   1   -3   -3.0   -3     Moore, Skyy, K.C.   3   24   8.0   12   0   Valdes-Scantling, Marque, K.C.   1   -3   -3.0   -3     More, Skyy, K.C.   3   24   8.0   22   1   Beathard, C.J., Jac.   4   -4   -1.0   -1     Hamler, K.J., Den.   2   23   11.5   14   0   Felton, Demetric, Cle.   1   -4   -4.0   -4     Thompson, Skylar, Mia.   14   21   1.5   9   0   * Brown, Anthony, Bal.   3   -5   -1.7   -1     Watt, Derek, Pit.   9   21   2.3   4   1   Henne, Chad, K.C.   5   -5   -1.0   -1     Abdullah, Ameer, L.V.   4   20   5.0   7   0   Meyers, Jakobi, N.E.   2   -11   -5   -5.0   -5     Davis, Mike, Bal.   8   18   2.3   10   0   Meyers, Jakobi, N.E.   2   -11   -5.5   7     Jones, Zay, Jac.   4   18   4.5   14   0   Meyers, Jakobi, N.E.   2   -11   -5.5   7     Jonnson, D'Ernest, Cle.   4   17   4.3   7   0     Ricard, Patrick, Bal.   7   16   2.3   5   0   Total Marghan, N.E.   3   16   5.3   19t   1   1   1   1   1   1   1   1   1	Washington, Montrell, Den.	5	30	6.0	19	0	Fejedelem, Clayton, Mia. 1 0 0.0 0
Heyward, Connor, Pit.   2   27   13.5   21   0   * Zappe, Bailey, N.E.   10   0   0.0   5	Williams, Trayveon, Cin.	6	30	5.0	16	0	Granson, Kylen, Ind. 1 0 0.0 0
Gaskin, Myles, Mia.         10         26         2.6         10         0         Adams, Davante, L.V.         3         -1         -0.3         4           Turner, D.J., L.V.         4         26         6.5         18         0         Allen, Brandon, Cin.         3         -1         -0.3         2           Waddle, Jaylen, Mia.         3         26         8.7         9         0         Montgomery, Ty, N.E.         2         -2         -1.0         0           Johnson, Diontae, Pit.         7         25         3.6         8         0         Diggs, Stefon, Buf.         1         -3         -3.0         -3           Mord, Jonathan, Ten.         5         25         5.0         12         0         Valdes-Scantling, Marque, K.C.         1         -3         -3.0         -3           Moore, Skyy, K.C.         3         24         8.0         12         0         Valdes-Scantling, Marque, K.C.         1         -3         -3.0         -3           Pickens, George, Pit.         3         24         8.0         22         1         Beathard, C.J., Jac.         4         -4         -1.0         -1           Hamler, K.J, Den.         1         1.5         14							
Turner, D.J., L.V. 4 26 6.5 18 0 Allen, Brandon, Cin. 3 -1 -0.3 2 Waddle, Jaylen, Mia. 3 26 8.7 9 0 Montgomery, Ty, N.E. 2 -2 -1.0 0 Johnson, Diontae, Pit. 7 25 3.6 8 0 Diggs, Stefon, Buf. 1 -3 -3.0 -3 Ward, Jonathan, Ten. 5 25 5.0 12 0 Farley, Mathias, L.V. 1 -3 -3.0 -3 Moore, Skyy, K.C. 3 24 8.0 12 0 Valdes-Scantling, Marque, K.C. 1 -3 -3.0 -3 Pickens, George, Pit. 3 24 8.0 22 1 Beathard, C.J., Jac. 4 -4 -1.0 -1 Hamler, K.J., Den. 2 23 11.5 14 0 Felton, Demetric, Cle. 1 -4 -4.0 -4 Thompson, Skylar, Mia. 14 21 1.5 9 0 Ward, Johnson, Picrok, Pit. 9 21 2.3 4 1 Henne, Chad, K.C. 5 -5 -1.0 -1 Abdullah, Ameer, L.V. 4 20 5.0 7 0 Woods, Mike, Cle. 1 -5 -5.0 -5 Rountree III, Larry, LA-C 13 19 1.5 5 0 Myevers, Jakobi, N.E. 2 -11 -5.5 7 Dones, Zay, Jac. 4 18 4.5 14 0 Myeyers, Jakobi, N.E. 2 -11 -5.5 7 Johnson, D'Ernest, Cle. 4 17 4.3 7 0 Ricard, Patrick, Bal. 7 16 2.3 5 0 Mise, Cle. 1 1 -5 -5.0 Thornton, Tyquan, N.E. 3 16 5.3 19t 1 Thornton, Tyquan, N.E. 3 16 5.3 19t 1 Thornton, Tyquan, N.E. 3 16 5.3 8 9 0 Allen, Kyle, Hou. 6 13 2.2 5 0	Heyward, Connor, Pit.						11 : 3:
Waddle, Jaylen, Mia.         3         26         8.7         9         0         Montgomery, Ty, N.E.         2         -2         -1.0         0           Johnson, Diontae, Pit.         7         25         3.6         8         0         Diggs, Stefon, Buf.         1         -3         -3.0         -3           Ward, Jonathan, Ten.         5         25         5.0         12         0         Farley, Matthias, L.V.         1         -3         -3.0         -3           Moore, Skyy, K.C.         3         24         8.0         22         1         Beathard, C.J., Jac.         4         -4         -1.0         -1           Hamler, K.J., Den.         2         23         11.5         14         0         Felton, Demetric, Cle.         1         -4         -4.0         -4           Thompson, Skylar, Mia.         14         21         1.5         9         0         * Brown, Anthony, Bal.         3         -5         -1.7         -1           Watt, Derek, Pit.         9         21         2.3         4         1         Henne, Chad, K.C.         5         -5         -1.0         -1           Abdullah, Ameer, L.V.         4         20         5.0         7 <td></td> <td>10</td> <td></td> <td></td> <td></td> <td></td> <td></td>		10					
Johnson, Diontae, Pit.         7         25         3.6         8         0         Diggs, Stefon, Buf.         1         -3         -3.0         -3           Ward, Jonathan, Ten.         5         25         5.0         12         0         Farley, Matthias, L.V.         1         -3         -3.0         -3           Moore, Skyy, K.C.         3         24         8.0         22         1         Valdes-Scantling, Marque, K.C.         1         -3         -3.0         -3           Pickens, George, Pit.         3         24         8.0         22         1         Beathard, C.J., Jac.         4         -4         -1.0         -1           Hamler, KJ, Den.         2         23         11.5         14         0         Felton, Demetric, Cle.         1         -4         -4.0         -4           Thompson, Skylar, Mia.         14         21         1.5         9         0         * Brown, Anthony, Bal.         3         -5         -1.7         -1           Watt, Derek, Pit.         9         21         2.3         4         1         Henne, Chad, K.C.         5         -5         -1.0         -1           Abdullah, Ameer, L.V.         4         20         5.0							
Ward, Jonathan, Ten.         5         25         5.0         12         0         Failey, Matthias, L.V.         1         -3         -3.0         -3           Moore, Skyy, K.C.         3         24         8.0         12         0         Valdes-Scantling, Marque, K.C.         1         -3         -3.0         -3           Pickens, George, Pit.         3         24         8.0         22         1         Beathard, C.J., Jac.         4         -4         -1.0         -1           Hamler, K.J. Den.         2         23         11.5         14         0         Felton, Demetric, Cle.         1         -4         -4         -1.0         -1           Hompson, Skylar, Mia.         14         21         1.5         9         0         Brown, Anthony, Bal.         3         -5         -1.7         -1           Watt, Derek, Pit.         9         21         2.3         4         1         Henne, Chad, K.C.         5         -5         -1.0         -1           Abdullah, Ameer, L.V.         4         20         5.0         7         0         Woods, Mike, Cle.         1         -5         -5.0         -5           Pausis, Mike, Bal.         8         18         2.							
Moore, Skyy, K.C.         3         24         8.0         12         0         Valdes-Scantling, Marque, K.C.         1         -3         -3.0         -3           Pickens, George, Pit.         3         24         8.0         22         1         Beathard, C.J., Jac.         4         -4         -1.0         -1           Hamler, KJ, Den.         2         23         11.5         14         0         Felton, Demetric, Cle.         1         -4         -4.0         -4           Thompson, Skylar, Mia.         14         21         1.5         9         0         Brown, Anthony, Bal.         3         -5         -1.7         -1           Watt, Derek, Pit.         9         21         2.3         4         1         Henne, Chad, K.C.         5         -5         -1.0         -1           Abdullah, Ameer, L.V.         4         20         5.0         7         0         *Woods, Mike, Cle.         1         -5         -5.0         -5           Rountree III, Larry, LA-C         13         19         1.5         5         0         Meyers, Jakobi, N.E.         2         -1         -5.5         7           Jones, Zay, Jac.         4         18         4.5							
Pickens, George, Pit.         3         24         8.0         22         1         Beathard, C.J., Jac.         4         -4         -1.0         -1           Hamler, K.J., Den.         2         23         11.5         14         0         Felton, Demetric, Cle.         1         -4         -4.0         -4           Thompson, Skylar, Mia.         14         21         1.5         9         0         * Brown, Anthony, Bal.         3         -5         -1.7         -1           Watt, Derek, Pit.         9         21         2.3         4         1         Henne, Chad, K.C.         5         -5         -1.0         -1           Abdullah, Ameer, L.V.         4         20         5.0         7         0         * Woods, Mike, Cle.         1         -5         -5         -5         -1.0         -1           Abdullah, Ameer, L.V.         4         20         5.0         7         0         * Woods, Mike, Cle.         1         -5         -5         -5         -5         -1.0         -1           Abdullah, Ameer, L.V.         4         1.5         5         0         Meyers, Jakobi, N.E.         2         -1.1         -5.5         7           Value, Mike, Bal. <td></td> <td></td> <td></td> <td></td> <td></td> <td></td> <td></td>							
Hamler, K.J., Den. 2 23 11.5 14 0 Felton, Demetric, Cle. 1 -4 -4.0 -4 Thompson, Skylar, Mia. 14 21 1.5 9 0 *Brown, Anthony, Bal. 3 -5 -1.7 -1 Watt, Derek, Pit. 9 21 2.3 4 1 Henne, Chad, K.C. 5 -5 -5.0 -5 Rountree III, Larry, LA-C 13 19 1.5 5 0 Njoku, David, Cle. 1 -5 -5.0 -5 Njoku, David, Cle. 2 -8 -4.0 -2 Davis, Mike, Bal. 8 18 2.3 10 0 Meyers, Jakobi, N.E. 2 -11 -5.5 7 Jones, Zay, Jac. 4 18 4.5 14 0 Meyers, Jakobi, N.E. 2 -15 -7.5 -5 Johnson, D'Ernest, Cle. 4 17 4.3 7 0 Ricard, Patrick, Bal. 7 16 2.3 5 0 Thornton, Tyquan, N.E. 3 16 5.3 19t 1 Taylor, Trent, Cin. 4 15 3.8 9 0 Allen, Kyle, Hou. 6 13 2.2 5 0							
Thompson, Skylar, Mia. 14 21 1.5 9 0 8 Brown, Anthony, Bal. 35 .1.7 -1 Watt, Derek, Pit. 9 21 2.3 4 1 Henne, Chad, K.C. 551.01 Abdullah, Ameer, L.V. 4 20 5.0 7 0 Woods, Mike, Cle. 155.05 Rountree III, Larry, LA-C 13 19 1.5 5 0 Njoku, David, Cle. 284.02 Davis, Mike, Bal. 8 18 2.3 10 0 Meyers, Jakobi, N.E. 2115.5 7 Jones, Zay, Jac. 4 18 4.5 14 0 Meyers, Jakobi, N.E. 2115.5 7 Carter, DeAndre, LA-C 2157.55 Johnson, D'Ernest, Cle. 4 17 4.3 7 0 Ricard, Patrick, Bal. 7 16 2.3 5 0 Thornton, Tyquan, N.E. 3 16 5.3 19t 1 Taylor, Trent, Cin. 4 15 3.8 9 0 Allen, Kyle, Hou. 6 13 2.2 5 0							
Watt, Derek, Pit.       9       21       2.3       4       1       Henne, Chad, K.C.       5       -5       -1.0       -1         Abdullah, Ameer, L.V.       4       20       5.0       7       0       * Woods, Mike, Cle.       1       -5       -5.0       -5         Rountree III, Larry, LA-C       13       19       1.5       5       0       Njoku, David, Cle.       2       -8       -4.0       -2         Davis, Mike, Bal.       8       18       2.3       10       0       Meyers, Jakobi, N.E.       2       -11       -5.5       7         Johnson, D'Ernest, Cle.       4       17       4.3       7       0       Carter, DeAndre, LA-C       2       -15       -7.5       -5         Ricard, Patrick, Bal.       7       16       2.3       5       0       t = Touchdown: Leader based on most yards gained       * Player that was a rookie in 2022         Taylor, Trent, Cin.       4       15       3.8       9       0       * Player that was a rookie in 2022							
Abdullah, Ameer, L.V. 4 20 5.0 7 0 *Woods, Mike, Cle. 1 -5 -5.0 -5 Rountree III, Larry, LA-C 13 19 1.5 5 0 Njoku, David, Cle. 2 -8 -4.0 -2 Davis, Mike, Bal. 8 18 2.3 10 0 Meyers, Jakobi, N.E. 2 -11 -5.5 7 Jones, Zay, Jac. 4 18 4.5 14 0 Carter, DeAndre, LA-C 2 -15 -7.5 -5 Johnson, D'Ernest, Cle. 4 17 4.3 7 0 Ricard, Patrick, Bal. 7 16 2.3 5 0 t = Touchdown; Leader based on most yards gained Thornton, Tyquan, N.E. 3 16 5.3 19t 1 *Player that was a rookie in 2022*  Taylor, Trent, Cin. 4 15 3.8 9 0 Allen, Kyle, Hou. 6 13 2.2 5 0							
Rountree III, Larry, LA-C 13 19 1.5 5 0 Njoku, David, Cle. 2 -8 -4.0 -2 Davis, Mike, Bal. 8 18 2.3 10 0 Meyers, Jakobi, N.E. 2 -11 -5.5 7 Jones, Zay, Jac. 4 18 4.5 14 0 Johnson, D'Ernest, Cle. 4 17 4.3 7 0 Ricard, Patrick, Bal. 7 16 2.3 5 0 Thornton, Tyquan, N.E. 3 16 5.3 19t 1 Taylor, Trent, Cin. 4 15 3.8 9 0 Allen, Kyle, Hou. 6 13 2.2 5 0							
Davis, Mike, Bal.       8       18       2.3       10       0       Meyers, Jakobi, N.E.       2       -11       -5.5       7         Jones, Zay, Jac.       4       18       4.5       14       0       Carter, DeAndre, LA-C       2       -15       -7.5       -5         Johnson, D'Ernest, Cle.       4       17       4.3       7       0         Ricard, Patrick, Bal.       7       16       2.3       5       0       t = Touchdown; Leader based on most yards gained         Thornton, Tyquan, N.E.       3       16       5.3       19t       1       * Player that was a rookie in 2022         Taylor, Trent, Cin.       4       15       3.8       9       0         Allen, Kyle, Hou.       6       13       2.2       5       0							
Jones, Zay, Jac.       4       18       4.5       14       0       Carter, DeAndre, LA-C       2       -15       -7.5       -5         Johnson, D'Ernest, Cle.       4       17       4.3       7       0         Ricard, Patrick, Bal.       7       16       2.3       5       0       t = Touchdown; Leader based on most yards gained         Thornton, Tyquan, N.E.       3       16       5.3       19t       1       * Player that was a rookie in 2022         Taylor, Trent, Cin.       4       15       3.8       9       0         Allen, Kyle, Hou.       6       13       2.2       5       0							
Johnson, Ď'Ernest, Cle.       4       17       4.3       7       0         Ricard, Patrick, Bal.       7       16       2.3       5       0       t = Touchdown: Leader based on most yards gained         Thornton, Tyquan, N.E.       3       16       5.3       19t       1       * Player that was a rookie in 2022         Taylor, Trent, Cin.       4       15       3.8       9       0         Allen, Kyle, Hou.       6       13       2.2       5       0							
Ricard, Patrick, Bal.       7       16       2.3       5       0       t = Touchdown; Leader based on most yards gained         Thornton, Tyquan, N.E.       3       16       5.3       19t       1       * Player that was a rookie in 2022         Taylor, Trent, Cin.       4       15       3.8       9       0         Allen, Kyle, Hou.       6       13       2.2       5       0							Carter, DeAndre, LA-C 2 -15 -7.5 -5
Thornton, Tyquan, N.E. 3 16 5.3 19t 1 * Player that was a rookie in 2022 Taylor, Trent, Cin. 4 15 3.8 9 0 Allen, Kyle, Hou. 6 13 2.2 5 0							A. Tarahdaran Landarhanad a carata a tarahar
Taylor, Trent, Cin. 4 15 3.8 9 0 Allen, Kyle, Hou. 6 13 2.2 5 0							
Allen, Kyle, Hou. 6 13 2.2 5 0							Piayer that was a rookie in 2022
Engram, Evan, Jac. 2 13 6.5 13 0	Allen, Kyle, Hou.	6	13				



#### 2022 INDIVIDUAL STATISTICS—RUSHING NFC-INDIVIDUAL RUSHERS Att Yards Avg Long TD Att Yards Long TD Avg McCloud, Ray-Ray, S.F. 19.5 71t Barkley, Saguon, NY-G 4 4 Patterson, Jaret, Was. 4.6 Sanders, Miles, Phi. 4.9 40t Blackshear, Raheem, Car. 3.3 Cook, Dalvin, Min. 4.4 81t Homer, Travis, Sea. 3.9 Fields, Justin, Chi. 7.1 67t Ω Goff, Jared, Det. 2.5 McCaffrey, Christian, Car.-S.F. 244 Taylor, Tyrod, NY-G 14 0 Jones, Aaron, G.B. Lance, Trey, S.F. 4.2 Williams, Jamaal, Det. 4.1 Shenault, Laviska Jr., Car. 7.2 41t Walker, Kenneth, Sea. 74t Evans, Darrynton, Chi. Allgeier, Tyler, Atl. 4.9 \* Ridder, Desmond, Atl. 4.0 Pollard, Tony, Dal. 57t 5.2 McSorley, Trace, Ariz 4.1 Foreman, D'Onta, Car. 4.5 Ingram, Keaontay, Ariz Kamara, Alvin, N.O. 4.0 Claypool, Chase, Pit.-Chi. 6.6 Elliott, Ezekiel, Dal. Shaheed, Rashid, N.O. 14.3 Montgomery, David, Chi. 4.0 Clement, Corey, Ariz 3.7 Robinson, Brian, Was. 3.9 Moore, C.J., Det. 27 5 Akers, Cam, LA-R 4.2 Dalton, Andy, N.O. 1.8 Conner, James, Ariz Ebner, Trestan, Chi. Dillon, AJ, G.B. St. Brown, Equanimeous, Chi. 9.0 Hurts, Jalen, Phi. 4.6 Moore, D.J., Car. 5.3 Herbert, Khalil, Chi. 5.7 Vaughn, Ke'Shawn, T.B. 3 1 Jones, Daniel, NY-G 5.9 Kupp, Cooper, LA-R 5.8 Patterson, Cordarrelle, Atl. 4.8 Lamb, CeeDee, Dal. Fournette, Leonard, T.B. 3.5 Jones, Julio, T.B. 9.0 Hill, Taysom, N.O. 6.0 60t Dortch, Greg, Ariz 6.3 Gibson, Antonio, Was. 3.7 Brown, Spencer, Car. 4.8 Swift, D'Andre, Det. 5.5 Webb, Davis, NY-G 6.8 14t White, Rachaad, T.B. 3.7 Williams, Jameson, Det. 40.0 Hubbard, Chuba, Car. Walker, PJ, Car. 6.5 Mariota, Marcus, Atl. 5.2 Washington, Dwayne, N.O. 3.5 Murray, Kyler, Ariz 6.2 Pettis, Dante, Chi. 18.5 Huntley, Caleb, Atl. 4.8 McCoy, Colt, Ariz 2.6 Smith, Geno, Sea. 5.4 Raymond, Kalif, Det. 5.1 Penny, Rashaad, Sea. 6.1 41t \* Howell, Sam, Was. 7.0 Benjamin, Eno, Ariz-Hou.-N.O. 77 4.1 Atwell, Tutu, LA-R 3.8 11t Henderson, Darrell, LA-R Garoppolo, Jimmy, S.F. 1.4 Mattison, Alexander, Min. 3.8 Wolford, John, LA-R 4.0 Mitchell, Elijah, S.F. 6.2 Taylor, Patrick, G.B. 3.1 Mason, Jordan, S.F. 6.0 McLaurin, Terry, Was. 4.1 Gainwell, Kenneth, Phi. 4.5 Bernard, Giovani, T.B. 3.5 Ingram, Mark, N.O. 3.8 Coleman, Tevin, S.F. 2.2 Samuel, Deebo, S.F. 5.5 Juszczyk, Kyle, S.F. 3.7 Breida, Matt, NY-G 4.1 Rogers, Armani, Was. 13.0 Scott. Boston. Phi. 4.0 Thompkins, Deven, T.B. 13.0 Samuel, Curtis, Was. Reagor, Jalen, Min. 6.3 Dallas, DeeJay, Sea. 5.3 Jefferson, Justin, Min. 6.0 Prescott, Dak, Dal. 4.0 Johnson, David, N.O. 2.0 Jackson, Justin, Det. Jones, Tony, N.O.-Sea. 2.4 Davis, Malik, Dal. 4.2 23t Aiyuk, Brandon, S.F. 11.5 Williams, Jonathan, Was. 4.1 Rivers, Ronnie, LA-R 2.3 Brightwell, Gary, NY-G 4.5 \* Chandler, Ty, Min. 3.3 Williams, Kyren, LA-R 4.0 Sermon, Trey, Phi. 9.5 Williams, Avery, Atl. 5.0 Skowronek, Ben, LA-R 17.0 17t Darnold, Sam, Car. 4.1 Turpin, KaVontae, Dal. 5.7 Jones, Velus, Chi. 11.4 42t Winston, Jameis, N.O. 3.2 Reynolds, Craig, Det. 4.4 Brown, Dyami, Was. 15.0 4.9 Williams, Darrel, Ariz Cooper, Pharoh, Ariz 3.8 Davis-Price, Tyrion, S.F. 2.9 Nwangwu, Kene, Min. 1.6 Cousins, Kirk, Min. 3.1 Purdy, Brock, S.F. 0.6 Heinicke, Taylor, Was. 3 4 Doubs, Romeo, G.B. 11.0 McKissic, J.D., Was. 4.3 Eskridge, D'Wayne, Sea. 5.0 St. Brown, Amon-Ra, Det. 10.6 Gray, Danny, S.F. 9.0 Rodgers, Aaron, G.B. 2.8 Kmet. Cole. Chi. 4.5 Perkins, Bryce, LA-R 4.7 Prentice, Adam, N.O. 2.3 Mayfield, Baker, Car.-LA-R Stafford, Matthew, LA-R 0.7 Wentz, Carson, Was. 3.9 Bonnafon, Reggie, Was. Brown, Malcolm, LA-R 4.5 23t Miller, Scott, T.B. 8.0 Powell, Brandon, LA-R 4.7 Mullens, Nick, Min. 2.0 Watson, Christian, G.B. 11 4 46t





#### 2022 INDIVIDUAL/TEAM STATISTICS—RUSHING TD AMERICAN FOOTBALL CONFERENCE—RUSHING Att Yards Avg Long Siemian, Trevor, Chi. 4 8 2.0 0 6 Long Avg TD Att Yards Ham, C.J., Min. 4 7 1.8 3t 2 Baltimore 526 2720 5.2 79t 14 Hill, Kylin, G.B. 7.0 7 0 Cleveland 532 2490 4.7 41t 19 Peterman, Nathan, Chi. 7 Λ 3.5 6 Buffalo 430 2232 5.2 44 15 Zaccheaus, Olamide, Atl. 7 3.5 0 13 Tennessee 487 2131 4.4 56 16 James, Richie, NY-G 3.0 6 0 Jacksonville 448 2116 4.7 62t 16 Osborn, K.J., Min. 3 6 2.0 5 0 Pittsburah 500 2073 41 36 16 Rush, Cooper, Dal. 6 0.7 0 86t 6 Las Vegas 428 2059 12 48 Blough, David, Ariz Kansas City 1970 18 Λ 1.3 4 417 4.7 52 Godwin, Chris, T.B. 1.7 Denver 444 1935 4.4 52 11 Indianapolis 439 1866 4.3 Goodwin, Marquise, Sea. 66t 5 2.5 Λ New England 12 425 1812 4.3 Cabinda, Jason, Det. 4 4.0 4 0 390 1686 Miami 4.3 67 12 Igwebuike, Godwin, Sea. 4 1.3 0 3 N.Y. Jets 1686 405 62t 13 4.2 Thielen, Adam, Min. 4 4.0 4 0 Cincinnati 399 1528 3.8 40 14 Bellore, Nick, Sea. 3 3.0 3 0 L.A. Chargers 404 1524 3.8 72t 15 Johnson, Josh, S.F. 3 1.5 4 Λ 398 Houston 1476 Minshew, Gardner, Phi. 0.4 3 **AFC Total** 218 7072 31304 4.4 86t Bellinger, Daniel, NY-G 2 2.0 2t 1 AFC Average 442.0 1956.5 4.4 13.6 2 2 Chandler, Sean, Car. 2.0 0 Darden, Jaelon, T.B. 2 2.0 2 0 Hendershot, Peyton, Dal. 2 20 2t 1 NATIONAL FOOTBALL CONFERENCE—RUSHING Mooney, Darnell, Chi. 2 2.0 2 0 Smith, Keith, Atl. 2 2.0 2 Avg TD Att Yards Long N Chicago 3014 5.4 Williams, Damien, Atl. 2 1.0 2 0 558 67t 18 Atlanta 559 2718 4.9 44 17 Brown, Marguise, Ariz 1 1.0 0 1 N.Y. Giants 520 2519 4.8 21 Howard, Jordan, N.O. 1 1.0 0 Philadelphia 544 2509 4.6 42 32 Watkins, Quez, Phi. 1 0.3 0 San Francisco 504 2360 4.7 71t 20 Λ 0.0 Anger, Bryan, Dal. 0 Λ Dallas 531 2298 57t 24 4.3 Franks, Feleipe, Atl. 0 0.0 0 0 Carolina 483 2210 4.6 60 16 Lazard, Allen, G.B. 0 0.0 1 0 Detroit 480 2179 4.5 58 23 Leavitt, Dallin, G.B. 0 0.0 0 0 Washington 538 2143 4.0 33 Pascal, Zach, Phi. 0 0.0 0 0 Green Bay 456 2113 46t 12 4.6 Brady, Tom, T.B. -1 0.0 2 74t 12 Seattle 425 2042 48 Love, Jordan, G.B. -1 -1.0 0 New Orleans 465 1982 43 60t 12 Robinson, Wan'Dale, NY-G -1 -0.5 Λ Arizona 434 1873 43 45 15 Smith-Marsette, Ihmir, Chi. -1 -1.0 0 L.A. Rams 411 1661 4.0 42 15 Minnesota Boyle, Tim, Chi. -2 -1.0 -1 0 404 1661 4.1 81t 18 Tampa Bay 386 1308 3 4 35 5 Gillan, Jamie, NY-G -3 -1.5 0 0 NFC Total 7698 34590 269 Sudfeld, Nate, Det. 4.5 -4 -0.8 0 0 NFC Average 481.1 2161.9 4.5 16.8 -0.8 Moore, Rondale, Ariz -5 9 0 Dotson, Jahan, Was. -7 -3.5 3 0 League Total 14770 65894 487 Perriman, Breshad, T.B. 0 -7 0 -3.5 League Average 461.6 2059.2 4.5 15.2 Dickson, Michael, Sea. -18 -9.0 -8 0 t = Touchdown; Leader based on most yards gained Player that was a rookie in 2022



# 2022 INDIVIDUAL STATISTICS—PASSING

#### **PASSING**

HIGHEST RATING

AFC: 105.5 Tua Tagovailoa, Miami

NFC: 103.0 Jimmy Garoppolo, San Francisco

#### COMPLETION PERCENTAGE

NFC: 69.8 Geno Smith, Seattle AFC: 68.3 Joe Burrow, Cincinnati

#### ATTEMPTS

NFC: 733 Tom Brady, Tampa Bay AFC: 699 Justin Herbert, L.A. Chargers

#### COMPLETIONS

NFC: 490 Tom Brady, Tampa Bay AFC: 477 Justin Herbert, L.A. Chargers

#### YARDS

AFC: 5250 Patrick Mahomes, Kansas City NFC: 4694 Tom Brady, Tampa Bay

## YARDS, GAME

AFC: 481 Joe Burrow, Cincinnati vs. Atlanta,
Oct. 23 (34-42, three TD)

NFC: 460 Kirk Cousins, Minnesota vs. Indianapolis, Dec. 17 (34-54, four TD) - (OT)

#### LONGEST

AFC: 98 Josh Allen (to Gabe Davis),

Buffalo vs. Pittsburgh, Oct. 9 - TD NFC: 81 Jared Goff (to T.J. Hockenson),

Detroit vs. Seattle, Oct. 2

### YARDS PER ATTEMPT

AFC: 8.87 Tua Tagovailoa, Miami NFC: 8.05 Jalen Hurts, Philadelphia

### TOUCHDOWN PASSES

AFC: 41 Patrick Mahomes, Kansas City NFC: 30 Geno Smith, Seattle

TOUCHDOWN PASSES, GAME

AFC: 6 Tua Tagovailoa, Miami at Baltimore,

Sept. 18 (36-50, 469 yards)

NFC: 4 Carson Wentz, Washington vs. Jacksonville,

Sept. 11 (27-41, 313 yards)
4 Jared Goff, Detroit vs. Washington,

Sept. 18 (20-34, 256 yards)
4 Jared Goff, Detroit vs. Seattle,

Oct. 2 (26-39, 378 yards)

4 Andy Dalton, New Orleans at Arizona, Oct. 20 (30-47, 361 yards)

Oct. 20 (30-47, 361 yards)
4 Jalen Hurts, Philadelphia vs. Pittsburgh.

Oct. 30 (19-28, 285 yards)

Jimmy Garoppolo, San Francisco at Arizona,

Nov. 21 (20-29, 228 yards)

4 Kirk Cousins, Minnesota vs. Indianapolis, Dec. 17 (34-54, 460 yards) - (OT)

#### LOWEST INTERCEPTION PERCENTAGE

AFC: 1.4 Trevor Lawrence, Jacksonville NFC: 1.1 Daniel Jones, N.Y. Giants

#### TEAM CHAMPION (MOST NET YARDS)

AFC: 5062 Kansas City NFC: 4586 Tampa Bay

### NFL TOP 10 PASSERS

			Pct		Avg		Pct			Pct		Yds	Rating
	Att	Comp	Comp	Yds	Gain	TD	TD	Long	Int	Int	Sack	Lost	Points
Tagovailoa, Tua, Mia.	400	259	64.8	3548	8.87	25	6.3	84t	8	2.0	21	163	105.5
Mahomes, Patrick, K.C.	648	435	67.1	5250	8.10	41	6.3	67	12	1.9	26	188	105.2
Garoppolo, Jimmy, S.F.	308	207	67.2	2437	7.91	16	5.2	57t	4	1.3	18	100	103.0
Hurts, Jalen, Phi.	460	306	66.5	3701	8.05	22	4.8	68	6	1.3	38	231	101.5
Smith, Geno, Sea.	572	399	69.8	4282	7.49	30	5.2	54	11	1.9	46	348	100.9
Burrow, Joe, Cin.	606	414	68.3	4475	7.38	35	5.8	60t	12	2.0	41	259	100.8
Goff, Jared, Det.	587	382	65.1	4438	7.56	29	4.9	81	7	1.2	23	156	99.3
Allen, Josh, Buf.	567	359	63.3	4283	7.55	35	6.2	98t	14	2.5	33	162	96.6
Dalton, Andy, N.O.	378	252	66.7	2871	7.60	18	4.8	64	9	2.4	25	189	95.2
Lawrence, Trevor, Jac.	584	387	66.3	4113	7.04	25	4.3	59t	8	1.4	27	184	95.2





# AMERICAN FOOTBALL CONFERENCE—PASSING

			Pct	Gross		Yds	Net	Yds/	Yards/		Pct			Pct
	Att	Comp	Comp	Yards	Sacked	Lost	Yards	Att	Comp	TD	TD	Long	Int	Int
Kansas City	651	435	66.8	5250	26	188	5062	8.06	12.07	41	6.30	67	12	1.8
L.A. Chargers	711	485	68.2	4791	39	207	4584	6.74	9.88	26	3.66	55	10	1.4
Miami	584	368	63.0	4765	35	254	4511	8.16	12.95	30	5.14	84t	15	2.6
Cincinnati	610	418	68.5	4520	44	280	4240	7.41	10.81	35	5.74	60t	12	2.0
Buffalo	574	361	62.9	4291	33	162	4129	7.48	11.89	35	6.10	98t	14	2.4
Las Vegas	586	359	61.3	4182	35	248	3934	7.14	11.65	28	4.78	60t	17	2.9
Jacksonville	596	394	66.1	4148	28	189	3959	6.96	10.53	25	4.19	59t	9	1.5
N.Y. Jets	627	357	56.9	4040	42	317	3723	6.44	11.32	15	2.39	79	14	2.2
Denver	571	345	60.4	4007	63	415	3592	7.02	11.61	18	3.15	67t	15	2.6
Indianapolis	604	398	65.9	3854	60	422	3432	6.38	9.68	17	2.81	49	20	3.3
New England	540	358	66.3	3815	41	279	3536	7.06	10.66	19	3.52	53	14	2.6
Cleveland	540	335	62.0	3710	44	266	3444	6.87	11.07	19	3.52	55	12	2.2
Pittsburgh	571	364	63.7	3661	38	250	3411	6.41	10.06	12	2.10	57	14	2.5
Houston	579	352	60.8	3642	38	298	3344	6.29	10.35	20	3.45	58	19	3.3
Tennessee	456	285	62.5	3227	49	313	2914	7.08	11.32	16	3.51	69	11	2.4
Baltimore	488	300	61.5	3202	38	162	3040	6.56	10.67	19	3.89	75t	13	2.7
AFC Total	9288	5914		65105	653	4250	60855			375		98t	221	
AFC Average	580.5	369.6	63.7	4069.1	40.8	265.6	3803.4	7.01	11.01	23.4	4.0		13.8	2.4

# NATIONAL FOOTBALL CONFERENCE—PASSING

	Att	Comp	Pct Comp	Gross Yards	Sacked	Yds Lost	Net Yards	Yds/ Att	Yards/ Comp	TD	Pct TD	Long	Int	Pct Int
Minnesota	672	448	66.7	4818	47	334	4484	7.17	10.75	30	4.46	66	15	2.2
Tampa Bay	751	499	66.4	4746	22	160	4586	6.32	9.51	26	3.46	63t	10	1.3
Detroit	588	383	65.1	4444	24	163	4281	7.56	11.60	29	4.93	81	7	1.2
Philadelphia	536	350	65.3	4364	44	259	4105	8.14	12.47	25	4.66	78t	9	1.7
Seattle	573	399	69.6	4282	46	348	3934	7.47	10.73	30	5.24	54	12	2.1
San Francisco	512	338	66.0	4049	31	193	3856	7.91	11.98	30	5.86	57t	9	1.8
New Orleans	512	338	66.0	3969	38	277	3692	7.75	11.74	24	4.69	68t	14	2.7
Arizona	664	433	65.2	3966	46	340	3626	5.97	9.16	17	2.56	77t	17	2.6
Dallas	556	355	63.8	3911	27	175	3736	7.03	11.02	28	5.04	68t	18	3.2
Green Bay	563	364	64.7	3890	32	258	3632	6.91	10.69	27	4.80	63t	12	2.1
Washington	554	344	62.1	3783	48	311	3472	6.83	11.00	24	4.33	75t	16	2.9
L.A. Rams	531	347	65.3	3506	59	398	3108	6.60	10.10	16	3.01	75t	15	2.8
N.Y. Giants	520	346	66.5	3431	49	274	3157	6.60	9.92	17	3.27	65t	6	1.2
Carolina	457	267	58.4	3246	36	250	2996	7.10	12.16	16	3.50	75t	13	2.8
Atlanta	415	257	61.9	2927	37	228	2699	7.05	11.39	17	4.10	75t	9	2.2
Chicago	377	223	59.2	2598	58	379	2219	6.89	11.65	19	5.04	56	15	4.0
NFC Total	8781	5691		61930	644	4347	57583			375		81	197	
NFC Average	548.8	355.7	64.8	3870.6	40.3	271.7	3598.9	7.05	10.88	23.4	4.3		12.3	2.2
League Total	18069	11605		127035	1297	8597	118438	 7.02	 10.0F	750			418	
League Average	564.7	362.7	64.2	3969.8	40.5	268.7	3701.2	7.03	10.95	<b>2</b> 5.4	4.2		13.1	2.3





#### 2022 INDIVIDUAL STATISTICS—PASSING AFC-INDIVIDUAL PASSERS Pct Avg Pct Pct Yds Rating Comp TD TD Att Comp Yds Gain Long Int Int Sack Lost **Points** 259 3548 105.5 Tagovailoa, Tua, Mia. 400 64.8 8.87 25 6.3 84t 8 2.0 21 163 Mahomes, Patrick, K.C. 648 435 67.1 5250 41 67 19 26 188 105.2 8.10 6.3 Burrow, Joe, Cin. 606 414 68.3 4475 7.38 35 5.8 60t 12 2.0 259 100.8 41 Allen, Josh, Buf. 567 359 63.3 4283 7.55 35 6.2 98t 14 2.5 33 162 96.6 Lawrence, Trevor, Jac. 584 387 66.3 4113 7.04 25 4.3 59t 8 1.4 27 184 95.2 Tannehill, Ryan, Ten. 325 212 65.2 2536 7.80 13 4.0 69 1.8 33 238 94.6 6 Herbert, Justin, LA-C 699 477 4739 55 38 206 93.2 68.2 6.78 25 3.6 10 1.4 Jackson, Lamar, Bal. 326 203 17 114 91.1 62.3 2242 6.88 5.2 75t 7 2.1 26 88.9 Brissett, Jacoby, Cle. 369 236 64.0 2608 7 07 12 3.3 55 6 16 24 160 Carr, Derek, L.V. 502 305 60.8 3522 7.02 24 4.8 60 14 2.8 27 191 86.3 Jones, Mac, N.E. 442 288 65.2 2997 6.78 14 3.2 48t 11 2.5 231 84.8 34 Wilson, Russell, Den. 483 292 60.5 3524 7.30 16 3.3 67t 11 23 55 368 84.4 83.9 Ryan, Matt, Ind. 461 309 67.0 3057 6.63 3.0 45 13 2.8 38 287 61.0 Mills, Davis, Hou. 479 292 3118 17 244 78.8 6.51 3.5 58 15 3.1 31 Pickett, Kenny, Pit. 389 245 63.0 2404 6.18 1.8 57 9 2.3 27 182 76.7 Wilson, Zach, NYJ 242 2.5 79 7 2.9 23 175 132 54.5 1688 6.98 6 72.8 (Nonqualifiers) 103.5 Daniel, Chase, LA-C 12 8 66.7 52 4.33 8.3 13 0 0.0 1 1 1 100.9 Zappe, Bailey, N.E. 92 65 70.7 781 8.49 5 5.4 53 3 3.3 6 40 5.0 0 99.6 Driskel, Jeff. Hou. 20 70.0 108 5 40 28t 14 1 0.0 2 13 Stidham, Jarrett, L.V. 83 53 63.9 656 7.90 4 4.8 60t 3 3.6 7 47 89.2 79 49 62.0 683 5.1 7 85.6 Bridgewater, Teddy, Mia. 8.65 4 64 4 5.1 45 Streveler, Chris, NYJ 15 10 66.7 90 6.00 0 0.0 30 0 0.0 0 0 82.6 Trubisky, Mitchell, Pit. 180 117 65.0 1252 6.96 4 2.2 45 5 2.8 11 68 81.1 2.9 Watson, Deshaun, Cle. 170 99 58.2 1102 6.48 4.1 46t 5 20 106 79 1 Huntley, Tyler, Bal. 75 67.0 5.88 2 1.8 40 3 2.7 7 34 77.2 112 658 573 3 47 3 87 Ehlinger, Sam, Ind. 101 64 63.4 5.67 3.0 3.0 14 76.1 White, Mike, NYJ 175 103 58.9 1192 6.81 3 1.7 60 4 2.3 9 76 75.7 Flacco, Joe, NYJ 191 110 57.6 1051 5.50 5 2.6 3 10 75.2 66t 1.6 66 Dobbs, Joshua, Ten. 68 40 58.8 411 6.04 2 2.9 39 2 2.9 6 26 73.8 Rypien, Brett, Den. 88 53 60.2 483 5.49 2 2.3 45 4 4.5 8 47 63.8 Thompson, Skylar, Mia. 57 1 534 5.09 29 105 60 1 32 3 6 40 622 Allen, Kyle, Hou. 78 46 59.0 416 5.33 2 2.6 39 4 5.1 5 41 60.6 Brown, Anthony, Bal. 49 22 44.9 0 0.0 47 2 5 48.2 302 6.16 4.1 14 Willis, Malik, Ten. 61 31 50.8 276 4.52 0 0.0 48 3 49 10 49 42.8 Foles, Nick, Ind. 42 25 59.5 224 5.33 0 0.0 49 4 9.5 8 48 34.3 Beathard, C.J., Jac. 11 63.6 35 3.18 0 0.0 11 1 9.1 1 5 30.5 (Fewer than 10 attempts) Adams, Davante, L.V. 0 0 0 1 10 -1.0 Allen, Brandon, Cin. 3 3 100.0 22 7.33 0 0.0 13 0 0.0 1 0 97.2 Berrios, Braxton, NY,J. 1 100.0 2 2.00 1 100.0 2t 0 0.0 0 0 118.8 Boyd, Tyler, Cin. 100.0 23 23.00 0 0.0 23 0 0.0 12 118.8 Burkhead, Rex, Hou. 0.0 0 0 0.00 0 0 0.0 0 0 39 6 1 0.0 ---Chase, Ja'Marr, Cin. 0 0 0 0 0 9 -1.0 Claypool, Chase, Pit. 1 100.0 1.00 1 100.0 11 0 0.0 0 0 118.8 1 Cooper, Amari, Cle. 1 0 0.0 0 0.00 0 0.0 1 100.0 0 0 0.0 Dorsett, Phillip, Hou. 1 0 0.0 0 0.00 0 0.0 0 0.0 0 0 39.6 Harris, Najee, Pit. 1 1 100.0 4 4.00 0 0.0 4 0 0.0 0 0 83.3 Henne, Chad, K.C. 0.0 0.00 n 0.0 0.0 39.6 2 118.8 Henry, Derrick, Ten. 2 100.0 4 2.00 1 50.0 31 0 0.0 0 0 Hollins, Mack, L.V. 100.0 4 4.00 0 0.0 0 0.0 0 0 83.3 Hover, Brian, N.E. 6 5 83.3 37 6 17 0 0.0 27 0 0.0 8 92.4 Keenum, Case, Buf. 7 2 28.6 8 1.14 0 0.0 5 0 0.0 0 0 39.6 Kirk, Christian, Jac. 0 0.0 0 0.00 0 0.0 0 0.0 0 0 39.6 Mann, Braden, NYJ 2 50.0 17 8 50 0 0.0 17 0 0.0 0 792 1 0 Proche, James, Bal. 0 0.0 0 0.00 0 0.0 1 100.0 0 0.0 Townsend, Tommy, K.C. 1 n 0.00 n 0.0 Λ n n 39.6 Λ 0.0 0.0

#### t = Touchdown

Wilson, Ced, Mia.

Wilson, Garrett, NYJ

0

0

0

0.0



0

0.00

0

0.0

0

-1.0

39.6

0

0.0

Leader based on rating points, minimum 224 attempts

Player that was a rookie in 2022



			202	2 IIVI	ועוע	יטע	AL	SIAI	12	HCS	)—P	1221	NG
NFC—INDIVIDUAL PASSERS													
Garoppolo, Jimmy, S.F. Hurts, Jalen, Phi. Smith, Geno, Sea. Goff, Jared, Det. Dalton, Andy, N.O. Jones, Daniel, NY-G Cousins, Kirk, Min. Prescott, Dak, Dal. Rodgers, Aaron, G.B. Brady, Tom, T.B. Heinicke, Taylor, Was. Mariota, Marcus, Atl. Stafford, Markhew, LA-R Murray, Kyler, Ariz Fields, Justin, Chi. Wentz, Carson, Was. Mayfield, Baker, CarLA-R	Att 308 460 572 587 378 472 643 394 542 733 259 300 303 390 318 276 335	Comp 207 306 399 382 252 317 424 261 350 490 161 184 206 259 192 172 201	Pct Comp 67.2 66.5 69.8 65.1 66.7 67.2 65.9 66.2 64.8 62.2 61.3 68.0 66.4 60.4 62.3 60.0	Yds 2437 3701 4282 4438 2871 3205 4547 2860 3695 4694 1859 2219 2087 2368 2242 1755 2163	Avg Gain 7.91 8.05 7.49 7.56 7.60 6.79 7.07 7.26 6.82 6.40 7.18 7.40 6.89 6.07 7.05 6.36	TD 16 22 30 29 18 15 29 23 26 25 12 15 10 14 17 11	Pct TD 5.2 4.8 5.2 4.9 4.8 3.2 4.5 5.8 4.6 5.0 3.3 3.6 5.3 4.0 3.0	Long 57t 68 54 81 64 65t 66 68t 58t 63t 61 75t 75t 38t 56 75t	Int 4 6 11 7 9 5 14 15 12 9 6 9 8 7 11 9 8	Pct Int 1.3 1.3 1.9 1.2 2.4 1.1 2.2 3.8 2.2 1.2 2.3 3.0 2.6 1.8 3.5 3.3 2.4	Sack 18 38 46 23 25 44 46 20 32 22 19 28 29 25 55 26 36	Yds Lost 100 231 348 156 189 243 329 126 258 160 141 195 208 192 359 159 217	Rating Points 103.0 9 101.5 100.9 99.3 95.2 92.5 91.1 90.7 89.6 88.2 87.4 87.2 85.2 80.2 79.0
(Nonqualifiers) Hill, Taysom, N.O. Love, Jordan, G.B. Purdy, Brock, S.F. Mullens, Nick, Min. Darnold, Sam, Car. Ridder, Desmond, Atl. Minshew, Gardner, Phi. Howell, Sam, Was. Blough, David, Ariz Rush, Cooper, Dal. Winston, Jameis, N.O. Walker, P.J. Car. McCoy, Colt, Ariz Siemian, Trevor, Chi. Webb, Davis, NY-G Peterman, Nathan, Chi. Wolford, John, LA-R Lance, Trey, S.F. Perkins, Bryce, LA-R McSorley, Trace, Ariz	19 21 170 25 140 115 76 19 58 162 115 106 132 26 40 25 62 31 34 83	13 14 114 21 82 73 44 11 38 94 73 63 90 15 23 14 38 90 15 23	68.4 66.7 67.1 84.0 58.6 63.5 57.9 65.5 58.0 63.5 59.4 68.2 57.7 57.5 56.0 61.3 45.9 54.2	240 195 1374 224 1143 708 663 169 402 1051 858 731 780 184 168 139 390 194 161 412	12.63 9.29 8.08 8.96 8.16 6.16 8.72 8.89 7.46 6.90 5.91 7.08 4.20 5.56 6.29 6.26 4.74 4.96	2 1 13 1 7 2 3 1 1 2 5 4 4 3 1 1 1 1 1 1 1 1 1 1 1 1 1 1 1 1 1	10.5 4.8 7.6 4.0 5.0 1.7 3.9 5.3 3.4 3.1 3.5 2.8 0.8 3.8 2.5 4.0 0.0 2.9 0.0	68t 63t 54t 37 52 40 78t 52 77t 46 51 62t 47 33 25t 28 30 44 20	0 0 4 1 3 0 3 3 1 2 2 3 3 5 3 3 3 1 0 1 3 3 1 2 2 5	0.0 0.0 2.4 4.0 2.1 0.0 3.9 5.3 3.4 1.9 4.3 2.8 2.3 3.8 0.0 4.0 4.8 3.2 5.9 6.0	2 0 11 0 10 9 6 3 5 7 11 7 13 2 0 1 7 2 6 3	14 0 84 0 78 33 28 11 24 49 74 46 97 14 0 6 49 9 50 27	146.3 112.2 107.3 100.7 92.6 86.4 83.0 82.7 80.0 79.5 78.0 76.6 76.4 75.8 68.6 64.6 55.0 53.7
(Fewer than 10 attempts) Boyle, Tim, Chi. Cager, Lawrence, NY-G Cook, Dalvin, Min. Dallas, DeeJay, Sea. Dixon, Riley, LA-R Eason, Jacob, Car. Fournette, Leonard, T.B. Fox, Jack, Det. Gabbert, Blaine, T.B. Gillan, Jamie, NY-G Jefferson, Justin, Min. Johnson, Josh, S.F. Kupp, Cooper, LA-R Lee, Andy, Ariz McCaffrey, Christian, S.F. Sudfeld, Nate, Det. Taylor, Tyrod, NY-G Trask, Kyle, T.B. Wright, Ryan, Min.	8 0 0 1 2 5 1 1 8 0 2 2 1 1 1 0 8 9 9	2 0 0 0 2 3 3 0 1 1 6 0 2 1 1 0 0 1 0 1 0 0 1 0 1 0 1 0 1 0 0 1 0 1 0 0 0 0 1 0	25.0  0.0 100.0 60.0 0.0 100.0 75.0  100.0 50.0 100.0 100.0 33.3 50.0	33 0 0 0 18 59 0 6 29 0 34 10 0 4 34 0 5 5 8	4.13  0.00 9.00 11.80 0.00 6.00 3.63  17.00 5.00 0.00 34.00  7.25 2.56 6.50	0 0 0 0 0 0 0 0 0 0 0 0 0 0 0 0 0 0 0	0.0  0.0 0.0 0.0 0.0 12.5  0.0 0.0 100.0 12.5  12.5 0.0	17 12 49 6 13 23 10 4 34t 19 13	2 0 0 1 1 0 0 0 0 0 0 0 0 0 0 0 0 0 0 0	25.0  100.0 0.0 20.0 100.0 0.0 0.0 0.0 0.0 0.0 0.0 12.5 0.0	0 1 1 0 0 0 0 0 0 0 0 0 0 0 0 0 0 0 0 0	0 2 5 0 0 0 0 0 0 0 0 0 0 0 0 0 0 0 0 0	4.7 -1.0 -1.0 0.0 104.2 61.7 0.0 91.7 119.3 -1.0 118.8 64.6 39.6 83.3 -1.0 94.8 42.4 70.8

t = Touchdown; Leader based on rating points, minimum 224 attempts \* Player that was a rookie in 2022






202	22 II	NDIVIDUAL STATISTICS-	-PASS RECEIVII	NG
		EIVING	NFL TOP 10 RECEIVERS BY	YARD:
NFC: AFC:	128 119	Justin Jefferson, Minnesota Tyreek Hill, Miami	Jefferson, Justin, Min. 1 Hill, Tyreek, Mia. 1 Adams, Davante, L.V. 1	1809 1710 1516
RECEPT	TIONS, G	SAME		1496
NFC:	14	Marquise Brown, Arizona vs. L.A. Rams, Sept. 25 (140 yards, 0 TD)	Lamb, CeeDee, Dal. 1	1429 1359 1356
	14	Cooper Kupp, L.A. Rams at San Francisco, Oct. 3 (122 yards, 0 TD)	Kelce, Travis, K.C. Smith, DeVonta, Phi.	1338 1196
AFC:	13	Michael Pittman, Indianapolis vs. Jacksonville, Oct. 16 (134 yards, 0 TD)	McLaurin, Terry, Was.  AFC—INDIVIDUAL RECEIVE	1191 DC
YARDS	1000	1 P 1 M M I	AI C—INDIVIDUAL RECEIVE	No
NFC:	1809	Justin Jefferson, Minnesota		Hil
AFC:	1710	Tyreek Hill, Miami	647 Kelce, Travis, K.C.	110
YARDS,		Institution Infference Missessets at Datasit	Diggs, Stefon, Buf.	108
NFC:	223	Justin Jefferson, Minnesota at Detroit,	Ekeler, Austin, LA-C	107 100
AFC:	190	Dec. 11 (11 receptions, 0 TD) Tyreek Hill, Miami at Baltimore,	Adams, Davante, L.V. Pittman, Michael, Ind.	99
AFC.	190	Sept. 18 (11 receptions, two TD)	Chase, Ja'Marr, Cin.	87
LONGE	ST	Sept. 10 (11 receptions, two 1D)	Johnson, Diontae, Pit.	86
AFC:	98	Gabe Davis (from Josh Allen),	Kirk, Christian, Jac.	84
711 0.	70	Buffalo vs. Pittsburgh, Oct. 9 - TD	* Wilson, Garrett, NYJ	83
NFC:	81	T.J. Hockenson (from Jared Goff),	Jones, Zay, Jac.	82
141 0.	01	Detroit vs. Seattle, Oct. 2	Cooper, Amari, Cle. Smith-Schuster, JuJu, K.C.	78 78
		Donon von Ocalino, Och E	Waddle, Jaylen, Mia.	75
YARDS	PFR RF	CEPTION	Higgins, Tee, Cin.	74
AFC:	18.1		Andrews, Mark, Bal.	73
NFC:	17.0	•	Engram, Evan, Jac.	73
			Palmer, Josh, LA-C	72 69
TOUCH	DOWNS		Stevenson, Rhamondre, N.E. Jeudy, Jerry, Den.	67
AFC:	14	Davante Adams, Las Vegas	Meyers, Jakobi, N.E.	67
NFC:	11	A.J. Brown, Philadelphia	Allen, Keenan, LA-C	66
	11	George Kittle, San Francisco	Sutton, Courtland, Den.	64
			Williams, Mike, LA-C	63
		S, RECEPTIONS	Freiermuth, Pat, Pit.	63
AFC:		IMORE, 73, Mark Andrews; BUFFALO, 108, Stefon	Campbell, Parris, Ind.	63 61
		s; CINCINNATI, 87, Ja'Marr Chase; CLEVELAND, 78,	Peoples-Jones, Donovan, Cle. Mixon, Joe, Cin.	60
		i Cooper; DENVER, 67, Jerry Jeudy; HOUSTON, 57,	Boyd, Tyler, Cin.	58
		din Cooks; INDIANAPOLIS, 99, Michael Pittman; JACK-	Njoku, David, Cle.	58
		VILLE, 84, Christian Kirk; KANSAS CITY, 110, Travis	Everett, Gerald, LA-C	58
		; LAS VEGAS, 100, Davante Adams; L.A. CHARGERS,	Conklin, Tyler, NYJ	58
		Austin Ekeler; MIAMI, 119, Tyreek Hill; NEW ENGLAND,	Cooks, Brandin, Hou.	57
		hamondre Stevenson; N.Y. JETS, 83, Garrett Wilson*;	Hollins, Mack, L.V. McKinnon, Jerick, K.C.	57 56
		SBURGH, 86, Diontae Johnson; TENNESSEE, 53,	Woods, Robert, Ten.	53
	Robe	rt Woods.	Jacobs, Josh, L.V.	53
NEC	A DIZ	ONA /7 Managina Danim ATLANTA 70 Danim Lan	* Pickens, George, Pit.	52
NFC:		ONA, 67, Marquise Brown; ATLANTA, 72, Drake Lon-	Hurst, Hayden, Cin.	52
		CAROLINA, 63, D.J. Moore; CHICAGO, 50, Cole Kmet;	Davis, Gabe, Buf.	48
		AS, 107, CeeDee Lamb; DETROIT, 106, Amon-Ra St.	Moore, Chris, Hou.	48
		n; GREEN BAY, 60, Allen Lazard; L.A. RAMS, 75, Coop-	Knox, Dawson, Buf.	48 48
		pp; MINNESOTA, 128, Justin Jefferson; NEW	Robinson, Demarcus, Bal. Carter, DeAndre, LA-C	48 46
		EANS, 72, Chris Olave*; N.Y. GIANTS, 57, Saquon	Jones, Marvin, Jac.	46
		ey, Richie James; PHILADELPHIA, 95, DeVonta Smith;	Valdes-Scantling, Marque, K.C	
		FRANCISCO, 78, Brandon Aiyuk; SEATTLE, 90, DK	McKenzie, Isaiah, Buf.	42
		alf; TAMPA BAY, 104, Chris Godwin; WASHINGTON, 77,	* Pierce, Alec, Ind.	41

Terry McLaurin.
NFL TOP 10 PASS RECEIVERS

	No	Yards	Avg	Long	TD	
Jefferson, Justin, Min.	128	1809	14.1	64	8	
Hill, Tyreek, Mia.	119	1710	14.4	64	7	
Kelce, Travis, K.C.	110	1338	12.2	52	12	
Diggs, Stefon, Buf.	108	1429	13.2	53t	11	
Lamb, CeeDee, Dal.	107	1359	12.7	39	9	
Ekeler, Austin, LA-C	107	722	6.7	23	5	
St. Brown, Amon-Ra, Det.	106	1161	11.0	49	6	
Godwin, Chris, T.B.	104	1023	9.8	44	3	
Adams, Davante, L.V.	100	1516	15.2	60t	14	
Pittman, Michael, Ind.	99	925	9.3	28	4	

NFL TOP 10 RECEIVERS	BY YARDS	S			
	Yards	No	Avg	Long	TD
Jefferson, Justin, Min.	1809	128	14.1	64	8
Hill, Tyreek, Mia.	1710	119	14.4	64	7
Adams, Davante, L.V.	1516	100	15.2	60t	14
Brown, A.J., Phi.	1496	88	17.0	78t	11
Diggs, Stefon, Buf.	1429	108	13.2	53t	11
Lamb, CeeDee, Dal.	1359	107	12.7	39	9
Waddle, Jaylen, Mia.	1356	75	18.1	84t	8
Kelce, Travis, K.C.	1338	110	12.2	52	12
Smith, DeVonta, Phi.	1196	95	12.6	45	7
McLaurin, Terry, Was.	1191	77	15.5	52	5
AFO INDIVIDUAL DEOF	W/EDC				

Smith, DeVonta, Phi. McLaurin, Terry, Was.	1338 1196 1191	95 77	12.2 12.6 15.5	52 45 52	7 5
AFC—INDIVIDUAL RE		,,	15.5	52	5
AFC—INDIVIDUAL RE	No	Yards	Avg		TD
647	Н	ill, Tyreek	, Mia.119	1/10 1	4.4
64 7 Kelce, Travis, K.C. Diggs, Stefon, Buf. Ekeler, Austin, LA-C Adams, Davante, L.V. Pittman, Michael, Ind Chase, Ja'Marr, Cin. Johnson, Diontae, Pi Kirk, Christian, Jac. Wilson, Garrett, NYJ Jones, Zay, Jac. Cooper, Amari, Cle. Smith-Schuster, JuJt Waddle, Jaylen, Mia. Higglins, Tee, Cin. Andrews, Mark, Bal. Engram, Evan, Jac. Palmer, Josh, LA-C Stevenson, Rhamondr Jeudy, Jerry, Den. Meyers, Jakobi, N.E. Allen, Keenan, LA-C Sutton, Courlland, Dr Williams, Mike, LA-C Freiermuth, Pat, Pit. Campbell, Parris, Ind Peoples-Jones, Donow Mixon, Joe, Cin. Boyd, Tyler, Cin. Njöku, David, Cle. Everett, Gerald, LA-C Conklin, Tyler, NYJ Cooks, Brandin, Hou Hollins, Mack, L.V. McKinnon, Jerick, K. Woods, Robert, Ten. Jacobs, Josh, L.V. Pickens, George, Pit Lurst Haydan, Cin.	H 1100 108 107 107 108 109 107 109 109 109 109 109 109 109 109 109 109	ill, Tyreek  1338 1429 722 1516 925 1046 882 1108 1103 823 1160 933 1356 1029 847 766 769 421 972 804 752 829 895 732 623 839 441 762 628 555 552 699 690 690 801	, Mia.119 12.2 13.2 6.7 15.2 9.3 12.0 10.3 13.2 13.3 10.0 14.9 12.0 18.1 13.9 11.6 10.7 6.1 14.5 12.0 11.4 13.0 11.6 19.9 13.8 7.4 13.1 10.8 9.5 12.3 12.1 9.9 15.4	52 1710 1 52 53t 23 60t 28 60t 37 49 60 59t 55 53 84t 59t 36 36 36 50t 40 67t 486 51 557 49 42 35 60t 38 26 60t 38 26 60t 38 26 60t 38 26 30 44 60 56t 41 43 42	4.4 1211544908459387554316664242333254433349204
Hurst, Hayden, Cin. Davis, Gabe, Buf. Moore, Chris, Hou. Knox, Dawson, Buf. Robinson, Demarcus Carter, DeAndre, LA- Jones, Marvin, Jac. Valdes-Scantling, Marq McKenzie, Isaiah, Bu	C 46 46 ue, K.C. 42	414 836 548 517 458 538 529 687 423	8.0 17.4 11.4 10.8 9.5 11.7 11.5 16.4	29 98t 52 45 31 35 37 57	2 7 2 6 2 3 3 2 4
* Pierce, Alec, Ind. Henry, Hunter, N.E. Hooper, Austin, Ten.	41 41 41 41	593 509 444	14.5 12.4 10.8	47 39 24	2 2



	, <u>, , , , , , , , , , , , , , , , , , </u>	99 KE	ECE	IVIN	G
No Yards Avg Long TD	No	Yards	Avg	Long	TD
Elienne, Travis, Jac.   35   316   9.0   30   0   Robinson, James, J. Hunt, Kareem, Cle.   35   210   6.0   24   1   1   1   1   1   1   1   1   1	acNYJ 11 I. 110 I. 110 I. 110 I. 110 I. III I. III III III III III III III I	\$\frac{51}{39}\$ \$\frac{51}{141}\$ \$\frac{130}{135}\$ \$\frac{108}{108}\$ \$\frac{108}{108	4.6 3.5 16.1 11.3 10.7 15.0 12.0 15.0 12.0 16.8 12.4 16.0 17.0 17.0 18.8 10.6 10.3 10.7 10.8 10.6 10.3 10.7 10.0 10.0 10.0 10.0 10.0 10.0 10.0	10 8 31 26 30t 24 t 25 12 62 62 40 22 34 18 18t 19 50 66t 21 14 12 55 22 00 634 16 12 21 19 9 10 7 7 31 15 7 7 5 5 5 5 48t 52 23 33 26 620 9 7 7 8 7 66t 534 333 24 6 15 17 11 13 11 13 11 13	TD 2 0 1 2 1 1 1 1 0 0 0 0 0 0 0 0 0 0 0 0





2022 INDIVID	UA	\L ST	ATI	STIC	CS-	-PASS RECEIVII	١G				
	No	Yards	Avg	Long	TD		No	Yards	Avg	Long	TD
McFarland, Anthony, Pit. Felton, Demetric, Cle. Ward, Jonathan, Ten. Schreck, Mason, Hou. Asiasi, Devin, Cin. Davis, Mike, Bal. Sample, Drew, Cin. Herbert, Justin, LA-C Brown, John, Buf. Badie, Tyler, Den. Jones, Ronald, K.C. Coutee, Keke, Ind. Ahmed, Salvon, Mia. Johnson, Tyron, Hou. Ruckert, Jeremy, NYJ Taylor, J.J., N.E. Camp, Jalen, Hou. Sweeney, Tommy, Buf. Board, C.J., Ten. Mahomes, Patrick, K.C. Moore, Jason, LA-C Driskel, Jeff, Hou. Rodgers, Richard, LA-C Ezukanma, Erik, Mia. Kinsey, Mason, Ten. Ozigbo, Devine, Den. White, Cody, Pit. Wilson, Russell, Den. Zappe, Bailey, N.E. Flacco, Joe, NYJ	2 2 2 2 2 2 2 2 2 1 1 1 1 1 1 1 1 1 1 1	11 8 7 6 5 4 -2 -10 42 22 20 8 8 8 8 7 7 7 6 6 5 4 4 3 3 3 3 3 2 2 2 2 2 3 3 3 3 3 3 3 3	5.5 4.0 3.5 3.0 2.5 2.0 42.0 22.0 22.0 8.0 8.0 8.0 8.0 7.0 7.0 6.0 6.0 6.0 4.0 4.0 4.0 4.0 4.0 4.0 4.0 4.0 4.0 4	12 5 4 6 6 7 2 -2 42t 22 20 8 8 8 8 7 7 7 6 6 5 5 4 4 4 3 3 3 3 3 2 2 2 2 1 6 6 6 7 7 7 7 7 7 6 6 6 6 7 7 7 7 7 7	0 0 0 0 0 0 0 0 0 0 0 0 0 0 0 0 0 0 0	Raymond, Kalif, Det. Ertz, Zach, Ariz Slayton, Darius, NY-G Claypool, Chase, PitChi. Gibson, Antonio, Was. Conner, James, Ariz Brown, Noah, Dal. Johnson, Juwan, N.O. Doubs, Romeo, G.B. Otton, Cade, T.B. Watson, Christian, G.B. Moore, Rondale, Ariz Zaccheaus, Olamide, Atl. Mooney, Darmell, Chi. Gallup, Michael, Dal. Skowronek, Ben, LA-R Pollard, Tony, Dal. Thomas, Logan, Was. Cook, Dalvin, Min. Reynolds, Josh, Det. Hodgins, Isaiah, BufNY-G Dotson, Jahan, Was. Jennings, Jauan, S.F. Cobb, Randall, G.B. Dissly, Will, Sea. Montgomery, David, Chi. Watkins, Quez, Phi. Robinson, Allen, LA-R Chark, DJ, Det. Bellinger, Daniel, NY-G McBride, Trey, Ariz Marshall Jr., Terrace, Car.	47 47 46 46 46 46 42 42 42 41 41 40 40 39 39 39 39 39 33 33 33 33 33 33 30 30 29 28 28	616 406 724 451 353 300 555 508 425 391 611 414 533 493 424 4376 371 323 295 523 416 417 349 316 354 339 502 268 265 498	13.1 8.6 15.7 9.8 7.7 6.5 12.9 12.1 10.1 13.3 10.9 9.6 10.6 14.9 11.3 10.3 10.3 10.7 10.3 10.7 10.3 11.7 10.3 11.7 10.3	56 32 55 31 26 22 51 41t 26 35 63t 38t 45 56 27 64t 31 29 61 44 40 38t 32 53t 29 61 44 40 38t 29 61 41 41 41 41 41 41 41 41 41 41 41 41 41	0 4 4 2 1 2 1 3 7 7 3 2 2 4 4 0 3 1 1 2 3 3 4 4 7 1 1 3 3 3 3 3 2 1 1 1 2
t = Touchdown; " Player that Leader based on reception.		а гоокіе іі	n 2022			Pitts, Kyle, Atl. Dillon, AJ, G.B.	28 28 28	488 356 206	17.4 12.7 7.4	33 17	2 0
NFC—INDIVIDUAL RECEIVE  Jefferson, Justin, Min. Lamb, CeeDee, Dal. St. Brown, Amon-Ra, Det. Godwin, Chris, T.B. Smith, DeVonta, Phi. Metcalf, DK, Sea. Brown, A.J., Phi. Hockenson, T.J., DetMin. McCaffrey, Christian, CarS.F. Lockett, Tyler, Sea. Aiyuk, Brandon, S.F. McLaurin, Terry, Was. Evans, Mike, T.B. Kupp, Cooper, LA-R Fournette, Leonard, T.B. Olave, Chris, N.O. London, Drake, Atl. Higbee, Tyler, LA-R Thielen, Adam, Min. Brown, Marquise, Ariz Hopkins, DeAndre, Ariz Samuel, Curtis, Was. Moore, D.J., Car. Lazard, Allen, G.B. Kittle, George, S.F. Osborn, K.J., Min. Jones, Aaron, G.B. Schultz, Dalton, Dal. James, Richie, NY-G Kamara, Alvin, N.O. Barkley, Saquon, NY-G Samuel, Deebo, S.F. Goedert, Dallas, Phi. Tonyan, Robert, G.B. Dorfch, Greg, Ariz Gage, Russell, T.B. Kmet, Cole, Chi.	No 128 107 106 104 95 90 88 86	Yards 1809 1359 1161 1023 1196 1048 1496 914 741 1033 1015 1191 1124 812 523 1042 866 620 716 709 717 656 888 788 785 650 395 577 569 490 338 632 702 467 426 544	Avg 14.1 12.7 11.0 9.8 12.6 17.0 10.6 8.7 12.3 15.5 14.6 10.2 10.3 14.1 12.8 10.3 14.1 12.8 10.1 10.0 10.0 10.0 10.0 10.0 10.0 10	Long 64 39 49 44 45 54 78t 49 40t 52 63t 75t 44 53t 40 26 36 47 7 33t 49t 66 30 33 54 41 57t 31 47 24 47 23 50t	TD 8 9 6 3 7 6 11 6 5 9 8 5 5 6 6 6 3 3 4 4 7 7 6 11 5 5 5 4 2 0 2 3 3 2 2 2 5 7	Goodwin, Marquise, Sea. Shenault, Laviska Jr., Car. McKissic, J.D., Was.  * Walker, Kenneth, Sea. Parkinson, Colby, Sea. Landry, Jarvis, N.O. Benjamin, Eno, Ariz-N.O. Smith, Irv, Min. Jefferson, Van, LA-R Jones, Julio, T.B. Green, A.J., Ariz Powell, Brandon, LA-R Robinson, Wan'Dale, NY-G Miller, Scott, T.B. Gainwell, Kenneth, Phi. Smith, Shi, Car. St. Brown, Equanimeous, Chi. Thomas, lan, Car. Patterson, Cordarrelle, Atl. Anderson, Robbie, CarAriz Brate, Cameron, T.B. Breida, Matt, NY-G Sanders, Miles, Phi. Smith, Tre'Ouan, N.O. Pettis, Dante, Chi. Juszczyk, Kyle, S.F.  * Ferguson, Jake, Dal. Tremble, Tommy, Car. Mundt, Johnny, Min. Atwell, Tutu, LA-R Wright, Brock, Det. Trautman, Adam, N.O. Dallas, DeeJay, Sea. Henderson, Darrell, LA-R Elliott, Ezekiel, Dal. Thomas, Michael, N.O. Callaway, Marquez, N.O. Homer, Travis, Sea. Pruitt, MyCole, Att.	23 23 22 21 21 21	387 272 173 165 322 272 193 182 369 236 156 227 185 169 296 323 197 122 282 174 114 174 174 174 174 174 174 174 174	14.3 10.1 6.4 6.1 12.9 10.9 7.7 7.3 15.4 9.8 6.5 9.9 8.0 7.3 13.5 4.1 8.7 5.9 9.2 9.2 9.2 9.2 11.5 6.0 12.0 9.2 9.2 9.2 11.5 6.0 12.0 9.2 9.2 9.2 11.5 12.5 9.2 9.2 9.2 11.5 12.5 9.2 9.2 9.2 11.5 12.5 9.2 9.2 9.2 9.2 11.5 11.5 11.5 11.5 11.5 11.5 11.5 11	38 67t 14 33 39 40 22 17 39 48 77t 16 19 23 20 38 56 50 16 75t 21 16 48 51t 22t 41 15 33 29 41 17 62t 41 15 33 29 41 21 21 21 21 21 21 21 21 21 21 21 21 21	4 1 0 0 2 1 1 0 0 0 2 1 0 0 0 0 1 0 0 0 0





	20	)22 II	VDI	VIDL	JAL	STATISTICS—PASS RECEIVING
	No	Yards	Avg	Long	TD	No Yards Avg Long TD
Mattison, Alexander, Min. McCloud, Ray-Ray, S.F. Hubbard, Chuba, Car. Bates, John, Was. Byrd, Damiere, Atl. Hodge, KhaDarel, Atl. Shepard, Sterling, NY-G Cager, Lawrence, NY-G Akers, Cam, LA-R Deguara, Josiah, G.B. Williams, Jamaal, Det. Stoll, Jack, Phi. Mitchell, James, Det. Sill, Jack, Phi. Mitchell, James, Det. Sill, Javid, NY-G Hendershot, Peyton, Dal. Zylstra, Shane, Det. Pringle, Byron, Chi. Blackshear, Raheem, Car. Hudson, Tanner, NY-G Ham, C.J., Min. Nailor, Jalen, Min. Reynolds, Craig, Det. Perriman, Breshad, T.B. Firkser, Anthony, Atl. Johnson, Marcus, NY-G Hesse, Parker, Atl. Hill, Taysom, N.O. Williams, Kyren, LA-R Robinson, Brian, Was. Herbert, Khalil, Chi. Kennedy, Tom, Det. Reagor, Jalen, Min. Ricci, Giovanni, Car. Sims, Cam, Was. Hilton, T.Y., Dal. Harry, N'Keal, Chi. Hopkins, Brycen, LA-R Jones, Velus, Chi. Kieft, Ko, T.B. Myarick, Chris, NY-G Eskridge, D'Wayne, Sea. Baccellia, Andre, Ariz Williams, Jonathan, Was. Golladay, Kenny, NY-G Lewis, Marcedes, G.B. Davis, Malik, Dal. Vannett, Nick, N.ONY-G Treadwell, Laquon, Sea. Milne, Dax, Was. Toure, Samori, G.B. Calcaterra, Grant, Phi. Rogers, Armani, Was. Clement, Corey, Ariz Brightwell, Gary, NY-G Treadwell, Laquon, Sea. Milne, Dax, Was. Toure, Samori, G.B. Calcaterra, Grant, Phi. Rogers, Armani, Was. Clement, Corey, Ariz Brightwell, Gary, NY-G Treadwell, Laquon, Sea. Milne, Dax, Was. Toure, Samori, G.B. Calcaterra, Grant, Phi. Rogers, Armani, Was. Clement, Corey, Ariz Brightwell, Gary, NY-G Treadwell, Laquon, Sea. Milne, Dax, Mas.	15 14 14 14 13 13 13 13 13 13 13 13 13 13 13 13 13	91 243 171 108 268 202 154 118 117 114 61 101 73 123 106 100 99 89 77 76 60 57 110 100 89 1116 100 89 121 116 100 89 121 116 107 80 65 86 86 87 87 87 88 89 89 89 89 89 89 80 80 80 80 80 80 80 80 80 80 80 80 80	17.4 12.2 7.7 11.4 12.2 20.6 15.5 11.8 9.1 9.0 8.8 8.4 6.1 11.3 9.6 9.4 9.4 10.3 13.5 13.5 13.5 13.5 13.5 13.5 13.5 13	16 42 45 20 75t 20 75t 20 18 25 10 15 17 26 22 24 29 14 35t 27 17 47t 36 28t 22 30t 18 25t 44 38 25t 49 23 31 18 15 17 12 51 37t 40 23 11 31 3 9 14 35 18 21 12 31 31 3 9 14 35 28 11 31 31 3 9 14 35 28 31 31 31 31 31 31 31 31 31 31 31 31 31	1100121110000110000110110000112100000000	Williams, Maxx, Ariz 3 18 6.0 7 0 Edwards, Bryan, All 3 15 5.0 10 0 Anderson, Slephen, Ariz 3 9 3.0 6 0 Prentice, Adam, N.O. 3 9 3.0 4 0 Mitchell, Elijah, S.F. 3 7 2.3 5 0 White, Kevin, N.O. 2 74 37.0 64 0 Sullivan, Stephen, Car. 2 46 23.0 33 0 Blanton, Kendall, LA-R 2 35 17.5 28 0 Darden, Jaelon, T.B. 2 26 13.0 25 0 Wesco, Trevon, Chi. 2 26 13.0 25 0 Wesco, Trevon, Chi. 2 26 13.0 25 12 0 Young, Dareke, Sea. 2 24 12.0 12 0 Turner, Cole, Was. 2 23 11.5 18 0 Isabella, Andy, Ariz 2 21 10.5 11 0 Johnson, Cade, Sea. 2 21 10.5 11 0 Johnson, Cade, Sea. 2 21 10.5 11 0 Nwangwu, Kene, Min. 2 21 10.5 16 0 Kirkwood, Keith, N.O. 2 18 9.0 14 0 Cephus, Ouintez, Det. 2 15 7.5 9 0 Webster, Nsimba, Chi. 2 14 7.0 8 0 Harty, Deonte, N.O. 2 13 6.5 9 0 Trammell, Austin, LA-R 2 13 6.5 8 0 Trammell, Austin, LA-R 2 13 6.5 8 0 Trammell, Austin, LA-R 2 13 6.5 8 0 Trammell, Austin, LA-R 2 13 6.5 9 0 Darden, Sean, Dal. 2 11 5.5 10 0 Bermard, Glovani, T.B. 2 -1 -0.5 6 0 Darby, Fraetan, Chi. 2 8 4.0 6 0 Copper, Pharoh, Ariz 2 6 3.0 3 0 Huntley, Caleb, All. 2 3 1.5 2 0 Bermard, Glovani, T.B. 2 -1 -0.5 6 0 Darby, Frank, All. 1 15 15.0 15 0 Darby, Frank, All. 1 15 15.0 15 0 Darby, Frank, All. 1 15 15.0 15 0 Darby, Frank, All. 1 15 15.0 15 0 Darby, Frank, All. 1 15 15.0 15 0 Gary, Darny, S.F. 1 10 10.0 10 0 Sewell, Penei, Det. 1 9 9.0 9 0 Turpin, KaVontae, Dal. 1 7 7.0 7 0 Mabry, Tyler, Sea. 1 7 7.0 7 1 1 Mashington, Dwanye, N.O. 1 7 7.0 7 0 Harris, Jacob, LA-R 1 2 12.0 12 0 Goff, Jared, Det. 1 5 5.0 5 0 Goff, Jared, Det. 1 5 5.0 5 0 Goff, Jared, Det. 1 5 5.0 5 5 0 Goff, Jared, Det. 1 5 5.0 5 5 0 Goff, Jared, Det. 1 5 5.0 5 5 0 Goff, Jared, Det. 1 5 5.0 5 5 0 Goff, Jared, Det. 1 5 5.0 5 5 0 Goff, Jared, Det. 1 5 5.0 5 5 0 Goff, Jared, Det. 1 5 5.0 5 5 0 Goff, Jared, Det. 1 5 5.0 5 5 0 Goff, Jared, Det. 1 5 5.0 5 5 0 Goff, Jared, Det. 1 5 5.0 5 5 0 Goff, Jared, Det. 1 5 5.0 5 5 0 Goff, Jared, Det. 1 5 5.0 5 5 0 Goff, Jared, Det. 1 5 5.0 5 5 0 Goff, Jared, Det. 1 5 5.0 5 5 0 Goff, Jared, Det. 1 5 5.0 5 5 0 Goff, Jared, Det. 1 5 5.0 5 5 0 Goff, Jar



# 2022 INDIVIDUAL STATISTICS—INTERCEPTIONS

#### INTERCEPTIONS

#### INTERCEPTIONS

AFC: Minkah Fitzpatrick, Pittsburgh 6 Justin Simmons, Denver NFC:

C.J. Gardner-Johnson, Philadelphia 6

Tariq Woolen\*, Seattle

# INTERCEPTIONS, GAME

2

2

AFC: Marcus Williams, Baltimore vs. Miami, Sept. 18 (0 yards, 0 TD)

Jalen Pitre\*, Houston at Chicago, Sept. 25 (22 yards, 0 TD)

Vonn Bell, Cincinnati vs. Miami, Sept. 29 (46 yards, 0 TD)

Jordan Poyer, Buffalo at Baltimore, Oct. 2 (0 yards, 0 TD)

2 Lamarcus Joyner, N.Y. Jets at Pittsburgh, Oct. 2 (4 yards, 0 TD)

Caden Sterns, Denver vs. Indianapolis, Oct. 6

(25 yards, 0 TD) - (OT) Devin McCourty, New England at N.Y. Jets, Oct. 30 (36 yards, 0 TD)

Justin Simmons, Denver at Baltimore, Dec. 4 (8 yards, 0 TD)

Tremon Smith, Houston at Dallas, Dec. 11 (33 yards, 0 TD)

Josey Jewell, Denver vs. Kansas City, Dec. 11 (21 yards, 0 TD)

Rayshawn Jenkins, Jacksonville vs. Dallas, Dec. 18 (54 yards, one TD) - (OT)

Justin Simmons, Denver vs. Arizona, Dec. 18 (43 yards, 0 TD)

Kevin Byard, Tennessee vs. Dallas, Dec. 29 2 (30 yards, 0 TD)

NFC: Jamel Dean, Tampa Bay at New Orleans, Sept. 18 (24 yards, 0 TD)

2 Darius Slay, Philadelphia vs. Minnesota, Sept. 19 (19 yards, 0 TD)

2 C.J. Gardner-Johnson, Philadelphia vs. Dallas, Oct. 16 (15 yards, 0 TD)

Kerby Joseph\*, Detroit vs. Green Bay, Nov. 6 2 (9 yards, 0 TD)

Patrick Peterson, Minnesota at Buffalo, Nov. 13 (46 yards, 0 TD) - (OT)

Rudy Ford, Green Bay vs. Dallas, Nov. 13 (68 yards, 0 TD) - (OT)

Quandre Diggs, Seattle vs. Las Vegas, 2 Nov. 27 (39 yards, 0 TD) - (OT)

DaRon Bland\*, Dallas vs. Indianapolis, Dec. 4 (0 yards, 0 TD)

Cobie Durant\*, L.A. Rams vs. Denver, Dec. 25 (100 yards, one TD)

Marco Wilson, Arizona vs. Tampa Bay, Dec. 25 (39 yards, 0 TD) - (OT)

# YARDS

NFC: Cobie Durant\*, L.A. Rams 151 AFC: 99 Jaylen Watson\*, Kansas City

### LONGEST

Jaylen Watson\*, Kansas City vs. L.A. Chargers, AFC: 99 Sept. 15 - TD

Cobie Durant\*, L.A. Rams vs. Denver, Dec. 25 - TD NFC: 85

#### **TOUCHDOWNS**

AFC: Kyle Dugger, New England NFC: 2 Kendall Fuller, Washington

#### TEAM LEADERS. INTERCEPTIONS

BALTIMORE, 4, Marcus Williams; BUFFALO, 4, Jordan Poyer; CINCINNATI, 4, Jessie Bates, Vonn Bell; CLEVE-LAND, 4, Grant Delpit; DENVER, 6, Justin Simmons; HOUS-TON, 5, Jalen Pitre\*; INDIANAPOLIS, 4, Rodney Thomas\*; JACKSONVILLE, 3, Tyson Campbell, Andre Cisco, Rayshawn Jenkins, Devin Lloyd\*; KANSAS CITY, 3, L'Jarius

Sneed, Juan Thornhill; LAS VEGAS, 2, Duron Harmon, Denzel Perryman, Amik Robertson; L.A. CHARGERS, 3, Bryce Callahan; MIAMI, 2, Jevon Holland; NEW ENGLAND, 4, Jonathan Jones, Devin McCourty; N.Y. JETS, 3, Lamarcus Joyner; PITTSBURGH, 6, Minkah Fitzpatrick; TENNESSEE, 4, Kevin Byard.

NFC:

ARIZONA, 3, Marco Wilson; ATLANTA, 2, Richie Grant, Jaylinn Hawkins, Mykal Walker; CAROLINA, 3, Jaycee Horn; CHICAGO, 4, Eddie Jackson; DALLAS, 5, DaRon Bland\*; DETROIT, 4, Kerby Joseph\*; GREEN BAY, 5, Jaire Alexander; L.A. RAMS, 4, Jalen Ramsey; MINNESOTA, 5, Patrick Peterson, Harrison Smith; NEW ORLEANS, 3, Tyrann Mathieu; N.Y. GIANTS, 2, Dane Belton\*, Julian Love; PHILADEL-PHIA, 6, C.J. Gardner-Johnson; SAN FRANCISCO, 5, Tashaun Gipson; SEATTLE, 6, Tariq Woolen\*; TAMPA BAY, 2, Jamel Dean, Mike Edwards, Sean Murphy-Bunting; WASHINGTON, 4, Darrick Forrest.

### TEAM CHAMPION

AFC: 20 Pittsburgh NFC: 20 San Francisco

\* Player that was a rookie in 2022





	202	2 <b>2 I</b> I	NDI	VID	UAL	STATISTICS—INTERCEPTIONS
FL TOP 10 INTERCEPTORS						No Yards Avg Long
		Yards			TD	Greenard, Jonathan, Hou. 1 39 39.0 39t
Fitzpatrick, Minkah, Pit.	6	94		34	1	* Benford, Christian, Buf. 1 35 35.0 35 Nelson, Steven, Hou. 1 33 33.0 33
Gardner-Johnson, C.J., Phi.		54 51		25	0	Davis, Michael, LA-C 1 30 30.0 30
Simmons, Justin, Den. Woolen, Tariq, Sea.	6 6	47	8.5 7.8	23 40t	1	Van Ginkel, Andrew, Mia. 1 23 23.0 23
Gipson, Tashaun, S.F.	5		28.2	56	0	Basham Jr., Carlos, Buf. 1 21 21.0 21
Peterson, Patrick, Min.	5		18.4	39	0	* Harris, Christian, Hou. 1 20 20.0 20
Alexander, Jaire, G.B.	5		11.8	29	0	Tranquill, Drue, LA-C 1 20 20.0 20 Gilman, Alohi, LA-C 1 18 18.0 18
Smith, Harrison, Min.	5		11.6	35	0	Blackmon, Julian, Ind. 1 17 17.0 17t
Pitre, Jalen, Hou.	5	57	11.4	29	0	* McKinley, Verone, Mia. 1 17 17.0 17
Bland, DaRon, Dal.	5	19	3.8	15	0	Fields II, Tony, Cle. 1 16 16.0 16t
FC—INDIVIDUAL INTERCEF	PTORS					Murray, Kenneth, LA-C 1 16 16.0 16 Leonard, Shaquille, Ind. 1 15 15.0 15
		/ards	Avg	Long	TD	Davis, Ashtyn, NYJ 1 14 14.0 14
Fitzpatrick, Minkah, Pit.	6	94	15.7	34	1	Hughes, Jerry, Hou. 1 14 14.0 14
Simmons, Justin, Den.	6	51	8.5	23	0	Wingard, Andrew, Jac. 1 13 13.0 13 Maulet, Arthur. Pit. 1 12 12.0 12
Pitre, Jalen, Hou.	5	57	11.4	29	0	Maulet, Arthur, Pit. 1 12 12.0 12 Bethel, Justin, Mia. 1 11 11.0 11
Jones, Jonathan, N.E. McCourty, Devin, N.E.	4 4	89 66	22.3 16.5	55 36	1 0	Bryant, Myles, N.E. 1 11 11.0 11
Byard, Kevin, Ten.	4	57	14.3	28	0	* Stingley, Derek, Hou. 1 9 9.0 9
Bell, Vonn, Cin.	4	56	14.0	46	0	* Walker, Travon, Jac. 1 9 9.0 9
Thomas, Rodney, Ind.	4	51	12.8	35	Ō	Peters, Marcus, Bal. 1 8 8.0 8
Delpit, Grant, Cle.	4	36	9.0	40	0	Bentley, Ja'Whaun, N.E. 1 7 7.0 7
Williams, Marcus, Bal.	4	33	8.3	33	0	* Gibbens, Jack, Ten. 1 7 7.0 7
Bates, Jessie, Cin.	4	28	7.0	16	0	* Williams, Joshua, K.C. 1 7 7.0 7 Hilton, Mike, Cin. 1 5 5.0 5
Poyer, Jordan, Buf.	4	6	1.5	6	0	Houston, Justin, Bal. 1 5 5.0 5
Wallace, Levi, Pit. Milano, Matt, Buf.	4 3	6 84	1.5 28.0	3 43t	0 1	Jones, Deion, Cle. 1 5 5.0 5
Cisco, Andre, Jac.	3	72	24.0	59t	1	Edmunds, Tremaine, Buf. 1 4 4.0 4
Jenkins, Rayshawn, Jac.	3	64	21.3	52t	i	Joseph-Day, Sebastian, LA-C 1 4 4.0 4
Sneed, L'Jarius, K.C.	3	57	19.0	26	Ö	* McCreary, Roger, Ten. 1 4 4.0 4
Dugger, Kyle, N.E.	3	55	18.3	39t	2	Pierre-Paul, Jason, Bal. 1 3 3.0 3
Lloyd, Devin, Jac.	3	42	14.0	19	0	Johnson, Taron, Buf. 1 2 2.0 2
Smith, Roquan, ChiBal.	3	41	13.7	19	0	Griffith, Jonas, Den. 1 1 1.0 1
Callahan, Bryce, LA-C	3	37	12.3	26t	1	Mitchell, Terrance, Ten. 1 1 1.0 1 Bynes, Josh, Bal. 1 0 0.0 0
Campbell, Tyson, Jac.	3	32	10.7	29	0	Flowers, Tre, Cin. 1 0 0.0 0
Joyner, Lamarcus, NYJ Humphrey, Marlon, Bal.	3 3	31 26	10.3 8.7	27 26	0	Fulton, Kristian, Ten. 1 0 0.0 0
Sutton, Cameron, Pit.	3	26	8.7	26	0	Green, A.J., Cle. 1 0 0.0 0
Thornhill, Juan, K.C.	3	0	0.0	0	Ö	Hooker, Amani, Ten. 1 0 0.0 0
Ward, Denzel, Cle.	3	0	0.0	0	0	Howard, Xavien, Mia. 1 0 0.0 0
Jones, Marcus, N.E.	2	87	43.5	69t	1	Igbinoghene, Noah, Mia. 1 0 0.0 0
Harmon, Duron, L.V.	2	86	43.0	73t	1	Johnson, Jaquan, Buf. 1 0 0.0 0 Johnson, John, Cle. 1 0 0.0 0
Holland, Jevon, Mia.	2	64	32.0	33	0	Johnson, John, Cle. 1 0 0.0 0 Kalu, Joshua, Ten. 1 0 0.0 0
Perryman, Denzel, L.V.	2	48	24.0	24	0	* Kohou, Kader, Mia. 1 0 0.0 0
Jones, Jack, N.E. Smith, Tremon, Hou.	2	40 33	20.0 16.5	40t 26	1 0	Mosley, C.J., NYJ 1 0 0.0 0
Gilmore, Stephon, Ind.	2	31	15.5	31	0	Pierre, James, Pit. 1 0 0.0 0
Adderley, Nasir, LA-C	2	30	15.0	30	0	Reed, D.J., NYJ 1 0 0.0 0
King, Desmond, Hou.	2	30	15.0	29	Ō	Tart, Teair, Ten. 1 0 0.0 0
Mills, Jalen, N.E.	2	28	14.0	15	0	White, Tre'Davious, Buf. 1 0 0.0 0
McLeod, Rodney, Ind.	2	27	13.5	27t	1	Williams, K'Waun, Den. 1 0 0.0 0 Witherspoon, Ahkello, Pit. 1 0 0.0 0
Sterns, Caden, Den.	2	25	12.5	23	0	Browning, Baron, Den. 1 -6 -6.0 -6
Jewell, Josey, Den.	2	21	10.5	21	0	Browning, Baron, Den. 1 -0 -0.0 -0
Gardner, Sauce, NYJ	2	19 18	9.5 9.0	16 10	0	
Kirksey, Christian, Hou. Bolton, Nick, K.C.	2 2	15	7.5	18 15	0	t = Touchdown; *Player that was a rookie in 2022
Kazee, Damontae, Pit.	2	14	7.0	12	0	Leader based on interceptions
Jackson, Dane, Buf.	2	13	6.5	11	Ő	
Queen, Patrick, Bal.	2	11	5.5	11	0	
Samuel Jr., Asante, LA-C	2	11	5.5	11	0	
Robertson, Amik, L.V.	2	7	3.5	7	0	
Whitehead, Jordan, NYJ	2	5	2.5	5	0	
Long, David, Ten.	2	4	2.0	4	0	
Pratt, Germaine, Cin.	2	3	1.5	3	0	
Carter II, Michael, NYJ Elam, Kaiir, Buf.	2	0	0.0	0	0	
James, Derwin, LA-C	2	0	0.0	0	0	
Watt, T.J., Pit.	2	0	0.0	0	0	
Surtain II, Patrick, Den.	2	-3	-1.5	0	0	
Watson, Jaylen, K.C.	1	99	99.0	99t	1	
			76.0	76t	i	I .
Adams, Andrew, Ten.	1	76	70.0	701	- 1	
	1 1 1	76 47 41	47.0 41.0	47t 41	1 0	



# 2022 INDIVIDUAL STATISTICS—INTERCEPTIONS

NFC—INDIVIDUAL INTERCEP	TOE	00				
	No	Yards	Avg	Long	TD	
Gardner-Johnson, C.J., Phi.	6	54	9.0	25	0	
* Woolen, Tariq, Sea. Gipson, Tashaun, S.F.	6 5	47 141	7.8 28.2	40t 56	1 0	
Peterson, Patrick, Min.	5	92	18.4	39	0	
Alexander, Jaire, G.B.	5	59	11.8	29	0	
Smith, Harrison, Min. * Bland, DaRon, Dal.	5 5	58 19	11.6 3.8	35 15	0	
Diggs, Quandre, Sea.	4	70	17.5	27	0	
* Joseph, Kerby, Det.	4	70	17.5	38	0	
Hufanga, Talanoa, S.F. Ramsey, Jalen, LA-R	4	61 53	15.3 13.3	52t 28	1 0	
Jackson, Eddie, Chi.	4	44	11.0	26	0	
Douglas, Rasul, G.B.	4	26	6.5	22	0	
Forrest, Darrick, Was.  * Durant, Cobie, LA-R	4	1 151	0.3 50.3	1 85t	0 1	
Ford, Rudy, G.B.	3	87	29.0	34	Ö	
* Gordon, Kyler, Chi.	3	78	26.0	42	0	
Wilson, Marco, Ariz Fuller, Kendall, Was.	3	77 66	25.7 22.0	39 37t	1 2	
Bradberry, James, Phi.	3	54	18.0	27t	1	
Horn, Jaycee, Car.	3	49	16.3	31	0	
Mathieu, Tyrann, N.O. Hooker, Malik, Dal.	3	44 29	14.7 9.7	41 26	0	
* Hutchinson, Aidan, Det.	3	25	8.3	20	Ö	
Slay, Darius, Phi.	3	17	5.7	19	0	
Diggs, Trevon, Dal. Ward, Jimmie, S.F.	3	10 0	3.3	7 0	0	
Campbell, De'Vondre, G.B.	2	77	38.5	63t	1	
Henderson, C.J., Car.	2	74	37.0	54	0	
Edwards, Mike, T.B. Simmons, Isaiah, Ariz	2	68 61	34.0 30.5	68t 56t	1 1	
Baker, Budda, Ariz	2	54	27.0	53	Ö	
Sorensen, Daniel, N.O.	2	50	25.0	36	0	
Love, Julian, NY-G Murphy-Bunting, Sean, T.B.	2	44 33	22.0 16.5	27 33	0	
Walker, Mykal, Atl.	2	33	16.5	21	0	
Jackson, Donte, Car.	2	30	15.0	30t	1	
Dean, Jamel, T.B. Grant, Richie, Atl.	2	24 22	12.0 11.0	24 12	0	
Rapp, Taylor, LA-R	2	18	9.0	18	Ö	
Bynum, Camryn, Min.	2	17	8.5	12	0	
Hawkins, Jaylinn, Atl. Scott, Josiah, Phi.	2	14 13	7.0 6.5	14 13	0	
Wagner, Bobby, LA-R	2	13	6.5	13	Ö	
Barton, Cody, Sea.	2	11	5.5	10	0	
* Belton, Dane, NY-G Scott, Nick, LA-R	2	0	0.0	0	0	
Savage, Darnell, G.B.	1	75	75.0	75t	1	
Collins, Landon, NY-G	1	52	52.0	52t	1 1	
Sweat, Josh, Phi. Moseley, Emmanuel, S.F.	1	42 41	42.0 41.0	42t 41t	1	
Jacobs, Jerry, Det.	1	38	38.0	38	0	
Luvu, Frankie, Car.	1	33 30	33.0	33t	1 1	
Collins, Zaven, Ariz Carter, Lorenzo, Atl.	1	28	30.0 28.0	30t 28t	1	
Oliver, Isaiah, Atl.	1	27	27.0	27	0	
Amos, Adrian, G.B.	1	26	26.0	26	0	
Odum, George, S.F. Gardeck, Dennis, Ariz	1	25 24	25.0 24.0	25 24	0	
Jackson, Mike, Sea.	1	22	22.0	22	0	
Okudah, Jeff, Det.	1	20	20.0	20t	1	
Warner, Fred, S.F. Hicks, Jordan, Min.	1	20 19	20.0 19.0	20 19	0	
Houston-Carson, DeAndre, Chi.	1	18	18.0	18	0	
Vildor, Kindle, Chi.	1	18 15	18.0	18 15	0	
Winfield, Antoine Jr., T.B. Neal, Ryan, Sea.	1	13	15.0 13.0	13	0	
Lattimore, Marshon, N.O.	1	12	12.0	12t	1	
Stroman, Greg, Chi.	1	10 9	10.0	10 9	0	
Ward, Charvarius, S.F. Lenoir, Deommodore, S.F.	1	8	9.0 8.0	8	0	
* Brisker, Jaquan, Chi.	1	6	6.0	6	0	
Hill, Troy, LA-R	1	5 5	5.0 5.0	5 5	0	
Morrow, Nicholas, Chi.	ı	Э	5.0	Э	U	

		No	Yards	Avg	Long	TD
	Anzalone, Alex, Det.	1	4	4.0	4	0
*	Blankenship, Reed, Phi.	1	4	4.0	4	0
	Davis, Demario, N.O.	1	4	4.0	4	0
	Roy, Bravvion, Car.	1	3	3.0	3	0
	Kearse, Jayron, Dal.	1	2 2	2.0	2	0
	Maddox, Avonte, Phi.	1		2.0	2	0
	Allen, Jonathan, Was.	1	1	1.0	1	0
	Nixon, Keisean, G.B.	1	1	1.0	1	0
	Williams, Rodarius, NY-G	1	1	1.0	1	0
	Alford, Dee, Atl.	1	0	0.0	0	0
	Brown, Derrick, Car.	1	0	0.0	0	0
	Davis, Carlton, T.B.	1	0	0.0	0	0
	Elliott, DeShon, Det.	1	0	0.0	0	0
	Greenlaw, Dre, S.F.	1	0	0.0	0	0
	Hamilton, Antonio, Ariz	1	0	0.0	0	0
	Harris, Will, Det.	1	0	0.0	0	0
	Hayward, Casey, Atl.	1	0	0.0	0	0
*	Jackson, Drake, S.F.	1	0	0.0	0	0
	Johnson, Danny, Was.	1	0	0.0	0	0
	Jones, Ernest, LA-R	1	0	0.0	0	0
	Lewis, Jourdan, Dal.	1	0	0.0	0	0
	Lewis, Terrell, LA-R	1	0	0.0	0	0
	Metellus, Josh, Min.	1	0	0.0	0	0
	Mukuamu, Israel, Dal.	1	0	0.0	0	0
	Neal, Keanu, T.B.	1	0	0.0	0	0
	Ryan, Logan, T.B.	1	0	0.0	0	0
	Shelley, Ďuke, Min.	1	0	0.0	0	0
	Thompson, Jalen, Ariz	1	0	0.0	0	0
	Wilson, Donovan, Dal.	1	0	0.0	0	0
*	Womack, Samuel, S.F.	1	0	0.0	0	0
	Wright, Nahshon, Dal.	1	0	0.0	0	0

t = Touchdown; Leader based on interceptions \* Player that was a rookie in 2022





# AMERICAN FOOTBALL CONFERENCE—INTERCEPTIONS

	No	Yards	Avg	Long	TD
Pittsburgh	20	152	7.6	34	1
New England	19	383	20.2	69t	5
Buffalo	17	165	9.7	43t	1
Houston	16	253	15.8	39t	1
Denver	15	89	5.9	23	0
Baltimore	14	105	7.5	33	0
Jacksonville	14	232	16.6	59t	2
L.A. Chargers	14	166	11.9	30	1
Tennessee	14	149	10.6	76t	1
Cincinnati	13	133	10.2	46	0
N.Y. Jets	12	69	5.8	27	0
Cleveland	11	57	5.2	40	1
Kansas City	11	225	20.5	99t	2
Indianapolis	10	141	14.1	35	2
Miami	8	115	14.4	33	0
Las Vegas	6	141	23.5	73t	1
AFC Total	214	2575	12.0	99t	18
AFC Average	13.4	160.9	12.0		1.1

# NATIONAL FOOTBALL CONFERENCE—INTERCEPTIONS

	No	Yards	Avg	Long	TD
San Francisco	20	305	15.3	56	2
Green Bay	17	351	20.6	75t	2
Philadelphia	17	186	10.9	42t	2
Dallas	16	60	3.8	26	0
L.A. Rams	16	240	15.0	85t	1
Minnesota	15	186	12.4	39	0
Chicago	14	201	14.4	42	0
Seattle	14	163	11.6	40t	1
Detroit	12	157	13.1	38	1
Arizona	11	246	22.4	56t	3
Atlanta	10	124	12.4	28t	1
Carolina	10	189	18.9	54	2
Tampa Bay	10	140	14.0	68t	1
Washington	9	68	7.6	37t	2
New Orleans	7	110	15.7	41	1
N.Y. Giants	6	97	16.2	52t	1
NFC Total	204	2823	13.8	85t	20
NFC Average	12.8	176.4	13.8		1.3
League Total	418	5398		99t	38
League Average	13.1	168.7	12.9		1.2





# 2022 INDIVIDUAL/TEAM STATISTICS—SACKS

#### **SACKS**

#### MOST SACKS

NFC: 18.5 Nick Bosa, San Francisco AFC: 16.0 Myles Garrett, Cleveland

#### MOST SACKS, GAME

AFC: 3.0 Alex Highsmith, Pittsburgh at Cincinnati, Sept. 11 - (OT) 3.0 Khalil Mack, L.A. Chargers vs. Las Vegas, Sept. 11

- 3.0 Deatrich Wise, New England vs. Baltimore, Sept. 25
  3.0 Matt Judon, New England vs. Indianapolis, Nov. 6
  3.0 Josh Uche, New England vs. Indianapolis, Nov. 6
- 3.0 Chandler Jones, Las Vegas vs. L.A. Chargers, Dec. 4
- 3.0 Josh Uche, New England at Arizona, Dec. 12

NFC: 3.0 Aidan Hutchinson\*, Detroit vs. Washington, Sept. 18 3.0 DeMarcus Lawrence, Dallas at N.Y. Giants, Sept. 26

- DeMarcus Lawrence, Dallas at N.Y. Glants, Sept. 26
   Za'Darius Smith, Minnesota vs. Arizona, Oct. 30
   Javon Hargrave, Philadelphia at Houston, Nov. 3
   Nick Bosa, San Francisco vs. Miami, Dec. 4
   Brandon Graham, Philadelphia at N.Y. Giants, Dec. 11
- 3.0 J.J. Watt, Arizona at Denver, Dec. 18

#### TEAM LEADERS, SACKS

AFC: BALTIMORE, 9.5, Justin Houston; BUFFALO, 8, Von Miller, Greg Rousseau; CINCIN-NATI, 8, Trey Hendrickson; CLEVELAND, 16, Myles Garrett; DENVER, 6.5, Dre'Mont Jones; HOUSTON, 9, Jerry Hughes; INDIANAPOLIS, 9.5, Yannick Ngakoue; JACK-SONVILLE, 7, Josh Allen; KANSAS CITY, 15.5, Chris Jones; LAS VEGAS, 12.5, Maxx Crosby; L.A. CHARGERS, 8, Khali Mack; MIAMI, 7, Jaelan Phillips; NEW ENGLAND, 15.5, Matt Judon; N.Y. JETS, 12, Quinnen Williams; PITTSBURGH, 14.5, Alex Highsmith; TENNESSEE, 8, Denico Autry.

NFC: ARIZONA, 12.5, J.J. Walt: ATLANTA, 6, Grady Jarrett: CAROLINA, 12.5, Brian Burns; CHICAGO, 4, Jaquan Brisker'; DALLAS, 13.5, Micah Parsons; DETROIT, 9.5, Aidan Hutchinson'; GREEN BAY, 8.5, Preston Smith; LA. RAMS, 9, Leonard Floyd: MINNESO-TA, 10.5, Danielle Hunter; NEW ORLEANS, 8.5, Cameron Jordan; N.Y. GIANTS, 7.5, Dexter Lawrence; PHILADELPHIA, 16, Haason Reddick; SAN FRANCISCO, 18.5, Nick Bosa; SEATTLE, 9.5, Uchenna Nwosu, Darrell Taylor; TAMPA BAY, 6.5, Vita Vea; WASH-

# TEAM CHAMPION

NFC: 70 Philadelphia AFC: 55 Kansas City

INGTON, 11.5, Daron Payne.

#### NFL TOP 10 LEADERS—SACKS

Bosa, Nick, S.F.	18.5
Garrett, Myles, Cle.	16.0
Reddick, Haason, Phi.	16.0
Jones, Chris, K.C.	15.5
Judon, Matt, N.E.	15.5
Highsmith, Alex, Pit.	14.5
Parsons, Micah, Dal.	13.5
Burns, Brian, Car.	12.5
Crosby, Maxx, L.V.	12.5
Watt, J.J., Ariz	12.5

Sacks

# AMERICAN FOOTBALL CONFERENCE—SACKS

	Sacks	Yards
Kansas City	55	388
New England	54	348
Baltimore	48	305
N.Y. Jets	45	306
Indianapolis	44	267
Buffalo	40	288
L.A. Chargers	40	287
Miami	40	290
Pittsburgh	40	287
Houston	39	217
Tennessee	39	264
Denver	36	245
Jacksonville	35	203
Cleveland	34	211
Cincinnati	30	163
Las Vegas	27	192
AFC Total	646	4261
AFC Average	40.4	266.3

# NATIONAL FOOTBALL CONFERENCE—SACKS

	Sacks	Yards
Philadelphia	70	491
Dallas	54	352
New Orleans	48	279
Seattle	45	296
Tampa Bay	45	331
San Francisco	44	307
Washington	43	279
N.Y. Giants	41	271
Detroit	39	267
L.A. Rams	38	250
Minnesota	38	241
Arizona	36	266
Carolina	35	230
Green Bay	34	204
Atlanta	21	148
Chicago	20	124
NFC Total	651	4336
NFC Average	40.7	271.0
League Total	1297	8597
League Average	40.5	268.7







#### 2022 INDIVIDUAL STATISTICS—SACKS

		2022 INDIVID	UAL	STATISTICS—SA	CKS
AFC—INDIVIDUAL SACKS		1	Sacks		Sacks
	Sacks	Robertson-Harris, Roy, Jac.	3.0	* Harris, Christian, Hou.	1.0
Garrett, Myles, Cle.	16.0	Williams, Quincy, NYJ	3.0	* Henningsen, Matt, Den.	1.0
Jones, Chris, K.C.	15.5	Barmore, Christian, N.E.	2.5	* Hinish, Kurt, Hou.	1.0
Judon, Matt, N.E.	15.5 14.5	Bosa, Joey, LA-C	2.5	Hobbs, Nate, L.V.	1.0
Highsmith, Alex, Pit. Crosby, Maxx, L.V.	14.5	* Clemons, Micheal, NYJ	2.5	Jenkins, Rayshawn, Jac.	1.0
Williams, Quinnen, NYJ	12.0	Gay, Willie Jr., K.C. Hamilton, DaVon, Jac.	2.5 2.5	Johnson, Austin, LA-C Johnson, Jaleel, Hou.	1.0 1.0
Uche, Josh, N.E.	11.5	Jewell, Josey, Den.	2.5	Jones, Naguan, Ten.	1.0
Heyward, Cameron, Pit.	10.5	* Johnson, Jermaine, NYJ	2.5	* Jones, Travis, Bal.	1.0
Houston, Justin, Bal.	9.5	Jones, Deion, Cle.	2.5	Lewis, Tyquan, Ind.	1.0
Ngakoue, Yannick, Ind.	9.5	Martin, Jake, NYJ-Den.	2.5	Lopez, Roy, Hou.	1.0
Hughes, Jerry, Hou.	9.0	Oliver, Ed, Buf.	2.5	* McDuffie, Trent, K.C.	1.0
Autry, Denico, Ten. Buckner, DeForest, Ind.	8.0 8.0	Wilson, Logan, Cin. Basham Jr., Carlos, Buf.	2.5 2.0	McMillan, Raekwon, N.E. Moore, Kenny, Ind.	1.0 1.0
Chubb, Bradley, DenMia.	8.0	Bolton, Nick, K.C.	2.0	Mosley, C.J., NYJ	1.0
Hendrickson, Trey, Cin.	8.0	Bowser, Tyus, Bal.	2.0	Murray, Kenneth, LA-C	1.0
Mack, Khalil, LA-Ć	8.0	Clowney, Jadeveon, Cle.	2.0	Nelson, Steven, Hou.	1.0
Miller, Von, Buf.	8.0	Cooper, Jonathon, Den.	2.0	Ogbah, Emmanuel, Mia.	1.0
Rousseau, Greg, Buf.	8.0	Edmunds, Terrell, Pit.	2.0	* Ojabo, David, Bal.	1.0
Simmons, Jeffery, Ten.	7.5	Ekuale, Daniel, N.E.	2.0	Owens, Jonathan, Hou.	1.0
Wise, Deatrich, N.E. Allen, Josh, Jac.	7.5 7.0	Elliott, Jordan, Cle. Ferrell, Clelin, L.V.	2.0 2.0	Perryman, Denzel, L.V. Peters, Marcus, Bal.	1.0 1.0
Lawson, Carl, NYJ	7.0	Gregory, Randy, Den.	2.0	* Pitre, Jalen, Hou.	1.0
Phillips, Jaelan, Mia.	7.0	Guy, Lawrence, N.E.	2.0	* Pola-Mao, Isaiah, L.V.	1.0
Walker, DeMarcus, Ten.	7.0	* Hamilton, Kyle, Bal.	2.0	Pratt, Germaine, Cin.	1.0
Epenesa, A.J., Buf.	6.5	Jones, Brandon, Mia.	2.0	Reed, Malik, Pit.	1.0
Fox, Morgan, LA-C	6.5	Jones, DaQuan, Buf.	2.0	Reid, Justin, K.C.	1.0
Hubbard, Sam, Cin.	6.5 6.5	Jones, D.J., Den.	2.0	Riley, Duke, Mia.	1.0
Jones, Dre'Mont, Den. Ingram, Melvin, Mia.	6.0	Joseph-Day, Sebastian, LA-C	2.0 2.0	Robertson, Amik, L.V. Settle, Tim, Buf.	1.0 1.0
* Karlaftis, George, K.C.	6.0	Maulet, Arthur, Pit. Oluokun, Foye, Jac.	2.0	Speed, E.J., Ind.	1.0
Paye, Kwity, Ind.	6.0	Phillips, Jacob, Cle.	2.0	Spillane, Robert, Pit.	1.0
Campbell, Calais, Bal.	5.5	Rowe, Eric, Mia.	2.0	<ul> <li>* Stingley, Derek, Hou.</li> </ul>	1.0
Madubuike, Justin, Bal.	5.5	Rumph II, Chris, LA-C	2.0	Takiťakí, Sione, Cle.	1.0
Watt, T.J., Pit.	5.5	Sample, Cameron, Cin.	2.0	* Thomas, Isaiah, Cle.	1.0
Weaver, Rashad, Ten.	5.5 5.0	Tupou, Josh, Cin.	2.0	Thornhill, Juan, K.C.	1.0
Browning, Baron, Den. Clark, Frank, K.C.	5.0	* Bonitto, Nik, Den. Fatukasi, Foley, Jac.	1.5 1.5	Tillery, Jerry, LA-C Urban, Brent, Bal.	1.0 1.0
Danna, Michael, K.C.	5.0	Godchaux, Davon, N.E.	1.5	Washington, Broderick, Bal.	1.0
Franklin-Myers, John, NYJ	5.0	Gotsis, Adam, Jac.	1.5	Wharton, Tershawn, K.C.	1.0
Odeyingbo, Dayo, Ind.	5.0	Greenard, Jonathan, Hou.	1.5	Williams, K'Waun, Den.	1.0
Okoronkwo, Ogbo, Hou.	5.0	Hamlin, Damar, Buf.	1.5	Winovich, Chase, Cle.	1.0
Queen, Patrick, Bal.	5.0 5.0	Harris, Darius, K.C.	1.5	Alexander, Kwon, NYJ	0.5
Smoot, Dawuane, Jac. Tranquill, Drue, LA-C	5.0	Holland, Jevon, Mia.	1.5 1.5	Alualu, Tyson, Pit.  * Booker, Thomas, Hou.	0.5 0.5
Van Noy, Kyle, LA-C	5.0	Jennings, Anfernee, N.E. Milano, Matt, Buf.	1.5	* Butler, Matthew, L.V.	0.5
Jones, Chandler, L.V.	4.5	* Muma, Chad, Jac.	1.5	* Carter, Zachary, Cin.	0.5
Key, Arden, Jac.	4.5	Nichols, Bilal, L.V.	1.5	Harrison, Ronnie, Cle.	0.5
Roberts, Elandon, Mia.	4.5	Ogunjobi, Larry, Pit.	1.5	Johnson, John, Cle.	0.5
Smith, Roquan, ChiBal.	4.5	Phillips, Jordan, Buf.	1.5	Newsome II, Greg, Cle.	0.5
Williams, DeShawn, Den. Baker, Jerome, Mia.	4.5 4.0	Purcell, Mike, Den.	1.5 1.5	* Okuayinonu, Sam, Ten.	0.5 0.5
Dunlap, Carlos, K.C.	4.0	Shepherd, Nathan, NYJ Tart, Teair, Ten.	1.5	Sherwood, Jamien, NYJ Stephens, Brandon, Bal.	0.5
Dupree, Bud, Ten.	4.0	Tavai, Jahlani, N.E.	1.5	Thomas, Solomon, NYJ	0.5
James, Derwin, LA-C	4.0	Wilson, Mack, N.E.	1.5	Togiai, Tommy, Cle.	0.5
Stewart, Grover, Ind.	4.0	Addison, Mario, Hou.	1.0	Van Ginkel, Andrew, Mia.	0.5
Collins, Maliek, Hou.	3.5	Bell, Vonn, Cin.	1.0	Williams, Brandon, K.C.	0.5
Green, Rasheem, Hou.	3.5 3.5	Billings, Andrew, L.V.	1.0	* Winfrey, Perrion, Cle.	0.5
Huff, Bryce, NYJ Lawson, Shaq, Buf.	3.5	Blackmon, Julian, Ind.	1.0	Wormley, Chris, Pit.	0.5
Odenigbo, Ifeadi, Ind.	3.5	Brown, Tony, Ind. Bynes, Josh, Bal.	1.0 1.0		
Ossai, Joseph, Cin.	3.5	Chaisson, K'Lavon, Jac.	1.0		
Saunders, Khalen, K.C.	3.5	* Chenal, Leo, K.C.	1.0		
Sieler, Zach, Mia.	3.5	Cisco, Andre, Jac.	1.0		
Sneed, L'Jarius, K.C.	3.5	Cole, Dylan, Ten.	1.0	* Player that was a rookie in 2	2022
* Walker, Travon, Jac.	3.5	* Cook, Bryan, K.C.	1.0	,	
Wilkins, Christian, Mia. Bentley, Ja'Whaun, N.E.	3.5 3.0	Copeland, Brandon, Bal. Davis, Carl, N.E.	1.0 1.0		
Bryan, Taven, Cle.	3.0	Davis, Carlos, Pit.	1.0		
Cashman, Blake, Hou.	3.0	Davis, Michael, LA-C	1.0		
Edwards, Mario, Ten.	3.0	Davis, Raekwon, Mia.	1.0		
Franklin, Zaire, Ind.	3.0	Dodson, Tyrel, Buf.	1.0		
Hill, B.J., Cin.	3.0	Dugger, Kyle, N.E.	1.0		
Humphrey, Marlon, Bal. Kirksey, Christian, Hou.	3.0 3.0	Edmunds, Tremaine, Buf.  * Emerson, Martin, Cle.	1.0 1.0		
Oweh, Odafe, Bal.	3.0	Gaziano, Joe, LA-C	1.0		
Pierre-Paul, Jason, Bal.	3.0	Hall, Tyler, L.V.	1.0		
Rankins, Sheldon, NYJ	3.0	* Hansen, Jake, Hou.	1.0		
1		I .		1	





# 2022 INDIVIDUAL STATISTICS—SACKS

4	022 INDIVIDU	AL S	TATISTICS—SACK	>
NFO	C—INDIVIDUAL SACKS			Sacks
		Sacks	Ward, Jihad, NY-G	3.0
	Bosa, Nick, S.F.	18.5	* Ebiketie, Arnold, Atl.	2.5
	Reddick, Haason, Phi. Parsons, Micah, Dal.	16.0 13.5	Golden, Markus, Ariz Gray, J.T., N.O.	2.5 2.5
	Burns, Brian, Car.	12.5	Gross-Matos, Yetur, Car.	2.5
V	Vatt, J.J., Ariz	12.5	* Hall, Logan, T.B.	2.5
	Payne, Daron, Was.	11.5 11.0	Reed, Jarran, G.B. Tomlinson, Dalvin, Min.	2.5 2.5
	Graham, Brandon, Phi. Hargrave, Javon, Phi.	11.0	Williams, Leonard, NY-G	2.5
	Sweat, Josh, Phi.	11.0	* Anderson, Ryder, NY-G	2.0
	Hunter, Danielle, Min.	10.5	* Barno, Amaré, Car.	2.0
	Smith, Za'Darius, Min. Hutchinson, Aidan, Det.	10.0 9.5	Barton, Cody, Sea.  * Bryant, Coby, Sea.	2.0 2.0
	Nwosu, Uchenna, Sea.	9.5	Collins, Zaven, Ariz	2.0
	aylor, Darrell, Sea.	9.5	Edwards, T.J., Phi.	2.0
	Floyd, Leonard, LA-R	9.0	Evans, Rashaan, Atl.	2.0
	Armstrong, Dorance, Dal. Iordan, Cameron, N.O.	8.5 8.5	Givens, Kevin, S.F. Harris, Shelby, Sea.	2.0 2.0
	Smith, Preston, G.B.	8.5	Hufanga, Talanoa, S.F.	2.0
* 1	louston, James, Det.	8.0	Kearse, Jayron, Dal.	2.0
	Sweat, Montez, Was.	8.0	Kpassagnon, Tanoh, N.O.  * McFadden, Micah, NY-G	2.0 2.0
	Allen, Jonathan, Was. Lawrence, Dexter, NY-G	7.5 7.5	Murchison, Larrell, LA-R	2.0
	Cox, Fletcher, Phi.	7.0	Nunez-Roches, Rakeem, T.B.	2.0
E	Elliss, Kaden, N.O.	7.0	Ogundeji, Adetokunbo, Atl.	2.0
	.uvu, Frankie, Car. Davis, Demario, N.O.	7.0 6.5	Okwara, Julian, Det. Okwara, Romeo, Det.	2.0 2.0
	lea, Vita, T.B.	6.5	* Paschal, Joshua, Det.	2.0
	owler, Dante, Dal.	6.0	Ramsey, Jalen, I A-R	2.0
	Gary, Rashan, G.B.	6.0	* Sanborn, Jack, Chi.	2.0
	larrett, Grady, Atl. Lawrence, DeMarcus, Dal.	6.0 6.0	St-Juste, Benjamin, Was. Turner, Payton, N.O.	2.0 2.0
	Vagner, Bobby, LA-R	6.0	Tuttle, Shy, N.O.	2.0
F	Allen, Zach, Ariz	5.5	Warner, Fred, S.F.	2.0
	Granderson, Carl, N.O.	5.5 5.5	Willis, Jordan, S.F. Wilson, Damien, Car.	2.0 2.0
١	lefferson, Quinton, Sea. Nelson, Anthony, T.B.	5.5	Woods, Al, Sea.	2.0
	Ojulari, Azeez, NY-G	5.5	Ximines, Oshane, NY-G	2.0
	White, Devin, T.B.	5.5	Anzalone, Alex, Det.	1.5
	Donald, Aaron, LA-R Ebukam, Samson, S.F.	5.0 5.0	Jones, Benito, Det. McCloud, Nick, NY-G	1.5 1.5
	Haynes, Marquis, Car.	5.0	Phillips, Harrison, Min.	1.5
(	Onyemata, David, N.O.	5.0	Pinnock, Jason, NY-G	1.5
	Vilson, Donovan, Dal.	5.0 4.5	* Robinson, Dominique, Chi. * Walker, Quay, G.B.	1.5 1.5
	Hoecht, Michael, LA-R Omenihu, Charles, S.F.	4.5	White, Kyzir, Phi.	1.5
	Brisker, Jaquan, Chi.	4.0	<ul> <li>Wyatt, Devonte, G.B.</li> </ul>	1.5
(	Carter, Lorenzo, Atl.	4.0	Amos, Adrian, G.B.	1.0
	Clark, Kenny, G.B. Cominsky, John, Det.	4.0 4.0	Anderson, Abdullah, Atl. Avery, Genard, T.B.	1.0 1.0
	Gaines, Greg, LA-R	4.0	Barnes, Derrick, Det.	1.0
J	lones II, Patrick, Min.	4.0	Barnes, Krys, G.B.	1.0
	Obada, Efe, Was.	4.0 4.0	Barr, Anthony, Dal. Blacklock, Ross, Min.	1.0 1.0
9	Odighizuwa, Osa, Dal. Simmons, Isaiah, Ariz	4.0	Brooks, Jordyn, Sea.	1.0
* 1	hibodeaux, Kayvon, NY-G	4.0	Brown, Derrick, Car.	1.0
	ryon-Shoyinka, Joe, T.B.	4.0	Buggs, Isaiah, Det.	1.0
* \	Villiams, Milton, Phi. Villiams, Sam, Dal.	4.0 4.0	Chinn, Jeremy, Car. Collins, Landon, NY-G	1.0 1.0
V	Vinfield, Antoine Jr., T.B.	4.0	Copeland, Marquise, LA-R	1.0
\	Vonnum, D.J., Min.	4.0	Crowder, Tae, NY-G	1.0
	Hollins, Justin, LA-R-G.B.	3.5 3.5	Curl, Kamren, Was. Douglas, Rasul, G.B.	1.0 1.0
1	rvin, Bruce, Sea. Nassib, Carl, T.B.	3.5	* Durant, Cobie, LA-R	1.0
	Street, Kentavius, N.O.	3.5	Edwards, Mike, T.B.	1.0
	Barrett, Shaquil, T.B.	3.0	Ellis, Justin, NY-G	1.0
	David, Lavonte, T.B. Davis, Jamin, Was.	3.0 3.0	Flannigan-Fowles, Demetr, S.F.  * Fox, Tomon, NY-G	1.0 1.0
	Enagbare, Kingsley, G.B.	3.0	Gallimore, Neville, Dal.	1.0
F	ord, Poona, Sea.	3.0	Gardeck, Dennis, Ariz	1.0
	Gipson, Trevis, Chi.	3.0 3.0	Gardner-Johnson, C.J., Phi.  * Gilbert, Zyon, NY-G	1.0 1.0
	Hicks, Jordan, Min. Packson, Drake, S.F.	3.0	Golston, Chauncey, Dal.	1.0
J	lones, Justin, Chi.	3.0	Harris, Charles, Det.	1.0
* 1	Mafe, Boye, Sea.	3.0	Harris, Chris, N.O.	1.0 1.0
3	Sanders, Myjai, Ariz Smith-Williams, James, Was.	3.0 3.0	Hicks, Akiem, T.B. Hill, Trysten, Ariz	1.0
* 1	homas, Cameron, Ariz	3.0	Hughes, JuJu, Det.	1.0

		Sacks
	Hyder, Kerry, S.F.	1.0
	Ioannidis, Matthew, Car.	1.0
	Jacobs, Jerry, Det.	1.0
	Johnson, Danny, Was.	1.0
*	Kendricks, Eric, Min.	1.0
	Lake, Quentin, LA-R Ledbetter, Jonathan, Ariz	1.0 1.0
	Lenoir, Deommodore, S.F.	1.0
	Lewis, Jourdan, Dal.	1.0
	Lewis, Terrell, LA-R Love, Julian, NY-G	1.0
	Love, Julian, NY-G	1.0
_	Maddox, Avonte, Phi.	1.0
	Malone, DeAngelo, Atl.	1.0
	Mathieu, Tyrann, N.O. Mayo, David, Was.	1.0 1.0
	McKinney, Xavier, NY-G	1.0
	McNeill, Alim, Det.	1.0
	McPhearson, Zech, Phi.	1.0
	Muhammad, Al-Quadin, Chi.	1.0
	Neal, Ryan, Sea.	1.0
	Oliver, Isaiah, Atl. Quinn, Robert, Chi.	1.0 1.0
	Ridgeway, Hassan, S.F.	1.0
	Roach, Malcolm, N.O.	1.0
*	Rodriguez, Malcolm, Det.	1.0
	Senat, Deadrin, T.B.	1.0
	Smith, Jaylon, NY-G	1.0
	Suh, Ndamukong, Phi. Thomas, Joe, Chi.	1.0 1.0
	Toohill, Casey, Was.	1.0
	Tuipulotu, Marlon, Phi.	1.0
	Vander Esch, Leighton, Dal.	1.0
	Walker, Mykal, Atl.	1.0
	Walker III, Tracy, Det.	1.0
	Watts, Armon, Chi. Wilson, Eric, G.B.	1.0 1.0
	Alford, Dee, Atl.	0.5
	Burks, Oren, S.F.	0.5
	Davenport, Marcus, N.O.	0.5
	Davis, Jarrad, NY-G	0.5
	Gipson, Tashaun, S.F. Thompson, Shaq, Car.	0.5
	Joseph, Linval, Phi.	0.5 0.5
	Littleton, Cory, Car.	0.5
	Lowry, Dean, G.B.	0.5
	Melifonwu, Ifeatu, Det.	0.5
	Murphy, Byron, Ariz	0.5
	Neal, Keanu, I.B.	0.5
	Tonga, Khyiris, Min. Williams, Jonah, LA-R	0.5 0.5
	williams, Johan, LA-IX	0.5

<sup>\*</sup> Player that was a rookie in 2022



# Inside the Numbers

Most Points in a Game by Each NFL Team	290
Records, W-L, Since 1970 AFL-NFL Merger	292
Kickoff Weekend Records, W-L	293
W-L Records of NFL Teams, 2013-22	294
Takeaways/Giveaways, 2013-22	296
NFL Individual Leaders, 2013-22	296
Teams That Have Scored 60 Points in a Game	
NFL's Oldest/Youngest Starters in 2022	297
Oldest NFL Records	297
Overtime: 2022 Games, Games by Year, W-L Records by Team	298
Overtime: Postseason Games, Miscellaneous Breakdown, Most Games in Season, Longest Streaks	299
Overtime: Shortest and Longest Games, Scoring Summary, Single-Game Records	300
Overtime Procedures	301
Passer Rating	302
Highest NFL Postseason Passer Ratings	303
Starting W-L Records of Active NFL Quarterbacks	304
Most Game-Winning Drives by QB in Fourth Quarter or Overtime, 1970-2022	
Teams That Finished in First Place After Last-Place Finish	304
Longest Winning Streaks Since 1970	304
NFL Playoff Appearances By Seasons	305
Teams in Super Bowl Contention, 1978-2022	305
Record of Teams on the Road, 1970-2022	305
Games Decided By 7 Points and 3 Points or Fewer, 1970-2022	306
Games Decided By 8 Points or Fewer, 1994-2022	306
Two-Point Conversion Results, 1994-2022	306
Bye Weeks, Team Record After, 1990-2022	306
Close Games, Team Record, 2022	307
Super Bowl Champions, Not in Playoffs Following Season	307
Postseason Play, Teams to Win 10-Plus Games and Miss Playoffs	
Super Bowl Team, Non-Division Winner	307
Playoff Teams To Finish Regular Season At or Under .500	307
Teams To Beat Opposing Team Three Times in a Season, 1970-2022	308
Coldest NFL Games	308
2022 Score By Quarters	308
Greatest Comebacks in NFL History	
Postseason, Individual, All-Time Top 10	311
Retired Uniform Numbers	312
All-Time W-L Records of Current NFL Teams	313
Television Ratings: Most-Watched Programs of All-Time; Most-Watched Programs, 2022	
Highest Scoring Weekends in NFL History	
Attendance, Paid: Top 5 NFL Totals by Season; Top 10 NFL Totals by Weekend	
Attendance, Paid: Top 10 Single-Season Totals by Franchise; Top 10 NFL Single-Game Totals	
Attendance, Paid: Year-by-Year NFL Totals, 1934-2022	331



# **-**◆

## **INSIDE THE NUMBERS**

#### RECORDS FOR NFL TEAMS FOR MOST POINTS IN A JACKSONVILLE JAGUARS GAME (REGULAR SEASON ONLY) Dec. 13, 2015, at Jacksonville Note: When the record has been achieved more than once, only the most recent game is shown; summaries are listed in alphabetical order by conference. Bold face indicates team holding record. TD: Ind—Robert Mathis; Jax—Blake Bortles, Andre Branch, Rashad **BALTIMORE RAVENS** Greene, Allen Hurns, Allen Robinson, Denard Robinson, Julius Sept. 8, 2019, at Miami Thomas. TD Passes: Jax—Blake Bortles 3. FG: Ind—Adam Vinatieri **Baltimore Ravens** ...... 21 21 10 7 — 59 3: Jax-Jason Myers. Miami Dolphins ...... 0 10 0 0 — 10 KANSAS CITY CHIEFS TD: Balt—Marquise Brown 2, Mark Ingram 2, Mark Andrews, Miles Sept. 7, 1963, at Denver Boykin, Patrick Ricard, Willie Snead; Mia-Preston Williams. TD Pass-Kansas City Chiefs ...... 14 14 21 10 — 59 es: Balt-Lamar Jackson 5; Mia-Ryan Fitzpatrick. FG: Balt-Justin Denver Broncos ...... 0 7 0 0 — 7 Tucker; Mia—Jason Sanders. TD: KC-Chris Burford 2, Frank Jackson 2, Dave Grayson, Abner **BUFFALO BILLS** Haynes, Sherrill Headrick, Curtis McClinton; Den-Lionel Taylor. TD Sept. 18, 1966, at Buffalo Passes: KC-Len Dawson 4, Curtis McClinton; Den-Mickey Slaugh-ter. FG: KC—Tommy Brooker. LAS VEGAS RAIDERS TD: Buff—Bobby Burnett 2, Butch Byrd 2, Jack Spikes 2, Bobby Crockett, Oct. 24, 2010, at Denver Jack Kemp; Mia-Dave Kocourek, Bo Roberson, John Roderick. TD Oakland Raiders 24 14 21 0 59 Denver Broncos 0 7 7 0 - 14 Passes: Buff—Jack Kemp, Daryle Lamonica; Mia—George Wilson 3. FG: Buff—Booth Lusteg; Mia—Gene Mingo. TD: Oak-Darren McFadden 4, Michael Bush, Chris Johnson, Zach CINCINNATI BENGALS Miller, Marcel Reese; Den-Knowshon Moreno 2. TD Passes: Oak-Dec. 17, 1989, at Cincinnati Jason Campbell 2; Den-Kyle Orton 2. FG: Oak-Sebastian Houston Oilers ...... 0 0 0 7 - 7 Cincinnati Bengals ..... 21 10 21 9 - 61 Janikowski. LOS ANGELES CHARGERS TD: Cin-Eddie Brown 2, Eric Ball, James Brooks, Ira Hillary, Rodney Dec. 22, 1963, at San Diego Holman, Tim McGee, Craig Taylor; Hou—Lorenzo White. TD Passes: Cin—Boomer Esiason 4, Erik Wilhelm. FG: Cin—Jim Breech 2. **CLEVELAND BROWNS** TD: SD-Paul Lowe 2, Chuck Allen, Bobby Jackson, Dave Kocourek, Nov. 7, 1954, at Cleveland Keith Lincoln, Jacque MacKinnon; Den-Billy Joe, Donnie Stone. TD Washington Redskins....... 0 3 0 0 — 3 Cleveland Browns........ 13 14 21 14 — 62 Passes: SD-John Hadl, Tobin Rote; Den-Don Breaux. FG: SD-George Blair 3; Den-Gene Mingo 2. TD: Cle—Darrell Brewster 2, Mo Bassett, Ken Gorgal, Otto Graham, MIAMI DOLPHINS Dub Jones, Dante Lavelli, Curley Morrison. TD Passes: Cle—George Nov. 24, 1977, at St. Louis Ratterman 3, Otto Graham. FG: Cle-Lou Groza 2; Wash-Vic Miami Dolphins 14 14 20 7 − 55 St. Louis Cardinals 7 0 0 7 − 14 Janowicz. DENVER BRONCOS TD: Mia-Nat Moore 3, Gary Davis, Duriel Harris, Leroy Harris, Benny Sept. 29, 2013, at Denver Malone, Andre Tillman; StL—Ike Harris, Terry Metcalf. TD Passes: Mia-Bob Griese 6; StL—Jim Hart. NEW ENGLAND PATRIOTS TD: Den-Demaryius Thomas 2, Wes Welker 2, Trindon Holliday, Nov. 18, 2012, at New England Steven Johnson, Knowshon Moreno; Phil—Jeff Maehl, Chris Polk. TD Passes: Den-Peyton Manning 4; Phil-Nick Foles. FG: Den-Matt Prater: Phil—Alex Henery 2. TD: NE-Julian Edelman 2, Rob Gronkowski 2, Alfonzo Dennard, Ste-HOUSTON TEXANS van Ridley, Aqib Talib, Shane Vereen; Ind-T.Y. Hilton 2, Delone Oct. 1, 2017 at Houston Carter. TD Passes: NE-Tom Brady 3; Ind-Andrew Luck 2. FG: NE—Stephen Gostkowski; Ind—Adam Vinatieri. **NEW YORK JETS** TD: Hou-Will Fuller 2, Lamar Miller 2, Dylan Cole, DeAndre Hopkins, Nov. 17, 1985, at New York Deshaun Watson; Tenn-Marcus Mariota 2. TD Passes: Hou-Tampa Bay Buccaneers..... 14 7 7 0 — 28 New York Jets...... 17 24 14 7 — 62 Deshaun Watson 4. FG: Hou—Ka'imi Fairbairn 3. INDIANAPOLIS COLTS TD: NYJ-Mickey Shuler 3, Johnny Hector 2, Tony Paige, Al Toon, Wesley Dec. 12, 1976, at Baltimore Walker; TB-James Wilder 2, Kevin House, Calvin Magee. TD Passes: NYJ—Ken O'Brien 5; TB—Steve DeBerg 2. FG: NYJ—Pat Leahy 2. PITTSBURGH STEELERS TD: Balt-Roger Carr, Raymond Chester, Glenn Doughty, Roosevelt Nov. 30, 1952, at Pittsburgh Leaks, Derrel Luce, Lydell Mitchell, Howard Stevens; Buff-Bob Chandler, O.J. Simpson. TD Passes: Balt—Bert Jones 3; Buff—Gary Marangi. FG: Balt. Toni Linhart 3; Buff. George Jakowenko 2. TD: Pitt-Lynn Chandnois 2, Dick Hensley 2, Jack Butler, George Hays, Ray Mathews, Ed Modzelewski, Elbie Nickel; NYG-Bill Stribling. TD Passes: Pitt-Jim Finks 4, Gary Kerkorian; NYG-Tom Landry. TENNESSEE TITANS Dec. 9, 1990, at Houston TD: Hou-Lorenzo White 4, Ernest Givins, Leonard Harris, Tony Jones, Terry Kinard; Cle—Eric Metcalf 2. TD Passes: Hou—Warren Moon 2,



Cody Carlson; Cle—Bernie Kosar. FG: Hou—Teddy Garcia.



	moise me nomseno
ARIZONA CARDINALS	MINNESOTA VIKINGS
Nov. 13, 1949, at New York	Oct. 18, 1970, at Minnesota
Chicago Cardinals	Dallas Cowbovs
New York Bulldogs 7 0 6 7 — 20	Minnesota Vikings 14 20 17 3 — 54
TD: Chi—Red Cochran 2, Pat Harder 2, Bill Dewell, Mel Kutner, Bob	TD: Minn—Clint Jones 2, Ed Sharockman 2, John Beasley, Dave
Ravensburg, Vic Schwall, Charlie Trippi; NY—Joe Golding, Frank	Osborn; Dall—Calvin Hill. TD Pass: Minn—Gary Cuozzo. FG: Minn—
Muehlheuser, Johnny Rauch. TD Passes: Chi—Paul Christman 3, Jim	Fred Cox 4; Dall—Mike Clark 2.
Hardy 3; NY—Bobby Layne. FG: Chi—Pat Harder.	NEW ORLEANS SAINTS
ATLANTA FALCONS	Oct. 23, 2011, at New Orleans
Sept. 16, 1973, at New Orleans	Indianapolis Colts
Atlanta Falcons	New Orleans Saints
TD: Atl—Ken Burrow 2, Eddie Ray 2, Wes Chesson, Tom Hayes, Art	Jed Collins, Leigh Torrence; IND—Delone Carter. TD Passes: NO—
Malone, Joe Profit; NO—Bill Butler. TD Passes: Atl—Dick Shiner 3,	Drew Brees 5. FG: NO—John Kasay 2.
Bob Lee; NO—Archie Manning. FG: Atl—Nick Mike-Mayer 2.	NEW YORK GIANTS
CAROLINA PANTHERS	Nov. 26, 1972, at New York
Dec. 8, 2002, at Carolina	Philadelphia Eagles
Cincinnati Bengals 7 10 14 0 — 31	New York Giants 14 24 10 14 — 62
Carolina Panthers 9 7 21 15 — 52	TD: NYG—Don Herrmann 2, Ron Johnson 2, Bob Tucker 2, Randy
TD: Car—Steve Smith 3, Dee Brown, Muhsin Muhammad, Al Wal-	Johnson; Phil—Harold Jackson. TD Passes: NYG—Norm Snead 3,
lace, Wesley Walls; Cin—Peter Warrick 2, Jon Kitna, Takeo Spikes.	Randy Johnson 2; Phil—John Reaves. FG: NYG—Pete Gogolak 2;
TD Passes: Car—Rodney Peete 3; Cin—Jon Kitna 2. FG: Cin—Neil	Phil—Tom Dempsey.
Rackers.	PHILADELPHIA EAGLES
CHICAGO BEARS	Nov. 6, 1934, at Philadelphia Cincinnati Reds
Dec. 7, 1980, at Chicago   Green Bay Packers 0 7 0 0 — 7	Philadelphia Eagles
Chicago Bears	TD: Phil—Joe Carter 3, Swede Hanson 3, Marvin Ellstrom, Roger
TD: Chi—Walter Payton 3, Brian Baschnagel, Robin Earl, Roland	Kirkman, Ed Matesic, Ed Storm. TD Passes: Phil—Ed Matesic 2,
Harper, Willie McClendon, Len Walterscheid, Rickey Watts; GB-	Albert Weiner 2, Marvin Ellstrom.
James Lofton. TD Passes: Chi—Vince Evans 3; GB—Lynn Dickey.	SAN FRANCISCO 49ERS
DALLAS COWBOYS	Oct. 18, 1992, at San Francisco
Oct. 12, 1980, at Dallas	Atlanta Falcons 7 3 0 7 — 17
San Francisco 49ers 0 7 0 7 — 14	San Francisco 49ers 21 21 14 0 — 56
Dallas Cowboys	TD: SF—Jerry Rice 3, Ricky Watters 3, Brent Jones, Tom Rathman;
TD: Dall—Drew Pearson 3, Ron Springs 2, Tony Dorsett, Billy Joe DuPree, Robert Newhouse; SF—Dwight Clark 2. TD Passes: Dall—	Atl—Michael Haynes, Jason Phillips. TD Passes: SF—Steve Young 3; Atl—Chris Miller, Wade Wilson. FG: Atl—Norm Johnson.
Danny White 4; SF—Steve DeBerg 2. FG: Dall—Rafael Septien.	SEATTLE SEAHAWKS
DETROIT LIONS	Dec. 9, 2012, at Seattle
Nov. 27, 1997, at Detroit	Arizona Cardinals 0 0 0 0 — 0
Chicago Bears 14 6 0 0 — 20	Seattle Seahawks 10 28 13 7 — 58
Detroit Lions	TD: Sea—Marshawn Lynch 3, Zach Miller, Richard Sherman, Mal-
TD: Det—Herman Moore, Johnnie Morton, Ron Rivers, Barry	colm Smith, Leon Washington. TD Passes: Sea—Russell Wilson. FG:
Sanders 3, Tracy Scroggins; Chi—Raymont Harris, Ricky Proehl. TD	Sea—Stephen Hauschka 3.
Passes: Det—Scott Mitchell 2; Chi—Erik Kramer. FG: Det—Jason	TAMPA BAY BUCCANEERS
Hanson 2; Chi—Jeff Jaeger 2.	Sept. 29, 2019, at Los Angeles
GREEN BAY PACKERS	Tampa Bay Buccaneers         7         21         3         24         —         55           Los Angeles Rams         0         17         3         20         —         40
Oct. 7, 1945, at Milwaukee  Detroit Lions	TD: TB—Chris Godwin 2, Peyton Barber, Cameron Brate, Mike
Green Bay Packers 0 41 9 7 — 57	Evans, Ronald Jones, Ndamukong Suh; LAR—Todd Gurley 2, Gerald
TD: GB—Don Hutson 4, Charley Brock, Irv Comp, Ted Fritsch, Clyde	Everett, Cooper Kupp, Marcus Peters. TD Passes: TB—Jameis Win-
Goodnight; Det—Chuck Fenenbock, John Greene, Bob Westfall. TD	ston 4; LAR—Jared Goff 2. FG: TB—Matt Gay 2; LAR—Greg Zuer-
Passes: GB—Tex McKay 4, Lou Brock, Irv Comp; Det—Dave Ryan.	lein.
LOS ANGELES RAMS	WASHINGTON COMMANDERS
Oct. 22, 1950, at Los Angeles	Nov. 27, 1966, at Washington
Baltimore Colts	New York Giants
Los Angeles Rams	Washington Redskins 13 21 14 24 — 72 TD: Wash—A.D. Whitfield 3, Brig Owens 2, Charley Taylor 2, Rickie
(Crazylegs) Hirsch, Dick Hoerner, Ralph Pasquariello, Dan Towler,	Harris, Joe Don Looney, Bobby Mitchell; NYG—Allen Jacobs, Homer
Bob Waterfield; Balt—Chet Mutryn 2, Adrian Burk, Billy Stone. TD	Jones, Dan Lewis, Joe Morrison, Aaron Thomas, Gary Wood. TD
Passes: LA—Norm Van Brocklin 2, Bob Waterfield 2, Glenn Davis;	Passes: Wash—Sonny Jurgensen 3; NYG—Gary Wood 2, Tom
Balt—Adrian Burk 3.	Kennedy. FG: Wash—Charlie Gogolak.







RECORDS OF	FNFL	TEA	VIS :	SINCE	E 1970 AI	FL-NFL I	MERGER	
					Division	Playoff	Postseason	Super Bowl
AFC	W	L	Т	Pct.	Titles	Berths	Record	Record
Pittsburgh	504	318	4	.613	24	32	36-26	6-2
New England	474	352	0	.574	21	27	36-21	6-5
Miami	470	354	2	.570	13	24	20-22	2-3
Denver	461	359	6	.562	15	22	23-19	3-5
Baltimore***	243	190	1	.561	6	14	16-12	2-0
Kansas City	434	385	7	.530	13	21	15-19	2-1
Las Vegas	420	400	6	.512	12	20	22-17	3-1
Indianapolis	414	409	3	.503	15	24	19-22	2-1
Tennessee	400	424	2	.485	7	20	15-20	0-1
Buffalo	397	426	2	.482	10	18	16-18	0-4
L.A. Chargers	392	429	5	.478	10	15	11-15	0-1
Cincinnati	378	443	4	.461	11	16	10-16	0-3
N.Y. Jets	352	472	2	.427	2	12	10-12	0-0
Houston****	142	195	1	.422	6	6	4- 6	0-0
Jacksonville**	189	261	0	.420	4	8	8-8	0-0
Cleveland+	321	453	4	.415	6	12	5-12	0-0
			_		Division	Playoff	Postseason	Super Bowl
NFC	W	L	T	Pct.	Titles	Berths	Record	Record
Dallas	483	343	0	.585	21	31	35-26	5-3
Minnesota	464	358	4	.564	19	29	19-29	0-3
San Francisco	454	368	4	.552	21	27	36-22	5-2
Green Bay	446	370	10	.546	16	24	24-22	2-1
Philadelphia	429	388	9	.525	12	25	21-24	1-3
Seattle*	383	358	1	.517	11	20	17-19	1-2
Washington	421	401	4	.512	9	19	20-16	3-2
L.A. Rams	413	408	5	.503	14	23	23-21	2-3
Chicago	399	426	1	.484	11	16	10-15	1-1
N.Y. Giants	391	431	4	.476	8	17	21-13	4-1
New Orleans	391	431	4	.476	9	14	10-13	1-0
Carolina**	212	237	1	.472	6	8	9- 8	0-2
Atlanta	371	450	5	.452	6	14	10-14	0-2
Arizona	349	469	8	.427	5	9	6- 9	0-1
Detroit	337	483	6	.412	3	12	1-12	0-0
Tampa Bay*	299	442	1	.404	8	13	11-11	2-0

<sup>\*</sup>Entered NFL in 1976.

HOME RECOR	DS OF	NFL	TEA	MS
SINCE 1970 A				
AFC	W	L	Τ	Pct.
Pittsburgh	295	116	2	.717
Baltimore***	148	68	1	.684
Denver	276	134	4	.672
Miami	270	141	1	.657
New England	268	145	0	.649
Kansas City	252	157	3	.616
Las Vegas	233	178	2	.567
Buffalo	232	181	1	.562
Cincinnati	227	182	3	.555
Tennessee	225	187	1	.546
Indianapolis	224	187	2	.545
L.A. Chargers	221	189	2	.539
Jacksonville**	115	110	0	.511
Houston****	81	87	1	.482
Cleveland+	185	200	3	.481
N.Y. Jets	193	218	1	.470
NFC Minnesota Dallas Green Bay Seattle* San Francisco Washington Philadelphia Chicago L.A. Rams Atlanta Carolina** N.Y. Giants Detroit New Orleans Arizona	W 277 270 266 225 247 235 234 230 227 216 117 214 212 208 202	L 136 143 140 147 163 175 176 182 184 197 108 198 200 204 205	T 1 0 7 0 3 2 4 1 2 1 0 2 1 1 5	Pct670 .654 .653 .605 .602 .573 .570 .558 .552 .523 .520 .519 .515 .505 .496
Tampa Bay*	176	194	1	.476

<sup>\*</sup>Entered NFL in 1976.

1982-94, and Oakland, 1960-81, 1995-2019.

Indianapolis totals include Baltimore,

1970-83

Tennessee totals include Houston Oilers, 1970-96.

L.A. Chargers totals include San Diego, 1970-2016.

L.A. Rams totals include St. Louis, 1995-2015.

Arizona totals include St. Louis, 1970-87, and Phoenix, 1988-93. Tie games before 1972 are not calculated

e games beiore 1972 are not caid in won-lost percentage.



<sup>\*\*</sup>Entered NFL in 1995.

<sup>\*\*\*</sup>Entered NFL in 1996.

<sup>\*\*\*\*</sup>Entered NFL in 2002. +Did not play, 1996-98.

Las Vegas totals include Los Angeles, 1982-94, and Oakland, 1960-81, 1995-2019. Indianapolis totals include Baltimore, 1970-83.

Tennessee totals include Houston Oilers, 1970-96.

L.A. Chargers totals include San Diego, 1970-2016.

L.A. Rams totals include St. Louis, 1995-2015.

Arizona totals include St. Louis, 1970-87, and Phoenix, 1988-93.

Tie games before 1972 are not calculated in won-lost percentage.

<sup>\*\*</sup>Entered NFL in 1995.

<sup>\*\*\*</sup>Entered NFL in 1996.

<sup>\*\*\*\*</sup>Entered NFL in 2002.

<sup>+</sup>Did not play, 1996-98.

Las Vegas totals include Los Angeles,



ROAD RECOR					RECORDS OF TE					Longest	Longest	Current
AFC	W	L	T	Pct.	AFC	W	L	Т	Pct.	W Strk.	L Strk.	Streak
Pittsburgh	209	202	2	.508	Denver	40	22	i	.645	7 7	4	L-1
New England	206	207	0	.499	Kansas City	36	27	0	.571	8	4	W-8
Miami	200	213	1	.484	L.A. Chargers	36	27	0	.571	6	6	W-4
Indianapolis	190	222	1	.461	Baltimore	15	12	0	.556	5	4	W-1
Las Vegas	187	222	4	.457	New England	35	28	0	.556	10	3	L-2
Denver	185	225	2	.451	Pittsburgh	46	37	5	.554	8	3	W-3
Kansas City	182	228	4	.444	Miami	31	25	1	.554	11	5	W-2
Baltimore	95	122	0	.438	Tennessee	32	31	0	.508	4	3	L-2
Tennessee	175	237	1	.425	Houston	10	10	1	.500	5	4	T-1
L.A. Chargers	171	240	3	.416	Jacksonville	14	14	0	.500	6	5	L-2
Buffalo	165	245	1	.402	Indianapolis	33	36	1	.479	8	8	T-1
N.Y. Jets	159	254	1	.385	Las Vegas	30	33	0	.476	5	6	L-1
Cincinnati	151	261	1	.367	Cincinnati	25	30	0	.455	4	4	L-1
Houston	61	108	0	.361	N.Y. Jets	28	35	0	.444	5	5	L-4
Cleveland	136	253	1	.350	Buffalo	27	36	0	.429	6	5	W-1
Jacksonville	74	151	0	.329	Cleveland	28	41	1	.407	5	13	W-1
NFC	W	L	Т	Pct.						Longest	Longest	Current
Dallas	213	200	0	.516	NFC	W	L	Τ	Pct.	W Štrk.	L Strk.	Streak
San Francisco	207	205	1	.502	Dallas	39	23	1	.629	17	5	L-3
Philadelphia	195	212	5	.479	Green Bay	58	41	3	.586	6	6	L-2
Minnesota	187	222	3	.458	Minnesota	35	26	1	.574	5	3	W-1
L.A. Rams	186	224	3	.454	Chicago	56	42	5	.571	9	6	W-1
Washington	186	226	2	.452	N.Y. Giants	51	42	5	.548	4	5	W-1
New Orleans	183	227	3	.446	San Francisco	39	33	1	.542	6	3	L-1
Green Bay	180	230	3	.439	Detroit	48	42	3	.533	10	4	L-3
N.Y. Giants	177	233	2	.432	L.A. Rams	45	40	0	.529	5	6	L-1
Seattle	158	211	1	.428	Washington	43	44	4	.494	6	5	W-1
Carolina	95	129	1	.424	Atlanta	28	29	0	.491	5	5	L-5
Chicago	169	244	0	.409	Philadelphia	41	47	1	.466	5	9	W-2
Atlanta	155	253	4	.380	Seattle	20	27	0	.426	4	8	W-4
Arizona	147	264	3	.358	Tampa Bay	20	27	0	.426	3	5	W-2
Tampa Bay	123	248	0	.332	Arizona	42	57	3	.425	6	7	L-1
idilipa bay												
Detroit	125	283	5	.308	Carolina	11	17 35	0	.393	3	5	L-1

\*Entered NFL in 1976.

1960-81, 1995-2019. Indianapolis totals include Baltimore, 1970-

Tennessee totals include Houston Oilers,

L.A. Chargers totals include San Diego,

1970-2016. L.A. Rams totals include St. Louis,

1995-2015. Arizona totals include St. Louis,

1970-87, and Phoenix, 1988-93. Tie games before 1972 are not calculated in won-lost percentage. L.A. Chargers totals include San Diego, 1961-2016.

New England totals include Boston, 1960-70.

Kansas City totals include Dallas Texans, 1960-62.

Tennessee totals include Houston Oilers, 1960-96. Indianapolis totals include Baltimore, 1953-83.

Las Vegas totals include Los Angeles, 1982-94, and Oakland, 1960-81, 1995-2019. Detroit totals include Portsmouth Spartans, 1930-33.

L.A. Rams totals include Cleveland, 1937-42, 1944-45, and St. Louis, 1995-2015. Arizona totals include Chicago, 1920-59, St. Louis, 1960-87, and Phoenix, 1988-93. Chicago totals include Decatur Staleys, 1920, and Chicago Staleys, 1921. Washington totals include Boston Braves, 1932 and Boston Redskins, 1933-36. NOTE: Tie games before 1972 are not calculated in won-lost percentage.





<sup>\*\*</sup>Entered NFL in 1995.

<sup>\*\*\*</sup>Entered NFL in 1996.

<sup>\*\*\*\*</sup>Entered NFL in 2002.

<sup>+</sup>Did not play, 1996-98.

Las Vegas totals include Los Angeles, 1982-94, and Oakland,



RECORDS OF	NFL	TEA	VIS,	2013	-22			
	R	egula	r Se	ason	Division	Playoff	Postseason	Super Bowl
AFC	W	L	Τ	Pct.	Titles	Berths	Record	Record
Kansas City	117	45	0	.722	7	9	12-7	2-1
New England	111	51	0	.685	7	8	13-5	3-1
Pittsburgh	100	60	2	.623	4	6	3-6	0-0
Baltimore	93	69	0	.574	2	5	2-5	0-0
Buffalo	92	69	0	.571	3	5	4-5	0-0
Indianapolis	83	78	1	.515	2	4	4-4	0-0
Cincinnati	80	78	3	.506	4	5	5-5	0-1
Denver	81	81	0	.500	3	3	5-2	1-1
L.A. Chargers**	79	83	0	.488	0	3	2-3	0-0
Tennessee	78	84	0	.481	2	4	3-4	0-0
Miami	78	84	0	.481	0	2	0-2	0-0
Las Vegas***	67	95	0	.414	0	2	0-2	0-0
Houston	65	96	1	.404	4	4	2-4	0-0
N.Y. Jets	56	106	0	.346	0	0	0-0	0-0
Cleveland	54	107	1	.336	0	1	1-1	0-0
Jacksonville	49	113	0	.302	2	2	3-2	0-0
	R	egula	r Se	ason	Division	Playoff	Postseason	Super Bowl
NFC	W	L	Τ	Pct.	Titles	Berths	Record	Record
Seattle	103	58	1	.639	4	8	8-7	1-1
Green Bay	100	60	2	.623	6	7	6-7	0-0
New Orleans	97	65	0	.599	4	5	4-5	0-0
Dallas	94	68	0	.580	4	5	3-5	0-0
Philadelphia	92	69	1	.571	4	6	6-5	1-1
Minnesota	90	70	2	.562	3	4	2-4	0-0
L.A. Rams*	84	78	0	.519	3	4	7-3	1-1

	R	egula:	r Se	ason	Division	Playoff	Postseason	Super Bowl
NFC	W	Ľ	Τ	Pct.	Titles	Berths	Record	Record
Seattle	103	58	1	.639	4	8	8-7	1-1
Green Bay	100	60	2	.623	6	7	6-7	0-0
New Orleans	97	65	0	.599	4	5	4-5	0-0
Dallas	94	68	0	.580	4	5	3-5	0-0
Philadelphia	92	69	1	.571	4	6	6-5	1-1
Minnesota	90	70	2	.562	3	4	2-4	0-0
L.A. Rams*	84	78	0	.519	3	4	7-3	1-1
Arizona	80	80	2	.500	1	3	1-3	0-0
Carolina	80	81	1	.497	3	4	3-4	0-1
San Francisco	79	83	0	.488	2	4	8-4	0-1
Atlanta	71	91	0	.438	1	2	3-2	0-1
Detroit	69	91	2	.432	0	2	0-2	0-0
Tampa Bay	70	92	0	.432	2	3	5-2	1-0
Chicago	64	98	0	.395	1	2	0-2	0-0
Washington	63	97	2	.395	2	2	0-2	0-0
N.Y. Giants	61	100	1	.380	0	2	1-2	0-0

<sup>\*</sup>Totals include St. Louis, 2013-15.

HOME RECORDS		
AFC	W - L - T	Pct.
Kansas City	61-20-0	.753
New England	61-20-0	.753
Pittsburgh	56-24-1	.698
Baltimore	54-27-0	.667
Buffalo	52-29-0	.642
Cincinnati	47-31-2	.600
Denver	48-33-0	.593
Miami	47-34-0	.580
Indianapolis	46-35-0	.568
L.A. Chargers**	42-39-0	.519
Tennessee	41-40-0	.506
Las Vegas***	38-43-0	.469
Houston	36-44-1	.451
Cleveland	35-45-1	.438
N.Y. Jets	34-47-0	.420
Jacksonville	31-50-0	.383
NEC	W.I.T	Pct
NFC Green Bay	W - L - T	Pct.
Green Bay	59-20-2	.741
Green Bay Minnesota	59-20-2 55-26-0	.741 .679
Green Bay Minnesota Seattle	59-20-2 55-26-0 55-26-0	.741 .679 .679
Green Bay Minnesota Seattle New Orleans	59-20-2 55-26-0 55-26-0 51-30-0	.741 .679 .679 .630
Green Bay Minnesota Seattle New Orleans Philadelphia	59-20-2 55-26-0 55-26-0 51-30-0 49-31-1	.741 .679 .679 .630 .611
Green Bay Minnesota Seattle New Orleans Philadelphia Dallas	59-20-2 55-26-0 55-26-0 51-30-0 49-31-1 49-32-0	.741 .679 .679 .630 .611 .605
Green Bay Minnesota Seattle New Orleans Philadelphia Dallas Carolina	59-20-2 55-26-0 55-26-0 51-30-0 49-31-1 49-32-0 45-36-0	.741 .679 .679 .630 .611 .605
Green Bay Minnesota Seattle New Orleans Philadelphia Dallas Carolina L.A. Rams*	59-20-2 55-26-0 55-26-0 51-30-0 49-31-1 49-32-0 45-36-0 45-36-0	.741 .679 .679 .630 .611 .605 .556
Green Bay Minnesota Seattle New Orleans Philadelphia Dallas Carolina L.A. Rams* San Francisco	59-20-2 55-26-0 55-26-0 51-30-0 49-31-1 49-32-0 45-36-0 41-40-0	.741 .679 .679 .630 .611 .605 .556 .556
Green Bay Minnesota Seattle New Orleans Philadelphia Dallas Carolina L.A. Rams* San Francisco Arizona	59-20-2 55-26-0 55-26-0 51-30-0 49-31-1 49-32-0 45-36-0 41-40-0 39-40-2	.741 .679 .679 .630 .611 .605 .556 .556
Green Bay Minnesota Seattle New Orleans Philadelphia Dallas Carolina L.A. Rams* San Francisco Arizona Detroit	59-20-2 55-26-0 55-26-0 51-30-0 49-31-1 49-32-0 45-36-0 41-40-0 39-40-2 39-42-0	.741 .679 .679 .630 .611 .605 .556 .556 .506 .494
Green Bay Minnesota Seattle New Orleans Philadelphia Dallas Carolina L.A. Rams* San Francisco Arizona Detroit Atlanta	59-20-2 55-26-0 55-26-0 51-30-0 49-31-1 49-32-0 45-36-0 45-36-0 41-40-0 39-40-2 39-42-0 37-44-0	.741 .679 .679 .630 .611 .605 .556 .556 .506 .494 .481
Green Bay Minnesota Seattle New Orleans Philadelphia Dallas Carolina L.A. Rams* San Francisco Arizona Detroit Atlanta Tampa Bay	59-20-2 55-26-0 55-26-0 55-26-0 55-30-0 49-31-1 49-32-0 45-36-0 45-36-0 41-40-0 39-40-2 39-42-0 37-44-0 37-44-0	.741 .679 .679 .630 .611 .605 .556 .506 .494 .481 .457
Green Bay Minnesota Seattle New Orleans Philadelphia Dallas Carolina L.A. Rams* San Francisco Arizona Detroit Atlanta Tampa Bay N.Y. Giants	59-20-2 55-26-0 55-26-0 51-30-0 49-31-1 49-32-0 45-36-0 41-40-0 39-40-2 39-42-0 37-44-0 37-44-0 34-46-1	.741 .679 .679 .630 .611 .605 .556 .556 .506 .494 .481
Green Bay Minnesota Seattle New Orleans Philadelphia Dallas Carolina L.A. Rams* San Francisco Arizona Detroit Atlanta Tampa Bay	59-20-2 55-26-0 55-26-0 55-26-0 55-30-0 49-31-1 49-32-0 45-36-0 45-36-0 41-40-0 39-40-2 39-42-0 37-44-0 37-44-0	.741 .679 .679 .630 .611 .605 .556 .506 .494 .481 .457 .457

<sup>\*</sup>Totals include St. Louis, 2013-15. \*\*Totals include San Diego, 2013-16. \*\*Totals include Oakland, 2013-19.



<sup>\*\*</sup>Totals include San Diego, 2013-16. \*\*\*Totals include Oakland, 2013-19.



79-83-0

71-91-0

69-91-2

70-92-0

64- 98-0

63-97-2

61-100-1

488

.438

.432

.432

.395

.395

.380

30-21-0

23-26-0

22-27-0

22-28-0

17-32-0

17-31-1

19-31-1

#### ROAD RECORDS, 2013-22 **RECORDS BY MONTHS, 2013-22** W-L-T Pct. Oct. Nov. Dec. Total Sept. 56-25-0 .691 W - L - T W - L - T W-I-T W-I-T Kansas City AFC. W - L - T Pct New England 50-31-0 .617 27-10-0 39-12-0 117-45-0 Kansas City 25-8-0 26-15-0 .722 44-36-1 .549 New England 24-10-0 26- 9-0 29-21-0 111-51-0 Pittsburgh 32-11-0 685 Buffalo 40-40-0 .500 Pittsburgh 15-18-1 25-13-0 25-13-1 35-16-0 100-60-2 .623 Baltimore 39-42-0 .481 Baltimore 21-13-0 19-20-0 25-13-0 28-23-0 93-69-0 .574 92-69-0 571 Indianapolis 37-43-1 .463 Buffalo 20-14-0 23-17-0 21-17-0 28-21-0 37-44-0 14-19-1 22-19-0 25-24-0 83- 78-1 L.A. Chargers\*\* .457 Indianapolis 22-16-0 .515 Cincinnati Tennessee 37-44-0 .457 18-17-1 19-19-2 16-19-0 27-23-0 80-78-3 506 Cincinnati 33-47-1 .414 Denver 21-11-0 21-21-0 16-21-0 23-28-0 81-81-0 .500 33-48-0 .407 L.A. Chargers\*\* 15-19-0 26-25-0 79-83-0 .488 Denver 20-19-0 18-20-0 Miami 31-50-0 .383 Miami 16-19-0 15-23-0 22-16-0 25-26-0 78-84-0 .481 Houston 29-52-0 .358 Tennessee 19-15-0 18-20-0 19-22-0 22-27-0 78-84-0 .481 Las Vegas\*\*\* Las Vegas\*\*\* 29-52-0 .358 15-19-0 19-31-0 67-95-0 14-22-0 19-23-0 414 N.Y. Jets 22-59-0 .272 16-25-0 17-19-0 19-32-0 65- 96-1 .404 Houston 13-20-1 N.Y. Jets 9-24-0 19-33-0 56-106-0 .346 Cleveland 19-62-0 235 17-25-0 11-24-0 Jacksonville 18-63-0 .222 Cleveland 13-19-1 12-31-0 15-22-0 14-35-0 54-107-1 .336 Jacksonville 11-24-0 9-31-0 11-25-0 18-33-0 49-113-0 .302 NFC W-I-T Pct Seattle 48-32-1 .599 Sept. Oct. Nov. Dec. Total NFC W - L - T W - L - T New Orleans 46-35-0 .568 W - L - T W - L - T W - L - T Pct. Dallas 45-36-0 .556 Seattle 20-13-0 26-13-1 24-14-0 33-18-0 103-58-1 .639 Green Bay Philadelphia 43-38-0 .531 36-12-0 100-60-2 .623 23-10-1 26-12-0 15-26-1 Arizona 41-40-0 .506 New Orleans 16-18-0 30-8-0 23-19-0 28-20-0 97-65-0 599 41-40-0 Green Bay .506 Dallas 21-13-0 22-16-0 22-21-0 29-18-0 94-68-0 580 92- 69-1 L.A. Rams' 39-42-0 481 Philadelphia 18-15-1 24-17-0 20-17-0 30-20-0 571 24-14-1 San Francisco 38-43-0 .469 Minnesota 16-17-1 23-15-0 27-24-0 90-70-2 .562 Minnesota 35-44-2 444 L.A. Rams\* 21-12-0 23-17-0 15-23-0 25-26-0 84- 78-0 .519 Carolina 35-45-1 .438 Arizona 16-16-1 25-18-1 17-18-0 22-28-0 80-80-2 .500 34-47-0 .420 Carolina 18-14-0 20-19-0 22-26-0 80-81-1 .497 Atlanta 20-22-1

Tampa Bay

Washington

N.Y. Giants

Chicago

Detroit

33-48-0

31-50-0

30-49-2

29-50-2

27-54-0

.407

383

.383

.370

.333

San Francisco

Tampa Bay

Washington

N.Y. Giants

Chicago

Atlanta

Detroit

15-18-0

15-19-0

14-19-1

14-19-0

18-17-0

11-22-0

10-24-0

18-24-0

17-24-0

15-24-0

13-25-0

14-25-0

18-23-1

16-24-0

16-20-0

16-22-0

18-21-1

21-20-0

15-24-0

17-21-0

16-21-0





<sup>\*</sup>Totals include St. Louis, 2013-15.

<sup>\*\*</sup>Totals include San Diego, 2013-16.

<sup>\*\*\*</sup>Totals include Oakland, 2013-19.

December totals include January. \*Totals include St. Louis. 2013-15.

<sup>\*\*</sup>Totals include San Diego, 2013-16.

<sup>\*\*\*</sup>Totals include Oakland, 2013-19.



<b>TAKEAWAYS</b>			.vo -	040 -	- 1/2			Fares-13	Jarda D I	ina C		
		<b>EAWA</b> akeawa			<b>2</b> Siveaw	avs		Fewest '	<b>Yards Rush</b> New Engla		Bay, Oct. 3, 2021	
AFC		Fum.			Fum.		Net Diff.	1		s at Dallas, D		
New England	173	89	262	98	70	168	+94	2		ampa Bay, No		
Kansas City	156	103	259	86	89	175	+84	3	Tampa Bay	vs. Kansas (	City, Oct. 2, 2022	
Buffalo	170	91	261	130	89	219	+42	6			Nov. 26, 2017	
Indianapolis	139	104	243	133	92	225	+18		rds Passing			
Pittsburgh	146	95	241	147	77	224	+17	522			lis, Oct. 26, 2014	
Baltimore	131	95	226	144	73	217	+9	505			ants, Nov. 1, 2015	
Cincinnati	149	66	215	132	91	223	-8 14	498			Oct. 30, 2016 (ot)	
Houston	126	89	215	144	87	231	-16 17	498			Dec. 26, 2021	
L.A. Chargers** Miami	126 144	82 74	208 218	141 152	84 84	225 236	-17 -18	490 Fowest \	Yards Pass		ıy, Sept. 29, 2019	
Tennessee	130	74	204	129	93	222	-18	-6		at Chicago,	lan 2 2022	
Denver	138	87	225	153	94	247	-22	1		Cleveland, S		
Cleveland	129	79	208	162	97	259	-51	5		t Buffalo, Jan.		
Las Vegas***	98	82	180	130	108	238	-58	6			o, Dec. 4, 2016	
Jacksonville	108	86	194	149	109	258	-64	12			, Nov. 29, 2020	
N.Y. Jets	110	72	182	173	86	259	-77	NFL IN	DIVIDUAL	LEADERS	5, 2013-22	
								Points			Passing Yards	
		akeawa			Siveaw			Justin Tu	cker	1,370	Tom Brady	44,408
NFC		Fum.			Fum.		Net Diff.	Mason C		1,156	Matt Ryan	43,835
Seattle	147	106	253	93	76	169	+84	Greg Zue	erlein	1,154	Matthew Stafford	39,275
Green Bay	143	83	226	88	83	171	+55	Matt Prat		1,138	Russell Wislon	37,465
Minnesota	141	88	229	112	86	198	+31	Robbie G	Gould	1,059	Aaron Rodgers	37,394
New Orleans	130	86	216	112	83	195	+21	Touchdo	winc		TD Daccas	
Dallas L.A. Rams*	128 148	110 101	238 249	125 141	94 92	219 233	+19 +16	Touchdo Davante		87	TD Passes Tom Brady	315
Arizona	135	103	238	153	79 79	232	+10	Mike Eva		82	Aaron Rodgers	304
Philadelphia	139	103	241	129	107	236	+5	Derrick F		81	Russell Wilson	282
Carolina	138	104	242	157	83	240	+2	Ezekiel E		80	Matt Ryan	254
Atlanta	122	85	207	125	93	218	-11	Two tied		79	Matthew Stafford	253
San Francisco	125	90	215	128	104	232	-17	F			5 "	
Tampa Bay	139	114	253	169	101	270	-17	Field Go		222	Receptions	050
Detroit	117	81	198	127	89	216	-18	Justin Tu Greg Zue		333 271	DeAndre Hopkins Travis Kelce	853 814
Washington	127	97	224	148	101	249	-25	Matt Prat		256	Keenan Allen	796
Chicago	126	88	214	152	93	245	-31	Graham		245	Antonio Brown	777
N.Y. Giants	137	90	227	153	109	262	-35	Mason C		243	Julio Jones	770
*Totals include \$									,			
**Totals include									Attempts		Receiving Yards	
***Totals include	? Uakia	ina, 20	13-19.					Ezekiel E		1,881	Julio Jones	11,472
DEST TAKEA	18/83//	CIVE	\\A\/A\/	DIEEE	DENI	-141 6	TACON!	Frank Go Derrick F		1,824 1,750	DeAndre Hopkins Mike Evans	11,298 10,425
<b>BEST TAKEA</b> +43 Washi	ington,		AVVAY	DIFFE	KENI	IAL, S	EASUN	LeSean I		1,622	Travis Kelce	10,423
		d, 2010						Le'Veon		1,595	Antonio Brown	10,229
		2010 20, 201								,		
	is City,							Rushing	Yards		Receiving TD	
, Lo , Karioa	o ony	.,,,						Derrick F		8,335	Davante Adams	87
HIGH AND LO	W SIN	IGLE-0	SAME	YARD	AGE TO	OTALS	, 2013-22	Ezekiel E		8,262	Mike Evans	81
Most Total Yar								LeSean I		7,236	Antonio Brown DeAndre Hopkins	76 71
		Miomi	Sept. 8	3, 2019	)			Frank Go Mark Ing		7,161 7,035	Travis Kelce	
	ore at	iviiaiiii,		0-1-0	6, 201	4		I wank mg				
643 Baltim			napolis	, UCI. 2						7,033	Travis Reice	69
643 Baltim 639 Pittsbu 626 Oak. F	urgh vs Raiders	s. India s at Tar	npa Ba	y, Oct.	30, 20			Rushing		7,033	Interceptions	69
643 Baltim 639 Pittsbu 626 Oak. F 625 New C	urgh vs Raiders	s. India s at Tar		y, Oct.	30, 20			Rushing Derrick F	TDs	7,033		32
643 Baltim 639 Pittsbu 626 Oak. F 625 New C 623 Detroi	urgh vs Raiders Orleans t vs. Da	s. India s at Tar s vs. Da allas, C	npa Ba	y, Oct. ov. 10,	30, 20			Derrick F Ezekiel E	TDs lenry Elliott	78 68	Interceptions Marcus Peters Tashaun Gipson	32 31
643 Baltim 639 Pittsbu 626 Oak. F 625 New C 623 Detroi Fewest Total Y	urgh vs Raiders Orleans t vs. Da 'ards, (	s. Indiai s at Tar s vs. Da allas, C Game	npa Ba allas, N Oct. 27,	y, Oct. ov. 10, 2013	30, 20 2013			Derrick F Ezekiel E Todd Gui	TDs lenry Elliott rley	78 68 67	Interceptions Marcus Peters Tashaun Gipson Harrison Smith	32 31 31
643 Baltim 639 Pittsbu 626 Oak. F 625 New C 623 Detroi Fewest Total Y 47 Chicag	urgh vs Raiders Orleans t vs. Da 'ards, ( go at C	s. India s at Tar s vs. Da allas, C Game Clevelar	npa Ba allas, N Oct. 27, nd, Sep	y, Oct. ov. 10, 2013 ot. 26, 2	30, 20 2013			Derrick F Ezekiel E	TDs lenry Elliott rley	78 68	Interceptions Marcus Peters Tashaun Gipson Harrison Smith Tyrann Mathieu	32 31 31 29
643 Baltim 639 Pittsbu 626 Oak. F 625 New C 623 Detroi Fewest Total Y 47 Chicag 53 N.Y. Ju	urgh vs Raiders Orleans t vs. Da 'ards, ( go at C ets at E	s. India s at Tar s vs. Da allas, C Game Clevelar Buffalo,	npa Ba allas, N Oct. 27, nd, Sep , Jan. 9	y, Oct. ov. 10, 2013 ot. 26, 2	30, 20 2013 2021	16 (ot)		Derrick F Ezekiel E Todd Gu Three tie	TDs lenry Elliott rley d	78 68 67	Interceptions Marcus Peters Tashaun Gipson Harrison Smith	32 31 31 29
643 Baltim 639 Pittsbu 626 Oak. F 625 New C 623 Detroi Fewest Total Y 47 Chicaç 53 N.Y. J 89 Washi	urgh vs Raiders Orleans t vs. Da 'ards, ( go at C ets at E ington	s. Indiai s at Tar s vs. Da allas, C Game Clevelar Buffalo, vs. Phil	mpa Ba allas, N Oct. 27, nd, Sep , Jan. 9 ladelph	y, Oct. ov. 10, 2013 ot. 26, 2 , 2022 ia, Dec	30, 20 2013 2021 2021 203, 2	16 (ot)		Derrick F Ezekiel E Todd Gu Three tie	TDs denry Elliott rley d	78 68 67 55	Interceptions Marcus Peters Tashaun Gipson Harrison Smith Tyrann Mathieu Two tied	32 31 31 29
643 Baltim 639 Pittsbu 626 Oak. F 625 New C 623 Detroi Fewest Total Y 47 Chicaç 53 N.Y. Ju 89 Washi 100 N.Y. Ju	urgh vs Raiders Drleans t vs. Da 'ards, ( go at C ets at E ington v ets at E	s. Indiai s at Tar s vs. Da allas, C Game Clevelar Buffalo, vs. Phil Denver	mpa Ba allas, N Oct. 27, nd, Sep , Jan. 9 ladelph , Dec. ~	y, Oct. ov. 10, 2013 ot. 26, 2 , 2022 ia, Dec 10, 201	30, 20 2013 2021 2021 203, 2	16 (ot)		Derrick F Ezekiel E Todd Gui Three tie Passing Tom Brad	TDs lenry Elliott ley d Attempts	78 68 67 55	Interceptions Marcus Peters Tashaun Gipson Harrison Smith Tyrann Mathieu Two tied Sacks	32 31 31 29 28
643 Baltim 639 Pittsb. 626 Oak. F 625 New C 623 Detroi Fewest Total Y 47 Chicae 53 N.Y. Ji 99 Washi 100 N.Y. Ji 103 Miami	urgh vs Raiders Drleans t vs. Da 'ards, ( go at C ets at E ington ets at I at Bufi	s. Indian s at Tar s vs. Da allas, C Game Clevelar Buffalo, vs. Phil Denver, falo, De	mpa Ba allas, N Oct. 27, nd, Sep , Jan. 9 ladelph , Dec. 22, ec. 22,	y, Oct. ov. 10, 2013 ot. 26, 2 , 2022 ia, Dec 10, 201 2013	30, 20 2013 2021 :. 30, 2	16 (ot) 018		Derrick F Ezekiel E Todd Gu Three tie	TDs denry Elliott rley d Attempts dy	78 68 67 55	Interceptions Marcus Peters Tashaun Gipson Harrison Smith Tyrann Mathieu Two tied	32 31 31 29 28
643 Baltim 639 Pittsbt 626 Oak. F 625 New C 623 Detroi Fewest Total Y 47 Chicaç 53 N.Y. J 89 Washi 100 N.Y. J 103 Miami 103 N.Y. J	urgh vs Raiders Drleans t vs. Da 'ards, ( go at C ets at E ington ets at E at Buff ets at I	s. Indian s at Tar s vs. Da allas, C Game Clevelar Buffalo, vs. Phil Denver falo, De New Er	mpa Ba allas, N Oct. 27, nd, Sep , Jan. 9 ladelph , Dec. 2 ec. 22, ngland,	y, Oct. ov. 10, 2013 ot. 26, 2 , 2022 ia, Dec 10, 201 2013	30, 20 2013 2021 :. 30, 2	16 (ot) 018		Derrick F Ezekiel E Todd Gui Three tie Passing Tom Brad Matt Rya	TDs denry Elliott rley d Attempts dy n Stafford	78 68 67 55 6,092 5,827	Interceptions Marcus Peters Tashaun Gipson Harrison Smith Tyrann Mathieu Two tied  Sacks Cameron Jordan	32 31 31 29 28 106.5 106.0
643 Baltim 639 Pittsbu 626 Oak. F 625 New C 623 Detroi Fewest Total Y 47 Chicaç 53 N.Y. J 89 Washi 100 N.Y. J 103 Miami 103 N.Y. J Most Yards Ru	urgh vs Raiders Orleans t vs. Da 'ards, ( go at C go at C ets at E ington v ets at I at Buff ets at I ushing,	s. Indians at Taris vs. Da allas, C Game Clevelar Buffalo, Vs. Phil Denver, falo, De Wew Er, Game, Game	mpa Ba allas, N Oct. 27, nd, Sep , Jan. 9 ladelph , Dec. 22, ngland,	y, Oct. ov. 10, 2013 ot. 26, 2 , 2022 ia, Dec 10, 201 2013 Nov. 2	30, 20 2013 2021 :. 30, 2 7	16 (ot) 018		Derrick F Ezekiel E Todd Gui Three tie Passing Tom Brad Matt Rya Matthew	TDs denry Elliott rley d  Attempts dy n Stafford odgers	78 68 67 55 6,092 5,827 5,265	Interceptions Marcus Peters Tashaun Gipson Harrison Smith Tyrann Mathieu Two tied  Sacks Cameron Jordan Chandler Jones Aaron Donald Justin Houston	32 31 31 29 28 106.5 106.0 103.0 96.0
643 Baltim 639 Pittsbt 626 Oak, F 625 New C 623 Detroi Fewest Total Y 47 Chicar 53 N.Y. J 630 N.Y. J 103 Miami 103 N.Y. J Most Yards Ru 404 Baltim	urgh vs Raiders Orleans t vs. Da 'ards, ( go at C ets at E ington ets at I at Buff ets at I ushing, lore at	s. Indians at Taris vs. Da allas, C Game Clevelar Buffalo, vs. Phil Denver, falo, De Wew Er, Game Cincinr	npa Ba hallas, N Oct. 27, nd, Sep , Jan. 9 ladelph , Dec. 22, ngland, e nati, Ja	y, Oct. ov. 10, 2013 vt. 26, 2 , 2022 ia, Dec 10, 201 2013 Nov. 2	30, 20 2013 2021 2021 2030, 2022 300, 2022	16 (ot) 018		Derrick F Ezekiel E Todd Gui Three tie Passing Tom Brad Matt Rya Matthew Aaron Ro Derek Ca	TDs denry Elliott elley d Attempts dy n Stafford odgers	78 68 67 55 6,092 5,827 5,265 4,995	Interceptions Marcus Peters Tashaun Gipson Harrison Smith Tyrann Mathieu Two tied  Sacks Cameron Jordan Chandler Jones Aaron Donald	32 31 31 29 28 106.5 106.0 103.0 96.0
643 Baltim 639 Pittsbt 626 Oak, F 625 New C 633 Detroi Fewest Total Y 47 Chica; 53 N.Y. Ji 100 N.Y. Ji 103 Miami 103 N.Y. Ji Most Yards Ru 404 Baltim 363 Philad	urgh vs Raiders Orleans t vs. Da 'ards, ( go at C ets at E ington v ets at I at Buff ets at I ishing, iore at lelphia	s. Indians at Tars vs. Da allas, C Game Clevelar Buffalo, vs. Phil Denver, falo, De C Game Cincinr vs. Green vs. Gre	mpa Ba hallas, N Oct. 27, nd, Sep, Jan. 9 ladelph , Dec. ec. 22, ngland, e nati, Ja een Ba	y, Oct. ov. 10, 2013 ot. 26, 2 , 2022 ia, Dec 10, 201 2013 Nov. 2 n. 3, 20 y, Nov.	30, 20 2013 2021 2021 2, 30, 2 7 0, 2022 021 27, 20	16 (ot) 018 2	4 (ot)	Derrick F Ezekiel E Todd Gui Three tie Passing Tom Brad Matt Rya Matthew Aaron Ro Derek Ca	TDs denry Illiott rley d  Attempts dy n Stafford odgers arr ions	78 68 67 55 6,092 5,827 5,265 4,995 4,958	Interceptions Marcus Peters Tashaun Gipson Harrison Smith Tyrann Mathieu Two tied  Sacks Cameron Jordan Chandler Jones Aaron Donald Justin Houston	32 31 31 29 28 106.5 106.0 103.0 96.0
643 Baltim 639 Pittsbt 626 Oak. F. 625 New C 623 Detroi Fewest Total Y 47 Chicae 53 N.Y. J. 89 Washi 100 N.Y. J. 103 Miami 103 N.Y. J. Most Yurds Ru 404 Baltim 404 Baltim 363 Philad 355 San F	urgh vs Raiders Orleans t vs. Da 'ards, ( go at C ets at E ington v ets at E at Buff ets at I ushing, lore at lelphia rancisco	s. Indians at Tars vs. Da allas, C Game Clevelar Buffalo, vs. Phil Denver, falo, De Cincinr vs. Greco vs. S	mpa Ba hallas, N Oct. 27, nd, Sep, Jan. 9 ladelph , Dec. ec. 22, ngland, e nati, Ja een Ba	y, Oct. ov. 10, 2013 ot. 26, 2 , 2022 ia, Dec 10, 201 2013 Nov. 2 n. 3, 20 y, Nov. argers	30, 20 2013 2021 c. 30, 2 7 0, 2022 021 27, 20,	16 (ot) 018	4 (ot)	Derrick F Ezekiel E Todd Gur Three tie Passing Tom Brad Matt Rya Matthew Aaron Ro Derek Ca Complet Tom Brad	TDs lenry lelliott ley d  Attempts dy n Stafford odgers arr ions	78 68 67 55 6,092 5,827 5,265 4,995 4,958	Interceptions Marcus Peters Tashaun Gipson Harrison Smith Tyrann Mathieu Two tied  Sacks Cameron Jordan Chandler Jones Aaron Donald Justin Houston	32 31
643 Baltim 639 Pittsbt 626 Oak. F 625 New C 623 Detroi Fewest Total Y 47 Chicae 53 N.Y. J 89 Washi 100 N.Y. J 103 Miami 103 N.Y. J 404 Baltim 404 Baltim 363 Philad 363 San F 350 Seattle	urgh vs Raiders Orleans t vs. Da 'ards, ( go at C ets at E ington v ets at E at Buff ets at I ashing, lore at lelphia rancisce e vs. N	s. Indians at Tars vs. Da allas, C Game Clevelar Buffalo, vs. Phil Denver, falo, De Cincinr vs. Grame	mpa Ba hallas, N Oct. 27, nd, Sep , Jan. 9 ladelph , Dec. 22, ngland, enati, Ja een Ba S.D. Ch	y, Oct. ov. 10, 2013 ot. 26, 2 , 2022 ia, Dec 10, 201 2013 Nov. 2 n. 3, 20 y, Nov. argers v. 9, 20	30, 20 2013 2021 2021 203, 2022 003, 2022 2021 27, 203, Dec. 2014	16 (ot) 018 2	4 (ot)	Derrick F Ezekiel E Todd Gur Three tie Passing Tom Brad Matt Rya Matthew Aaron Ro Derek Ca Complet Tom Brad Matt Rya	TDs lenry llliott rley d  Attempts dy n Stafford ddgers arr ions dy n	78 68 67 55 6,092 5,827 5,265 4,995 4,958	Interceptions Marcus Peters Tashaun Gipson Harrison Smith Tyrann Mathieu Two tied  Sacks Cameron Jordan Chandler Jones Aaron Donald Justin Houston	32 31 31 29 28 106.5 106.0 103.0 96.0
643 Baltim 639 Pittsbt 626 Oak. F 625 New C 623 Detroi Fewest Total Y 47 Chicae 53 N.Y. J 89 Washi 100 N.Y. J 103 Miami 103 N.Y. J 404 Baltim 404 Baltim 363 Philad 363 San F 355 Sattle	urgh vs Raiders Orleans t vs. Da 'ards, ( go at C ets at E ington v ets at E at Buff ets at I ashing, lore at lelphia rancisce e vs. N	s. Indians at Tars vs. Da allas, C Game Clevelar Buffalo, vs. Phil Denver, falo, De Cincinr vs. Grame	mpa Ba allas, N Oct. 27, nd, Sep Jan. 9 ladelph , Dec. 22, ngland, enati, Ja een Bay S.D. Ch nts, No	y, Oct. ov. 10, 2013 ot. 26, 2 , 2022 ia, Dec 10, 201 2013 Nov. 2 n. 3, 20 y, Nov. argers v. 9, 20	30, 20 2013 2021 2021 203, 2022 003, 2022 2021 27, 203, Dec. 2014	16 (ot) 018 2	4 (ot)	Derrick F Ezekiel E Todd Gur Three tie Passing Tom Brad Matt Rya Matthew Aaron Ro Derek Ca Complet Tom Brad	TDs lenry lenry lenry lenry d  Attempts dy n Stafford ddgers arr ions dy n Stafford	78 68 67 55 6,092 5,827 5,265 4,995 4,958	Interceptions Marcus Peters Tashaun Gipson Harrison Smith Tyrann Mathieu Two tied  Sacks Cameron Jordan Chandler Jones Aaron Donald Justin Houston	32 31 31 29 28 106.5 106.0 103.0 96.0





# NFL GAMES IN WHICH A TEAM HAS SCORED 60-OR-MORE POINTS (Home team in capitals)

(Home team in capitals)	
Regular Season	
WASHINGTON 72, N.Y. Giants 41	Nov. 27, 1966
L.A. RAMS 70, Bal. Colts 27	Oct. 22, 1950
ROCHESTER JEFFERSONS 66, *Fort Porter 0	Oct. 10, 1920
Chi. Cardinals 65, N.Y. BULLDOGS 20	
L.A. RAMS 65, Detroit 24	
PHILADELPHIA 64, Cin. Reds 0	Nov. 6, 1934
CHI. CARDINALS 63, N.Y. Giants 35	Oct. 17, 1948
PITTSBURGH 63, N.Y. Giants 7	Nov. 30, 1952
AKRON PROS 62, Oorang Indians 0	Oct. 29, 1922
CLE. BROWNS 62, N.Y. Giants 14	
CLE. BROWNS 62, Washington 3	Nov. 7, 1954
N.Y. GIANTS 62, Philadelphia 10	
Atlanta 62, NEW ORLEANS 7	Sept. 16, 1973
N.Y. JETS 62, Tampa Bay 28	Nov. 17, 1985
NEW ORLEANS 62, Indianapolis 7	
CHI. BEARS 61, San Francisco 20	Dec. 12, 1965
Cin. Bengals 61, HOU. OILERS 17	Dec. 17, 1972
CHI. BEARS 61, Green Bay 7	Dec. 7, 1980
CIN. BENGALS 61, Hou. Oilers 7	
ROCK ISLAND INDEPENDENTS 60, Evansville Crimson Giants 0	
CHI. CARDINALS 60, Rochester Jeffersons 0	Oct. 7, 1923
Postseason	
Chi. Bears 73, WASHINGTON 0	Dec. 8, 1940
JACKSONVILLE 62, Miami 7	Jan. 15, 2000
*Not a member of the American Professional Football Association (NFL)	

#### YOUNGEST AND OLDEST NFL PLAYERS, 2022

10 Youngest Players	Birthdate	Games	Starts	Position
Nick Cross, Indianapolis	9/10/2001	16	2	SS
Cordale Flott, NY Giants	8/24/2001	11	6	CB
Isaiah Spiller, LA Chargers	8/9/2001	6	0	RB
Drake London, Atlanta	7/24/2001	17	15	WR
Derek Stingley Jr., Houston	6/20/2001	9	9	CB
Breece Hall, NY Jets	5/31/2001	7	2	RB
Kaiir Elam, Buffalo	5/5/2001	13	6	CB
Drake Jackson, San Francisco	4/12/2001	15	0	DE
Brandon Smith, Carolina	4/12/2001	12	1	LB
Bam Knight, NY Jets	4/11/2001	7	4	RB
10 Oldest Players	Birthdate	Games	Starts	Position
Taran Danada, Taranana Dana	0/2/1077	17	17	OD

10 Oldest Players	Birthdate	Games	Starts	Position
Tom Brady, Tampa Bay	8/3/1977	17	17	QB
Jason Peters, Dallas	1/22/1982	12	1	OT
Andy Lee, Arizona	8/11/1982	17	0	Р
Robbie Gould, San Francisco	12/6/1982	17	0	K
Aaron Rodgers, Green Bay	12/2/1983	17	17	QB
Marcedes Lewis, Green Bay	5/19/1984	17	17	TE
Clark Harris, Cincinnati	7/10/1984	1	0	LS
Matt Prater, Arizona	8/10/1984	13	0	K
Mason Crosby, Green Bay	9/3/1984	17	0	K
Nick Folk, New England	11/5/1984	17	0	K

#### YOUNGEST AND OLDEST REGULAR STARTERS BY POSITION, 2022

Minimum:	<b>Eight</b>	Games	Started

IVIIIIIIII	IIII: EIYIII Gan	nes starteu					
	Youngest		Oldest				
QB	10/6/1999	Trevor Lawrence, Jac.	8/3/1977	Tom Brady, TB			
RB	10/20/2000	Kenneth Walker, Sea.	3/17/1991	Cordarrelle Patterson, Atl.			
WR	7/24/2001	Drake London, Atl.	7/31/1988	A.J. Green, Ari.			
TE	10/6/2000	Kyle Pitts, Atl.	5/19/1984	Marcedes Lewis, GB			
Τ	4/3/2001	Tyler Smith, Dal.	8/30/1985	Duane Brown, NYJ			
G	3/15/2001	Kenyon Green, Hou.	6/6/1988	Rodger Saffold, Buf.			
С	4/7/2000	Tyler Linderbaum, Bal.	11/5/1987	Jason Kelce, Phi.			
DE	4/3/2001	George Karlaftis, KC	9/1/1986	Calais Campbell, Bal.			
DT	5/11/2000	Alim McNeill, Det.	3/25/1987	Al Woods, Sea.			
LB	1/16/2001	Christian Harris, Hou.	11/1/1987	Bruce Irvin, Sea.			
CB	6/20/2001	Derek Stingley Jr., Hou.	7/11/1990	Patrick Peterson, Min.			
S	11/14/2000	Kerby Joseph, Det.	8/13/1987	Devin McCourty, NE			

#### OLDEST INDIVIDUAL SINGLE-SEASON/SINGLE-GAME RECORDS IN NFL RECORD & FACT BOOK

Most Points, Game—40, Ernie Nevers, Chi. Cardinals vs. Chi. Bears, Nov. 28, 1929 (6-td, 4-pat)

\*Most Touchdowns Rushing, Game—6, Ernie Nevers, Chi. Cardinals vs. Chi. Bears, Nov. 28, 1929

Highest Punting Average, Season (Qualifiers)—51.40, Sammy Baugh, Washington, 1940 (35-1,799)

Highest Average Gain, Pass Receptions, Season (minimum: 24 receptions)— 32.58, Don Currivan, Bos. Yanks, 1947 (24-782)

Highest Average Gain, Passing, Game (minimum: 20 passes)—18.58, Sammy Baugh, Washington vs. Bos. Yanks, Oct. 31, 1948 (24-446)

Most Touchdowns, Fumble Recoveries, Game—2, Fred (Dippy) Evans, Chi. Bears vs. Washington, Nov. 28, 1948

Most Yards Gained, Intercepted Passes, Rookie, Season—301, Don Doll, Detroit, 1949

Most Passes Had Intercepted, Game—8, Jim Hardy, Chi. Cardinals vs. Philadelphia, Sept. 24, 1950

Highest Kickoff Return Average, Game (minimum: 3 returns)—73.50, Wally Triplett, Detroit vs. L.A. Rams, Oct. 29, 1950 (4-294)

Highest Punt Return Average, Season (Qualifiers)—23.00, Herb Rich, Bal. Colts, 1950 (12-276)

Highest Punt Return Average, Rookie, Season (Qualifiers)—23.00, Herb Rich, Bal. Colts, 1950 (12-276)

Most Yards Passing, Game—554, Norm Van Brocklin, L.A. Rams vs. N.Y. Yanks, Sept. 28, 1951

Most Touchdowns, Punt Returns, Rookie, Season—4, Jack Christiansen, Detroit, 1951

Most Interceptions By, Season—14, Dick (Night Train) Lane, L.A. Rams, 1952 Most Interceptions By, Rookie, Season— 14, Dick (Night Train) Lane, L.A. Rams, 1952

Highest Average Gain, Passing, Season (Qualifiers)—11.17, Tommy O'Connell, Cle. Browns, 1957 (110-1,229)

Most Yards Gained, Pass Receptions, Rookie, Season—1,473, Bill Groman, Hou. Oilers, 1960

\*Record shared with Alvin Kamara, New Orleans, Dec. 25, 2020.





For overtime game capsules dating back to 1974, please visit www.NFL.com.

\* indicates Monday night game

# indicates Thursday/Saturday/Sunday night game

+ indicates Thanksgiving Day game

^indicates International Series game % indicates postseason game

#### REGULAR SEASON

Sept. 11, 2022—Pittsburgh Steelers 23, Cincinnati Bengals 20, at Cincinnati. Pittsburgh wins toss. Touchback. Steelers drive begins at PIT 25. P.Harvin punts 48 yards. Bengals drive begins at CIN 25. E.McPherson 29-yard FG attempt is no good. Steelers drive begins at PIT 20. C.Boswell 55-yard FG attempt is no good. Bengals drive begins at CIN 45. K. Huber punts 50 yards. Steelers drive begins at PIT 20. C.Boswell 53-yard field goal is good at 0:00. Sept. 11, 2022—Indianapolis Colts 20, Houston Texans 20, at Houston. Houston wins toss. Kickoff out of bounds. Texans drive begins at HOU 40. C.Johnston punts 52 yards. Colts drive begins at IND 31. R.Blankenship 42-yard FG attempt is no good. Texans drive begins at HOU 32. C.Johnston punts 43 yards. Colts drive begins at IND 6. Time expires.

Sept. 18, 2022—Arizona Cardinals 29, Las Vegas Raiders 23, at Las Vegas. Arizona wins toss. Touchback. Cardinals drive begins at ARI 25. Turnover on downs. Raiders drive begins at LV 37. I.Simmons forces H.Renfrow fumble recovered by B.Murphy and returned 59 yards for touchdown at 3:51.

Oct. 2, 2022—Green Bay Packers 27, New England Patriots 24, at Green Bay. Green Bay wins toss. Touchback. Packers drive begins at GB 25. P.O'Donnell punts 43 yards. Patriots drive begins at NE 49. J. Bailey punts 36 yards. Packers drive begins at GB 10. M.Crosby 31-yard field goal is good at 0:00.

- # Oct. 6, 2022—Indianapolis Colts 12, Denver Broncos 9, at Denver. Indianapolis wins toss. Touchback. Colts drive begins at IND 25. C.McLaughlin 48-yard field goal is good at 5:50. Touchback. Broncos drive begins at DEN 25. R.Wilson pass incomplete at IND 5: turnover on downs at 2:33.
- Oct. 17, 2022—Los Angeles Chargers 19, Denver Broncos 16, at Los Angeles. Denver wins toss. Touchback. Broncos drive begins at DEN 25. C.Waitman punts 58 yards. Chargers drive begins at LAC 19. J.Scott punts 54 yards. Broncos drive begins at DEN 31. C.Waitman punts 47 yards. Chargers drive begins at LAC 19. J.Scott punts 48 yards. D.Leonard recovers muffed punt return. Chargers drive begins at DEN 28. D.Hopkins 39-yard field qoal is good at 2:38.

Oct. 30, 2022—Atlanta Falcons 37, Carolina Panthers 34, at Atlanta. Atlanta wins toss. A.Williams 13-yard return. Falcons drive begins at ATL 14. M.Mariota pass intercepted by C.Henderson and returned 54 yards. Panthers drive begins at ATL 20. E.Pineiro 32-yard FG attempt is no good. Falcons drive begins at ATL 22. Y.Koo 41-yard field goal is good at 1:55.

# Nov. 6, 2022—Kansas City Chiefs 20, Tennessee Titans 17, at Kansas City. Kansas City wins toss. Touchback. Chiefs drive begins at KC 25. H.Butker 28-yard field goal is good at 4:04. Touchback. Titans drive begins at TEN 25. M.Willis pass incomplete at TEN 9; turnover on downs at 2:09.

Nov. 13, 2022—Minnesota Vikings 33, Buffalo Bills 30, at Buffalo Minnesota wins toss. Touchback. Vikings drive begins at MIN 25. G.Joseph 33-yard field goal is good at 3:42. D.Johnson 27-yard return. Bills drive begins at BUF 28. J.Allen pass intercepted by P.Peterson and returned 7 yards at 1:12.

Nov. 13, 2022—Green Bay Packers 31, Dallas Cowboys 28, at Green Bay. Dallas wins toss. Touchback. Cowboys drive begins at DAL 25. D.Prescott pass incomplete; turnover on downs. Packers drive begins at GB 35. M.Crosby 28-yard field goal is good at 3:06. Nov. 20, 2022—Las Vegas Raiders 22, Denver Broncos 16, at Denver. Las Vegas wins toss. A.Abdullah 28-yard return. Raiders drive begins at LV 33. D.Carr 35-yard touchdown pass to D.Adams at 8:24.

Nov. 27, 2022—Cleveland Browns 23, Tampa Bay Buccaneers 17, at Cleveland. Tampa Bay wins toss. Touchback. Buccaneers drive begins at TB 25. J.Camarda punts 42 yards. Browns drive begins at CLE 21. C.Bojorquez punts 65 yards. Buccaneers drive begins at TB 19. J.Camarda punts 36 yards. Browns drive begins at CLE 29. N.Chubb 3-yard touchdown run at 0:19.

Nov. 27, 2022—Las Vegas Raiders 40, Seattle Seahawks 34, at Seattle. Las Vegas wins toss. Touchback. Raiders drive begins at LV 25. D.Carlson 56-yard FG attempt is no good. Seahawks drive begins at SEA 46. M.Dickson punts 35 yards. Raiders drive begins at LV 14. J.Jacobs 86-yard touchdown run at 4:20.

Dec. 4, 2022—Washington Commanders 20, New York Giants 20, at N.Y. Giants. New York wins toss. G.Brightwell 19-yard return. Giants drive begins at NYG 27. J.Gillan punts 31 yards. Commanders drive begins at WAS 33. T.Way punts 29 yards. Giants drive begins at NYG 14. J.Gillan punts 40 yards. Commanders drive begins at WAS 10. T.Way punts 48 yards. Giants drive begins at NYG 43. G.Gano 58-yard FG attempt is no good at 0:00

# Dec. 17, 2022—Minnesota Vikings 39, Indianapolis Colts 36, at Minnesota. Minnesota wins toss. K.Nwangwu 21-yard return. Vikings drive begins at MIN 17. R.Wright punts 26 yards. Colts drive begins at IND 13. M.Haack punts 38 yards. Vikings drive begins at MIN 18. G.Joseph 40-yard field goal is good at 0:03. Dec. 18, 2022—Kansas City Chiefs 30, Houston Texans 24, at Houston. Kansas City wins toss. I.Pacheco 20-yard return. Chiefs drive begins at KC 9 after penalty. T.Townsend punts 42 yards.

Texans drive begins at HOU 13. F.Clark sacks D.Mills, forcing fumble recovered by W.Gay. Chiefs drive begins at HOU 26. J.McKinnon 26-yard touchdown run at 5:13. Dec. 18, 2022—Jacksonville Jaguars 40, Dallas Cowboys 34, at Jacksonville. Jacksonville vins toss. Touchback. Jaguars drive

bet. 10, 2022—Jacksonville Jaguars 40, Dallas Cowbbys 34, at Jacksonville. Jacksonville wins toss. Touchback. Jaguars drive begins at JAC 25. L.Cooke punts 48 yards. Cowboys drive begins at DAL 20. D.Prescott pass intercepted by R.Jenkins and returned 52 yards for touchdown at 6:52.

# Dec, 25, 2022—Tampa Bay Buccaneers 19, Arizona Cardinals 16, at Arizona. Arizona wins toss. Touchback. Cardinals drive begins at ARI 25. A.Lee punts 52 yards. Buccaneers drive begins at TB 12. R.Succop 40-yard field goal is good at 3:41.

Jan. 1, 2023—San Francisco 49ers 37, Las Vegas Raiders 34, at Las Vegas. Las Vegas wins toss. Touchback. Raiders drive begins at LV 25. J.Stidham pass intercepted by T.Gipson and returned 56 yards. 49ers drive begins at LV 3. R.Gould 23-yard field goal is good at 6:53.

Jan. 8, 2023—Seattle Seahawks 19, Los Angeles Rams 16, at Seattle. Seattle wins toss. Seahawks drive begins at SEA 25. M.Dickson punts 52 yards. Rams drive begins at LAR 26. B.Mayfield pass intercepted by O.Diggs and returned 4 yards. Seahawks drive begins at SEA 36. J.Myers 32-yard field goal is good at 4:34.

#### **OVERTIME GAMES BY YEAR**

l	(REGULAR SEA	Record		
	2022-20	2009-13	1996-14	1983-19
	2021-21	2008-15	1995-21	1982- 4
	2020-10	2007-15	1994-16	1981-10
	2019-9	2006-11	1993-7	1980-13
	2018-15	2005-14	1992-10	1979-12
	2017-14	2004-12	1991-15	1978-11
	2016-13	2003-23	1990-10	1977-6
	2015-21	2002-25*	1989-11	1976-5
	2014-11	2001-17	1988- 9	1975-9
	2013-16	2000-13	1987-13	1974-2
	2012-22	1999-11	1986-16	
	2011-13	1998-7	1985-10	
	2010-19	1997-17	1984- 9	
ı				





## **OVERTIME WON-LOST RECORDS, 1974-2022** (REGULAR SEASON) 74 69

(ILLUULAIN SEA				
AFC	Win	Loss	Tie	Pct.
Pittsburgh	25	18	4	.574
Denver	28	21	2	.569
Las Vegas	26	20	0	.565
N.Y. Jets	25	19	2	.565
Buffalo	21	17	0	.553
Kansas City	21	21	2	.500
Tennessee	22	23	0	.489
Cincinnati	18	19	4	.488
Baltimore	15	16	1	.484
Indianapolis	17	19	2	.474
Jacksonville	9	10	0	.474
Cleveland	19	24	2	.444
Miami	18	23	1	.440
New England	19	25	0	.432
Houston	7	11	1	.395
L.A. Chargers	18	28	0	.391
NFC	Win	Loss	Tie	Pct.
Arizona	28	17	4	.612
Washington	25	17	3	.589
N.Y. Giants	23	16	3	.583
San Francisco	26	20	2	.563
Minnesota	27	21	4	.558
Green Bay	18	16	6	.525
Dallas	23	21	0	.523
Chicago	25	24	0	.510
New Orleans	16	16	0	.500
L.A. Rams	14	15	2	.484
Detroit	17	19	3	.474
Tampa Bay	19	24	1	.443
Atlanta	18	23	2	.442
Philadelphia	13	20	5	.408
Seattle	15	25	1	.378
Carolina	5	12	1	.306

#### **POSTSEASON OVERTIME GAMES**

(BY LENGTH OF (	GAME)	
Dec. 25, 1971	Miami 27, KANSAS CITY 24	82:40
Dec. 23, 1962	Dal. Texans 20, HOU. OILERS 17	77:54
Jan. 3, 1987	CLE. BROWNS 23, N.Y. Jets 20	77:02
Jan. 12, 2013	Bal. Ravens 38, DENVER 35	76:42
Dec. 24, 1977	Oak. Raiders 37, BAL. COLTS 31	75:43
Jan. 10, 2004	Carolina 29, ST.L. RAMS 23	75:10
Jan. 8, 2005	N.Y. Jets 20, S.D. CHARGERS 17	74:55
Jan 2, 1982	S.D. Chargers 41, MIAMI 38	73:52
Dec. 26, 1965	GREEN BAY 13, Bal. Colts 10	73:39
Jan. 17, 1999	Atlanta 30, MINNESOTA 27	71:52
Jan. 4, 2020	HOU. TEXANS 22, Buffalo 19	71:40
Dec. 30, 2000	MIAMI 23, Indianapolis 17	71:16
Jan. 15, 2005	PITTSBURGH 20, N.Y. Jets 17	71:04
Jan. 8, 1994	KANSAS CITY 27, Pittsburgh 24	71:03
Jan. 19, 2002	NEW ENGLAND 16, Oak. Raiders 13	68:29
Dec. 28, 1958	Bal. Colts 23, N.Y. GIANTS 17	68:15
Jan. 3, 1988	HOU. OILERS 23, Seattle 20	68:05
Jan. 22, 2012	N.Y. Giants 20, SAN FRANCISCO 17	67:54
Jan. 3, 2009	S.D. CHARGERS 23, Indianapolis 17	66:12
Jan. 11, 1987	Denver 23, CLE. BROWNS 20	65:38
Jan. 30, 2022	Cincinnati 27, KANSAS CITY 24	65:38
Jan. 14, 2007	CHI. BEARS 27, Seattle 24	64:53
Jan. 20, 2019	New England 37, KANSAS CITY 31	64:52
Jan. 11, 2004	PHILADELPHIA 20, Green Bay 17	64:48
Jan. 24, 2010	NEW ORLEANS 31, Minnesota 28	64:45
Jan. 4, 2004	GREEN BAY 33, Seattle 27	64:25
Jan. 5, 2020	Minnesota 26, NEW ORLEANS 20	64:20
Jan. 23, 2022	KANSAS CITY 42, Buffalo 36	64:15
Feb. 5, 2017	New England 34, Atlanta 28	*63:58
Dec. 31, 1989	Pittsburgh 26, HOU. OILERS 23	63:26
Jan. 18, 2015	SEATTLE 28, Green Bay 22	63:19
Jan. 20, 2019	L.A. Rams 26, NEW ORLEANS 23	63:17

## **INSIDE THE NUMBERS**

Jan. 3, 1993	BUFFALO 41, Hou. Oilers 38	63:06
Jan. 20, 2008	N.Y. Giants 23, GREEN BAY 20	62:26
Jan. 11, 2003	TENNESSEE 34, Pittsburgh 31	62:15
Jan. 10, 2010	ARIZONA 51, Green Bay 45	61:18
Jan. 7, 1990	L.A. Rams 19, N.Y. GIANTS 13	61:06
Jan. 16, 2016	ARIZONA 26, Green Bay 20	61:05
Jan. 8, 2012	DENVER 29, Pittsburgh 23	60:11
Home team in C	CAPS; *Super Bowl LI;	

There have been 39 overtime postseason games dating back to 1958. In 27 cases, both teams had at least one possession. Last OT postseason game: 1/30/22, Cincinnati 27, Kansas City 24 (AFC Championship Game). For capsules of all postseason overtime games dating back to 1958, please visit www.NFL.com.

#### **OVERTIME GAME SUMMARY—1974-2022**

There have been 649 overtime games in regular-season play since the rule was adopted in 1974 (20 in 2022 season).

341 (13 in 2022) times the team that won the toss won the game (52.5%). 279 (5) times the team that lost the toss won the game (43.0%). 29 (2) games ended tied (4.5%). Last: 12/4/2022, Was 20 at NYG 20.

- 479 (19) times both teams had at least one possession (73.8%). 166 (1) times the team that won the toss drove for the winning
- score on first possession (105 FG, 61 TD) (25.6%). 3 (0) times the team that won the toss elected to kick or defer and the team receiving the ball drove for winning score on first pos-
- session (0.5%). 1 (0) time team that won toss elected to receive and lost without other team owning possession (0.2%).

#### Other miscellaneous situations:

- 11 (0) times the defense or special teams won without registering an official possession (7 INT, 2 blocked punts, 1 FR, 1 blocked FG) (1.7%).
- 1 (0) time the special teams forced a fumble on the opening kickoff and drove for winning score (0.2%).
- 1 (0) time the punting team recovered a muffed punt and drove for winning score with team muffing punt having no official possession (0.2%).

#### **SCORING**

443 (12) games were won with a FG kick (68.3%).

174 (6) games were won with a touchdown (26.8%).

3 (0) games were won with a safety (0.5%).

29 (2) games ended tied (4.5%). Last: 12/4/2022, Was. 20 at NYG 20.

#### COIN TOSS

636 (20) times the team that won the toss elected to receive (98.0%). 13 (0) times the team that won the toss elected to kick or defer (6 wins) (2.0%)

Note: The number in parentheses is the 2022 season total.

#### MOST OVERTIME GAMES, SEASON

5 Green Bay Packers, 1983 4 Denver Broncos, 1985 Cleveland Browns, 1989 Minnesota Vikings, 1994 Arizona Cardinals, 1995 Minnesota Vikings, 1995 Arizona Cardinals, 1997 San Francisco 49ers, 2001 Atlanta Falcons, 2002

4 San Diego Chargers 2002 Carolina Panthers, 2003 Denver Broncos, 2007 Washington Redskins, 2010 Arizona Cardinals, 2011 Cleveland Browns, 2018 Baltimore Ravens, 2021 Las Vegas Raiders, 2021 Las Vegas Raiders, 2022

#### LONGEST CONSECUTIVE-GAME STREAKS WITHOUT OVERTIME (Current)

Philadelphia Eagles (Last OT game: 9/27/2020 vs. Cin.) (Record: 110, St. Louis/Phoenix Cardinals, 12/7/1986-12/19/1993)







21

## **INSIDE THE NUMBERS**

#### SHORTEST OVERTIME GAMES

0:11	^DENVER 29, Pittsburgh 23; 1/8/12 (Wild Card)
0:13	NEW ORLEANS 26, Dal. Cowboys 20; 10/4/15

N.Y. Jets 37. BUFFALO 31: 9/8/02 0:14

0.16 CHI. BEARS 37, San Francisco 31; 10/28/01

0:16 Green Bay 19, DENVER 13; 10/29/07

0:17 Minnesota 19, TAMPA BAY 13; 10/26/14

0:17 NEW ORLEANS 20, Seattle 17; 11/16/97

0.21 Chi. Bears 23, DETROIT 17; 11/27/80 0:30 Bal. Colts 29, NEW ENGLAND 23; 9/4/83

0:34 S.D. Chargers 23, WASHINGTON 17; 11/27/05

0.52 DENVER 22, Minnesota 19; 12/30/07

0:55 N.Y. Giants 16, PHILADELPHIA 10; 9/29/85

0:55 PITTSBURGH 16, Kansas City 13; 11/12/12

\*Postseason game

#### LONGEST OVERTIME GAMES (ALL POSTSEASON GAMES)

22:40 Miami 27, KANSAS CITY 24; 12/25/71 17:54 Dal. Texans 20, HOU. OILERS 17; 12/23/62 17:02 CLE. BROWNS 23, N.Y. Jets 20; 1/3/87

16:42 Bal. Ravens 38, DENVER 35; 1/12/13

15.43 Oak. Raiders 37, BAL. COLTS 31; 12/24/77

15.10 Carolina 29, ST.L. RAMS 23; 1/10/04

#### **OVERTIME RECORDS (REGULAR SEASON)**

#### Longest Touchdown Pass

99 Yards — Ron Jaworski to Mike Quick, Philadelphia 23, Atlanta 17 (11/10/85)

87 Yards — Teddy Bridgewater to Jarius Wright, Minnesota 30, N.Y. Jets 24 (12/7/14)

82 Yards — Tom Brady to Troy Brown, New England 19, Miami 13 (10/19/03); Brett Favre to Greg

Jennings, Green Bay 19, Denver 13 (10/29/07) 80 Yards — Drew Brees to C.J. Spiller, New Orleans 26,

Dal. Cowboys 20 (10/4/15)

76 Yards — Troy Aikman to Raghib Ismail, Dal. Cowboys 41, Washington 35 (9/12/99)

#### Longest Touchdown Run

96 Yards — Garrison Hearst, San Francisco 36, N.Y. Jets 30 (9/6/98)

86 Yards — Josh Jacobs, Las Vegas 40, Seattle 34 (11/27/22)

60 Yards — Herschel Walker, Dal. Cowboys 23, New England 17 (11/15/87)

#### Longest Field Goal

59 Yards — Chandler Catanzaro, Tampa Bay 26, Cle. Browns 23 (10/21/18)

58 Yards — Harrison Butker, Kansas City 23, L.A. Chargers 20 (9/20/20)

57 Yards — Sebastian Janikowski, Oak. Raiders 16, N.Y. Jets 13 (10/19/08)

#### Longest Touchdown Plays

99 Yards — (Pass) Ron Jaworski to Mike Quick, Philadelphia 23, Atlanta 17 (11/10/85)

99 Yards — (Punt return) Patrick Peterson, Arizona 19, St.L. Rams 13 (11/6/11)

96 Yards — (Run) Garrison Hearst, San Francisco 36, N.Y. Jets 30 (9/6/98)

96 Yards — (Kickoff return) Chad Morton, N.Y. Jets 37, Buffalo 31 (9/8/02)

95 Yards — (Kickoff return) Dave Williams, Chi. Bears 23, Detroit 17 (11/27/80)

#### **OVERTIME SCORING SUMMARY**

443 games were won with a FG kick.

games were won with a touchdown pass.

88 52 games were won with a touchdown run.

were won with an interception-return TD (Atlanta 40, New Orleans 34, 9/2/79; Atlanta 47, Green Bay 41, 11/27/83; N.Y. Giants 16, Philadelphia 10, 9/29/85; Indianapolis 23, Cle. Browns 17, 12/10/89; Cle. Browns 30, S.D. Chargers 24, 10/20/91; Kansas City 23, Oak. Raiders 17, 9/17/95; N.Y. Giants 27, Arizona 21, 10/8/95; Washington 36, Detroit 30, 10/22/95; Arizona 20, Seattle 14, 10/29/95; Cincinnati 34, Detroit 28, 9/13/98; N.Y. Giants 23, Philadelphia 17, 10/31/99; Chi. Bears 37, San Francisco 31, 10/28/01; Chi. Bears 27, Cle. Browns 21, 11/4/01; New Orleans 26, Tampa Bay 20, 9/8/02; Atlanta 20, Carolina 14, 12/7/03; Jacksonville 23, Pittsburgh 17, 10/16/05; Chi. Bears 19, Detroit 13, 10/30/05; Bal. Ravens 34, Hou. Texans 28, 12/13/10; Atlanta 25, Washington 19,

5 games were won with a fumble-recovery TD (Bal. Colts 29, New England 23, 9/4/83; Denver 36, Seattle 30, 12/19/99; San Francisco 37, Arizona 31, 11/24/07; Minnesota 19, Tampa Bay 13, 10/26/14; Arizona 29, Las Vegas 23, 9/18/2022).

sonville 40, Dallas 34, 12/18/2022).

10/11/15; Atlanta 28, Tampa Bay 22, 12/29/19; Jack-

games were won with a safety (Minnesota 23, L.A. 3 Rams 21, 11/5/89; Chi. Bears 19, Tennessee 17, 11/14/04; Miami 22, Cincinnati 20, 10/31/13).

2 games were won with a fake field goal/touchdown pass (Minnesota 22, Chi. Bears 16, 10/16/77; Cle. Browns 23, Minnesota 17, 12/17/89)

games were won with a kickoff-return TD (Chi. Bears 23, 2 Detroit 17, 11/27/80; N.Y. Jets 37, Buffalo 31, 9/8/02).

2 games were won with a punt-return TD (Kansas City 29, S.D. Chargers 23, 10/9/95; Arizona 19, St.L. Rams 13, 11/6/11).

1 game was won with a fake field goal/touchdown run (L.A. Rams 27, Minnesota 21, 12/2/79).

game was won with a TD return of a blocked FG attempt (Denver 30, S.D. Chargers 24, 11/17/85).

game was won with a TD return by kicker, who recovered his own blocked FG attempt (Green Bay 12, Chi. Bears 6, 9/7/80).

1 game was won with a TD return by kicking team after blocked FG attempt (Philadelphia 23, N.Y. Giants 17,

1 game was won with a TD return of a blocked punt (Arizona 30, Dal. Cowboys 24, 10/12/08).

ended tied. 27

1

1

Note: The 88 games won with TD passes include the two won on fake FG attempts; the 52 games won with TD runs include the one won on fake FG attempt.





#### **OVERTIME PROCEDURES**

#### MODIFIED SUDDEN-DEATH OVERTIME

For the 2010 postseason, the NFL installed a modified suddendeath system to determine the winner when the score is tied at the end of regulation. In 2012, the system was expanded to cover all NFL games, including regular-season and preseason games. In 2022, the system was expanded for postseason games only to allow each team the opportunity to possess the hall

Modified sudden death guarantees each team a possession or the opportunity to possess, unless the team that receives the opening kickoff scores a touchdown on its initial possession.

#### **Key Definitions**

**Possession**: Actual possession of the ball with complete control. The defense gains possession when it catches, intercepts, or recovers a loose ball.

Opportunity to possess: The opportunity to possess occurs only during kicking plays. A kickoff is an opportunity to possess for the receiving team. If the kicking team legally recovers the kick, the receiving team is considered to have had its opportunity. A punt or a field goal that crosses the line of scrimmage and is muffed by the receiving team is considered to be an opportunity to possess for the receivers. Normal touching rules by the kicking team apply.

#### REGULAR SEASON

At the end of regulation time, the Referee will immediately toss coin at the center of the field in accordance with rules pertaining to the usual pregame toss. The captain of the visiting team will call the toss prior to the coin being flipped.

Following a three-minute intermission after the end of the regulation game, there shall be a maximum of one 10-minute period. Each team must possess or have the opportunity to possess the ball unless the team that has the ball first scores a touchdown on its initial possession. Play continues in sudden death until a winner is determined, and the game automatically ends upon any score (by safety, field goal, or touchdown) or when a score is awarded by Referee for a palpably unfair act if a touchdown is scored, the game is over, and the Try is not attempted. Each team shall be entitled to two timeouts, and if there is an excess timeout, the usual rules shall apply. Disqualified players are not allowed to return.

If the score is tied at the end of a 10-minute overtime period, the game shall result in a tie.

**Instant Replay**: No challenges. Reviews to be initiated by the replay official.

#### **POSTSEASON**

At the end of regulation time, the Referee will immediately toss coin at the center of the field in accordance with rules pertaining to the usual pregame toss. The captain of the visiting team will call the toss prior to the coin being flipped.

Following a three-minute intermission after the end of the regulation game, play will be continued in **15-minute** periods until a winner is declared.

Both teams must have the opportunity to possess the ball at least once during the extra period, unless the team kicking off to start the overtime period scores a safety on the receiving team's initial possession, in which case the team that kicked off is the winner. If the team that possesses the ball first does not score on its initial possession, or if the score is tied after each team has had its opportunity to possess the ball, the team next scoring by any method shall be the winner.

If the score is tied at the end of a 15-minute overtime period, or if the second team's initial possession has not ended, another overtime period will begin, and play will continue, regardless of how many 15-minute periods are necessary. Each team has three timeouts per half and all general timing provisions apply as during a regular game. Disqualified players are not allowed to return.

**Instant Replay**: No challenges. Reviews to be initiated by the replay official.





The NFL rates its passers for statistical purposes against a fixed performance standard based on statistical achievements of all qualified pro passers since 1960. The current system replaced one that rated passers in relation to their position in a total group based on various criteria. The current system, which was adopted in 1973, removes inequities that existed in the former method and, at the same time, provides a means of comparing passing performances from one season to the next.

It is important to remember that the system is used to rate passers, not quarterbacks. Statistics do not reflect leadership, playcalling, and other intangible factors that go into making a successful professional quarterback. Four categories are used as a basis for compiling a rating:

- -Percentage of completions per attempt
- —Average yards gained per attempt
- -Percentage of touchdown passes per attempt
- —Percentage of interceptions per attempt

The average standard is 1.000. The bottom is .000. To earn a 2.000 rating, a passer must perform at exceptional levels, i.e., 70 percent in completions, 10 percent in touchdowns, 1.5 percent in interceptions, and 11 yards average gain per pass attempt. The maximum a passer can receive in any category is 2.375.

For example, to gain a 2.375 in completion percentage, a passer would have to complete 77.5 percent of his passes. The NFL record is 74.44 by Drew Brees (New Orleans, 2018). To earn a 2.375 in percentage of touchdowns, a passer would have to achieve a percentage of 11.9. The record is 13.9 by Sid Luckman (Chicago, 1943). To gain 2.375 in percentage of interceptions, a passer would have to go the entire season without an interception. The 2.375 figure in average yards is 12.50, compared with the NFL record of 11.17 by Tommy O'Connell (Cleveland, 1957).

In order to make the rating more understandable, the point rating is then converted into a scale of 100, with 158.3 being the highest rating a passer can achieve. In cases where statistical performance has been superior, it is possible for a passer to surpass a 100

TOP 25 NFL SINGLE-SEASON PASSER RATINGS (QUALIFYING PLAYERS)

Rating

Att

Comp

Season

2018

2011

1960

2015

rating. For example, take Aaron Rodgers' record-setting season in 2011 when he completed 343 of 502 passes for 4,643 yards, 45 touchdowns, and six interceptions. The four calculations would be:

-Percentage of Completions-343 of 502 is 68.33 percent. Subtract 30 from the completion percentage (38.33) and multiply the result by 0.05. The result is a point rating of 1.916.

Note: If the result is less than zero (Comp. Pct. less than 30.0), award zero points. If the results are greater than 2.375 (Comp. Pct. greater than 77.5), award 2.375.

-Average Yards Gained Per Attempt-4,643 yards divided by 502 attempts is 9.25. Subtract 3 yards from yards-per-attempt (6.25) and multiply the result by 0.25. The result is 1.562.

Note: If the result is less than zero (yards per attempt less than 3.0), award zero points. If the result is greater than 2.375 (yards per attempt greater than 12.5), award 2.375 points.

-Percentage of Touchdown Passes-45 touchdowns in 502 attempts is 8.96 percent. Multiply the touchdown percentage by 0.2. The result is 1.793.

Note: If the result is greater than 2.375 (touchdown percentage greater than 11.875), award 2.375.

-Percentage of Interceptions-Six interceptions in 502 attempts is 1.20 percent. Multiply the interception percentage by 0.25 (0.299) and subtract the number from 2.375. The result is 2.076.

Note: If the result is less than zero (interception percentage greater than 9.5), award zero points.

The sum of the four steps is (1.916 + 1.562 + 1.793 + 2.076)7.348. The sum is then divided by six (1.225) and multiplied by 100. In this case, the result is 122.5. This same formula can be used to determine a passer rating for any player who attempts at least one

The following is a list of the Top 25 single-season passer ratings among qualifying players:

2hY

Ava TD TD

Int

2.1

5 20

8 1.7

riayei, ieaiii	Season	ratiliy	AII.	Comp.	ru.	Tus.	Avy.	יוו	FUI.	IIII.	ru.
Aaron Rodgers, Green Bay	2011	*122.5	502	343	68.3	4,643	9.25	45	9.0	6	1.2
Aaron Rodgers, Green Bay	2020	121.5	526	372	70.7	4,299	8.17	48	9.1	5	1.0
Peyton Manning, Indianapolis	2004	121.1	497	336	67.6	4,557	9.17	49	9.9	10	2.0
Nick Foles, Philadelphia	2013	119.2	317	203	64.0	2,891	9.12	27	8.5	2	0.6
Ryan Tannehill, Tennessee	2019	117.5	286	201	70.3	2,742	9.59	22	7.7	6	2.1
Tom Brady, New England	2007	117.2	578	398	68.9	4,806	8.31	50	8.7	8	1.4
Matt Ryan, Atlanta	2016	117.1	534	373	69.9	4,944	9.26	38	7.1	7	1.3
Drew Brees, New Orleans	2019	116.3	378	281	74.3	2,979	7.88	27	7.1	4	1.1
Drew Brees, New Orleans	2018	115.7	489	364	74.4	3,992	8.16	32	6.5	5	1.0
Peyton Manning, Denver	2013	115.1	659	450	68.3	*5,477	8.31	*55	8.3	10	1.5
Patrick Mahomes, Kansas City	2018	113.8	580	383	66.0	5,097	8.79	50	8.6	12	2.2
Lamar Jackson, Bal. Ravens	2019	113.3	401	265	66.1	3,127	7.80	36	9.0	6	1.5
Tony Romo, Dal. Cowboys	2014	113.2	435	304	69.9	3,705	8.52	34	7.8	9	2.1
Steve Young, San Francisco	1994	112.8	461	324	70.2	3,969	8.61	35	7.6	10	2.2
Joe Montana, San Francisco	1989	112.4	386	271	70.2	3,521	9.12	26	6.7	8	2.1
Deshaun Watson, Hou. Texans	2020	112.4	544	382	70.2	4,823	8.87	33	6.1	7	1.3
Aaron Rodgers, Green Bay	2014	112.2	520	341	65.6	4,381	8.43	38	7.3	5	1.0
Tom Brady, New England	2016	112.2	432	291	67.4	3,554	8.23	28	6.5	2	0.5
Aaron Rodgers, Green Bay	2021	111.9	531	366	68.9	4,115	7.75	37	7.0	4	0.8
Tom Brady, New England	2010	111.0	492	324	65.9	3,900	7.93	36	7.3	4	0.8
Daunte Culpepper, Minnesota	2004	110.9	548	379	69.2	4,717	8.61	39	7.1	11	2.0

427

657

483

110.9

110.6

110 4 250

110.1

65.6

60.4

68.1

280

468 \*71.2

151

329

3.448

5,476

2.297

4,024

8.07 35 8.2 7 1.6

8.33 46 7.0

9 1 9

8.33 34 7.0

21

\*NFI Record

Russell Wilson, Seattle

Milt Plum, Cle. Browns

Russell Wilson, Seattle

Drew Brees, New Orleans



8 4



HIGHEST NFL POSTSEASON PASSER RATINGS (MINIMUM: 150 ATTEMPTS)

						Avg.			
Player	Games	Att.	Comp.	Pct.	Yards	Gain	TD	Int.	Rating
Patrick Mahomes	14	523	352	67.3	4,084	7.81	35	7	107.4
Bart Starr	10	213	130	61.0	1,753	8.23	15	3	104.8
Kurt Warner	13	462	307	66.5	3,952	8.55	31	14	102.8
Matt Ryan	10	351	237	67.5	2,672	7.61	20	7	100.8
Aaron Rodgers	22	774	501	64.7	5,894	7.61	45	13	100.1
Josh Allen	8	309	197	63.8	2,334	7.55	17	4	99.6
Matthew Stafford	7	257	172	66.9	2,096	8.16	13	6	99.0
Nick Foles	6	210	143	68.1	1,633	7.78	11	5	98.8
Alex Smith	7	253	156	61.7	1,745	6.90	14	2	97.4
Drew Brees	18	721	481	66.7	5,366	7.44	37	15	97.1

#### HIGHEST NFL POSTSEASON PASSER RATINGS, ACTIVE PLAYERS (MINIMUM: 150 ATTEMPTS)

						Avg.			
Player	Games	Att.	Comp.	Pct.	Yards	Gain	TD	Int.	Rating
Patrick Mahomes	14	523	352	67.3	4,084	7.81	35	7	107.4
Matt Ryan	10	351	237	67.5	2,672	7.61	20	7	100.8
Aaron Rodgers	22	774	501	64.7	5,894	7.61	45	13	100.1
Josh Allen	8	309	197	63.8	2,334	7.55	17	4	99.6
Matthew Stafford	7	257	172	66.9	2,096	8.16	13	6	99.0
Nick Foles	6	210	143	68.1	1,633	7.78	11	5	98.8
Russell Wilson	16	451	275	61.0	3,786	8.39	25	12	95.3
Joe Burrow	7	251	169	67.3	1,826	7.27	9	4	93.8
Kirk Cousins	5	155	103	66.5	1,047	6.75	5	1	93.7
Dak Prescott	6	216	137	63.4	1,559	7.22	11	5	92.3

# ALL-TIME RANKINGS OF PLAYERS IN FOUR CATEGORIES THAT DETERMINE NFL PASSER RATING Minimum: 1,500 Attempts

COMPLETION PERCENTAGE Joe Burrow Drew Brees	Pct. 68.24 67.69	Att. 1,530 10,551	Comp. 1,044 7,142	TOUCHDOWN PERCENTAGE Sid Luckman Frank Ryan	Pct. 7.86 6.99	Att. 1,744 2,133	TD 137 149
Jimmy Garoppolo	67.61	1,726	1,167	Patrick Mahomes	6.41	2,993	192
Deshaun Watson	67.00	1,918	1,285	Len Dawson	6.39	3,741	239
Justin Herbert	66.94	1,966	1,316	Daryle Lamonica	6.31	2,601	164
Kirk Cousins	66.77	4,866	3,249	Sammy Baugh	6.24	2,995	187
Kyler Murray	66.77	1,971	1,316	Aaron Rodgers	6.20	7,660	475
Dak Prescott	66.55	3,283	2,185	Charlie Conerly	6.11	2,833	173
Teddy Bridgewater	66.38	2,067	1,372	Lamar Jackson	6.10	1,655	101
Patrick Mahomes	66.32	2,993	1,985	Bob Waterfield	6.00	1,617	97
AVERAGE YARDS PER PASS	Avg.	Att.	Yards	INTERCEPTION PERCENTAGE	Pct.	Att.	Int.
Otto Graham	8.63	1,565	13,499	Aaron Rodgers	1.37	7,660	105
Sid Luckman	8.42	1,744	14,686	Jacoby Brissett	1.46	1,577	23
Jimmy Garoppolo	8.28	1,726	14,289	Patrick Mahomes	1.64	2,993	49
Norm Van Brocklin	8.16	2,895	23,611	Tyrod Taylor	1.68	1,550	26
Deshaun Watson	8.15	1,918	15,641	Tom Brady	1.76	12,05	212
Patrick Mahomes	8.10	2,993	24,241	Colin Kaepernick	1.77	1,692	30
Steve Young	7.98	4,149	33,124	Justin Herbert	1.78	1,966	35
Kurt Warner	7.95	4,070	32,344	Russell Wilson	1.88	5,218	98
Tony Romo	7.89	4,335	34,183	Daniel Jones	1.95	1,740	34
Ed Brown	7.85	1,987	15,600	Dak Prescott	1.98	3,283	65







STARTING RECORDS OF Minimum: 10 starts	F ACTIVE W	NFL L		RBACKS Pct.		THAT FINISHED FIRST ASON AFTER FINISHIN		
Patrick Mahomes	64	16		.800	Season	Team	Record	Prior Season
Lamar Jackson	45	16		.738	1967	Houston Oilers	9-4-1	*3-11-0
Jimmy Garoppolo	40	17	0	.702	1968	Minnesota	8-6-0	3-8-3
Josh Allen	52	24		.684	1970	Cincinnati	8-6-0	4-9-1
Jalen Hurts	23	11	0	.676	1970	San Francisco	10-3-1	4-8-2
Aaron Rodgers	147	75	1	.661	1972	Green Bay	10-3-1	4-8-2
Dak Prescott	61	36	Ó	.629	1975	Baltimore Colts	10-4-0	2-12-0
Russell Wilson	108	64	1	.627	1979	Tampa Bay	10-4-0	5-11-0
Tua Tagovailoa	21	13		.618	1981	Cincinnati	12-4-0	6-10-0
Joe Burrow	24	17		.583	1981	Tampa Bay	9-7-0	*5-10-1
Kenny Pickett	7	5		.583	1987	Indianapolis	9-6-0	3-13-0
Mitchell Trubisky	31	24		.564	1988	Cincinnati	12-4-0	4-11-0
Joe Flacco	99	81	0	.550	1990	Cincinnati	9-7-0	8-8-0
Mason Rudolph	5	4		.550	1991	Denver	12-4-0	5-11-0
Ryan Tannehill	78	65	0	.545	1992	San Diego Chargers	11-5-0	4-12-0
Jared Goff	54	45	1	.545	1993	Detroit	10-6-0	*5-11-0
Kirk Cousins	72	63		.533	1993	Carolina	12-4-0	*7-9-0
Matt Ryan	124	109		.532	1996	Denver	13-3-0	*8-8-0
Deshaun Watson	31	28		.525	1990	New York Giants	10-5-1	6-10-0
Andy Dalton	83	77	2	.519	1997	Indianapolis	13-3-0	3-13-0
Mac Jones	16	15		.516	1999	St. Louis Rams	13-3-0	*4-12-0
Justin Herbert	25	24	0	.510				
Tyrod Taylor	26	25		.510	2000	New Orleans	10-6-0 13-3-0	3-13-0 5-11-0
Teddy Bridgewater	33	32	0	.508		Chicago Bears		
Carson Wentz	46	45	1	.505	2001	New England	11-5-0	5-11-0 7-9-0
Nick Foles	29	29	0	.500	2003	Carolina Kanasa Citu	11-5-0 13-3-0	*8-8-0
Taylor Heinicke	12	12	1	.500	2003	Kansas City		
Matthew Stafford	89	101	1	.469	2004	Atlanta	11-5-0	5-11-0 *4-12-0
Marcus Mariota	34	40	0	.459	2004 2005	San Diego Chargers	12-4-0 11-5-0	5-11-0
Case Keenum	29	35	0	.453	l	Chicago Bears		*6-10-0
Baker Mayfield	31	38	0	.449	2005	New York Giants	11-5-0	5-11-0
Kyler Murray	25	31	1	.447	2005 2006	Tampa Bay Baltimore Ravens	11-5-0 13-3-0	*6-10-0
Derek Carr	63	79	0	.444	2006	New Orleans	10-6-0	3-13-0
Trevor Siemian	13	17		.433	2006	Philadelphia	10-6-0	6-10-0
Geno Smith	22	29		.431	2006	Tampa Bay	9-7-0	6-10-0 4-12-0
Jameis Winston	34	46		.425	2007	Miami	11-5-0	1-15-0
Daniel Jones	21	31	1	.406	2008	New Orleans	13-3-0	8-8-0
Brian Hoyer	16	24	0	.400	2009		10-6-0	8-8-0 4-12-0
Sam Darnold	21	34	0	.382	2010	Kansas City Denver	8-8-0	4-12-0 4-12-0
Drew Lock	8	13		.381	2011	Houston Texans	10-6-0	*6-10-0
Jacoby Brissett	18	30		.375			10-6-0	5-11-0
Kyle Allen	7	12		.368	2012	Washington		
Zach Wilson	8	14		.364	2013	Philadelphia Carolina	10-6-0	4-12-0 *7-9-0
Trevor Lawrence	12	22		.353	2013	Carolina	12-4-0 9-7-0	7-9-0 4-12-0
Chad Henne	18	36	0	.333	2015	Washington	13-3-0	4-12-0 4-12-0
Gardner Minshew	8	16		.333	2016	Dallas Cowboys		
Colt McCoy	11	25	0	.306	2017	Jacksonville Dhiladalphia	10-6-0 13-3-0	3-13-0 7-9-0
Nick Mullens	5	12		.294	2017	Philadelphia		
Blaine Gabbert	13	35		.271	2018	Chicago Bears	12-4-0	5-11-0
Davis Mills	5	19		.220	2018	Houston Texans	11-5-0	4-12-0
Justin Fields	5	20		.200	2020	Washington	7-9-0	3-13-0
Mike Glennon	6	25		.194	2021	Cincinnati	10-7-0	4-11-1
Josh Rosen	3	13		.188	2022	Jacksonville	9-8-0	3-14-0
C.J. Beathard	2	10	0	.167	*tied for l	asi piace		
I TELL LIUSKEL	1	ų	(1)	100	1			

.100

# MOST GAME-WINNING DRIVES IN FOURTH QUARTER OR OVERTIME, SINCE 1970

Tom Brady, New England, 2000-19; Tampa Bay, 2020-22

54 Peyton Manning, Indianapolis, 1998-2010;

Denver, 2012-15
53 Drew Brees, S.D. Chargers, 2001-05;

New Orleans, 2006-20 Ben Roethlisberger, Pittsburgh, 2004-21 **LONGEST WINNING STREAKS, SINCE 1970** 

23 Indianapolis, 2008-09 (9 in 2008; 14 in 2009) (3 in 2006, 16 in 2007, 2 in 2008) 21 New England, 2006-08 18 New England, 2003-04 (12 in 2003, 6 in 2004) Carolina, 2014-15 (4 in 2014; 14 in 2015) 17 Denver, 2012-13 (11 in 2012; 6 in 2013) 16 Miami, 1971-73 (1 in 1971, 14 in 1972, 1 in 1973) Miami, 1983-84 (5 in 1983, 11 in 1984) Pittsburgh, 2004-05 (14 in 2004, 2 in 2005)

15 San Francisco, 1989-90 (5 in 1989, 10 in 1990) Green Bay, 2010-11 (2 in 2010, 13 in 2011)

Oak. Raiders, 1976-77
Denver, 1997-98
Bal. Ravens, 2019-20
Gill 2010, 1811 2011, 1971)
Denver, 1997-98
(1 in 1997, 13 in 1998)
(12 in 2019, 2 in 2020)

contintued on next page



Jeff Driskel



13   Minnesoln, 1974-75   (3 in 1974, 10 in 1975)   1989   21   18   17   17   18   18   18   18   1									
Chemes   1984-85   (1 in 1984, 12 in 1985)   1990   23   20   15						INSID	E THE N	IUMB	ERS
N. Clears, 1984-85	13	Minnesota, 1974-75	(3 in 1974, 10 in 197	<b>75</b> )	1989	21	18		17
N.Y. Clarist. 1989-90   Cli in 1980.   Din 1990.   1992   20   16   14   18   18   16   18   18   16   18   18									
Tennessee, 2007-08   Gin 2007, 10 in 2008    1990   20   18   16		N.Y. Giants, 1989-90	(3 in 1989, 10 in 199	90)		20	18		13
New Orleans, 2009					1992	20	16		14
12   Washington, 1990-91   (1 in 1990, 11 in 1991)   1996   23   22   13   3   3   1   1   1   1   1   1			(3 in 2007, 10 in 200	08)	1993	20	18		16
11 Pillsburgh, 1975	40		(4   4000 44   400						
Bal Colis 1975-76 (9 in 1975, 2 in 1976) Chi Bears, 1968-87 (7 in 1986, 4 in 1987) Hou Oilers, 1993 San Francisco, 1997 Jacksonville, 1999 Seatlle, 2005 San Francisco, 1997 Saltle, 2005 San Charles, 2006-7 (10 in 2004, 1 in 2007) San Charles, 2006-7 (10 in 2004, 1 in 2007) San Charles, 2006-7 (10 in 2006, 1 in 2007) San Charles, 2006-7 (10 in 2006, 1 in 2007) San Charles, 2006-7 (10 in 2006, 1 in 2007) San Charles, 2006-7 (10 in 2006, 1 in 2007) San Charles, 2006-7 (10 in 2006, 1 in 2007) San Charles, 2006-7 (10 in 2006, 1 in 2007) San Charles, 2006-7 (10 in 2006, 1 in 2007) San Charles, 2006-7 (10 in 2007) San Charles, 2006-7 (10 in 2007) San Francisco Charles, 2006-7 (10 in 2007) San Francisco San Francisco Charles, 2006-7 (10 in 2007) San Fran			(1 in 1990, 11 in 199	71)					
Chi. Bears, 1966-87   (7 in 1986, 4 in 1987)   1998   22   199   14	11		(0 in 107E 2 in 1074	.\					
Hou Oilers, 1993   1999   23   20   16   16   17   16   18   17   16   18   17   16   18   18   17   16   18   18   18   19   19   19   19   19									
San Francisco. 1997   16   13   16   15   16   10   10   10   10   10   10   10			(7 111 1700, 4 111 1707	,					
Jacksonville, 1999 Seattle, 2005 Seattle, 2005 S.D. Chargers, 2009 Seattle, 2005 S.D. Chargers, 2009 S.D.									
Indianapolis, 1999   Saetile, 2005   21   21   19									
S.D. Chargers 2006-07 (10 in 2006.1 in 2007) S.D. Chargers 2009 Ransas City, 2015-16 (10 in 2015, 1 in 2016) Dal. Cowborys, 2016 Pilisburgh, 2020  NUMber of Seasons in Playoffs Dallas Cowborys Green Bay Number of Seasons in Playoffs Dallas Cowborys Green Bay S.Green Bay		Indianapolis, 1999							
S.D. Chargers, 2009   Chargers 2016   Charge					2003	22	17		14
Ransas City, 2015-16   (10 in 2015, 1 in 2016)   Dal. Cowboys, 2016   Pittsburgh, 2020   2009   24   19   18   2009   24   19   18   2009   24   19   18   2009   24   19   18   2009   24   19   18   2009   24   19   18   2009   24   19   18   2009   24   19   18   2009   24   19   18   2009   24   19   2009   24   20   20   16   2008   22   20   20   20   20   20			(10 in 2006, 1 in 200	17)	2004	*27	*26		17
Dal Cowboys, 2016   Pitsburgh, 2020   2007   23					2005	18	17		14
Pitsburgh, 2020			(10 in 2015, 1 in 201	6)					
NEL PLAYOFF APPEARANCES BY SEASONS   Team									
Team		Pittsburgn, 2020							
Team	ME	DI AVOEE ADDEAD	MCES BY SEASO	NS					
Dallas Cowboys									
Green Bay				,					
New York Glants									
Pitsburgh									
Minnesota   31									
Indianapolis/Baltimore Colts   29   2018   26   19   15     Philadelphia   29   2019   20   17   15     New England/Boston Patriols   28   2020   26   21   18     San Francisco   28   2021   '27   24   18     Chicago Bears   27   2022   '27   24   19     Cleveland Browns   25   7/// Record     Kansas City Chiefs/Dallas Texans   25   7/// Record     Kansas City Chiefs/Dallas Texans   25   7/// Record     Washington   25   7/// Record     Mamii   24   1970   72   101   9   420     Las Vegas/Oakland/Los Angeles Raiders   23   1971   74   100   8   429     Buffalo   22   1972   87   90   5   492     Denver   22   1973   66   109   7   383     Los Angeles/San Diego Chargers   20   1974   82   99   1   453     Seattle   20   1975   81   101   0   445     Delroit   17   1976   83   112   1   426     Cincinnati   16   1977   83   113   0   423     Atlanta   14   1978   93   130   1   417     Baltimore Ravens   14   1978   93   130   1   417     Baltimore Ravens   14   1978   93   130   1   417     Row Orleans   14   1980   101   122   1   455     Arizona/Phoenix/St.Louis/Chicago Cardinals   1   1983   104   119   1   467     Carolina   8   1984   94   129   1   422     Jacksonville   8   1985   80   144   0   357     TEAMS IN SUPER BOWL CONTENTION (1978-2022)   1987   95   114   1   455     TEAMS IN SUPER BOWL CONTENTION (1978-2022)   1988   92   131   0   415     1978   20   17   12   1991   92   132   0   411     1979   19   15   13   1992   88   136   0   393     1980   20   14   12   1993   101   123   0   451     1981   21   20   16   1994   96   128   0   429     1982   277   25   22   1995   96   144   0   400     1983   24   19   15   1996   91   149   0   379     1985   21   18   13   1998   89   151   0   371     1986   19   17   14   1999   100   148   0   404     1987   24   19   17   14   1999   100   148   0   404     1987   24   19   17   14   1999   100   148   0   404     1987   24   19   17   14   1999   100   110   138   0   444	L	os Angeles/St.Louis/Cleve	eland Rams 31		2016	26	22		14
Philadelphia					2017	23	19		15
New England/Boston Patriots									
San Francisco									
Chicago Bears									
Cleve  Anna Browns									
Kansas City Chiefs/Dallas Texans   25   Tennessee Titans-Oilers/Houslon Oilers   25   Washington   25   Year   W   L   T   Pct.   Miami   24   1970   72   101   9   420   1420   183   1971   74   100   8   429   1972   187   1971   74   100   8   429   184   184   184   1980   1971   1978   1985   114   1980   1971   1971   1971   1972   1972   1973   1973   1974   1975   1975   1975   1975   1975   1975   1977   1976   1977   1976   1977   1976   1977   197						-21	24		19
Tennessee Titans-Oilers/Houston Oilers   25   Washington   25   Year   W					NFL Record				
Washington Miaml         25         Year         W         L         T         Pct. Miaml           Las Vegas/Oakland/Los Angeles Raiders         23         1971         74         100         8         429           Buffalo         22         1972         87         90         5         492           Denver         22         1973         66         109         7         382           Los Angeles/San Diego Chargers         20         1974         82         99         1         453           Seattle         20         1975         81         101         0         445           Detroit         17         1976         83         112         1         426           Cincinnati         16         1977         83         113         0         423           Allanta         14         1978         93         130         1         417           Bullmore Ravens         14         1979         92         132         0         411           New York Jets         14         1981         84         139         1         337           Tampa Bay         13         1982         57         68         <									
Miami         24         1970         72         101         9         420           Las Vegas/Oakland/Los Angeles Raiders         23         1971         74         100         8         429           Buffalo         22         1972         87         90         5         492           Derwer         22         1973         66         109         7         382           Los Angeles/San Diego Chargers         20         1974         82         99         1         453           Seattle         20         1976         81         101         0         445           Detroit         17         1976         83         112         1         426           Cincinnati         16         1977         83         113         0         423           Atlanta         14         1978         93         130         1         417           New Orleans         14         1978         93         132         0         411           New York Jets         14         1980         101         122         1         453           New York Jets         14         1981         84         139         1					DECORD OF	TEARE OF	THE BOAD	(4070 20	22)
Las Vegas/Oakland/Los Angeles Raiders 23 1971 74 100 8 .429 Buffalo 22 1972 87 90 5 .492 Denver 22 1973 66 109 7 .382 Los Angeles/San Diego Chargers 20 1974 82 99 1 .453 Seattle 20 1975 81 101 0 .445 Detroit 17 1976 83 113 0 .423 Atlanta 14 1978 93 130 1 .417 Baltimore Ravens 14 1979 92 132 0 .411 New Orleans 14 1980 101 122 1 .453 New York Jets 14 1980 101 122 1 .453 New York Jets 14 1981 84 139 1 .377 Tampa Bay 13 1982 57 68 1 .456 Arizona/Phoenix/St.Louis/Chicago Cardinals 11 1983 104 119 1 .467 Carolina 8 1984 94 129 1 .425 Jacksonville 8 1985 80 144 0 .357 Houston Texans 6 1986 104 118 2 .469 TEAMS IN SUPER BOWL CONTENTION (1978-2022) 1988 92 131 1 .413 With 3 Weeks With 2 Weeks With 1 Week 1989 95 128 1 .426 to Play to Play to Play 1990 93 131 0 .415 1978 20 17 12 1991 92 132 0 .411 1979 19 15 13 1992 88 136 0 .393 1980 20 14 12 1993 101 123 0 .451 1981 21 20 16 1994 96 128 0 .429 1982 277 25 22 1995 96 144 0 .400 1983 24 19 15 1996 91 149 0 .379 1984 18 14 13 1997 93 145 2 .392 1985 21 18 13 1998 89 151 0 .371 1986 19 17 14 1999 100 148 0 .400 1987 24 19 15 130 1999 100 148 0 .403	١ ١								
Buffalo		Washington	25		Year	W	L	T	Pct.
Los Angeles/San Diego Chargers 20 1974 82 99 1 4553 Seattle 20 1975 81 101 0 4445 Detroit 17 1976 83 112 1 426 Cincinnati 16 1977 83 113 0 423 Atlanta 14 1978 93 130 1 417 Baltimore Ravens 14 1979 92 132 0 411 New Orleans 14 1980 101 122 1 453 New York Jets 14 1981 84 139 1 377 Tampa Bay 13 1982 57 68 1 456 Arizona/Phoenix/St.Louis/Chicago Cardinals 11 1983 104 119 1 467 Carolina 8 1984 94 129 1 422 Jacksonville 8 1985 80 144 0 337 Houston Texans 6 1986 104 118 2 469 Houston Texans 6 1986 104 118 2 469  **TEAMS IN SUPER BOWL CONTENTION (1978-2022)**  **TEAMS IN SUPER BOWL CONTENTION (1978-2022)**  **TEAMS IN SUPER BOWL CONTENTION (1978-2022)**  **TEAMS IN SUPER BOWL CONTENTION (1978-2022)**  **TEAMS 10 1987 95 114 1 413  **TEAMS 10 1987 109 13 13 1 992 88 136 0 393  **TEAMS 20 17 12 1991 99 93 131 0 415  **TEAMS 20 17 12 1991 99 93 131 0 415  **TEAMS 20 17 12 1991 99 93 131 0 415  **TEAMS 20 17 12 1991 99 93 131 0 415  **TEAMS 20 17 12 1991 99 93 131 0 415  **TEAMS 20 17 12 1991 99 93 131 0 415  **TEAMS 20 17 12 1991 99 93 131 0 415  **TEAMS 20 17 12 1991 99 93 131 0 415  **TEAMS 20 17 12 1991 99 93 131 0 415  **TEAMS 20 17 12 1991 99 93 131 0 415  **TEAMS 20 17 12 1991 99 93 131 0 415  **TEAMS 20 17 1991 99 93 131 0 415  **TEAMS 20 17 1991 99 93 131 0 415  **TEAMS 20 17 1991 99 93 131 0 415  **TEAMS 20 17 12 1991 99 93 131 0 415  **TEAMS 20 17 12 1991 99 93 131 0 415  **TEAMS 20 17 12 1991 99 93 131 0 415  **TEAMS 20 17 12 1991 99 93 131 0 415  **TEAMS 20 17 12 1991 99 93 131 0 415  **TEAMS 20 17 12 1991 99 93 131 0 415  **TEAMS 20 17 12 1991 99 93 131 0 415  **TEAMS 20 17 12 1991 99 93 131 0 415  **TEAMS 20 17 12 1991 99 93 131 0 415  **TEAMS 20 17 12 1991 99 93 131 0 415  **TEAMS 20 17 12 1991 99 93 131 0 415  **TEAMS 20 17 19 15 13 1996 91 149 0 379  **TEAMS 20 17 12 1995 96 144 0 400  **TEAMS 20 19 19 15 1996 91 149 0 379  **TEAMS 20 19 19 15 1996 91 149 0 379  **TEAMS 20 19 19 15 1996 91 149 0 379  **TEAMS 20 19 19 15 1996 91 149 0 379  **TEAMS 20 19 19 15 1996 91 149 0 379  **TEAMS 20 19 19 15 1996 91 14	N	Washington Miami	25 24		<b>Year</b> 1970	<b>W</b> 72	L 101	T 9	Pct. .420
Seattlle         20         1975         81         101         0         445           Detroit         17         1976         83         112         1         .426           Cincinnati         16         1977         83         113         0         .423           Atlanta         14         1978         93         130         1         .417           Baltimore Ravens         14         1979         92         132         0         .411           New Orleans         14         1980         101         122         1         .453           New York Jets         14         1980         101         122         1         .453           New York Jets         14         1981         84         139         1         .377           Tampa Bay         13         1982         57         68         1         .456           Arizona/Phoenix/St.Louis/Chicago Cardinals         11         1983         104         119         1         .467           Carolina         8         1984         94         129         1         .422           Jacksonville         8         1985         80         144	N L	Nashington Miami Las Vegas/Oakland/Los Ar	25 24 ngeles Raiders 23		<b>Year</b> 1970 1971	<b>W</b> 72 74	L 101 100	T 9 8	Pct. .420 .429
Detroit	M L E	Washington Miami Las Vegas/Oakland/Los Ar Buffalo Denver	25 24 ngeles Raiders 23 22 22		Year 1970 1971 1972	<b>W</b> 72 74 87	L 101 100 90	T 9 8 5	Pct. .420 .429 .492
Cincinnati         16         1977         83         113         0         423           Atlanta         14         1978         93         130         1         417           Baltimore Ravens         14         1979         92         132         0         411           New York Jets         14         1980         101         122         1         .453           New York Jets         14         1981         84         139         1         .377           Tampa Bay         13         1982         57         68         1         .456           Arizona/Phoenix/St.Louis/Chicago Cardinals         11         1983         104         119         1         .467           Carolina         8         1984         94         129         1         .426           Carolina         8         1984         94         129         1         .422           Houston Texans         6         1986         104         118         2         .469           TEAMS IN SUPER BOWL CONTENTION (1978-2022)         1988         92         131         1         .413           With 3 Weeks         With 2 Weeks         With 1 Week         1989<	M L E L	Washington Miami Las Vegas/Oakland/Los Ar Buffalo Denver Los Angeles/San Diego Ch	25 24 ngeles Raiders 23 22 22 22 23 23		Year 1970 1971 1972 1973	<b>W</b> 72 74 87 66	L 101 100 90 109	T 9 8 5 7	Pct. .420 .429 .492 .382
Atlanta 14 1978 93 130 1 .417 Baltimore Ravens 14 1979 92 132 0 .411 New Orleans 14 1980 101 122 1 .453 New York Jets 14 1981 84 139 1 .377 Tampa Bay 13 1982 57 68 1 .456 Arizona/Phoenix/St.Louis/Chicago Cardinals 11 1983 104 119 1 .467 Carolina 8 1984 94 129 1 .422 Jacksonville 8 1985 80 144 0 .357 Houston Texans 6 1986 104 118 2 .469  **TEAMS IN SUPER BOWL CONTENTION (1978-2022)** With 3 Weeks With 1 Week to Play to Play to Play to Play 1990 93 131 0 .415  1978 20 17 12 1991 92 132 0 .411 1979 19 15 13 1992 88 136 0 .393 1980 20 14 12 1991 92 132 0 .411 1981 21 20 16 1994 96 128 0 .429 1982 27 25 22 1995 96 144 0 .400 1983 24 19 15 1996 91 149 0 .379 1984 18 14 13 1997 93 145 2 .392 1985 21 18 13 1998 89 151 0 .371 1986 19 17 14 1999 100 148 0 .403 1987 24 19 15 1998 89 151 0 .371 1986 19 17 14 1999 100 148 0 .403 1987 24 19 15 2000 110 138 0 .4444	M L E L	Washington Miami .as Vegas/Oakland/Los Ar Buffalo Denver .os Angeles/San Diego Ch Seattle	25 24 ngeles Raiders 23 22 22 nargers 20 20		Year 1970 1971 1972 1973 1974	W 72 74 87 66 82	L 101 100 90 109 99	T 9 8 5 7	Pct. .420 .429 .492 .382 .453
Baltimore Ravens 14 1979 92 132 0 .411 New Orleans 14 1980 101 122 1 .453 New York Jets 14 1981 84 139 1 .377 Tampa Bay 13 1982 57 68 1 .456 Arizona/Phoenix/St.Louis/Chicago Cardinals 11 1983 104 119 1 .467 Carolina 8 1984 94 129 1 .422 Jacksonville 8 1985 80 144 0 .357 Houston Texans 6 1986 104 118 2 .469 Houston Texans 6 1986 104 118 2 .469  **TEAMS IN SUPER BOWL CONTENTION (1978-2022) 1988 92 131 1 .413 **With 3 Weeks With 2 Weeks With 1 Week 1989 95 128 1 .426 **to Play to Play to Play 1990 93 131 0 .415 **1978 20 17 12 1991 92 132 0 .411 **1979 19 15 13 1992 88 136 0 .393 **1980 20 14 12 1993 101 123 0 .451 **1981 21 20 16 1994 96 128 0 .429 **1982 **27 25 **22 1995 96 144 0 .400 **1983 24 19 15 1996 91 149 0 .379 **1984 18 14 13 1997 93 151 0 .371 **1986 19 17 14 1999 100 148 0 .403 **1987 24 19 15 2000 110 138 0 .444	M L E L S	Washington Miami .as Vegas/Oakland/Los Ar Buffalo Denver .os Angeles/San Diego Ch Seattle Detroit	25 24 19geles Raiders 23 22 22 22 23 24 26 27 27 27 28 29 29 20		Year 1970 1971 1972 1973 1974 1975 1976	W 72 74 87 66 82 81 83	L 101 100 90 109 99 101	T 9 8 5 7 1 0 1	Pct. .420 .429 .492 .382 .453 .445
New Orleans	M L E L L S	Washington Miami .as Vegas/Oakland/Los Ar Buffalo Denver .os Angeles/San Diego Ch Seattle Detroit Cincinnati	25 24 29 29 20 20 20 20 17 16		Year 1970 1971 1972 1973 1974 1975 1976 1977	W 72 74 87 66 82 81 83 83	L 101 100 90 109 99 101 112 113	T 9 8 5 7 1 0 1 0	Pct420 .429 .492 .382 .453 .445 .426 .423
New York Jets	M L C L S C C	Washington Miami .as Vegas/Oakland/Los Ar Suffalo Jenver .os Angeles/San Diego Ch Seattle Detroit Cincinnati Atlanta	25 24 29 29 20 20 20 20 20 17 16 16		Year 1970 1971 1972 1973 1974 1975 1976 1977 1978	W 72 74 87 66 82 81 83 83	L 101 100 90 109 99 101 112 113 130	T 9 8 5 7 1 0 1 0 1	Pct420 .429 .492 .382 .453 .445 .426 .423 .417
Tampa Bay 13 1982 57 68 1 .456 Arizona/Phoenix/St.Louis/Chicago Cardinals 11 1983 104 119 1 .467 Carolina 8 1984 94 129 1 .422 Jacksonville 8 1985 80 144 0 .357 Houston Texans 6 1986 104 118 2 .469  **TEAMS IN SUPER BOWL CONTENTION (1978-2022)**  **With 3 Weeks With 2 Weeks With 1 Week to Play to Play to Play 1990 93 131 0 .415  1978 20 17 12 1991 92 132 0 .411  1979 19 15 13 1992 88 136 0 .393  1980 20 14 12 1993 101 123 0 .451  1981 21 20 16 1994 96 128 0 .429  1983 24 19 15 1996 91 149 0 .379  1984 18 14 13 1997 93 145 2 .392  1985 21 18 13 1998 89 151 0 .371  1986 19 17 14 1999 100 148 0 .403  1987 24 19 15 1499 100 148 0 .403  1987 24 19 15 1998 100 148 0 .403  1987 24 19 15 1998 100 148 0 .403  1987 24 19 15 1998 100 148 0 .403  1987 24 19 15 1999 100 148 0 .403  1987 24 19 15 2000 110 138 0 .444	M L E L S C ( ( )	Washington Miami .as Vegas/Oakland/Los Ar Buffalo Denver .os Angeles/San Diego Ch Seattle Detroit Cincinnati Atlanta Baltimore Ravens	25 24 ngeles Raiders 23 22 22 nargers 20 17 16 14 14		Year 1970 1971 1972 1973 1974 1975 1976 1977 1978 1979	W 72 74 87 66 82 81 83 83 93	L 101 100 90 109 99 101 112 113 130 132	T 9 8 5 7 1 0 1 0 1 0 0	Pct420 .429 .492 .382 .453 .445 .426 .423 .417 .411
Arizona/Phoenix/St.Louis/Chicago Cardinals 11 1983 104 119 1 4.467 Carolina 8 1984 94 129 1 4.222 Jacksonville 8 1985 80 144 0 3.557 Houston Texans 6 1986 104 118 2 4.69 TEAMS IN SUPER BOWL CONTENTION (1978-2022) 1988 92 131 1 4.413 With 3 Weeks With 2 Weeks With 1 Week to Play to Play to Play 1990 93 131 0 4.15 1978 20 17 12 1991 92 132 0 4.11 1979 19 15 13 1992 88 136 0 3.993 1980 20 14 12 1993 101 123 0 4.51 1981 21 20 16 1994 96 128 0 4.29 1982 *27 25 *22 1995 96 144 0 4.00 1983 24 19 15 1996 91 149 0 3.379 1984 18 14 13 1997 93 145 2 3.92 1985 21 18 13 1998 89 151 0 3.71 1986 19 17 14 1999 100 148 0 4.03 1987 24 19 15 200 10 148 0 4.03	M L E C S C C A E N	Washington Miami .as Vegas/Oakland/Los Ar Buffalo Denver .os Angeles/San Diego Ch Seattle Detroit Cincinnati Atlanta Baltimore Ravens New Orleans	25 24 ngeles Raiders 23 22 22 nargers 20 17 16 14 14		Year 1970 1971 1972 1973 1974 1975 1976 1977 1978 1979 1980	W 72 74 87 66 82 81 83 83 93 92	L 101 100 90 109 99 101 112 113 130 132 122	T 9 8 5 7 1 0 1 0 1 0 1	Pct420 .429 .492 .382 .453 .445 .426 .423 .417 .411 .453
Carolina Jacksonville         8         1984         94         129         1         .422           Jacksonville Houston Texans         8         1985         80         144         0         .357           Houston Texans         6         1986         104         118         2         .469           1987         95         114         1         .455           TEAMS IN SUPER BOWL CONTENTION (1978-2022)         1988         92         131         1         .413           With 3 Weeks to Play         With 2 Weeks With 1 Week to Play         1989         95         128         1         .426           1978         20         17         12         1991         92         132         0         .415           1979         19         15         13         1992         88         136         0         .393           1980         20         14         12         1993         101         123         0         .451           1981         21         20         16         1994         96         128         0         .429           1982         *27         25         *22         1995         96	M L C C C C P P N	Washington Miami .as Vegas/Oakland/Los Ar Buffalo Denver .os Angeles/San Diego Ch Seattle Detroit Cincinnati Atlanta Baltimore Ravens New York Jets	25 24 ngeles Raiders 23 22 22 nargers 20 17 16 14 14 14		Year 1970 1971 1972 1973 1974 1975 1976 1977 1978 1979 1980 1981	W 72 74 87 66 82 81 83 83 93 92 101 84	L 101 100 90 109 99 101 112 113 130 132 122 139	T 9 8 5 7 1 0 1 0 1 0 1 1 1	Pct420 .429 .492 .382 .453 .445 .426 .423 .417 .411 .453 .377
Jacksonville	M L E C C ( A E N	Washington Miami .as Vegas/Oakland/Los Ar Buffalo Denver .os Angeles/San Diego Ch Seattle Detroit Cincinnati Atlanta Baltimore Ravens New Orleans New York Jets Fampa Bay	25 24 24 29 22 22 20 20 20 17 16 14 14 14 14 14		Year 1970 1971 1972 1973 1974 1975 1976 1977 1978 1979 1980 1981 1982	W 72 74 87 66 82 81 83 83 93 92 101 84 57	L 101 100 90 109 99 101 112 113 130 132 122 139 68	T 9 8 5 7 1 0 1 1 0 1 1 1 1	Pct420 .429 .492 .382 .453 .445 .426 .423 .411 .453 .377 .456
TEAMS IN SUPER BOWL CONTENTION (1978-2022)  1987 95 114 1 .455  1988 92 131 1 .413  With 3 Weeks With 2 Weeks With 1 Week to Play to Play to Play 1990 93 131 0 .415  1978 20 17 12 1991 92 132 0 .411  1979 19 15 13 1992 88 136 0 .393  1980 20 14 12 1993 101 123 0 .451  1981 21 20 16 1994 96 128 0 .429  1982 27 25 22 1995 96 144 0 .400  1983 24 19 15 1996 91 149 0 .379  1984 18 14 13 1997 93 145 2 .392  1985 21 18 13 1998 89 151 0 .371  1986 19 17 14 1999 100 148 0 .403  1987 24 19 15 1996 110 148 0 .403  1987 24 19 15 1998 100 148 0 .403	M L E C C C P P N	Washington Wiami .as Vegas/Oakland/Los Ar Buffalo Denver .os Angeles/San Diego Ch Seattle Detroit Cincinnati Atlanta Baltimore Ravens dew Orleans New York Jets Iampa Bay Arizona/Phoenix/St.Louis/C	25 24 ngeles Raiders 23 22 22nargers 20 17 16 14 14 14 14 15 16 16 17 18 18 18 18 18 18 18 18 18 18 18 18 18		Year 1970 1971 1972 1973 1974 1975 1976 1977 1978 1979 1980 1981 1982 1983	W 72 74 87 66 82 81 83 83 93 92 101 84 57	L 101 100 90 109 99 101 112 113 130 132 122 139 68 119	T 9 8 5 7 1 0 1 0 1 0 1 1 1 1 1 1	Pct420 .429 .492 .482 .453 .445 .426 .423 .417 .411 .453 .377 .456 .467
TEAMS IN SUPER BOWL CONTENTION (1978-2022)         1988         92         131         1         .413           With 3 Weeks to Play         With 2 Weeks to Play         With 1 Week to Play         1989         95         128         1         .426           1978         20         17         12         1990         93         131         0         .415           1979         19         15         13         1992         88         136         0         .393           1980         20         14         12         1993         101         123         0         .451           1981         21         20         16         1994         96         128         0         .429           1982         *27         25         *22         1995         96         144         0         .400           1983         24         19         15         1996         91         149         0         .379           1984         18         14         13         1997         93         145         2         .392           1985         21         18         13         1998         89         151         0	E E E E E E E E E E E E E E E E E E E	Washington Wiami .as Vegas/Oakland/Los Ar Buffalo Denver .os Angeles/San Diego Ch Seattle Detroit Cincinnati Atlanta Baltimore Ravens New Orleans New York Jets Fampa Bay Arizona/Phoenix/St.Louis/C Carolina lacksonville	25 24 ngeles Raiders 23 22 22 22 22 27 17 16 14 14 14 14 13 Chicago Cardinals 11 8		Year 1970 1971 1972 1973 1974 1975 1976 1977 1978 1979 1980 1981 1982 1983 1984	W 72 74 87 66 82 81 83 83 93 92 101 84 57 104 94	L 101 100 90 109 99 101 112 113 130 132 122 139 68 119 129	T 9 8 5 7 1 0 1 0 1 0 1 1 1 1 1 1 1	Pct420 .429 .492 .382 .453 .445 .426 .423 .377 .451 .453 .377 .456 .467 .422
With 3 Weeks to Play         With 2 Weeks to Play         With 1 Week to Play         1989         95         128         1         .426           1978         20         17         12         1991         92         132         0         .415           1979         19         15         13         1992         88         136         0         .393           1980         20         14         12         1993         101         123         0         .451           1981         21         20         16         1994         96         128         0         .429           1982         *27         25         *22         1995         96         144         0         .400           1983         24         19         15         1996         91         149         0         .379           1984         18         14         13         1997         93         145         2         .392           1985         21         18         13         1998         89         151         0         .371           1986         19         17         14         1999         100         148 <t< td=""><td>E E E E E E E E E E E E E E E E E E E</td><td>Washington Wiami .as Vegas/Oakland/Los Ar Buffalo Denver .os Angeles/San Diego Ch Seattle Detroit Cincinnati Atlanta Baltimore Ravens New Orleans New York Jets Fampa Bay Arizona/Phoenix/St.Louis/C Carolina lacksonville</td><td>25 24 ngeles Raiders 23 22 22 22 22 27 17 16 14 14 14 14 13 Chicago Cardinals 11 8</td><td></td><td>Year 1970 1971 1972 1973 1974 1975 1976 1977 1978 1979 1980 1981 1982 1983 1984 1985 1986</td><td>W 72 74 87 66 82 81 83 83 93 92 101 84 57 104 94 80 104</td><td>L 101 100 90 109 99 101 112 113 130 132 122 139 68 119 129 144</td><td>T 9 8 5 7 1 0 1 0 1 1 1 1 1 1 0 0</td><td>Pct420 .429 .492 .382 .453 .445 .426 .423 .377 .453 .377 .456 .467 .422 .357</td></t<>	E E E E E E E E E E E E E E E E E E E	Washington Wiami .as Vegas/Oakland/Los Ar Buffalo Denver .os Angeles/San Diego Ch Seattle Detroit Cincinnati Atlanta Baltimore Ravens New Orleans New York Jets Fampa Bay Arizona/Phoenix/St.Louis/C Carolina lacksonville	25 24 ngeles Raiders 23 22 22 22 22 27 17 16 14 14 14 14 13 Chicago Cardinals 11 8		Year 1970 1971 1972 1973 1974 1975 1976 1977 1978 1979 1980 1981 1982 1983 1984 1985 1986	W 72 74 87 66 82 81 83 83 93 92 101 84 57 104 94 80 104	L 101 100 90 109 99 101 112 113 130 132 122 139 68 119 129 144	T 9 8 5 7 1 0 1 0 1 1 1 1 1 1 0 0	Pct420 .429 .492 .382 .453 .445 .426 .423 .377 .453 .377 .456 .467 .422 .357
to Play         to Play         to Play         1990         93         131         0         .415           1978         20         17         12         1991         92         132         0         .411           1979         19         15         13         1992         88         136         0         .393           1980         20         14         12         1993         101         123         0         .451           1981         21         20         16         1994         96         128         0         .429           1982         *27         25         *22         1995         96         144         0         .400           1983         24         19         15         1996         91         149         0         .379           1984         18         14         13         1997         93         145         2         .392           1985         21         18         13         1998         89         151         0         .371           1986         19         17         14         1999         100         148         0         .403 <td>M L L L L L L L L L L L L L L L L L L L</td> <td>Washington Wiami  .as Vegas/Oakland/Los Ar Buffalo Denver .os Angeles/San Diego Ch Seattle Detroit Cincinnati Atlanta Baltimore Ravens New Orleans New Orleans Arizona/Phoenix/St.Louis/C Carolina Jlacksonville Houston Texans</td> <td>25 24 24 29 22 22 20 20 37 36 4 4 4 4 4 4 4 5 4 6 6</td> <td></td> <td>Year 1970 1971 1972 1973 1974 1975 1976 1977 1978 1979 1980 1981 1982 1983 1984 1985 1986 1987</td> <td>W 72 74 87 66 82 81 83 83 93 92 101 84 57 104 94 80 104 95</td> <td>L 101 100 90 109 99 101 112 113 130 132 122 139 68 119 129 144 118</td> <td>T 9 8 5 7 1 0 1 0 1 1 1 1 1 1 1 0 2</td> <td>Pct420 .429 .492 .382 .453 .445 .426 .423 .417 .411 .453 .377 .456 .467 .422 .357 .469</td>	M L L L L L L L L L L L L L L L L L L L	Washington Wiami  .as Vegas/Oakland/Los Ar Buffalo Denver .os Angeles/San Diego Ch Seattle Detroit Cincinnati Atlanta Baltimore Ravens New Orleans New Orleans Arizona/Phoenix/St.Louis/C Carolina Jlacksonville Houston Texans	25 24 24 29 22 22 20 20 37 36 4 4 4 4 4 4 4 5 4 6 6		Year 1970 1971 1972 1973 1974 1975 1976 1977 1978 1979 1980 1981 1982 1983 1984 1985 1986 1987	W 72 74 87 66 82 81 83 83 93 92 101 84 57 104 94 80 104 95	L 101 100 90 109 99 101 112 113 130 132 122 139 68 119 129 144 118	T 9 8 5 7 1 0 1 0 1 1 1 1 1 1 1 0 2	Pct420 .429 .492 .382 .453 .445 .426 .423 .417 .411 .453 .377 .456 .467 .422 .357 .469
1978         20         17         12         1991         92         132         0         .411           1979         19         15         13         1992         88         136         0         .393           1980         20         14         12         1993         101         123         0         .451           1981         21         20         16         1994         96         128         0         .429           1982         *27         25         *22         1995         96         144         0         .400           1983         24         19         15         1996         91         149         0         .379           1984         18         14         13         1997         93         145         2         .392           1985         21         18         13         1998         89         151         0         .371           1986         19         17         14         1999         100         148         0         .403           1987         24         19         15         2000         110         138         0         .444	M L L L L L L L L L L L L L L L L L L L	Washington Wiami  Las Vegas/Oakland/Los Ar Buffalo Denver Los Angeles/San Diego Ch Seattle Detroit Cincinnati Atlanta Baltimore Ravens New Orleans New York Jets Tampa Bay Arizona/Phoenix/St.Louis/C Carolina Jacksonville Houston Texans  AMS IN SUPER BOWN	25 24 ngeles Raiders 23 22 22 nargers 20 17 16 14 14 14 15 Chicago Cardinals 11 8 8 8	1978-2022)	Year 1970 1971 1972 1973 1974 1975 1976 1977 1978 1979 1980 1981 1982 1983 1984 1985 1985 1986 1987	W 72 74 87 66 82 81 83 83 93 92 101 84 7 104 94 80 104 95 92	L 101 100 90 109 99 101 112 113 130 132 122 139 68 119 129 144 118 114	T 9 8 5 7 1 0 1 0 1 1 1 1 1 0 2 2 1 1 1	Pct420 .429 .492 .492 .453 .445 .426 .423 .37 .453 .377 .456 .467 .422 .357 .465 .455 .413
1979     19     15     13     1992     88     136     0     .393       1980     20     14     12     1993     101     123     0     .451       1981     21     20     16     1994     96     128     0     .429       1982     *27     25     *22     1995     96     144     0     .400       1983     24     19     15     1996     91     149     0     .379       1984     18     14     13     1997     93     145     2     .392       1985     21     18     13     1998     89     151     0     .371       1986     19     17     14     1999     100     148     0     .403       1987     24     19     15     2000     110     138     0     .444	M L L L L L L L L L L L L L L L L L L L	Washington Wiami .as Vegas/Oakland/Los Ar Buffalo Denver .os Angeles/San Diego Ch Seattle Detroit Cincinnati Atlanta Baltimore Ravens Vew Orleans Vew Orleans Vew York Jets Fampa Bay Arizona/Phoenix/St.Louis/C Carolina Jacksonville Houston Texans  AMS IN SUPER BOW! With 3 Weeks	25 24 ngeles Raiders 23 22 22 nargers 20 17 16 14 14 14 14 15 Chicago Cardinals 11 8 8 8 6 L CONTENTION (*With 2 Weeks*)	<b>1978-2022)</b> With 1 Week	Year 1970 1971 1972 1973 1974 1975 1976 1977 1978 1979 1980 1981 1982 1983 1984 1985 1986 1987	W 72 74 87 66 82 81 83 83 93 92 101 84 57 104 94 80 104 95 92 95	L 101 100 90 109 99 101 112 113 130 132 122 139 68 119 129 144 118 114 131	T 9 8 5 7 1 0 1 0 1 1 1 1 1 0 2 1 1 1 1 1	Pct420 .429 .492 .382 .453 .445 .426 .423 .377 .456 .467 .422 .357 .469 .453 .413 .426
1980     20     14     12     1993     101     123     0     .451       1981     21     20     16     1994     96     128     0     .429       1982     *27     25     *22     1995     96     144     0     .400       1983     24     19     15     1996     91     149     0     .379       1984     18     14     13     1997     93     145     2     .392       1985     21     18     13     1998     89     151     0     .371       1986     19     17     14     1999     100     148     0     .403       1987     24     19     15     2000     110     138     0     .444	M L L E E E E E E E E E E E E E E E E E	Washington Miami .as Vegas/Oakland/Los Ar Buffalo Denver .os Angeles/San Diego Ch Seattle Detroit Cincinnati Atlanta Baltimore Ravens New Orleans New Orleans New York Jets Fampa Bay Arizona/Phoenix/St.Louis/C Carolina Jacksonville Houston Texans  AMS IN SUPER BOW With 3 Weeks to Play	25 24 ngeles Raiders 23 22 22 nargers 20 17 16 14 14 14 13 Chicago Cardinals 11 8 8 6 L CONTENTION (** With 2 Weeks to Play	<b>1978-2022)</b> With 1 Week to Play	Year 1970 1971 1972 1973 1974 1975 1976 1977 1978 1979 1980 1981 1982 1983 1984 1985 1986 1987 1988 1989	W 72 74 87 66 82 81 83 83 93 92 101 84 57 104 94 80 104 95 92 95 93	L 101 100 90 109 99 101 112 113 130 132 122 139 68 119 129 144 118 114 131 128	T 9 8 5 7 1 0 1 1 0 1 1 1 1 1 1 0 2 1 1 1 0 0	Pct420 .429 .492 .492 .453 .445 .426 .423 .417 .456 .467 .422 .357 .469 .455 .418 .426 .415
1981         21         20         16         1994         96         128         0         .429           1982         *27         25         *22         1995         96         144         0         .400           1983         24         19         15         1996         91         149         0         .379           1984         18         14         13         1997         93         145         2         .392           1985         21         18         13         1998         89         151         0         .371           1986         19         17         14         1999         100         148         0         .403           1987         24         19         15         2000         110         138         0         .444	M L L E E E E E E E E E E E E E E E E E	Washington Miami .as Vegas/Oakland/Los Ar Buffalo Denver .os Angeles/San Diego Ch Seattle Detroit Cincinnati Atlanta Baltimore Ravens New Orleans New Orleans New York Jets Fampa Bay Arizona/Phoenix/St.Louis/C Carolina Jacksonville Houston Texans  AMS IN SUPER BOWN With 3 Weeks to Play 8 20	25 24 angeles Raiders 23 22 22 22 23 anargers 20 17 16 14 14 14 14 15 Chicago Cardinals 11 8 8 6 6 L CONTENTION (*	<b>1978-2022)</b> With 1 Week to Play 12	Year 1970 1971 1972 1973 1974 1975 1976 1977 1978 1979 1980 1981 1982 1983 1984 1985 1986 1987 1988 1989 1990 1991	W 72 74 87 66 82 81 83 83 93 92 101 84 57 104 94 80 104 95 92 95 93	L 101 100 90 109 99 101 112 113 130 132 122 139 68 119 129 144 118 114 131 128 131	T 9 8 5 7 1 0 1 1 0 1 1 1 1 1 1 0 2 1 1 1 1 0 0 0 0	Pct420 .429 .492 .382 .453 .445 .426 .421 .451 .455 .411 .451 .451 .451 .451 .45
1982     *27     25     *22     1995     96     144     0     .400       1983     24     19     15     1996     91     149     0     .379       1984     18     14     13     1997     93     145     2     .392       1985     21     18     13     1998     89     151     0     .371       1986     19     17     14     1999     100     148     0     .403       1987     24     19     15     2000     110     138     0     .444	M L L E E E E E E E E E E E E E E E E E	Washington Wiami .as Vegas/Oakland/Los Ar Buffalo Denver .os Angeles/San Diego Ch Seattle Detroit Dincinnati Atlanta Baltimore Ravens Vew Orleans New York Jets Fampa Bay Arizona/Phoenix/St.Louis/C Carolina Jlacksonville Houston Texans  AMS IN SUPER BOWN With 3 Weeks to Play 8 20 9 19	25 24 angeles Raiders 23 22 22 anargers 20 17 16 14 14 14 15 Chicago Cardinals 11 8 8 6 L CONTENTION (* With 2 Weeks to Play 17 15	1978-2022) With 1 Week to Play 12 13	Year 1970 1971 1972 1973 1974 1975 1976 1977 1978 1979 1980 1981 1982 1983 1984 1985 1986 1987 1988 1989 1990 1991	W 72 74 87 66 82 81 83 93 92 101 84 57 104 94 80 104 95 92 95 93 92 88	L 101 100 90 109 99 101 112 113 130 132 122 139 68 119 129 144 118 114 131 128 131 132 136	T 9 8 5 7 1 0 1 0 1 1 0 1 1 1 1 0 2 1 1 1 0 0 0 0	Pct420 .429 .492 .382 .453 .445 .426 .423 .417 .411 .453 .377 .456 .467 .422 .357 .469 .455 .413 .426 .415 .411 .393
1983     24     19     15     1996     91     149     0     .379       1984     18     14     13     1997     93     145     2     .392       1985     21     18     13     1998     89     151     0     .371       1986     19     17     14     1999     100     148     0     .403       1987     24     19     15     2000     110     138     0     .444	M L L E E E E E E E E E E E E E E E E E	Washington Wiami .as Vegas/Oakland/Los Ar Buffalo Denver .os Angeles/San Diego Ch Seattle Detroit Dincinnati Atlanta Baltimore Ravens New Orleans New York Jets Fampa Bay Arizona/Phoenix/St.Louis/C Carolina Jacksonville Houston Texans  AMS IN SUPER BOWI With 3 Weeks to Play 8 20 9 19 0 20	25 24 angeles Raiders 23 22 22 anargers 20 17 16 14 14 14 24 Chicago Cardinals 11 8 8 8 6 L CONTENTION (* With 2 Weeks to Play 17 15 14	1978-2022) With 1 Week to Play 12 13 12	Year 1970 1971 1972 1973 1974 1975 1976 1977 1978 1979 1980 1981 1982 1983 1984 1985 1986 1987 1988 1989 1990 1991 1992 1993	W 72 74 87 66 82 81 83 83 93 92 101 84 57 104 94 80 104 95 92 95 93 92 88 101	L 101 100 90 109 99 101 112 113 130 132 122 139 68 119 129 144 118 114 131 128 131 132 132 1336 123	T 9 8 5 7 1 0 1 0 1 1 1 1 1 0 0 2 1 1 1 1 0 0 0 0	Pct420 .429 .492 .382 .453 .445 .426 .423 .357 .456 .467 .422 .357 .469 .455 .413 .426 .415 .411 .393 .451
1984     18     14     13     1997     93     145     2     .392       1985     21     18     13     1998     89     151     0     .371       1986     19     17     14     1999     100     148     0     .403       1987     24     19     15     2000     110     138     0     .444	M L L E E E E E E E E E E E E E E E E E	Washington Wiami .as Vegas/Oakland/Los Ar Buffalo Denver .os Angeles/San Diego Ch Seattle Detroit Cincinnati Atlanta Baltimore Ravens New Orleans New York Jets Fampa Bay Arizona/Phoenix/St.Louis/C Carolina Jacksonville Houston Texans  AMS IN SUPER BOWI With 3 Weeks to Play 8 20 9 19 0 20 1 21	25 24 angeles Raiders 23 22 22 anargers 20 17 16 14 14 14 21 Chicago Cardinals 11 8 8 8 6 L CONTENTION (* With 2 Weeks to Play 17 15 14 20	1978-2022) With 1 Week to Play 12 13 12 16	Year 1970 1971 1972 1973 1974 1975 1976 1977 1978 1979 1980 1981 1982 1983 1984 1985 1986 1987 1989 1990 1991 1992 1993 1994	W 72 74 87 66 82 81 83 83 93 92 101 84 57 104 94 80 104 95 92 95 93 92 88 101 96	L 101 100 90 109 99 101 112 113 130 132 122 139 68 119 129 144 118 114 131 128 131 132 136 123 128	T 9 8 5 7 1 0 1 1 0 1 1 1 1 1 1 0 2 1 1 1 0 0 0 0	Pct420 .429 .492 .492 .495 .453 .445 .426 .423 .417 .451 .453 .377 .456 .467 .422 .455 .413 .426 .415 .411 .393 .451 .429
1985     21     18     13     1998     89     151     0     .371       1986     19     17     14     1999     100     148     0     .403       1987     24     19     15     2000     110     138     0     .444	1977 1977 1988 1988 1988	Washington Miami Las Vegas/Oakland/Los Ar Buffalo Denver Los Angeles/San Diego Cf Seattle Detroit Cincinnati Atlanta Baltimore Ravens New Orleans New Orleans New Orleans New Jork Jets Fampa Bay Arizona/Phoenix/St.Louis/C Carolina Lacksonville Houston Texans  AMS IN SUPER BOWI With 3 Weeks to Play 1 9 19 2 2 2 20 1 21 2 *27	25 24 angeles Raiders 23 22 22 anargers 20 17 16 14 14 13 Chicago Cardinals 11 8 8 6 6 L CONTENTION (* With 2 Weeks to Play 17 15 14 20 25	1978-2022) With 1 Week to Play 12 13 12 16 *22	Year 1970 1971 1972 1973 1974 1975 1976 1977 1978 1979 1980 1981 1982 1983 1984 1985 1986 1987 1988 1989 1990 1991 1992 1993 1994 1995	W 72 74 87 66 82 81 83 83 93 92 101 84 57 104 94 80 104 95 92 95 93 92 88 101 96 96	L 101 100 90 109 99 101 112 113 130 132 122 139 68 119 129 144 118 114 131 128 131 132 136 123 136 123 128	T 9 8 5 7 1 0 1 1 0 1 1 1 1 1 1 1 1 1 1 0 0 0 0	Pct420 .429 .492 .492 .453 .417 .411 .453 .377 .456 .467 .422 .357 .469 .455 .413 .426 .411 .393 .451 .429 .400
1986         19         17         14         1999         100         148         0         .403           1987         24         19         15         2000         110         138         0         .444	M L L E E E E E E E E E E E E E E E E E	Washington Miami .as Vegas/Oakland/Los Ar Buffalo Denver .os Angeles/San Diego Ch Seattle Detroit Cincinnati Atlanta Baltimore Ravens New Orleans New Orleans New York Jets Fampa Bay Arizona/Phoenix/St.Louis/C Larolina Jlacksonville Houston Texans  AMS IN SUPER BOW With 3 Weeks to Play 8 20 9 19 0 20 1 21 2 27 3 24	25 24 24 29 29 20 20 30 47 16 4 4 14 20 20 25 19	1978-2022) With 1 Week to Play 12 13 12 16 *22 15	Year 1970 1971 1972 1973 1974 1975 1976 1977 1978 1979 1980 1981 1982 1983 1984 1985 1986 1987 1988 1989 1990 1991 1992 1993 1994 1995 1996	W 72 74 87 66 82 81 83 83 93 92 101 84 57 104 94 80 104 95 92 95 93 92 88 101 96 91	L 101 100 90 109 99 101 112 113 130 132 122 139 68 119 129 144 118 114 131 128 131 132 136 123 128 144 149	T 9 8 5 7 1 0 1 1 0 1 1 1 1 1 0 0 2 1 1 1 1 0 0 0 0	Pct420 .429 .492 .382 .453 .445 .426 .425 .453 .377 .456 .467 .422 .357 .469 .455 .411 .393 .451 .429 .400 .379
1987         24         19         15         2000         110         138         0         .444	M L L E E L L L L L L L L L L L L L L L	Washington Wiami .as Vegas/Oakland/Los Ar Buffalo Denver .os Angeles/San Diego Ch Seattle Detroit Cincinnati Atlanta Baltimore Ravens Vew Orleans New York Jets Tampa Bay Arizona/Phoenix/St.Louis/C Carolina Jacksonville Houston Texans  AMS IN SUPER BOWN With 3 Weeks to Play 8 20 9 19 0 20 1 21 2 *27 3 24 4 18	25 24 ngeles Raiders 23 nargers 20 27 28 nargers 20 17 16 14 14 14 15 Chicago Cardinals 11 8 8 8 6 L CONTENTION (7 With 2 Weeks to Play 17 15 14 20 25 19 14	1978-2022) With 1 Week to Play 12 13 12 16 *22 15 13	Year 1970 1971 1972 1973 1974 1975 1976 1977 1978 1979 1980 1981 1982 1983 1984 1985 1986 1987 1988 1989 1990 1991 1992 1993 1994 1995 1996	W 72 74 87 66 82 81 83 83 93 92 101 84 80 104 95 92 95 93 92 88 101 96 96 91 93	L 101 100 90 109 99 101 112 113 130 132 122 139 68 119 129 144 118 114 131 128 131 132 136 123 128 144 149 145	T 9 8 5 7 1 0 1 0 1 1 0 1 1 1 1 1 1 0 0 0 0 0 0	Pct420 .429 .492 .382 .453 .445 .426 .423 .417 .411 .453 .357 .456 .467 .422 .357 .469 .455 .413 .426 .415 .411 .393 .451 .429 .400 .379 .392
1988   21   18   15   2001   112   136   0   .452	M L L L L L L L L L L L L L L L L L L L	Washington Wiami .as Vegas/Oakland/Los Ar Buffalo Denver .os Angeles/San Diego Ch Seattle Detroit Cincinnati Atlanta Baltimore Ravens New Orleans New Orleans New York Jets Fampa Bay Arizona/Phoenix/St.Louis/C Carolina Jacksonville Houston Texans  AMS IN SUPER BOWI With 3 Weeks to Play 8 20 9 19 0 20 1 21 2 27 3 24 4 18 5 21	25 24 ngeles Raiders 23 22 22 nargers 20 17 16 14 14 14 20 25 19 14 18	1978-2022) With 1 Week to Play 12 13 12 16 *22 15 13 13	Year 1970 1971 1972 1973 1974 1975 1976 1977 1978 1979 1980 1981 1982 1983 1984 1985 1986 1987 1989 1990 1991 1992 1993 1994 1995 1996 1997 1998	W 72 74 87 66 82 81 83 83 93 92 101 84 57 104 95 92 95 93 92 88 101 96 96 91 93 89	L 101 100 90 109 99 101 112 113 130 132 122 139 68 119 129 144 118 114 131 128 131 132 136 123 128 144 149 145 151	T 9 8 8 5 7 1 0 0 1 1 0 1 1 1 1 1 1 1 0 2 1 1 1 0 0 0 0	Pct. 420 429 499 499 4453 445 426 445 451 455 451 429 400 379 379 371
	1977 1977 1981 1981 1981 1981 1981 1981	Washington Miami .as Vegas/Oakland/Los Ar Buffalo Denver .os Angeles/San Diego Ch Seattle Detroit Cincinnati Atlanta Baltimore Ravens New Orleans New Orleans Vew York Jets Fampa Bay Arizona/Phoenix/St.Louis/C Carolina Jacksonville Houston Texans  AMS IN SUPER BOW With 3 Weeks to Play 8 20 9 19 0 20 1 21 2 27 3 24 4 18 5 21 6 19 7 24	25 24 angeles Raiders 23 22 22 anargers 20 17 16 14 14 18 8 6 L CONTENTION (* With 2 Weeks to Play 17 15 14 20 25 19 14 18 17 19	1978-2022) With 1 Week to Play 12 13 12 16 *22 15 13 13 14	Year 1970 1971 1972 1973 1974 1975 1976 1977 1978 1979 1980 1981 1982 1983 1984 1985 1986 1987 1988 1989 1990 1991 1992 1993 1994 1995 1996 1997 1999 2000	W 72 74 87 66 82 81 83 83 93 92 101 84 57 104 94 80 104 95 92 95 93 92 88 101 96 91 93 89 100 110	L 101 100 90 109 99 101 112 113 130 132 122 139 68 119 129 144 118 114 131 128 131 132 136 123 138 144 149 145 151 148 138	T 9 8 5 5 7 1 0 1 1 0 1 1 1 1 1 1 1 1 0 0 0 0 0 0	Pct. 420 429 499 492 382 453 445 423 417 411 453 377 456 467 422 357 469 455 411 393 451 429 400 379 392 371 403 444



INIS	SIDE THE N	IIIMRI	FRS					
1142								
Year	W	L	Т	Pct.	2015	131 of 256 (51.2	1%)	59 of 256 (23.0%)
2002	107	148	1	.420	2016	135 of 256 (52.7	(%)	62 of 256 (24.2%)
2003	99	157	0	.387	2017	111 of 256 (43.4	%)	54 of 256 (21.1%)
2004	111	145	0	.434	2018	125 of 256 (48.8	1%)	73 of 256 (28.5%)
2005	105	151	0	.410	2019	123 of 256 (48.0	1%)	51 of 256 (19.9%)
2006	120	136	0	.469	2020	122 of 256 (47.7	'%)	59 of 256 (23.1%)
2007	109	147	0	.426	2021	116 of 272 (42.6	%)	63 of 272 (23.2%)
2008	109	146	1	.428	2022	141 of 271 (52.0	1%)	73 of 271 (26.9%)
2009	110	146	Ö	.430	*Week re	cord: Dec. 11-13, 1993 (	Week 15), 1	2 of 14 games (86%)
2010	113	143	0	.441		y 7 points or fewer.	, , ,	3 ( )
2010	111	145	0	.434		ecord: Oct. 10-11, 1999	(Week 5), 10	of 14 games (71%)
2011	109	145	1	.428		by 3 points or fewer.	,	3
			1			) - F		
2013	102	153		.400	GAMES	DECIDED BY 8 PT	S. OR FEV	VFR (1994-2022)
2014	110	145	1	.432	1994		2010	· · · · · · · · · · · · · · · · · · ·
2015	118	138	0	.461		121 of 224 (54.0%)		131 of 256 (51.2%)
2016	107	147	2	.422	1995	123 of 240 (51.3%)	2011	132 of 256 (51.6%)
2017	111	145	0	.434	1996	115 of 240 (47.9%)	2012	131 of 256 (51.2%)
2018	101	153	2	.398	1997	120 of 240 (50.0%)	2013	131 of 256 (51.2%)
2019	123	132	1	.482	1998	120 of 240 (50.0%)	2014	110 of 256 (43.0%)
2020	128	127	1	.502	1999	124 of 248 (50.0%)	2015	140 of 256 (54.7%)
2021	131	140	1	.483	2000	119 of 248 (48.0%)	2016	146 of 256 (57.0%)
2022	118	151	2	.439	2001	*128 of 248 (51.6%)	2017	121 of 256 (47.3%)
					2002	137 of 256 (53.5%)	2018	136 of 256 (53.1%)
GAMES	<b>DECIDED BY 7 POIN</b>	NTS OR FEV	VER AND		2003	132 of 256 (51.6%)	2019	134 of 256 (52.3%)
3 POINT	TS OR FEWER (1970	-2022)			2004	121 of 256 (47.3%)	2020	136 of 256 (53.1%)
	Games Decid	ed by	Games De	cided by	2005	123 of 256 (48.0%)	2021	127 of 272 (46.7%)
	7 Points or I	Fewer	3 Points	or Fewer	2006	126 of 256 (49.2%)	2022	156 of 271 (57.6%)
1970	59 of 182 (3	2.4%)	34 of 182	2 (18.7%)	2007	120 of 256 (46.9%)		ord: Oct. 14-15, 2001
1971	76 of 182 (4		35 of 182		2007	118 of 256 (46.1%)		12 of 14 games (86%)
1972	71 of 182 (3		38 of 182		2009	120 of 256 (46.9%)	(WEEK 3),	12 01 14 gaines (0070)
1973	60 of 182 (3		28 of 182		2009	120 01 230 (40.770)		
1974	91 of 182 (5		37 of 182					
1975	62 of 182 (3		35 of 182		TIMO DO	NINT CONVERGION	DECLU TO	(4004.0000)
1976	73 of 196 (3		38 of 196			DINT CONVERSION		5 (1994-2022)
1977	85 of 196 (4		36 of 196		1994	59 of 116 (50.9%)	2009	24 of 60 (40.0%)
1978	108 of 224 (4		49 of 224		1995	40 of 104 (38.5%)	2010	26 of 53 (49.1%)
1979	104 of 224 (4		51 of 224		1996	44 of 92 (47.8%)	2011	23 of 50 (46.0%)
1980					1997	47 of 109 (43.1%)	2012	29 of 58 (50.0%)
	108 of 224 (4		58 of 224		1998	41 of 105 (39.1%)	2013	33 of 69 (47.8%)
1981	91 of 224 (4		60 of 224		1999	31 of 84 (36.9%)	2014	28 of 59 (47.5%)
1982	61 of 126 (4		33 of 126		2000	35 of 85 (41.2%)	2015	45 of 94 (47.9%)
1983	106 of 224 (4		54 of 224		2001	40 of 90 (44.4%)	2016	51 of 105 (48.6%)
1984	95 of 224 (4		58 of 224		2002	47 of 98 (48.0%)	2017	37 of 86 (43.0%)
1985	87 of 224 (3		38 of 224		2003	29 of 66 (43.9%)	2018	66 of 130 (50.8%)
1986	106 of 224 (4		48 of 224		2004	37 of 76 (48.7%)	2019	54 of 113 (47.8%)
1987	99 of 210 (4		40 of 210		2005	27 of 53 (50.9%)	2020	63 of 131 (48.1%)
1988	113 of 224 (5		62 of 224		2006	21 of 41 (51.2%)	2021	75 of 154 (48.7%)
1989	107 of 224 (4		55 of 224		2007	30 of 61 (49.2%)	2022	56 of 119 (47.1%)
1990	97 of 224 (4		54 of 224		2008	28 of 68 (41.2%)		
1991	112 of 224 (5		57 of 224		DECOR	DS AFTER BYE WE	FKS (100	n-2022)
1992	88 of 224 (3		48 of 224			D3 AFTER DTE WE		0-2022)
1993	*105 of 224 (4		53 of 224		AFC Politimore		NFC	15 10
1994	115 of 224 (5		60 of 224			9-8		15-19
1995	115 of 240 (4	7.9%)	61 of 240	) (25.4%)		23-11		20-14
1996	109 of 240 (4		47 of 240			i10-23-1	Carolina .	13-15
1997	111 of 240 (4		67 of 240		1	d11-18		17-17
1998	113 of 240 (4	7.1%)	50 of 240	0 (20.8%)		24-10		23-11
1999	115 of 248 (4	6.4%)	**64 of 248	3 (25.8%)	Houston.	10-11	Detroit	17-16-1
2000	109 of 248 (4	4.0%)	61 of 248	3 (24.6%)	Indianapo	olis21-13		y20-14
2001	121 of 248 (4		62 of 248		Jacksonv	ille13-15	L.A. Ram:	s16-17-1
2002	126 of 256 (4		63 of 256			City21-13		a21-13
2003	124 of 256 (4		60 of 256			ıs13-21		ans19-15
2004	116 of 256 (4			5 (23.8%)		rgers16-17		ts14-20
2005	114 of 256 (4		60 of 256			20-14		nia24-10
2006	117 of 256 (4		61 of 256			land20-14		cisco13-20-1
2007	110 of 256 (4		55 of 256					12-22
2007	115 of 256 (4		50 of 256			13-21		
2008	110 of 256 (4		54 of 256			h22-12		ay14-20
	,				rennesse	ee21-13	vvasningto	on15-19
2010	121 of 256 (4		65 of 256					
2011	125 of 256 (4		50 of 256					
2012	120 of 256 (4		57 of 256					
2013	123 of 256 (4		65 of 256					
2014	98 of 256 (3	o.3%)	53 01 256	5 (20.7%)	•			



2022 RECORDS OF TEAMS IN CLOSE GAMES											
	Overall	Decided by									
AFC	Record	8 Pts. or Fewer	3 Pts. or Fewer								
Baltimore	10-7	6-5	4-3								
Buffalo	13-3	6-3	3-3								
Cincinnati	12-4	5-3	1-3								
Cleveland	7-10	2-6	1-4								
Denver	5-12	4-9	2-5								
Houston	3-13-1	3-6-1	1-1-1								
Indianapolis	4-12-1	4-6-1	2-4-1								
Jacksonville	9-8	4-6	1-0								
Kansas City	14-3	7-3	5-2								
Las Vegas	6-11	4-9	0-5								
L.A. Chargers	10-7	7-5	5-3								
Miami	9-8	6-5	2-2								
New England	8-9	4-4	2-1								
N.Y. Jets	7-10	4-6	2-1								
Pittsburgh	9-8	7-5	5-2								
Tennessee	7-10	5-6	1-3								
	Overall	Decided by	Decided By								
NFC	Record	8 Pts. or Fewer	3 Pts. or Fewer								
Arizona	4-13	2-6	0-4								

	Overall	Dooldad by	Dooldad Dy
NFC	Record	Decided by 8 Pts. or Fewer	Decided By 3 Pts. or Fewer
Arizona	4-13	2-6	0-4
Atlanta	7-10	5-8	4-4
Carolina	7-10	3-5	1-3
Chicago	3-14	1-7	1-3
Dallas	12-5	5-2	1-1
Detroit	9-8	4-5	2-3
Green Bay	8-9	4-5	3-1
L.A. Rams	5-12	3-4	1-2
Minnesota	13-4	11-0	5-0
New Orleans	7-10	5-6	2-3
N.Y. Giants	9-7-1	8-4-1	2-1-1
Philadelphia	14-3	7-1	3-0
San Francisco	13-4	3-1	1-1
Seattle	9-8	4-6	3-0
Tampa Bay	8-9	6-4	3-2
Washington	8-8-1	5-3-1	2-1-1

NON-	DIVISION WINNERS THAT PLAYE	ED IN SUPER BOWL
2020	Tampa Bay Buccaneers	Super Bowl LV
2010	(Defeated Kansas City, 31-9) Green Bay Packers	Super Bowl XLV
	(Defeated Pittsburgh, 31-25)	
2007	New York Giants	Super Bowl XLII
	(Defeated New England, 17-14)	
2005	Pittsburgh Steelers	Super Bowl XL
	(Defeated Seattle, 21-10)	
2000	Baltimore Ravens	Super Bowl XXXV
	(Defeated New York Giants, 34-7)	
1999	Tennessee Titans	Super Bowl XXXIV
	(Lost to St. Louis Rams, 23-16)	
1997	Denver Broncos	Super Bowl XXXII
4000	(Defeated Green Bay, 31-24)	0 5 11000
1992	Buffalo Bills	Super Bowl XXVII
4005	(Lost to Dallas Cowboys, 52-17)	0 5 1107
1985		Super Bowl XX
1000	(Lost to Chicago Bears, 46-10)	C D 1)/1/
1980		Super Bowl XV
1075	(Defeated Philadelphia, 27-10)	Comman David V
1975	Dallas Cowboys	Super Bowl X
10/0	(Lost to Pittsburgh, 21-17)	Cuper Doud IV
1969	Kansas City Chiefs	Super Bowl IV
	(Defeated Minnesota, 23-7)	

#### SUPER BOWL CHAMPIONS THAT DID NOT MAKE PLAYOFFS THE FOLLOWING YEAR

Los Angeles Rams—Super Bowl LVI champions did not make playoffs in 2022 season.

Denver Broncos—Super Bowl 50 champions did not make playoffs in 2016 season.

Baltimore Ravens—Super Bowl XLVII champions did not make playoffs in 2013 season.

New York Giants—Super Bowl XLVI champions did not make

playoffs in 2012 season. Pittsburgh Steelers—Super Bowl XLIII champions did not make

playoffs in 2009 season. Pittsburgh Steelers—Super Bowl XL champions did not make

playoffs in 2006 season. Tampa Bay Buccaneers—Super Bowl XXXVII champions did not

make playoffs in 2003 season. New England Patriots—Super Bowl XXXVI champions did not make playoffs in the 2002 season.

Denver Broncos—Super Bowl XXXIII champions did not make

playoffs in the 1999 season.

New York Giants—Super Bowl XXV champions did not make playoffs in the 1991 season.

Washington Redskins—Super Bowl XXII champions did not make playoffs in the 1988 season.

New York Giants—Super Bowl XXI champions did not make playoffs in the 1987 season.

San Francisco 49ers—Super Bowl XVI champions did not make playoffs in the 1982 season.

Oakland Raiders—Super Bowl XV champions did not make playoffs in the 1981 season.

Pittsburgh Steelers—Super Bowl XIV champions did not make playoffs in the 1980 season.

Kansas City Chiefs—Super Bowl IV champions did not make playoffs in the 1970 season.

Green Bay Packers—Super Bowl II champions did not make playoffs in the 1968 season.

#### TEAMS TO WIN 10+ GAMES AND MISS PLAYOFFS, **SINCE 1978**

Year	Team	Wins
2020	Miami Dolphins	10
2015	New York Jets	10
2014	Philadelphia Eagles	10
2013	Arizona Cardinals	10
2012	Chicago Bears	10
2010	New York Giants	
2010	Tampa Bay Buccaneers	10
2008	New England Patriots	11
2007	Cleveland Browns	
2005	Kansas City Chiefs	10
2003	Miami Dolphins	10
1991	Philadelphia Eagles	
1991	San Francisco 49ers	10
1989	Green Bay Packers	10
1989	Washington Redskins	10
1988	New Orleans Saints	10
1988	New York Giants	10
1986	Cincinnati Bengals	10
1986	Seattle Seahawks	10
1985	Denver Broncos	11
1985	Washington Redskins	10
1981	Denver Broncos	
1980	New England Patriots	10
1979	Washington Redskins	10





#### **INSIDE THE NUMBERS** PLAYOFF TEAMS TO FINISH REGULAR SEASON 2022 NFL SCORE BY QUARTERS AT OR UNDER .500 OT PTS AFC Offense Tampa Bay Buccaneers .....8-9 Kansas City Chicago Bears.....8-8 Buffalo Washington Football Team ......7-9 Cincinnati Jacksonville Carolina Panthers ......7-8-1 Denver Broncos......8-8 Las Vegas Seattle Seahawks......7-9 L.A. Chargers San Diego Chargers.....8-8 New York Giants 8-8 Minnesota Vikings 8-8 New England Cleveland Baltimore St. Louis Rams ......8-8 Pittsburgh Tennessee New York Jets .....8-8 Houston New Orleans Saints.....8-8 Indianapolis Cleveland Browns .....8-8 Denver Cleveland Browns ......4-5 Detroit Lions ......4-5 NFC Offense PTS OT Philadelphia Houston Oilers ......6-6-2 Dallas Detroit TEAMS TO BEAT OPPONENT THREE TIMES IN San Francisco SINGLE SEASON, SINCE 1970 Minnesota Year Opponent Seattle New York Giants Philadelphia Eagles Green Bay San Francisco 49ers Seattle Seahawks Atlanta New Orleans Saints Carolina Panthers N.Y. Giants Philadelphia Eagles Dallas Cowboys Carolina Pittsburgh Steelers Baltimore Ravens Arizona St. Louis Rams Seattle Seahawks New Orleans Pittsburgh Steelers Cleveland Browns Chicago Philadelphia Eagles New York Giants Washington Tennessee Titans Jacksonville Jaquars Tampa Bay Green Bay Packers Tampa Bay Buccaneers L.A. Rams New England Patriots Miami Dolphins Pittsburgh Steelers Cleveland Browns AFC Defense OT PTS Buffalo Los Angeles Raiders Denver Broncos Kansas City Chiefs n Los Angeles Raiders Raltimore N.Y. Jets New York Giants Washington Redskins Cincinnati Miami Dolphins New York Jets Pittsburgh New England **COLDEST NFL GAMES ON RECORD** Jacksonville -13 degrees (48-below wind chill)-Dec. 31, 1967, Denver Lambeau Field, Green Bay, Wis., NFL Championship Tennessee (Green Bay Packers 21, Dallas Cowboys 17) Kansas City -9 degrees (59-below wind chill)—Jan. 10, 1982, Cleveland Riverfront Stadium, Cincinnati, Ohio, AFC Championship L.A. Chargers QQ (Cincinnati Bengals 27, San Diego Chargers 7) Miami -6 degrees (25-below wind chill)--Jan. 10, 2016, Las Vegas TCF Bank Stadium, Minneapolis, Minn., NFC First-Round Houston (Seattle Seahawks 10. Minnesota Vikings 9) Indianapolis -1 degrees (23-below wind chill)—Jan. 20, 2008, Lambeau Field, Green Bay, Wis., NFC Championship NFC Defense OT PTS (New York Giants 23, Green Bay Packers 20 in OT) San Francisco Dallas Washington 2022 TEAM LEADERS, POINTS BY QUARTER Philadelphia Offense Most Scored Fewest Scored New Orleans 1st Quarter 107 Detroit 39 N.Y. Giants Tampa Bay 2nd Quarter 207 Philadelphia 66 Indianapolis Green Bay 3rd Quarter 116 New England 42 Pittsburgh N.Y. Giants 169 Minnesota 37 Tennessee 4th Quarter Carolina L.A. Rams Most Allowed Fewest Allowed Defense Atlanta 1st Quarter 39 Cleveland 95 Minnesota Seattle 175 Chicago 2nd Quarter San Francisco Detroit 3rd Quarter Denver & Jacksonville 124 Detroit Minnesota 4th Quarter 61 N.Y. Jets 141 Carolina Arizona Chicago

NFL TOTALS

2023 NFL Record & Fact Book

72 11,860

3,868 2,435 3,252

2.233





#### **GREATEST COMEBACKS IN NFL HISTORY**

REGUL	AR-SEASON	GAMES
-------	-----------	-------

FROM 33 POINTS BEHIND TO WIN:

Dec. 17, 2022, at Minnesota

Ind FG McLaughlin 26

Ind Domann 24 blocked punt return (McLaughlin kick)

Jackson 1 pass from Ryan (McLaughlin kick)

FG McLaughlin 28 Ind FG McLaughlin 49

Blackmon 17 interception return Ind (McLaughlin kick)

Ind FG McLaughlin 27

Osborn 2 pass from Cousins Min (Joseph kick)

Ind FG McLaughlin 52

 Ham 1 run (Joseph kick) Min Min Jefferson 8 pass from Cousins

(Joseph kick) Min Thielen 1 pass from Cousins

(Joseph kick) Cook 64 pass from Cousins Min

(Hockenson pass from Cousins) Min — FG Joseph 40

#### FROM 28 POINTS BEHIND TO WIN: Dec. 7, 1980, at San Francisco

New Orleans Saints 14 21 0 0 0 — 35 San Francisco 49ers 0 7 14 14 3 — 38

 Harris 33 pass from Manning NO

(Ricardo kick) NO Childs 21 pass from Manning

(Ricardo kick) NO Holmes 1 run (Ricardo kick)

SF Solomon 57 punt return (Wersching kick)

NO Holmes 1 run (Ricardo kick)

NO Harris 41 pass from Manning (Ricardo kick)

SF Montana 1 run (Wersching kick)

SF Clark 71 pass from Montana (Wersching kick)

SF Solomon 14 pass from Montana (Wersching kick)

SF Elliott 7 run (Wersching kick)

SF FG Wersching 36

#### FROM 26 POINTS BEHIND TO WIN: Sept. 21, 1997, at Buffalo

14 12 0 9 — 35 Indianapolis Colts 0 10 6 21 — 37 Buffalo Bills Bailey 10 pass from Harbaugh Ind

(Blanchard kick) Ind Faulk 10 run

(Blanchard kick) FG Blanchard 39 Ind

FG Blanchard 36 Ind FG Blanchard 49 Ind

Ind FG Blanchard 22 Buf

Johnson 16 pass from Collins

(Christie kick) Ruf FG Christie 27

Buf A. Smith 15 run (2-pt attempt failed) Ind

FG Blanchard 25 Buf Early 4 pass from Collins

(Christie kick) A. Smith 1 run (Christie kick)

(Most Points Overcome To Win Game) Buf — A. Smith 54 run

(Christie kick) Harrison 2 pass from Justin (2pt attempt failed)

## FROM 25 POINTS BEHIND TO WIN:

Nov. 8, 1987, at St. Louis

TB

Tampa Bay Buccaneers 7 7 14 0 - 28 St. Louis Cardinals 0 3 0 28 - 31

- Carrier 5 pass from DeBerg (Igwebuike kick)

Carter 3 pass from DeBerg (lawebuike kick)

Stl FG Gallery 31

TB Smith 34 pass from DeBerg (Igwebuike kick)

TB Smith 3 run (Igwebuike kick)

Awalt 4 pass from Lomax Cardinals -

(Gallery kick) Cardinals — Noga 23 fumble recovery

(Gallery kick) J. Smith 11 pass from Lomax Cardinals — (Gallery kick)

J. Smith 17 pass from Lomax Cardinals -(Gallery kick)

#### FROM 25 POINTS BEHIND TO WIN: Oct. 5, 2014, at Tennessee

Cleveland Browns 0 10 3 16 — 29 Tennessee Titans 7 21 0 0 — 28

Ten - Wright 11 pass from Locker (Succop kick)

Ten Locker 11 run (Succop kick) Cle FG Cundiff 38

Ten — Wright 11 pass from

Whitehurst (Succop kick) Ten Hunter 75 pass from

Whitehurst (Succop kick) Cle Dray 1 pass from Hoyer (Cundiff kick)

Cle FG Cundiff 42

Safety, Carder blocked punt of Cle end zone

Cle Benjamin 17 pass from Hoyer (Cundiff kick)

Cle Benjamin 6 pass from Hoyer (Cundiff kick)

NOTE An NFL team has overcome a deficit of 24 points to win on 15 occasions in the regular season (last time—Oct. 25, 2015; Washington 31, Tampa Bay 30, at Washington).

#### **POSTSEASON GAMES**

FROM 32 POINTS BEHIND TO WIN: AFC First-Round Playoff Game

Jan. 3, 1993, at Buffalo

Houston Oilers 7 21 7 3 0 — 38 3 0 28 7 3 — 41 Buffalo Bills Oilers -Jeffires 3 pass from Moon (Del

Greco kick)

Buf — FG Christie 36

Oilers — Slaughter 7 pass from Moon (Del Greco kick)

Oilers — Duncan 26 pass from Moon

(Del Greco kick)

Oilers — Jeffires 27 pass from Moon (Del Greco kick)

McDowell 58 interception return (Del Greco kick)

Davis 1 run (Christie kick) Beebe 38 pass from Reich Ruf

(Christie kick)

Ruf Reed 26 pass from Reich (Christie kick)

Reed 18 pass from Reich Buf

(Christie kick)

Reed 17 pass from Reich Buf (Christie kick)

Oilers — FG Del Greco 26

 FG Christie 32 Buf

#### FROM 28 POINTS BEHIND TO WIN: AFC First-Round Playoff Game

Jan. 4, 2014, at Indianapolis

Kansas City Chiefs 10 21 10 3 — 44 Indianapolis Colts 7 3 21 14 — 45

Bowe 6 pass from A. Smith

(Succop kick) Hilton 10 pass from Luck Ind

(Vinatieri kick)

KC FG Succop 19

KC. Avery 79 pass from A. Smith (Succop kick)

Sherman 5 pass from A. Smith (Succop kick)

FG Vinatieri 37 Ind

KC Davis 4 run (Succop kick) KC

Davis 10 pass from A. Smith (Succop kick)

Ind Brown 10 run (Vinatieri kick) Brown 3 pass from Luck

Ind (Vinatieri kick)

KC. FG Succop 42

Ind Fleener 12 pass from Luck (Vinatieri kick)

FG Succop 43

Hilton 64 pass from Luck Ind (Vinatieri kick)

#### FROM 27 POINTS BEHIND TO WIN: AFC First-Round Playoff Game

Jan. 14, 2023, at Jacksonville Los Angeles Chargers 17 10 3 0 - 30 Jacksonville Jaguars 0 7 13 11 - 31

LAC — Ekeler 13 run (Dicker kick) LAC — FG Dicker 22 LAC — Ekeler 6 run (Dicker kick)

LAC — Everett 9 pass from Herbert (Dicker kick)

LAC - FG Dicker 23 Jac - Engram 9 pass from Lawrence

(Patterson kick) M.Jones 6 pass from Lawrence Jac

(Patterson kick) LAC — FG Dicker 50





 Z.Jones 39 pass Lawrence (2-pt attempt failed)

Jac Kirk 9 pass from Lawrence

(Lawrence run) FG Patterson 36 Jac

## FROM 25 POINTS BEHIND TO WIN:

Super Bowl LI

Feb. 5, 2017, at Houston

Freeman 5 run (Bryant kick)

Atl Hooper 19 pass from Ryan

(Bryant kick) Atl Alford 82 interception return

(Bryant kick) NE FG Gostkowski 41

 Coleman 6 pass from Ryan Atl (Bryant kick)

NE White 5 pass from Brady (kick

NE - FG Gostkowski 33

Amendola 6 pass from Brady

NE (White run)

 White 1 run (Amendola pass NE from Brady)

NE White 2 run

#### FROM 24 POINTS BEHIND TO WIN:

NFC First-Round Playoff Game Jan. 5, 2003, at San Francisco

New York Giants  $\phantom{0}7\phantom{0}21\phantom{0}10\phantom{0}0\phantom{0}-\phantom{0}38$ San Francisco 49ers 7 7 8 17 — 39

Owens 76 pass from Garcia

(Chandler kick) NYG — Toomer 12 pass from Collins

(Bryant kick) NYG — Shockey 2 pass from Collins

(Bryant kick)

SF — Barlow 1 run (Chandler kick) NYG — Toomer 8 pass from Collins

(Bryant kick) NYG — Toomer 24 pass from Collins

(Bryant kick) NYG —

Barber 6 run (Bryant kick) FG Bryant 21

SF — Owens 26 pass from Garcia (Owens from Garcia)

SF Garcia 14 run

(Owens from Garcia) Garcia 14 run

(Owens from Garcia)

FG Chandler 25

 Streets 13 pass from Garcia (2pt attempt failed)

FROM 24 POINTS BEHIND TO WIN:

AFC Divisional Playoff Game Jan. 12, 2020, at Kansas City

Houston Texans 21 3 7 0 — 31 Kansas City Chiefs 0 28 13 10 — 51

Texans— Stills 54 pass from Watson

(Fairbairn kick)

Texans— L. Johnson 10 blocked punt

return (Fairbairn kick)

Texans— Fells 4 pass from Watson (Fairbairn kick)

Texans— FG Fairbairn 31

KC D. Williams 17 pass from

Mahomes (Butker kick)

Kelce 5 pass from Mahomes (Butker kick)

KC Kelce 6 pass from Mahomes

(Butker kick) Kelce 5 pass from Mahomes KC

(Butker kick)

 D. Williams 1 run (kick failed)

D. Williams 5 run

(Butker kick)

Texans— Watson 5 run

(Fairbairn kick)

Bell 8 pass from Mahomes (Butker kick)

KC FG Butker 24

#### FROM 20 POINTS BEHIND TO WIN: Western Conference Playoff Game

Dec. 22, 1957, at San Francisco

Detroit Lions 0 7 14 10 — 31 San Francisco 49ers 14 10 3 0 — 27

 Owens 34 pass from Tittle SF

(Soltau kick)

McElhenny 47 pass from SF Tittle (Soltau kick)

- Junker 4 pass from Rote (Mar-

tin kick)

SF Wilson 12 pass from Tittle

(Soltau kick)

FG Soltau 25

SF FG Soltau 10 Det Tracy 2 run (Martin kick)

Det - Tracy 58 run (Martin kick)

Det — Gedman 3 run (Martin kick)

Det - FG Martin 14





POS	TSEASON LEADERS									
ТОР	10 POSTSEASON RUSHERS									
Playe	r				Att.	Yards	, ,	Avg.	Long	TD
1.	Emmitt Smith				349	1,586		4.5	65	19
2.	Franco Harris				400	1,556		3.9	50	16
3.	Thurman Thomas				339	1,442		4.3	40	16
4.	Tony Dorsett				302	1,383		4.6	53	9
5.	Marcus Allen					1,347		5.0	74	11
6.	Terrell Davis					1,140		5.6	62	12
7.	John Riggins					996		4.0	43	12
8.	Marshawn Lynch					970		4.6	67	12
9.	Larry Csonka					891		4.0	49	9
10.	Chuck Foreman				229	860		3.8	62	7
	10 POSTSEASON PASSERS		Pct.		Avg.		Pct.		Pct.	
Playe		Comp.	Comp.	Yards	Gain	TD	TD	Int.	Int.	Rating
1.	Patrick Mahomes523	352	67.3	4,084	7.81	35	6.7	7	1.3	107.4
2.	Bart Starr213	130	61.0	1,753	8.23	15	7.0	3	1.4	104.8
3.	Kurt Warner462	307	66.5	3,952	8.55	31	6.7	14	3.0	102.8
4.	Matt Ryan351	237	67.5	2,672	7.61	20	5.7	7	2.0	100.8
5.	Aaron Rodgers774	501	64.7	5,894	7.61	45	5.8	13	1.7	100.1
6.	Josh Allen309	197	63.8	2,334	7.55	17	5.5	4	1.3	99.6
7.	Matthew Stafford257	172	66.9	2,096	8.16	13	5.1	6	2.3	99.0
8.	Nick Foles210	143	68.1	1,633	7.78	11	5.2	5	2.4	98.8
9.	Alex Smith253	156	61.7	1,745	6.90	14	5.5	2	0.8	97.4
10.	Drew Brees721	481	66.7	5,366	7.44	37	5.1	15	2.1	97.1
	10 POSTSEASON PASS RECEI	VERS								
Playe					No.	Yards		Avg.	Long	TD
1.	Jerry Rice					2,245		14.9	72	22
2.	Travis Kelce					1,548		11.6	48	16
3.	Julian Edelman					1,442		12.2	48	5
4.	Rob Gronkowski					1,389		14.2	46	15
5.	Reggie Wayne					1,254		13.5	72	9
6.	Tyreek Hill				91	1.150		12.6	71	5

9. Michael Irvin ......87

10. Andre Reed ......85

IUP	IU POSTSEASON INTERCEPTI	ONS LEADERS
Playe	r	Interceptions
1.	Ronnie Lott	9
	Ed Reed	
	Bill Simpson	9
	Charlie Waters	9
5.	Lester Hayes	
6.	Willie Brown	
	Rodney Harrison	7
	Asante Samuel	
	Dennis Thurman	7
10.	Bobby Bryant	6
	Eric Davis	6
	Glen Edwards	6
	Darrell Green	6
	Cliff Harris	6
	Ty Law	6
	Vernon Perry	
	Aeneas Williams	

# 1,229 TOP 10 POSTSEASON SACKS LEADERS

866

1,315

Player		Sacks
1.	Willie McGinest	16.0
2.	Bruce Smith	14.5
3.	Frank Clark	13.5
4.	Terrell Suggs	12.5
5.	Reggie White	12.0
6.	Dwight Freeney	11.0
	Charles Haley	11.0
	James Harrison	11.0
	Clay Matthews	11.0
	LaMarr Woodley	11.0

9.8

15.1

\*Sacks became an official individual statistic in 1982.



10 5

8

47

53



RETIRED UNIFORM NUMBERS BY FRANCHISE

## **INSIDE THE NUMBERS**

Arizona Cardinals	Indianapolis Colts	Ne
Larry Wilson	Peyton Manning	Ray Tuff
Stan Mauldin	Buddy Young	Mel' Fli N
Marshall Goldberg	Art Donovan	Phil
	Jim Parker	Y.A.
Atlanta Falcons	Raymond Berry82	Fran
Steve Bartkowski	Gino Marchetti	Al B
William Andrews	Jacksonville Jaguars	Joe Cha
Tommy Nobis	Tony Boselli71	Ken
Baltimore Ravens	Kansas City Chiefs	Law Mich
None	Jan Stenerud	Ne
Buffalo Bills	Emmitt Thomas	Joe
Jim Kelly	Abner Haynes	Don
Thurman Thomas	Stone Johnson	Curl
Bruce Smith78	Mack Lee Hill	Joe
Carolina Panthers	Derrick Thomas	Den
Sam Mills	Bobby Bell	Ph
	Buck Buchanan	Don
Chicago Bears	Las Vansa Baidana	Stev
Bronko Nagurski	Las Vegas Raiders None	Bria Tom
George Halas	None	Pete
Willie Galimore	Los Angeles Chargers	Chu
Walter Payton	Dan Fouts	Al V
Gale Sayers	Lance Alworth	Reg
Brian Piccolo	Junior Seau	Jeic
Dick Butkus51	Julior Jeau	Pit
Bill Hewitt	Los Angeles Rams	Fran
Bill George	Bob Waterfield	Erni
Bulldog Turner	Marshall Faulk	Joe
Mike Ditka	Merlin Olsen	Sa
	Deacon Jones	Stev
Cincinnati Bengals	Jackie Slater	Johi
Bob Johnson54	Isaac Bruce	Joe Joe
Cleveland Browns	Jack roungblood	Jimi
Otto Graham	Miami Dolphins	Hug
Jim Brown	Bob Griese	Ron
Ernie Davis	Dan Marino	Cha Leo
Lou Groza	Larry Csonka39	Bob
	Minnesota Vikings	Jerr
Dallas Cowboys	Fran Tarkenton	Dwi
None	Mick Tingelhoff	Se
Denver Broncos	Jim Marshall	<b>Se</b> "Far
John Elway	Cris Carter80	Ken
Frank Tripucka	Alan Page88	Wal

New York Giants
Ray Flaherty     1       Tuffy Leemans     4       Mel Hein     7       Eli Manning     10       Phil Simms     11       Y.A. Tittle/Ward Cuff     14       Frank Cifford     16       Al Blozis     32       Joe Morrison     40       Charlie Conerly     42       Ken Strong     50       Lawrence Taylor     56       Michael Strahan     92
New York Jets           Joe Namath         12           Don Maynard         13           Curtis Martin         28           Joe Klecko         73           Dennis Byrd         90
Philadelphia Eagles           Donovan McNabb         .5           Steve Van Buren         .15           Brian Dawkins         .20           Tom Brookshier         .40           Pete Retzlaff         .44           Chuck Bednarik         .60           Al Wistert         .70           Reggie White         .92           Jerome Brown         .99
Pittsburgh Steelers           Franco Harris         32           Ernie Stautner         70           Joe Greene         79
San Francisco 49ers           Steve Young         8           John Brodie         12           Joe Montana         16           Joe Perry         34           Jimmy Johnson         37           Hugh McElhenny         39           Ronnie Lott         42           Charlie Krueger         70           Leo Nomellini         73           Bob St. Clair         79           Jerry Rice         80           Dwight Clark         87
Seattle Seahawks         "Fans/The 12th Man"         12           Kenny Easley         45           Walter Jones         71           Steve Largent         80           Cortez Kennedy         96
Tampa Bay BuccaneersDerrick Brooks.55Lee Roy Selmon.63Warren Sapp.99
Tennessee Titans           Warren Moon         1           Steve McNair         9           Eddie George         27           Earl Campbell         34           Jim Norton         43           Mike Munchak         63           Elvin Bethea         65           Bruce Matthews         74
Washington Commanders           Sonny Jurgensen         .9           Sean Taylor         .21           Sammy Baugh         .33           Bobby Mitchell         .49



 New England Patriots

 Gino Cappelletti
 20

 Mike Haynes
 40

 Steve Nelson
 57

 John Hannah
 73

 Bruce Armstrong
 78

 Jim Lee Hunt
 79

 Pob Dee
 89

**New Orleans Saints** Jim Taylor.31Doug Atkins.81

None

 John Elway
 7

 Frank Tripucka
 18

 Floyd Little
 44

 Green Bay Packers

 Tony Canadeo
 3

 Brett Favre
 4

 Don Hutson
 14

 Bart Starr
 15

 Ray Nitschke
 66

 Reggie White
 92

**Detroit Lions** 

Green Bay Packers

**Houston Texans** 



ALL-TIME REGULAR-SEASON RECORDS OF CURRENT NFL TEAMS  BALTIMORE RAVENS  All Games All Games  All All All  All All  All All  All All  All All  All All  All All  All  All All  All All  All All  All  All All  All  All All  All  All  All All  All	T W L T 2 6 4 4 5 3 5 5 2 6 3 5 2 6 4 4 1 7 3 5 3 5 4 4 3 5 2 6 1 7 2 6
BALTIMORE RAVENS	2 6 4 4 5 3 3 5 2 6 3 5 2 6 4 4 1 7 3 5 3 5 4 4 3 5 2 6 1 7 2 6
BALTIMORE RAVENS         AFC Noad Games         1998         10         6         6         2           Season         W         L         T         W         L         T         W         L         T         2000         8         8         5         3           1996         4         12         4         4         0         8         2001         3         13         1         7           1997         6         9         1         3         4         1         3         5         2002         8         8         5         3           1998         6         10         4         4         2         6         2003         6         10         4         4           1999         8         8         8         4         4         4         2004         9         7         5         3           2000         12         4         6         2         6         2         2005         5         11         4         4           2001         10         6         6         2         4         4         2006         7         9 <th>4 4 5 3 5 5 2 6 3 5 5 4 4 4 1 7 7 3 5 5 4 4 4 3 5 5 2 6 6 1 7 7 2 6</th>	4 4 5 3 5 5 2 6 3 5 5 4 4 4 1 7 7 3 5 5 4 4 4 3 5 5 2 6 6 1 7 7 2 6
Season         W         L         T         W         L         T         W         L         T         W         L         T         W         L         T         W         L         T         2000         8         8         5         3           1996         4         12         4         4         0         8         2001         3         13         1         7           1997         6         9         1         3         4         1         3         5         2002         8         8         5         3           1998         6         10         4         4         2         6         2003         6         10         4         4           1999         8         8         4         4         4         2004         9         7         5         3           2000         12         4         6         2         6         2         2005         5         11         4         4           2001         10         6         6         2         4         4         2006         7         9         4         4	5 3 5 2 6 4 4 4 1 7 3 5 5 4 4 4 3 5 2 6 1 7 2 6
Season         W         L         T         W         L         T         W         L         T         2000         8         8         5         3           1996         4         12         4         4         0         8         2001         3         13         1         7           1997         6         9         1         3         4         1         3         5         2002         8         8         5         3           1998         6         10         4         4         2         6         2003         6         10         4         4           1999         8         8         4         4         4         2004         9         7         5         3           2000         12         4         6         2         6         2         2005         5         11         4         4           2001         10         6         6         2         4         4         2006         7         9         4         4           2003         10         6         7         1         3         5         2008         7	3 5 2 6 3 5 2 6 4 4 1 7 3 5 3 5 4 4 3 5 2 6 1 7 2 6
1996         4         12         4         4         0         8         2001         3         13         1         7           1997         6         9         1         3         4         1         3         5         2002         8         8         5         3           1998         6         10         4         4         2         6         2003         6         10         4         4           1999         8         8         4         4         4         4         2004         9         7         5         3           2000         12         4         6         2         6         2         2005         5         11         4         4           2001         10         6         6         2         4         4         2006         7         9         4         4           2002         7         7         9         4         4         3         5         2007         7         9         4         4           2003         10         6         7         1         3         5         2008         7         9	2 6 3 5 2 6 4 4 1 7 3 5 3 5 4 4 3 5 2 6
1998         6         10         4         4         2         6         2003         6         10         4         4           1999         8         8         4         4         4         4         2004         9         7         5         3           2000         12         4         6         2         6         2         2005         5         11         4         4           2001         10         6         6         2         4         4         2006         7         9         4         4           2002         7         9         4         4         3         5         2007         7         9         4         4           2003         10         6         7         1         3         5         2007         7         9         4         4           2004         9         7         6         2         3         5         2008         7         9         3         5           2004         9         7         6         2         0         8         2010         4         12         2         6	2 6 4 4 1 7 3 5 3 5 4 4 3 5 2 6 1 7 2 6
1999         8         8         4         4         4         4         4         2004         9         7         5         3           2000         12         4         6         2         6         2         2005         5         11         4         4           2001         10         6         6         2         4         4         2006         7         9         4         4           2002         7         9         4         4         3         5         2007         7         9         4         4           2003         10         6         7         1         3         5         2008         7         9         3         5           2004         9         7         6         2         3         5         2009         6         10         3         5           2005         6         10         6         2         0         8         2010         4         12         2         6           2006         13         3         7         1         6         2         2011         6         10         4         4	4 4 1 7 3 5 3 5 4 4 3 5 2 6 1 7 2 6
2000         12         4         6         2         6         2         2005         5         11         4         4           2001         10         6         6         2         4         4         2006         7         9         4         4           2002         7         9         4         4         3         5         2007         7         9         4         4           2003         10         6         7         1         3         5         2008         7         9         3         5           2004         9         7         6         2         3         5         2009         6         10         3         5           2005         6         10         6         2         0         8         2010         4         12         2         6           2006         13         3         7         1         6         2         2011         6         10         5         3           2007         5         11         4         4         1         7         2012         6         10         4         4	1 7 3 5 3 5 4 4 3 5 2 6 1 7 2 6
2001         10         6         6         2         4         4         2006         7         9         4         4           2002         7         9         4         4         3         5         2007         7         9         4         4           2003         10         6         7         1         3         5         2008         7         9         3         5           2004         9         7         6         2         3         5         2008         7         9         3         5           2005         6         10         6         2         0         8         2010         4         12         2         6           2006         13         3         7         1         6         2         2011         6         10         5         3           2007         5         11         4         4         1         7         2012         6         10         4         4           2008         11         5         6         2         5         3         2013         6         10         4         4	3 5 3 5 4 4 3 5 2 6 1 7 2 6
2003         10         6         7         1         3         5         2008         7         9         3         5           2004         9         7         6         2         3         5         2009         6         10         3         5           2005         6         10         6         2         0         8         2010         4         12         2         6           2006         13         3         7         1         6         2         2011         6         10         5         3           2007         5         11         4         4         1         7         2012         6         10         4         4           2008         11         5         6         2         5         3         2013         6         10         4         4           2009         9         7         6         2         3         5         2014         9         7         5         3           2010         12         4         7         1         5         3         2014         9         7         5         3	4 4 3 5 2 6 1 7 2 6
2004         9         7         6         2         3         5         2009         6         10         3         5           2005         6         10         6         2         0         8         2010         4         12         2         6           2006         13         3         7         1         6         2         2011         6         10         5         3           2007         5         11         4         4         1         7         2012         6         10         4         4           2008         11         5         6         2         5         3         2013         6         10         4         4           2009         9         7         6         2         3         5         2014         9         7         5         3           2010         12         4         7         1         5         3         2014         9         7         5         3           2011         12         4         8         0         4         4         2016         7         9         4         4	3 5 2 6 1 7 2 6
2005         6         10         6         2         0         8         2010         4         12         2         6           2006         13         3         7         1         6         2         2011         6         10         5         3           2007         5         11         4         4         1         7         2012         6         10         4         4           2008         11         5         6         2         5         3         2013         6         10         4         4           2009         9         7         6         2         3         5         2014         9         7         5         3           2010         12         4         7         1         5         3         2015         8         8         5         3           2011         12         4         8         0         4         4         2016         7         9         4         4           2012         10         6         6         2         4         4         2017         9         7         6         2	2 6 1 7 2 6
2006     13     3     7     1     6     2     2011     6     10     5     3       2007     5     11     4     4     1     7     2012     6     10     4     4       2008     11     5     6     2     5     3     2013     6     10     4     4       2009     9     7     6     2     3     5     2014     9     7     5     3       2010     12     4     7     1     5     3     2015     8     8     5     3       2011     12     4     8     0     4     4     2016     7     9     4     4       2012     10     6     6     2     4     4     2017     9     7     6     2       2013     8     8     6     2     2     2     6     2018     6     10     4     4       2014     10     6     6     2     4     4     2019     10     6     4     4	1 7 2 6
2007         5         11         4         4         1         7         2012         6         10         4         4           2008         11         5         6         2         5         3         2013         6         10         4         4           2009         9         7         6         2         3         5         2014         9         7         5         3           2010         12         4         7         1         5         3         2015         8         8         5         3           2011         12         4         8         0         4         4         2016         7         9         4         4           2012         10         6         6         2         4         4         2017         9         7         6         2           2013         8         8         6         2         2         6         2018         6         10         4         4           2014         10         6         6         2         4         4         2019         10         6         4         4	2 6
2009     9     7     6     2     3     5     2014     9     7     5     3       2010     12     4     7     1     5     3     2015     8     8     5     3       2011     12     4     8     0     4     4     2016     7     9     4     4       2012     10     6     6     2     4     4     2017     9     7     6     2       2013     8     8     6     2     2     2     6     2018     6     10     4     4       2014     10     6     6     2     4     4     2019     10     6     4     4	
2010         12         4         7         1         5         3         2015         8         8         5         3           2011         12         4         8         0         4         4         2016         7         9         4         4           2012         10         6         6         2         4         4         2017         9         7         6         2           2013         8         8         6         2         2         6         2018         6         10         4         4           2014         10         6         6         2         4         4         2019         10         6         4         4	2 6
2011   12   4   8   0   4   4   2016   7   9   4   4   2012   10   6   6   2   4   4   2017   9   7   6   2   2013   8   8   6   2   2   2   6   2018   6   10   4   4   2014   10   6   6   2   4   4   2019   10   6   4   4   4	4 4
2012         10         6         6         2         4         4         2017         9         7         6         2           2013         8         8         6         2         2         6         2018         6         10         4         4           2014         10         6         6         2         4         4         2019         10         6         4         4	3 5
2013 8 8 6 2 2 6 2018 6 10 4 4 2014 10 6 6 2 4 4 2019 10 6 4 4	3 5 3 5
2014 10 6 6 2 4 4 2019 10 6 4 4	2 6
2016 6 11 2 6 2 / 2000 10 0 7 1	6 2
2015 5 11 3 5 2 6 2020 13 3 7 1	6 2
2016 8 8 6 2 2 6 2021 11 6 6 3	5 3
2017 9 7 5 3 4 4 2022 13 3 7 1 2018 10 6 6 2 4 4 4 462 495 8 266 214	6 2 4 <b>196 281</b> 4
2018	4 190 281 4
2020 11 5 5 3 6 2 CINCINNATI BENGALS	
2021 8 9 5 4 3 5 All Games Home Gar	nes Road Games
2022 10 7 5 3 5 4 Season W L T W L	T W L T
243 190 1 148 68 1 95 122 0 1968 3 11 2 5	1 6
1969	0 6 1
All Games Home Games Road Games 1971 4 10 3 4	1 6
Season W L T W L T W L T 1972 8 6 4 3	4 3
1960 5 8 1 3 4 2 4 1 1973 10 4 7 0	3 4
1961 6 8 2 5 4 3 1974 7 7 4 3	3 4
1962     7     6     1     3     3     1     4     3     1975     11     3     6     1       1963     7     6     1     4     2     1     3     4     1976     10     4     6     1	5 2 4 3
1964 12 2 6 1 6 1 1977 8 6 5 2	3 4
1965 10 3 1 5 2 5 1 1 1978 4 12 3 5	1 7
1966 9 4 1 4 2 1 5 2 1979 4 12 4 4	0 8
1967 4 10 2 5 2 5 1980 6 10 3 5	3 5
1968     1     12     1     1     6     0     6     1     1981     12     4     6     2       1969     4     10     4     3     0     7     1982     7     2     4     0	6 2 3 2
1970 3 10 1 1 6 2 4 1 1983 7 9 4 4	3 5
1971 1 13 1 6 0 7 1984 8 8 5 3	3 5
1972 4 9 1 2 4 1 2 5 1985 7 9 5 3	2 6
1973 9 5 5 2 4 3 1986 10 6 6 2	4 4
1974         9         5         5         2         4         3         1987         4         11         1         7           1975         8         6         3         4         5         2         1988         12         4         8         0	3 4 4 4
1976 2 12 1 6 1 6 1989 8 8 5 3	3 5
1977 3 11 1 6 2 5 1990 9 7 5 3	4 4
1978 5 11 4 4 1 7 1991 3 13 3 5	0 8
1979 7 9 3 5 4 4 1992 5 11 3 5	2 6
1980 11 5 6 2 5 3 1993 3 13 3 5	0 8
1981 10 6 7 1 3 5 1994 3 13 2 6 1982 4 5 4 1 0 4 1995 7 9 3 5	1 7 4 4
1983 8 8 3 5 5 3 1996 8 8 6 2	2 6
1984 2 14 2 6 0 8 1997 7 9 6 2	1 7
1985 2 14 2 6 0 8 1998 3 13 1 7	2 6
1986 4 12 3 5 1 7 1999 4 12 2 6	2 6
1987 7 8 4 4 3 4 2000 4 12 3 5	1 7
1988 12 4 8 0 4 4 2001 6 10 4 4 1989 9 7 6 2 3 5 2002 2 14 1 7	2 6 1 7
1989 9 7 6 2 5 3 2002 2 14 1 7 1990 13 3 8 0 5 3 2003 8 8 5 3	3 5
1991 13 3 7 1 6 2 2004 8 8 5 3	3 5
1992 11 5 6 2 5 3 2005 11 5 5 3	6 2
1993 12 4 6 2 6 2 2006 8 8 4 4	4 4
1994         7         9         4         4         3         5         2007         7         9         5         3           1995         10         6         6         2         4         4         2008         4         11         1         3         4	2 6 1 1 7
1995 10 6 6 2 4 4 2008 4 11 1 3 4 1996 10 6 7 1 3 5 2009 10 6 6 2	1 1 7



	All Games	Home Games	Road Games		All Games	Home Games	Road Game
eason	W L T	W L T	W L T	Season	W L T	W L T	W L
010	4 12	3 5	1 7	2008	4 12	1 7	3 5
)11	9 7	4 4	5 3	2009	5 11	3 5	2 6
12	10 6	4 4	6 2	2010	5 11	3 5	2 6
13	11 5	8 0	3 5	2011	4 12	3 5	1 7
14	10 5 1	5 2 1	5 3	2012	5 11	4 4	1 7
	12 4	6 2			4 12	3 5	1 7
15				2013			
16	6 9 1	4 3 1	2 6	2014	7 9	4 4	3 5
117	7 9	4 4	3 5	2015	3 13	2 6	1 7
118	6 10	4 4	2 6	2016	1 15	1 7	0 8
119	2 14	2 6	0 8	2017	0 16	0 8	0 8
20	4 11 1	3 5	1 6 1	2018	7 8 1	5 2 1	2 6
21	10 7	5 4	5 3	2019	6 10	4 4	2 6
22	12 4	6 1	6 3	2020	11 5	6 2	5 3
22							
	385 463 5	233 190 3	152 273 2	2021		6 3	2 6
				2022	7 10	4 4	3 6
EVELANI	D BROWNS*				501 524 11	278 233 6	223 291
	All Games	Home Games	Road Games	Did not pla	y from 1996-98.		
ason	W L T	W L T	W L T				
50	10 2	5 1	5 1	DENVER B	RONCOS		
51	11 1	6 0	5 1		All Games	Home Games	Road Game
52	8 4	4 2	4 2	Season	W L T	W L T	W L
53	11 1	6 0	5 1	1960	4 9 1	2 4 1	2 5
53 54	9 3	5 1	4 2	1961	3 11	2 5	1 6
55	9 2 1	5 1	4 1 1	1962	7 7	3 4	4 3
56	5 7	1 5	4 2	1963	2 11 1	2 5	0 6
57	9 2 1	6 0	3 2 1	1964	2 11 1	2 4 1	0 7
58	9 3	4 2	5 1	1965	4 10	2 5	2 5
59	7 5	3 3	4 2	1966	4 10	3 4	1 6
60	8 3 1	4 2	4 1 1	1967	3 11	1 6	2 5
61	8 5 1	4 3	4 2 1	1968	5 9	3 4	2 5
62	7 6 1	4 2 1	3 4	1969	5 8 1	4 2 1	1 6
63	10 4	5 2	5 2	1970	5 8 1	3 3 1	2 5
64	10 3 1	5 1 1	5 2	1971	4 9 1	2 4 1	2 5
65	11 3	5 2	6 1	1972	5 9	3 4	2 5
66	9 5	5 2	4 3	1973	7 5 2	3 3 1	4 2
67	9 5	6 1	3 4	1974	7 6 1	3 3 1	4 3
68	10 4	5 2	5 2	1975	6 8	5 2	1 6
69	10 3 1	5 1 1	5 2	1976	9 5	6 1	3 4
70	7 7	4 3	3 4	1977	12 2	6 1	6 1
71	9 5	4 3	5 2	1978	10 6	6 2	4 4
72	10 4	4 3	6 1	1979	10 6	6 2	4 4
73	7 5 2	5 1 1	2 4 1	1980	8 8	4 4	4 4
74	4 10	3 4	1 6	1981	10 6	8 0	2 6
75	3 11	3 4	0 7	1982	2 7	1 4	1 3
	9 5		3 4	1983	9 7		
76						6 2	3 5
77	6 8	2 5	4 3	1984	13 3	7 1	6 2
78	8 8	5 3	3 5	1985	11 5	6 2	5 3
79	9 7	5 3	4 4	1986	11 5	7 1	4 4
80	11 5	6 2	5 3	1987	10 4 1	7 1	3 3
81	5 11	3 5	2 6	1988	8 8	6 2	2 6
82	4 5	2 2	2 3	1989	11 5	6 2	5 3
83	9 7	6 2	3 5	1990	5 11	4 4	1 7
							5 3
84	5 11	2 6		1991	12 4	7 1	
85	8 8	5 3	3 5	1992	8 8	7 1	1 7
86	12 4	6 2	6 2	1993	9 7	5 3	4 4
87	10 5	5 2	5 3	1994	7 9	4 4	3 5
88	10 6	6 2	4 4	1995	8 8	6 2	2 6
89	9 6 1	5 2 1	4 4	1996	13 3	8 0	5 3
90	3 13	2 6	1 7	1997	12 4	8 0	4 4
91	6 10	3 5	3 5	1998	14 2	8 0	6 2
92	7 9	4 4	3 5	1999	6 10	3 5	3 5
93	7 9	4 4	3 5	2000	11 5	6 2	5 3
94	11 5	6 2	5 3	2001	8 8	6 2	2 6
95	5 11	3 5	2 6	2002	9 7	5 3	4 4
99	2 14	0 8	2 6	2003	10 6	6 2	4 4
00	3 13	2 6	1 7	2004	10 6	6 2	4 4
01	7 9	4 4	3 5	2005	13 3	8 0	5 3
02	9 7	3 5	6 2	2006	9 7	4 4	5 3
03	5 11	2 6	3 5	2007	7 9	5 3	2 6
04		3 5		2008			
05	6 10	4 4	2 6	2009	8 8	4 4	4 4
0.1					4 12	3 5	
06 07	4 12 10 6	2 6 7 1	2 6 3 5	2010 2011	8 8	3 5	1 7 5 3



					INSIDE	THE NU	MBERS
Season 2012 2013 2014 2015 2016 2017 2018 2019 2020 2021 2022  HOUSTON T  Season 2002 2003 2004 2005 2006 2007 2008 2009 2010 2011 2012 2013 2014 2015 2016 2017 2018 2019	All Games W L T 4 12 5 11 7 9 2 14 6 10 8 8 8 8 9 7 6 10 10 6 12 4 2 14 9 7 9 7 9 7 4 12 11 5 10 6	Home Games W L T 7 1 8 0 6 2 5 3 4 4 3 5 5 3 2 6 4 5 4 4 300 177 7  Home Games W L T 2 6 3 5 3 5 3 5 2 6 4 4 4 4 5 3 6 2 6 2 4 4 7 5 3 6 2 7 5 3 7 1 3 5 6 2 5 3	Road Games W L T 6 2 6 2 4 4 7 3 5 2 6 3 5 1 8 200 279 3  Road Games W L T 2 6 4 4 0 8 2 6 4 4 0 8 2 6 5 3 2 6 5 3 2 6 5 3 6 2 1 7 4 4 4 4 2 6 1 7 5 3 5 3	Season 1983 1984 1985 1986 1987 1988 1990 1990 1991 1992 1993 1994 1995 1996 1997 1998 1999 2000 2001 2002 2003 2004 2005 2006 2007 2008 2009 2011 2012 2013 2014 2015 2016	All Games W L T 7 9 4 12 5 11 3 13 9 6 9 7 8 8 8 7 9 1 15 9 7 4 12 8 8 9 7 9 1 13 13 3 13 3 13 3 13 13 3 10 6 6 10 10 6 12 4 14 2 12 4 14 2 12 4 14 2 10 6 2 14 11 5 11 5 11 5 8 8 8 8	Home Games W L T 3 5 2 6 4 4 1 7 4 4 6 2 6 2 3 5 0 8 4 4 2 6 5 3 5 3 6 2 2 6 3 5 7 1 6 2 3 5 5 3 5 3 7 1 8 0 6 2 7 1 8 0 6 2 7 1 6 2 6 2 7 1 6 2 6 2 7 1 6 2 6 2 7 1 6 2 6 2 7 1 6 2 6 2 7 1 6 2 6 4 7 4 7 4 7 4 7 4 7 4 7 4 7 4 7 4 7 4 7	Road Games W L T 4 4 4 2 6 1 7 7 2 6 5 2 3 5 2 6 4 4 4 1 7 5 3 2 6 6 3 5 4 4 4 3 5 5 1 7 0 8 6 2 4 4 3 5 5 5 3 7 1 4 4 4 7 1 6 2 7 1 4 4 4 0 8 4 4 4 5 3 5 5 3 5 4 4 4 4 4 4 4
2020 2021 2022 2021 2022 INDIANAPO Season 1953 1954 1955 1956 1957 1958 1959 1960 1961 1962 1963 1964 1965 1966 1967 1968 1969 1970 1971 1972 1973 1974 1975 1976 1977 1977 1978	4 12 4 13 3 13 1 <b>142 195 1</b>	Home Games W L T 2 4 4 1 1 4 2 6 0 0 4 2 5 2 3 4 4 2 5 2 5 2 3 4 4 3 7 1 5 2 5 2 6 0 1 6 1 7 1 5 2 6 1 7 0 7 3 1	Road Games W L T 1 5 1 5 1 5 1 5 1 5 1 5 1 5 1 5 1 5 1 5	2017 2018 2019 2020 2021 2022 *includes Ba	6 6 8 4 12 10 6 7 9 8 11 5 9 8 4 12 1 1 5 4 12 1 1 5 14 12 9 7 11 5 11 5 11 5 11 5 11 5 11 5 11 5	3 5 6 2 5 3 6 2 4 5 2 6 299 221 5	Road Games W L T 2 6 4 4 4 4 7 1 3 5 3 5 3 5 6 2 6 6 7 1 7 7 7 7 7 7 7 7 7 7 7 7 7 7 7 7 7 7





	All Games W L T	Home Games W L T	Road Games W L T	LAS VEGAS RAIDERS*	
eason 021	W L T 3 14	W L T 3 6	W L T 0 8	All Games Home Games Road Games Season W L T W L T W L	ame.
022	9 8	5 3	4 5	1960 6 8 3 4 3 4	
	189 261	115 110	74 151	1961 2 12 1 6 1 6	
				1962 1 13 1 6 0 7	
ANSAS CI	TY CHIEFS*		D 10	1963 10 4 6 1 4 3	
eason	All Games W L T	Home Games W L T	Road Games W L T	1964 5 7 2 5 2 0 5 1965 8 5 1 5 2 3 3	
960	8 6	5 2	3 4	1966 8 5 1 3 3 1 5 2	
961	6 8	4 3	2 5	1967 13 1 7 0 6 1	
962	11 3	6 1	5 2	1968 12 2 6 1 6 1	
963	5 7 2	4 3	1 4 2	1969 12 1 1 7 0 5 1	
964	7 7	4 3	3 4	1970 8 4 2 6 1 2 3	
965	7 5 2	5 2	2 3 2	1971 8 4 2 5 1 1 3 3	
966	11 2 1	4 2 1	7 0	1972 10 3 1 5 1 1 5 2	
967	9 5	4 3	5 2	1973 9 4 1 5 2 4 2	
968	12 2	6 1	6 1	1974 12 2 6 1 6 1	
969	11 3	6 1	5 2	1975 11 3 6 1 5 2	
970	7 5 2	4 1 2	3 4	1976 13 1 7 0 6 1	
971 972	10 3 1 8 6	7 0 3 4	3 3 1 5 2	1977 11 3 6 1 5 2 1978 9 7 4 4 5 3	
972 973	7 5 2	5 1 1	2 4 1	1978 9 7 4 4 5 3 1979 9 7 6 2 3 5	
974	5 9	1 6	4 3	1980 11 5 6 2 5 3	
975	5 9	3 4	2 5	1981 7 9 4 4 3 5	
976	5 9	1 6	4 3	1982 8 1 4 0 4 1	
977	2 12	1 6	1 6	1983 12 4 6 2 6 2	
978	4 12	3 5	1 7	1984 11 5 6 2 5 3	
979	7 9	3 5	4 4	1985 12 4 7 1 5 3	
980	8 8	3 5	5 3	1986 8 8 3 5 5 3	
981	9 7	5 3	4 4	1987 5 10 3 5 2 5	
982	3 6	2 2 5 3	1 4	1988 7 9 3 5 4 4 1989 8 8 7 1 1 7	
983 984	6 10 8 8	5 3 5 3	1 7 3 5	1989 8 8 7 1 1 7 1990 12 4 6 2 6 2	
985	6 10	5 3	1 7	1991 9 7 5 3 4 4	
986	10 6	6 2	4 4	1992 7 9 5 3 2 6	
987	4 11	3 4	1 7	1993 10 6 5 3 5 3	
988	4 11 1	4 4	0 7 1	1994 9 7 4 4 5 3	
989	8 7 1	5 3	3 4 1	1995 8 8 4 4 4 4	
990	11 5	6 2	5 3	1996 7 9 4 4 3 5	
991	10 6	6 2	4 4	1997 4 12 2 6 2 6	
992 993	10 6	7 1 7 1	3 5	1998 8 8 4 4 4 4 4 1999 8 8 5 3 3 5	
993 994	11 5 9 7	7 1 5 3	4 4 4 4	1999 8 8 5 3 3 5 2000 12 4 7 1 5 3	
995	13 3	8 0	5 3	2000 12 4 7 1 5 3 2 2 3 5 3	
996	9 7	5 3	4 4	2002 11 5 6 2 5 3	
997	13 3	8 0	5 3	2003 4 12 4 4 0 8	
998	7 9	5 3	2 6	2004 5 11 3 5 2 6	
999	9 7	6 2	3 5	2005 4 12 2 6 2 6	
000	7 9	5 3	2 6	2006 2 14 2 6 0 8	
001	6 10	3 5	3 5	2007 4 12 2 6 2 6	
002 003	8 8 13 3	6 2 8 0	2 6 5 3	2008 5 11 2 6 3 5 2009 5 11 2 6 3 5	
)03 )04	13 3 7 9	8 U 4 4	3 5	2009 5 11 2 6 3 5 2010 8 8 5 3 3 5	
005	10 6	7 1	3 5	2010 8 8 3 5 5 3	
006	9 7	6 2	3 5	2012 4 12 3 5 1 7	
007	4 12	2 6	2 6	2013 4 12 3 5 1 7	
800	2 14	1 7	1 7	2014 3 13 3 5 0 8	
009	4 12	1 7	3 5	2015 7 9 3 5 4 4	
)10	10 6	7 1	3 5	2016 12 4 6 2 6 2	
)11	7 9	3 5	4 4	2017 6 10 4 4 2 6	
)12	2 14	1 7	1 7	2018 4 12 3 5 1 7	
)13	11 5	5 3	6 2	2019 7 9 5 3 2 6 2020 8 8 8 2 6 6 2	
)14 )15	9 7 11 5	6 2 6 2	3 5 5 3	2020 8 8 2 6 6 2 2021 10 7 5 4 5 3	
)16	12 4	6 2	6 2	2022 6 11 4 4 2 7	
017	10 6	6 2	4 4	497 458 11 277 203 3 220 255	
018	12 4	7 1	5 3	*includes Oakland (1960-81, 1995-2019) and L.A. Raiders (1982-9	
019	12 4	5 3	7 1		٠/٠
020	14 2	6 2	8 0	LOS ANGELES CHARGERS*	
021	12 5	7 2	5 3	All Games Home Games Road Ga	
022	14 3	7 1	7 2	Season W L T W L T W L	
includes D-	521 433 12 llas Texans (1960-6	300 178 4	221 255 8	1960 10 4 5 2 5 2 1961 12 2 6 1 6 1	
	uas iexalis (1900-b	/ 1.		1961 12 2 6 1 6 1	





					INSIDE	THE NUI	MREDS
	All Games	Home Games	Road Games	l	All Games	Home Games	Road Games
Season	W L T	W L T	W L T	Season	W L T	W L T	W L T
1963	11 3	6 1	5 2	1973	12 2	7 0	5 2
1964	8 5 1	4 3	4 2 1	1974	11 3	7 0	4 3
1965	9 2 3	4 1 2	5 1 1	1975	10 4	5 2	5 2
1966	7 6 1	5 2	2 4 1	1976	6 8	3 4	3 4
1967	8 5 1	5 2 1	3 3	1977	10 4	6 1	4 3
1968	9 5	4 3	5 2	1978	11 5	7 1	4 4
1969	8 6	5 2	3 4	1979	10 6	6 2	4 4
1970	5 6 3	2 3 2	3 3 1	1980	8 8	5 3	3 5
1971	6 8	6 1	0 7	1981	11 4 1	6 1 1	5 3
1972	4 9 1	2 5	2 4 1	1982	7 2	4 0	3 2
1973	2 11 1	2 5	0 6 1	1983	12 4	7 1	5 3
1974	5 9	3 4	2 5	1984	14 2	7 1	7 1
1975	2 12	1 6	1 6	1985	12 4	8 0	4 4
1976	6 8	3 4	3 4	1986	8 8	4 4	4 4
1977	7 7	3 4	4 3	1987	8 7	4 3	4 4
1978	9 7	5 3	4 4	1988	6 10	4 4	2 6
1979	12 4	7 1	5 3	1989	8 8	4 4	4 4
1980	11 5	6 2	5 3	1990	12 4	7 1	5 3
1981	10 6	5 3	5 3	1991	8 8	5 3	3 5
1982	6 3	3 1	3 2	1992	11 5	6 2	5 3
1983	6 10	4 4	2 6	1993	9 7	4 4	5 3
1984	7 9	4 4	3 5	1994	10 6	6 2	4 4
1985	8 8	6 2	2 6	1995	9 7	5 3	4 4
1986	4 12	2 6	2 6	1996	8 8	4 4	4 4
1987	8 7	4 3	4 4	1997	9 7	6 2	3 5
1988	6 10	3 5	3 5	1998	10 6	7 1	3 5
1989	6 10	4 4	2 6	1999	9 7	5 3	4 4
1990	6 10	3 5	3 5	2000	11 5	5 3	6 2
1991	4 12	3 5	1 7	2000	11 5	7 1	4 4
1992	11 5	6 2	5 3	2002	9 7	7 1	2 6
1993	8 8	4 4	4 4	2002	10 6	4 4	6 2
1993	0 0 11 5	5 3	6 2	2003	4 12	3 5	1 7
1994	9 7	5 3	4 4	2004	9 7	5 3	4 4
1996	8 8	5 3	3 5	2005	6 10	4 4	2 6
1990	0 0 4 12					1 7	
				2007			
1998	5 11	4 4	1 7	2008	11 5	5 3	6 2
1999	8 8	4 4	4 4	2009	7 9	4 4	3 5
2000	1 15	1 7	0 8	2010	7 9	1 7	6 2
2001	5 11	4 4	1 7	2011	6 10	4 4	2 6
2002	8 8	5 3	3 5	2012	7 9	5 3	2 6
2003	4 12	2 6	2 6	2013	8 8	4 4	4 4
2004	12 4	7 1	5 3	2014	8 8	4 4	4 4
2005	9 7	4 4	5 3	2015	6 10	3 5	3 5
2006	14 2	8 0	6 2	2016	10 6	6 2	4 4
2007	11 5	7 1	4 4	2017	6 10	4 4	2 6
2008	8 8	5 3	3 5	2018	7 9	6 2	1 7
2009	13 3	6 2	7 1	2019	5 11	3 5	2 6
2010	9 7	6 2	3 5	2020	10 6	5 3	5 3
2011	8 8	5 3	3 5	2021	9 8	6 3	3 5
2012	7 9	3 5	4 4	2022	9 8	6 2	3 6
			4 4		485 393 4	279 158 3	
2013	9 7	5 3			400 070 4		206 235 1
	9 7 9 7	5 3	4 4		403 373 4		206 235 1
2014				NEW ENGL	AND PATRIOTS*		206 235 1
2014 2015	9 7	5 3	4 4	NEW ENGL		Home Games	206 235 1 Road Games
2014 2015 2016	9 7 4 12	5 3 3 5	4 4 1 7		AND PATRIOTS* All Games		Road Games
2014 2015 2016 2017	9 7 4 12 5 11	5 3 3 5 3 5	4 4 1 7 2 6	Season	AND PATRIOTS* All Games		Road Games W L T
2014 2015 2016 2017 2018	9 7 4 12 5 11 9 7	5 3 3 5 3 5 5 3	4 4 1 7 2 6 4 4		AND PATRIOTS* All Games W L T	W L T	Road Games W L T
2014 2015 2016 2017 2018 2019	9 7 4 12 5 11 9 7 12 4 5 11	5 3 3 5 3 5 5 3 5 3 2 6	4 4 1 7 2 6 4 4 7 1 3 5	Season 1960 1961	AND PATRIOTS* All Games W L T 5 9 9 4 1	W L T 3 4 4 2 1	Road Games W L T 2 5 5 2
2014 2015 2016 2017 2018 2019 2020	9 7 4 12 5 11 9 7 12 4 5 11 7 9	5 3 5 5 3 5 3 5 3 2 6 4 4	4 4 1 7 2 6 4 4 7 1 3 5 3 5	Season 1960 1961 1962	AND PATRIOTS* All Games W L T 5 9 9 4 1 9 4 1	W L T 3 4 4 2 1 6 1	Road Games W L T 2 5 5 2 3 3 1
2014 2015 2016 2017 2018 2019 2020 2021	9 7 4 12 5 11 9 7 12 4 5 11 7 9 9 8	5 3 5 5 5 3 5 3 5 4 4 4 5 4	4 4 1 7 2 6 4 4 7 1 3 5 3 5 4 4	Season 1960 1961 1962 1963	AND PATRIOTS* All Games W L T 5 9 9 4 1 9 4 1 7 6 1	W L T 3 4 4 2 1 6 1 5 1 1	Road Games W L T 2 5 5 2 3 3 1 2 5
2014 2015 2016 2017 2018 2019 2020 2021	9 7 4 12 5 11 9 7 12 4 5 11 7 9 9 8 10 7	5 3 5 5 3 5 3 5 3 5 4 4 4 5 4 5 3	4 4 1 7 2 6 4 4 7 1 3 5 3 5 4 4 5 4	Season 1960 1961 1962 1963 1964	AND PATRIOTS* All Games W L T 5 9 9 4 1 9 4 1 7 6 1 10 3 1	W L T 3 4 4 2 1 6 1 5 1 1 4 2 1	Road Games W L T 2 5 5 2 3 3 1 2 5 6 1
2014 2015 2016 2017 2018 2019 2020 2021 2022	9 7 4 12 5 11 9 7 12 4 5 11 7 9 9 8 10 7 478 477 11	5 3 5 5 3 5 3 5 3 5 4 4 4 5 4 5 3 268 210 5	4 4 1 7 2 6 4 4 7 1 3 5 3 5 4 4 5 4 210 267 6	Season 1960 1961 1962 1963 1964 1965	AND PATRIOTS* All Games W L T 5 9 9 4 1 9 4 1 7 6 1 10 3 1 4 8 2	W L T 3 4 4 2 1 6 1 5 1 1 4 2 1 1 4 2	Road Games W L T 2 5 5 2 3 3 1 2 5 6 1 3 4
2014 2015 2016 2017 2018 2019 2020 2021 2022	9 7 4 12 5 11 9 7 12 4 5 11 7 9 9 8 10 7 478 477 11	5 3 5 5 3 5 3 5 3 5 4 4 4 5 4 5 3	4 4 1 7 2 6 4 4 7 1 3 5 3 5 4 4 5 4 210 267 6	Season 1960 1961 1962 1963 1964 1965 1966	AND PATRIOTS* All Games W L T 5 9 9 4 1 7 6 1 10 3 1 4 8 2 8 4 2	W L T 3 4 4 2 1 6 1 5 1 1 4 2 1 1 4 2 4 2 1	Road Games W L T 2 5 5 2 3 3 1 2 5 6 1 3 4 4 2 1
2014 2015 2016 2017 2018 2019 2020 2021 2022 "Includes Los Ar	9 7 4 12 5 11 9 7 12 4 5 11 7 9 9 8 10 7 478 477 11 ngeles Chargers (196	5 3 5 5 3 5 3 5 3 5 4 4 4 5 4 5 3 268 210 5	4 4 1 7 2 6 4 4 7 1 3 5 3 5 4 4 5 4 210 267 6	Season 1960 1961 1962 1963 1964 1965 1966 1967	AND PATRIOTS* All Games W L T 5 9 9 4 1 9 4 1 7 6 1 10 3 1 4 8 2 8 4 2 3 10 1	W L T 3 4 4 2 1 6 1 5 1 1 4 2 1 1 4 2 4 2 1 2 4	Road Games W L T 2 5 5 2 3 3 1 2 5 6 1 3 4 4 2 1 1 6 1
2014 2015 2016 2017 2018 2019 2020 2021 2022 "includes Los Ar	9 7 4 12 5 11 9 7 12 4 5 11 7 9 9 8 10 7 478 477 11 ngeles Chargers (196	5 3 3 5 5 3 5 5 3 2 6 4 5 4 5 3 268 210 5 0) and San Diego Cha	4 4 1 7 2 6 4 4 7 1 3 5 3 5 4 4 210 267 6 1999 (1961-2016).	Season 1960 1961 1962 1963 1964 1965 1966 1967 1968	AND PATRIOTS* All Games W L T 5 9 9 4 1 7 6 1 10 3 1 4 8 2 8 4 2 3 10 1 4 10	W L T 3 4 4 2 1 6 1 5 1 1 4 2 1 1 4 2 4 2 1 2 4 2 5	Road Games W L T 2 5 5 2 3 3 1 2 5 6 1 3 4 4 2 1 1 6 1 2 5
2014 2015 2016 2017 2018 2019 2020 2021 2022 "Includes Los Ar MIAMI DOLPI	9 7 4 12 5 11 9 7 12 4 5 11 7 9 9 8 10 7 478 477 11 ngeles Chargers (196 HINS All Games	5 3 3 5 5 5 3 5 5 3 2 6 4 4 4 5 3 268 210 5 0) and San Diego Cha	4 4 1 7 2 6 4 4 7 7 1 3 5 3 5 4 4 210 267 6 rgers (1961-2016).	Season 1960 1961 1962 1963 1964 1965 1966 1967 1968 1969	AND PATRIOTS* All Games W L T 5 9 9 4 1 9 4 1 7 6 1 10 3 1 4 8 2 8 4 2 3 10 1 4 10 4 10	W L T 3 4 4 2 1 6 1 5 1 1 4 2 1 1 4 2 4 2 1 2 4 2 5 2 5	Road Games W L T 2 5 5 2 3 3 1 2 5 6 1 3 4 4 2 1 1 6 1 2 5 2 5
2014 2015 2016 2017 2018 2019 2020 2021 2022 "includes Las Ar MIAMI DOLPI	9 7 4 12 5 11 9 7 12 4 5 11 7 9 9 8 10 7 478 477 11 ngeles Chargers (196 HINS All Games W L T	5 3 3 5 5 5 3 5 3 5 4 5 5 4 5 5 3 2 6 8 210 5 0) and San Diego Cha	4 4 1 7 2 6 4 4 7 1 3 5 3 5 4 4 210 267 6 regers (1961-2016).	Season 1960 1961 1961 1962 1963 1964 1965 1966 1967 1968 1969 1970	AND PATRIOTS* All Games W L T 5 9 9 4 1 7 6 1 10 3 1 1 4 8 2 3 10 1 4 10 4 10 2 12	W L T 3 4 4 2 1 6 1 5 1 1 4 2 1 1 4 2 1 2 4 2 1 2 5 1 6	Road Games W L T 2 5 5 2 3 3 1 2 5 6 1 3 4 4 2 1 1 6 1 2 5 2 5 1 6
2014 2015 2016 2017 2018 2019 2020 2021 2022 "includes Los Ar MIAMI DOLPI Season 1966	9 7 4 12 5 11 9 7 12 4 5 11 7 9 8 10 7 478 477 11 ngeles Chargers (196 HINS All Games W L T 3 11	5 3 3 5 5 5 3 5 3 5 3 5 4 4 4 4 5 4 5 3 208 210 5 0) and San Diego Cha	4 4 1 7 2 6 4 4 7 1 3 5 3 5 4 4 4 210 267 6 regers (1961-2016).	Season 1960 1961 1961 1962 1963 1964 1965 1966 1967 1968 1969 1970 1971	AND PATRIOTS* All Games W L T 5 9 9 4 1 7 6 1 10 3 1 4 8 2 8 4 2 3 10 1 4 10 4 10 2 12 6 8	W L T 3 4 4 2 1 6 1 5 1 1 4 2 1 1 4 2 4 2 1 2 4 2 5 2 5 1 6 5 2	Road Games W L T 2 5 5 2 3 3 1 2 5 6 1 3 4 4 2 1 1 6 1 2 5 2 5 1 6 1 6
2014 2015 2016 2017 2018 2019 2020 2021 2022 **includes Los Ar MIAMI DOLPI Season 1966	9 7 4 12 5 11 9 7 12 4 5 11 7 9 9 8 10 7 478 477 11 ngeles Chargers (196 HINS All Games W L T 3 11 4 10	5 3 3 5 5 5 3 5 5 3 5 4 4 4 4 5 4 5 3 268 210 5 0) and San Diego Cha-	4 4 1 7 2 6 4 4 4 7 1 3 5 3 5 4 4 4 5 4 210 267 6 regers (1961-2016).  Road Games W L T 1 6 0 7	Season 1960 1961 1961 1962 1963 1964 1965 1966 1967 1968 1969 1970 1971	AND PATRIOTS* All Games W L T 5 9 9 4 1 7 6 1 10 3 1 4 8 2 8 4 2 3 10 1 4 10 4 10 2 12 6 8 3 11	W L T 3 4 4 2 1 6 1 5 1 1 4 2 1 1 4 2 1 2 4 2 1 2 5 2 5 1 6 5 2 2 5	Road Games W L T 2 5 5 2 3 3 1 2 5 6 1 3 4 4 2 1 1 6 1 2 5 2 5 1 6 1 6 1 6
2014 2015 2016 2017 2018 2019 2020 2021 2022 "includes Las Ar MIAMI DOLPI Season 1966 1966 1968	9 7 4 12 5 11 9 7 12 4 5 11 7 9 9 8 10 7 478 477 11 ngeles Chargers (196 HINS All Games W L T 3 11 4 10 5 8 1	5 3 3 5 5 5 3 5 5 3 5 4 4 4 4 5 3 3 268 210 5 60) and San Diego Chair Community    Home Games W L T 2 5 4 3 1 5 1	4 4 1 7 2 6 4 4 4 7 1 3 5 3 5 4 4 4 5 4 210 267 6 rgers (1961-2016).  Road Games W L T 1 6 0 7 7 4 3	Season 1960 1961 1961 1962 1963 1964 1965 1966 1967 1968 1969 1970 1971 1972 1973	AND PATRIOTS* All Games W L T 5 9 9 4 1 7 6 1 10 3 1 4 8 2 8 4 2 3 10 1 4 10 2 12 6 8 3 11 5 9	W L T 3 4 4 2 1 6 1 5 1 1 4 2 1 1 4 2 1 2 4 2 1 2 4 2 5 1 6 5 2 2 5 3 4	Road Games W L T 2 5 5 2 3 3 1 2 5 6 1 3 4 4 2 1 1 6 1 2 5 1 6 1 6 1 6 2 5
2014 2015 2016 2017 2018 2019 2020 2021 2022 "includes Los Ar MIAMI DOLPI Season 1966 1967 1968	9 7 4 12 5 11 9 7 12 4 5 11 7 9 9 8 10 7 478 477 11 ngeles Chargers (196 HINS All Games W L T 3 11 4 10	5 3 3 5 5 5 3 5 5 3 5 4 4 4 4 5 4 5 3 268 210 5 0) and San Diego Cha-	4 4 1 7 2 6 4 4 4 7 1 3 5 3 5 4 4 4 5 4 210 267 6 regers (1961-2016).  Road Games W L T 1 6 0 7	Season 1960 1961 1961 1962 1963 1964 1965 1966 1967 1968 1969 1970 1971 1972 1973 1974	AND PATRIOTS* All Games W L T 5 9 9 4 1 7 6 1 10 3 1 4 8 2 8 4 2 3 10 1 4 10 4 10 2 12 6 8 3 11	W L T 3 4 4 2 1 6 1 5 1 1 4 2 1 1 4 2 1 2 4 2 5 2 5 1 6 5 2 2 5 3 4 3 4	Road Games W L T 2 5 5 2 3 3 1 2 5 6 1 3 4 4 2 1 1 6 1 2 5 2 5 1 6 1 6 1 6 1 6 2 5 4 3
2014 2015 2016 2017 2018 2019 2020 2021 2022 "includes Los Ar MIAMI DOLPI Season 1966 1967 1968 1969	9 7 4 12 5 11 9 7 12 4 5 11 7 9 9 8 10 7 478 477 11 ngeles Chargers (196 HINS All Games W L T 3 11 4 10 5 8 1	5 3 3 5 5 5 3 5 5 3 5 4 4 4 4 5 3 3 268 210 5 60) and San Diego Chair Community    Home Games W L T 2 5 4 3 1 5 1	4 4 1 7 2 6 4 4 4 7 1 3 5 3 5 4 4 4 5 4 210 267 6 rgers (1961-2016).  Road Games W L T 1 6 0 7 7 4 3	Season 1960 1961 1961 1962 1963 1964 1965 1966 1967 1968 1969 1970 1971 1972 1973	AND PATRIOTS* All Games W L T 5 9 9 4 1 7 6 1 10 3 1 4 8 2 8 4 2 3 10 1 4 10 2 12 6 8 3 11 5 9	W L T 3 4 4 2 1 6 1 5 1 1 4 2 1 1 4 2 1 2 4 2 1 2 4 2 5 1 6 5 2 2 5 3 4	Road Games W L T 2 5 5 2 3 3 1 2 5 6 1 3 4 4 2 1 1 6 1 2 5 1 6 1 6 1 6 2 5
2013 2014 2015 2015 2016 2017 2018 2019 2020 2021 2022 "includes Los Ar MIAMI DOLPI Season 1966 1967 1968 1969 1959 1971	9 7 4 12 5 11 9 7 12 4 5 11 7 9 8 10 7 478 477 11 ngeles Chargers (196 HINS All Games W L T 3 11 4 10 5 8 1 3 10 1	5 3 3 5 3 5 5 3 5 3 5 3 5 3 5 4 5 5 3 2 6 4 4 4 4 5 4 5 3 268 210 5 0) and San Diego Cha	4 4 1 7 2 6 4 4 7 1 3 5 3 5 4 4 4 210 267 6 regers (1961-2016).  Road Games W L T 1 6 0 7 4 3 1 6	Season 1960 1961 1961 1962 1963 1964 1965 1966 1967 1968 1969 1970 1971 1972 1973 1974	AND PATRIOTS* All Games W L T 5 9 9 4 1 7 6 1 10 3 1 4 8 2 8 4 2 3 10 1 4 10 4 10 2 12 6 8 3 11 5 9 7 7	W L T 3 4 4 2 1 6 1 5 1 1 4 2 1 1 4 2 1 2 4 2 5 2 5 1 6 5 2 2 5 3 4 3 4	Road Games W L T 2 5 5 2 3 3 1 2 5 6 1 3 4 4 2 1 1 6 1 2 5 2 5 1 6 1 6 1 6 2 5 4 3



INSI	DE THE N	UMBERS					
	All Games	Home Games	Road Games	1	All Games	Home Games	Road Games
Season	W L T	W L T	W L T	Season	W L T	WLT	W L T
1978	11 5	5 3	6 2	1982	6 3	3 1	3 2
1979	9 7	6 2	3 5	1983	7 9	2 6	5 3
1980	10 6	6 2	4 4	1984	7 9	3 5	4 4
1981	2 14	2 6	0 8	1985	11 5	7 1	4 4
1982	5 4	3 1	2 3	1986	10 6	5 3	5 3
1983	8 8	5 3	3 5	1987	6 9	4 4	2 5
1984	9 7	5 3	4 4	1988	8 7 1	5 2 1	3 5
1985	11 5	7 1	4 4	1989	4 12	1 7	3 5
1986	11 5	4 4	7 1	1990	6 10	3 5	3 5
1987	8 7	5 3	3 4	1991	8 8	4 4	4 4
1988	9 7	7 1	2 6	1992	4 12	3 5	1 7
1989	5 11	3 5	2 6	1993	8 8	3 5	5 3
1990	1 15	0 8	1 7	1994	6 10	4 4	2 6
1991	6 10	4 4	2 6	1995	3 13	2 6	1 7
1992	2 14	1 7	1 7	1996	1 15	0 8	1 7
1993	5 11	3 5	2 6	1997	9 7	5 3	4 4
1994	10 6	5 3	5 3	1998	12 4	7 1	5 3
1995	6 10	3 5	3 5	1999	8 8	4 4	4 4
1996	11 5	6 2	5 3	2000	9 7	5 3	4 4
1997	10 6	6 2	4 4	2001	10 6	3 5	7 1
1998	9 7	6 2	3 5	2002	9 7	5 3	4 4
1999	8 8	5 3	3 5	2003	6 10	4 4	2 6
2000	5 11	3 5	2 6	2004	10 6	6 2	4 4
2001	11 5	6 2	5 3	2005	4 12	4 4	0 8
2002	9 7	5 3	4 4	2006	10 6	4 4	6 2
2003	14 2	8 0	6 2	2007	4 12	3 5	1 7
2004	14 2	8 0	6 2	2008	9 7	5 3	4 4
2005	10 6	5 3	5 3	2009	9 7	4 4	5 3
2006	12 4	5 3	7 1	2010	11 5	5 3	6 2
2007	16 0	8 0	8 0	2011	8 8	6 2	2 6
2008	11 5	5 3	6 2	2012	6 10	3 5	3 5
2009	10 6	8 0	2 6	2013	8 8	6 2	2 6
2010	14 2	8 0	6 2	2014	4 12	2 6	2 6
2011	13 3	7 1	6 2	2015	10 6	6 2	4 4
2012	12 4	6 2	6 2	2016	5 11	2 6	3 5
2013	12 4	8 0	4 4	2017	5 11	4 4	1 7
2014	12 4	7 1	5 3	2018	4 12	2 6	2 6
2015	12 4	7 1	5 3	2019	7 9	5 3	2 6
2016	14 2	6 2	8 0	2020	2 14	1 7	1 7
2017	13 3	6 2	7 1	2021	4 13	3 6	1 7
2018	11 5	8 0	3 5	2022	7 10	3 5	4 5
2019	12 4	6 2	6 2		421 537 8	234 243 5	187 294 3
2020	7 9	5 3	2 6	*includes N	lew York Titans (1960	-62).	
2021	10 7	4 5	6 2				
2022	8 9	4 4	4 5	PITTSBUR	GH STEELERS*		
	537 420 9	301 175 6	236 245 3	_	All Games_	Home Games	Road Games
*includes Bo	oston Patriots (1960-	- <i>70).</i>		Season	W L T	W L T	WLT
NEWYORK	IETO			1933	3 6 2	2 3	1 3 2
NEW YORK			D 10	1934	2 10	1 5	1 5
Canas:-	All Games	Home Games	Road Games	1935	4 8	2 5	2 3
Season	W L T	W L T	W L T	1936	6 6	4 1	2 5
1960	7 7	3 4	4 3	1937	4 7	2 4	2 3
1961	7 7	5 2	2 5	1938	2 9	0 5	2 4
1962	5 9	2 5	3 4	1939	1 9 1	1 4	0 5 1
1963	5 8 1	4 2 1	1 6	1940	2 7 2	1 2 2	1 5
1964	5 8 1	5 1 1	0 7	1941	1 9 1	1 4	0 5 1
1965	5 8 1	3 3 1	2 5	1942	7 4	3 2	4 2
1966	6 6 2	4 3	2 3 2	1945	2 8	1 4	1 4
1967	8 5 1	4 2 1	4 3	1946	5 5 1	4 1	1 4 1
1968	11 3	6 1	5 2	1947	8 4	5 1	3 3
1969	10 4	5 2	5 2	1948	4 8	4 2	0 6
1970	4 10	2 5	2 5	1949	6 5 1	3 2 1	3 3
1971	6 8	4 3	2 5	1950	6 6	2 4	4 2
1972	7 7	4 3	3 4	1951	4 7 1	1 4 1	3 3
1973	4 10	2 4	2 6	1952	5 7	2 4	3 3
1974	7 7	3 4	4 3	1953	6 6	3 3	3 3
1975	3 11	1 6	2 5	1954	5 7	4 2	1 5
1976	3 11	2 5	1 6	1955	4 8	3 2	1 6
1977	3 11	1 6	2 5	1956	5 7	3 3	2 4
1978	8 8	4 4	4 4	1957	6 6	4 2	2 4
1979	8 8	6 2	2 6	1958	7 4 1	5 1	2 3 1
1980	4 12	2 6	2 6	1959	6 5 1	3 2 1	3 3
1981	10 5 1	6 2	4 3 1	1960	5 6 1	4 2	1 4 1

318



				INSIDE	THE NUMBERS		
Season	All Games W L T	Home Games W L T	Road Games W L T	TENNESSEE TITANS* All Games	Home Games	Road Games	
1961 1962 1963 1964 1965 1966 1966 1967 1968 1969 1970 1971 1972 1973 1974 1975 1976 1977 1978 1980 1991 1981 1982 1983 1984 1988 1989 1990 1991 1992 1993 1994 1995 1996 1997 1998 1999 1990 1000 1000 10001 10002 10001 10002 10001 10002 10001 10001 10002 10001 10001 10002 10001 10001 10001 10001 10002 10001 1000	8 8 8 8 8 8 8 8 8 8 8 8 8 8 8 8 8 8 8	4 3 3 2 1 1 3 3 5 1 1 6 6 1 1 1 6 6 4 4 3 2 7 7 7 1 2 6 6 1 1 7 7 7 5 5 6 1 1 6 6 7 7 1 1 3 6 6 5 3 1 6 6 7 7 1 1 3 3 6 4 4 4 4 4 4 4 4 4 4 4 4 4 4 4 4 4	2 5 2 4 4 6 1 1 1 1 1 1 1 1 1 1 1 1 1 1 1 1 1	Season W L T 1960 10 4 1961 10 3 1 1962 11 3 1963 6 8 1964 4 10 1965 4 10 1966 3 11 1967 9 4 1 1968 7 7 1968 7 7 1969 6 6 6 2 1970 3 10 1 1971 4 9 1 1972 1 13 1973 1 13 1974 7 7 1975 10 4 1976 5 9 1977 8 6 1978 10 6 1979 11 5 1981 7 9 1982 1 8 1983 2 14 1984 3 13 1985 5 11 1986 5 11 1987 9 6 1988 10 6 1989 9 7 1990 9 7 1991 11 5 1981 7 9 1982 1 8 1983 2 14 1984 3 13 1985 5 11 1986 5 11 1987 9 6 1988 10 6 1989 9 7 1990 9 7 1991 11 5 1992 10 6 1993 12 4 1994 2 14 1994 2 14 1995 7 9 1996 8 8 1997 8 8 1999 13 3 2000 13 3 2001 7 9 1996 8 8 1997 8 8 1998 8 8 1999 13 3 2000 13 3 2001 7 9 1996 8 8 2010 6 10 2011 9 7 2012 6 10 2011 9 7 2012 6 10 2011 9 7 2012 6 10 2011 9 7 2012 6 10 2011 9 7 2012 6 10 2011 9 7 2012 6 10 2011 9 7 2012 6 10 2011 9 7 2012 6 10 2011 9 7 2014 2 14 2015 3 13 2006 8 8 2007 10 6 2008 13 3 2009 8 8 2010 6 10 2011 9 7 2012 6 10 2011 9 7 2012 7 10 2013 7 9 2014 2 14 2015 3 13 2006	W L T 66 1 1 66 1 1 7 3 4 4 3 4 3 4 4 3 4 4 1 6 3 1 1 6 6 1 1 3 1 6 6 1 1 1 3 1 6 6 1 1 1 1	W L 3 4 4 2 2 5 5 6 6 6 7 2 3 4 4 3 3 5 5 5 3 3 3 4 4 2 4 6 7 6 4 5 5 3 3 3 5 5 5 6 6 4 5 5 5 3 3 5 5 6 6 4 5 5 5 3 5 5 6 6 4 5 5 5 6 6 5 6 6 6 7 6 7 6 7 6 7 6 7 7 7 7	



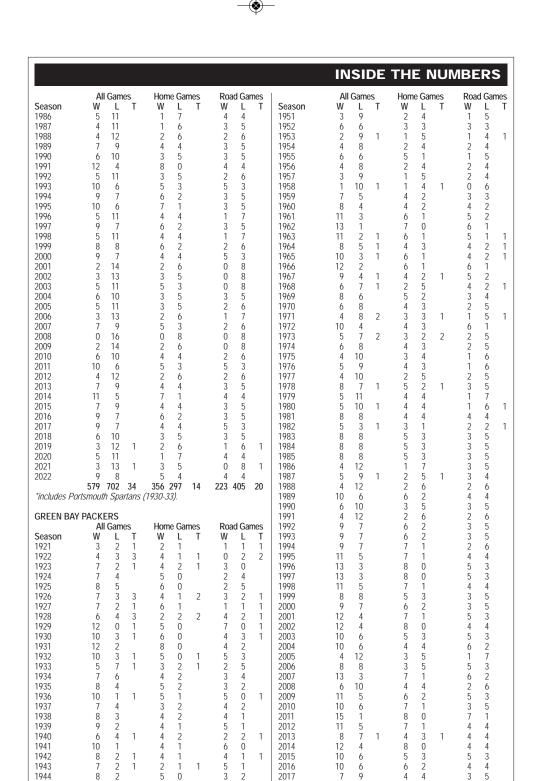
RIZONA CA			NFC	All Games	Home Games	Road Game
	All Games	Home Games	Road Games Season	W L T	W L T	W L
eason	WLT	W L T	W L T 1993	7 9	4 4	3 5
20	6 2 2	5 1 1	1 1 1 1994	8 8	5 3	3 5
21	3 3 2	3 3 1	0 0 1   1995	4 12	3 5	1 7
22	8 3	8 2	0 1   1996	7 9	5 3	2 6
23	8 4	8 3	0 1   1997	4 12	3 5	1 7
24	5 4 1	5 3 1	0 1 1998	9 7	5 3	4 4
25	11 2 1	11 2	0 0 1 1999	6 10	4 4	2 6
26	5 6 1	3 2	2 4 1 2000	3 13	3 5	0 8
27	3 7 1	2 3 1	1 4 2001	7 9	3 5	4 4
28	1 5	1 1	0 4 2002	7 7 5 11	3 5	2 6
20 29		3 2	3 4 1 2003	4 12	4 4	0 8
30				6 10		
31	5 4	3 0	2 4 2005	5 11	3 5	2 6
32	2 6 2	1 2 1	1 4 1 2006	5 11	3 5	2 6
33	1 9 1	0 4 1	1 5 2007	8 8	6 2	2 6
34	5 6	2 2	3 4 2008	9 7	6 2	3 5
35	6 4 2	2 2	4 2 2 2009	10 6	4 4	6 2
36	3 8 1	3 1 1	0 7   2010	5 11	4 4	1 7
37	5 5 1	1 3	4 2 1 2011	8 8	6 2	2 6
38	2 9	1 4	1 5 2012	5 11	4 4	1 7
39	1 10	0 4	1 6 2013	10 6	6 2	4 4
40	2 7 2	2 1 1	0 6 1 2014	11 5	7 1	4 4
41	3 7 1	0 3 1	3 4 2015	13 3	6 2	7 1
42	3 8	2 2	1 6 2016	7 8 1	4 3 1	3 5
42 43	0 10	0 3	0 7 2017	8 8	5 3	3 5
	1 9	0 3		3 13		
45					1 7	2 6
46	6 5	2 2	4 3 2019	5 10 1	2 5 1	3 5
47	9 3	5 0	4 3 2020	8 8	4 4	4 4
48	11 1	5 1	6 0 2021	11 6	3 5	8 1
49	6 5 1	2 3 1	4 2 2022	4 13	1 8	3 5
50	5 7	3 3	2 4	581 780 41	335 338 23	246 442
51	3 9	1 5		hicago Cardinals (19		ardinals (1960
52	4 8	2 4		oenix Cardinals (198		
53	1 10 1	0 5 1	1 5		-/	
54	2 10	2 4	0 6 ATLANTA	FALCONS		
55	4 7 1	3 2 1	1 5	All Games	Home Games	Road Gam
56	7 5	4 2	3 3 Season	W L T	W L T	W L
57	3 9	0 6	3 3 1966	3 11	1 6	2 5
58	2 9 1	1 4 1	1 5 1967	1 12 1		0 7
59	2 10	2 4	0 6 1968	2 12	1 6	1 6
60	6 5 1	3 2 1	3 3 1969	6 8	4 3	2 5
61	7 7	3 4	4 3 1970	4 8 2	3 4	1 4
62	4 9 1	2 4 1	2 5   1971	7 6 1	4 3	3 3
63	9 5	3 4	6 1 1972	7 7	4 3	3 4
64	9 3 2	4 1 1	5 2 1 1973	9 5	4 3	5 2
65	5 9	2 5	3 4   1974	3 11	2 5	1 6
66	8 5 1	5 1 1	3 4 1975	4 10	3 4	1 6
67	6 7 1	3 3 1	3 4 1976	4 10	3 4	1 6
68	9 4 1	4 2 1	5 2 1977	7 7	4 3	3 4
69	4 9 1	3 4	1 5 1 1978	9 7	7 1	2 6
70	8 5 1	6 1	2 4 1 1979	6 10	3 5	3 5
71		1 5 1	3 4 1980	12 4	6 2	6 2
72	4 9 1	2 5	2 4 1 1981	7 9	4 4	3 5
73	4 9 1	2 4 1	2 5 1982	5 4	2 3	3 1
74	10 4	5 2	5 2   1983	7 9	4 4	3 5
75	11 3	6 1	5 2 1984	4 12	2 6	2 6
76	10 4	6 1	4 3 1985	4 12	3 5	1 7
77	7 7	4 3	3 4 1986	7 8 1	2 5 1	5 3
78	6 10	3 5	3 5   1987	3 12	2 6	1 6
79	5 11	3 5	2 6 1988	5 11	2 6	3 5
80	5 11	2 6	3 5 1989	3 13	3 5	0 8
	7 9	5 3			5 3	
81						
82	5 4	1 3	4 1 1991	10 6	6 2	4 4
83	8 7 1	4 3 1	4 4 1992	6 10	5 3	1 7
84	9 7	5 3	4 4 1993	6 10	4 4	2 6
	5 11	4 4	1 7 1994	7 9	5 3	2 6
85	4 11 1	3 5	1 6 1 1995	9 7	7 1	2 6
86	7 A	4 3	3 5 1 1006	₹ 1 ₹	/ h	
86 87	7 8 7 0	4 3	3 5 1996 3 5 1007	3 13 7 0	2 6	
86 87 88	7 9	4 4	3 5 1997	7 9	3 5	4 4
86 87 88 89	7 9 5 11	4 4 2 6	3 5 1997 3 5 1998	7 9 14 2	3 5 8 0	4 4 6 2
86 87 88 89	7 9 5 11 5 11	4 4 2 6 3 5	3 5 1997 3 5 1998 2 6 1999	7 9 14 2 5 11	3 5 8 0 4 4	4 4 6 2 1 7
36 37 38 39	7 9 5 11	4 4 2 6	3 5 1997 3 5 1998	7 9 14 2	3 5 8 0	4 4 6 2



					INSIDE	THE MIT	/REDS
Season 2002 2003 2004 2005 2006 2007 2008 2009 2010 2011 2012 2013 2014 2015 2016 2017 2018	All Games W L T 9 6 1 5 11 11 5 8 8 8 7 9 4 12 11 5 9 7 13 3 10 6 13 3 4 12 6 10 8 8 8 11 5 10 6 7 9 7 9	Home Games W L T 5 3 2 6 7 1 4 4 3 5 3 5 7 1 6 2 7 1 3 5 3 5 4 4 5 3 5 3 5 3 5 3 5 3 5 3 5 3 5 3 5 3 5 3	Road Games W L T 4 3 1 3 5 4 4 4 4 4 7 7 7 4 4 4 3 5 6 2 1 7 3 5 4 4 6 2 1 7 3 5 4 4 6 2 5 3 3 5 4 4	Season 1934 1935 1936 1937 1938 1939 1940 1941 1942 1943 1944 1945 1946 1947 1948 1949 1950	All Games W L T 13 0 6 4 2 9 3 9 1 1 6 5 8 3 8 3 10 1 11 0 8 1 1 6 3 1 3 7 8 2 1 8 4 10 2 9 3 9 3 7 5	Home Games W L T 5 0 1 2 2 3 1 4 1 2 3 4 1 5 0 5 1 6 0 5 0 4 0 1 2 3 4 1 1 4 2 5 1 5 1 6 0 3 3	Road Games W L T 8 0 5 2 6 2 5 0 1 4 2 3 3 5 0 5 0 3 1 1 2 3 1 4 4 1 4 2 5 1 4 2 3 3 4 2
2020 2021 2022 CAROLINA	4 12 7 10 7 10 383 493 6 A PANTHERS All Games	2 6 2 6 6 3 223 217 2 Home Games	2 6 5 4 1 7 160 276 4 Road Games	1952 1953 1954 1955 1956 1957 1958	5 7 3 8 1 8 4 8 4 9 2 1 5 7 8 4	3 3 1 4 1 4 2 5 1 6 0 2 4 5 1	2 4 2 4 4 2 3 3 3 2 1 3 3 3 3
Season 1995 1996 1997 1998 1999 2000 2001 2002 2003 2004 2005 2006 2007 2008 2009 2010 2011 2012 2013 2014 2015 2016 2017 2018 2019 2020 2021 2022	W L T 7 9 12 4 7 9 1 15 7 9 11 15 7 9 11 5 8 8 8 7 9 11 5 8 8 8 7 9 12 4 8 8 2 14 6 10 7 9 12 4 7 8 1 15 1 6 10 11 5 7 9 5 11 5 11 5 12 7 10 212 237 1	W L T 5 3 8 0 2 6 2 6 5 3 5 3 0 8 4 4 6 2 3 5 5 3 4 4 2 6 8 0 5 3 2 6 8 0 5 3 5 3 7 1 4 4 6 2 5 3 2 6 2 6 5 4 117 108	W L T 2 6 4 4 5 3 2 6 3 5 5 6 1 7 3 5 5 3 4 4 6 2 4 4 5 3 5 5 8 3 7 1 2 6 5 3 3 4 1 7 1 2 6 5 3 3 5 3 6 2 6 95 129 1	1959 1960 1961 1962 1963 1964 1965 1966 1967 1968 1970 1971 1972 1973 1974 1975 1976 1977 1978 1980 1981 1982 1983 1984 1985 1984 1985 1988 1988 1988 1988	8 4 1 8 6 9 5 11 1 2 5 9 5 5 7 2 7 6 1 7 7 7 1 13 6 8 6 8 4 9 1 3 11 4 10 4 10 7 7 7 9 5 7 9 10 6 7 9 6 10 3 6 8 8 8 10 6 15 1 14 2 11 4 12 4 6 10 11 5	4 2 4 2 5 2 4 3 6 0 1 2 5 5 4 1 2 2 5 5 4 3 4 4 3 3 5 1 1 6 6 3 3 4 4 4 3 3 5 5 2 4 4 4 2 2 2 5 5 6 2 0 8 7 7 1 6 2 7 1 4 4 7 1 1	4 2 1 4 1 3 4 5 2 5 1 1 3 4 4 3 5 2 0 7 3 4 2 5 3 4 2 5 0 7 1 6 4 3 2 5 0 7 1 6 3 4 4 3 3 5 2 6 4 4 3 3 5 5 2 6 6 7 1 1 7 1 1 8 4 4 7 1 1 8 4 4 7 1 1 8 4 4 8 4 8
Season 1920 1921 1922 1923 1924 1925 1926 1927 1928 1929 1930 1931 1932 1933	All Games W L T 10 1 2 9 1 1 9 3 9 2 1 6 1 4 9 5 3 12 1 3 9 3 2 7 5 1 4 9 2 9 4 1 8 5 7 1 6 10 2 1	Home Games W L T 3 0 1 9 1 1 7 1 1 5 0 3 7 1 1 10 0 2 7 1 1 6 3 1 5 2 5 2 1 6 3 6 1 1	Road Games W L T 7 1 1 0 0 2 2 2 1 1 1 1 1 2 4 2 2 1 1 1 2 2 1 1 2 2 1 1 2 2 1 1 2 2 1 1 2 2 1 1 0 5 4 2 1	1991 1992 1993 1994 1995 1996 1997 1998 1999 2000 2001 2002 2003 2004 2005	11 5 5 11 7 9 9 7 9 9 7 7 9 4 12 4 12 6 10 5 11 13 3 4 12 7 9 5 11 11 5 13 3	6 2 4 4 3 5 5 3 5 6 2 6 6 2 2 6 5 3 5 5 3 5 5 7 1 3 5 6 2 6 6 2 6 7 1 6 2	5 3 1 7 4 4 4 4 4 4 1 7 2 6 1 7 3 5 2 6 6 2 1 7 1 7 3 5 4 4 7 1



III	E THE N	UMBERS					
	All Games	Home Games	Road Games		All Games	Home Games	Road Games
Season	W L T	W L T	W L T	Season	W L T	W L T	W L T
2007	7 9	4 4	3 5	2011	8 8	5 3	3 5
2008	9 7	6 2	3 5	2012	8 8	4 4	4 4
2009	7 9	5 3	2 6	2013	8 8	5 3	3 5
2010	11 5	5 3	6 2	2014	12 4	4 4	8 0
2011	8 8	5 3	3 5	2015	4 12	1 7	3 5
2012	10 6	5 3	5 3	2016	13 3	7 1	6 2
2013	8 8	5 3	3 5	2017	9 7	3 5	6 2
2014	5 11	2 6	3 5	2018	10 6	7 1	3 5
2015	6 10	1 7	5 3	2019	8 8	5 3	3 5
2016	3 13	3 5	0 8	2020	6 10	4 4	2 6
2017	5 11	3 5	2 6	2021	12 5	5 3	7 2
2018	12 4	7 1	5 3	2022	12 5	8 1	4 4
2019	8 8	4 4	4 4		550 408 6	306 172 4	244 236 2
2020	8 8	3 5	5 3				
2021	6 11	3 5	3 6	DETROIT L			5 10
2022	3 14	2 7	1 7		All Games	Home Games	Road Games
** 1 1 5	786 624 42	454 267 24	332 357 18	Season	W L T	W L T	WLT
"incluaes Dec	catur Staleys (1920	)) and Chicago Stal	eys (1921).	1930	5 6 3	5 1 2	0 5 1
DALL 40 001	MDONC			1931	11 3	8 0	3 3
DALLAS CO			DI O	1932	6 2 4	3 0 2	3 2 2
C	All Games	Home Games	Road Games	1933	6 5	4 1	2 4
Season	W L T	W L T	W L T	1934	10 3	6 2	4 1
1960	0 11 1 4 9 1	0 6	0 5 1	1935	7 3 2	5 0 1	2 3 1
1961		2 4 1	2 5	1936	8 4	5 1	3 3
1962		2 4 1	3 4	1937	7 4 7 4	4 2 4 3	3 2
1963 1964	4 10 5 8 1	3 4 2 4 1	1 6 3 4	1938 1939	7 4 6 5	4 3 4 2	3 1 2 3
1965		5 2	2 5 4 2 1	1940			
1966		6 1 5 2		1941		3 2 0 7	
1967 1968	9 5 12 2	5 2 5 2		1942 1943		2 2 1	
1969	12 2	6 0 1	7 0 5 2	1943	3 6 1 6 3 1	4 2	1 4 2 1 1
1909	10 4	6 1	4 3	1944	7 3	4 2	3 2
1970	11 3	6 1	5 2	1945	7 3 1 10	1 5	0 5
1971	10 4	5 2	5 2	1940	3 9	2 4	1 5
1973	10 4	6 1	4 3	1948	2 10	2 4	0 6
1974	8 6	5 2	3 4	1949	4 8	2 4	2 4
1975	10 4	5 2	5 2	1950	6 6	4 2	2 4
1976	11 3	6 1	5 2	1951	7 4 1	3 3 1	4 1
1977	12 2	6 1	6 1	1952	9 3	6 1	3 2
1978	12 2	7 1	5 3	1953	10 2	5 1	5 1
1979	11 5	6 2	5 3	1954	9 2 1	5 0 1	4 2
1980	12 4	8 0	4 4	1955	3 9	2 4	1 5
1981	12 4	8 0	4 4	1956	9 3	5 1	4 2
1982	6 3	3 2	3 1	1957	8 4	5 1	3 3
1983	12 4	6 2	6 2	1958	4 7 1	2 4	2 3 1
1984	9 7	5 3	4 4	1959	3 8 1	2 4	1 4 1
1985	10 6	7 1	3 5	1960	7 5	5 1	2 4
1986	7 9	3 5	4 4	1961	8 5 1	2 5	6 0 1
1987	7 8	3 4	4 4	1962	11 3	7 0	4 3
1988	3 13	1 7	2 6	1963	5 8 1	3 3 1	2 5
1989	1 15	0 8	1 7	1964	7 5 2	3 3 1	4 2 1
1990	7 9	5 3	2 6	1965	6 7 1	2 4 1	4 3
1991	11 5	6 2	5 3	1966	4 9 1	3 4	1 5 1
1992	13 3	7 1	6 2	1967	5 7 2	3 4	2 3 2
1993	12 4	6 2	6 2	1968	4 8 2	1 4 2	3 4
1994	12 4	6 2	6 2	1969	9 4 1	5 2	4 2 1
1995	12 4	6 2	6 2	1970	10 4	6 1	4 3
1996	10 6	6 2	4 4	1971	7 6 1	3 4	4 2 1
1997	6 10	5 3	1 7	1972	8 5 1	5 2	3 3 1
1998	10 6	6 2	4 4	1973	6 7 1	4 3	2 4 1
1999	8 8	7 1	1 7	1974	7 7	5 2	2 5
2000	5 11	3 5	2 6	1975	7 7	4 3	3 4
2001	5 11	4 4	1 7	1976	6 8	5 2	1 6
2002	5 11	4 4	1 7	1977	6 8	5 2	1 6
2003	10 6	6 2	4 4	1978	7 9	5 3	2 6
2004	6 10	4 4	2 6	1979	2 14	2 6	0 8
2005	9 7	5 3	4 4	1980	9 7	6 2	3 5
2006	9 7	4 4	5 3	1981	8 8	7 1	1 7
2007	13 3	6 2	7 1	1982	4 5	2 3	2 2
2008	9 7	6 2	3 5	1983	9 7	6 2	3 5
0000	11 5	6 2	5 3	1984	4 11 1	2 5 1	2 6
2009 2010	6 10	2 6	4 4	1985	7 9	6 2	1 7





 333 357



OS ANGELE	E THE N	OMBERS			All Games	Home Games	Road Game
OO ANULLI	All Games	Home Games	Road Games	Season	W L T	W L T	W L
eason	W L T	W L T	W L T	2010	7 9	5 3	2 6
937	1 10	0 5	1 5	2011	2 14	1 7	1 7
938	4 7	2 2	2 5	2012	7 8 1	4 4	3 4
939	5 5 1	3 2 1	2 3	2013	7 9	5 3	2 6
940	4 6 1	3 1 1	1 5	2014	6 10	3 5	3 5
941	2 9	1 4	1 5	2015	7 9	5 3	2 6
942	5 6	3 2	2 4	2016	4 12	1 7	3 5
944	4 6	1 2	3 4	2017	11 5	4 4	7 1
945	9 1	4 0	5 1	2018	13 3	<del>i</del> i	6 2
946	6 4 1	3 2	3 2 1	2019	9 7	5 3	4 4
947	6 6	3 3	3 3	2020	10 6	6 2	4 4
948	6 5 1	3 2 1	3 3	2020	12 5	5 3	7 2
49	8 2 2	5 1	3 1 2	2021	5 12	4 5	1 7
950	9 3	5 1	4 2	2022			270 333 1
				*!!! 01-	604 592 21 Eveland Rams (193)	334 259 10	
951							Angeles Ram
52	9 3	5 1	4 2	(1946-94) and	d St. Louis Rams (	1995-2015).	
53	8 3 1	5 1	3 2 1				
54	6 5 1	3 2 1	3 3	MINNESOTA			
55	8 3 1	5 1	3 2 1	_	All Games_	Home Games	Road Game
56	4 8	4 2	0 6	Season	W L T	WLT	W L
57	6 6	5 1	1 5	1961	3 11	3 4	0 7
58	8 4	4 2	4 2	1962	2 11 1	1 5 1	1 6
59	2 10	0 6	2 4	1963	5 8 1	3 4	2 4
60	4 7 1	2 3 1	2 4	1964	8 5 1	4 3	4 2
61	4 10	4 3	0 7	1965	7 7	2 5	5 2
62	1 12 1	0 7	1 5 1	1966	4 9 1	2 5	2 4
63	5 9	3 4	2 5	1967	3 8 3	1 4 2	2 4
64	5 7 2	3 2 2	2 5	1968	8 6	4 3	4 3
65	4 10	3 4	1 6	1969	12 2	7 0	5 2
66	8 6	5 2	3 4	1970	12 2	7 0	5 2
67	11 1 2	5 1 1	6 0 1	1971	11 3	5 2	6 1
68	10 3 1	5 2	5 1 1	1972	7 7	3 4	4 3
69	10 3 1	5 2	6 1	1973	12 2	7 0	5 2
707	9 4 1	3 3 1	6 1	1974	10 4	4 3	6 1
)71	8 5 1	4 2 1	4 3	1975	12 2	7 0	5 2
72	6 7 1	4 3		1976		6 0 1	5 2
73	12 2	7 0	5 2	1977	9 5	5 2	4 3
74	10 4	6 1	4 3	1978	8 7 1	5 3	3 4
75	12 2	6 1	6 1	1979	7 9	5 3	2 6
76	10 3 1	5 2	5 1 1	1980	9 7	5 3	4 4
77	10 4	7 0	3 4	1981	7 9	5 3	2 6
78	12 4	6 2	6 2	1982	5 4	4 1	1 3
79	9 7	4 4	5 3	1983	8 8	3 5	5 3
080	11 5	6 2	5 3	1984	3 13	2 6	1 7
81	6 10	4 4	2 6	1985	7 9	4 4	3 5
82	2 7	1 4	1 3	1986	9 7	5 3	4 4
83	9 7	5 3	4 4	1987	8 7	5 3	3 4
84	10 6	5 3	5 3	1988	11 5	7 1	4 4
85	11 5	6 2	5 3	1989	10 6	8 0	2 6
86	10 6	6 2	4 4	1990	6 10	4 4	2 6
87	6 9	3 4	3 5	1991	8 8	4 4	4 4
88	10 6	4 4	6 2	1992	11 5	5 3	6 2
89	11 5	6 2	5 3	1993	9 7	4 4	5 3
90	5 11	2 6	3 5	1993	10 6	6 2	4 4
			1 1		1 1		
91 02	3 13	2 6	1 /	1995	8 8	6 2	2 6
92	6 10	4 4	2 6	1996	9 7	5 3	4 4
93	5 11	3 5	2 6	1997	9 7	5 3	4 4
94	4 12	3 5	1 7	1998	15 1	8 0	7 1
95	7 9	4 4	3 5	1999	10 6	6 2	4 4
96	6 10	4 4	2 6	2000	11 5	7 1	4 4
97	5 11	2 6	3 5	2001	5 11	5 3	0 8
98	4 12	2 6	2 6	2002	6 10	4 4	2 6
99	13 3	8 0	5 3	2003	9 7	6 2	3 5
00	10 6	5 3	5 3	2004	8 8	5 3	3 5
01	14 2	6 2	8 0	2005	9 7	6 2	3 5
002	7 9	6 2	1 7	2006	6 10	3 5	3 5
103	12 4	8 0	4 4	2007	8 8	5 3	3 5
03 04	8 8	6 2	2 6	2007		6 2	4 4
05				2009	12 4		
06	8 8 3 13	4 4 1 7	4 4 2 6	2010	6 10	4 4 1 7	2 6 2 6
07			1 6	2011	3 13	1 7	2 6
07							
07 08 09	2 14 1 15	1 7 1 7 0 8	1 7 1 7	2012 2013	10 6 5 10 1	7 1 5 3	3 5 0 7



					INSIDE	THE NU	MBERS
	All Games	Home Games	Road Games	NEW YOR	K GIANTS		
Season	W L T	W L T	W L T	C	All Games	Home Games	Road Games
2014 2015	7 9 11 5	5 3 6 2	2 6 5 3	Season	W L T 8 4	W L T	W L T
				1925		7 2 5 2 1	1 2
2016 2017	8 8 13 3	5 3 7 1	3 5 6 2	1926 1927	8 4 1 11 1 1	5 2 1 7 1	3 2 4 0 1
2017	8 7 1	5 3	3 4 1	1928	4 7 2	1 2 2	3 5
2019	10 6	6 2	4 4	1929	13 1 1	7 1	6 0 1
2020	7 9	3 5	4 4	1930	13 4	6 2	7 2
2021	8 9	5 3	3 6	1931	7 6 1	4 2 1	3 4
2022	13 4	8 1	5 3	1932	4 6 2	3 2 1	1 4 1
	516 425 11	304 169 4	212 256 7	1933	11 3	7 0	4 3
NEW ORLE	ANS SAINTS			1934 1935	8 5 9 3	5 1 4 2	3 4 5 1
	All Games	Home Games	Road Games	1936	5 6 1	3 3 1	2 3
Season	W L T	W L T	WLT	1937	6 3 2	4 2 1	2 1 1
1967	3 11	2 5	1 6	1938	8 2 1	6 1	2 1 1
1968	4 9 1	3 4	1 5 1	1939	9 1 1	6 0	3 1 1
1969	5 9	3 4	2 5	1940	6 4 1	4 3	2 1 1
1970	2 11 1	2 5 2 4 1	0 6 1	1941	8 3	5 2 3 2 1	3 1
1971 1972	4 8 2 2 11 1	2 4 1 2 5	2 4 1 0 6 1	1942 1943	5 5 1 6 3 1	3 2 1 4 2	2 3 2 1 1
1972	2 II I 5 9	2 5 5 2	0 6 1	1943	8 1 1	4 2 5 1	3 0 1
1973	5 9	5 Z 4 3	1 6	1944	3 6 1	2 4	1 2 1
1975	2 12	2 5	0 7	1946	7 3 1	5 1 1	2 2
1976	4 10	2 5	2 5	1947	2 8 2	2 3 1	0 5 1
1977	3 11	2 5	1 6	1948	4 8	2 4	2 4
1978	7 9	3 5	4 4	1949	6 6	2 4	4 2
1979	8 8	3 5	5 3	1950	10 2	5 1	5 1
1980	1 15	0 8	1 7	1951	9 2 1	5 1	4 1 1
1981	4 12	2 6	2 6	1952	7 5	2 4	5 1
1982	4 5	2 3	2 2	1953	3 9	2 4	1 5
1983	8 8	5 3	3 5	1954	7 5	4 2	3 3
1984	7 9	3 5	4 4	1955	6 5 1	4 1 1	2 4
1985	5 11	3 5	2 6	1956	8 3 1	4 1 1	4 2
1986	7 9	4 4	3 5	1957	7 5	3 3	4 2
1987	12 3	6 1	6 2	1958	9 3	5 1	4 2
1988	10 6	5 3	5 3	1959	10 2	5 1	5 1
1989	9 7	5 3	4 4	1960	6 4 2	1 3 2	5 1
1990	8 8	5 3	3 5	1961	10 3 1	4 2 1	6 1
1991	11 5	6 2	5 3	1962	12 2	6 1	6 1
1992	12 4	6 2	6 2	1963	11 3	5 2	6 1
1993	8 8	4 4	4 4	1964	2 10 2	2 5	0 5 2
1994	7 9	3 5	4 4	1965	7 7	3 4	4 3
1995	7 9	4 4	3 5	1966	1 12 1	1 6 5 2	0 6 1
1996	3 13 6 10	2 6 3 5	1 7 3 5	1967	7 7 7 7		2 5 4 3
1997 1998		3 5 4 4		1968 1969		3 4 5 2	
1998	6 10 3 13	3 5	2 6 0 8	1969	6 8 9 5	5 2	1 6 4 3
2000	10 6	3 5	7 1	1970	4 10	1 6	3 4
2000	7 9	3 5	4 4	1972	8 6	4 3	4 3
2001	9 7	4 4	5 3	1973	2 11 1	2 4 1	0 7
2002	8 8	5 3	3 5	1974	2 12	0 7	2 5
2003	8 8	3 5	5 3	1975	5 9	2 5	3 4
2005	3 13	1 7	2 6	1976	3 11	3 4	0 7
2006	10 6	4 4	6 2	1977	5 9	3 4	2 5
2007	7 9	3 5	4 4	1978	6 10	5 3	1 7
2008	8 8	6 2	2 6	1979	6 10	4 4	2 6
2009	13 3	6 2	7 1	1980	4 12	2 6	2 6
2010	13 3 11 5	5 3	6 2	1981	9 7	4 4	5 3
2011	13 3	8 0	5 3	1982	4 5	2 3	2 2
2012	7 9	4 4	3 5	1983	3 12 1	1 7	2 2 2 5 1
2013	11 5	8 0	3 5	1984	9 7	6 2	3 5
2014	7 9	3 5	4 4	1985	10 6	6 2	4 4
2015	7 9	4 4	3 5	1986	14 2	8 0	6 2
2016	7 9	4 4	3 5	1987	6 9	5 3	1 6
2017	11 5	7 1	4 4	1988	10 6	5 3	5 3
2018	13 3	6 2	7 1	1989	12 4	7 1	5 3
2019	13 3	6 2	7 1	1990	13 3	7 1	6 2
2020	12 4	6 2	6 2	1991	8 8	5 3	3 5
2021	9 8	3 5	6 3	1992	6 10	4 4	2 6
2022	7 10	4 5	3 5	1993	11 5	6 2	2 6 5 3 5 3
	403 460 5	216 217 1	187 243 4	1994	9 7	4 4	
				1995	5 11	3 5	2 6
				1996	6 10	3 5	3 5



INICI	DE THE N	LIMPERC					
INSI							
Season 1997 1998 1999 2000 2001 2002 2003 2004 2005 2006 2007 2008 2009 2010 2011 2012 2013 2014 2015 2016	All Games W L T 10 5 1 8 8 8 7 9 12 4 7 9 10 6 4 12 6 10 11 5 8 8 10 6 12 4 8 8 10 6 12 4 8 8 10 6 9 7 9 7 7 9 7 7 9 7 7 9 6 10 6 10 6 10 11 5	Home Games W L T 6 2 5 3 4 4 4 5 3 5 3 5 7 1 3 5 7 1 4 4 5 3 4 4 6 2 4 4 3 5 7 1	Road Games W L T 4 3 1 3 5 7 1 1 2 6 5 3 3 5 5 4 4 4 5 3 7 7 1 5 3 4 5 3 7 1 5 3 7 1 5 3 7 1 5 3 7 1 5 3 7 1 7 1 7 1 7 1 7 1 7 1 7 1 7 1 7 1 7 1	Season 1976 1977 1978 1979 1980 1981 1982 1983 1984 1985 1986 1987 1988 1989 1990 1991 1992 1993 1994 1995	All Games W L T 4 10 5 9 9 7 11 5 12 4 10 6 3 6 5 11 6 9 1 7 9 5 10 1 7 8 10 6 11 5 10 6 11 5 10 6 11 5 10 6 11 5	Home Games W L T 2 5 4 3 5 3 5 3 7 1 6 2 1 4 1 7 5 3 4 4 2 5 1 4 4 5 3 6 2 6 2 4 4 8 0 3 5 5 3 6 2 6 2	Road Games W L 7 2 5 1 6 4 4 6 2 5 3 4 4 1 6 2 2 4 4 1 6 3 3 5 3 4 5 3 4 4 6 2 3 5 3 4 6 2 3 5 3 4 6 2 6 4 7
2017 2018 2019 2020 2021 2022 PHILADEL Season 1933 1934 1935 1936	3 13 5 11 4 12 6 10 4 13 9 7 1 715 638 34 PHIA EAGLES All Games W L T 3 5 1 4 7 2 9 1 11	2 6 2 6 3 5 3 5 3 5 3 7 297 17 Home Games W L T 2 3 1 2 4 0 5 1 6	1 7 3 5 2 6 3 5 1 8 4 4 4 4 4 4 4 4 17 4 17 17 1 2 2 3 3 2 4 0 5 5	1996 1997 1998 1999 2000 2001 2002 2003 2004 2005 2006 2007 2008 2009 2010	10 6 6 9 1 3 13 5 11 11 5 11 5 12 4 12 4 13 3 6 10 10 6 8 8 9 6 1 11 5 10 6	5 3 6 2 3 5 4 4 5 3 4 7 1 5 3 7 1 4 4 5 3 3 5 6 2 6 2 4 4	5 3 0 7 0 8 1 7 6 2 7 1 5 3 7 1 6 2 2 6 5 3 5 3 4 5 5 3
1937 1938 1939 1940 1941 1942 1944 1945 1946 1947 1948 1949 1950 1951	2 8 1 5 6 1 9 1 1 10 2 8 1 2 9 7 1 2 7 3 6 5 8 4 9 2 1 11 1 6 6 4 8	0 5 1 2 3 1 3 1 1 4 1 0 5 3 1 2 6 0 3 2 6 1 6 0 6 0 2 4 1 5	2 3 3 3 3 0 6 0 6 1 4 2 4 4 0 1 3 3 3 2 3 2 1 5 1 4 2 3 3 3	2011 2012 2013 2014 2015 2016 2017 2018 2019 2020 2021 2022	8 8 4 12 10 6 10 6 7 9 7 9 13 3 9 7 9 7 4 11 1 9 8 14 3 608 626 26	3 5 2 6 4 4 6 2 3 5 6 2 7 1 5 3 5 3 3 4 1 3 5 7 2 338 284 13	5 3 2 6 6 2 4 4 4 4 1 7 6 2 4 4 4 4 1 7 6 3 7 1 270 342 1
1952 1953 1954 1954 1955 1956 1957 1958 1959 1960 1961 1962 1963 1964 1965 1966 1967 1966 1967 1968 1969 1970 1971 1970 1971 1972 1973 1974 1975	7 5 7 4 1 7 7 4 1 1 4 7 1 1 3 8 1 1 4 8 2 9 1 7 5 10 2 10 4 3 10 1 2 10 2 6 8 5 9 5 6 7 1 2 12 4 9 1 3 10 1 6 7 1 2 11 1 5 8 1 7 7 4 10	4 2 5 0 1 5 1 4 2 2 3 3 1 3 3 2 4 4 5 1 5 2 2 5 5 2 1 6 2 5 5 2 1 6 2 5 3 3 3 1 3 4 0 6 6 1 4 3 5 2 2 5 5	3 3 4 2 3 1 1 5 1 1 5 5 1 1 5 5 1 1 5 5 1 1 1 5 5 1 1 1 5 5 1 1 1 5 5 1 1 1 5 5 1 1 1 5 5 1 1 1 5 5 1 1 1 5 5 1 1 1 5 5 1 1 1 5 5 1 1 1 5 5 1 1 1 5 5 1 1 1 5 5 1 1 1 5 5 1 1 1 5 5 1 1 1 5 5 1 1 1 5 5 1 1 1 5 5 5 5 1 1 1 5 5 5 5 5 1	SAN FRAN  Season 1950 1951 1952 1953 1954 1955 1956 1957 1958 1959 1960 1961 1962 1963 1964 1965 1966 1967 1968 1969 1970	All Games  W L T  3 9 7 4 1  7 5 9 3 7 4 1  4 8 5 6 1  8 4 6 6  7 5 7 5  7 5 7 5  7 6 1  6 8 2 12  4 10  7 6 1  6 6 2  7 7 7  7 6 1  4 8 2  10 3 1	Home Games W L T 3 3 3 5 1 3 3 5 1 4 2 2 4 3 3 3 5 1 4 2 4 2 2 3 3 3 5 1 1 1 6 2 5 3 4 4 2 1 3 4 2 1 3 4 3 3 3 1 5 1 1	Road Games W L 7 0 6 2 3 4 2 4 2 2 3 3 2 4 2 3 3 3 3 4 2 2 5 5 2 0 7 1 6 3 4 4 3 4 3 3 1 5 5 2

326



					INSIDE	THE NUI	MBERS
	All O		D 10				
Season	All Games W L T	Home Games W L T	Road Games W L T	Season	All Games W L T	Home Games W L T	Road Games W L T
1971	9 5	4 3	5 2	1992	2 14	1 7	1 7
1972	8 5 1	4 2 1	4 3	1993	6 10	4 4	2 6
1973 1974	5 9 6 8	3 4 3 4	2 5 3 4	1994 1995	6 10 8 8	3 5 5 3	3 5 3 5
1974	6 8 5 9	2 5	3 4	1995	8 8 7 9	5 3 4 4	3 5
1976	8 6	4 3	4 3	1997	8 8	4 4	4 4
1977	5 9	3 4	2 5	1998	8 8	6 2	2 6
1978	2 14	2 6	0 8	1999	9 7	5 3	4 4
1979	2 14	2 6	0 8	2000	6 10	3 5	3 5
1980 1981	6 10 13 3	4 4 7 1	2 6 6 2	2001 2002	9 7 7 9	6 2 3 5	3 5 4 4
1982	3 6	0 5	3 1	2002	10 6	8 0	2 6
1983	10 6	4 4	6 2	2004	9 7	5 3	4 4
1984	15 1	7 1	8 0	2005	13 3	8 0	5 3
1985	10 6	5 3	5 3	2006	9 7	5 3	4 4
1986 1987	10 5 1 13 2	6 2 6 1	4 3 1 7 1	2007 2008	10 6 4 12	7 1 2 6	3 5 2 6
1988	10 6	4 4	6 2	2008	5 11	4 4	1 7
1989	14 2	6 2	8 0	2010	7 9	5 3	2 6
1990	14 2	6 2	8 0	2011	7 9	4 4	3 5
1991	10 6	7 1	3 5	2012	11 5	8 0	3 5
1992	14 2	7 1	7 1	2013	13 3	7 1	6 2
1993 1994	10 6 13 3	6 2 7 1	4 4 6 2	2014 2015	12 4 10 6	7 1 5 3	5 3 5 3
1995	11 5	6 2	5 3	2015	10 5 1	7 1	3 4 1
1996	12 4	6 2	6 2	2017	9 7	4 4	5 3
1997	13 3	8 0	5 3	2018	10 6	6 2	4 4
1998	12 4	8 0	4 4	2019	11 5	4 4	7 1
1999 2000	4 12 6 10	3 5 4 4	1 7 2 6	2020 2021	12 4 7 10	7 1 3 5	5 3 4 5
2000	12 4	7 1	5 3	2021	9 8	5 4	4 5
2002	10 6	5 3	5 3	2022	383 358 1	225 147	158 211 1
2003	7 9	6 2	1 7				
2004	2 14	1 7	1 7	TAMPA BA	Y BUCCANEERS		5 10
2005 2006	4 12 7 9	3 5 4 4	1 7 3 5	Season	All Games W L T	Home Games W L T	Road Games W L T
2000	7 9 5 11	3 5	2 6	1976	0 14	0 7	0 7
2008	7 9	4 4	3 5	1977	2 12	1 6	1 6
2009	8 8	6 2	2 6	1978	5 11	3 5	2 6
2010	6 10	5 3	1 7	1979	10 6	5 3	5 3
2011 2012	13 3 11 4 1	7 1 6 1 1	6 2 5 3	1980 1981	5 10 1 9 7	2 5 1 6 2	3 5 3 5
2012	12 4	6 2	6 2	1982	5 4	4 1	1 3
2014	8 8	4 4	4 4	1983	2 14	1 7	1 7
2015	5 11	4 4	1 7	1984	6 10	6 2	0 8
2016	2 14	1 7	1 7	1985	2 14	2 6	0 8
2017	6 10	3 5	3 5	1986	2 14	1 7	1 7
2018 2019	4 12 13 3	4 4 6 2	0 8 7 1	1987 1988	4 11 5 11	2 5 3 5	2 6 2 6
2019	6 10	1 7	5 3	1989	5 11	2 6	3 5
2021	10 7	4 4	6 3	1990	6 10	4 4	2 6
2022	13 4	8 1	5 3	1991	3 13	3 5	0 8
	574 496 14	316 218 8	258 278 6	1992	5 11	3 5	2 6
SEATTLE S	EAHAWKS.			1993 1994	5 11 6 10	3 5 4 4	2 6 2 6
JETHILL J	All Games	Home Games	Road Games	1995	7 9	5 3	2 6
Season	W L T	W L T	W L T	1996	6 10	5 3	1 7
1976	2 12	1 6	1 6	1997	10 6	5 3	5 3
1977	5 9	3 4	2 5	1998	8 8	6 2	2 6
1978 1979	9 7 9 7	5 3 5 3	4 4 4 4	1999 2000	11 5 10 6	7 1 6 2	4 4 4 4
1979	4 12	0 8	4 4	2000	9 7	5 3	4 4
1981	6 10	5 3	i	2002	12 4	6 2	6 2
1982	4 5	3 2	1 3	2003	7 9	3 5	4 4
1983	9 7	5 3	4 4	2004	5 11	4 4	1 7
1984	12 4	7 1	5 3	2005	11 5	6 2	5 3
1985 1986	8 8 10 6	5 3 7 1	3 5 3 5	2006 2007	4 12 9 7	3 5 6 2	1 7 3 5
1987	9 6	6 2	3 4	2007	9 7	6 2	3 5
	9 7	5 3	4 4	2009	3 13	1 7	2 6
1988							
1989	7 9	3 5	4 4	2010	10 6	4 4	6 2
				2010 2011 2012	10 6 4 12 7 9	4 4 3 5 3 5	6 2 1 7 4 4



INSIDE	THE	NUM	BEF	RS										
Season 2013 2014 2015 2016 2017 2018 2019 2020 2021 2022 22  WASHINGTON C  Season 1932 1933 1933 1934 1935 1936 1937 1940 1941 1942 1943 1944 1945 1946 1947 1948 1949 1950 1951 1956 1957 1958 1956 1957 1958 1956 1957 1958 1956 1957 1958 1960 1961 1962 1963 1964 1965 1967 1968 1967 1968 1967 1968 1967 1968 1967 1968 1967 1977 1978	All Games W L 4 12 2 14 6 10 9 7 5 11 7 9 11 5 13 4 8 9 99 442	s Hon T W 3 3 4 4 4 4 2 5 7 7 5 1 176	ne Gam L 5 8 5 4 4 4 6 3 1 4	nes T	Roac W 1 2 3 5 5 1 1 1 5 6 6 6 3 3 2 2 2 2 2 2 0 0 3 3 3 3 3 2 2 5 5 2 2 2 2 2 2 3 3 3 3 3	L 7 6 5 3 7 7 3 2 3 5	Т	Season         W           1989         10           1990         10           1991         14           1992         9           1993         4           1994         3           1995         6           1996         9           1997         8           1998         6           1999         10           2000         8           2001         8           2002         7           2003         5           2004         6           2005         10           2006         5           2007         9           2008         8           2009         4           2011         5           2012         10           2013         3           2014         4           2015         9           2016         8           2017         7           2018         7           2019         3           2020         7           2021         7           2021         7 </th <th>is (193</th> <th>T 1 1 1 1 1 7 77 77 77 77 77 77</th> <th>W 4 4 7 7 7 7 6 6 3 3 0 0 4 5 5 5 4 4 6 6 4 4 4 5 5 3 3 6 6 3 3 5 5 5 2 2 2 3 6 6 4 5 3 3 1 1 3 3 3 4 6 80 storm of the st</th> <th>1</th> <th>Road G W 6 2 3 5 7 7 3 5 4 4 4 4 4 4 2 6 4 4 4 7 7 8 7 8 7 9 8 9 8 9 8 9 8 9 8 9 8 9 8 9 8 9 8 9 8</th> <th>T T T T T T T T T T T T T T T T T T T</th>	is (193	T 1 1 1 1 1 7 77 77 77 77 77 77	W 4 4 7 7 7 7 6 6 3 3 0 0 4 5 5 5 4 4 6 6 4 4 4 5 5 3 3 6 6 3 3 5 5 5 2 2 2 3 6 6 4 5 3 3 1 1 3 3 3 4 6 80 storm of the st	1	Road G W 6 2 3 5 7 7 3 5 4 4 4 4 4 4 2 6 4 4 4 7 7 8 7 8 7 9 8 9 8 9 8 9 8 9 8 9 8 9 8 9 8 9 8 9 8	T T T T T T T T T T T T T T T T T T T



# **INSIDE THE NUMBERS**

## ALL-TIME NFL WON-LOSS RECORDS, CURRENT FRANCHISES

	_	Regular	Season-	_		—F	ostsea	son—	_	Overall-	_	
AFC	W	Ľ	T	Pct		W	L	Pct	W	L	T	Pct.
New England Patriots <sup>6</sup>	537	420	9	.561	1	37	22	.627	574	442	9	.565
Baltimore Ravens	243	190	1	.561		16	12	.571	259	202	1	.562
Miami Dolphins	485	393	4	.552		20	22	.476	505	415	4	.549
Kansas City Chiefs <sup>3</sup>	521	433	12	.546		20	21	.487	541	454	12	.544
Pittsburgh Steelers <sup>8</sup>	661	571	22	.536		36	27	.571	697	598	22	.538
Denver Broncos	500	456	10	.523		23	19	.547	523	475	10	.524
Indianapolis Colts <sup>2</sup>	547	493	8	.526		23	25	.479	570	518	8	.524
Las Vegas Raiders <sup>4</sup>	497	458	11	.520		25	20	.555	522	478	11	.522
Los Angeles Chargers <sup>5</sup>	478	477	11	.501		12	19	.387	490	496	11	.497
Tennessee Titans <sup>9</sup>	470	490	6	.490		17	23	.425	487	513	6	.487
Cleveland Browns <sup>1</sup>	501	524	11	.489		12	21	.363	513	545	11	.485
Buffalo Bills	462	495	8	.483		18	20	.473	480	515	8	.482
Cincinnati Bengals	385	463	5	.454		10	16	.384	395	479	5	.452
New York Jets <sup>7</sup>	421	537	8	.440		12	13	.480	433	550	8	.441
Jacksonville Jaguars	189	261	0	.420		8	8	.500	197	269	0	.423
Houston Texans	142	195	1	.422	-	4	6	.400	146	201	1	.421

	_	-Regular	Season-	_		—F	ostsea	son—		_	-Overall-	_	
NFC	W	Ľ	T	Pct		W	L	Pct		W	L	T	Pct.
Green Bay Packers	790	590	38	.572	- 1	36	25	.590	1	826	615	38	.573
Dallas Cowboys	550	408	6	.574		36	30	.545		586	438	6	.572
Chicago Bears <sup>11</sup>	786	624	42	.557		17	20	.459		803	644	42	.555
Minnesota Vikings	516	425	11	.548		21	31	.403		537	456	11	.541
San Francisco 49ers	574	496	14	.536		36	23	.610		610	519	14	.540
New York Giants	715	638	34	.528		25	26	.490		740	664	34	.527
Seattle Seahawks	383	358	1	.517		17	19	.472		400	377	1	.515
Los Angeles Rams <sup>13</sup>	604	592	21	.505		26	27	.490		630	619	21	.504
Washington Commanders <sup>14</sup>	625	630	29	.498		23	20	.534		648	650	29	.499
Philadelphia Eagles	608	626	26	.493		25	25	.500		633	651	26	.493
Carolina Panthers	212	237	1	.472		9	8	.529		221	245	1	.474
New Orleans Saints	403	460	5	.467		10	13	.434		413	473	5	.466
Detroit Lions <sup>12</sup>	579	702	34	.452		7	13	.350		586	715	34	.451
Atlanta Falcons	383	493	6	.437		10	14	.416		393	507	6	.437
Arizona Cardinals <sup>10</sup>	581	780	41	.427		7	10	.411		588	790	41	.427
Tampa Bay Buccaneers	299	442	1	.404	-	11	11	.500		310	453	1	.406

From 1920-71, ties were not included in win percentage.



<sup>&</sup>lt;sup>1</sup>Did not play from 1996-98.

<sup>&</sup>lt;sup>2</sup>Include's Baltimore Colts (1953-83).

<sup>3</sup>Includes Dallas Texans (1960-62).

<sup>&</sup>lt;sup>4</sup>Includes Oakland Raiders (1960-81, 1995-2019) and Los Angeles Raiders (1982-94).

<sup>&</sup>lt;sup>5</sup>Includes Los Angeles Chargers (1960) and San Diego Chargers (1961-2016).

<sup>6</sup> Includes Boston Patriots (1960-70).

<sup>7</sup>Includes New York Titans (1960-62).

<sup>8</sup>Includes Pittsburgh Pirate's (1933-39).

<sup>9</sup>includes Houston Oilers (1960-96) and Tennessee Oilers (1997-98).

10Includes Chicago Cardinals (1920-59), St. Louis Cardinals (1960-87) and Phoenix Cardinals (1988-93).

<sup>&</sup>lt;sup>11</sup>Includes Decatur Staleys (1920) and Chicago Staleys (1921).

<sup>&</sup>lt;sup>12</sup>Includes Portsmouth Spartans (1930-33).

<sup>13</sup> Includes Cleveland Rams (1937-42, 1944-45), Los Angeles Rams (1946-94) and St. Louis Rams (1995-2015).

<sup>&</sup>lt;sup>14</sup>Includes Boston Braves (1932), Boston Redskins (1933-36), Washington Redskins (1937-2019) and Washington Football Team (2020-21).



# TV RATINGS/ATTENDANCE

#### TOP 20 U.S. TELEVISION BROADCASTS OF 2022\*

(Based on Nielsen-measured TV and additional first-party Digital for NFL programs where applicable; excludes Spanish-language broadcasts)

			TV+Digital	
Rank	Show	Network(s)	Viewers**	Date
1.	Super Bowl LVI (LAR/CIN)	NBC	110,427,000	Feb. 13, 2022
2.	NFC Championship (SF/LAR)	FOX	50,227,000	Jan. 30, 2022
3.	AFC Championship (CIN/KC)	CBS	48,791,000	Jan. 30, 2022
4.	AFC Divisional Playoff (BUF/KC)	CBS	43,515,000	Jan. 23, 2022
5.	NFC Wild Card Playoff (SF/DAL)	CBS+NICKELODEON	142,299,000	Jan. 16, 2022
6.	N.Y. Giants at Dallas, Week 12 (Thanksgiving)	FOX	42,059,000	Nov. 24, 2022
7.	NFC Divisional Playoff (LAR/TB)	NBC	39,878,000	Jan. 23, 2022
8.	NFC Divisional Playoff (SF/GB)	FOX	36,925,000	Jan. 22, 2022
9.	Super Bowl Pregame, 5:30 p.m.	NBC	32,382,000	Feb. 13, 2022
10.	Buffalo at Detroit, Week 12 (Thanksgiving)	CBS	31,914,000	Nov. 24, 2022
11.	AFC Divisional Playoff (CIN/TEN)	CBS	31,361,000	Jan. 22, 2022
12.	NFC Wild Card Playoff (PHI/TB)	FOX	30,374,000	Jan. 16, 2022
13.	AFC Wild Card Playoff (PIT/KC)	NBC	30,188,000	Jan. 16, 2022
14.	Dallas at Green Bay, Week 10	FOX	29,174,000	Nov. 13, 2022
15.	AFC Wild Card Playoff (LV/CIN)	NBC	28,910,000	Jan. 15, 2022
16.	Philadelphia at Dallas, Week 16 (Christmas Eve)	FOX	27,833,000	Dec. 24, 2022
17.	Dallas at Minnesota, Week 11	CBS	27,661,000	Nov. 20, 2022
18.	Cincinnati at Dallas, Week 2	CBS	27,495,000	Sept. 18, 2022
19.	AFC Wild Card Playoff (NE/BUF)	CBS	26,796,000	Jan. 15, 2022
20.	Green Bay at Tampa Bay, Week 3	FOX	26,401,000	Sept. 25, 2022

<sup>\*</sup>The top 34 TV broadcasts in 2022 (from Jan. 3, 2022, to Jan. 1, 2023) were either NFL games or NFL pregame shows. \*\*Represents the average audience throughout the telecast (what's reported in usual ratings/viewership).

# NFL'S 10 HIGHEST SINGLE-GAME ATTENDANCE TOTALS

MLE 3 10 HIGHES	OI SINGLE GAME ATT	ENDANCE ICIALS		
Date	Site	Game	Teams	Attendance
Aug. 15, 1994	Estadio Azteca	American Bowl (Mexico City)	Cowboys vs. Oilers	112,376
Aug. 17, 1998	Estadio Azteca	American Bowl (Mexico City)	Cowboys vs. Patriots	106,424
Aug. 22, 1947	Soldier Field	College All-Star	Bears vs. All-Stars	105,840
Sept. 20, 2009	Cowboys Stadium	Regular Season	Cowboys vs. Giants	105,121
Aug. 4, 1997	Estadio Guillermo Canedo	American Bowl (Mexico City)	Broncos vs. Dolphins	104,629
Jan. 20, 1980	Rose Bowl	Super Bowl XIV	Steelers vs. Rams	103,985
Jan. 30, 1983	Rose Bowl	Super Bowl XVII	Redskins vs. Dolphins	103,667
Oct. 2, 2005	Estadio Azteca	Regular Season (Mexico City)	49ers at Cardinals	103,467
Jan. 9, 1977	Rose Bowl	Super Bowl XI	Raiders vs. Vikings	103,438
Nov. 10, 1957	L.A. Coliseum	Regular Season	49ers at Rams	102,368

NFL'S TOP FIVE PAID	ATTENDANCE	TOTALS, ALL	GAMES
---------------------	------------	-------------	-------

Year	Preseason	Regular Season	Postseason	All Games
2007	4,119,278	17,345,205	792,019	22,256,502
2006	4,083,282	17,340,879	775,551	22,199,712
2008	3,995,942	17,055,982	806,840	21,858,764
2022	2,908,872	18,096,245	830,023	21,835,140
2005	3,977,388	17,012,453	802,255	21,792,096

## NFL'S TOP 10 PAID ATTENDANCE WEEKENDS

Weekend	Games	Attendance
Sept. 8, 11-12, 2005	16	1,115,018
Dec. 6, 9-10, 2007	16	1,113,376
Nov. 20-21, 2005	16	1,112,555
Dec. 27-28, 2003	16	1,106,818
Nov. 19-20, 2006	16	1,106,739
Sept. 23-24, 2007	16	1,103,570
Dec. 24-26, 2005	16	1,102,701
Sept. 7, 10-11, 2006	16	1,102,102
Sept. 9, 12-13, 2004	16	1,101,332
Dec. 7, 10-11, 2006	16	1,099,794

# NFL'S TOP 10 TEAM SINGLE-SEASON HOME PAID ATTENDANCE TOTALS

year	Club	Games	Attendance
2007	Washington Redskins	8	711,471
2008	Washington Redskins	8	710,049
2006	Washington Redskins	8	708,952
2004	Washington Redskins	8	707,920
2005	Washington Redskins	8	707,614
2021	Dallas Čowboys	8	691,390
2017	Dallas Cowboys	8	686,833
2009	Washington Redskins	8	681,703
2010	Washington Redskins	8	680,966
2016	Dallas Čowboys	8	678,465





					PAID ATTE	NDANCE
NFL PAID A	ATTENDANCE					
<b>/</b> ear	Regular Seas	son		Average	Postseason	Tota
2022	#18,096,245	(271 games@)		66,776	830,023	#18,926,26
2021	17,511,681	(272 games+)		64,381	849,555	18,361,23
2020%	1,004,097	(256 games)		3,922	81,674	1,085,77
2019	16,382,231	(256 games)		63,993	825,897	17,208,12
2018	16,428,195	(256 games)		64,173	863,211	17,291,40
2017	16,423,853	(256 games)		64,156	807,498	17,231,35
2016	17,081,672	(256 games)		66,725	851,548	17,933,22
2015	16,774,160	(256 games)		65,524	795,438	17,569,59
2014	16,928,403	(255 games****	*\	66,386	842,309	17,770,71
2014	16,837,676		)	65,772	822,651	17,660,32
2013		(256 games)		65,074	821,433	
	16,658,950	(256 games)				17,480,38
2011	16,562,706	(256 games)	Λ.	64,698	828,457	17,391,16
2010	16,569,514	(255 games****	)	64,978	800,426	17,369,94
2009	16,651,126	(256 games)		65,043	823,882	17,475,00
2008	17,055,982	(256 games)		66,625	806,840	17,862,82
2007	17,345,205	(256 games)		#67,755	792,019	18,137,22
2006	17,340,879	(256 games)		67,738	775,551	18,116,43
2005	17,012,453	(256 games)		66,455	802,255	17,814,70
2004	17,000,811	(256 games)		66,409	788,965	17,789,77
2003	16,913,584	(255 games***)		66,328	805,546	17,719,13
2002	16,833,310	(256 games)		65,755	781,944	17,615,25
2001	16,166,258	(248 games)		65,187	766,905	16,933,16
2000	16,387,289	(248 games)		66,078	809,132	17,196,42
1999	16,206,640	(248 games)		65,349	793,759	17,170,42
1998	15,364,873	(240 games)		64,020	822,885	16,187,75
1997		, ,				
	14,967,314	(240 games)		62,364	801,879	15,769,19
1996	14,612,417	(240 games)		60,885	769,310	15,381,72
1995	15,043,562	(240 games)		62,682	790,906	15,834,46
1994	14,030,435	(224 games)		62,636	779,738	14,810,17
1993	13,966,843	(224 games)		62,352	814,607	14,781,45
1992	13,828,887	(224 games)		61,736	815,910	14,644,79
1991	13,841,459	(224 games)		61,792	813,247	14,654,70
1990	13,959,896	(224 games)		62,321	847,543	14,807,43
1989	13,625,662	(224 games)		60,829	685,771	14,311,43
1988	13,539,848	(224 games)		60,446	658,317	14,198,16
1987	11,406,166	(210 games**)		54,315	656,977	12,063,14
1986	13,588,551	(224 games)		60,663	734,002	14,322,55
1985	13,345,047	(224 games)		59,567	710,768	14,055,81
1984	13,398,112	(224 games)		59,813	665,194	14,063,30
1983	13,277,222	(224 games)		59,273	675,513	13,952,73
1982	7,367,438	(126 games*)		58,472	#1,033,153	8,400,59
1981	13,606,990	(224 games)		60,745	637,763	14,244,75
1980	13,392,230	(224 games)		59,787	624,430	14,016,66
1979	13,182,039	(224 games)		58,848	630,326	13,812,3
1978	12,771,800	(224 games)		57,017	624,388	13,396,18
1977	11,018,632	(196 games)		56,218	534,925	11,553,5
1976	11,070,543	(196 games)		56,482	492,884	11,563,42
1975	10,213,193	(182 games)		56,116	475,919	10,689,1
974	10,236,322	(182 games)		56,244	438,664	10,674,98
973	10,730,933	(182 games)		58,961	525,433	11,256,3
972	10.445 827	(182 games)		57.395	483,345	10.929.1
1971	10,076,035	(182 games)		55,363	483,891	10,559,9
970	9,533,333	(182 games)		52,381	458,493	9,991,8
	6,096,127	(112 games)	NFL	54,430	162,279	
969						6,258,40
040	2,843,373	(70 games)	AFL	40,620	167,088	3,010,40
968	5,882,313	(112 games)	NFL	52,521	215,902	6,098,2
10/7	2,635,004	(70 games)	AFL	37,643	114,438	2,749,44
1967	5,938,924	(112 games)	NFL	53,026	166,208	6,105,13
	2,295,697	(63 games)	AFL	36,439	53,330	2,349,02
1966	5,337,044	(105 games)	NFL	50,829	74,152	5,411,19
	2,160,369	(63 games)	AFL	34,291	42,080	2,202,4
1965	4,634,021	(98 games)	NFL	47,286	100,304	4,734,32
	1,782,384	(56 games)	AFL	31,828	30,361	1,812,74
1964	4,563,049	(98 games)	NFL	46,562	79,544	4,642,59
	1,447,875	(56 games)	AFL	25,855	40,242	1,488,11
1963	4,163,643	(98 games)	NFL	42,486	45,801	4,209,44
1/00	4,103,043	(56 games)	AFL	21,584	63,171	1,271,86



PAID A	ATTENDAI	NCE/SC	ORING	;		
Year	Regular Sea	ison		Average	Postseason	Tota
1962	4,003,421	(98 games)	NFL	40,851	64,892	4,068,31
	1,147,302	(56 games)	AFL	20,487	37,981	1,185,28
1961	3,986,159	(98 games)	NFL	40,675	39,029	4,025,18
	1,002,657	(56 games)	AFL	17,904	29,556	1,032,21
1960	3,128,296	(78 games)	NFL	40,106	67,325	3,195,62
	926,156	(56 games)	AFL	16,538	32,183	958,33
1959	3,140,000	(72 games)		43,617	57,545	3,197,54
1958	3,006,124	(72 games)		41,752	123,659	3,129,78
1957	2,836,318	(72 games)		39,393	119,579	2,955,89
1956	2,551,263	(72 games)		35,434	56,836	2,608,09
1955	2,521,836	(72 games)		35,026	85,693	2,607,52
1954	2,190,571	(72 games)		30,425	43,827	2,234,39
1953	2,164,585	(72 games)		30,064	54,577	2,219,16
1952	2,052,126	(72 games)		28,502	97,507	2,149,63
1951	1,913,019	(72 games)		26,570	57,522	1,970,54
1950	1,977,753	(78 games)		25,356	136,647	2,114,40
1949	1,391,735	(60 games)		23,196	27,980	1,419,71
1948	1,525,243	(60 games)		25,421	36,309	1,561,55
1947	1,837,437	(60 games)		30,624	66,268	1,903,70
1946	1,732,135	(55 games)		31,493	58,346	1,790,48
1945	1,270,401	(50 games)		25,408	32,178	1,302,57
1944	1,019,649	(50 games)		20,393	46,016	1,065,66
1943	969,128	(40 games)		24,228	71,315	1,040,44
1942	887,920	(55 games)		16,144	36,006	923,92
1941	1,108,615	(55 games)		20,157	55,870	1,164,48
1940	1,063,025	(55 games)		19,328	36,034	1,099,05
1939	1,071,200	(55 games)		19,476	32,279	1,103,47
1938	937,197	(55 games)		17,040	48,120	985,31
1937	963,039	(55 games)		17,510	15,878	978,91
1936	816,007	(54 games)		15,111	29,545	845,55
1935	638,178	(53 games)		12,041	15,000	653,17
1934	492,684	(60 games)		8,211	35,059	527,74

# Record

## NFL'S HIGHEST-SCORING WEEKENDS

Point Total	Date	Week of Season
859	Dec. 5, 8-9, 2013	14th
853	Sept. 17, 20-21, 2020	Second
844	Dec. 12, 15-16, 2013	15th
838	Jan. 3, 2021	17th
837	Nov. 20-24, 2008	12th
835	Sept. 24, 27-28, 2020	Third
830	Dec. 17, 19-21, 2020	15th
825	Dec. 22, 24-26, 2016	16th
817	Jan. 8-9, 2022	18th
813	Dec. 5, 8-9, 2019	14th
801	Oct. 7-11, 2021	Fifth
801	Sept. 27, Sept. 30-Oct. 1, 2018	Fourth



<sup>\*</sup>Players' 57-day strike reduced 224-game schedule to 126 games.

<sup>\*\*</sup>Players' 24-day strike reduced 224-game schedule to 210 games.

<sup>\*\*\*</sup>The Week 8 Miami at San Diego game is not included. The game was moved to Arizona due to the San Diego wildfires and tickets were distributed at no charge.

<sup>\*\*\*\*</sup>The Week 14 N.Y. Giants at Minnesota game is not included. The game was moved to Detroit due to a Minneapolis blizzard. Original game tickets were cross-honored at Ford Field. Remaining tickets were distributed at no charge.

<sup>\*\*\*\*\*</sup>The Week 12 N.Y. Jets at Buffalo game is not included. The game was moved to Detroit due to a Buffalo blizzard. %The 2020 season was played during the COVID-19 pandemic.

<sup>+</sup>The Week 1 Green Bay at New Orleans game was moved to Jacksonville due to Hurricane Ida. Paid attendance was 29,861.

@In 2022, the Week 11 Cleveland at Buffalo game was relocated to Detroit due to a Buffalo blizzard. Paid attendance was 52,186. Also, the Week 17 Buffalo at Cincinnati game was cancelled in the first quarter. Paid attendance is not included.

# History

Pro Football Hall of Fame, Enshrinee Biographies	334
Pro Football Hall of Fame, Enshrinees by Year of Induction	352
Chronology of Professional Football	353
Past NFL Standings	376
All-Time Team vs. Team Results	407
Super Bowl Standings/Most Valuable Players	495
Super Bowl Game Results/Game LV Summary	496
Playoff Game Summaries	498
Sunday Night Won-Loss Records	510
Monday Night Won-Loss Records	512
Monday Night Football Individual Records	514
International Games	516
Kickoff Weekend, NFL Opening	517
Thanksgiving Day Football Results	518
Thanksgiving Day Individual Records	521
Interconference Games	522
Walter Payton Award	523
Associated Press NFL Most Valuable Players	524
Associated Press Awards	526
Number-One Draft Choices	528
First-Round Selections	530





From its humble beginnings in 1963 to today, the Pro Football Hall of Fame has grown in both size and stature, now recognized worldwide as America's premier sports hall of fame. It's doubtful that even the most optimistic of those who led the drive to bring the Hall of Fame to Canton, Ohio, could have envisioned the successes it would realize

An exhiliarating museum and attraction, the Hall of Fame pays tribute to the talents and triumphs of pro football's great stars. Chronicled within the walls of the Hall of Fame are the stories and circumstances of play that bring to life words such as courage, dedication, vision, fair play, integrity and excellence.

The Pro Football Hall of Fame has welcomed over 10 million fans. Each year, visitors travel from each of the 50 states and from upwards of 70 foreign countries.

Today, the Hall reaches tens of millions of additional football fans each year through broad outreach such as nationally televised events, an in-depth website, educational and youth programs, social media, traveling exhibits, and special events held around the country.

The Pro Football Hall of Fame works collaboratively with the pro football family — the NFL and its 32 clubs, and other entities. The cooperative efforts of all these organizations have contributed greatly to the overall success of the Pro Football Hall of Fame. In turn, the Hall strives to serve as the best possible historical showplace and repository for pro football.

The Hall of Fame is a 501(c)(3) not-for-profit educational institution guided by its mission to "Honor the greater of the game, preserve its history, promote its values and celebrate excellence together."

A 49-member Selection Committee of media representatives elects new members to the Pro Football Hall of Fame. The year-round selection process culminates with the election of no fewer than four or no more than nine new members each year. An affirmative vote of 80 percent is needed for election.

The charter class of 17 enshrinees was elected in 1963

and the honor roll now stands at 371 (183 living as of May 31, 2023) with the election of a nine-man class in 2023.

#### ROSTER OF MEMBERS HERB ADDERLEY

Cornerback. 6-0, 205. Born in Philadelphia, Pa., June 8, 1939. Died Oct. 30, 2020. Michigan State. Inducted in 1980. 1961-69 Green Bay Packers, 1970-72 Dallas Cowboys. Highlights: 48 interceptions, seven touchdowns. Played in four Super Bowls, five Pro Bowls.

#### TROY AIKMAN

Quarterback. 6-4, 219. Born in West Covina, Calif., Nov. 21, 1966. Oklahoma, UCLA. Inducted in 2006. 1989-2000 Dallas Cowboys. Highlights: His 90 wins in 1990s made him winningest quarterback in that decade. Led Cowboys to three Super Bowl wins. Passed for 32,942 yards, 165 touchdowns. Named to six Pro Bowls.

#### GEORGE ALLEN

Coach. Born in Detroit, Mich., April 29, 1918. Died Dec. 31, 1990. Alma College, Eastern Michigan, Marquette, Michigan. Inducted in 2002. 1966-70 Los Angeles Rams, 1971-77 Washington Redskins. Highlights: 118-54-5 overall record. Never suffered a losing season, and ranked 10th in coaching victories at time of retirement.

## LARRY ALLEN

Guard-tackle. 6-3, 325. Born in Los Angeles, Califi., Nov. 27, 1971. Inducted in 2013. 1994-2005 Dallas Cowboys, 2006-07 San Francisco 49ers. Highlights: Named first-team All-Pro seven straight seasons. Elected to 11 Pro Bowls. Member of NFL's All-Decade Teams of 1990s and 2000s.

## MARCUS ALLEN

Running back. 6-2, 210. Born in San Diego, Califr, March 26, 1960. Southern California. Inducted in 2003. 1982-92 Los Angeles Raiders, 1993-97 Kansas City Chiefs. Highlights: First player in NFL history to tally 10,000 rushing yards and 5,000 receiving yards. MVP, Super Bowl XVIII.

#### LANCE ALWORTH

Wide receiver. 6-0, 184. Born in Houston, Texas, Aug. 3, 1940. Arkansas. Inducted in 1978. 1962-70 San Diego Chargers, 1971-72 Dallas Cowboys. Highlights: 542 receptions for 10,266 yards, 85 touchdowns. All-AFL seven times, seven All-Star games.

## MORTEN ANDERSEN

Kicker. 6-2, 218. Born in Struer, Denmark, Aug. 19, 1960. Michigan State. Inducted in 2017-1982-94 New Orleans Saints, 1995-2000, 2006-07 Atlanta Falcons, 2001 New York Giants, 2002-03 Kansas City Chiefs, 2004 Minnesota Vikings. Highlights: Set NFL records for career points (2,544), most field goals (565), games played (382).

#### DOUG ATKINS

Defensive end. 6-8, 275. Born in Humboldt, Tenn., May 8, 1930. Tennessee. Died Dec. 30, 2015. Inducted in 1982. 1953-54 Cleveland Browns, 1955-66 Chicago Bears, 1967-69 New Orleans Saints. Highlights: Eight Pro Bowls, All-NFL four times. Played for 17 years, 205 games.

## STEVE ATWATER

Safety. 6-3, 218. Born in Chicago, III., Oct. 28, 1966. Arkansas. Inducted in 2020. 1989-98 Denver Broncos, 1999 New York Jets. Highlights: Totaled more than 1,000 career tackles. 24 career interceptions. Voted to eight Pro Bowls.

## MORRIS (RED) BADGRO

End. 6-0, 190. Born in Orillia, Wash., Dec. 1, 1902. Died July 13, 1998. Southern California. Inducted in 1981. 1927-28 New York Yankees, 1930-35 New York Giants, 1936 Brooklyn Dodgers. Highlights: First- or second-team All-NFL four times Scored first touchdown in NFL Championship Game series.

## CHAMP BAILEY

Cornerback. 6-0, 192 Born in Fort Campbell, Ky., June 22, 1978. Georgia. Inducted in 2019. 1999-2003 Washington Redskins, 2004-13 Denver Broncos. Highlights: Amassed 52 career interceptions returned for 464 yards and four TDs. Voted to 12 Pro Bowls.

#### RONDÉ BARBER

Cornerback-Safety. 5-10, 186. Born April 7, 1975, in Montgomery County, Va. Virginia. Inducted in 2023. 1997-2012 Tampa Bay Buccaneers. Highlights: Only player in NFL history with a least 45 interceptions and 25 sacks. Three-time All-Pro. Selected to five Pro Bowls. Member of NFL's All-Decade Team of the 2000s.

#### LEM BARNEY

Cornerback. 6-0, 190. Born in Gulfport, Miss., Sept. 8, 1945. Jackson State. Inducted in 1992. 1967-77 Detroit Lions. Highlights: 56 interceptions for 1,077 yards, 11 touchdowns (7 defensive, 4 special teams). Seven Pro Bowls, All-NFL/NFC four times.

#### **CLIFF BATTLES**

Halfback. 6-1, 195. Born in Akron, Ohio, May 1, 1910. Died April 28, 1981. West Virginia Wesleyan. Inducted in 1968. 1932 Boston Braves, 1933-36 Boston Redskins, 1937 Washington Redskins. Highlights: NFL rushing champion 1932, 1937. First to gain more than 200 yards in a game, 1933.

## SAMMY BAUGH

Quarterback. 6-2, 180. Born in Temple, Texas, March 17, 1914. Died Dec. 17, 2008. TCU. Inducted in 1963. 1937-52 Washington Redskins. Highlights: Charter enshrinee. Sixtime NFL passing, punting, interception champ, 1943.

#### **BOBBY BEATHARD**

Contributor. Born in Zanesville, Ohio, Jan. 24, 1937. Died Jan. 30, 2023. Cal Poly-San Luis Obispo. Inducted in 2018. 1966-67 Kansas City Chiefs, 1968-71 Atlanta Falcons, 1972-77 Miami Dolphins, 1978-88 Washington Redskins, 1990-99 San Diego Chargers. Highlights: Noted for his adept eye for talent. Integral part of Miami's first two Super Bowl teams. As Redskins general manager, team made five playoff appearances in six-season span, including two Super Bowl titles. Guided San Diego to first Super Bowl appearance.





#### **CHUCK BEDNARIK**

Center-linebacker. 6-3, 230. Born in Bethlehem, Pa., May 1, 1925. Died March 21, 2015. Pennsylvania. Inducted in 1967. 1949-62 Philadelphia Eagles. Highlights: Eight Pro Bowls. Missed three games in 14 years. Named NFL all-time center, 1969.

#### RERT RELL

Team owner. Commissioner. Born in Philadelphia, Pa., Feb. 25, 1895. Died Oct. 11, 1959. Pennsylvania. Inducted in 1963. 1933-40 Philadelphia Eagles, 1941-42 Pittsburgh Steelers, 1943 Phil-Pitt, 1944 Card-Pitt, 1945-46 Pittsburgh Steelers. Commissioner, 1946-59. Highlights: Charter enshrinee. Built NFL image as commissioner, 1946-1959. Set up long-term television policies.

#### **BOBBY BELL**

Linebacker. 6-4, 225. Born in Shelby, N.C., June 17, 1940. Minnesota. Inducted in 1983. 1963-74 Kansas City Chiefs. Highlights: 26 interceptions. All-AFL/AFC eight times. Nine career touchdowns, one on onside-kick return.

## RAYMOND BERRY

End. 6-2, 187. Born in Corpus Christi, Texas, Feb. 27, 1933. Southern Methodist Inducted in 1973. 1955-67 Baltimore Colts. Highlights: 631 receptions for 9,275 yards, 68 touchdowns. Set NFL title game mark with 12 catches for 178 yards, 1958.

# **ELVIN BETHEA**

Defensive end. 6-2, 260. Born in Trenton, N.J., March 1, 1946. North Carolina A&T. Inducted in 2003. 1968-83 Houston Oilers. Highlights: Led team in sacks six times. Elected to eight Pro Bowls. Played for 16 years, 210 games.

# JEROME BETTIS

Running back. 5-11, 243. Born in Detroit, Mich., Feb. 16, 1972. Notre Dame. Inducted in 2015. 1993-95 Los Angeles/St. Louis Rams, 1996-2005 Pittsburgh Steelers. Highlights: Ranked fifth all-time with 13,662 career rushing yards at retirement. Voted to six Pro Bowls.

#### CHARLES W. BIDWILL SR.

Team owner. Born in Chicago, III., Sept. 16, 1895. Died April 19, 1947. Loyola of Chicago. Inducted in 1967. 1933-43 Chicago Cardinals, 1944 Card-1945-47 Chicago Cardinals. Highlights: Guiding light for NFL during depression years. Built famous "Dream Backfield."

## FRED BILETNIKOFF

Wide receiver. 6-1, 190. Born in Erie, Pa., Feb. 23, 1943. Florida State. Inducted in 1988. 1965-78 Oakland Raiders. Highlights: 589 receptions for 8,974 yards, 76 touchdowns. 40 catches 10 straight years. MVP, Super Bowl XI.

#### GEORGE BLANDA

Quarterback-kicker. 6-2, 215. Born in Youngwood, Pa., Sept. 17, 1927. Died Sept. 27, 2010. Kentucky. Inducted in 1981. 1949-58 Chicago Bears, 1950 Baltimore Colts, 1960-66 Houston Oilers, 1967-75 Oakland Raiders. Highlights: 2,002 career points. 26-season, 340game career longest in NFL history at retirement.

## MEL BLOUNT

Cornerback. 6-3, 205. Born in Vidalia, Ga., April 10, 1948. Southern University. Inducted in 1989. 1970-83 Pittsburgh Steelers. Highlights: 57 interceptions for 736 yards. NFL defensive MVP, 1975. Started in four Super Bowl victories.

TONY BOSELLI Tackle. 6-7, 324. Born in Modesto, California, April 17, 1972. Southern California. Inducted in 2022. 1995-2001 Jacksonville Jaguars. Highlights: Anchored offensive line that helped team to four straight playoff appearances from 1996-99. Named First-Team All-Pro three consecutive seasons. Selected to the NFL's All-Decade Team of the 1990s despite only playing in half of the decade

#### PAT BOWLEN

Team owner. Born in Prairie du Chien, Wis., Feb. 18, 1944. Died June 13, 2019. Oklahoma. Inducted in 2019. 1984-2019 Denver Broncos. Highlights: Shaped the Broncos into one of the most storied franchises in NFL history. More than 350 victories, seven Super Bowl appearances during his ownershin

#### TERRY BRADSHAW

Quarterback. 6-3, 210. Born in Shreveport, La., September 2, 1948. Louisiana Tech. Inducted in 1989. 1970-83 Pittsburgh Steelers. Highlights: 27,989 yards passing, 212 touch-downs. MVP in Super Bowls XIII, XIV.

## CLIFF BRANCH

Wide Receiver. 5-11, 170. Born in Houston, Texas, Aug. 1, 1948. Died Aug. 3, 2019. Warton County (Texas) Junior College; Colorado. Inducted in 2022. 1972-85 Oakland/Los Angeles Raiders. **Highlights**: Career stats include 501 catches for 8,685 yards and 67 touchdowns in 182 regular-season games. Three Super Bowl appearances - XI, XV and XVIII - with a victory in each.

## GIL BRANDT

Contributor. Born in Milwaukee, Wis., March 4, 1933. Wisconsin. Inducted in 2019. 1960-88 Dallas Cowboys, 1995-present National Football League. Highlights: Developed innovative scouting and management of personnel systems. Built Cowboys roster, which had winning records in 20 consecutive seasons. Serves as resident historian for NFL.com.

## ROBERT BRAZILE

Linebacker. 6-4, 241. Born in Mobile, Ala., Feb. 7, 1953. Jackson State. Inducted in 2018. 1975-84 Houston Oilers. Hiahliahts: Defensive Rookie of the Year, 1975. All-Pro five straight seasons, 1976-1980. Selected to seven Pro Bowls. Named to NFL's All-Decade Team of 1970s.

## DERRICK BROOKS

Linebacker. 6-0, 232. Born in Pensacola, Fla., April 18, 1973. Florida State. Inducted in 2014. 1995-2008 Tampa Bay Buccaneers. Highlights: Never missed a game. NFL Defensive Player of the Year in 2002. Named to NFL's All-Decade Team of 2000s.

## BOB (BOOMER) BROWN

Tackle. 6-4, 280. Born in Cleveland, Ohio, Dec. 8, 1941. Nebraska. Inducted in 2004. 1964-68 Philadelphia Eagles, 1969-70 Los Angeles Rams, 1971-73 Oakland Raiders. Highlights: All-NFL seven of 10 seasons, six Pro Bowls. Named to 1960s All-Decade Team.

#### JIM BROWN

Fullback. 6-2, 228. Born in St. Simons, Ga., Feb. 17, 1936. Died May 18, 2023. Syracuse. Inducted in 1971. 1957-65 Cleveland Browns. Highlights: 12,312 yards rushing, 756 points. Led NFL rushers eight years. Nine consecutive Pro Bowls

## PAUL BROWN

Coach. Born in Norwalk, Ohio, Sept. 7, 1908. Died Aug. 5, 1991. Miami (Ohio). Inducted in 1967. 1946-49 Cleveland Browns (AAFC), 1950-62 Cleveland Browns. Highlights: Built Cleveland dynasty with 167-53-8 record, four AAFC titles, three NFL crowns. Returned to coaching with Cincinnati Bengals after induction, 1968-75.

#### ROOSEVELT BROWN

Tackle. 6-3, 255. Born in Charlottesville, Va., Oct. 20, 1932. Died June 9, 2004. Morgan State. Inducted in 1975. 1953-65 New York Giants. Highlights: All-NFL eight consecutive years, nine Pro Bowls. NFL's lineman of year, 1956.

## TIM BROWN

Wide receiver-kick returnerpunt returner. 6-0, 195. Born in Dallas, Texas, July 22, 1966. Notre Dame. Inducted in 2015. 1988-2003 Los Angeles/Oakland Raiders, 2004 Tampa Bay Buccaneers. Highlights: At retirement, 14,934 career receiving yards were second all-time; 1,094 receptions were third; and 100 touchdown catches were tied for third.





#### WILLIE BROWN

Cornerback. 6-1, 210. Born in Yazoo City, Miss., Dec. 2, 1940. Died Oct. 22, 2019. Grambling. Inducted in 1984. 1963-66 Denver Broncos, 1967-78 Oakland Raiders. Highlights: 54 interceptions for 472 yards. Scored on 75-yard interception in Super Bowl XI.

## ISAAC BRUCE

Wide receiver. 6-1, 184. Born in Ft. Lauderdale, Fla., Nov. 10, 1972. Memphis. Inducted in 2020. 1994-2007 Los Angeles/St. Louis Rams, 2008-09 San Francisco 49ers. Highlights: Career total 1,024 receptions for 15,208 yards and 91 TDs. 12 seasons with 50-or-more catches.

#### BUCK BUCHANAN

Defensive tackle. 6-7, 274. Born in Gainesville, Ala., Sept. 10, 1940. Died July 16, 1992. Grambling. Inducted in 1990. 1963-75 Kansas City Chiefs. **Highlights:** Led Chiefs defensive efforts in Super Bowl I, IV. Did not miss a game in 13 years.

## NICK BUONICONTI

Linebacker. 5-11, 220. Born in Springfield, Mass., Dec. 15, 1940. Died July 30, 2019. Notre Dame. Inducted in 2001. 1962-68 Boston Patriots, 1969-74, 1976 Miami Dolphins. Highlights: All-AFL/AFC eight times. Named to AFL's All-Time Team.

## DICK BUTKUS

Linebacker. 6-3, 245. Born in Chicago, Ill., Dec. 9, 1942. Illinois. Inducted in 1979. 1965-73 Chicago Bears. Highlights: All-NFL six years, eight consecutive Pro Bowls. 27 fumble recoveries.

## JACK BUTLER

Cornerback. 6-1, 200. Born in Pittsburgh, Pa., Nov. 12, 1927. Died May 11, 2013. St. Bonaventure. Inducted in 2012. 1951-59 Pittsburgh Steelers. Highlights: Retired as NFL's second all-time leading interceptor with 52 career picks, returned for 827 yards, four Trns. Named to four Pro Bowls and selected to the NFL's All-Decade Team of 1950s.

#### LEROY BUTLER

Safety. 6-0, 197. Born in Jack-sonville, Fla., July 19, 1968. Florida State. Inducted in 2022. 1990-2001 Green Bay Packers. Highlights: Started at strong safety in three consecutive NFC Championship Games and Super Bowls XXXI and XXXII. Career stats: 38 interceptions for 533 yards. 20.5 career sacks and one fumble recovery for a TD. Named to NFL's All-Decade Team of the 1990s.

#### EARL CAMPBELL

Running back. 5-11, 233. Born in Tyler, Texas, March 29, 1955. Texas. Inducted in 1991. 1978-84. Houston Oilers, 1984-85. New Orleans Saints. Highlights: 9,407 yards rushing, 74 touchdowns. 1,934 yards rushing in 1980, including four games with at least 200 yards.

## TONY CANADEO

Halfback. 5-11, 195. Born in Chicago, Ill., May 5, 1919. Died Nov. 29, 2003. Gonzaga. Inducted in 1974. 1941-44, 1946-52 Green Bay Packers. Highlights: Two-way player. Third player to rush for 1,000 yards in single season, 1949.

## HAROLD CARMICHAEL

Wide receiver. 6-8, 225. Born in Jacksonville, Fla., Sept. 22, 1949. Southern University, Inducted in 2020. 1971-83 Philadelphia Eagles, 1984 Dallas Cowboys. Highlights: Career stats: 590 receptions for 8,985 yards, 79 TDs. Registered 40-ormore catches in nine straight seasons. Selected to four Pro Bowls.

## JOE CARR

NFL president. Born in Columbus, Ohio, Oct. 23, 1879. Died May 20, 1939. Did not attend college. Inducted in 1963. President, 1921-39 National Football League. Highlights: Charter enshrinee. NFL co-organizer, 1920. Introduced standard player contract.

## HARRY CARSON

Linebacker. 6-2, 237. Born in Florence, S.C., Nov. 26, 1953. South Carolina State. Inducted in 2006. 1976-88 New York Giants. Highlights: 11 career interceptions. Named to nine Pro Bowls. Named first- or second-team All-NFL six times.

#### CRIS CARTER

Wide receiver. 6-3, 202. Born in Troy, Ohio, Nov. 25, 1965. Inducted in 2013. 1987-89 Philadelphia Eagles, 1990-2001 Minnesota Vikings, 2002 Miami Dolphins. Highlights: Recordel eight straight 1,000-yard seasons. Career statistics include 1,101 receptions for 13,899 yards and 130 TD catches. Elected to eight Pro Bowls. Named to NFL's All-Decade Team of 1990s.

## DAVE CASPER

Tight end. 6-4, 240. Born in Bemidji, Minn., Feb. 2, 1952. Notre Dame. Inducted in 2002. 1974-80 Oakland Raiders, 1980-83 Houston Oilers, 1983 Minnesota Vikings, 1984 Los Angeles Raiders. Highlights: 378 receptions for 5,216 yards, 52 touchdowns. Five consecutive Pro Bowls.

## **GUY CHAMBERLIN**

End. Coach. 6-2, 196. Born in Blue Springs, Neb., Jan. 16, 1894. Died April 4, 1967. Nebraska. Inducted in 1965. 1919 Canton Bulldogs, 1920-21 Decatur Staleys/Chicago Staleys, player-coach 1922-23 Canton Bulldogs, 1925-26 Frankford Yellowjackets, 1927-28 Chicago Cardinals. Highlights: Player-coach of four NFL championship teams. Six-year coaching record of 58-16-7.

## JACK CHRISTIANSEN

Safety. 6-1, 185. Born in Sublette, Kan., Dec. 20, 1928. Died June 29, 1986. Colorado State. Inducted in 1970. 1951: 46 Detroit Lions. Highlights: 46 interceptions. NFL interception leader, 1953, 1957. Eight punt returns for touchdowns.

#### EARL (DUTCH) CLARK

Quarterback. 6-0, 185. Born in Fowler, Colo., Oct. 11, 1906. Died Aug. 5, 1978. Colorado College. Inducted in 1963. 1931-32 Portsmouth Spartans, 1934-38 Detroit Lions. Highlights: Charter enshrinee. NFL scoring champion three years. Led Lions to 1935 NFL title.

#### GEORGE CONNOR

Tackle-linebacker. 6-3, 240. Born in Chicago, Ill., Jan. 21, 1925. Died March 31, 2003. Holy Cross, Notre Dame. Inducted in 1975. 1948-55 Chicago Bears. Highlights: All-NFL at three positions: T, DT, LB. All-NFL five years. Played in first four Pro Bowls.

## JIMMY CONZELMAN

Quarterback. Coach. Team owner. 6-0, 180. Born in St. Louis, Mo., March 6, 1898. Died July 31, 1970. Washington of St. Louis. Inducted in 1964. 1920 Decatur Staleys, 1921-22 Rock Island Independents, 1922-24 Milwaukee Badgers; ownercoach 1925-26 Detroit Panthers; player-coach 1927-29. coach 1930 Providence Steam Roller; coach 1940-42, 1946-48 Chicago Cardinals. Highlights: Player-coach of four NFL teams in 1920s. Coached Cardinals to 1947 NFL crown.

#### DON CORYELL

Coach. Born Oct. 17, 1924, in Seattle. Died July 1, 2010. Washington. Inducted in 2023. 1973-77 St. Louis Cardinals, 1978-86 San Diego Chargers. Highlights: In 1974, earned AP NFL Coach of the Year as well as UPI and PFWA NFC Coach of the Year. Won 100 games at both collegiate (127-24-3) and professional (114-89-1) levels.

#### JIMBO COVERT

Tackle. 6-4, 277. Born in Conway, Pa., March 22, 1960, Pittsburgh. Inducted in 2020. 1983-90 Chicagoars. Highlights: Paved the way for a 1,000-yard rusher every season but one. Named Offensive Lineman of the Year, 1986.

#### BILL COWHER

Coach. Born in Pittsburgh, Pa., May 8, 1957. North Carolina State. Inducted in 2020. 1992-2006 Pittsburgh Steelers. Highlights: Led Pittsburgh to two Super Bowl appearances with a victory over the Seattle Seahawks in Super Bowl XL. Overall record: 161-99-1, 619.





#### LOU CREEKMUR

Tackle-guard. 6-4, 255. Born in Hopelawn, N.J., Jan. 22, 1927. Died July 5, 2009. William & Mary. Inducted in 1996. 1950-59 Detroit Lions. Highlights: All-NFL six times, twice at guard and four times at tackle. Selected to eight Pro Bowls and played on three NFL championship teams.

## LARRY CSONKA

Running back. 6-3, 235. Born in Stow, Ohio, Dec. 25, 1946. Syracuse. Inducted in 1987. 1968-74, 1979 Miami Dolphins, 1976-78 New York Giants. Highlights: 8,081 yards rushing, 68 TDs. MVP Super Bowl VIII. Only 21 fumbles in 1,891 carries and 106 receptions.

## **CURLEY CULP**

Defensive tackle. 6-2, 265. Born in Yuma, Ariz., March 10, 1946. Died Nov. 27, 2021. Arizona State. Inducted in 2013. 1968-74 Kansas City Chiefs, 1974-80 Houston Oilers, 1980-81 Detroit Lions. Highlights: Started in three AFL/AFC Championship Games and Super Bowl IV. Named to six Pro Bowls. Defensive Player of the Year in 1975.

## AL DAVIS

Coach-commissioner-team owner. Born in Brockton, Mass., July 4, 1929. Died Oct. 8, 2011. Wittenberg, Syracuse. Inducted in 1992. 1963-81, 1995-2011 Oakland Raiders, 1982-94 Los Angeles Raiders, 1966 American Football League. Highlights: Only person to serve in pros as personnel assistant, scout, assistant coach, head coach, general manager, commissioner, team owner/CEO.

#### TERRELL DAVIS

Running Back. 5-11, 206. Born in San Diego, Calif., Oct. 28, 1972. Long Beach State, Georgia. Inducted in 2017. 1995-2001 Denver Broncos. Highlights: Three-time All-Pro selection. Rushed for 7,607 yards, 60 TDs in just 78 career games. Rushed for 2,008 yards in 1998 to earn NFL MVP. Super Bowl MVP, XXXII.

#### WILLIE DAVIS

Defensive end. 6-3, 245. Born in Lisbon, La., July 24, 1934. Died April 15, 2020. Grambling. Inducted in 1981. 1958-59 Cleveland Browns, 1960-69 Green Bay Packers. Highlights: All-NFL five seasons, five Pro Bowls. Did not miss game in 12-year career.

## **BRIAN DAWKINS**

Safety. 5-11, 200. Born in Jacksonville, Fla., Oct. 13, 1973. Clemson. Inducted in 2018. 1996-2008 Philadelphia Eagles, 2009-11 Denver Broncos. Highlights: Eagles' Defensive MVP five times. All-Pro five seasons. Nine Pro Bowls. Voted to the NFL's All-Decade Team of the 2000s. Intercepted pass in 15 straight seasons.

## DERMONTTI DAWSON

Center. 6-2, 288. Born in Lexington, Ky., June 17, 1965. Kentucky. Inducted in 2012. 1988-2000 Pittsburgh Steelers. Highlights: Played in 170 straight games. First-team All-Pro in six consecutive seasons. Voted to seven straight Pro Bowls. Member of the NFL's All-Decade Team of the 1990s.

#### LEN DAWSON

Quarterback. 6-0, 190. Born in Alliance, Ohio, June 20, 1935. Died Aug. 24, 2022. Purdue. Inducted in 1987. 1957-59 Pittsburgh Steelers, 1960-61 Cleveland Browns, 1962 Dallas Texans, 1963-75 Kansas City Chiefs. Highlights: 28,711 yards passing, 239 TDs. Four AFL passing crowns. MVP, Super Bowl IV.

## FRED DEAN

Defensive end. 6-3, 230. Born in Arcadia, La., Feb. 24, 1952. Died Oct. 14, 2020. Louisiana Tech. Inducted in 2008. 1975-81 San Diego Chargers, 1981-85 San Francisco 49ers. Highlights: Had career-high 17.5 sacks in 1983. Played on two Super Bowl championship teams with 49ers (XVI, XIX).

# EDWARD DEBARTOLO JR.

Team owner. Born in Youngstown, Ohio, Nov. 6, 1946. Notre Dame. Inducted 2016. 1977-2000 San Francisco 49ers. Highlights: 49ers averaged 13 wins per season, including playoffs, from 1981-98 (not including strike-shortened 82 season). 49ers were first team to win five Super Bowls.

#### JOE DELAMIELLEURE

Guard. 6-3, 254. Born in Detroit, Mich., March 16, 1951. Michigan State. Inducted in 2003. 1973-79, 1985 Buffalo Bills, 1980-84 Cleveland Browns. Highlights: Selected All-Pro and All-AFC six consecutive times, 1975-1980. Named to six Pro Bowls. Played 13 years, 185 games.

## RICHARD DENT

Defensive end. 6-5, 265. Born in Atlanta, Ga., Dec. 13, 1960. Tennessee State. Inducted in 2011. 1983-93, 1995 Chicago Bears, 1994 San Francisco 49ers, 1996 Indianapolis Colts, 1997 Philadelphia Eagles. Highlights: Named MVP of Super Bowl XX. Had double-digit sack totals 10 times. Recorded 137.5 career sacks, third most at time of retirement. Named first- or second-team All-NFL four times, voted to four Pro Bowls.

#### ERIC DICKERSON

Running back. 6-3, 220. Born in Sealy, Texas, Sept. 2, 1960. Southern Methodist. Inducted in 1999. 1983-87 Los Angeles Rams, 1987-91 Indianapolis Colls, 1992 Los Angeles Raiders, 1993 Atlanta Falcons. Highlights: Rushed for 13,259 career yards, including an NFL record 2,105 yards in 1984. All-Pro five times, six Pro Bowls.

## DAN DIERDORF

Tackle. 6-3, 290. Born in Canton, Ohio, June 29, 1949. Michigan. Inducted in 1996. 1971-1983 St. Louis Cardinals. Highlights: All-Pro five times, played in six Pro Bowls, named NFL's best blocker three times.

#### **BOBBY DILLON**

Safety. 6-1, 180. Born in Temple, Texas, Feb. 23, 1930. Died Aug. 22, 2019. Texas. Inducted in 2020. 1952-59 Green Bay Packers. Highlights: 52 career interceptions for 976 yards and five TDs. First-Team All-NFL five straight seasons, 1954-58. Registered nine interceptions three times (1953, 1955, 1957).

#### MIKE DITKA

Tight end. 6-3, 225. Born in Carnegie, Pa., Oct. 18, 1939. Pittsburgh. Inducted in 1988. 1961-66 Chicago Bears, 1967-68 Philadelphia Eagles, 1969-72 Dallas Cowboys. Highlights: 427 receptions for 5,812 yards, 43 touchdowns. First tight end selected to Hall of Fame. Five consecutive Pro Bowls

## CHRIS DOLEMAN

Defensive end-linebacker. 6-5, 270. Born in Indianapolis, Ind., Oct. 16, 1961. Died Jan. 26 2020. Pittsburgh. Inducted in 2012. 1985-93, 1999 Minnesota Vikings, 1994-95 Atlanta Falcons, 1996-98 San Francisco 49ers. **Highlights:** Career sack total of 150.5 was fourth best all-time at retirement. Recorded 10-or-more sacks in a season eight times. Led NFL with 21 sacks, 1989, one short of season record at time. Voted to eight Pro Bowls.

## ART DONOVAN

Defensive tackle. 6-3, 265.
Born in Bronx, N.Y., June 5, 1925. Died Aug. 4, 2013.
Boston College. Inducted in 1968. 1950 Baltimore Colts, 1951 New York Yanks, 1952
Dallas Texans, 1953-61 Baltimore Colts. Highlights: Five Pro Bowls. Vital part of Baltimore's climb to powerhouse status in 1950s.

## TONY DORSETT

Running back. 5-11, 184. Born in Rochester, Pa., April 7, 1954. Pittsburgh. Inducted in 1994. 1977-87 Dallas Cowboys, 1988 Denver Broncos. Highlights: 12,739 yards rushing, 398 receptions, 91 touchdowns. Ran record 99 yards for touchdown vs. Minnesota, Jan., 1983.

## JOHN (PADDY) DRISCOLL

Quarterback. 5-11, 160. Born in Evanston, Ill., Jan. 11, 1895. Died June 29, 1968. Northwestern. Inducted in 1965. 1919 Hammond Pros, 1920 Decatur Staleys, 1920-25 Chicago Cardinals, 1926-29 Chicago Bears. Highlights: All-NFL seven times. Drop-kicked record four field goals in one game, 1925.





#### BILL DUDLEY

Halfback. 5-10, 182. Born in Bluefield, Va., Dec. 24, 1921. Died Feb. 4, 2010. Virginia. Inducted in 1966. 1942, 1945-46 Pittsburgh Steelers, 1947-49 Detroit Lions, 1950-51, 1953 Washington Redskins. Highlights: Won NFL rushing, interception, punt-return titles, 1946. All-NFL 1942, 1946 and 1947.

#### TONY DUNGY

Coach. Born in Jackson, Mich., Oct. 6, 1955. Minnesota. Inducted in 2016. 1996-2001 Tampa Bay Buccaneers, 2002-08 Indianapolis Colts. Highlights: First African American head coach to win Super Bowl. Overall record as head coach: 148-79-0.

## KENNY EASLEY

Safety. 6-3, 206. Born in Chesapeake, Va., Jan. 15, 1959. UCLA. Inducted in 2017. 1981-87 Seattle Seahawks. Highlights: Named Defensive Player of the Year in 1984. All-Pro four straight seasons, 1982-85. Career stats: 32 interceptions, 538 yards and three TDs.

## ALBERT GLEN (TURK) EDWARDS

Tackle. 6-2, 260. Born in Mold, Wash., Sept. 28, 1907. Died Jan. 12, 1973. Washington State. Inducted in 1969. 1932 Boston Braves, 1933-36 Boston Redskins, 1937-40 Washington Redskins. Highlights: All-NFL 1932-34, 1936, 1937. Steamrolling blocker, smothering tackler

#### CARL ELLER

Defensive end. 6-6, 247. Born in Winston-Salem, N.C., Jan. 25, 1942. Minnesota. Inducted in 2004. 1964-78 Minnesota Vikings, 1979 Seattle Seahawks. Highlights: Fixture on Vikings: "Purple People Eaters" defensive line, All-Pro five times, elected to six Pro Bowls.

## JOHN ELWAY

Quarterback. 6-3, 215. Born in Port Angeles, Wash., June 28, 1960. Stanford. Inducted in 2004. 1983-98 Denver Broncos. **Highlights**: Passed for 51,475 yards, 300 touchdowns. Named to nine Pro Bowls. NFL MVP, 1987; MVP, Super Bowl XXXIII.

#### WEEB EWBANK

Coach. Born in Richmond, Ind., May 6, 1907. Died Nov. 17, 1998. Miami (Ohio). Inducted in 1978. 1954-62 Baltimore Colts, 1963-73 New York Jets. Highlights: Only coach to win championships in both NFL, AFL. Led both Colts (1958 and 1959) and Jets (1968) to championships.

## ALAN FANECA

Guard. 6-4, 322. Born in New Orleans, La., Dec. 7, 1976. LSU. Inducted in 2021. 1998-2007 Pittsburgh Steelers, 2008-09 New York Jets, 2010 Arizona Cardinals. Highlights: Named All-Pro (first team) six times and second team in 2003 and 2008. All-AFC seven consecutive seasons, 2001-07. Selected to nine consecutive Pro Bowls. Named to NFL's All-Decade Team of the 2000s.

## MARSHALL FAULK

Running back. 5-10, 208. Born in New Orleans, La., Feb. 26, 1973. San Diego State. Inducted in 2011. 1994-98 Indianapolis Colts, 1999-2005 St. Louis Rams. Highlights: Became second player to eclipse 1,000 yards in rushing and receiving in same season when he set then-record for yards from scrimmage, 1999. NFL's Myr in 2000. Rushed for 1,000 yards in seven of first eight seasons.

#### **BRETT FAVRE**

Quarterback. 6-2, 225. Born in Gulfport, Miss., Oct. 10, 1969. Southern Mississippi. Inducted in 2016. 1991 Atlanta Falcons, 1992-2007 Green Bay Packers, 2008 New York Jets, 2009-10 Minnesota Vikings. Highlights: Retired as NFL's all-time leading passer (6,300 completions; 10,169 attempts; 71,838 yards; 508 TDs). Three league MVP awards.

## TOM FEARS

End. 6-2, 215. Born in Guadalajara, Mexico, Dec. 3, 1922. Died Jan. 4, 2000. Santa Clara, UCLA. Inducted in 1970. 1948-56 Los Angeles Rams. Highlights: 400 receptions for 5,397 yards, 38 touchdowns. Led NFL receivers in each of first threeseasons. Had then-record 18 receptions in single game.

#### JIM FINKS

Administrator. Born in St. Louis, Mo., Aug. 31, 1927. Died May 8, 1994. Tulsa. Inducted 1995. 1964-73 Minnesota Vikings, 1974-82 Chicago Bears, 1986-93 New Orleans Saints. Highlights: Developed Vikings, Bears, Saints—all teams with losing records—into winners.

#### RAY FLAHERTY

Coach. Born in Spokane, Wash., Sept. 1, 1903. Died July 19, 1994. Gonzaga. Inducted in 1976. 1936-42 Boston/Washington Redskins, 1946-48 New York Yankees (AAFC). 1949 Chicago Hornets (AAFC). Highlights: 82-41-5 coaching record. Introduced screen pass in 1937 title game and platoon system

## TOM FLORES

Coach. Born in Fresno, Calif., March 21, 1937. Fresno City Junior College, Pacific. Inducted in 2021. 1979-87 Oakland/Los Angeles Raiders, 1992-94 Seattle Seahawks. Highlights: Regular-season record: 97-87-0. Postseason record: 8-3. Overall record: 105-90-0. Guided Raiders to two Super Bowl championships (XV, XVIII). Named AFC Coach of the Year, 1982.

#### LEN FORD

Defensive end. 6-4, 260. Born in Washington, D.C., Feb. 18, 1926. Died March 14, 1972. Morgan State, Michigan. Inducted in 1976. 1948-49 Los Angeles Dons (AAFC), 1950-57 Cleveland Browns, 1958 Green Bay Packers. Highlights: All-NFL five times, four Pro Bowls. Recovered 20 opponents' fumbles.

## DAN FORTMANN

Guard. 6-0, 210. Born in Pearl River, N.Y., April 11, 1916. Died May 23, 1995. Colgate. Inducted in 1965. 1936-43 Chicago Bears. Highlights: At 20, became youngest starter in NFL. First- or second-team All-NFL every season of career.

#### DAN FOUTS

Ouarterback. 6-3, 210. Born in San Francisco, Calif., June 10, 1951. Oregon. Inducted in 1993. 1973-87 San Diego Chargers. Highlights: 43,040 passing yards, 254 touchdowns. Six Pro Bowls, NFL MVP, 1982.

#### BENNY FRIEDMAN

Quarterback. 5-10, 183. Born in Cleveland, Ohio, March 18, 1905. Died Nov. 23, 1982. Michigan. Inducted in 2005. 1927 Cleveland Bulldogs, 1928 Detroit Wolverines, 1929-31 New York Giants, 1932-34 Brooklyn Dodgers. Highlights: NFL's first great passer. Set league mark with 20 TDs in T929. Led NFL in TD passes each of his first four seasons.

#### FRANK GATSKI

Center. 6-3, 240. Born in Farmington, W.Va., March 18, 1919. Marshall, Auburn. Died Nov. 22, 2005. Inducted in 1985. 1946-49 Cleveland Browns (AAFC), 1950-56 Cleveland Browns, 1957 Detroit Lions. Highlights: Never missed game in high school, college or pro football. Played 11 championship games, winning eight.

#### **BILL GEORGE**

Linebacker. 6-2, 230. Born in Waynesburg, Pa., Oct. 27, 1929. Died Sept. 30, 1982. Wake Forest. Inducted in 1974. 1952-65 Chicago Bears, 1966 Los Angeles Rams. Highlights: All-NFL eight years. Eight consecutive Pro Bowls. 14 years of service, longest of any Bears player.

#### JOE GIBBS

Coach. Born in Mocksville, N.C., Nov. 25, 1940. Cerritos J.C., San Diego State. Inducted in 1996. 1981-92 Washington Redskins. Also Washington head coach following induction, 2004-07. Highlights: 154-94-0 record in regular season, 17-7 in postseason, including four Super Bowls—winning three. Won 10-plus games nine times.

## FRANK GIFFORD

Halfback. 6-1, 195. Born in Santa Monica, Callf., Aug. 16, 1930. Died Aug. 9, 2015. Southern California. Inducted in 1977. 1952-60, 1962-64 New York Giants. Highlights: Starred on both offense and defense. Named to eight Pro Bowls. 1956 NFL player of the year.





#### SID GILLMAN

Coach. Born in Minneapolis, Minn., Oct. 26, 1911. Died Jan. 3, 2003. Ohio State. Inducted in 1983. 1955-59 Los Angeles Rams, 1960-69, 1971 Los Angeles/San Diego Chargers, 1973-74 Houston Oilers. Highlights: 123-104-7 coaching record. First to win division titles in both NFL, AFL.

## TONY GONZALEZ

Tight End. 6-5, 250. Born in Torrance, Calif., Feb. 27, 1976. California. Inducted in 2019. 1997-2008 Kansas City Chiefs, 2009-13 Atlanta Falcons. Highlights: 14 seasons with 70-ormore catches. Ranked behind only Jerry Rice in career receptions at induction. Career statistics: 1,325 receptions for 15,127 yards, 111 TDs. Voted to 14 Pro Bowls.

## OTTO GRAHAM

Ouarterback. 6-1, 195. Born in Waukegan, Ill., Dec. 6, 1921. Died Dec. 17, 2003. Northwestern. Inducted in 1965. 1946-49 Cleveland Browns (AAFC), 1950-55 Cleveland Browns. Highlights: 23,584 passing yards, 174 touchdowns. Guided Browns to 10 division or league crowns in 10 years.

## HAROLD (RED) GRANGE

Halfback. 6-0, 185. Born in Forksville, Pa., June 13, 1903. Died Jan. 28, 1991. Illinois. Inducted in 1963. 1925, 1929-34 Chicago Bears, 1926 New York Yankees (AFL), 1927 New York Yankees. Highlights: Charter enshrinee. Nicknamed "Galloping Ghost." Name produced first huge pro football crowds.

#### **BUD GRANT**

Coach. Born in Superior, Wis., May 20, 1927. Died March 11, 2023. Minnesota. Inducted in 1994. 1967-83, 1985 Minnesota Vikings. **Highlights**: 168-108-5 coaching record. Led Vikings to 11 division championships, four Super Bowls.

#### DARRELL GREEN

Cornerback. 5-8, 176. Born in Houston, Texas, Feb. 15, 1960. Texas A&I. Inducted in 2008. 1983-2002 Washington Redskins. Highlights: 54 interceptions, 621 yards, six TDs. Played 20 seasons. Recorded interception in NFL record 19 straight seasons. Selected to seven Pro Bowls.

## JOE GREENE

Defensive tackle. 6-4, 260. Born in Temple, Texas, Sept. 24, 1946. North Texas State. Inducted in 1987. 1969-81 Pittsburgh Steelers. Highlights: NFL defensive player of the year, 1972, 1974. Four-time Super Bowl champion. 10 Pro

## KEVIN GREENE

Linebacker. 6-3, 247. Born in New York, N.Y., July 31, 1962. Died Dec. 21, 2020. Auburn. Inducted in 2016. 1985-92 Los Angeles Rams, 1993-95 Pittsburgh Steelers, 1996, 1998-99 Carolina Panthers, 1997 San Francisco 49ers. Highlights: 160 career sacks ranked third in NFL history at time of induction. Had double-digit sacks in 10 seasons.

#### FORREST GREGG

Tackle. 6-4, 250. Born in Birthright, Texas, Oct. 18, 1933. Died April 12, 2019. Southern Methodist. Inducted in 1977. 1956, 1958-70 Green Bay Packers, 1971 Dallas Cowboys. Highlights: Played 188 consecutive games. Nine Pro Bowls. Played on six NFL championship teams, three Super Bowl winners.

#### **BOB GRIESE**

Quarterback. 6-1, 190. Born in Evansville, Ind., Feb. 3, 1945. Purdue. Inducted in 1990. 1967-80 Miami Dolphins. Highlights: 25,092 passing yards, 192 touchdowns. Led Miami to three AFC titles, Super Bowl VII, VIII wins

## RUSS GRIMM

Guard. 6-3, 273. Born in Scottdale, Pa., May 2, 1959. Pittsburgh. Inducted in 2010. 1981-91 Washington Redskins. **Highlights:** Member of famed "Hogs" offensive line, All-NFL four times, four Pro Bowls. Member of 1980s All-Decade Team.

#### LOU GROZA

Tackle-kicker. 6-3, 250. Born in Martins Ferry, Ohio, Jan. 25, 1924. Died Nov. 29, 2000. Ohio State. Inducted in 1974. 1946-49 Cleveland Browns (AAFC), 1950-59, 1961-67 Cleveland Browns. Highlights: 1,608 points in 21 years. Nine Pro Bowls, All-NFL six years. NFL player of the year, 1954.

## RAY GUY

Punter. 6-3, 195. Born in Swainsboro, Ga., Dec. 22, 1949. Died Nov. 3, 2022. Southern Mississippi. Inducted in 2014. 1973-86 Oakland/Los Angeles Raiders. Highlights: Averaged under 40 yards only once. All-Pro six straight years. Played in seven Pro Bowls.

## JOE GUYON

Halfback. 6-1, 180. Born on White Earth Indian Reservation, Minn., Nov. 26, 1892. Died Nov. 27, 1971. Carlisle, Georgia Tech. Inducted in 1966. 1919-20 Canton Bulldogs, 1921 Cleveland Indians, 1922-23 Oorang Indians, 1924 Rock Island Independents, 1924-25 Kansas City Cowboys, 1927 New York Giants. Highlights: Touchdown pass gave Giants victory over Bears to win 1927 championship.

## GEORGE HALAS

End. Coach. Team owner. Born in Chicago, Ill., Feb. 2, 1895. Died Oct. 31, 1983. Illinois. Inducted in 1963. Player-coach 1920 Decatur Staleys, 1921 Chicago Staleys, 1922-29 Chicago Bears; coach 1933-42, 1946-1955, 1958-67 Chicago Bears. Highlights: Charter enshrinee. 324 coaching wins. Only person associated with NFL throughout its first 50 years. Coached Bears 40 seasons. Won six NFL titles.

## CHARLES HALEY

#### JACK HAM

Linebacker. 6-1, 225. Born in Johnstown, Pa., Dec. 23, 1948. Penn State. Inducted in 1988. 1971-82 Pittsburgh Steelers. **Highlights**: Won four Super Bowls, 21 opponents' fumbles recovered, 32 interceptions. Eight consecutive Pro Bowls.

#### DAN HAMPTON

Defensive tackle-defensive end. 6-5, 264. Born in Oklama City, Okla., Sept. 19, 1957. Arkansas. Inducted in 2002. 1979-90 Chicago Bears. Highlights: Versatile player earned All-Pro honors at both defensive tackle and defensive end. Named to four Pro Bowls.

#### CHRIS HANBURGER

Linebacker. 6-2, 218. Born in Fort Bragg, N.C., Aug. 13, 1941. North Carolina. Inducted in 2011. 1965-78 Washington Redskins. Highlights: Leader of dominant Washington defenses. Named first-team All-NFL four times in five-season span. Voted to nine Pro Bowls. Three fumble recoveries for TDs, tied for NFL record at time of his retirement.

## JOHN HANNAH

Guard. 6-3, 265. Born in Canton, Ga., April 4, 1951. Alabama. Inducted in 1991. 1973-85. New England Patriots. **Highlights**: Renowned as premier guard of era. All-Pro 10 years, nine Pro Bowls.

## CLIFF HARRIS

Safety. 6-0, 188. Born in Fayet-teville, Ark., Nov. 12, 1948. Oua-chita Baptist. Inducted in 200-1970-79 Dallas Cowboys. Highlights: Signed as free agent, 1970. Played in 21 playoff games including seven NFC Championship Games and five Super Bowls. Noted for hard-hitting style of play.

# FRANCO HARRIS

Running back. 6-2, 225. Born in Fort Dix, N.J., March 7, 1950. Died Dec. 21, 2022. Penn State Inducted in 1990. 1972-83 Pittsburgh Steelers, 1984 Seattle Seahawks. Highlights: 12,120 rushing yards, 100 total touchdowns. 1,556 rushing yards in 19 postseason games. MVP, Super Bowl IX.



# -

# PRO FOOTBALL HALL OF FAME

#### MARVIN HARRISON

Wide receiver. 6-0, 181. Born in Philadelphia, Pa., Aug. 25, 1972. Syracuse. Inducted in 2016. 1996-2008 Indianapolis Colts. Highlights: Eight straight years with 1,000-plus yards receiving and 10-or-more TDs. Career numbers included 1,102 receptions, 14,580 yards and 128 touchdowns.

#### **BOB HAYES**

Wide receiver. 5-11, 185. Born in Jacksonville, Fla., Dec. 20, 1942. Died Sept. 18, 2002. Florida A&M. Inducted in 2009. 1965-74 Dallas Cowboys, 1975 San Francisco 49ers. Highlights: Olympic gold medallst with world-class speed, led Cowboys in receiving three times. 371 receptions for 7,414 yards, 71 TDs. Three Pro Bowls.

#### MIKE HAYNES

Cornerback. 6-2, 195. Born in Denison, Texas, July 1, 1953. Arizona State. Inducted in 1997. 1976-82 New England Patriots, 1983-89 Los Angeles Raiders. Highlights: Defensive rookie of the year. Selected to nine Pro Bowls and intercepted 46 passes, plus one pick in Super Bowl XVIII.

#### **ED HEALEY**

Tackle. 6-3, 220. Born in Indian Orchard, Mass., Dec. 28, 1894. Died Dec. 9, 1978. Dartmouth. Inducted in 1964. 1920-22 Rock Island Independents, 1922-27 Chicago Bears. Highlights: Two-way star. Perennial All-Pro with Bears.

#### MEL HEIN

Center. 6-2, 225. Born in Redding, Calif., Aug. 22, 1909. Died Jan. 31, 1992. Washington State. Inducted in 1963. 1931-45 New York Giants. Highlights: Charter enshrinee. 60-minute regular for 15 years. All-NFL eight consecutive years.

## TED HENDRICKS

Linebacker. 6-7, 235. Born in Guatemala City, Guatemala, Nov. 1, 1947. Miami (Fla.). Inducted in 1990. 1969-73 Baltimore Colts, 1974 Green Bay Packers, 1975-81 Oakland Raiders, 1982-83 Los Angeles Raiders. Highlights: Combined to block 25 field goals, extra points and punts, 26 interceptions. Played in 215 consecutive games.

#### WILBUR (PETE) HENRY

Tackle. 6-0, 250. Born in Mansfield, Ohio, Oct. 31, 1897. Died Feb. 7, 1952. Washington Jefferson. Inducted in 1963. 1920-23, 1925-26 Canton Bulldogs, 1927 New York Giants, 1927-28 Pottsville Maroons. Highlights: Charter enshrinee. Largest player of his time at 250 pounds. Bulwark of Canton's championship lines.

#### ARNIE HERBER

Quarterback. 6-0, 200. Born in Green Bay, Wis., April 2, 1910. Died Oct. 14, 1969. Wisconsin, Regis College. Inducted in 1966. 1930-40 Green Bay Packers, 1944-45 New York Giants. Highlights: NFL passing leader 1932, 1934, 1936. Came out of retirement to lead 1944 Giants to NFL Eastern

## **BILL HEWITT**

End. 5-11, 191. Born in Bay City, Mich., Oct. 8, 1909. Died Jan. 14, 1947. Michigan. Inducted in 1971. 1932-36 Chicago Bears, 1937-39 Philadelphia Eagles, 1943 Phil-Pitt. Highlights: First to be named All-NFL with two teams: 1933, 1934, 1936 Bears; 1937 Eagles.

#### GENE HICKERSON

Guard. 6-3, 248. Born in Trenton, Tenn., Feb. 15, 1935. Died Oct. 20, 2008. Mississippi. Inducted in 2007. 1958-73 Cleveland Browns. Highlights: Blocked for three Hall of Fame running backs. Voted to six straight Pro Bowls. Named to NFL's All-Decade Team of the 1960s.

#### WINSTON HILL

Tackle. 6-4, 270. Born in Joaquin, Texas, Oct. 23, 1941. Died April 26, 2016. Texas Southern. Inducted in 2020. 1963-76 New York Jets, 1977 Los Angeles Rams. **Highlights**: Noted as one of game's best pass protectors. Elected to eight AFL All-Star Games/Pro Bowls (five as left tackle, three at right tackle).

## CLARKE HINKLE

Fullback. 5-11, 201. Born in Toronto, Ohio, April 10, 1909. Died Nov. 9, 1988. Bucknell. Inducted in 1964. 1932-41 Green Bay Packers. Highlights: 3,860 yards rushing, 379 points. Fullback on offense, linebacker on defense.

#### ELROY (CRAZYLEGS) HIRSCH

Halfback-end. 6-2, 190. Born in Wausau, Wis., June 17, 1923. Died Jan. 28, 2004. Wisconsin Michigan. Inducted in 1968. 1946-48 Chicago Rockets (AAFC), 1949-57 Los Angeles Rams. Highlights: 387 receptions for 7,029 yards, 60 TDs. Key part of Rams' revolutionary "three end" offense, 1949.

## PAUL HORNUNG

Halfback. 6-2, 220. Born in Louisville, Ky., Dec. 23, 1935. Died Nov. 13, 2020. Nother Dame. Inducted in 1986. 1957-62, 1964-66 Green Bay Packers. Highlights: 760 points. Led NFL scorers three years, including then-record 176 points, 1960. Scored 19 points in 1961 NFL title game.

## KEN HOUSTON

Safety. 6-3, 198. Born in Lufkin, Texas, Nov. 12, 1944. Prairie View A&M. Inducted in 1986. 1967-72 Houston Oilers, 1973-80 Washington Redskins. Highlights: 49 interceptions, 898 yards, nine touchdowns. NFL's premier strong safety of 1970s. 12 Pro Bowls.

## CHUCK HOWLEY

Linebacker. 6-3, 228. Born June 28, 1936, in Wheeling, W Va. West Virginia. Inducted in 2023. 1958-59 Chicago Bears, 1961-73 Dallas Cowboys. Highlights: MVP of Super Bowl V. Finished career with 25 interceptions and two touchdowns. Named to six Pro Bowls (1966-70, 1972). First-team All-Pro five times (1966-70).

#### ROBERT (CAL) HUBBARD

Tackle. 6-5, 250. Born in Keytesville, Mo., Oct. 31, 1900. Died Oct. 17, 1977. Centenary, Geneva. Inducted in 1963. 1927-28, 1936 New York Giants, 1929-33, 1935 Green Bay Packers, 1936 Pittsburgh Pirates. Highlights: Charter enshrinee. Most feared lineman of his time. All-NFL six years, 1927-29, 1931-33.

#### SAM HUFF

Linebacker. 6-1, 230. Born in Morgantown, W.Va., Oct. 4, 1934. Died Nov. 13, 2021. West Virginia. Inducted in 1982. 1956-1963 New York Giants, 1964-67, 1969 Washington Redskins. **Highlights**: 30 interceptions. Played in six NFL title games, five Pro Bowls. Redskins player-coach, 1969.

## CLAUDE HUMPHREY

Defensive end. 6-4, 252. Born in Memphis, Tenn., June 29, 1944. Died Dec. 4, 2021. Tennessee State. Inducted in 2014. 1968-78 Atlanta Falcons, 1979-81 Philadelphia Eagles. Highlights: First-team All-Pro five times, 122 career sacks, two interceptions, a fumble recovery for a TD, and two safeties.

## LAMAR HUNT

Team owner. Born in El Dorado, Ark., Aug. 2, 1932. Died Dec. 13, 2006. Southern Methodist. Inducted in 1972. 1960-2006 Dallas Texans/Kansas City Chiefs. **Highlights:** Driving force behind organization of AFL. Spearheaded merger negotiations with NFL, 1966.

## STEVE HUTCHINSON

Guard. 6-4, 315. Born in Ft. Lauderdale, Fla., Nov. 1, 1977. Michigan. Inducted in 2020. 2001-05 Seattle Seahawks, 2006-11 Minnesota Vikings, 2012 Tennessee Titans. Highlights: Named All-Pro six times (two with Seattle, four with Minnesota). Chosen NFL Alumni Lineman of the Year 2006, 2009.

#### DON HUTSON

End. 6-1, 180. Born in Pine Bluff, Ark., Jan. 31, 1913. Died June 26, 1997. Alabama. Inducted in 1963. 1935-45 Green Bay Packers. Highlights: Charter enshrinee. 488 receptions for 7,991 yards, 99 touchdowns. NFL receiving champion eight years. NFL MVP, 1941, 1942.

## MICHAEL IRVIN

Wide receiver. 6-2, 207. Born in Ft. Lauderdale, Fla., March 5, 1966. Miami (Fla.). Inducted in 2007. 1988-99 Dallas Cowboys. Highlights: 750 career receptions for 11,904 yards, 65 touchdowns. Had NFL-record 11 100-yard receiving games, 1995.





## RICKEY JACKSON

Linebacker. 6-2, 243. Born in Pahokee, Fla., March 20, 1958. Pittsburgh. Inducted in 2010. 1981-93 New Orleans Saints, 1994-95 San Francisco 49ers. Highlights: Recorded double-digit sacks in six seasons. Six Pro Bowls, named All-Pro four times. Finished career as defensive end with 49ers.

## **EDGERRIN JAMES**

Running back. 6-0, 219. Born in Immokalee, Fla., Aug. 1, 1978. Miami (Fla.). Inducted in 2001. 1999-2005 Indianapolis Cotts, 2006-08 Arizona Cardinals, 2009 Seattle Seahawks. Highlights: Career totals: 12,246 yards on 3,028 carries and 80 TDs. Eclipsed 1,000 yards in a season seven times; topped 1,500 four times

#### **CALVIN JOHNSON**

Wide Receiver. 6-5, 237. Born in Tyrone, Ga., Sept. 29, 1985. Georgia Tech. Inducted in 2021. 2007-15 Detroit Lions. Highlights: Had 731 receptions for 11,619 yards and 83 TDs. Earned Pro Bowl honors six consecutive years (2011-16). First-team All-Pro three times. Selected to NFL's All-Decade Team of 2010s.

#### JIMMY JOHNSON

Cornerback. 6-2, 187. Born in Dallas, Texas, March 31, 1938. UCLA. Inducted in 1994. 1961-76 San Francisco 49ers. Highlights: 47 INTs for 615 yards. Five Pro Bowls. Opposing QBs avoided throwing in his area.

## JIMMY JOHNSON

Coach. Born in Port Arthur, Texas, July 16, 1943. Arkansas. Inducted in 2020. 1989-93 Dallas Cowboys, 1996-99 Miami Dolphins. Highlights: First coach ever to win a college national championship and a Super Bowl. Led team to playoffs six times (three in Dallas, three in Miami). Overall record: 89-68-0, 567.

#### JOHN HENRY JOHNSON

Fullback. 6-2, 225. Born in Waterproof, La., Nov. 24, 1929. Died June 3, 2011. St. Mary's, Arizona State. Inducted in 1987. 1954-56 San Francisco 49ers, 1957-59 Detroit Lions, 1960-65 Pittsburgh Steelers, 1966 Houston Oilers. Highlights: 6,803 yards rushing, 55 total touchdowns. Member of San Francisco's "Million-Dollar" backfield.

#### CHARLIE JOINER

Wide receiver. 5-11, 180. Born in Many, La., Oct. 14, 1947. Grambling. Inducted in 1996. 1969-72 Houston Oilers, 1972-75 Cincinnati Bengals, 1976-1986 San Diego Chargers. Highlights: 750 receptions for 12,146 yards and 65 TDs. In 18 seasons, played 239 games, most ever for WR at retirement.

## DAVID (DEACON) JONES

Defensive end. 6-5, 260. Born in Eatonville, Fla., Dec. 9, 1938. Died June 3, 2013. South Carolina State, Mississippi Vocational. Inducted in 1980. 1961-71 Los Angeles Rams, 1972-73 San Diego Chargers, 1974 Washington Redskins. Highlights: Specialized in quarterback "sacks," a term he invented. Unanimous all-league five consecutive years.

## **JERRY JONES**

Team owner, president & general manager. Born in Los Angeles, Calif., Oct. 13, 1942. Arkansas. Inducted in 2017. 1989-present Dallas Cowboys. Highlights: At time of induction, had led Cowboys to 14 playoff berths and three Super Bowl titles (XXVII, XXVIII, XXX). Leadership has helped NFL become world's premier sports league.

## STAN JONES

Guard-defensive tackle. 6-1, 250. Born in Altoona, Pa., Nov. 24, 1931. Died May 21, 2010. Maryland. Inducted in 1991. 1954-65 Chicago Bears, 1966 Washington Redskins. Highlights: Seven consecutive Probowls. First to rely on weightlifting for football preparation.

## WALTER JONES

Tackle. 6-5, 300. Born in Aliceville, Ala., Jan. 19, 1974. Holmes Community College, Florida State. Inducted in 2014. 1997-2008 Seattle Seahawks. Highlights: First Seahawks lineman voted to Pro Bowl. Retired with team-record nine Pro Bowl seasons. All-Pro six times and member of NFL's All Decade Team of 2000s.

#### HENRY JORDAN

Defensive tackle, 6-3, 240. Born in Emporia, Va., Jan. 26, 1935. Died Feb. 21, 1977. Virginia. Inducted in 1995. 1957-58 Cleveland Browns, 1959-69 Green Bay Packers. Highlights: Fixture at DT during Packers' dynasty. Played in four Pro Bowls, seven NFL title games, Super Bowls I, II.

## SONNY JURGENSEN

Quarterback. 6-0, 203. Born in Wilmington, N.C., Aug. 23, 1934. Duke. Inducted in 1983. 1957-63 Philadelphia Eagles, 1964-74 Washington Redskins. Highlights: 32,224 yards passing, 255 touchdowns, 82.63 passer rating. Surpassed 3,000 yards passing in five seasons.

## ALEX KARRAS

Defensive tackle. 6-2, 248. Born in Gary, Ind., July 15, 1935. Died Oct. 10, 2012. Iowa. Inducted in 2020. 1958-62, 1964-70 Detroit Lions. Highlights: Dominant defensive tackle of his era. First-team All-Pro four times (1960-62, 1965). Second-team All-Pro eight times

#### JIM KELLY

Ouarterback. 6-3, 225. Born in Pittsburgh, Pa., Feb. 14, 1960. Miami (Fla.). Inducted in 2002. 1986-96 Buffalo Bills. Highlights: Passed for more than 3,000 yards eight times. Mastered the no-huddle offense that propelled Bills to four consecutive Super Bowls.

# LEROY KELLY

Running back. 6-0, 205. Born in Philadelphia, Pa., May 20, 1942. Morgan State. Inducted in 1994. 1964-73 Cleveland Browns. Highlights: 7,274 yards rushing, 90 total touchdowns. 1,000-yard rusher first three years as starter. Puntreturn champion, 1965.

# CORTEZ KENNEDY

Defensive tackle. 6-3, 298. Born in Osceola, Ark., Aug. 23, 1968. Died May 23, 2017. Northwest Mississippi Community College, Miami (Fla.). Inducted in 2012. 1990-2000 Seattle Seahawks. Highlights: NFL Defensive Player of the Year, 1992. Voted to eight Pro Bowls and selected first-team All-Pro three times. Named to NFL's 1990s All-Decade Team.

## WALT KIESLING

Guard. Coach. 6-2, 245. Born in St. Paul, Minn., May 27, 1903. Died March 2, 1962. St. Thomas (Minn.). Inducted in 1966. 1926-27 Duluth Eskimos, 1928 Pottsville Maroons, 1929-33 Chicago Cardinals, 1934 Chicago Bears, 1935-36 Green Bay Packers, 1937-38 Pittsburgh Pirates; coach, 1939 Pittsburgh Pirates, 1940-42 Pittsburgh Steelers; co-coach, 1943 Phil-Pitt, 1944 Card-Pitt; coach, 1954-56 Pittsburgh Steelers. Highlights: 34-year career as pro player, assistant coach, head coach. Led Steelers to first winning season, 1942.

#### FRANK (BRUISER) KINARD

Tackle. 6-1, 210. Born in Pelahatchie, Miss., Oct. 23, 1914. Died Sept. 7, 1985. Mississippi. Inducted in 1971. 1938-43 Brooklyn Dodgers, 1944 Brooklyn Tigers, 1946-47 New York Yankees (AAFC). Highlights: First man to earn both All-NFL, All-AAFC honors. Out because of injury only once.

#### JOE KLECKO

Defensive End-Defensive Tack-le-Nose Tackle. 6-3, 263. Born Oct. 15, 1953, in Chester, Pa. Temple. Inducted in 2023. 1977-87 New York Jets, 1988 Indianapolis Colts. Highlights: UPI NFL Defensive Player of the Year in 1981. Second player (after Hall of Famer Frank Gifford) to be selected to the Pro Bowl at three positions.

## JERRY KRAMER

Guard. 6-3, 245. Born in Jordan, Mont., Jan. 23, 1936. Idaho. Inducted in 2018. 1958-68 Green Bay Packers. Highlights: Anchored offensive line of Lombardi-era Packers that won Super Bowls I and II. Named to NFL's 50th Anniversary Team, NFL All-Decade Team of 1960s and Super Bowl Silver Anniversary Team.

## PAUL KRAUSE

Safety. 6-3, 200. Born in Flint, Mich., Feb. 19, 1942. lowa. Inducted in 1998. 1964-67 Washington Redskins, 1968-79 Minnesota Vikings. Highlights: NFL all-time leader with 81 interceptions. Played in eight Pro Bowls. Starting safety in four Super Bowls.



# **─**�

# PRO FOOTBALL HALL OF FAME

#### EARL (CURLY) LAMBEAU

Coach. Born in Green Bay, Wis., April 9, 1898. Died June 1, 1965. Notre Dame. Inducted in 1963. 1919-49 Green Bay Packers, 1950-51 Chicago Cardinals, 1952-53 Washington Redskins. Highlights: Charter enshrinee. 229-134-22 coaching record with six NFL championships. Founded pre-NFL Packers, 1919.

#### JACK LAMBERT

Linebacker. 6-4, 220. Born in Mantua, Ohio, July 8, 1952. Kent State. Inducted in 1990. 1974-84 Pittsburgh Steelers. **Highlights:** Leader of 'Steel Curtain.' NFL defensive player of year in 1976, nine Pro Bowls.

#### TOM LANDRY

Coach. Born in Mission, Texas, Sept. 11, 1924. Died Feb. 12, 2000. Texas. Inducted in 1990. 1960-88 Dallas Cowboys. **Highlights:** 270-178-6 coaching record. 20 consecutive winning seasons. Innovator on offense and defense.

## DICK (NIGHT TRAIN) LANE

Cornerback. 6-2, 210. Born in Austin, Texas, April 16, 1928. Died Jan. 29, 2002. Scottsbluff Junior College. Inducted in 1974. 1952-53 Los Angeles Rams, 1954-59 Chicago Cardinals, 1960-65 Detroit Lions. Highlights: 68 interceptions for 1,207 yards, five touchdowns. Record 14 interceptions as rookie. Seven Pro Bowls.

## JIM LANGER

Center. 6-2, 255. Born in Little Falls, Minn., May 16, 1948. South Dakota State. Inducted in 1987. 1970-79 Miami Dolphins, 1980-81 Minnesota Vikings. Highlights: Played every offensive down in Dolphins' perfect 1972 season. Six Pro Bowls.

#### WILLIE LANIER

Linebacker. 6-1, 245. Born in Clover, Va., Aug. 21, 1945. Morgan State. Inducted in 1986. 1967-77 Kansas City Chiefs. Highlights: 27 interceptions. Defensive star in Super Bowl IV upset. Nicknamed 'Contact' for ferocious tackling.

#### STEVE LARGENT

Wide receiver. 5-11, 191. Born in Tulsa, Okla., Sept. 28, 1954, Tulsa. Inducted in 1995. 1976-89 Seattle Seahawks. Highlights: 819 receptions for 13,089 yards, 100 touchdowns. Receptions in 177 consecutive games.

#### YALE LARY

Safety. 5-11, 189. Born in Fort Worth, Texas, Nov. 24, 1930. Died May 11, 2017. Texas A&M. Inducted in 1979. 1952-53, 1956-64 Detroit Lions. Highlights: 50 interceptions. Three NFL punting crowns, three touchdowns on punt returns. Nine Pro Bowls.

#### DANTE LAVELLI

End. 6-0, 199. Born in Hudson, Ohio, Feb. 23, 1923. Died Jan. 20, 2009. Ohio State. Inducted in 1975. 1946-49 Cleveland Browns (AAFC), 1950-56 Cleveland Browns. Highlights: 386 receptions for 6,488 yards, 62 touchdowns. 24 catches in six NFL title games.

#### TY LAW

Cornerback. 5-11, 200. Born in Aliquippa, Pa., Feb. 10, 1974. Inducted in 2019. Michigan. 1995-2004 New England Patriots, 2005, 2008 New York Jets, 2006-07 Kansas City Chiefs, 2009 Denver Broncos. Highlights: Intercepted three-ormore passes in a season nine times. Led NFL in interceptions twice (1998, 2005). Registered 53 career interceptions for 828 yards and seven TDs.

#### BOBBY LAYNE

Quarterback. 6-2, 190. Born in Santa Anna, Texas, Dec. 19, 1926. Died Dec. 1, 1986. Texas. Inducted in 1967. 1948 Chicago Bears, 1949 New York Bulldogs, 1950-58 Detroit Lions, 1958-62 Pittsburgh Steelers. Highlights: 26,768 yards passing, 196 touchdowns, 2,451 yards rushing. Late touchdown pass won 1953 NFL title game.

# DICK LEBEAU

Cornerback. 6-1, 185. Born in London, Ohio, Sept. 9, 1937. Ohio State. Inducted in 2010. 1959-72 Detroit Lions. Highlights: Recorded 62 career interceptions for 762 yards, three TDs. Ranked third all-time in interceptions at retirement. Voted to three Pro Bowls.

#### ALPHONSE (TUFFY) LEEMANS

Fullback. 6-0, 200. Born in Superior, Wis., Nov. 12, 1912. Died Jan. 19, 1979. Oregon, George Washington. Inducted in 1978. 1936-43 New York Giants. Highlights: 3,132 yards rushing, 2,318 yards passing, 422 yards receiving. Led NFL rushers as rookie, 1936.

#### MARV LEVY

Coach. Born in Chicago, Ill., Aug. 3, 1925. Wyoming, Coe College, Harvard. Inducted in 2001. 1978-82 Kansas City Chiefs, 1986-97 Buffalo Bills. Highlights: Led Bills to unprecedented four consecutive Super Bowls. Had 154-107 record. Coaching victories ranked 10th when he retired.

## RAY LEWIS

Linebacker. 6-1, 240. Born in Bartow, Fla., May 15, 1975. Miami (Fla.). Inducted in 2018. 1996-2012 Baltimore Ravens. Highlights: Twice named AP Defensive Player of the Year (2000, 2003). Named All-Pro eight times. Voted to 12 Pro Bowls. First player in NFL history with 40 sacks and 30 interceptions in a career.

#### **BOB LILLY**

Defensive tackle. 6-5, 260.
Born in Olney, Texas, July 26, 1939. TCU. Inducted in 1980.
1961-74 Dallas Cowboys.
Highlights: Eleven Pro Bowls.
Played 196 consecutive games.
Foundation of great Dallas defensive units.

## FLOYD LITTLE

Running back. 5-10, 196. Born in New Haven, Conn., July 4, 1942. Died Jan. 1, 2021. Syracuse. Inducted in 2010. 1967-75 Denver Broncos. Highlights: Broncos' first 1,000-yard rusher, won NFL rushing title in 1971. Amassed more than 12,000 career all-purpose yards, 54 TDs, five AFL All-Star Games/Pro Bowls.

## LARRY LITTLE

Guard. 6-1, 265. Born in Groveland, Ga., Nov. 2, 1945. Bethune-Cookman. Inducted in 1993. 1967-68 San Diego Chargers, 1969-80 Miami Dolphins. **Highlights**: Five Pro Bowls, started in three Super Bowls. Epitome of powerful Dolphins rushing game of 1970s.

#### JAMES LOFTON

Wide receiver. 6-3, 192. Born in Fort Ord, Calif., July 5, 1956. Stanford. Inducted in 2003. 1978-86 Green Bay Packers, 1987-88 Los Angeles Raiders, 1989-92 Buffalo Bills, 1993 Philadelphia Eagles. Highlights: Played 16 seasons, 233 games. Caught 764 passes for 75 touchdowns and a then-record 14,004 yards. All-Pro four times, eight Pro Bowls.

#### VINCE LOMBARDI

Coach. Born in Brooklyn, N.Y., June 11, 1913. Died Sept. 3, 1970. Fordham. Inducted in 1971. 1959-67 Green Bay Packers, 1969 Washington Redskins. **Highlights**: 105-35-6 coaching record in 10 years, including five NFL titles and victories in Super Bowls I and II.

## HOWIE LONG

Defensive end. 6-5, 268. Born in Somerville, Mass., Jan. 6, 1960. Villanova. Inducted in 2000. 1981-93 Oakland/Los Angeles Raiders. Highlights: All-Pro 1983, 1984, 1985. Named All-AFC four times, 1983-86. Eight Pro Bowls.

## RONNIE LOTT

Cornerback-safety. 6-0, 203. Born in Albuquerque, N.M., May 8, 1959. Southern California. Inducted in 2000. 1981-90 San Francisco 49ers, 1991-92 Los Angeles Raiders, 1993-94 New York Jets. Highlights: 10 Pro Bowls, 63 career interceptions, and was named to the NFL's 75th Anniversary Team.

## SID LUCKMAN

Quarterback. 6-0, 195. Born in Brooklyn, N.Y., Nov. 21, 1916. Died July 5, 1998. Columbia. Inducted in 1965. 1939-50 Chicago Bears. Highlights: 137 touchdown passes. All-NFL five times. League MVP in 1943

# WILLIAM ROY (LINK) LYMAN

Tackle. 6-2, 252. Born in Table Rock, Neb., Nov. 30, 1898. Died Dec. 28, 1972. Nebraska. Inducted in 1964. 1922-23, 1925 Canton Bulldogs, 1924 Cleveland Bulldogs, 1925 Frankford Yellowjackets, 1926-28, 1930-31, 1933-34 Chicago Bears. Highlights: Played for four NFL champions. In 16 seasons of college and pro football, played on one losing team.





#### JOHN LYNCH

Safety. 6-2, 214. Born in Hinsdale, Ill., Sept. 25, 1971. Stanford. Inducted in 2021. 1993-2003 Tampa Bay Buccaneers, 2004-07 Denver Broncos. Highlights: Anchor of secondary on defenses that perennially ranked among NFL's best. Voted to nine Pro Bowls. In all, recorded 26 interceptions, returned for 204 yards, 13 sacks and more than 1,000 tackles.

#### TOM MACK

Guard. 6-3, 250. Born in Cleveland, Ohio, Nov. 1, 1943. Michigan. Inducted in 1999. 1966-78 Los Angeles Rams. **Highlights**: Never missed a game in entire 184-game career. Elected to 11 Pro Bowls.

#### JOHN MACKEY

Tight end. 6-2, 224. Born in New York, N.Y., Sept. 24, 1941. Died July 6, 2011. Syracuse. Inducted in 1992. 1963-71 Baltimore Colts, 1972 San Diego Chargers. Highlights: 331 receptions for 5,236 yards, 38 touchdowns. Second tight end to enter Hall of Fame.

#### JOHN MADDEN

Coach. Born in Austin, Minn., April 10, 1936. Died Dec. 28, 2021. San Mateo J.C., California Polytechnic College at San Luis Obispo. Inducted in 2006. 1969-78 Oakland Raiders. Highlights: When hired at 32, became one of youngest coaches in history. 112-39-7 overall record. Owned best regular-season winning percentage among coaches with 100 wins at time of retirement.

#### PEYTON MANNING

Quarterback. 6-5, 230. Born in New Orleans, La., March 24, 1976. Tennessee. Inducted in 2021. 1998-2011 Indianapolis Colts, 2012-15 Denver Broncos. Highlights: 14 seasons with 4,000-plus yards passing. Super Bowl XLI MVP. Career stats: 6,125 completions on 9,380 attempts, 71,940 yards and 539 TDs. Named Associated Press NFL MVP five times. Member of NFL's All-Decade Team of the 2000s.

#### TIM MARA

Founder-team owner. Born in New York, N.Y., July 29, 1887. Died Feb. 16, 1959. Did not attend college. Inducted in 1963. 1925-59 New York Giants. Highlights: Charter enshrinee. Founder of New York Giants. Built team into powerhouse, winning four NFL titles, 10 division titles.

## WELLINGTON MARA

Team owner. Born in New York, N.Y., Aug. 14, 1916. Died Oct. 25, 2005. Fordham. Inducted 1997. 1937-2005 New York Giants. Highlights: Lifetime contributor to NFL and New York Giants. Worked as Giants' ballboy, secretary, vice president, president and co-CEO. NFC president 1984-2005.

## GINO MARCHETTI

Defensive end. 6-4, 245. Born in Smithers, W.Va., Jan. 2, 1927. Died April 29, 2019. San Francisco. Inducted in 1972. 1952 Dallas Texans, 1953-64, 1966 Baltimore Colts. Highlights: Named top defensive end of NFL's first 50 years. 10 consecutive Pro Bowls. All-NFL seven times

#### DAN MARINO

Quarterback. 6-4, 218. Born in Pittsburgh, Pa., Sept. 15, 1961. Pittsburgh. Inducted in 2009. 1983-99 Miami Dolphins. Highlights: Held NFL records for career passing yardage (61,361), completions (4,967), attempts (8,358) and touchdowns (420) at retirement. Voted to nine Pro Bowls.

#### GEORGE PRESTON MARSHALL

Team owner. Born in Grafton, W.Va., Oct. 11, 1896. Died Aug. 9, 1969. Randolph-Macon. Inducted in 1963. 1932 Boston Braves, 1933-36 Boston Redskins, 1937-69 Washington Redskins. Highlights: Charter enshrinee. Sponsored progressive rules changes. Organized first team band, pioneered half-time shows.

#### **CURTIS MARTIN**

Running back. 5-11, 207. Born in Pittsburgh, Pa., May 1, 1973. Pittsburgh. Inducted in 2011-1995-97 New England Patriots, 1998-2005 New York Jets. Highlights: Second player in NFL history to start career with 10 straight 1,000-yard rushing seasons. Retired as fourthleading rusher of all-time with 14,101 yards. Racked up 17,421 combined net yards and 100 career TDs (90 rushing, 10 receiving). NFL rushing title, 2004.

#### OLLIE MATSON

Halfback. 6-2, 220. Born in Trinity, Texas, May 1, 1930. Died Feb. 19, 2011. San Francisco, Inducted in 1972. 1952, 1954-58 Chicago Cardinals, 1959-62 Los Angeles Rams, 1963 Detroit Lions, 1964-66 Philadelphia Eagles. Highlights: Nine touchdowns on kickoff, punt returns. Traded for nine players in 1959.

#### **BRUCE MATTHEWS**

Guard-tackle-center. 6-5, 289. Born in Raleigh, N.C., Aug. 8, 1961. Southern California. Inducted in 2007. 1983-2001 Houston Oilers/Tennessee Oilers/Tennessee Titans. Highlights: Played in 296 games, most ever by positional player at time of his retirement. Named to a record-tying 14 straight Pro Bowls. All-Pro nine times, All-AFC 12 times.

## KEVIN MAWAE

Center. 6-4, 289. Born in Savannah, Ga., Jan. 23, 1971. LSU. Inducted in 2019. 1994-97 Seattle Seahawks, 1998-2005 New York Jets, 2006-09 Tennessee Titans. Highlights: Blocked for 1,000-yard rusher in 13 of his 16 seasons (five different backs). Noted for leadership and steady play. Voted to eight Pro Bowls.

#### DON MAYNARD

Wide receiver. 6-1, 185. Born in Crosbyton, Texas, Jan. 25, 1935. Died Jan. 10, 2022. Texas Western. Inducted in 1987. 1958 New York Giants, 1960-62 New York Titans, 1963-72 New York Jets, 1973 St. Louis Cardinals. Highlights: 633 receptions for 11,834 yards, 88 touchdowns. At least 50 catches and 1,000 yards in five different seasons.

#### GEORGE MCAFEE

Halfback. 6-0, 177. Born in Corbin, Ky., March 13, 1918. Died March 4, 2009. Duke. Inducted in 1966. 1940-41, 1945-50 Chicago Bears. Highlights: Two-way star. 25 interceptions, 234 points. Career punt-return average of 12.78 yards per return.

## MIKE MCCORMACK

Tackle. 6-4, 250. Born in Chicago, Ill., June 21, 1930. Died Nov. 15, 2013. Kansas. Inducted in 1984. 1951 New York Yanks, 1954-62 Cleveland Browns. Highlights: Excelled as offensive right tackle for eight years. Six Pro Bowls.

## RANDALL MCDANIEL

Guard. 6-3, 276. Born in Phoenix, Ariz., Dec. 19, 1964. Arizona State. Inducted in 2009. 1988-99 Minnesota Vikings, 2000-01 Tampa Bay Buccaneers. Highlights: 12 Pro Bowls, All-Pro nine straight years. Blocked for six 1,000yard RBs, five 3,000-yard QBs.

#### TOMMY MCDONALD

Wide receiver. 5-9, 175. Born in Roy, N.M., July 26, 1934. Died Sept. 24, 2018. Oklahoma. Inducted in 1998. 1957-63 Philadelphia Eagles, 1964 Dallas Cowboys, 1965-66 Los Angeles Rams, 1967 Atlanta Falcons, 1968 Cleveland Browns. Highlights: Recorded 495 receptions for 8,410 yards, 84 touchdowns.

# HUGH MCELHENNY

Halfback. 6-1, 198. Born in Los Angeles, Calif., Dec. 31, 1928. Washington. Died June 17, 2022. Inducted in 1970. 1952-60 San Francisco 49ers, 1961-62 Minnesota Vikings, 1963 New York Giants, 1964 Detroit Lions. Highlights: 5,281 rushing yards, 360 points. Totaled 11,369 yards rushing, receiving and returning kicks.





#### ART MCNALLY

Official/Administrator. Born in Philadelphia, Pa., July 1, 1925. Died Jan. 1, 2023. Temple. Inducted in 2022. 1959-2015 National Football League. Highlights: Served as an NFL official for nine years (Field Judge, 1959; Referee 1960-67). Hired as the NFL's Supervisor of Officials in 1968. Developed standards for the scouting, screening, hiring and grading of the crews that work each NFL game. The "Father of Instant Replay."

#### JOHNNY (BLOOD) MCNALLY Halfback. 6-0, 185. Born in New Richmond, Wis., Nov. 27, 1903. Died Nov. 28, 1985. Notre Dame, St. John's (Minn.). Inducted in 1963. 1925-26 Milwaukee Badgers, 1926-27 Duluth Eskimos, 1928 Pottsville Marrons 1929-33 1935-36

Inducted in 1963. 1925-26 Milwaukee Badgers, 1926-27 Duluth Eskimos, 1928 Pottsville Maroons, 1929-33, 1935-36 Green Bay Packers, 1934 Pittsburgh Pirates; player-coach, 1937-38 Pittsburgh Pirates. Highlights: Charter enshrinee. 49 touchdowns, 297 points in 14 seasons with five teams.

#### MIKE MICHALSKE

Guard. 6-0, 209. Born in Cleveland, Ohio, April 24, 1903. Died Oct. 26, 1983. Penn State. Inducted in 1964. 1926 New York Yankees (AFL), 1927-28 New York Yankees, 1929-35, 1937 Green Bay Packers. Highlights: Anchored Packers' championship lines, 1929-31. First guard enshrined in Canton.

## WAYNE MILLNER

End. 6-0, 191. Born in Roxbury, Mass., Jan. 31, 1913. Died Nov. 19, 1976. Notre Dame. Inducted in 1968. 1936 Boston Redskins, 1937-41, 1945 Washington Redskins. Highlights: Washington's all-time leader with 124 catches when retired. 55- and 78-yard touchdown receptions in 1937 NFL Championship Game.

#### SAM MILLS

Linebacker. 5-9, 229. Born in Neptune, N.J., June 3, 1959. Died April 18, 2005. Montclair State. Inducted in 2022. 1986-1994 New Orleans Saints, 1995-97 Carolina Panthers. Highlights: Undrafted. Signed by New Orleans Saints in 1986 after playing three seasons in USFL. Perennial team leader in tackles for Saints (five seasons) and Panthers (wice). Named All-Pro and All-NFC three times (1991, 1992, 1996).

#### BOBBY MITCHELL

Running back-wide receiver. 6-0, 195. Born in Hot Springs, Ark., June 6, 1935. Died April 5, 2020. Illinois. Inducted in 1983. 1958-61 Cleveland Browns, 1962-68 Washington Redskins. Highlights: 91 touchdowns, including eight on kickoff and punt returns. 14,078 combined vards.

#### RON MIX

Tackle. 6-4, 255. Born in Los Angeles, Calif., March 10, 1938. Southern California. Inducted in 1979. 1960 Los Angeles Chargers, 1961-69 San Diego Chargers, 1971 Oakland Raiders. Highlights: All-AFL nine times. Only two holding penalties in 10 years with the Charders.

## ART MONK

Wide receiver. 6-3, 210. Born in White Plains, N.Y., Dec. 5, 1957. Syracuse. Inducted in 2008. 1980-93 Washington Redskins, 1994 New York Jets, 1995 Philadelphia Eagles. Highlights: 940 receptions, 12,721 yards, 68 TDs. Set thenrecord 106 catches, 1984. Had 50-or-more catches in a season nine times.

#### JOE MONTANA

Quarterback. 6-2, 200. Born in New Eagle, Pa., June, 11, 1956. Notre Dame. Inducted in 2000. 1979-90, 1992 San Francisco 49ers, 1993-94 Kansas City Chiefs. Highlights: MVP in Super Bowls XVI, XIX and XXIV. Eight Pro Bowls and All-NFL three times.

#### WARREN MOON

Quarterback. 6-3, 212. Born in Los Angeles, Calif., Nov. 18, 1956. West Los Angeles J.C., Washington. Inducted in 2006. 1984-93 Houston Oilers, 1994-96 Minnesota Vikings, 1997-98 Seattle Seahawks, 1999-2000 Kansas City Chiefs. Highlights: Passed for 49,325 yards and 291 TDs in 17 NFL seasons. Elected to nine Pro Bowls including eight straight. Threw for 3,000 yards in nine seasons.

#### LENNY MOORE

Flanker-running back. 6-1, 198. Born in Reading, Pa., Nov. 25, 1933. Penn State. Inducted in 1975. 1956-67 Baltimore Colts. Highlights: From 1963-65, scored touchdowns in record 18 consecutive games. 113 career touchdowns, 12,451 combined net yards.

## RANDY MOSS

Wide receiver. 6-4, 210. Born in Rand, W.Va., Feb. 13, 1977. Marshall. Inducted in 2018. 1998-2004, 2010 Minnesota Vikings, 2005-06 Oakland Raiders, 2007-10 New England Patriots, 2010 Tennessee Titans, 2012 San Francisco 49ers. Highlights: Recorded 982 catches for 15,292 yards and 156 TDs. Set NFL record with 23 touchdown receptions, 2007. Led NFL in TD receptions five times. Selected to NFL All-Decade Team of 2000s.

## MARION MOTLEY

Fullback. 6-1, 238. Born in Leesburg, Ga., June 5, 1920. Died June 27, 1999. South Carolina State, Nevada. Inducted 1968. 1946-49 Cleveland Browns (AAFC), 1950-53 Cleveland Browns, 1955 Pittsburgh Steelers. Highlights: AAFC's all-time rushing champion. Led league in rushing in first NFI season.

## MIKE MUNCHAK

Guard. 6-3, 281. Born in Scranton, Pa., March 5, 1960. Penn State. Inducted in 2001. 1982-93 Houston Oilers. Highlights: Devastating blocker, All-AFC seven times, elected to nine Pro Bowls.

#### ANTHONY MUÑOZ

Tackle. 6-6, 278. Born in Ontario, Calif., Aug. 19, 1958. Southern California. Inducted in 1998. 1980-92 Cincinnati Bengals. Highlights: All-Pro selection 11 consecutive years, 1981-91. Selected to 11 straight Pro Bowls.

#### **GEORGE MUSSO**

Guard-tackle. 6-2, 270. Born in Collinsville, III.. April 8, 1910. Died Sept. 5, 2000. Millikin. Inducted in 1982. 1933-44 Chicago Bears. Highlights: First player to achieve All-NFL status at two positions: tackle in 1935 and quard in 1937.

#### **BRONKO NAGURSKI**

Fullback. 6-2, 225. Born in Rainy River, Ontario, Canada, Nov. 3, 1908. Died Jan. 7, 1990. Minnesota. Inducted in 1963. 1930-37, 1943 Chicago Bears. Highlights: Charter enshrinee. 2,778 rushing yards in nine seasons. All-NFL five times.

#### IOF NAMATH

Ouarterback. 6-2, 200. Born in Beaver Falls, Pa., May 31, 1943. Alabama. Inducted in 1985. 1965-76 New York Jets, 1977 Los Angeles Rams. Highlights: First quarterback to pass for more than 4,000 yards in season, 1967. Guaranteed, delivered victory over Colts in Super Bowl III.

## EARLE (GREASY) NEALE

Coach. Born in Parkersburg, W.Va., Nov. 5, 1891. Died Nov. 2, 1973. West Virginia Wesleyan. Inducted in 1969. 1941-42, 1944-50 Philadelphia Eagles; co-coach, 1943 Phil-Pitt. Highlights: Turned Eagles into winners with three consecutive division crowns, NFL championships in 1948 and 1949.

# ERNIE NEVERS

Fullback. 6-1, 205. Born in Willow River, Minn., June 11, 1903. Died May 3, 1976. Stanford. Inducted in 1963. 1926-27 Duluth Eskimos, 1929-31 Chicago Cardinals. Highlights: Charter enshrinee. Holds NFL's longest-standing record, 40 points in one game in 1929.





#### **OZZIE NEWSOME**

Tight end. 6-2, 232. Born in Muscle Shoals, Ala., March 16, 1956. Alabama. Inducted in 1999. 1978-90 Cleveland Browns. **Highlights:** Finished career as all-time leader among tight ends with 662 receptions for 7,980 yards.

## RAY NITSCHKE

Linebacker. 6-3, 235. Born in Elmwood Park, Ill., Dec. 29, 1936. Died March 8, 1998. Illinois. Inducted in 1978. 1958-72 Green Bay Packers. Highlights: MVP of 1962 title game. Named NFL's all-time linebacker in 1969.

#### CHUCK NOLI

Coach. Born in Cleveland, Ohio, Jan. 5, 1932. Died June 13, 2014. Dayton. Inducted in 1993. 1969-91 Pittsburgh Steelers. **Highlights**: Coached for 23 years. Won four Super Bowl titles (IX, X, XIII, XIV).

## LEO NOMELLINI

Defensive tackle. 6-3, 264. Born in Lucca, Italy, June 19, 1924. Died Oct. 17, 2000. Minnesota. Inducted in 1969. 1950-63 San Francisco 49ers. Highlights: Played every 49ers game for 14 seasons. 10 Pro

#### BILL NUNN

Contributor. Born in Homewood, Pa., Sept. 30, 1924. Died May 6, 2014. West Virginia State College. Inducted in 2021. 1968-2014 Pittsburgh Steelers. Highlights: Pittsburgh Steelers "super scout." Credited with helping build the Steelers' dynasty of the 1970s. Helped draft many players who were integral in the Steelers' six Super Bowl championships during his tenure.

## JONATHAN OGDEN

Tackle. 6-9, 345. Born in Washington, D.C., July 31, 1974. Inducted in 2013. 1996-2007 Baltimore Ravens. Highlights: First-ever draft pick of the Ravens. Named first-team All-Pro six times. Elected to 11 Pro Bowls. Member of NFL's All-Decade Team of 2000s.

#### MERLIN OLSEN

Defensive tackle. 6-5, 270. Born in Logan, Utah, Sept. 15, 1940. Died March 11, 2010. Utah State. Inducted in 1982. 1962-76 Los Angeles Rams. Highlights: Member of the "Fearsome Foursome." Named to 14 consecutive Pro Bowls, Rams' all-time team.

#### JIM OTTO

Center. 6-2, 255. Born in Wausau, Wis., Jan. 5, 1938. Miami (Fla.). Inducted in 1980. 1960-74 Oakland Raiders. Highlights: Named AFL's all-time center. Played in 210 games, 12 AFL All-Star Games or Pro Bowls, six AFL/AFC title games.

#### STEVE OWEN

Tackle. Coach. 6-2, 235. Born in Cleo Springs, Okla., April 21, 1898. Died May 17, 1964. Phillips. Inducted in 1966. 1924-25 Kansas City Cowboys, 1925 Cleveland Bulldogs, 1926-31, 1933 New York Giants: coach, 1930-53 New York Giants. Highlights: Both player and coach. Coached Giants to record of 155-108-17, eight divisional titles, two NFL championships.

#### TERRELL OWENS

Wide receiver. 6-3, 224. Born in Alexander City, Ala., Dec. 7, 1973. Tennessee-Chattaneoga. Inducted in 2018. 1996-2003 San Francisco 49ers, 2004-05 Philadelphia Eagles, 2006-08 Dallas Cowboys, 2009 Buffalo Bills, 2010 Cincinnati Bengals. Highlights: Career totals: 1,078 catches for 15,934 yards, 14.8 yards per catch and 153 TDs. Registered nine 1,000-yard seasons. Had 60-or-more catches in all but three seasons. NFL's All-Decade Team of 2000s.

## ORLANDO PACE

Tackle. 6-7, 320. Born in Sandusky, Ohio, Nov. 4, 1975. Ohio State. Inducted in 2016. 1997-2008 St. Louis Rams, 2009 Chicago Bears. Highlights: First overall pick, 1997 NFL Draft. Blocked for three straight NFL MVPs. All-Pro five times.

#### ALAN PAGE

Defensive tackle. 6-4, 225. Born in Canton, Ohio, Aug. 7, 1945. Notre Dame. Inducted in 1988. 1967-78 Minnesota Vikings, 1978-81 Chicago Bears. Highlights: Dominating DT played in 238 consecutive games, four Super Bowls. Won league MVP honors in 1971.

## **BILL PARCELLS**

Coach. Born in Englewood, N.J., Aug. 22, 1941. Inducted in 2013. 1983-90 New York Giants, 1993-96 New England Patriots, 1997-99 New York Jets, 2003-06 Dallas Cowboys. Highlights: Only coach to lead four teams to the playoffs. Named NFL Coach of the Year twice (1986 and 1994). Let Giants to two Super Bowl titles. Overall record: 183-138-1.

## CLARENCE (ACE) PARKER

Ouarterback. 5-11, 168. Born in Portsmouth, Va., May 17, 1912. Died Nov. 6, 2013. Duke. Inducted in 1972. 1937-41 Brooklyn Dodgers, 1945 Boston Yanks, 1946 New York Yankes (AAFC). Highlights: Two-way threat. Two-time All-NFL performer, league MVP in 1940.

#### JIM PARKER

Guard-tackle. 6-3, 273. Born in Macon, Ga., April 3, 1934. Died July 18, 2005. Ohio State. Inducted in 1973. 1957-67 Baltimore Colts. Highlights: First full-time offensive lineman elected to Hall of Fame. All-NFL eight consecutive years, eight Pro Bowls.

## WALTER PAYTON

Running back. 5-10, 202. Born in Columbia, Miss., July 25, 1954. Died Nov. 1, 1999. Jackson State. Inducted in 1993. 1975-87 Chicago Bears. Highlights: NFL's all-time leading rusher (16,726 yards) and combined net yardage (21,803) at time of retirement.

# DREW PEARSON

Wide receiver. 6-0, 184. Born in South River, N.J., Jan. 12, 1951. Tulsa. Inducted in 2021. 1973-83 Dallas Cowboys. **Highlights**: Retired as Cowboys' career leader in catches (489) and yards (7,822). Member of NFL's All-Decade Team of 1970s. Big-game reputation reflected in 68 catches for 1,131 yards (16.6 avg.) and eight TDs in 22 postseason games.

#### JOE PERRY

Fullback. 6-0, 200. Born in Stevens, Ark., Jan. 22, 1927. Died April 25, 2011. Compton Junior College. Inducted in 1969. 1948-49 San Francisco 49ers (AAFC), 1950-60, 1963 San Francisco 49ers, 1961-62 Baltimore Colts. **Highlights**: First player in NFL history to gain 1,000 yards two consecutive seasons. 12,532 combined yards.

#### PETE PIHOS

End. 6-1, 210. Born in Orlando, Fla., Oct. 22, 1923. Died Aug. 16, 2011. Indiana. Inducted in 1970. 1947-55 Philadelphia Eagles. **Highlights:** Three-time NFL receiving champion. Caught winning touchdown in 1949 NFL Championship Game.

## TROY POLAMALU

Safety. 5-10, 207. Born in Garden Grove, Calif., April 19, 1981. Southern California. Inducted in 2020. 2003-14 Pittsburgh Steelers. Highlights: 32 interception for 398 yards and three TDs. First-team All-Pro four times. Voted to eight Pro Bowls.

#### **BILL POLIAN**

Contributor. Born in Bronx, N.Y., Dec. 8, 1942. New York University. Inducted in 2015. 1978-82 Kansas City Chiefs, 1984-92 Buffalo Bills, 1993-94 National Football League, 1995-97 Carolina Panthers, 1998-2011 Indianapolis Colts. Highlights: Spent 32 seasons in NFL. Turned the fortunes of three different NFL teams. Named NFL's Executive of the Year by The Sporting News six times.

## FRITZ POLLARD

Halfback-Coach. 5-9, 165. Born in Chicago, Ill., Jan. 27, 1894. Died May 11, 1986. Brown. Inducted in 2005. 1919-21, 1925-26. Akron Pros/Indians, 1922. Milwaukee Badgers, 1923, 1925. Hammond Pros, 1925. Providence Steam Roller. Highlights: True pioneer as one of two African American players in the NFL in 1920 and helped lead Akron to league title that season. In 1921, became the league's first black head coach.





#### JOHN RANDLE

Defensive tackle. 6-1, 278. Born in Hearne, Texas, Dec. 12, 1967. Trinity Valley Community College: Texas A&I. Inducted in 2010. 1990-2000 Minnesota Vikings, 2001-03 Seattle Seahawks. Highlights: Undrafted free agent rookle, record eight straight seasons with 10 or more sacks, had 137.5 career sacks. Voted to seven Pro Bowls, named All-Pro/NFC six consecutive years, All-AFC once.

#### HUGH (SHORTY) RAY

Supervisor of officials 1938-1952. Born in Highland Park, Ill., Sept. 21, 1884. Died Sept. 16, 1956. Illinois. Inducted in 1966. **Highlights**: Supervisor of Officials, 1938-1952. Streamlined rules to improve game tempo, player safety.

## ANDRE REED

Wide receiver. 6-2, 190. Born in Allentown, Pa., Jan. 29, 1964. Kutztown. Inducted in 2014. 1985-99 Buffalo Bills, 2000 Washington Redskins. Highlights: Most prolific receiver in Bill history. His 951 career receptions was third all-time when he retired.

#### ED REED

Safety. 5-11, 200. Born in St. Rose, La., Sept. 11, 1978. Miami (FL). Inducted in 2019. 2002-2012 Baltimore Ravens, 2013 Houston Texans, 2013 New York Jets. Highlights: NFL's Defensive Player of the Year, 2004. Career statistics: 64 interceptions returned for NFL record 1,590 yards and 7 TDs. Selected All-Pro six times.

#### DAN REEVES

Team owner. Born in New York, N.Y., June 30, 1912. Died April 15, 1971. Georgetown. Induction 1967. 1941-45 Cleveland Rams, 1946-71 Los Angeles Rams. Highlights: Moved Rams to Los Angeles in 1946 and opened up West Coast to pro football. First postwar team owner to sign African-American player.

#### MEL RENFRO

Cornerback-safety. 6-0, 192. Born in Houston, Texas, Dec. 30, 1941. Oregon. Inducted in 1996. 1964-77 Dallas Cowboys. Highlights: 52 interceptions for 626 yards and 3 touchdowns. Also added 842 yards on punt returns, 2,246 yards on kickoff returns. Elected to Pro Bowl first 10 seasons.

#### DARRELLE REVIS

Cornerback. 5-11, 198. Born July 14, 1985, in Aliquippa, Pa. Pittsburgh. Inducted in 2023. 2007-12 New York Jets, 2013 Tampa Bay Buccaneers, 2014 New England Patriots, 2015-16 New York Jets, 2017 Kansas City Chiefs. Highlights: Named to NFL's All-Decade Team of the 2010s. Finished career with 29 interceptions and 139 passes defensed.

#### JERRY RICE

Wide receiver. 6-2, 200. Born in Starksville, Miss., Oct. 13, 1962. Mississippi Valley State. Inducted in 2010. 1985-2000 San Francisco 49ers, 2001-04 Oakland Raiders, 2004 Seattle Seahawks. Highlights: NFL's all-time reception leader with 1,549 catches for 22,895 yards, 208 total touchdowns. Had 14 seasons with 1,000 yards receiving: 23,546 combined net yards. All-Pro 11 times, Super Bowl XXIII MVP.

#### LES RICHTER

Linebacker. 6-3, 238. Born in Fresno, Calif., Oct. 6, 1930. Died June 12, 2010. California Inducted in 2011. 1954-62 Los Angeles Rams. Highlights: Second overall pick in 1952 by New York Yanks. Rights traded to Rams in exchange for 11 players. Rugged, fierce competitor. Voted to eight straight Pro Bowls. Recorded 16 career interceptions, also handled Rams' placekicking duties early in career.

# JOHN RIGGINS

Running back. 6-2, 240. Born in Seneca, Kan., Aug. 4, 1949. Kansas. Inducted in 1992. 1971-75 New York Jets, 1976-79, 1981-85 Washington Redskins. Highlights: 11,352 rushing yards, 116 total touchdowns. MVP of Super Bowl XVII with 166 rushing yards including game- winning 43-yard touchdown.

#### JIM RINGO

Center. 6-2, 230. Born in Orange, N.J., Nov. 21, 1931. Died Nov. 19, 2007. Syracuse. Inducted in 1981. 1953-63 Green Bay Packers, 1964-67 Philadelphia Eagles. Highlights: Ten-time Pro Bowlights: Ten-time Pro Bowlights: Ten-time All-NFL selection. Started in then-record 182 consecutive games.

#### KEN RILEY

Cornerback. 5-11, 181. Born Aug. 6, 1947, in Bartow, Fla. Died June 7, 2020. Florida A&M. Inducted in 2023. 1969-83 Cincinnati Bengals. Highlights: Played in 207 NFL games, amassing 65 interceptions. Earned the AFC interception title in 1976, 1982, 1983. At induction, tied for fifth on the NFL's career interceptions list.

#### WILLIE ROAF

Tackle. 6-5, 300. Born in Pine Bluff, Arkansas, April 18, 1970. Louisiana Tech. Inducted in 2012. 1993-2001 New Orleans Saints, 2002-05 Kansas City Chiefs. Highlights: Voted to 11 Pro Bowls, named first-team All-Pro seven times. Member of both the NFL's All-Decade Team of the 1990s and 2000s.

## DAVE ROBINSON

Linebacker. 6-3, 245. Born in Mt. Holly, N.J., May 3, 1941. Induction in 2013. 1963-1972 Green Bay Packers, 1973-74 Washington Redskins. Highlights: Starting outside linebacker in three NFL championship game and two Super Bowl wins. Recorded 27 career interceptions. Voted to three Pro Bowl Bowls. Named to NFL's All-Decade Team of 1960s.

#### JOHNNY ROBINSON

Safety. 6-1, 205. Born in Delhi, La., Sept. 9, 1938. LSU. Inducted in 2019. 1960-71 Dallas Teans/Kansas City Chiefs. Highlights: Intercepted 57 career interceptions, returned for 741 yards and 1 TD. Named to AFL's All-Time Team. Singleseason best 10 interceptions in 1966 (led AFL) and 1970 (led NFL).

#### ANDY ROBUSTELLI

Defensive end. 6-0, 230. Born in Stamford, Connecticut, Dec. 6, 1925. Died May 31, 2011. Arnold College. Inducted in 1971. 1951-55 Los Angeles Rams, 1956-64 New York Giants. Highlights: Anchored defense in eight championship games. Named NFL's top player in 1962.

## ART ROONEY

Founder-team owner. Born in Coulterville, Pa., Jan. 27, 1901. Died Aug. 25, 1988. Georgetown, Duquesne. Inducted in 1964. 1933-39 Pittsburgh Pirates, 1940-42, 1945-88 Pittsburgh Steelers, 1943 Phil-Pitt, 1944 Card-Pitt. Highlights: Founded Pittsburgh Pirates in 1933 and renamed them Steelers in 1940. Team won four Super Bowls in 1970s.

#### DAN ROONEY

Administrator-team owner. Born in Pittsburgh, Pa., July, 20, 1932. Died April 13, 2017. Duquesne. Inducted in 2000. 1955-2017 Pittsburgh Steelers. Highlights: Served on the board of directors for the NFL Trust Fund, NFL Films, and Scheduling Committee. Played a key role in the labor agreement reached in 1993 between the NFL owners and players.

#### PETE ROZELLE

Commissioner. Born in South Gate, Calif., March 1, 1926. Died Dec. 6, 1996. Compton Junior College, San Francisco. Inducted in 1985. Commissioner, 1960-89. Highlights: Negotiated first league-wide television contract in 1962. Generally recognized as premier commissioner in all of sports. Credited with making NFL the nation's most popular sport.

## BOB ST. CLAIR

Tackle. 6-9, 265. Born in San Francisco, Calif., Feb. 18, 1931. Died April 20, 2015. San Francisco, Tulsa. Inducted in 1990. 1953-63 San Francisco 49ers. Highlights: Exceptional offensive lineman. Also played goalline defense and had 10 blocked field goals, 1956.





#### ED SABOL

Founder-president-chairman. Born in Atlantic City, N.J., Sept. 11, 1916. Died Feb. 9, 2015. Ohio State. Inducted in 2011. 1964-95 NFL Films. Highlights: Bid and received rights to film 1962 NFL Championship Game. Two years later, founded NFL Films. During his tenure, NFL Films won 52 Emmys. Vision and innovations changed the way sports were presented.

#### STEVE SABOL

Administrator/president. Born in Moorestown, N.J., Oct. 2, 1942. Died Sept. 18, 2012. Colorado College. Inducted in 2020. 1964-2012 NFL Films. Highlights: Artistic vision behind studio that completely revolutionized how fans watched the National Football League. Won 35 Emmys in more categories than any other person in TV history (writing, cinematography, editing, directing and producing).

#### BARRY SANDERS

Running back. 5-8, 203. Born in Wichita, Kan., July 16, 1968. Oklahoma State. Inducted in 2004. 1989-98 Detroit Lions. Highlights: 15,269 rushing yards, 99 touchdowns. Rushed for 1,000 yards in each of 10 seasons. NFL co-MVP, 1997. Selected to 10 Pro Bowls.

## **CHARLIE SANDERS**

Tight end. 6-4, 230. Born in Richlands, N.C., Aug. 25, 1946. Died July 2, 2015. Minnesota. Inducted in 2007. 1968-77 Detroit Lions. Highlights: 336 career receptions for 4,817 yards and 31 touchdowns. Selected to seven Pro Bowls. Named to the NFL's All-Decade Team of 1970s.

#### DEION SANDERS

Cornerback-kick returner-punt returner. 6-1, 195. Born in Fort Myers, Fla., Aug. 9, 1967. Florida State. Inducted in 2011. 1989-93 Atlanta Falcons, 1994 San Francisco 49ers, 1995-99 Dallas Cowboys, 2000 Washington Redskins, 2004-05 Baltimore Ravens. Highlights: First-team All-NFL nine times. Voted to the NFL's All-Decade Team of the 1990s at both cornerback and punt returner. 53 career interceptions. Career touchdowns included six on punt returns, three on kickoff returns, nine on interceptions, one fumble recovery and three receiving.

## WARREN SAPP

Defensive tackle. 6-2, 300.
Born in Orlando, Fla., Dec. 19, 1972. Inducted in 2013. 1995-2003 Tampa Bay Buccaneers, 2004-07 Oakland Raiders. Highlights: Amassed 96.5 career sacks. Named 1999 NFL Defensive Player of the Year. First-team All-Pro four straight seasons. Member of NFL's All-Decade Teams of 1990s and 2000s.

## GALE SAYERS

Running back. 6-0, 200. Born in Wichita, Kan., May 30, 1943. Died Sept. 23, 2020. Kansas. Inducted in 1977. 1965-71 Chicago Bears. Highlights: Broke into league by scoring rookie-record 22 touchdowns. Led league in rushing in 1966, 1969. MVP of three Pro Bowls.

#### JOE SCHMIDT

Linebacker. 6-0, 222. Born in Pittsburgh, Pa., Jan. 18, 1932. Pittsburgh Inducted in 1973. 1953-65 Detroit Lions. Hights: 24 interceptions. Lions' team captain for nine years. Mastered middle linebacker position that evolved in 1950s.

## TEX SCHRAMM

Team president-general manager. Born in San Gabriel, Calif., June 2, 1920. Died July 15, 2003. Texas. Inducted in 1991. 1947-56 Los Angeles Rams. 1960-89 Dallas Cowboys. Highlights: Played prominent role in AFL-NFL merger. Chairman of Competition Committee from 1966-88.

#### JUNIOR SEAU

Linebacker. 6-3, 250. Born in San Diego, Calif., Jan. 19, 1969. Died May 2, 2012. Southern California. Inducted in 2015. 1990-2002 San Diego Chargers, 2003-05 Miami Dolphins, 2006-09 New England Patriots. NFL Defensive Player of the Year in 1992. First-team All-Pro selection eight times. Selected to play in 12 Pro Bowls. Recorded 10 or more tackles in a game 64 times.

#### LEE ROY SELMON

Defensive end. 6-3, 250. Born in Eufaula, Okla., Oct. 20, 1954. Died Sept. 4, 2011. Oklahoma. Inducted in 1995. 1976-84 Tampa Bay Buccaneers. Highlights: 78½ sacks, 380 quarterback pressures, forced 28 fumbles. Six consecutive Pro Bowl selections.

#### RICHARD SEYMOUR

Defensive End/Defensive Tack-le. 6-6, 317. Born in Gadsden, S.C., Oct. 6, 1979. Georgia. Inducted in 2022. 2001-08 New England Patriots, 2009-12 Oak-land Raiders. Highlights: Career stats: 57.5 sacks, 39 passes defensed, two interceptions. Played in four AFC Championship Games and four Super Bowls, including victories in XXXVI, XXXVIII and XXXIX. Named to the NFL's All-Decade Team of the 2000s.

## SHANNON SHARPE

Tight end. 6-2, 230. Born in Chicago, Ill., June 26, 1968. Savannah State. Inducted in 2011. 1990-99, 2002-03 Denver Broncos, 2000-01 Baltimore Ravens. Highlights: Retired as NFL's career leader among TEs in catches (815), rec. yards (10,060) and TD receptions (62). All-Pro five times. Eight Pro Bowls. Won three Super Bowls in four-season stretch.

#### BILLY SHAW

Guard. 6-2, 258. Born in Natchez, Miss., Dec. 15, 1938. Georgia Tech. Inducted in 1999. 1961-69 Buffalo Bills. Highlights: First player who played entire career in AFL to be elected to Hall of Fame. Named to AFL's all-time team.

#### ART SHELL

Tackle. 6-5, 285. Born in Charleston, S.C., Nov. 26, 1946. Maryland State-Eastern Shore. Inducted in 1989. 1968-82. Oakland/Los Angeles Raiders. Highlights: Cornerstone of Raiders' offensive line in 1970s. 207 regular-season games, 23 postseason games, eight Pro Bowls.

## DONNIE SHELL

Safety. 5-11, 190. Born in Whitmire, S.C., Aug. 26, 1952. South Carolina State. Inducted in 2020. 1974-87 Pittsburgh Steelers. Highlights: Hard-hitting tackler and integral member of Steelers' vaunted defense. 51 interceptions for 490 yards. Voted to five consecutive Pro Bowls

## WILL SHIELDS

Guard 6-3, 320. Born in Fort Riley, Kan., Sept. 15, 1971. Nebraska, Inducted in 2015. 1993-2006 Kansas City Chiefs. Highlights: Earned 12 straight Pro Bowl berths. Never missed a game during 14-season career; 224 games played with 223 starts. Member of the NFL's All-Decade Team of the 2000s.

## DON SHULA

Coach. Born in Grand River, Ohio, Jan. 4, 1930. Died May 4, 2020. John Carroll. Inducted 1997. 1963-69 Baltimore Colts, 1970-95 Miami Dolphins. Highlights: Won more games (347) than any coach in NFL history. Won two Super Bowl titles, including Super Bowl VII when Dolphins recorded NFL's only perfect season (17-0).

# O.J. SIMPSON

Running back. 6-1, 212. Born in San Francisco, Calif., July 9, 1947. City College (San Francisco), Southern California. Inducted in 1985. 1969-77 Buffalo Bills, 1978-79 San Francisco 49ers. **Highlights**: In 1973, became first player to rush for 2,000 yards in season. Finished career with four rushing titles, 11,236 yards.

## MIKE SINGLETARY

Linebacker. 6-0, 230. Born in Houston, Texas, Oct. 9, 1958. Baylor. Inducted in 1998. 1981-92 Chicago Bears. Highlights: All-Pro choice eight times and All-NFC nine consecutive seasons. Selected to 10 Pro Bowls.





#### **DUKE SLATER**

Tackle. 6-1, 215. Born in Normal, Ill., Dec. 9, 1898. Died Aug. 14, 1966. Iowa. Inducted in 2020. 1922 Milwaukee Badgers, 1922-55 Rock Island Independents, 1926-31 Chicago Cardinals. Highlights: African-American pioneer in early years of the NFL. Starred as two-way lineman for 10 seasons. Named All-NFL four times. Also named second-team All-NFL seven times.

#### JACKIE SLATER

Tackle. 6-4, 277. Born in Jackson, Miss., May 27, 1954. Jackson State. Inducted in 2001. 1976-95 Los Angeles/St. Louis Rams. Highlights: Played 20 seasons, 259 games. Blocked for seven different 1,000-yard rushers. Seven Pro Bowls.

## **BRUCE SMITH**

Defensive end. 6-4, 280. Born in Norfolk, Va., June 18, 1963. Virginia Tech. Inducted in 2009. 1985-99 Buffalo Bills, 2000-03 Washington Redskins. Highlights: NFL's all-time leader in sacks with 200. Named All-Pro nine times, 11 Pro Bowls. Selected to NFL's All-Decade Team of 1980s and 1990s.

## **EMMITT SMITH**

Running back. 5-9, 207. Born in Pensacola, Fla., May 15, 1969. Florida. Inducted in 2010. 1990-2002 Dallas Cowboys, 2003-04 Arizona Cardinals. **Highlights**: Won four rushing titles in five years, recorded record 11 straight 1,000-yard seasons. NFL's all-time leading rusher with 18,355 yards, 164 rushing TDs. Won NFL MVP and Super Bowl XXVIII MVP in 1993.

#### JACKIE SMITH

Tight end. 6-4, 232. Born in Columbia, Miss., Feb. 23, 1940. Northwestern State (La.). Inducted in 1994. 1963-77 St. Louis Cardinals, 1978 Dallas Cowboys. **Highlights**: 480 receptions for 7,918 yards, 40 TDs. Third TE elected to Hall of Fame.

#### MAC SPEEDIE

End. 6-3, 203. Born in Odell, Ill., Jan. 12, 1920. Died March 12, 1993. Utah. Inducted in 2020. 1946-52 Cleveland Browns. Highlights: Established every major receiving record in fouryear history of AAFC. Career stats: 349 receptions for 5,602 yards and 33 TDs.

#### **ED SPRINKLE**

Defensive end/linebacker/end. 6-1, 206. Born in Bradshaw, Texas, Sept. 3, 1923. Died July 28, 2014. Hardin-Simmons, Navy. Inducted in 2020. 1944-55 Chicago Bears. Highlights: Regarded as one of first to gain fame by rushing passer. Defensive career totals: Four interceptions for 55 yards, one safety; recovered two fumbles for TDs.

#### KEN STABLER

Ouarterback. 6-3, 215. Born in Foley, Ala., Dec. 25, 1945. Died July 8, 2015. Alabama. Inducted in 2016. 1970-79 Oakland Raiders, 1980-81 Houston Oilers, 1982-84 New Orleans Saints. Highlights: Compiled impressive .661 winning percentage. Career totals: 27,938 yards, 194 TDs. First QB since AFL-NFL merger to lead team to five straight conference titles.

#### JOHN STALLWORTH

Wide receiver. 6-2, 191. Born in Tuscaloosa, Ala., July 15, 1952. Alabama A&M. Inducted in 2002. 1974-87 Pittsburgh Steelers. Highlights: 537 receptions for 8,723 yards, 63 touchdowns. Scored go-ahead touchdown in Super Bowl XIV on 73-yard reception.

#### DICK STANFEL

Guard. 6-3, 236. Born in San Francisco, Calif., July 20, 1927. Died June 22, 2015. San Francisco. Inducted in 2016. 1952-55 Detroit Lions, 1956-58 Washington Redskins. Highlights: Team MVP in 1953 championship season, rare honor for offensive lineman. All-NFL five times in seven seasons. Retired in prime to pursue coaching.

#### BART STARR

Quarterback. 6-1, 200. Born in Montgomery, Ala., Jan. 9, 1934. Died May 26, 2019. Alabama. Inducted in 1977. 1956-71 Green Bay Packers. Highlights: Quarterbacked Packers to six division titles, five NFL titles, and first two Super Bowls, both of which he was MVP.

#### ROGER STAUBACH

Quarterback. 6-3, 202. Born in Cincinnati, Ohio, Feb. 5, 1942. New Mexico Military Institute, Navy. Inducted in 1985. 1969-79 Dallas Cowboys. Highlights: Led Cowboys to four NFC titles and victories in Super Bowls VI, XII. When retired, 83.4 career passer rating was best of all-time.

## ERNIE STAUTNER

Defensive tackle. 6-2, 235. Born in Prinzing-by-Cham, Bavaria, April 20, 1925. Died Feb. 16, 2006. Boston College. Inducted in 1969. 1950-63 Pittsburgh Steelers. **Highlights**: Played in nine Pro Bowls and won the best lineman award in 1957. Recorded three safeties.

## JAN STENERUD

Kicker. 6-2, 190. Born in Fetsund, Norway, Nov. 26, 1942. Montana State. Inducted in 1991. 1967-79 Kansas City Chiefs, 1980-83 Green Bay Packers, 1984-85 Minnesota Vikings. **Highlights**: 1,699 points (580 extra points, 373 field goals). First pure placekicker to enter Hall of Fame.

## **DWIGHT STEPHENSON**

Center. 6-2, 255. Born in Murfreesboro, N.C., Nov. 20, 1957. Alabama. Inducted in 1998. 1980-87 Miami Dolphins. **Highlights:** Recognized as premier center of his time. All-Pro, All-AFC five straight years. Selected to five Pro Bowls.

## MICHAEL STRAHAN

Defensive end. 6-5, 255. Born in Houston, Texas, Nov. 21, 1971. Texas Southern. Inducted in 2014. 1993-2007 New York Giants. Highlights: Recorded 141.5 career sacks. His 22.5 sacks in 2001 is an NFL record. Named to NFL's All-Decade Team of 2000s.

## HANK STRAM

Coach. Born in Chicago, Ill., Jan. 3, 1923. Died July 4, 2005. Purdue. Inducted in 2003. 1960-74 Dallas Texans/Kansas City Chiefs, 1976-77 New Orleans Saints. Highlights: Overall record of 136-100-10. Recorded most wins in AFL history. Guided teams to titles in 1962, 1966, 1969. Led Chiefs to AFL win in Super Bowl IV.

#### KEN STRONG

Halfback. 5-11, 210. Born in West Haven, Conn., April 21, 1906. Died Oct. 5, 1979. NYL. Inducted in 1967. 1929-32 Staten Island Stapletons, 1933-35, 1939, 1944-47 New York Giants, 1936-37 New York Yanks (AFL). Highlights: Scored 17 points to lead Giants to win in 1934 'Sneakers' game. Led NFL with 64 points, 1933.

#### JOE STYDAHAR

Tackle. 6-4, 230. Born in Kaylor, Pa., March 17, 1912. Died March 23, 1977. West Virginia. Inducted in 1967. 1936-42, 1945-46 Chicago Bears. Highlights: One of stalwarts of Bears' 'Monsters of the Midway.' Played on five divisional, three NFL championship teams.

## LYNN SWANN

Wide receiver. 5-11, 180. Born in Alcoa, Tenn., March 7, 1952. Southern California. Inducted in 2001. 1974-82 Pittsburgh Steelers. Highlights: All-AFC three times. Selected to three Pro Bowls. MVP, Super Bowl X.

## PAUL TAGLIABUE

Commissioner. Born in Jersey City, N.J., Nov. 24, 1940. Georgetown, NYU. Inducted in 2020. 1989-2006 National Football League. Highlights: Helped grow NFL to unparalleled heights, establishing league as global brand. Created internet and TV networks. Secured largest TV contracts in entertainment history totaling \$25 billion.

## FRAN TARKENTON

Quarterback. 6-0, 185. Born in Richmond, Va., Feb. 3, 1940. Georgia. Inducted in 1986. 1961-66, 1972-78 Minnesota Vikings, 1967-71 New York Giants. Highlights: At retirement, held NFL records for attempts (6,467), completions (3,686), yards (47,003) and TDs (342). Four TD passes in first NFL game.

## CHARLEY TAYLOR

Running back-wide receiver. 6-3, 210. Born in Grand Prairie, Texas, Sept. 28, 1941. Died Feb. 19, 2022. Arizona State. Inducted in 1984. 1964-75, 1977 Washington Redskins. Highlights: Won rookie of year honors as running back. Switched to wide receiver and won receiving titles in 1966, 1967





#### JASON TAYLOR

Defensive end. 6-6, 260. Born in Pittsburgh, Pa., Sept. 1, 1974. Akron. Inducted in 2017. 1997-2007, 2009, 2011 Miami Dolphins, 2008 Washington Redskins, 2010 New York Jets. Highlights: NFL Defensive Player of the Year in 2006. Career stats: 139.5 sacks; eight interceptions for 110 yards and three TDs; 29 opponents' fumbles recovered; six TDs on fumble recoveries. Three safeties.

#### JIM TAYLOR

Fullback. 6-0, 216. Born in Baton Rouge, La., Sept. 20, 1935. Died Oct. 13, 2018. Hinds Junior College; LSU. Inducted in 1976. 1958-66 Green Bay Packers, 1967 New Orleans Saints. Highlights: 8,597 rushing yards, 558 points. In 1962, led league in rushing and scoring with 19 touchdowns.

## LAWRENCE TAYLOR

Linebacker. 6-3, 237. Born in Williamsburg, Va., Feb. 4, 1959. North Carolina. Inducted in 1999. 1981-93 New York Giants. Highlights: Redefined the position of outside linebacker. All-Pro nine times, 10 Pro Bowls. NFL MVP in 1986.

#### DERRICK THOMAS

Linebacker. 6-3, 243. Born in Miami, Fla., Jan. 1, 1967. Died Feb. 8, 2000. Alabama. Inducted in 2009. 1989-99 Kansas City Chiefs. Highlights: Set NFL record with seven sacks in one game. Recorded most sacks in NFL during 1990s. Nine Pro Bowls. Named to NFL's All-Decade Team of 1990s.

#### **EMMITT THOMAS**

Cornerback. 6-2, 192. Born in Angleton, Texas, June 3, 1943. Bishop. Inducted in 2008. 1966-78 Kansas City Chiefs. Highlights: Undrafted free agent. 58 interceptions, 937 yards, five TDs. Ranked fifth all-time in interceptions at retirement. Interception leader in AFL, 1969, and NFL, 1974.

#### JOE THOMAS

Tackle. 6-6, 312. Born Dec. 4, 1984, in Brookfield, Wis. Wisconsin. Inducted in 2023. 2007-17 Cleveland Browns. Highlights: Played NFL-record 10,363 consecutive snaps. First offensive lineman to be named to Pro Bowl each of his first 10 seasons. First-team All-Pro honors six seasons (2009-11, 2013-15).

#### THURMAN THOMAS

Running back. 5-10, 198. Born in Houston, Texas, May 16, 1966. Oklahoma State. Inducted in 2007. 1988-99 Buffalo Bills, 2000 Miami Dolphins. Highlights: Amassed 16,532 total yards including 12,074 yards rushing. Scored 88 touchdowns. Only player in history to lead league in yards from scrimmage four straight sea-

#### ZACH THOMAS

Linebacker. 5-11, 235. Born Sept. 1, 1973, in Pampa, Texas. Texas Tech. Inducted in 2023. 1996-2007 Miami Dolphins, 2008 Dallas Cowboys. Highlights: AFC Defensive Rookie of the Year in 1996. 100 tackles each of first 11 seasons. Firstteam All-Pro five times (1998, 1999, 2002, 2003, 2006). Voted to seven Pro Bowls.

#### JIM THORPE

Halfback. 6-1, 190. Born in Prague, Okla., May 28, 1888. Died March 28, 1953. Carlisle. Inducted in 1963. 1915-17, 1919-1920, 1926 Canton Bulldogs, 1921 Cleveland Indians, 1924-223 Oorang Indians, 1924 Rock Island Independents, 1925 New York Giants, 1928 Chicago Cardinals. Highlights: Charter enshrinee. First president of American Professional Football Association, 1920. Played for 12 seasons.

## MICK TINGELHOFF

Center. 6-2, 237. Born in Lexington, Neb., May 22, 1940. Died Sept. 11, 2021. Nebraska. Inducted in 2015. 1962-78 Minnesota Vikings. Highlights: Signed as a rookie free agent. Earned starting nod as rookie and never relinquished role during career. All-NFL/All-Prochoice seven times (1964-70).

#### ANDRE TIPPETT

Linebacker. 6-3, 240. Born in Birmingham, Ala., Dec. 27, 1959. Iowa; Ellsworth (Iowa) Junior College. Inducted in 2008. 1982-88, 1990-93 New England Patriots. Highlights: Recorded 100 career sacks including personal best 18. sacks, 1984. Named to five straight Pro Bowls, 1985-89.

#### Y.A. TITTLE

Quarterback. 6-0, 200. Born in Marshall, Texas, Oct. 24, 1926. Died Oct. 8, 2017. LSU. Inducted in 1971. 1948-49 Baltimore Colts (AAFC), 1950 Baltimore Colts, 1951-60 San Francisco 49ers, 1961-64 New York Giants. Highlights: 33,070 yards, 242 touchdowns. 33 touchdown passes in 1962 and 36 in 1963. Three-time league Player of the Year.

## LADAINIAN TOMLINSON

Running back. 5-10, 221. Born in Rosebud, Texas, June 23, 1979. TCU. Inducted in 2017. 2001-09 San Diego Chargers, 2010-11 New York Jets. Highlights: Captured back-to-back rushing titles, 2006-07. Named NFL's 2006 Most Valuable Player. 13,684 career yards on 3,174 carries and 145 rushing touchdowns. Added 4,772 yards on 624 catches and 17 TD receptions.

## GEORGE TRAFTON

Center. 6-2, 235. Born in Chicago, Ill., Dec. 6, 1896. Died Sept. 5, 1971. Notre Dame. Inducted in 1964. 1920-32 Decatur Staleys/Chicago Staleys/Chicago Bears. Highlights: First center to snap with one hand. Named top NFL center of 1920s.

#### **CHARLEY TRIPPI**

Halfback/quarterback. 6-0, 185. Born in Pittston, Pa., Dec. 14, 1922. Died Oct. 19, 2022. Georgia. Inducted in 1968. 1947-55 Chicago Cardinals. Highlights: One of football's most versatile performers. Played halfback five years, quarterback for two, defense for two.

#### EMLEN TUNNELL

Safety. 6-1, 200. Born in Bryn Mawr, Pa., March 29, 1925. Died July 22, 1975. Toledo, Iowa. Inducted in 1967. 1948-58 New York Giants, 1959-61 Green Bay Packers. Highlights: 79 interceptions. Gained more yards on kickoff, punt and interception returns (924) in 1952 than that season's NFL rushing leader.

## CLYDE (BULLDOG) TURNER

Center. 6-2, 235. Born in Plains, Texas, March 10, 1919. Died Oct. 30, 1998. Hardin-Simmons. Inducted in 1966. 1940-52 Chicago Bears. Highlights: Anchored defense for four NFL championship teams, including four interceptions in five title qames.

## JOHNNY UNITAS

Quarterback. 6-1, 195. Born in Pittsburgh, Pa., May 7, 1933. Died Sept. 11, 2002. Louisville. Inducted in 1979. 1956-72 Baltimore Colts, 1973 San Diego Chargers. Highlights: 40,239 passing yards, 290 touchdowns. Led Colts to two NFL championships. Passed for at least one touchdown in 47 consecutive games.

#### GENE UPSHAW

Guard. 6-5, 255. Born in Robstown, Texas, Aug. 15, 1945. Died Aug. 20, 2008. Texas A & I. Inducted in 1987. 1967-81 Oakland Raiders. Highlights: Premier guard of his era, played in 10 AEL/AFC Championship Games, three Super Bowls, seven Pro Bowls.

# BRIAN URLACHER

Linebacker. 6-4, 258. Born in Pasco, Wash., May 25, 1978. New Mexico. Inducted in 2018. 2000-12 Chicago Bears. Highlights: Named Defensive Rookie of the Year, 2000. Defensive Player of the Year, 2005. Career statistics include 41.5 sacks and 22 interceptions. Voted to eight Pro Bowls. Named to NFL All-Decade Team of 2000s.





#### NORM VAN BROCKLIN

Quarterback. 6-1, 190. Born in Eagle Butte, South Dakota, March 15, 1926. Died May 2, 1983. Oregon. Inducted in 1971. 1949-57 Los Angeles Rams, 1958-60 Philadelphia Eagles. Highlights: NFL-record 554 yards passing in 1951 season opener. Guided Eagles to NFL crown as league's Most Outstanding Player in 1960.

#### STEVE VAN BUREN

Halfback. 6-1, 200. Born in La Ceiba, Honduras, Dec. 28, 1920. Died Aug. 23, 2012. LSU. Inducted in 1965. 1944-51 Philadelphia Eagles. Highlights: Four-time rushing champion. Won 1944 puntreturn title and was 1945 kickoff-return champion.

#### DICK VERMEIL

Coach. Born in Calistoga, Calif., Oct. 30, 1936. Napa Junior College, San Jose State. Inducted in 2022. 1976-82 Philadelphia Eagles, 1997-99 St. Louis Rams, 2001-05 Kansas City Chiefs. Highlights: Mastered three-year turnaround, leading the Eagles, Rams and Chiefs to the postseason after years on the outside. Named NFL Coach of the Year twice by Sporting News (1979, 1999) and once by the Associated Press (1999). Overall record: 126-114-0.

## DOAK WALKER

Halfback. 5-11, 173. Born in Dallas, Texas, Jan. 1, 1927. Died Sept. 27, 1998. Southern Methodist. Inducted in 1986. 1950-55 Detroit Lions. Highlights: 534 points. Won two NFL scoring titles. Had winning 67-yard scoring run in 1952 title game.

# BILL WALSH

Coach. Born in Los Angeles, Calif., Nov. 30, 1931. Died July 30, 2007. San Jose State. Inducted in 1993. 1979-88 Sartenaction State State. Highlights: 102-63-1 coaching record. Guided 49ers to three Super Bowl titles (XVI, XIX, XXIII) in 10 years.

#### DeMARCUS WARE

Linebacker-Defensive End. 6-4, 258. Born July 31, 1982, in Auburn, Ala. Troy. Inducted in 2023. 2005-13 Dallas Cowboys, 2014-16 Denver Broncos. Highlights: Led NFL in sacks twice (with 20 in 2008 and 15.5 in 2010). Holds Cowboys' career sacks record (117). Named to NFL's All-Decade Team of 2000s.

#### PAUL WARFIELD

Wide receiver. 6-0, 188. Born in Warren, Ohio, Nov. 28, 1942. Ohio State. Inducted in 1984. 1964-69, 1976-77 Cleveland Browns, 1970-74 Miami Dolphins. Highlights: 8,565 yards receiving, 85 touchdowns. Eight-time Pro Bowl player. Key to both Cleveland and Miami offenses.

#### KURT WARNER

Quarterback. 6-2, 220. Born in Burlington, Iowa, June 22, 1971. Northern Iowa, Inducted in 2017. 1998-2003 St. Louis Rams, 2004 New York Giants, 2005-09 Arizona Cardinals. Highlights: Two-time NFL MVP (1999 and 2001). Named Super Bowl XXXIV MVP. Four-time Pro Bowl choice, led NFL in average gain per attempt three times.

#### **BOB WATERFIELD**

Quarterback. 6-2, 200. Born in Elmira, N.Y., July 26, 1920. Died March 25, 1983. UCLA. Inducted in 1965. 1945 Cleveland Rams, 1946-52 Los Angeles Rams. Highlights: NFL MVP as rookie in 1945, leading Rams to NFL title. Grabbed 20 interceptions in limited defensive duties

#### MIKE WEBSTER

Center. 6-2, 260. Born in Tomahawk, Wis., March 18, 1952. Died Sept. 24, 2002. Wisconsin. Inducted in 1997. 1974-88 Pittsburgh Steelers, 1989-90 Kansas City Chiefs. Highlights: Played in 245 games, selected to nine Pro Bowls, and won four Super Bowls during 17-year career.

#### ROGER WEHRLI

Cornerback. 6-0, 190. Born in New Point, Mo., Nov. 26, 1947. Missouri. Inducted in 2007. 1969-82 St. Louis Cardinals. **Highlights:** 40 career interceptions. Named to the NFL's All-Decade Team of 1970s. All-Pro five times. Selected to seven Pro Bowls.

## ARNIE WEINMEISTER

Defensive tackle. 6-4, 235. Born in Rhein, Saskatchewan, Canada, March 23, 1923. Died June 29, 2000. Washington. Inducted in 1984. 1948-49 New York Yankees (AAFC), 1950-53 New York Giants. Highlights: Dominant defensive tackle of his time. Four-time All-NFL selection, four Pro Bowls.

## RANDY WHITE

Defensive tackle. 6-4, 265. Born in Pittsburgh, Pa., Jan. 15, 1953. Maryland. Inducted in 1994. 1975-88 Dallas Cowboys. Highlights: Missed only one game in 14 seasons. Co-MVP of Super Bowl XII. Ninetime Pro Bowl selection.

#### REGGIE WHITE

Defensive end. 6-5, 291. Born in Chattanooga, Tenn., Dec. 19, 1961. Died Dec. 26, 2004. Tennessee. Inducted in 2006. 1985-92 Philadelphia Eagles, 1993-98 Green Bay Packers, 2000 Carolina Panthers. Highlights: Retired as all-time sack leader with 198. Named All-Pro 13 of 15 seasons including 10 as first-team selection. Named to 13 straight Pro Bowls.

#### DAVE WILCOX

Linebacker. 6-3, 241. Born in Ontario, Oregon, Sept., 29, 1942. Died April 19, 2023. Boise State, Oregon. Inducted in 2000. 1964-74 San Francisco 49ers. Highlights: Seven Pro Bowls, All-NFL five times. Missed only one game because of injury.

## AENEAS WILLIAMS

Cornerback-safety. 5-11, 194. Born in New Orleans, La., Jan. 29, 1968. Southern University. Inducted in 2014. 1991-2000 Phoenix/Arizona Cardinals, 2001-04 St. Louis Rams. Highlights: Named to Pro Bowl seven times as a cornerback, once as safety. Recorded 55 interceptions for 807 yards, nine TDs. Named to NFL's All-Decade Team of 2000s.

#### **BILL WILLIS**

Guard. 6-2, 215. Born in Columbus, Ohio, Oct. 5, 1921. Died Nov. 27, 2007. Ohio State. Inducted in 1977. 1946-53 Cleveland Browns (AAFC/NFL). Highlights: Two-way player who excelled on defense. Fourtime All-NFL player, played in three Pro Bowls.

## LARRY WILSON

Safety. 6-0, 190. Born in Rigby, Idaho, March 24, 1938. Died Sept. 17, 2020. Utah. Inducted in 1978. 1960-72 St. Louis Cardinals. Highlights: 52 interceptions. Had interception in seven consecutive games in 1966. Made "safety blitz" famous.

#### RALPH WILSON JR.

Team owner-founder. Born in Columbus, Ohio, Oct. 17, 1918. Died March 25, 2013. Virginia, Michigan. Inducted in 2009. 1960-2013 Buffalo Bills. High-lights: Founded team. Bills teams captured back-to-back AFL titles in mid-1960s. Unprecedented four straight Super Bowl appearances.

## KELLEN WINSLOW

Tight end. 6-5, 250. Born in St. Louis, Mo., Nov. 5, 1957. Missouri. Inducted in 1995. 1979-87 San Diego Chargers Hightights: 541 receptions for 6,741 yards, 45 touchdowns. 13 catches. Blocked field goal in 1981 playoff win over Miami.

## ALEX WOJCIECHOWICZ

Center. 6-0, 235. Born in South River, N.J., Aug. 12, 1915. Died July 13, 1992. Fordham. Inducted in 1968. 1938-46 Detroit Lions, 1946-50 Philadelphia Eagles. Highlights: One of league's first iron men. Played both ways for eight years with Lions.





#### RON WOLF

Contributor. Born in New Freedom, Pa., Dec. 30, 1938. Oklahoma. Inducted in 2015. 1963-74, 1979-89 Oakland/Los Angeles Raiders, 1966 American Football League, 1976-78 Tampa Bay Buccaneers, 1990-91 New York Jets, 1991-2001 Green Bay Packers Highlights: Recognized as one of finest personnel men in pro football. Began career as a scout for Raiders in 1963. Spent 23 seasons helping build Raiders franchise. Turned Packers into dominant NFL franchise

## WILLIE WOOD

Safety. 5-10, 190. Born in Washington, D.C., Dec. 23, 11936. Died Feb. 3, 2020. Southern California. Inducted in 1989. 1960-71 Green Bay Packers. Highlights: 48 interceptions. Competed in six NFL Championship Games and Super Bowls I and II.

#### CHARLES WOODSON

Cornerback/safety. 6-1, 210. Born in Fremont, Ohio, Oct. 7, 1976. Michigan. Inducted in 2021. 1998-2005, 2013-15 Oakland Raiders, 2006-12 Green Bay Packers. Highlights: AP Defensive Rookie of the Year, 1998. Totaled 65 career interceptions. First player in NFL history with 50 career interceptions and 20 sacks. AP Defensive Player of NFL's All-Decade Team of the 2000s.

# ROD WOODSON

Cornerback-safety. 6-0, 200. Born in Fort Wayne, Ind., March 10, 1965. Purdue. Inducted in 2009. 1987-96 Pittsburgh Steelers, 1997 San Francisco 49ers, 1998-2001 Baltimore Ravens, 2002-03 Oakland Raiders. Highlights: 71 interceptions returned for 1,483 yards and NFL-record 12 TDs. Named NFL Defensive Player of Year, 1993. Member of NFL's 75th Anniversary Team. 11 Pro Bowls.

#### RAYFIELD WRIGHT

Tackle. 6-6, 255. Born in Griffin, Ga., Aug. 23, 1945. Died April 7, 2022. Fort Valley State. Inducted in 2006. 1967-79 Dallas Cowboys. Highlights: Named first- or second-team All-Pro and voted to Pro Bowl six straight seasons, 1971-76. Played in six NFC championship games and five Super Bowls. Named to NFL's All-Decade Team of 1970s.

#### **RON YARY**

Tackle. 6-5, 255. Born in Chicago, Ill., July 16, 1946. Cerritos (Calif.) J.C., Southern California. Inducted in 2001. 1968-81 Minnesota Vikings, 1982 Los Angeles Rams. Highlights: All-Pro six consecutive seasons, All-NFC eight consecutive years. Named to seven Pro Bowls. Started in four Super Bowls and five NFL/NFC Championship Games.

## **BRYANT YOUNG**

Defensive Tackle/Defensive End. 6-3, 291. Born in Chicago Heights, Illinois, January 27, 1972. Notre Dame. Inducted in 2022. 1994-2007 San Francisco 49ers. Highlights: Amassed 89.5 career sacks. Registered multiple sacks in each of his 14 seasons. Started in two NFC Championship Games and one Super Bowl (49ers' victory in SB XXIX). First-leam All-Pro twice (1996, 1998). Voted to four Prowds. Named to NFL's All-Decade Team of the 1990s.

## **GEORGE YOUNG**

Contributor/general manager. Born in Baltimore, Md., Sept. 22, 1930. Died Dec. 8, 2001. Bucknell, Johns Hopkins, Loyola. Inducted in 2020. 1968-74 Baltimore Colts, 1975-78 Miami Dolphins, 1979-97 New York Giants, 1998-2001 National Football League. Highlights: General manager of Giants teams that won Super Bowls XXI, XXV. Was named NFL Executive of the Year unprecedented five times, 1984, 1986, 1990, 1993, 1997.

#### STEVE YOUNG

Quarterback. 6-2, 205. Born in Salt Lake City, Utah, Oct. 11, 1961. Brigham Young. Inducted in 2005. 1985-86 Tampa Bay Buccaneers, 1987-99 San Francisco 49ers. Highlights: Led NFL in passing a record-tying six times. Passed for more than 33,000 yards and 232 touchdowns in career. MVP of Super Bowl XXIX. Elected to seven Pro Bowls.

#### JACK YOUNGBLOOD

Defensive end. 6-4, 247. Born in Jacksonville, Fla., Jan. 26, 1950. Florida. Inducted in 2001. 1971-84 Los Angeles Rams. Highlights: Played in clubrecord 201 consecutive games. Played in five NFC Championship Games, one Super Bowl. Named All-Pro five times, All-NFC seven times. Elected to seven consecutive Pro Bowls. Lions

#### GARY ZIMMERMAN

Tackle. 6-6, 294. Born in Fullerton, Callf., Dec. 13, 1961. Oregon. Inducted in 2008. 1986-92 Minnesota Vikings, 1993-97 Denver Broncos. Highlights: Named to seven Pro Bowls. One of handful of players to be named to two NFL All-Decade Teams, 1980s and 1990s.





CHARTER CLASS, 1963 (Sept. 7, 1963) Sammy Baugh Rert Rell' Joe Carr\* Farl (Dutch) Clark\* Harold (Red) Grange\* George Halas\* Mel Hein\* Wilbur (Pete) Henry Robert (Cal) Hubbard\* Don Hutson' Earl (Curly) Lambeau\* Tim Mara\* George Preston Marshall\* John (Blood) McNally\* Bronko Nagurski\* Frnie Nevers Jim Thorpe\*

CLASS OF 1964 (Sepl. 6, 1964) Jimmy Conzelman\* Ed Healey\* Clarke Hinkle\* William Roy (Link) Lyman\* Mike Michalske\* Art Rooney\* George Trafton\*

CLASS OF 1965 (Sept. 12, 1965) Guy Chamberlin\* John (Paddy) Driscoll\* Dan Fortmann\* Otto Graham\* Sid Luckman\* Steve Van Buren\* Bob Waterfield\*

CLASS OF 1966 (Sept. 17, 1966) Bill Dudley\* Joe Guyon\* Arnie Herber\* Walt Kiesling\* George McAfee\* Steve Owen\* Hugh (Shorty) Ray\* Clyde (Bulldog) Turner\*

CLASS OF 1967 (Aug. 5, 1967) Chuck Bednarik\* Charles W. Bidwill Sr.\* Paul Brown\* Bobby Layne\* Dan Reeves\* Ken Strong\* Joe Stydahar\* Emlen Tunnell\*

CLASS OF 1968 (Aug. 3, 1968) Cliff Battles' Art Donovan' Elroy (Crazylegs) Hirsch' Wayne Millner' Marion Motley' Charley Trippi' Alex Wojciechowicz'

CLASS OF 1969 (Sept. 13, 1969) Albert Glen (Turk) Edwards' Earle (Greasy) Neale\* Leo Nomellini\* Joe Perry\* Ernie Stautner\*

CLASS OF 1970 (Aug. 8, 1970) Jack Christiansen\* Tom Fears\* Hugh McElhenny\* Pete Pihos\*

CLASS OF 1971 (July 31, 1971) Jim Brown\* Bill Hewitt\* Frank (Bruiser) Kinard\* Vince Lombardi\* Andy Robustelli\* Y. A. Tittle\* Norm Van Brocklin\* CLASS OF 1972 (July 29, 1972) Lamar Hunt\* Gino Marchetti\* Ollie Matson\* Clarence (Ace) Parker\*

CLASS OF 1973 (July 28, 1973) Raymond Berry Jim Parker\* Joe Schmidt

CLASS OF 1974 (July 27, 1974) Tony Canadeo\* Bill George\* Lou Groza\* Dick (Night Train) Lane\*

CLASS OF 1975 (Aug. 2, 1975) Roosevelt Brown\* George Connor\* Dante Lavelli\* Lenny Moore

CLASS OF 1976 (July 24, 1976) Ray Flaherty\* Len Ford\* Jim Taylor\*

CLASS OF 1977 (July 30, 1977) Frank Gifford\* Forrest Gregg\* Gale Sayers\* Bill Willic\*

CLASS OF 1978 (July 29, 1978) Lance Alworth Weeb Ewbank\* Alphonse (Tuffy) Leemans\* Ray Nitschke\* Larry Wilson\*

CLASS OF 1979 (July 28, 1979) Dick Butkus Yale Lary\* Ron Mix Johnny Unitas\*

CLASS OF 1980 (Aug. 2, 1980) Herb Adderley David (Deacon) Jones\* Bob Lilly Jim Otto

CLASS OF 1981 (Aug. 1, 1981) Morris (Red) Badgro\* George Blanda\* Willie Davis\* Jim Ringo\*

CLASS OF 1982 (Aug. 7, 1982) Doug Atkins\* Sam Huff\* George Musso\* Merlin Olsen\*

CLASS OF 1983 (July 30, 1983) Bobby Bell Sid Gillman\* Sonny Jurgensen Bobby Mitchell\* Paul Warfield

CLASS OF 1984 (July 28, 1984) Willie Brown\* Mike McCormack\* Charley Taylor\* Arnie Weinmeister\* CLASS OF 1985 (Aug. 3, 1985) Frank Gatski\* Joe Namath Pete Rozelle\* O. J. Simpson Roger Staubach

CLASS OF 1986 (Aug. 2, 1986) Paul Hornung\* Ken Houston Willie Lanier Fran Tarkenton Doak Walker\*

CLASS OF 1987 (Aug. 8, 1987) Lary Csonka Len Dawson\* Joe Greene John Henry Johnson\* Jim Langer\* Gene Upshaw\*

CLASS OF 1988 (July 30, 1988) Fred Biletnikoff Mike Ditka Jack Ham Alan Page

CLASS OF 1989 (Aug. 5, 1989) Mel Blount Terry Bradshaw Art Shell Willie Wood\*

CLASS OF 1990 (Aug. 4, 1990) Buck Buchanan\* Bob Griese Franco Harris\* Ted Hendricks Jack Lambert Tom Landry\* Roh St Clair\*

CLASS OF 1991 (July 27, 1991) Earl Campbell John Hannah Stan Jones\* Tex Schramm\* Jan Stenerud

CLASS OF 1992 (Aug. 1, 1992) Lem Barney Al Davis\* John Mackey\* John Riggins

CLASS OF 1993 (July 31, 1993) Dan Fouts Larry Little Chuck Noll\* Walter Payton\* Bill Walsh\*

CLASS OF 1994 (July 30, 1994) Tony Dorsett Bud Grant\* Jimmy Johnson Leroy Kelly Jackie Smith Randy White

CLASS OF 1995 (July 29, 1995) Jim Finks\* Henry Jordan\* Steve Largent Lee Roy Selmon\* Kellen Winslow (July 27, 1996) Lou Creekmur\* Dan Dierdorf Joe Gibbs Charlie Joiner Mel Renfro

CLASS OF 1997 (July 26, 1997) Mike Haynes Wellington Mara\* Don Shula\* Mike Webster\*

CLASS OF 1998 (Aug. 1, 1998) Paul Krause Tommy McDonald\* Anthony Muñoz Mike Singletary Dwight Stephenson

CLASS OF 1999 (Aug. 7, 1999) Eric Dickerson Tom Mack Ozzie Newsome Billy Shaw Lawrence Taylor

CLASS OF 2000 (July 29, 2000) Howie Long Ronnie Lott Joe Montana Dan Rooney\* Dave Wilcox

CLASS OF 2001 (Aug. 4, 2001) Nick Buoniconti\* Marv Levy Mike Munchak Jackie Slater Lynn Swann Ron Yary Jack Youngblood

CLASS OF 2002 (Aug. 3, 2002) George Allen\* Dave Casper Dan Hampton Jim Kelly John Stallworth

CLASS OF 2003 (Aug. 3, 2003) Marcus Allen Elvin Bethea Joe DeLamielleure James Lofton Hank Stram\*

CLASS OF 2004 (Aug. 8, 2004) Bob (Boomer) Brown Carl Eller John Elway Barry Sanders

CLASS OF 2005 (Aug. 7, 2005) Benny Friedman\* Dan Marino Fritz Pollard\* Steve Young

CLASS OF 2006 (Aug. 6, 2006) Troy Aikman Harry Carson John Madden\* Warren Moon Reggie White\* Rayfield Wright\*

CLASS OF 2007 (Aug. 4, 2007) Gene Hickerson\* Michael Irvin Bruce Matthews Charlie Sanders\* Thurman Thomas Roger Wehrli

**®** 

CLASS OF 2008 (Aug. 2, 2008) Fred Dean\* Darrell Green Art Monk Emmitt Thomas Andre Tippett Gary Zimmerman

CLASS OF 2009 (Aug. 8, 2009) Bob Hayes\* Randall McDaniel Bruce Smith Derrick Thomas\* Ralph Wilson Jr.\* Rod Woodson

CLASS OF 2010 (Aug. 7, 2010) Russ Grimm Rickey Jackson Dick LeBeau Floyd Little\* John Randle Jerry Rice Emmitt Smith

CLASS OF 2011 (Aug. 6, 2011) Richard Dent Marshall Faulk Chris Hanburger Les Richter\* Ed Sabol\* Deion Sanders Shannon Sharpe

CLASS OF 2012 (Aug. 4, 2012) Jack Butler\* Dermontti Dawson Chris Doleman\* Cortez Kennedy\* Curtis Martin Willie Roaf

CLASS OF 2013 (Aug. 3, 2013) Larry Allen Cris Carter Curley Culp\* Jonathan Ogden Bill Parcells Dave Robinson Warren Sapp

CLASS OF 2014 (Aug. 2, 2014) Derrick Brooks Ray Guy\* Claude Humphrey\* Walter Jones Andre Reed Michael Strahan Aeneas Williams

CLASS OF 2015 (Aug. 8, 2015) Jerome Bettis Tim Brown Charles Haley Bill Polian Junior Seau\* Will Shields Mick Tingelhoff\* Ron Wolf

CLASS OF 2016 (Aug. 6, 2016) Edward DeBartolo Jr. Tony Dungy Brett Favre Kevin Greene\* Marvin Harrison Orlando Pace Ken Stabler\* Dick Stanfel\* CLASS OF 2017 (Aug. 5, 2017) Morten Andersen Terrell Davis Kenny Easley Jerry Jones Jason Taylor LaDainian Tomlinson Kurt Warner

CLASS OF 2018 (Aug. 4, 2018) Bobby Beathard\* Robert Brazile Brian Dawkins Jerry Kramer Ray Lewis Randy Moss Terrell Owens Brian Urlacher

CLASS OF 2019 (Aug. 3, 2019) Champ Bailey Pat Bowlen\* Gil Brandt Tony Gonzalez Ty Law Kevin Mawae Ed Reed Johnny Robinson

CENTENNIAL CLASS OF 2020 (April 28, 2021) Bobby Dillon\* Winston Hill\* Alex Karras\* Steve Sabol\* Duke Slater\* Mac Speedie\* Ed Sprinkle\* George Young\*

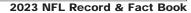
(Aug. 7, 2021) Steve Atwater Isaac Bruce Harold Carmichael Jimbo Covert Bill Cowher Cliff Harris Steve Hutchinson Edgerrin James Jimmy Johnson Troy Polamalu Donnie Shell Paul Tagliabue

CLASS OF 2021 (Aug. 8, 2021) Alan Faneca Tom Flores Calvin Johnson John Lynch Peyton Manning Bill Nunn\* Drew Pearson Charles Woodson

CLASS OF 2022 (Aug. 6, 2022) Tony Boselli Cliff Branch\* LeRoy Butler Art McNally\* Sam Mills\* Richard Seymour Dick Vermeil Bryant Young

CLASS OF 2023 (Aug. 5, 2023) Ronde Barber Don Coryell\* Chuck Howley Joe Klecko Darrelle Revis Ken Riley\* Joe Thomas Zach Thomas DeMarcus Ware

\*Deceased





#### 1869

Rutgers and Princeton played a college soccer football game, the first ever, Nov. 6. The game used modified London Football Association rules. During the next seven years, rugby gained favor with the major eastern schools over soccer, and modern football began to develop from rugby.

#### 1876

At the Massasoit convention, the first rules for American football were written. Walter Camp, who would become known as the father of American football, first became involved with the game.

#### 1892

In an era in which football was a major attraction of local athletic clubs, an intense competition between two Pittsburgh-area clubs, the Allegheny Athletic Association (AAA) and the Pittsburgh Athletic Club (PAC), led to the making of the first professional football player. Former Yale All-America guard William (Pudge) Heffelfinger was paid \$500 by the AAA to play in a game against the PAC, becoming the first person to be paid to play football, Nov. 12. The AAA won the game 4-0 when Heffelfinger picked up a PAC fumble and ran 35 yards for a touchdown

#### 1893

The Pittsburgh Athletic Club signed one of its players, probably halfback Grant Dibert, to the first known pro football contract, which covered all of the PAC's games for the year.

## 1895

John Brallier became the first football player to openly turn pro, accepting \$10 and expenses to play for the Latrobe YMCA against the Jeannette Athletic Club.

## 1896

The Allegheny Athletic Association team fielded the first completely professional team for its abbreviated two-game season.

#### 1897

The Latrobe Athletic Association football team went entirely professional, becoming the first team to play a full season with only professionals

#### 1898

- ► A touchdown was changed from four points to five.
- ► Chris O'Brien formed a neighborhood team, which played under the name the Morgan Athletic Club, on the south side of Chicago. The team later became known as the Normals, then the Racine (for a street in Chicago) Cardinals, the Chicago Cardinals, the St. Louis Cardinals, the Phoenix Cardinals, and, in 1994, the Arizona Cardinals. The team remains the oldest continuing operation in pro football.

#### 1900

William C. Temple took over the team payments for the Duquesne Country and Athletic Club, becoming the first known individual club owner.

#### 1902

- ▶ Baseball's Philadelphia Athletics, managed by Connie Mack, and the Philadelphia Phillies formed professional football teams, joining the Pittsburgh Stars in the first attempt at a pro football league, named the National Football League. The Athletics won the first night football game ever played, 39-0 over Kanaweola AC at Elmira, New York, Nov. 21.
- ► All three teams claimed the pro championship for the year, but the league president, Dave Berry, named the Stars the champions. Pitcher Rube Waddell was with the Athletics, and pitcher Christy Mathewson a fullback for Pittsburgh.
- ▶ The first World Series of pro football, actually a five-team tournament, was played among a team made up of players from both the Athletics and the Phillies, but simply named New York; the New York Knickerbockers; the Syracuse AC; the Warlow AC; and the Orange (New Jersey) AC at New Yorks original Madison Square Garden. New York and Syracuse played the first indoor football game before 3,000, Dec. 28. Syracuse, with Glen (Pop) Warner at guard, won 6-0 and went on to win the tournament.

#### 1903

- ➤ The Franklin (Pa.) Athletic Club won the second and last World Series of pro football over the Oreos AC of Asbury Park, New Jersey; the Watertown Red and Blacks; and the Orange AC.
- ▶ Pro football was popularized in Ohio when the Massillon Tigers, a strong amateur team, hired four Pittsburgh pros to play in the season-ending game against Akron. At the same time, pro football declined in the Pittsburgh area, and the emphasis on the pro game moved west from Pennsylvania to Ohio.

## 1904

- ▶ A field goal was changed from five points to four.
- Ohio had at least seven pro teams, with Massillon winning the Ohio Independent Championship, that is, the pro title. Talk surfaced about forming a state-wide league to end spiraling salaries brought about by constant bidding for players and to write universal rules for the game. The feeble attempt to start the league failed.
- ► Halfback Charles Follis signed a contract with the Shelby (Ohio) AC, making him the first known black pro football player.

#### 1905

The Canton AC, later to become known as the Bulldogs, became a professional team. Massillon again won the Ohio League championship.

## 1906

➤ The forward pass was legalized. The first authenticated pass completion in a pro game came on Oct. 25, when George (Peggy) Parratt of Massillon threw a completion to Dan (Bullet) Riley in a victory over a combined Benwood-Moundsville team. ▶ Arch-rivals Canton and Massillon, the two best pro teams in America, played twice, with Canton winning the first game but Massillon winning the second and the Ohio League championship. A betting scandal and the financial disaster wrought upon the two clubs by paying huge salaries caused a temporary decline in interest in pro football in the two cities and, somewhat, throughout Ohio.

#### 1909

A field goal dropped from four points to three.

#### 1912

- ► A touchdown was increased from five points to six.
- ► Jack Cusack revived a strong pro team in Canton.

#### 1913

Jim Thorpe, a former football and track star at the Carlisle Indian School (Pa.) and a double gold medal winner at the 1912 Olympics in Stockholm, played for the Pine Village Pros in Indiana.

#### 1915

Massillon again fielded a major team, reviving the old rivalry with Canton. Cusack signed Thorpe to play for Canton for \$250 a game.

#### 1916

With Thorpe and former Carlisle teammate Pete Calac starring, Canton went 9-0-1, won the Ohio League championship, and was acclaimed the pro football champion.

#### 1917

Despite an upset by Massillon, Canton again won the Ohio League championship.

#### 1919

- ➤ Canton again won the Ohio League championship, despite the team having been turned over from Cusack to Ralph Hay. Thorpe and Calac were joined in the backfield by Joe Guyon.
- ► Earl (Curly) Lambeau and newspaperman George Calhoun founded the Green Bay Packers on Aug. 11. The local Indian Packing Company sponsored the team for two years while it played an independent schedule

#### 1920

▶ Pro football was in a state of confusion due to three major problems: dramatically rising salaries; players continually jumping from one team to another following the highest offer; and the use of college players still enrolled in school. A league in which all the members would follow the same rules seemed the answer. An organizational meeting, at which the Akron Pros, Canton Bulldogs, Cleveland Indians, and Dayton Triangles were represented, was held at the Jordan and Hupmobile auto showroom in Canton, Ohio, Aug. 20. This meeting resulted in the formation of the American Professional Football Conference.





- ► A second organizational meeting was held in Canton, Sept. 17. The teams were from four states-Akron, Canton, Cleveland, and Dayton from Ohio; the Hammond Pros and Muncie Flyers from Indiana; the Rochester Jeffersons from New York; and the Rock Island Independents, Decatur Staleys, and Racine Cardinals from Illinois. The name of the league was changed to the American Professional Football Association. Hoping to capitalize on his fame, the members elected Thorpe president; Stanley Cofall of Cleveland was elected vice president. A membership fee of \$100 per team was charged to give an appearance of respectability, but no team ever paid it. Scheduling was left up to the teams, and there were wide variations, both in the overall number of games played and in the number played against APFA member teams.
- ▶ Four other teams—the Buffalo All-Americans, Chicago Tigers, Columbus Panhandles, and Detroit Heralds—joined the league sometime during the year. On Sept. 26, the first game featuring an APFA team was played at Rock Island's Douglas Park. A crowd of 800 watched the Independents defeat the St. Paul Ideals 48-0. A week later, Oct. 3, the first game matching two APFA teams was held. At Triangle Park, Dayton defeated Columbus 14-0, with Lou Partlow of Dayton scoring the first touchdown in a game between Association teams. The same day, Rock Island defeated Muncie 45-0.
- ▶ By the beginning of December, most of the teams in the APFA had abandoned their hopes for a championship, and some of them, including the Chicago Tigers and the Detroit Heralds, had finished their seasons, disbanded, and had their franchises canceled by the Association. Four teams—Akron, Buffalo, Canton, and Decaturs—still had championship aspirations, but a series of late-season games among them left Akron as the only undefeated team in the Association. At one of these games, Akron sold tackle Bob Nash to Buffalo for \$300 and five percent of the gate receipts—the first APFA player deal.

## 1921

- ▶ At the league meeting in Akron, April 30, the championship of the 1920 season was awarded to the Akron Pros. The APFA was reorganized, with Joe Carr of the Columbus Panhandles named president and Carl Storck of Dayton secretary-treasurer. Carr moved the Association's headquarters to Columbus, drafted a league constitution and by-laws, gave teams territorial rights, restricted player movements, developed membership criteria for the franchises, and issued standings for the first time, so that the APFA would have a clear champion.
- ► The Association's membership increased to 22 teams, including the Green Bay Packers who were awarded to J. Emmett Clair of the Acme Packing Co. on Aug. 27. The team cut ties with Acme Packing in October.

- ► Thorpe moved from Canton to the Cleveland Indians, but he was hurt early in the season and played very little.
- A.E. Staley turned the Decatur Staleys over to player-coach George Halas, who moved the team to Cubs Park in Chicago. Staley paid Halas \$5,000 to keep the name Staleys for one more year. Halas made halfback Ed (Dutch) Sternaman his partner.
- ► Player-coach Fritz Pollard of the Akron Pros became the first black head coach.
- ► The Staleys claimed the APFA championship with a 9-1-1 record, as did Buffalo at 9-1-2. Carr ruled in favor of the Staleys, giving Halas his first championship.

#### 1922

- ▶ After admitting the use of players who had college eligibility remaining. J. Emmett Clair withdrew from the APFA, Jan. 28. Six months later, the Packers were readmitted to the renamed NFL. The private Green Bay Football Club, with Curly Lambeau as president, suffered heavy financial losses and folded at the end of the season.
- ► The American Professional Football Association changed its name to the National Football League, June 24. The Chicago Staleys became the Chicago Rears
- ➤ The NFL fielded 18 teams, including the new Oorang Indians of Marion, Ohio, an all-Indian team featuring Thorpe, Joe Guyon, and Pete Calac, and sponsored by the Oorang dog kennels.
- ► Canton, led by player-coach Guy Chamberlin and tackles Link Lyman and Wilbur (Pete) Henry, emerged as the league's first true powerhouse, going 10-0-

#### 1923

- ► For the first time, all of the franchises considered to be part of the NFL fielded teams. Thorpe played his second and final season for the Oorang Indians. Against the Bears, Thorpe fumbled, and Halas picked up the ball and returned it 98 yards for a touchdown, a record that would last until 1972.
- ➤ Canton had its second consecutive undefeated season, going 11-0-1 for the NFL title.

#### 1924

► The league had 18 franchises, including new ones in Kansas City, Kenosha, and Frankford, a section of Philadelphia. League champion Canton, successful on the field but not at the box office, was purchased by the owner of the Cleveland franchise, who kept the Canton franchise inactive, while using the best players for his Cleveland team, which he renamed the Bulldogs. Cleveland won the title with a 7-1-1 record.

#### 1925

► Five new franchises were admitted to the NFL—the New York Giants, who were awarded to Tim Mara and Billy Gibson for \$500; the Detroit Panthers, featuring Jimy Conzelman as owner, coach, and tailback; the Providence Steam Roller; a new Canton Bulldoos team: and the Pottsville Maroons.

- who had been perhaps the most successful independent pro team. The NFL established its first player limit, at 16 players.
- Late in the season, the NFL made its greatest coup in gaining national recognition. Shortly after the University of Illinois season ended in November, All-America halfback Harold (Red) Grange signed a contract to play with the Chicago Bears. On Thanksgiving Day, a crowd of 36,000—the largest in pro football history-watched Grange and the Bears play the Chicago Cardinals to a scoreless tie at Wrigley Field. At the beginning of December, the Bears left on a barnstorming tour that saw them play eight games in 12 days, in St. Louis, Philadelphia, New York City, Washington, Boston, Pittsburgh, Detroit, and Chicago. A crowd of 73,000 watched the game against the Giants at the Polo Grounds, helping assure the future of the troubled NFL franchise in New York. The Bears then played nine more games in the South and West, including a game in Los Angeles, in which 75,000 fans watched them defeat the Los Angeles Tigers in the Los Angeles Memorial Coliseum.
- ▶ Pottsville and the Chicago Cardinals were the top contenders for the league title, with Pottsville winning a late-season meeting 21-7. Pottsville scheduled a game against a team of former Notre Dame players for Shibe Park in Philadelphia. Frankford lodged a protest not only because the game was in Frankford's protected territory, but because it was being played the same day as a Yellow Jackets home game. Carr gave three different notices forbidding Pottsville to play the game, but Pottsville played anyway, Dec. 12. That day, Carr fined the club, suspended it from all rights and privileges (including the right to play for the NFL championship), and re-turned its franchise to the league. The Cardinals, who ended the season with the best record in the league, were named the 1925 champions.

#### 1926

- ▶ Grange's manager, C.C. Pyle, told the Bears that Grange wouldn't play for them unless he was paid a five-figure salary and given one-third ownership of the team. The Bears refused. Pyle leased Yankee Stadium in New York City, then petitioned for an NFL franchise. After he was refused, he started the first American Football League. It lasted one season and included Grange's New York Yankees and eight other teams. The AFL champion Philadelphia Quakers played a December game against the New York Giants, seventh in the NFL, and the Giants won 31-0. At the end of the season, the AFL folded
- ► Halas pushed through a rule that prohibited any team from signing a player whose college class had not graduated.
- ► The NFL grew to 22 teams, including the Duluth Eskimos, who signed All-America fullback Ernie Nevers of Stanford, giving the league a gate attraction to rival Grange. The 15-member Eskimos, dubbed the Iron Men of the North, played 29 exhibition and







league games, 28 on the road, and Nevers played in all but 29 minutes of them.

► Frankford edged the Bears for the championship, despite Halas having obtained John (Paddy) Driscoll from the Cardinals. On Dec. 4, the Yellow Jackets scored in the final two minutes to defeat the Bears 7-6 and move ahead of them in the standings.

#### 1927

At a special meeting in Cleveland, April 23, Carr decided to secure the NFL's future by eliminating the financially weaker teams and consolidating the quality players onto a limited number of more successful teams. The new-look NFL dropped to 12 teams, and the center of gravity of the league left the Midwest, where the NFL had started, and began to emerge in the large cities of the East. One of the new teams was Grange's New York Yankees, but Grange suffered a knee injury and the Yankees finished in the middle of the pack. The NFL championship was won by the cross-town rival New York Giants, who posted 10 shutouts in 13 games.

#### 1928

Grange and Nevers both retired from pro football, and Duluth disbanded, as the NFL was reduced to only 10 teams. The Providence Steam Roller of Jimmy Conzelman and Pearce Johnson won the championship, playing in the Cycledrome, a 10,000-seat oval that had been built for bicycle races.

#### 1929

- ► Chris O'Brien sold the Chicago Cardinals to David Jones, July 27.
- ► The NFL added a fourth official, the field judge, July 28.
- ▶ Grange and Nevers returned to the NFL. Nevers scored six rushing touchdowns and four extra points as the Cardinals beat Grange's Bears 40-6, Nov. 28. The 40 points set a record that remains the NFL's oldest.
- ▶ Providence became the first NFL team to host a game at night under floodlights, against the Cardinals, Nov. 6.
- ► The Packers added back Johnny Blood (McNally), tackle Cal Hubbard, and guard Mike Michalske, and won their first NFL championship, edging the Giants, who featured quarterback Benny Friedman.

#### 1930

- Dayton, the last of the NFL's original franchises, was purchased by William B. Dwyer and John C. Depler, moved to Brooklyn, and renamed the Dodgers. The Portsmouth, Ohio, Spartans entered the league.
- ► The Packers edged the Giants for the title, but the most improved team was the Bears. Halas retired as a player and replaced himself as coach of the Bears with Ralph Jones, who refined the T-formation by introducing wide ends and a halfback in motion. Jones also introduced rookie All-America fullbacktackle Bronko Nagurski.
- ► The Giants defeated a team of former Notre Dame players coached by Knute Rockne 22-0 before 55,000 at the Polo Grounds, Dec. 14. The proceeds went to the New York Unemployment Fund to help those suffering

because of the Great Depression, and the easy victory helped give the NFL credibility with the press and the public.

#### 1931

- ► The NFL decreased to 10 teams, and halfway through the season the Frankford franchise folded. Carr fined the Bears, Packers, and Portsmouth \$1,000 each for using players whose college classes had not graduated.
- ► The Packers won an unprecedented third consecutive title, beating out the Spartans, who were led by rookie backs Earl (Dutch) Clark and Glenn Presnell.

#### 1932

- ▶ George Preston Marshall, Vincent Bendix, Jay O'Brien, and M. Dorland Doyle were awarded a franchise for Boston, July 9. Despite the presence of two rookies—halfback Cliff Battles and tackle Glen (Turk) Edwards—the new team, named the Braves, lost money and Marshall was left as the sole owner at the end of the year.
- ▶ NFL membership dropped to eight teams. the lowest in history. Official statistics were kept for the first time. The Bears and the Spartans finished the season in the firstever tie for first place. After the season finale, the league office arranged for an additional regular-season game to determine the league champion. The game was moved indoors to Chicago Stadium because of bitter cold and heavy snow. The arena allowed only an 80-yard field that came right to the walls. The goal posts were moved from the end lines to the goal lines and, for safety, inbounds lines or hashmarks where the ball would be put in play were drawn 10 yards from the walls that butted against the sidelines. The Bears won 9-0. Dec. 18. scoring the winning touchdown on a two-yard pass from Nagurski to Grange. The Spartans claimed Nagurski's pass was thrown from less than five yards behind the line of scrimmage, violating the existing passing rule, but the play stood.

#### 1933

- ► The NFL, which long had followed the rules of college football, made a number of significant changes from the college game for the first time and began to develop rules serving its needs and the style of play it preferred. The innovations from the 1932 championship game—inbounds line or hashmarks and goal posts on the goal lines—were adopted. Also the forward pass was legalized from anywhere behind the line of scrimmage, Feb. 25.
- Marshall and Halas pushed through a proposal that divided the NFL into two divisions, with the winners to meet in an annual championship game, July 8.
- ► Three new franchises joined the league the Pittsburgh Pirates of Art Rooney, the Philadelphia Eagles of Bert Bell and Lud Wray, and the Cincinnati Reds. The Staten Island Stapletons suspended operations for a year, but never returned to the league.

- ► Halas bought out Sternaman, became sole owner of the Bears, and reinstated himself as head coach. Marshall changed the name of the Boston Braves to the Redskins. David Jones sold the Chicago Cardinals to Charles W Ridwill
- ▶ In the first NFL Championship Game scheduled before the season, the Western Division champion Bears defeated the Eastern Division champion Giants 23-21 at Wrigley Field, Dec. 17.

#### 1934

- ► G.A. (Dick) Richards purchased the Portsmouth Spartans, moved them to Detroit, and renamed them the Lions.
- ▶ Professional football gained new prestige when the Bears were matched against the best college football players in the first Chicago College All-Star Game, Aug. 31. The game ended in a scoreless tie before 79,432 at Soldier Field.
- ► The Cincinnati Reds lost their first eight games, then were suspended from the league for defaulting on payments. The St. Louis Gunners, an independent team, joined the NFL by buying the Cincinnati franchise and went 1-2 the last three weeks.
- ▶ Rookie Beattie Feathers of the Bears became the NFL's first 1,000-yard rusher, gaining 1,004 on 101 carries. The Thanksgiving Day game between the Bears and the Lions became the first NFL game broadcast nationally, with Graham McNamee the announcer for NBC radio.
- ▶ In the championship game, on an extremely cold and icy day at the Polo Grounds, the Giants trailed the Bears 13-3 in the third quarter before changing to basketball shose for better footing. The Giants won 30-13 in what has come to be known as the Sneakers Game, Dec. 9.
- ► The player waiver rule was adopted, Dec. 10.

#### 1935

- ▶ The NFL adopted Bert Bell's proposal to hold an annual draft of college players, to begin in 1936, with teams selecting in an inverse order of finish, May 19. The inbounds line or hashmarks were moved nearer the center of the field, 15 yards from the sidelines.
- ▶ All-America end Don Hutson of Alabama joined Green Bay. The Lions defeated the Giants 26-7 in the NFL Championship Game, Dec. 15.

- ► There were no franchise transactions for the first year since the formation of the NFL. It also was the first year in which all member teams played the same number of games.
- ▶ The Eagles made University of Chicago halfback and Heisman Trophy winner Jay Berwanger the first player ever selected in the NFL draft, Feb. 8. The Eagles traded his rights to the Bears, but Berwanger never played pro football. The first player selected to actually sign was the number-two pick, Riley Smith of Alabama, who was selected by Boston.





- ▶ A rival league was formed, and it became the second to call itself the American Football League. The Boston Shamrocks were its champions.
- ▶ Because of poor attendance, Marshall, the owner of the host team, moved the Championship Game from Boston to the Polo Grounds in New York. Green Bay defeated the Redskins 21-6, Dec. 13.

#### 1937

- ▶ Homer Marshman was granted a Cleveland franchise, named the Rams, Feb. 12. Marshall moved the Redskins to Washington, D.C., Feb. 13. The Redskins signed TCU All-America tailback Sammy Baugh, who led them to a 28-21 victory over the Bears in the NFL Championship Game, Dec. 12.
- ➤ The Los Angeles Bulldogs had an 8-0 record to win the AFL title, but then the 2-year-old league folded.

#### 1938

- ► At the suggestion of Halas, Hugh (Shorty) Ray became a technical advisor on rules and officiating to the NFL. A new rule called for a 15-yard penalty for roughing the pass-
- ► Rookie Byron (Whizzer) White of the Pittsburgh Pirates led the NFL in rushing. The Giants defeated the Packers 23-17 for the NFL title, Dec. 11.
- ▶ Marshall, Los Angeles Times sports editor Bill Henry, and promoter Tom Gallery established the Pro Bowl game between the NFL champion and a team of pro all-stars.

#### 1939

- ► The New York Giants defeated the Pro All-Stars 13-10 in the first Pro Bowl, at Wrigley Field. Los Angeles. Jan. 15.
- ▶ Carr, NFL president since 1921, died in Columbus, May 20. Carl Storck was named acting president, May 25.
- An NFL game was televised for the first time when NBC broadcast the Brooklyn Dodgers-Philadelphia Eagles game from Ebbets Field to the approximately 1,000 sets then in New York, Oct. 22.
- ► Green Bay defeated New York 27-0 in the NFL Championship Game, Dec. 10 at Milwaukee. NFL attendance exceeded 1 million in a season for the first time, reaching 1,071,200.

#### 1940

- A six-team rival league, the third to call itself the American Football League, was formed, and the Columbus Bullies won its championship.
- ▶ Halas' Bears, with additional coaching by Clark Shaughnessy of Stanford, defeated the Redskins 73-0 in the NFL Championship Game, December 8. The game, which was the most decisive victory in NFL history, popularized the Bears' T-formation with a manin-motion. It was the first championship carried on network radio, broadcast by Red Barber to 120 stations of the Mutual Broadcasting System, which paid \$2,500 for the rights.

- ▶ Art Rooney sold the Pittsburgh franchise to Alexis Thompson, Dec. 9, then bought part interest in the Philadelphia Eagles.
- ▶ Bell and Rooney traded the Eagles to Thompson for the Pirates, then re-named their new team the Steelers.

#### 194

- ► Elmer Layden was named the first Commissioner of the NFL, March 1; Storck, the acting president, resigned, April 5. NFL headquarters were moved to Chicago.
- ► Homer Marshman sold the Rams to Daniel F. Reeves and Fred Levy, Jr.
- ► The league by-laws were revised to provide for playoffs in case there were ties in division races, and sudden-death overtimes in case a playoff game was tied after four quarters. An official NFL Record Manual was published for the first time.
- ► Columbus again won the championship of the AFL, but the two-year-old league then folded
- ► The Bears and the Packers finished in a tie for the Western Division championship, setting up the first divisional playoff game in league history. The Bears won 33-14, then defeated the Giants 37-9 for the NFL championship. Dec. 21.

#### 194

Players departing for service in World War II depleted the rosters of NFL teams. Halas left the Bears in midseason to join the Navy, and Luke Johnsos and Heartley (Hunk) Anderson served as co-coaches as the Bears went 11-0 in the regular season. The Redskins defeated the Bears 14-6 in the NFL Championship Game, Dec. 13.

#### 194

- ► The Cleveland Rams, with co-owners Reeves and Levy in the service, were granted permission to suspend operations for one season, April 6. Levy transferred his stock in the team to Reeves, April 16.
- ► The NFL adopted free substitution, April 7. The league also made the wearing of helmets mandatory and approved a 10-game schedule for all teams.
- ▶ Philadelphia and Pittsburgh were granted permission to merge for one season, June 19. The team, known as Phil-Pitt (and called the Steagles by fans), divided home games between the two cities, and Earle (Greasy) Neale of Philadelphia and Walt Kiesling of Pittsburgh served as co-coaches. The merger automatically dissolved the last day of the season. Dec. 5.
- ► Ted Collins was granted a franchise for Boston, to become active in 1944.
- ➤ Sammy Baugh led the league in passing, punting, and interceptions. He led the Redskins to a tie with the Giants for the Eastern Division title, and then to a 28-0 victory in a divisional playoff game. The Bears beat the Redskins 41-21 in the NFL Championship Game, Dec. 26.

#### 1944

- Collins, who had wanted a franchise in Yankee Stadium in New York, named his new team in Boston the Yanks. Cleveland resumed operations. The Brooklyn Dodgers changed their name to the Tigers.
- Coaching from the bench was legalized, April 20.
- ► The Cardinals and the Steelers were granted permission to merge for one year under the name Card-Pitt, April 21. Phil Handler of the Cardinals and Walt Kiesling of the Steelers served as co-coaches. The merger automatically dissolved the last day of the season. Dec. 3.
- ► In the NFL Championship Game, Green Bay defeated the New York Giants 14-7, Dec. 17.

#### 1045

- ▶ The inbounds lines or hashmarks were moved from 15 yards away from the sidelines to nearer the center of the field—20 yards from the sidelines.
- ▶ Brooklyn and Boston merged into a team that played home games in both cities and was known simply as The Yanks. The team was coached by former Boston head coach Herb Kopf. In December, the Brooklyn franchise withdrew from the NFL to join the new All-America Football Conference: all the players on its active and reserve lists were assigned to The Yanks, who once again became the Boston Yanks.
- ► Halas rejoined the Bears late in the season after service with the U.S. Navy. Although Halas took over much of the coaching duties, Anderson and Johnsos remained the coaches of record throughout the season.
- Steve Van Buren of Philadelphia led the NFL in rushing, kickoff returns, and scoring.
- ► After the Japanese surrendered ending World War II, a count showed that the NFL service roster, limited to men who had played in league games, totaled 638, 21 of whom had died in action.
- ▶ Rookie quarterback Bob Waterfield led Cleveland to a 15-14 victory over Washington in the NFL Championship Game, Dec. 16.

- ➤ The contract of Commissioner Layden was not renewed, and Bert Bell, co-owner of the Steelers, replaced him, Jan. 11. Bell moved the league headquarters from Chicago to the Philadelphia suburb of Bala-Cynwyd.
- Free substitution was withdrawn and substitutions were limited to no more than three men at a time. Forward passes were made automatically incomplete upon striking the goal posts. Jan. 11.
- ► The NFL took on a truly national appearance for the first time when Reeves was granted permission by the league to move his NFL champion Rams to Los Angeles.
- ► Halfback Kenny Washington (March 21) and end Woody Strode (May 7) signed with the Los Angeles Rams to become the first African-Americans to play in the NFL in the modern era. Guard Bill Willis (Aug. 6) and running back Marion Motley (Aug. 9) joined the AAFC with the Cleveland Browns.







- ► The rival All-America Football Conference began play with eight teams. The Cleveland Browns, coached by Paul Brown, won the AAFC's first championship, defeating the New York Yankees 14-9.
- ▶ Bill Dudley of the Steelers led the NFL in rushing, interceptions, and punt returns, and won the league's most valuable player
- ▶ Backs Frank Filchock and Merle Hapes of the Glants were questioned about an attempt by a New York man to fix the championship game with the Bears. Bell suspended Hapes but allowed Filchock to play; he played well, but Chicago won 24-14, Dec.

#### 1947

- ► The NFL added a fifth official, the back judge.
- ➤ A bonus choice was made for the first time in the NFL draft. One team each year would select the special choice before the first round began. The Chicago Bears won a lottery and the rights to the first choice and drafted back Bob Fenimore of Oklahoma A&M
- ► The Cleveland Browns again won the AAFC title, defeating the New York Yankees 14-3.
- ► Charles Bidwill, Sr., owner of the Cardinals, died April 19, but his wife and sons retained ownership of the team. On Dec. 28, the Cardinals won the NFL Championship Game 28-21 over the Philadelphia Eagles, who had beaten Pittsburgh 21-0 in a playoff.

#### 1948

- ▶ Plastic helmets were prohibited. A flexible artificial tee was permitted at the kickoff. Officials other than the referee were equipped with whistles, not horns, Jan. 14.
- ► Fred Mandel sold the Detroit Lions to a syndicate headed by D. Lyle Fife, Jan. 15.
- Halfback Fred Gehrke of the Los Angeles Rams painted horns on the Rams' helmets, the first modern helmet emblems in pro football.
- ► The Cleveland Browns won their third straight AAFC championship, going 14-0 and then defeating the Buffalo Bills 49-7.
- ▶ In a blizzard, the Eagles defeated the Cardinals 7-0 in the NFL Championship Game, Dec. 19.

#### 1949

- Alexis Thompson sold the champion Eagles to a syndicate headed by James P. Clark, Jan. 15. The Boston Yanks became the New York Bulldogs, sharing the Polo Grounds with the Glants.
- ► Free substitution was adopted for one year, Jan. 20.
- ► The NFL had two 1,000-yard rushers in the same season for the first time—Steve Van Buren of Philadelphia and Tony Canadeo of Green Bay.
- ► The AAFC played its season with a one-division, seven-team format. On Dec. 9, Bell announced a merger agreement in which three AAFC franchises—Cleveland, San Francisco, and Baltimore—would join the NFL in 1950. The Browns won their fourth

- consecutive AAFC title, defeating the 49ers 21-7, Dec. 11.
- ► In a heavy rain, the Eagles defeated the Rams 14-0 in the NFL Championship Game, Dec. 18.

#### 1950

- ▶ Unlimited free substitution was restored, opening the way for the era of two platoons and specialization in pro football, Jan. 20.
- Curly Lambeau, founder of the franchise and Green Bay's head coach since 1921, resigned under fire, Feb. 1.
- ► The name National Football League was restored after about three months as the National-American Football League. The American and National conferences were created to replace the Eastern and Western divisions, March 3.
- ➤ The New York Bulldogs became the Yanks and divided the players of the former AAFC Yankees with the Giants. A special allocation draft was held in which the 13 teams drafted the remaining AAFC players, with special consideration for Baltimore, which received 15 choices compared to 10 for other teams.
- ► The Los Angeles Rams became the first NFL team to have all of its games—both home and away—televised. The Washington Redskins followed the Rams in arranging to televise their games; other teams made deals to put selected games on television.
- ▶ In the first game of the season, former AAFC champion Cleveland defeated NFL champion Philadelphia 35-10. For the first time, deadlocks occurred in both conferences and playoffs were necessary. The Browns defeated the Giants in the American and the Rams defeated the Bears in the National. Cleveland defeated Los Angeles 30-28 in the NFL Championship Game, Dec. 24.

#### 1951

- ▶ The Pro Bowl game, dormant since 1942, was revived under a new format matching the all-stars of each conference at the Los Angeles Memorial Coliseum. The American Conference defeated the National Conference 28-27, Jan. 14.
- ➤ Abraham Watner returned the Baltimore franchise and its player contracts back to the NFL for \$50,000. Baltimore's former players were made available for drafting at the same time as college players, Jan. 18.
- ► A rule was passed that no tackle, guard, or center would be eligible to catch a forward pass, Jan. 18.
- ► The Rams reversed their television policy and televised only road games.
- ► The NFL Championship Game was televised coast-to-coast for the first time, Dec. 23. The DuMont Network paid \$75,000 for the rights to the game, in which the Rams defeated the Browns 24-17.

#### 1952

➤ Ted Collins sold the New York Yanks' franchise back to the NFL, Jan. 19. A new franchise was awarded to a group in Dallas after it purchased the assets of the Yanks, Jan. 24. The new Texans went 1-11, with the

- owners turning the franchise back to the league in midseason. For the last five games of the season, the commissioner's office operated the Texans as a road team, using Hershey, Pennsylvania, as a home base. At the end of the season the franchise was canceled, the last time an NFL team failed.
- ► The Pittsburgh Steelers abandoned the Single-Wing for the T-formation, the last pro team to do so.
- ► The Detroit Lions won their first NFL championship in 17 years, defeating the Browns 17-7 in the title game, Dec. 28.

#### 1953

- ▶ A Baltimore group headed by Carroll Rosenbloom was granted a franchise and was awarded the holdings of the defunct Dallas organization, Jan. 23. The team, named the Colls, put together the largest trade in league history, acquiring 10 players from Cleveland in exchange for five.
- ► The names of the American and National conferences were changed to the Eastern and Western conferences, Jan. 24.
- ▶ Jim Thorpe died, March 28.
- ► Mickey McBride, founder of the Cleveland Browns, sold the franchise to a syndicate headed by Dave R. Jones, June 10.
- ► The NFL policy of blacking out home games was upheld by Judge Allan K. Grim of the U.S. District Court in Philadelphia, Nov. 12.
- ► The Lions again defeated the Browns in the NFL Championship Game, winning 17-16, Dec. 27.

#### 1954

- ► The Canadian Football League began a series of raids on NFL teams, signing quarterback Eddie LeBaron and defensive end Gene Brito of Washington and defensive tackle Arnie Weinmeister of the Giants, among others.
- ► Fullback Joe Perry of the 49ers became the first player in league history to gain 1,000 yards rushing in consecutive seasons.
- ► Cleveland defeated Detroit 56-10 in the NFL Championship Game, December 26.

- ► The sudden-death overtime rule was used for the first time in a preseason game between the Rams and Giants at Portland, Oregon, Aug. 28. The Rams won 23-17 three minutes into overtime.
- ➤ A rule change declared the ball dead immediately if the ball carrier touched the ground with any part of his body except his hands or feet while in the grasp of an opponent.
- ➤ The Baltimore Colts made an 80-cent phone call to Johnny Unitas and signed him as a free agent. Another quarterback, Otto Graham, played his last game as the Browns defeated the Rams 38-14 in the NFL Championship Game, Dec. 26. Graham had quarterbacked the Browns to 10 championship-game appearances in 10 years.
- ► NBC replaced DuMont as the network for the title game, paying a rights fee of \$100,000.





#### 1956

- ► The NFL Players Association was founded.
- ▶ Grabbing an opponent's facemask (other than the ball carrier) was made illegal. Using radio receivers to communicate with players on the field was prohibited. A natural leather ball with white end stripes replaced the white ball with black stripes for night games.
- ► The Giants moved from the Polo Grounds to Yankee Stadium.
- ► Halas retired as coach of the Bears, and was replaced by Paddy Driscoll.
- ➤ CBS became the first network to broadcast some NFL regular-season games to selected television markets across the nation.
- ► The Giants routed the Bears 47-7 in the NFL Championship Game, Dec. 30.

#### 1957

- ▶ Pete Rozelle was named general manager of the Rams. Anthony J. Morabito, founder and co-owner of the 49ers, died of a heart attack during a game against the Bears at Kezar Stadium, Oct. 28. An NFL-record crowd of 102,368 saw the 49ers-Rams game at the Los Angeles Memorial Coliseum, Nov. 10.
- ► The Lions came from 20 points down to post a 31-27 playoff victory over the 49ers, Dec. 22. Detroit defeated Cleveland 59-14 in the NFL Championship Game, Dec. 29.

#### 1958

- ► The bonus selection in the draft was eliminated, Jan. 29. The last selection was quarterback King Hill of Rice by the Chicago Cardinals.
- ► Halas reinstated himself as coach of the Bears
- ▶ Jim Brown of Cleveland gained an NFLrecord 1,527 yards rushing. In a divisional playoff game, the Giants held Brown to eight yards and defeated Cleveland 10-0.
- ▶ Baltimore, coached by Weeb Ewbank, defeated the Giants 23-17 in the first sudden-death overtime in an NFL Championship Game, Dec. 28. The game ended who Colts FB Alan Ameche scored on a one-yard buchdown run after 8:15 of overtime.

#### 1959

- Vince Lombardi was named head coach of the Green Bay Packers, Jan. 28. Tim Mara, the co-founder of the Giants, died, Feb. 17.
- ▶ Lamar Hunt of Dallas announced his intentions to form a second pro football league.

  The first meeting was held in Chicago, Aug.
  14, and consisted of Hunt representing
  Dallas; Bob Howsam, Denver; K.S. (Bud)
  Adams, Houston; Barron Hilton, Los
  Angeles; Max Winter and Bill Boyer,
  Minneapolis; and Harry Wismer, New York
  City. They made plans to begin play in 1960.
- ► The new league was named the American Football League, Aug. 22. Buffalo, owned by Ralph Wilson, became the seventh franchise, Oct. 28. Boston, owned by William H. Sullivan, became the eighth team, Nov. 22. The first AFL draft, lasting 33 rounds, was held, Nov. 22. Joe Foss was named AFL Commissioner, Nov. 30. An additional draft of 20 rounds was held by the AFL, Dec. 2.

- ▶ NFL Commissioner Bert Bell died of a heart attack suffered at Franklin Field, Philadelphia, during the last two minutes of a game between the Eagles and the Steelers, Oct. 11. Treasurer Austin Gunsel was named president in the office of the commissioner, Oct. 14.
- ► The Colts again defeated the Giants in the NFL Championship Game, 31-16, Dec. 27.

#### 1960

- ▶ Pete Rozelle was elected NFL Commissioner as a compromise choice on the twenty-third ballot, Jan. 26. Rozelle moved the league offices to New York City.
- ▶ Hunt was elected AFL president for 1960, Jan. 26. Minneapolis withdrew from the AFL, Jan. 27, and the same ownership was given an NFL franchise for Minnesota (to start in 1961), Jan. 28. Dallas received an NFL franchise for 1960, Jan. 28. Oakland received an AFL franchise, Jan. 30.
- ► The AFL adopted the two-point option on points after touchdown, Jan. 28. A no-tampering verbal pact, relative to players' contracts, was agreed to between the NFL and AFI. Feb. 9.
- ► The NFL owners voted to allow the transfer of the Chicago Cardinals to St. Louis, March 13
- ► The AFL signed a five-year television contract with ABC, June 9.
- ▶ The Boston Patriots defeated the Buffalo Bills 28-7 before 16,000 at Buffalo in the first AFL preseason game, July 30. The Denver Broncos defeated the Patriots 13-10 before 21,597 at Boston in the first AFL regularseason game, Sept. 9.
- ▶ Philadelphia defeated Green Bay 17-13 in the NFL Championship Game, Dec. 26.

#### 1961

- ► The Houston Oilers defeated the Los Angeles Chargers 24-16 before 32,183 in the first AFL Championship Game, Jan. 1.
- Detroit defeated Cleveland 17-16 in the first Playoff Bowl, or Bert Bell Benefit Bowl, between second-place teams in each conference in Miami, Jan. 7.
- ▶ End Willard Dewveall of the Bears played out his option and joined the Oilers, becoming the first player to play out his contract and jump from the NFL to the AFL, Jan. 14.
- ▶ Ed McGah, Wayne Valley, and Robert Osborne bought out their partners in the ownership of the Raiders, Jan. 17. The Chargers were transferred to San Diego, Feb. 10. Dave R. Jones sold the Browns to a group headed by Arthur B. Modell, March 22. The Howsam brothers sold the Broncos to a group headed by Calvin Kunz and Gerry Phipps, May 26.
- NBC was awarded a two-year contract for radio and television rights to the NFL Championship Game for \$615,000 annually, \$300,000 of which was to go directly into the NFL Player Benefit Plan, April 5.
- ► Canton, Ohio, where the league that became the NFL was formed in 1920, was chosen as the site of the Pro Football Hall of Fame, April 27.

- ▶ A bill legalizing single-network television contracts by professional sports leagues was introduced in Congress by Representative Emanuel Celler. It passed the House and Senate and was signed into law by President John F. Kennedy, Sept. 30.
- ► Houston defeated San Diego 10-3 for the AFL championship, Dec. 24. Green Bay won its first NFL championship since 1944, defeating the New York Giants 37-0, Dec. 21

#### 1962

- ► The Western Division defeated the Eastern Division 47-27 in the first AFL All-Star Game, played before 20,973 in San Diego, Jan. 7.
- ▶ Both leagues prohibited grabbing any player's facemask. The AFL voted to make the scoreboard clock the official timer of the game.
- ► The NFL entered into a single-network agreement with CBS for telecasting all regular-season games for \$4.65 million annually, lan 10
- ▶ Judge Roszel Thompson of the U.S. District Court in Baltimore ruled against the AFL in its antitrust suit against the NFL, May 21. The AFL had charged the NFL with monopoly and conspiracy in areas of expansion, television, and player signings. The case lasted two and a half years, the trial two months.
- ▶ McGah and Valley acquired controlling interest in the Raiders, May 24. The AFL assumed financial responsibility for the New York Titans, Nov. 8. With Commissioner Rozelle as referee, Daniel F. Reeves regained the ownership of the Rams, outbidding his partners in sealed-envelope bidding for the team, Nov. 27.
- ➤ The Dallas Texans defeated the Oilers 20-17 for the AFL championship at Houston after 17 minutes, 54 seconds of overtime on a 25yard field goal by Tommy Brooker. The game lasted a then record 77 minutes, 54 seconds, Dec. 23.
- ▶ Judge Edward Weinfeld of the U.S. District Court in New York City upheld the legality of the NFL's television blackout within a 75-mile radius of home games and denied an injunction that would have forced the championship game between the Giants and the Packers to be televised in the New York City area, Dec. 28. The Packers beat the Giants 16-7 for the NFL title, Dec. 30.

- ▶ Don Shula, who went on to become the winningest head coach in NFL history, replaced Weeb Ewbank as head coach of the Colts, Jan. 8.
- ► Paul Brown, Browns head coach since their inception, was fired on Jan. 9 and replaced the following day by Blanton Collier.
- ▶ The Dallas Texans transferred to Kansas City, becoming the Chiefs, Feb. 8. The New York Titans were sold to a five-man syndicate headed by David (Sonny) Werblin, March 28. Weeb Ewbank became the Tilans' new head coach and the team's name was changed to the Jets, April 15. They began play in the Polo Grounds.





- ► NFL Properties, Inc., was founded to serve as the licensing arm of the NFL.
- ▶ Rozelle indefinitely suspended Green Bay halfback Paul Hornung and Detroit defensive tackle Alex Karras for placing bets on their own teams and on other NFL games; he also fined five other Detroit players \$2,000 each for betting on one game in which they did not participate, and the Detroit Lions Football Company \$2,000 on each of two counts for failure to report information promptly and for lack of sideline supervision, April 17.
- ► The AFL allowed the Jets and Raiders to select players from other franchises in hopes of giving the league more competitive balance, May 11.
- ► NBC was awarded exclusive network broadcasting rights for the 1963 NFL Championship Game for \$926,000, May 23.
- ► The Pro Football Hall of Fame was dedicated at Canton, Ohio, Sept. 7.
- ► The U.S. Fourth Circuit Court of Appeals reaffirmed the lower court's finding for the NFL in the \$10-million suit brought by the AFL, ending three and a half years of litigation, Nov. 21.
- ▶ Jim Brown of Cleveland rushed for an NFL single-season record 1,863 yards.
- ▶ Boston defeated Buffalo 26-8 in the first divisional playoff game in AFL history, Dec. 28.
- ▶ The Bears defeated the Giants 14-10 in the NFL Championship Game, a record sixth and last title for Halas in his thirty-sixth season as the Bears' coach, Dec. 29.

### 1964

- ► The Chargers defeated the Patriots 51-10 in the AFL Championship Game, Jan. 5.
- William Clay Ford, the Lions' president since 1961, purchased the team, Jan. 10. A group representing the late James P. Clark sold the Eagles to a group headed by Jerry Wolman, Jan. 21. Carroll Rosenbloom, the majority owner of the Colts since 1953, acquired complete ownership of the team, Jan. 23.
- ► The AFL signed a five-year, \$36-million television contract with NBC to begin with the 1965 season, Jan. 29.
- ► Hornung and Karras were reinstated by Rozelle, March 16.
- ► CBS submitted the winning bid of \$14.1 million per year for the NFL regular-season television rights for 1964 and 1965, Jan. 24. CBS acquired the rights to the championship games for 1964 and 1965 for \$1.8 million per game, April 17.
- ▶ Pete Gogolak of Cornell signed a contract with Buffalo, becoming the first soccer-style kicker in pro football.
- ▶ Buffalo defeated San Diego 20-7 in the AFL Championship Game, Dec. 26. Cleveland defeated Baltimore 27-0 in the NFL Championship Game, Dec. 27.

### 1965

► The NFL teams pledged not to sign college seniors until completion of all their games, including bowl games, and empowered the Commissioner to discipline the clubs up to

- as much as the loss of an entire draft list for a violation of the pledge, Feb. 15.
- ► The NFL added a sixth official, the line judge, Feb. 19. The color of the officials' penalty flags was changed from white to bright gold, April 5.
- Commissioner Rozelle negotiated an agreement on behalf of the NFL clubs to purchase Ed Sabol's Blair Motion Pictures, which was renamed NFL Films, April.
- Atlanta was awarded an NFL franchise for 1966, with Rankin Smith, Sr., as owner, June 30. Miami was awarded an AFL franchise for 1966, with Joe Robbie and Danny Thomas as owners. Aug. 16.
- ► Field Judge Burl Toler became the first black official in NFL history, Sept. 19.
- ► According to a Harris survey, sports fans chose professional football (41 percent) as their favorite sport, overtaking baseball (38 percent) for the first time, Oct..
- ▶ Green Bay defeated Baltimore 13-10 in sudden-death overtime in a Western Conference playoff game. Don Chandler kicked a 25-yard field goal for the Packers after 13 minutes, 39 seconds of overtime, Dec. 26. The Packers then defeated the Browns 23-12 in the NFL Championship Game. Jan. 2.
- ▶ In the AFL Championship Game, the Bills defeated the Chargers, 23-0, Dec. 26.
- CBS acquired the rights to the NFL regularseason games in 1966 and 1967, with an option for 1968, for \$18.8 million per year, Dec. 29.

### 1966

- ▶ The AFL-NFL war reached its peak, as the leagues spent a combined \$7 million to sign their 1966 draft choices. The NFL signed 75 percent of its 232 draftees, the AFL 46 percent of its 181. Of the 111 common draft choices, 79 signed with the NFL, 28 with the AFL, and 4 went unsigned.
- ▶ Buddy Young became the first African-American to work in the league office when Commissioner Rozelle named him director of player relations, Feb. 1.
- ▶ The rights to the 1966 and 1967 NFL Championship Games were sold to CBS for \$2 million per game, Feb. 14.
- ▶ Foss resigned as AFL Commissioner, April 7. Al Davis, the head coach and general manager of the Raiders, was named to replace him, April 8.
- ▶ Goal posts offset from the goal line, painted bright yellow, and with uprights 20 feet above the cross-bar were made standard in the NFL, May 16.
- A series of secret meetings regarding a possible AFL-NFL merger were held in the spring between Hunt of Kansas City and Tex Schramm of Dallas. Rozelle announced the merger, June 8. Under the agreement, the two leagues would combine to form an expanded league with 24 teams, to be increased to 26 in 1968 and to 28 by 1970 or soon thereafter. All existing franchises would be retained, and no franchises would be transferred outside their metropolitan areas. While maintaining separate schedules through 1969, the leagues agreed to play an

- annual AFL-NFL World Championship Game beginning in Jan., 1967, and to hold a combined draft, also beginning in 1967. Preseason games would be held between teams of each league starting in 1967. Official regular-season play would start in 1970 when the two leagues would officially merge to form one league with two conferences. Rozelle was named Commissioner of the expanded league setup.
- Davis rejoined the Raiders, and Milt Woodard was named president of the AFL, July 25.
- ► The St. Louis Cardinals moved into newly constructed Busch Memorial Stadium.
- ► Barron Hilton sold the Chargers to a group headed by Eugene Klein and Sam Schulman, Aug. 25.
- Congress approved the AFL-NFL merger, passing legislation exempting the agreement itself from antitrust action, Oct. 21.
- New Orleans was awarded an NFL franchise to begin play in 1967, Nov. 1. John Mecom, Jr., of Houston was designated majority stockholder and president of the franchise, Dec. 15.
- ► The NFL was realigned for the 1967-69 seasons into the Capitol and Century Divisions in the Eastern Conference and the Central and Coastal Divisions in the Western Conference, Dec. 2. New Orleans and the New York Giants agreed to switch divisions in 1968 and return to the 1967 alignment in 1969.
- ► The rights to the Super Bowl for four years were sold to CBS and NBC for \$9.5 million, Dec. 13

### 1967

▶ Green Bay earned the right to represent the NFL in the first AFL-NFL World Championship Game by defeating Dallas 34-27, Jan. 1. The same day, Kansas City defeated Buffalo 31-7 to represent the AFL. The Packers defeated the Chiefs 35-10 before 61,946 fans at the Los Angeles Memorial Coliseum in the first game between AFL and NFL teams, Jan. 15. The winning players' share for the Packers was \$15,000 each, and the losing players' share for the Chiefs was \$7,500 each. The game was televised by both CBS and NBC.

The "sling-shot" goal post and a six-foot-wide border around the field were made standard in the NFL, Feb. 22.

- ▶ Baltimore made Bubba Smith, a Michigan State defensive lineman, the first choice in the first combined AFL-NFL draft, March 14.
- ► The AFL awarded a franchise to begin play in 1968 to Cincinnati, May 23. A group with Paul Brown as part owner, general manager, and head coach, was awarded the Cincinnati franchise, Sept. 27.
- ► Arthur B. Modell, the president of the Cleveland Browns, was elected president of the NFL, May 28.
- ▶ Defensive back Emlen Tunnell of the New York Giants became the first black player to enter the Pro Football Hall of Fame, Aug. 5.
- ► An AFL team defeated an NFL team for the first time, when Denver beat Detroit 13-7 in a preseason game, Aug. 5.





▶ Green Bay defeated Dallas 21-17 for the NFL championship on a last-minute 1-yard quarterback sneak by Bart Starr in 13below-zero temperature at Green Bay, Dec. 31. The same day, Oakland defeated Houston 40-7 for the AFL championship.

#### 1968

- ► Green Bay defeated Oakland 33-14 in Super Bowl II at Miami, Jan. 14. The game had the first \$3-million gate in pro football history
- Vince Lombardi resigned as head coach of the Packers, but remained as general manager, Jan. 28.
- ▶ Werblin sold his shares in the Jets to his partners Don Lillis, Leon Hess, Townsend Martin, and Phil Iselin, May 21. Lillis assumed the presidency of the club, but then died July 23. Iselin was appointed president, Aug. 6.
- ► Halas retired for the fourth and last time as head coach of the Bears, May 27.
- ► The Oilers left Rice Stadium for the Astrodome and became the first NFL team to play its home games in a domed stadium.
- ► The movie Heidi became a footnote in sports history when NBC didn't show the last 50 seconds of the Jets-Raiders game in order to permit the children's special to begin on time. The Raiders scored two touchdowns in the last 42 seconds to win 43-32. Nov. 17.
- ► Ewbank became the first coach to win titles in both the NFL and AFL when his Jets defeated the Raiders 27-23 for the AFL championship, December 29. The same day, Baltimore defeated Cleveland 34-0.

### 1969

- ► The AFL established a playoff format for the 1969 season, with the winner in one division playing the runner-up in the other, Jan. 11.
- An AFL team won the Super Bowl for the first time, as the Jets defeated the Colts 16-7 at Miami, Jan. 12 in Super Bowl III. The title Super Bowl was recognized by the NFL for the first time.
- ➤ Vince Lombardi became part owner, executive vice-president, and head coach of the Washington Redskins, Feb. 7.
- ► Wolman sold the Eagles to Leonard Tose, May 1.
- ▶ Baltimore, Cleveland, and Pittsburgh agreed to join the AFL teams to form the 13-team American Football Conference of the NFL in 1970, May 10. The NFL also agreed on a playoff format that would include one "wildcard" team per conference—the secondplace team with the best record.
- ► The NFL announced a three-year agreement with ABC to televise Monday Night Football. The new series makes the NFL the first league with a regular series of national telecasts in prime time, May 26.
- ► George Preston Marshall, president emeritus of the Redskins, died at 72, Aug. 9.
- ► The NFL marked its fiftieth year by the wearing of a special patch by each of the 16 teams.

#### 1970

- ► Kansas City defeated Minnesota 23-7 in Super Bowl IV at New Orleans, Jan. 11. The gross receipts of approximately \$3.8 million were the largest ever for a one-day sports event.
- A special league meeting was held to determine the divisional realignment of the National Football Conference. With no consensus, Rozelle ordered the five most viable plans be written down on sheets of paper. Rozelle's assistant, Thelma Elkjer, picked the winning one out of a vase at random, lan 17
- ► Four-year television contracts, under which CBS would televise all NFC games and NBC all AFC games (except Monday night games) and the two would divide televising the Super Bowl and AFC-NFC Pro Bowl games, were announced, Jan. 26.
- ▲ Art Modell resigned as president of the NFL, March 12. Milt Woodard resigned as president of the AFL, March 13. Lamar Hunt was elected president of the AFC and George Halas was elected president of the NFC, March 10.
- ► The merged 26-team league adopted rules changes putting names on the backs of players' jerseys, making a point after touchdown worth only one point, and making the scoreboard clock the official timing device of the game, March 18.
- ▶ The Players Negoliating Committee and the NFL Players Association announced a four-year agreement guaranteeing approximately \$4,535,000 annually to player pension and insurance benefits, Aug. 3. The owners also agreed to contribute \$250,000 annually to improve or implement items such as disability payments, widows' benefits, maternity benefits, and dental benefits. The agreement also provided for increased preseason game and per diem payments, averaging approximately \$2.6 million annually.
- ► The Pittsburgh Steelers moved into Three Rivers Stadium. The Cincinnati Bengals moved to Riverfront Stadium.
- ▶ Vince Lombardi died of cancer at 57, Sept. 3.
- ► The Super Bowl trophy was renamed the Vince Lombardi trophy, Sept. 10.
- ► Tom Dempsey of New Orleans kicked a game-winning NFL-record 63-yard field goal against Detroit, Nov. 8.

### 197

- ▶ Baltimore defeated Dallas 16-13 on Jim O'Brien's 32-yard field goal with five seconds to go in Super Bowl V at Miami, Jan. 17
- ► The NFC defeated the AFC 27-6 in the first AFC-NFC Pro Bowl at Los Angeles, Jan. 24.
- ► The Boston Patriots changed their name to the New England Patriots, March 22. Their new stadium, Schaefer Stadium, was dedicated in a 20-14 preseason victory over the Ciente.
- ► The Philadelphia Eagles left Franklin Field and played their games at the new Veterans Stadium
- ► The San Francisco 49ers left Kezar Stadium and moved their games to Candlestick Park.

- ▶ Daniel F. Reeves, the president and general manager of the Rams, died at 58, April 15.
- ► The Dallas Cowboys moved from the Cotton Bowl into their new home, Texas Stadium, Oct. 24
- Miami defeated Kansas City 27-24 in sudden-death overtime in an AFC Divisional Playoff Game, Dec. 25. Garo Yepremian kicked a 37-yard field goal for the Dolphins after 22 minutes, 40 seconds of overtime, as the game lasted 82 minutes, 40 seconds overall, making it the longest game in history.

#### 1972

- ► Dallas defeated Miami 24-3 in Super Bowl VI at New Orleans, Jan. 16.
- ➤ The inbounds lines or hashmarks were moved nearer the center of the field, 23 yards, 1 foot, 9 inches from the sidelines, March 23. The method of determining wonlost percentage in standings changed. Tie games, previously not counted in the standings, were made equal to a half-game won and a half-game lost, May 24.
- ▶ Robert Irsay purchased the Los Angeles Rams and transferred ownership of the club to Carroll Rosenbloom in exchange for the Baltimore Colts, July 13.
- William V. Bidwill purchased the stock of his brother Charles (Stormy) Bidwill to become the sole owner of the St. Louis Cardinals, Sept. 2.
- ► The National District Attorneys Association endorsed the position of professional leagues in opposing proposed legalization of gambling on professional team sports, Sept. 28.
- ► Franco Harris' "Immaculate Reception" gave the Steelers their first postseason win ever, 13-7 over the Raiders, Dec. 23.

- ▶ Rozelle announced that all Super Bowl VII tickets were sold and that the game would be telecast in Los Angeles, the site of the game, on an experimental basis, Jan. 3.
- ▶ Miami defeated Washington 14-7 in Super Bowl VII at Los Angeles, completing a 17-0 season, the first perfect-record regular-season and postseason mark in NFL history, Jan. 14.
- ► The AFC defeated the NFC 33-28 in the Pro Bowl in Dallas, the first time since 1942 that the game was played outside Los Angeles, Jan. 21.
- ▶ A jersey numbering system was adopted, April 5: 1-19 for quarterbacks and specialists, 20-49 for running backs and defensive backs, 50-59 for centers and linebackers, 60-79 for defensive linemen and interior offensive linemen other than centers, and 80-89 for wide receivers and tight ends. Players who had been in the NFL in 1972 could continue to use old numbers.
- ▶ NFL Charities, a nonprofit organization, was created to derive an income from monies generated from NFL Properties' licensing of NFL trademarks and team names, June 26. NFL Charities was set up to support education and charitable activities and to supply economic support to persons formerly asso-





- ciated with professional football who were no longer able to support themselves.
- Congress adopted experimental legislation (for three years) requiring any NFL game that had been declared a sellout 72 hours prior to kickoff to be made available for local televising, Sept. 14. The legislation provided for an annual review to be made by the Federal Communications Commission.
- ➤ The Buffalo Bills moved their home games from War Memorial Stadium to Rich Stadium in nearby Orchard Park. The Giants tied the Eagles 23-23 in the final game in Yankee Stadium, Sept. 23. The Giants played the rest of their home games at the Yale Bowl in New Haven, Connecticut.
- A rival league, the World Football League, was formed and was reported in operation, Oct. 2. It had plans to start play in 1974.
- ▶ O.J. Simpson of Buffalo became the first player to rush for more than 2,000 yards in a season, gaining 2,003.

#### 1974

- ▶ Miami defeated Minnesota 24-7 in Super Bowl VIII at Houston, the second consecutive Super Bowl championship for the Dolphins, Jan. 13.
- ► Rozelle was given a 10-year contract effective Jan. 1, 1973, Feb. 27.
- Tampa Bay was awarded the twenty-seventh franchise to begin operation in 1976, April 24.
- ► Sweeping rules changes were adopted to add action and tempo to games: one sudden-death overtime period was added for preseason and regular-season games; the goal posts were moved from the goal line to the end lines: kickoffs were moved from the 40- to the 35-yard line; after missed field goals from beyond the 20, the ball was to be returned to the line of scrimmage; restrictions were placed on members of the punting team to open up return possibilities; rollblocking and cutting of wide receivers was eliminated; the extent of downfield contact a defender could have with an eligible receiver was restricted; the penalties for offensive holding, illegal use of the hands, and tripping were reduced from 15 to 10 yards; wide receivers blocking back toward the ball within three yards of the line of scrimmage were prevented from blocking below the waist, April 25
- Seattle was awarded the twenty-eighth NFL franchise to begin play in 1976, June 4. Lloyd W. Nordstrom, president of the Seathswks, and Hugh Culverhouse, president of the Tampa Bay Buccaneers, signed franchise agreements, Dec. 5.
- ► The Birmingham Americans defeated the Florida Blazers 22-21 in the WFL World Bowl league championship, Dec. 5.

### 1975

- ▶ Pittsburgh defeated Minnesota 16-6 in Super Bowl IX at New Orleans, the Steelers' first championship since entering the NFL in 1933. Jan. 12.
- ► The Memphis Southmen of the WFL signed Larry Csonka, Jim Kiick, and Paul Warfield of Miami, March 31.

- ► The divisional winners with the highest wonloss percentage were made the home team for the divisional playoffs, and the surviving winners with the highest percentage made home teams for the championship games. Previously, the home sites were pre-determined by division on a rotating basis, June 26.
- Referees were equipped with wireless microphones for all preseason, regular-season, and playoff games.
- ▶ The Lions moved to the new Pontiac Silverdome. The Giants played their home games in Shea Stadium. The Saints moved into the Louisiana Superdome.
- ► The World Football League folded, Oct. 22.

#### 1976

- ▶ Pittsburgh defeated Dallas 21-17 in Super Bowl X in Miami. The Steelers joined Green Bay and Miami as the only teams to win two Super Bowls; the Cowboys became the first wild-card team to play in the Super Bowl, Ian 18
- ▶ Lloyd Nordstrom, the president of the Seahawks, died at 66, Jan. 20. His brother Elmer succeeded him as majority representative of the team.
- ➤ The owners adopted the use of two 30-second clocks for all games, visible to both players and fans to note the official time between the ready-for-play signal and snap of the ball. March 16.
- ► A veteran player allocation was held to stock the Seattle and Tampa Bay franchises with 39 players each, March 30-31. In the college draft, Seattle and Tampa Bay each received eight extra choices, April 8-9.
- ► The Giants moved into new Giants Stadium in East Rutherford, New Jersey.
- ➤ The Steelers defeated the College All-Stars in a storm-shortened Chicago College All-Star Game, the last of the series, July 23. St. Louis defeated San Diego 20-10 in a preseason game before 38,000 in Korakuen Stadium, Tokyo, in the first NFL game outside of North America, Aug. 16.

### 1977

- ▶ Oakland defeated Minnesota 32-14 in Super Bowl XI at Pasadena, Jan. 9. The paid attendance was a pro record 103,438.
- ► The NFL Players Association and the NFL Management Council ratified a collective bargaining agreement extending until 1982, covering five football seasons while continuing the pension plan-including years 1974, 1975, and 1976-with contributions totaling more than \$55 million. The total cost of the agreement was estimated at \$107 million. The agreement called for a college draft at least through 1986; contained a no-strike, no-suit clause; established a 43-man active player limit; reduced pension vesting to four years; provided for increases in minimum salaries and preseason and postseason pay; improved insurance, medical, and dental benefits; modified previous practices in player movement and control; and reaffirmed the NFL Commissioner's disciplinary authority. Additionally, the agreement called for the NFL member clubs to make pay-

- ments totaling \$16 million the next 10 years to settle various legal disputes, Feb. 25.
- ► The San Francisco 49ers were sold to Edward J. DeBartolo, Jr., March 28.
- ► A 16-game regular season, four-game preseason was adopted to begin in 1978. A second wild-card team was adopted for the playoffs beginning in 1978, with the wildcard teams to play each other and the winners advancing to a round of eight postseason series, March 29.
- ► The Seahawks were permanently aligned in the AFC Western Division and the Buccaneers in the NFC Central Division, March 31
- Rules changes were adopted to open up the passing game and to cut down on injuries. Defenders were permitted to make contact with eligible receivers only once: the head slap was outlawed; offensive linemen were prohibited from thrusting their hands to an opponent's neck, face, or head; and wide receivers were prohibited from clipping, even in the legal clipping zone.
- ► Rozelle negotiated contracts with the three television networks to televise all NFL reqular-season and postseason games, plus selected preseason games, for four years beginning with the 1978 season, ABC was awarded yearly rights to 16 Monday night games, four primetime games, the AFC-NFC Pro Bowl, and the Hall of Fame games. CBS received the rights to all NFC regularseason and postseason games (except those in the ABC package) and to Super Bowls XIV and XVI. NBC received the rights to all AFC regular-season and postseason games (except those in the ABC package) and to Super Bowls XIII and XV. Industry sources considered it the largest single television package ever negotiated, Oct. 12.

- ▶ Dallas defeated Denver 27-10 in Super Bowl XII, held indoors for the first time, at the Louisiana Superdome in New Orleans, Jan. 15. Dallas' victory was the first for the NFC in six years.
- According to a Louis Harris Sports Survey, 70 percent of the nation's sports fans said they followed football, compared to 54 percent who followed baseball. Football increased its lead as the country's favorite, 26 percent to 16 percent for baseball, Jan. 19.
- ► A seventh official, the side judge, was added to the officiating crew, March 14.
- ► The NFL continued a trend toward opening up the game. Rules changes permitted a defender to maintain contact with a receiver within five yards of the line of scrimmage, but restricted contact beyond that point. The pass-blocking rule was interpreted to permit the extending of arms and open hands, March 17.
- ► A study on the use of instant replay as an officiating aid was made during seven nationally televised preseason games.
- ► The NFL played for the first time in Mexico City, with the Saints defeating the Eagles 14-7 in a preseason game, Aug. 5.





▶ Bolstered by the expansion of the regularseason schedule from 14 to 16 weeks, NFL paid attendance exceeded 12 million (12,771,800) for the first time. The per-game average of 57,017 was the third-highest in league history and the most since 1973.

#### 1979

- ▶ Pittsburgh defeated Dallas 35-31 in Super Bowl XIII at Miami to become the first team ever to win three Super Bowls, Jan. 21.
- ▶ NFL rules changes emphasized additional player safety. The changes prohibited players on the receiving team from blocking below the waist during kickoffs, punts, and field-goal attempts; prohibited the wearing of torn or altered equipment and exposed pads that could be hazardous; extended the zone in which there could be no crackback blocks; and instructed officials to quickly whistle a play dead when a quarterback was clearly in the grasp of a tackler, March 16.
- ► Carroll Rosenbloom, the president of the Rams, drowned at 72, April 2. His widow, Georgia, assumed control of the club.

#### 1980

- ▶ Pittsburgh defeated the Los Angeles Rams 31-19 in Super Bowl XIV at Pasadena to become the first team to win four Super Bowls, Jan. 20.
- ► The AFC-NFC Pro Bowl, won 37-27 by the NFC, was played before 48,060 fans at Aloha Stadium in Honolulu, Hawaii. It was the first time in the 30-year history of the Pro Bowl that the game was played in a non-NFL city.
- ▶ Rules changes placed greater restrictions on contact in the area of the head, neck, and face. Under the heading of "personal foul," players were prohibited from directly striking, swinging, or clubbing on the head, neck, or face. Starting in 1980, a penalty could be called for such contact whether or not the initial contact was made below the neck area.
- CBS, with a record bid of \$12 million, won the national radio rights to 26 NFL regularseason games, including Monday Night Football, and all 10 postseason games for the 1980-83 seasons.
- ► The Los Angeles Rams moved their home games to Anaheim Stadium in nearby Orange County, California.
- ▶ The Oakland Raiders joined the Los Angeles Coliseum Commission's antitrust suit against the NFL. The suit contended the league violated antitrust laws in declining to approve a proposed move by the Raiders from Oakland to Los Angeles.
- ► The NFL Draft is televised for the first time by ESPN, April 29.
- ▶ Television ratings in 1980 were the secondbest in NFL history, trailing only the combined ratings of the 1976 season. All three networks posted gains, and NBC's 15.0 rating was its best ever. CBS and ABC had their best ratings since 1977, with 15.3 and 20.8 ratings, respectively. CBS Radio reported a record audience of 7 million for Monday night and special games.

#### 1981

- ▶ Oakland defeated Philadelphia 27-10 in Super Bowl XV at the Louisiana Superdome in New Orleans, to become the first wildcard team to win a Super Bowl, Jan. 25.
- ► Edgar F. Kaiser, Jr., purchased the Denver Broncos from Gerald and Allan Phipps, Feb. 26
- ► The owners adopted a disaster plan for restocking a team should the club be involved in a fatal accident, March 20.
- ► A CBS-New York Times poll showed that 48 percent of sports fans preferred football to 31 percent for baseball.
- ► The NFL teams hosted 167 representatives from 44 predominantly black colleges during training camps for a total of 289 days. The program was adopted for renewal during each training camp period.
- ► ABC and CBS set all-time rating highs. ABC finished with a 21.7 rating and CBS with a 17.5 rating. NBC was down slightly to 13.9.

#### 1922

- San Francisco defeated Cincinnati 26-21 in Super Bowl XVI at the Pontiac Silverdome, in the first Super Bowl held in the North, Jan. 24. The CBS telecast achieved the highest rating of any televised sports event ever, 49.1 with a 73.0 share.
- ► The NFL signed a five-year contract with the three television networks (ABC, CBS, and NBC) to televise all NFL regular-season and postseason games starting with the 1982 season.
- ▶ A jury ruled against the NFL in the antitrust trial brought by the Los Angeles Coliseum Commission and the Oakland Raiders, May 7. The verdict cleared the way for the Raiders to move to Los Angeles, where they defeated Green Bay 24-3 in their first preseason game, Aug. 29.
- ► The Vikings moved into the new Metrodome, Aug. 21.
- ► The 1982 season was reduced from a 16-game schedule to nine as the result of a 57-day players' strike. The strike was called by the NFLPA at midnight on Monday, Sept. 20, following the Green Bay at New York Giants game. Play resumed Nov. 21-22 following ratification of the Collective Bargaining Agreement by NFL owners, Nov. 17 in New York.
- ▶ Under the Collective Bargaining Agreement, which was to run through the 1986 season, the NFL draft was extended through 1992 and the veteran free-agent system was left basically unchanged. A minimum salary schedule for years of experience was established; training camp and postseason pay were increased; players' medical, insurance, and retirement benefits were increased; and a severance-pay system was introduced to aid in career transition, a first in professional sports.
- ➤ Despite the players' strike, the average paid attendance in 1982 was 58,472, the fifth-highest in league history.

### 1983

▶ Because of the shortened season, the NFL adopted a format of 16 teams competing in

- a Super Bowl Tournament for the 1982 playoffs. The NFC's number-one seed, Washington, defeated the AFC's number-two seed, Miami, 27-17 in Super Bowl XVII at the Rose Bowl in Pasadena, Jan. 30.
- ➤ Super Bowl XVII was the second-highest rated live television program of all time, giving the NFL a sweep of the top 10 live programs in television history.
- ► The NFL played for the first time in London, England, with the Vikings defeating the Cardinals 28-10 in a preseason game, Aug. 6.
- ► George Halas, the owner of the Bears and the last surviving member of the NFL's second organizational meeting, died at 88, Oct. 31

### 1984

- ► The Los Angeles Raiders defeated Washington 38-9 in Super Bowl XVIII at Tampa Stadium, Jan. 22.
- An 11-man group headed by H.R. (Bum) Bright purchased the Dallas Cowboys from Clint Murchison, Jr., March 20. Club president Tex Schramm was designated as manading general partner.
- Wellington Mara was named president of the NFC, March 20.
- Patrick Bowlen purchased a majority interest in the Denver Broncos from Edgar Kaiser, Jr., March 21.
- ► The Colts relocated to Indianapolis, March 28. Their new home became the Hoosier Dome.
- ► The New York Jets moved their home games to Giants Stadium in East Rutherford, New Jersey.
- Alex G. Spanos purchased a majority interest in the San Diego Chargers from Eugene V. Klein, Aug. 28.
- ► Houston defeated Pittsburgh 23-20 to mark the one-hundredth overtime game in regular-season play since overtime was adopted in 1974, Dec. 2.
- On the field, many all-time records were set: Dan Marino of Miami passed for 5,084 yards and 48 touchdowns; Eric Dickerson of the Los Angeles Rams rushed for 2,105 yards; Art Monk of Washington caught 106 passes; and Walter Payton of Chicago broke Jim Brown's career rushing mark, finishing the season with 13,309 yards.
- According to a CBS Sports/New York Times survey, 53 percent of the nation's sports fans said they most enjoyed watching football, compared to 18 percent for baseball, Dec. 2-

- ➤ San Francisco defeated Miami 38-16 in Super Bowl XIX at Stanford Stadium in Stanford, California, Jan. 20. President Ronald Reagan, who took his second oath of office before tossing the coin for the game, was one of 115,936,000 viewers. Super Bowl XIX had a direct economic impact of \$113.5 million on the San Francisco Bay area.
- ▶ NBC Radio and the NFL entered into a twoyear agreement granting NBC the radio rights to a 37-game package in each of the





- 1985-86 seasons, March 6. The package included 27 regular-season games and 10 postseason games.
- ► Norman Braman, in partnership with Edward Leibowitz, bought the Philadelphia Eagles from Leonard Tose, April 29.
- ► A group headed by Tom Benson, Jr., was approved to purchase the New Orleans Saints from John W. Mecom, Jr., June 3.
- ► The NFL owners adopted a resolution calling for a series of overseas preseason games, beginning in 1986, with one game to be played in England/Europe and/or one game in Japan each year. The game would be a fifth preseason game for the clubs involved and all arrangements and selection of the clubs would be under the control of the Commissioner, May 23.
- ► The league-wide conversion to videotape from movie film for coaching study was approved
- ➤ A Louis Harris poll in December revealed that pro football remained the sport most followed by Americans. Fifty-nine percent of those surveyed followed pro football, compared with 54 percent who followed baseball.
- ► The Chicago-Miami Monday game had the highest rating, 29.6, and share, 46.0, of any primetime game in NFL history, Dec. 2. The game was viewed in more than 25 million homes
- ► The NFL showed a ratings increase on all three networks for the season, gaining 4 percent on NBC, 10 on CBS, and 16 on ABC.

### 1986

- ► Chicago defeated New England 46-10 in Super Bowl XX at the Louisiana Superdome, Jan. 26. The Patriots had earned the right to play the Bears by becoming the first wild-card team to win three consecutive games on the road. The NBC telecast replaced the final episode of M\*AS\*H as the most-viewed television program in history, with an audience of 127 million viewers, according to A.C. Nielsen figures. In addition to drawing a 48.3 rating and a 70 percent share in the United States, Super Bowl XX was televised to 59 foreign countries and beamed via satellite to the OE II.
- ▶ The owners adopted limited use of instant replay as an officiating aid, prohibited players from wearing or otherwise displaying equipment, apparel, or other items that carry commercial names, names of organizations, or personal messages of any type, March 11.
- ▶ After an 11-week trial, a jury in U.S. District Court in New York awarded the United States Football League one dollar in its \$1.7 billion antitrust suit against the NFL. The jury rejected all of the USFL's television-related claims, which were the self-proclaimed heart of the USFL's case. The jury deliberated five days, July 29.
- ► Chicago defeated Dallas 17-6 at Wembley Stadium in London in the first American Bowl. The game drew a sellout crowd of 82,699 and the NBC national telecast in this country produced a 12.4 rating and 36 per-

- cent share, making it the highest daytime preseason television audience ever with 10.65-million viewers, Aug. 3.
- ► ABC's NFL Monday Night Football, in its 17th season, became the longest-running primetime series in the history of the network.

#### 1987

- ▶ The New York Giants defeated Denver 39-20 in Super Bowl XXI and captured their first NFL title since 1956. The game, played in Pasadena's Rose Bowl, drew a sellout crowd of 101,063, Jan. 25.
- ▶ New three-year TV contracts with ABC, CBS, and NBC were announced for 1987-99 at the NFL annual meeting in Maui, Hawaii, March 15. Commissioner Rozelle and Broadcast Committee Chairman Art Modell also announced a three-year contract with ESPN to televise 13 primetime games each season. The ESPN contract was the first with a cable network. However, NFL games on ESPN also were scheduled for regular television in the city of the visiting team and in the home city if the game was sold out 72 hours in advance.
- ▶ A special payment program was adopted to benefit nearly 1,000 former NFL players who participated in the League before the current Bert Bell NFL Pension Plan was created and made retroactive to the 1959 season. Players covered by the new program spent at least five years in the League and played all or part of their career prior to 1959. Each vested player would receive \$60 per month for each year of service in the League for life
- ▶ NFL and CBS Radio jointly announced agreement granting CBS the radio rights to a 40-game package in each of the next three NFL seasons, 1987-89, April 7.
- Over 400 former NFL players from the pre-1959 era received first payments from NFL owners, July 1.
- ► The NFL's debut on ESPN produced the two highest-rated and most-walched sports programs in basic cable history. The Chicago at Miami game on Aug. 16 drew an 8.9 rating in 3.81 million homes. Those records fell two weeks later when the Los Angeles Raiders at Dallas game achieved a 10.2 cable rating in 4.36 million homes.
- ► The 1987 season was reduced from a 16-game season to 15 as the result of a 24-day players' strike. The strike was called by the NFLPA on Tuesday, Sept. 22, following the New England at New York Jets game. Games scheduled for the third weekend were canceled but the games of weeks four, five, and six were played with replacement teams. Striking players returned for the seventh week of the season, Oct. 25.
- ▶ In a three-leam deal involving 10 players and/or draft choices, the Los Angeles Rams traded running back Eric Dickerson to the Indianapolis Colts for six draft choices and two players. Buffalo obtained the rights to linebacker Cornelius Bennett from Indianapolis, sending Greg Bell and three draft choices to the Rams. The Colts added Owen Gill and three draft choices of their

- own to complete the deal with the Rams, Oct. 31.
- ► The Chicago at Minnesota game became the highest-rated and most-watched sports program in basic cable history when it drew a 14.4 cable rating in 6.5 million homes, Dec 6

### 1988

- ▶ Washington defeated Denver 42-10 in Super Bowl XXII to earn its second victory this decade in the NFL Championship Game. The game, played for the first time in San Diego Jack Murphy Stadium, drew a sellout crowd of 73,302. Doug Williams, the game's MVP, became the first African-American quarterback to play in a Super Bowl, Jan. 31.
- ▶ In a unanimous 3-0 decision, the 2nd Circuit Court of Appeals in New York upheld the verdict of the jury that in July, 1986, had awarded the United States Football League one dollar in its \$1.7 billion antitrust suit against the NFL in a 91-page opinion, Judge Ralph K. Winter said the USFL sought through court decree the success it failed to gain among football fans, March 10.
- ▶ By a 23.5 margin, owners voted to continue the instant replay system for the third consecutive season with the Instant Replay Official to be assigned to a regular sevenman, on-the-field crew. At the NFL annual meeting in Phoenix, Arizona, a 45-second clock was also approved to replace the 30second clock. For a normal sequence of plays, the interval between plays was changed to 45 seconds from the time the ball is signaled dead until it is snapped on the succeeding play.
- ► NFL owners approved the transfer of the Cardinals' franchise from St. Louis of Phoenix; approved two sup-plemental drafts each year—one prior to training camp and one prior to the regular season; and voted to initiate an annual series of games in Japan/Asia as early as the 1989 preseason, March 14-18.
- ► The NFL Annual Selection Meeting returned to a separate two-day format and for the first time originated on a Sunday. ESPN drew a 3.6 rating during their seven-hour coverage of the draft, which was viewed in 1.6 million homes, April 24-25.
- ► Art Rooney, founder and owner of the Steelers, died at 87, Aug. 25.
- ▶ Johnny Grier became the first African-American referee in NFL history, Sept. 4.
- ► Commissioner Rozelle announced that two teams would play a preseason game as part of the American Bowl series on Aug. 6, 1989, in the Korakuen Tokyo Dome in Japan, Dec. 16.

- ➤ San Francisco defeated Cincinnati 20-16 in Super Bowl XXIII. The game, played for the first time at Joe Robbie Stadium in Miami, drew a sellout crowd of 75,129, Jan. 22.
- Commissioner Rozelle announced his retirement, pending the naming of a successor, March 22 at the NFL annual meeting in Palm Desert. California.





- ► Following the announcement, AFC president Lamar Hunt and NFC president Wellingdom Mara announced the formation of a six-man search committee composed of Art Modell, Robert Parins, Dan Rooney, and Ralph Wilson. Hunt and Mara served as co-chair-
- ▶ By a 24-4 margin, owners voted to continue the instant replay system for a fourth straight season. A strengthened policy regarding anabolic steroids and masking agents was announced by Commissioner Rozelle. NFL clubs called for strong disciplinary measures in cases of feigned injuries and adopted a joint proposal by the Long-Range Planning and Finance committees regarding player personnel rules, March 19-23.
- ➤ Two hundred twenty-nine unconditional free agents signed with new teams under management's Plan B system, April 1.
- Jerry Jones purchased a majority interest in the Dallas Cowboys from H.R. (Bum) Bright, April 18
- ➤ Tex Schramm was named president of the new World League of American Football to work with a six-man committee of Dan Rooney, chairman; Norman Braman, Lamar Hunt, Victor Kiam, Mike Lynn, and Bill Walsh, April 18.
- ▶ NFL and CBS Radio jointly announced agreement extending CBS's radio rights to an annual 40-game package through the 1994 season, April 18.
- ➤ As of opening day, Sept. 10, of the 229 Plan B free agents, 111 were active and 23 others were on teams' reserve lists. Ninety-two others were waived and three retired.
- Art Shell was named head coach of the Los Angeles Raiders making him the NFL's first black head coach since Fritz Pollard coached the Akron Pros in 1921, Oct. 3.
- ➤ The site of the New England Patriots at San Francisco 49ers game scheduled for Candlestick Park on Oct. 22 was switched to Stanford Stadium in the aftermath of the Bay Area Earthquake of Oct. 17. The change was announced on Oct. 19.
- ▶ Paul Tagliabue became the seventh chief executive of the NFL on Oct. 26 when he was chosen to succeed Commissioner Pete Rozelle on the sixth ballot of a three-day meeting in Cleveland, Ohio. In all, 12 ballots were required to select Tagliabue. Two were conducted at a meeting in Chicago on July 6, and four at a meeting in Dallas on Oct. 10-11. On the twelfth ballot, with Seattle absent, Tagliabue received more than the 19 affirmative votes required for election from among the 27 clubs present.
- ➤ The transfer from Commissioner Rozelle to Commissioner Tagliabue took place at 12:01 a.m. on Sunday, Nov. 5.
- ► NFL Charities donated \$1 million through United Way to benefit Bay Area earthquake victims, Nov. 6.

### 1990

➤ San Francisco defeated Denver 55-10 in Super Bowl XXIV at the Louisiana Superdome, Jan. 28. San Francisco joined Pittsburgh as the NFL's only teams to win four Super Bowls.

- ► The NFL announced revisions in its 1990 draft eligibility rules. College juniors became eligible but must renounce their collegiate football eligibility before applying for the NFL Draft, Feb. 16.
- ► Commissioner Tagliabue announced NFL teams will play their 16-game schedule over 17 weeks in 1990-92 and 16 games over 18 weeks in 1993, Feb. 27.
- ➤ The NFL revised its playoff format to include two additional wild-card teams (one per conference), which raised the total to six wildcard teams
- Commissioner Tagliabue and Broadcast Committee Chairman Art Modell announced a four-year contract with Turner Broadcasting to televise nine Sunday-night games.
- New four-year TV agreements were ratified for 1990-93 for ABC, CBS, NBC, ESPN, and TNT at the NFL annual meeting in Orlando, Florida, March 12. The contracts totaled \$3.6 billion, the largest in TV history.
- ► The NFL announced plans to expand its American Bowl series of preseason games. In addition to games in London and Tokyo, American Bowl games were scheduled for Berlin, Germany, and Montreal, Canada, in 1990
- ► For the fifth straight year, NFL owners voted to continue a limited system of Instant Replay. Beginning in 1990, the replay official will have a two-minute time limit to make a decision. The vote was 21-7, March 12.
- ► Commissioner Tagliabue announced the formation of a Committee on Expansion and Realignment, March 13. He also named a Player Advisory Council, comprised of 12 former NFL players, March 14.
- ▶ One-hundred eighty-four Plan B unconditional free agents signed with new teams, April 2.
- Commissioner Tagliabue appointed Dr. John Lombardo as the League's Drug Advisor for Anabolic Steroids, April 25 and named Dr. Lawrence Brown as the League's Advisor for Drugs of Abuse, May 17.
- ▶ NFL International Week was celebrated with four preseason games in seven days in Tokyo, London, Berlin, and Montreal. More than 200,000 fans on three continents attended the four games, Aug. 4-11.
- ► Commissioner Tagliabue announced the NFL Teacher of the Month program in which the League furnishes grants and scholarships in recognition of teachers who provided a positive influence upon NFL players in elementary and secondary schools, Sept. 20
- ► For the first time since 1957, every NFL club won at least one of its first four games, Oct.
- The Super Bowl Most Valuable Player trophy was renamed the Pete Rozelle trophy, Oct. 8.

### 199

➤ The New York Giants defeated Buffalo 20-19 in Super Bowl XXV to capture their second title in five years. The game, played before 73,813 at Tampa Stadium, became the first Super Bowl decided by one point, Jan. 26.

- New York businessman Robert Tisch purchased a 50 percent interest in the New York Giants from Mrs. Helen Mara Nugent and her children, Tim Mara and Maura Mara Concannon, Feb. 2.
- ▶ NFL clubs voted to continue a limited system of Instant Replay for the sixth consecutive year. The vote was 21-7, March 19.
- ► The NFL launched the World League of American Football, the first sports league to operate on a weekly basis on two separate continents. March 23.
- ► NFL Charities presented a \$250,000 donation to the United Service Organization. The donation was the second largest single grant ever by NFL Charities, April 5.
- ► Commissioner Tagliabue named Harold Henderson as Executive Vice President for Labor Relations and Chairman of the NFL Management Council Executive Committee, April 8
- NFL clubs approved a recommendation by the Expansion and Realignment Committee to add two leams for the 1994 season, resulting in six divisions of five teams each, May 22.
- NFL International Week" featured six 1990 playoff teams playing nationally televised games in London, Berlin, and Tokyo on July 28 and Aug. 3-4. The games drew more than 150.000 fans.
- ► Paul Brown, founder of the Cleveland Browns and Cincinnati Bengals, died at age 82. Aug. 5.
- NFL clubs approved a resolution establishing an international division. A three-year financial plan for the World League was approved by NFL clubs at a meeting in Dallas Oct 23.

- ► The NFL agreed to provide a minimum of \$2.5 million in financial support to the NFL Alumni Association and assistance to NFL Alumni-related programs. The agreement included contributions from NFL Charities to the Pre-59ers and Dire Need Programs for former players, Jan. 25.
- ► The Washington Redskins defeated the Buffalo Bills 37-24 in Super Bowl XXVI to capture their third world championship in 10 years, Jan. 26. The game was played before a sellout crowd of 63,130 at the Hubert H. Humphrey Metrodome in Minneapolis.
- ► The use in officiating of a limited system of Instant Replay was not approved. The vote was 17-11 in favor of approval (21 votes were required). Instant Replay had been used for six consecutive years (1986-1991), March 18.
- St. Louis businessman James Orthwein purchased controlling interest in the New England Patriots from Victor Kiam, May 11.
- ▶ In a Harris Poll taken during the NFL offseason, professional football again was declared the nation's most popular sport. Professional football finished atop similar surveys conducted by Harris in 1985 and 1989, May 23.
- ▶ NFL clubs accepted the report of the Expansion Committee at a league meeting in Pasadena. The report names five cities as







- finalists for the two expansion teams— Baltimore, Charlotte, Jacksonville, Memphis, and St. Louis, May 19.
- ➤ At a league meeting in Dallas, NFL clubs approved a proposal by the World League Board of Directors to restructure the World League and place future emphasis on its international success, Sept. 17.
- ▶ The Professional and Amateur Sports Protection Act made it unlawful for a government entity to operate a lottery or other betting scheme based on pro or collegiate games. Four states that already had such betting were grandfathered, Oct. 6.
- ▶ NFL teams played their 16-game regularseason schedule over 18 weeks for the only time in league history.

#### 1993

- ➤ The NFL and lawyers for the players announced a settlement of various lawsuits and an agreement on the terms of a seven-year deal that included a new player system to be in place through the 1999 season, Jan.
- ► Commissioner Tagliabue announced the establishment of the "NFL World Partnership Program" to develop amateur football internationally through a series of clinics conducted by former NFL players and coaches, lan 14
- ➤ As part of Super Bowl XXVII, the NFL announced the creation of the first NFL Youth Education Town, a facility located in south central Los Angeles for inner city youth. Jan. 25.
- ▶ The Dallas Cowboys defeated the Buffalo Bills 52-17 in Super Bowl XXVII to capture their first NFL title since 1978. The game was played before a crowd of 98,374 at the Rose Bowl in Pasadena, California, Jan. 31.
- ► The NFL and the NFL Players Association officially signed a 7-year Collective Bargaining Agreement in Washington, D.C., which guarantees more than \$1 billion in pension, health, and post-career benefits for current and retired players—the most extensive benefits plan in pro sports. It was the NFL's first CBA since the 1982 agreement expired in 1987, June 29.
- ► NFL Enterprises, a newly formed division of the NFL responsible for NFL Films, home video, and special domestic and international television programming was announced, Aug. 10
- ▶ The NFL celebrated its 75th season by announcing its 75th Anniversary All-Time Team. The team, which was chosen by a selection committee of media and league personnel, was headlined by four Protball Hall of Fame quarterbacks Sammy Baugh, Otto Graham, Joe Montana and Johnny Unitas, Aug. 24.
- ▶ NFL announced plans to allow fans, for the first time ever, to join players and coaches in selecting the annual AFC and NFC Pro Bowl teams. Oct. 12.
- ► NFL clubs unanimously awarded the league's twenty-ninth franchise to the Carolina Panthers and owner Jerry Richardson at a meeting in Chicago, Oct. 26

- ➤ At the same meeting in Chicago, NFL clubs approved a plan to form a European league with joint venture partners, Oct. 27.
- ➤ Don Shula became the winningest coach in NFL history when Miami beat Philadelphia to give Shula his 325th victory, one more than George Halas, Nov. 14.
- ► NFL clubs awarded the league's thirtieth franchise to the Jacksonville Jaguars and owner Wayne Weaver at a meeting in Chicago, Nov. 30.
- ► The NFL announced new 4-year television agreements with NBC, ABC, ESPN, TNT, and NFL newcomer FOX, which took over the NFC package from CBS, Dec. 18.
- ➤ The NFL completed its new TV agreements by announcing that NBC would retain the rights to the AFC package, Dec. 20.

#### 1994

- ▶ The Dallas Cowboys defeated the Buffalo Bills 30-13 in Super Bowl XXVIII to become the fifth team to win back-to-back Super Bowl titles, Jan. 30.
- ► NFL clubs unanimously approved the transfer of the New England Patriots from James Orthwein to Robert Kraft at a meeting in Orlando, Feb. 22.
- ▶ In a move to increase offensive production, NFL clubs at the league's annual meeting in Orlando adopted a package of changes, including modifications in line play, chucking rules, and the roughing-the-passer rule, plus the adoption of the two-point conversion and moving the spot of the kickoff back to the 30yard line. March 22.
- ▶ NFL clubs approved the transfer of the majority interest in the Miami Dolphins from the Robbie family to H. Wayne Huizenga, March 23
- ► The NFL and FOX announced the formation of a joint venture to create a six-team World League to begin play in Europe in April, 1995, March 23.
- ► The Carolina Panthers earned the right to select first in the 1995 NFL draft by winning a coin toss with the Jacksonville Jaguars. The Jaguars received the second selection in the 1995 draft, April 24.
- ▶ NFL clubs approved the transfer of the Philadelphia Eagles from Norman Braman to Jeffrey Lurie, May 6.
- ▶ The NFL launched "NFL Sunday Ticket," a new season subscription service for satellite television dish owners, June 1.
- ► An all-time NFL record crowd of 112,376 attended the American Bowl game between Dallas and Houston in Mexico City. It concluded the biggest American Bowl series in NFL history with four games attracting a record 256,666 fans, Aug. 15.
- ➤ As part of a celebration of its 75th season, the NFL announced its 75th Anniversary All—Time Team, Aug. 24. Chosen by a selection committee of media and league personnel, the team was headlined by four Pro Football Hall of Fame quarterbacks—Sammy Baugh, Otto Graham, Joe Montana, and Johnny Unitas.
- The NFL reached agreement on a new seven-year contract with its game officials, Sept. 22.

- ➤ The NFL Management Council and the NFL Players Association announced an agreement on the formulation and implementation of the most comprehensive drug and alcohol policy in sports, Oct. 28.
- At an NFL meeting in Chicago, Commissioner Tagliabue slotted the two new expansion teams into the AFC Central (Jacksonville Jaguars) and NFC West (Carolina Panthers) for the 1995 season only. He also appointed a special committee on realignment to make recommendations on the 1996 season and beyond, Nov. 2.

- ► The San Francisco 49ers became the first team to win five Super Bowls when they defeated the San Diego Chargers 49-26 in Super Bowl XXIX at Joe Robbie Stadium in Miami, Jan. 29.
- Carolina and Jacksonville stocked their expansion rosters with a total of 66 players from other NFL teams in a veteran player allocation draft in New York. Feb. 16.
- CBS Radio and the NFL agreed to a new four-year contract for an annual 53-game package of games, continuing a relationship that spanned 15 of the past 17 years, Feb. 22
- ▶ NFL clubs approved the transfer of the Tampa Bay Buccaneers from the estate of the late Hugh Culverhouse to South Florida businessman Malcolm Glazer, March 13.
- ► After a two-year hiatus, the World League of American Football returned to action with six teams in Europe, April 8.
- ► The NFL became the first major sports league to establish a site on the Internet system of on-line computer communication, April 10.
- ► The transfer of the Rams from Los Angeles to St. Louis was approved by a vote of the NFL clubs at a meeting in Dallas, April 12.
- ► ABC's NFL Monday Night Football finished the 1994-95 television season as the fifth highest-rated show out of 146 with a 17.8 average rating, the highest finish in the 25year history of the series, April 18.
- ► The Frankfurt Galaxy defeated the Amsterdam Admirals 26-22 to win the 1995 World Bowl before a crowd of 23,847 in Amsterdam's Olympic Stadium, June 23.
- ► The transfer of the Raiders from Los Angeles to Oakland was approved by a vote of the NFL clubs at a meeting in Chicago, July 22.
- ▶ Jacksonville Municipal Stadium opened in Jacksonville, Florida before a sold-out crowd of more than 70,000 as the St. Louis Rams defeated the Jacksonville Jaguars 27-10 in their first preseason game, Aug. 18.
- ▶ NFL Charities and 50 NFL players donated \$1 million to the United Negro College Fund in honor of the fiftieth anniversary of the UNCF and the integration of the modern NFL. Sept. 15.
- ► The Trans World Dome opened in St. Louis with a sold-out crowd of 65,598 as the Rams defeated the Carolina Panthers 28-17, Nov.
- ► On the field, many significant records and milestones were achieved: Miami's Dan





Marino surpassed Pro Football Hall of Famer Fran Tarkenton in four major passing categories—attempts, completions, yards, and touchdowns—to become the NFL's all-time career leader. San Francisco's Jerry Rice became the all-time reception and receiving-yardage leader.

#### 1996

- ► The Dallas Cowboys won their third Super Bowl title in four years when they defeated the Pittsburgh Steelers 27-17 in Super Bowl XXX at Sun Devil Stadium in Tempe, Arizona, Jan. 28.
- ▶ An agreement between the NFL and the city of Cleveland regarding the Cleveland Browns' relocation was approved by a vote of the NFL clubs, Feb. 9. According to the agreement, the city of Cleveland retained the Browns' heritage and records, including the name, logo, colors, history, playing records, trophies, and memorabilia, and committed to building a new 72,000-seat stadium for a reactivated Browns' franchise to begin play there no later than 1999. Art Modell received approval to move his franchise to Baltimore and rename it.
- ► The transfer of the Oilers from Houston to Nashville for the 1997 season was approved by a vote of the NFL clubs at a meeting in Atlanta, April 30.
- ► The Scottish Claymores defeated the Frankfurt Galaxy 32-27 to win the 1996 World Bowl in front of 38,982 at Murrayfield Stadium in Edinburgh, Scotland, June 23.
- ► The NFL returned to Baltimore when the new Baltimore Ravens defeated the Philadelphia Eagles 17-9 in a preseason game before a crowd of 63,804 at Memorial Stadium, Auq. 3.
- ► Ericsson Stadium opened in Charlotte, North Carolina with a crowd of 65,350 as the Carolina Panthers defeated the Chicago Bears 30-12 in a preseason game, Aug. 3.
- ► Former NFL Commissioner Pete Rozelle died at his home in Rancho Santa Fe, California. Rozelle, regarded as the premier commissioner in sports history, led the NFL for 29 years, from 1960-1989, Dec. 6.

### 1997

- ▶ Indianapolis Colts owner Robert Irsay died from complications related to a stroke he suffered in 1995. Irsay acquired the club in 1972 when he traded his Los Angeles Rams to Carrol Rosenbloom for the Colts. He later moved the Colts from Baltimore to Indianapolis in 1984, Jan. 14.
- ► The Green Bay Packers won their first NFL title in 29 years by defeating the New England Patriots 35-21 in Super Bowl XXXI at the Louisiana Superdome in New Orleans, Jan. 26.
- ➤ The rules governing cross-ownership were modified, permitting NFL club owners to also own teams in other sports in their home market or markets without NFL teams. The vote was 24-5 (one abstention) in favor of approval, March 11.
- ▶ Washington Redskins owner Jack Kent Cooke died at his home in Washington, D.C. Cooke became majority owner in 1974 and

- the Redskins won three Super Bowls under his leadership, April 6.
- ► The Barcelona Dragons defeated the Rhein Fire 38-24 to win the 1997 World Bowl in front of 31,100 fans at Estadi Olimpic de Montjuic in Barcelona, Spain, June 22.
- ► NFL clubs approved the transfer of the Seattle Seahawks from Ken Behring to Paul Allen, Aug. 19.
- ▶ Jack Kent Cooke Stadium opened in Raljon, Maryland with a crowd of 78,270 as the Washington Redskins defeated the Arizona Cardinals 19-13 in overtime, Sept. 14.
- ➤ The 10,000th regular-season game in NFL history was played when the Seattle Seahawks defeated the Tennessee Oilers 16-13 at the Kingdome in Seattle, Oct. 5.
- Atlanta Falcons owner Rankin Smith died of heart failure three days prior to his seventythird birthday. Smith was the founder of the Falcons and was instrumental in bringing Super Bowls XXVIII and XXXIV to Atlanta, Oct. 26.

#### 1998

- ► The NFL reached agreement on record eight-year television contracts with four networks. ABC (NFL Monday Night Football) and FOX (NFC) retained their previous rights, CBS took over the AFC package from NBC, and ESPN won the right to broadcast the entire Sunday night cable package, Jan.
- ► The World League was renamed the NFL Europe League, Jan. 22.
- ► The Deriver Broncos won their first Super Bowl by defeating the defending champion Green Bay Packers 31-24 in Super Bowl XXXII at Qualcomm Stadium in San Diego, Jan. 25.
- ► The NFL clubs approved an extension of the Collective Bargaining Agreement through 2003. The extended CBA also created a \$100 million fund for youth football, March 22
- ➤ The NFL clubs unanimously approved an expansion team for Cleveland to fulfill the commitment to return the Browns to the field in 1999, March 23.
- ► The Rhein Fire defeated the Frankfurt Galaxy 34-10 to win the 1998 World Bowl in front of 47,846 fans in Frankfurt's Waldstadion—the biggest crowd to witness a World Bowl since 1991, June 14.
- ► NFL clubs approved the transfer of the Minnesota Vikings from a 10-man ownership group to Red McCombs, July 28.
- ► The NFL Stadium at Camden Yards opened in Baltimore, Maryland before a crowd of 65,938 as the Baltimore Ravens defeated the Chicago Bears 19-14 in a preseason game, Aug. 8.
- ▶ Raymond James Stadium opened in Tampa, Florida before a crowd of 62,410 as the Tampa Bay Buccaneers defeated the Chicago Bears 27-15, Sept. 20.
- ▶ Tennessee Oilers owner Bud Adams announced the team will change its name to the Tennessee Titans following the 1998 season. The NFL announced that the name Oilers will be retired—a first in league history, Nov. 14.

- ► The Denver Broncos won their second consecutive Super Bowl title by defeating the NFC champion Atlanta Falcons 34-19 in Super Bowl XXXIII at Pro Player Stadium in Miami, Jan. 31.
- ▶ Jim Pyne, a center allocated by the Detroit Lions, was the first selection of the Cleveland Browns in the 1999 NFL Expansion Draft. The Browns eventually selected 37 players, Feb. 9.
- ► CBS Radio/Westwood One agreed to a 3year extension of their exclusive national radio rights to NFL games, March 11.
- ▶ By a vote of 28-3, the owners adopted an instant replay system as an officiating aid for the 1999 season, March 17.
- ▶ New York Jets owner Leon Hess died from complications of a blood disease. Hess had been involved in the ownership of the Jets since 1963 and was sole owner of the club since 1984, May 9.
- ➤ A group led by Washington area businessman Daniel Snyder is approved by NFL clubs as the new owner of the Washington Redskins at a league meeting in Atlanta, May 25.
- ► The Frankfurt Galaxy became the first team in NFL Europe League history to win a second World Bowl by defeating the Barcelona Dragons 38-24 at Rheinstadion, in Düsseldorf, Germany, June 27.
- ► The Cleveland Browns returned to the field for the first time since 1995 and defeated the Dallas Cowboys 20-17 in overtime in the annual Hall of Fame Game at Canton, Ohio, Aug. 9.
- ► Cleveland Browns Stadium opened in Cleveland, Ohio before a crowd of 71,398 as the Minnesota Vikings defeated the Browns in a preseason game, 24-17, Aug. 21.
- ► Adelphia Coliseum opened in Nashville, Tennessee before a crowd of 65,729 with the Tennessee Titans defeating the Atlanta Falcons 17-3 in a preseason game, Aug. 26.
- ▶ Houston, Texas and owner Robert McNair were awarded the NFL's thirty-second franchise in a vote of the NFL clubs at a league meeting in Atlanta. The team will begin play in 2002. The NFL clubs also voted to realign into eight divisions of four teams each for the 2002 season, Oct. 6.
- ▶ Walter Payton, the NFL's all-time leading rusher, died of liver cancer at the age of 45, Nov. 1. The NFL Man of the Year Award, the only NFL award that recognizes a player for his community service activities as well as his excellence on the field, was renamed in his honor shortly after his passing.
- ► Former NFL Commissioner Pete Rozelle, who guided a still-developing league to its position today as America's most popular sport, was named by The Sporting News as the most powerful person in sports in the 20th Century, Dec. 15.





### 2000

- New York businessman Robert Wood Johnson IV was approved by NFL clubs as the new owner of the New York Jets at a league meeting, Jan. 18.
- ▶ The St. Louis Rams won their first Super Bowl by defeating the AFC champion Tennessee Titans 23-16 in Super Bowl XXXIV at the Georgia Dome in Atlanta, Jan.
- ► For the first time in league history, paid attendance topped 16 million for the regular season and more than 65,000 per game, an increase of 1,300 per game over 1998. Paid attendance for all NFL games increased in 1999 for the third year in a row and was the highest ever in the 80-year history of the league. It marked the first time in league history that the 20-million paid attendance mark was reached for all games in a season, March 27
- ► The Rhein Fire won their second World Bowl in three years, defeating the Scottish Claymores 13-10 to win World Bowl 2000 in front of 35,680 at Frankfurt's Waldstadion, June 25.
- ▶ More than 100 of the 136 living members of the Pro Football Hall of Fame gathered to celebrate Pro Football's Greatest Reunion in Canton, Ohio, July 28-31.
- ▶ Paul Brown Stadium opened in Cincinnati, Ohio with a crowd of 56,180 as the Cincinnati Bengals defeated the Chicago Bears 24-20 in a preseason game, Aug. 19.
- ▶ Minnesota's Gary Anderson converted a 21yard field goal against Buffalo to pass George Blanda as the NFL's all-time scoring leader with 2,004 points, Oct. 22.

### 2001

- NFL clubs approved additional league-wide revenue sharing at a special league meeting in Dallas. The teams agreed to pool the visiting team share of gate receipts for all preseason and regular-season games and divide the pool equally starting in 2002, Jan. 17.
- ► The Baltimore Ravens won their first Super Bowl by defeating the NFC champion New York Giants 34-7 in Super Bowl XXXV at Raymond James Stadium in Tampa Bay, Jan. 28.
- ► The Sports Business Daily named NFL Commissioner Paul Tagliabue the 2000 Sports Industrialist of the Year, Feb. 28.
- ▶ NFL owners unanimously approved a realignment plan for the league starting in 2002. With the addition of the Houston Texans, the league's 32 teams will be divided into eight four-team divisions. Seven clubs change divisions, and the Seattle Seahawks change conferences, moving from the AFC to the NFC. A new scheduling format ensures that every team meets every other team in the league at least once every four years, May 22.
- ➤ The Berlin Thunder won their first World Bowl, defeating the Barcelona Dragons 24-17 to win World Bowl IX in front of 32,116 at Amsterdam Arena, June 30.

- ► Heinz Field opened in Pittsburgh, Pennsylvania before a crowd of 57,829 with the Pittsburgh Steelers defeating the Detroit Lions 20-7 in a preseason game; and INVESCO Field at Mile High opened in Denver, Colorado before a crowd of 74,063 with the Denver Broncos defeating the New Orleans Saints 31-24 in a preseason game, Aug. 25.
- ▶ President George W. Bush became the first United States President to be involved in an NFL regular-season pregame coin toss as he helped kick off the 2001 season from the White House. Via satellite, President Bush tossed the coin for the 10 regular-season games that started at 1:00 p.m. ET, Sept. 9.
- ▶ In the wake of the Sept. 11 terrorist attacks, Commissioner Paul Tagliabue postponed the games scheduled for Sept. 16-17, Sept. 13
- ► The league's 16-game regular season was retained when the postponed Week 2 games were rescheduled for the weekend of Jan. 6-7, Sept. 18.
- ► The NFL and its game officials agreed to a new six-year Collective Bargaining Agreement, ending a two-week lockout of the regular officials, who returned to work on Sept. 23. Sept. 19.
- ► The NFL announced that the league's prohibition of anabolic steroids and related substances had been strengthened to include supplements containing ephedrine and other high-risk supplements, Sept. 27.
- ➤ The NFL announced that the Super Bowl would be re-scheduled from Jan. 27 to Feb. 3 in order to retain the full playoff format for the 2001 season. It will be the first Super Bowl played in February, Oct. 3.
- President Bush designated Super Bowl XXXVI as a "National Special Security Event," allowing all security for the game to be coordinated by the Secret Service, Nov. 24

- ► The NFL and the NFL Players Association agreed to a fourth extension of the 1993 Collective Bargaining Agreement through 2007, Jan. 7.
- ▶ In an AFC Wild Card matchup, the Oakland Raiders defeated the New York Jets 38-24 in the NFL's first-ever primetime playoff game, Jan. 12.
- ▶ In a special meeting in New Orleans, NFL owners voted unanimously to approve the purchase of the Atlanta Falcons to Home Depot co-founder Arthur Blank. Feb. 2.
- ► The New England Patriots won their first Super Bowl by defeating the NFC champion St. Louis Rams 20-17 in Super Bowl XXXVI at the Louisiana Superdome in New Orleans. The game marked the first time in Super Bowl history that the winning points came on the final play, a 48-yard field goal by Patriots kicker Adam Vinatleri, Feb. 3.
- ▶ Tony Boselli, a five-time Pro Bowl tackle allocated by the Jacksonville Jaguars, was the first selection of the Houston Texans in the 2002 NFL Expansion Draft. The Texans selected 19 players, Feb. 18.

- ► The NFL and Westwood One/CBS Radio Sports announced the renewal of a multiyear agreement for Westwood One/CBS Radio Sports to continue as the exclusive network radio home of the NFL, April 9.
- ► NFL Europe kicked off its tenth season with a record 254 players allocated by NFL clubs, April 13-14.
- ► The Berlin Thunder became the first team to win consecutive World Bowls, defeating the Rhein Fire 26-20 to win World Bowl X in front of 53,109 fans at Rheinstadion, June 22
- ➤ Seahawks Stadium opened in Seattle, Washington with an attendance of 52,902 fans as the Indianapolis Colts defeated the Seattle Seahawks 28-10 in a preseason game, Aug. 10.
- ▶ Gillette Stadium opened in Foxboro, Massachusetts with a crowd of 68,436 fans as the New England Patriots defeated the Philadelphia Eagles 16-15 in a preseason game, Aug. 17.
- ▶ Reliant Stadium opened in Houston, Texas with 69,432 fans in attendance, the largest non-Super Bowl crowd to ever watch an NFL game in Houston as the Miami Dolphins defeated the Houston Texans 24-3 in a preseason game. Aug. 24.
- ▶ For the first time, the NFL season kicked off on a Thursday night in prime time as the San Francisco 49ers defeated the New York Giants 16-13 at Giants Stadium. The game was preceded by \*NFL Kickoff Live From Times Square," presented by New York City and the NFL, a football and music festival honoring the resilient spirit of New York and America, Sept. 5.
- ▶ Week 1 of the 2002 season produced the highest-scoring and most competitive Kickoff Weekend in NFL history. The 16 games averaged 49.3 points per game. A total of 788 points and 89 touchdowns were scored, the most in league history for an opening weekend. Eleven of the 16 games were decided by one score (eight points or less), a Kickoff Weekend record, Sept. 5-9.
- Oakland Raiders wide receiver Jerry Rice became the all-time leader in yards from scrimmage, surpassing Pro Football Hall of Fame running back Walter Payton (21,281 yards), Sept. 29.
- ► Cleveland Browns owner Al Lerner, the NFL Finance Committee Chairman and Chairman and CEO of MBNA Corporation, died at the age of 69. Oct. 23.
- Dallas Cowboys running back Emmitt Smith became the NFL's all-time rushing leader, surpassing Pro Football Hall of Fame running back Walter Payton (16,726 yards), Oct. 27.
- ► The NFL and NFLPA announced the creation of USA Football, the first national advocacy organization representing all levels of amateur football, Dec. 5.
- ▶ NFL clubs implemented an expanded program to promote diversity in their coaching and front office ranks based upon recommendations of the NFL Committee on Workplace Diversity, Dec. 19. The committee, appointed by Commissioner Tagliabue on Oct. 31, comprised 10 owners and team





- executives with Pittsburgh Steelers owner Dan Rooney serving as chairman.
- ► The 2002 season concluded with 25 overtime games, the most in NFL history, Dec. 30.

#### 2003

- ► The Tampa Bay Buccaneers won their first Super Bowl, defeating the Oakland Raiders 48-21 in Super Bowl XXXVII at Qualcomm Stadium in San Diego, Jan. 26.
- ► Chicago Bears chairman emeritus Edward W. McCaskey died at the age of 83, April 8.
- ➤ The Frankfurt Galaxy became the first team to win three World Bowls, defeating the Rhein Fire 35-16 at World Bowl XI in front of 28,138 fans at Hampden Park, June 14.
- ➤ Tex Schramm, the legendary team president and general manager of the Dallas Cowboys and a member of the Pro Football Hall of Fame, died at the age of 83, July 15.
- ► Lincoln Financial Field opened in Philadelphia with 66,279 fans as the New England Patriots defeated the Philadelphia Eagles 24-12 in a preseason game, Aug. 22.
- A renovated Lambeau Field opened in Green Bay, Wisconsin with a crowd of 69,831 fans as the Carolina Panthers defeated the Green Bay Packers 20-7 in a preseason game, Aug. 23.
- A renovated Soldier Field opened in Chicago with 61,500 fans as the Green Bay Packers defeated the Chicago Bears 38-23 in a regular-season game on ABC's NFL Monday Night Football, Sept. 29.
- ▶ NFL Network, the first 24-hour, year-round television channel dedicated to the NFL and the sport of football, launched on DirecTV, Nov. 4.

### 2004

- ➤ The New England Patriots won their second title in three years by defeating the Carolina Panthers 32-29 in Super Bowl XXXVIII at Houston's Reliant Stadium, Feb. 1.
- ▶ By a vote of 29-3, NFL owners extended the instant replay system for another five seasons through 2008, March 30.
- ➤ Steve Bisciotti took over as the controlling owner of the Baltimore Ravens, succeeding Art Modell, who operated the franchise for 43 years, April 8.
- ► Former Arizona Cardinals safety Pat Tillman was killed in a firefight while on combat patrol with the U.S. Army Rangers in Afghanistan, April 22.
- ▶ A Tederal appeals court formally ruled in favor of the NFL's draft eligibility rule in Maurice Clarett's lawsuit, citing federal labor policy in permitting the NFL and the Players Association to set rules for when players can enter the league, May 24.
- ► The Berlin Thunder defeated the Frankfurt Galaxy 30-24 in World Bowl XII in front of 35,413 fans at Arena AufSchalke, June 12.
- ► The New England Patriots defeated the New York Jets 13-7 for their NFL-record 18th consecutive regular-season victory, Oct. 24.

- ► The NFL reached an agreement on six-year contract extensions with two of its network television partners— CBS and FOX—to run through the 2011 season, Nov. 8.
- ► The NFL and DirecTV announced a fiveyear extension on the NFL Sunday Ticket subscription television package to run through the 2010 season, Nov. 8.
- ► NFL Europe named the Hamburg Sea Devils as its newest team, Nov. 24.

### 2005

- ▶ Indianapolis Colts quarterback Peyton Manning set the NFL single-season record with 49 touchdown passes, Jan. 2.
- ► The New England Patriots became the second team in NFL history to win three Super Bowls in four seasons by defeating the Philadelphia Eagles 24-21 in Super Bowl XXXIX at ALLTEL Stadium in Jacksonville, Feb. 6.
- ▶ The Pat Tillman USO Center opened in Afghanistan. The NFL donated \$250,000 to the USO to honor the memory of the former Arizona Cardinals player who died in Afghanistan while serving in the U.S. Army, April 1.
- ► The NFL reached long-term agreements for its Sunday and Monday primetime TV packages. NBC returned to the NFL by acquiring the Sunday night package for six years (2006-2011). ESPN agreed on an eight-year deal to televise Monday Night Football from 2006-2013, April 18.
- ▶ The NFL strengthened its steroids program by adopting the Olympic testosterone testing standard, tripling the number of times a player can be randomly tested during the offseason from two to six, adding substances to the list of banned substances, and putting new language in the policy to allow for testing of designer drugs and other substances that may have evaded detection, April 27.
- ▶ NFL owners voted unanimously to approve the sale of the Minnesota Vikings to realestate developer Zyqi Wilf, May 25.
- ► The Amsterdam Admirals defeated the Berlin Thunder 27-21 to win World Bowl XIII in front of 35,134 fans at LTU Arena in Düsseldorf, Germany, June 11.
- ▶ The NFL designated Sept. 18-19 as "Hurricane Relief Weekend," which concluded with a telethon in conjunction with a Monday Night Football doubleheader on ABC and ESPN. The New York Giants-New Orleans Saints game, originally scheduled for the Louisiana Superdome, was moved to Giants Stadium following Hurricane Katrina. In total, the NFL, its owners, teams, players, and fans contributed \$21 million to aid the Hurricane Katrina rebuilding effort, Sept. 19.
- ➤ An NFL record 103,467 fans attended the Arizona Cardinals' 31-14 victory over San Francisco at Mexico City's Azteca Stadium, the first-ever regular-season NFL game played outside the United States, Oct. 2.
- ▶ Wellington Mara, the New York Giants' president and co-chief executive officer, died at the age of 89, Oct. 25.

▶ Preston Robert Tisch, the Giants' chairman and co-chief executive officer, died at the age of 79, Nov. 15.

- ► The NFL announced that NFL Network would begin airing a "Road To The Playoffs" package of eight primetime regular season NFL games starting in 2006, Jan. 28.
- ► The Pittsburgh Steelers won their fifth Super Bowl, defeating the Seattle Seahawks 21-10 in Super Bowl XL at Ford Field in Detroit, Michigan, Feb. 5.
- ► The NFL clubs approved an extension of the Collective Bargaining Agreement through 2012. March 8.
- Commissioner Tagliabue announced his decision to retire by the end of July. The NFL enjoyed an era of unrivaled prosperity in the Tagliabue Era, including labor peace throughout his 17-year tenure, March 20.
- ► NFL clubs unanimously decided to return the name of the official game ball to "The Duke" in honor of the late New York Giants owner Wellington Mara, March 27.
- ► The Amsterdam Admirals defeated the Berlin Thunder 22-7 to win World Bowl XIV in front of 36,286 fans at LTU Arena in Düsseldorf, Germany, May 27.
- Roger Goodell became the eighth chief executive of the NFL on Aug. 8 when he was chosen to succeed Paul Tagliabue as commissioner by a unanimous vote of the clubs at a three-day meeting in Chicago, Illinois. The transfer from Commissioner Tagliabue to Commissioner Goodell took place at 6:00 A.M. on Friday, Sept. 1.
- ➤ Cardinals Stadium opened in Glendale, Arizona with a crowd of 63,400 fans on Aug. 12 as the Arizona Cardinals defeated the Pittsburgh Steelers 21-13 in a preseason game. The facility was later renamed University of Phoenix Stadium on Sept. 26.
- ▶ President George W. Bush signed into law HR 4954, which included the Internet Gambling Prohibition and Enforcement Act. The bill prohibits online gamblers from using credit cards, checks and electronic fund transfers to place and settle bets, strengthening enforcement of federal and state gambling laws that had been evaded by overseas gambling operations using the Internet, Oct 1.2
- ► NFL owners approved a resolution to stage a limited number of international regularseason games—up to two per season beginning in 2007 and continuing through 2011, Oct. 24.
- ► The NFL Network broadcast its first-ever regular-season game as the Kansas City Chiefs defeated the Denver Broncos 19-10 at Arrowhead Stadium on Thanksgiving night. Nov. 23.
- ➤ San Diego Chargers running back LaDainian Tomlinson set the NFL singleseason record for touchdowns with 29 on Dec. 10. He finished the season with 31 touchdowns and also set a single-season record for points with 186.





► Lamar Hunt, founder of the Kansas City Chiefs and the American Football League, died at the age of 74, Dec. 13.

#### 2007

- ▶ The Indianapolis Colts won their second Super Bowl, defeating the Chicago Bears 29-17 in Super Bowl XLI at Dolphin Stadium in South Florida, Feb. 4. Both teams were coached by African-Americans: Tony Dungy of the Colts and Lovie Smith of the Bears.
- ▶ NFL clubs approved additional league-wide revenue sharing at a league meeting in Phoenix, Arizona. The teams agreed to redistribute up to \$430 million over a fouryear span, retroactive to 2006, March 26.
- ► The NFL announced changes to its longstanding personal conduct policy and programs for players, coaches, and other team and league employees. The modifications focus on expanded educational and support programs in addition to increased levels of discipline for violations of the policy, April 10.
- ▶ The NFL, NFL Players Association, NFL Retired Players Association, NFL Alumni Association, NFL Chartities and Pro Football Hall of Fame formed the first-ever Alliance to coordinate medical support services for former players, May 22.
- ► The Hamburg Sea Devils defeated the Frankfurt Galaxy 37-28 to win World Bowl XV in front of 48,125 fans at Commerzbank-Arena in Frankfurt, Germany, June 23.
- ➤ The NFL announced it will focus its international business strategy on reaching the widest possible global audience, including the staging of international regular-season games, and discontinued NFL Europa after 15 seasons of operation, June 29.
- NFL owners unanimously approved \$10 million in additional Alliance funding for retired players to help pay for joint replacement surgeries and other medical assistance, supplementing the initial \$7 million committed in July by Alliance members, Oct. 24.
- ► The New York Giants defeated the Miami Dolphins 13-10 at London's in front of 81,176 fans at Wembley Stadium in the first regular-season game played outside of North America, Oct. 28.
- ▶ On the field in the 2007 season, many significant records and milestones were achieved: Green Bay quarterback Brett Favre surpassed Pro Football Hall of Famer Dan Marino in both passing categories—touchdowns and yards—to become the NFL's all-time career leader. Patriots quarterback Tom Brady set the single-season record with 50 touchdown passes, including 23 to wide receiver Randy Moss—also a record. New England, which became the first team ever to finish 16-0 in the regular season, scored a record 589 points.

### 2008

► The NFL, United States Olympic Committee, United States Anti-Doping Agency and MLB announced a partnership to form a clean

- competition anti-doping research collaborative, Jan. 10.
- ► Georgia Frontiere, majority owner of the St. Louis Rams, died at the age of 80, Jan. 18.
- ► The NFL announced it will stage a regularseason game in the United Kingdom during each of the next three seasons, beginning with the New Orleans Saints hosting the San Diego Chargers on Oct. 26, 2008 at London's Wembley Stadium, Feb. 1.
- ► The New York Giants scored with 35 seconds remaining to win their third Super Bowl, defeating the New England Patriots 17-14 in Super Bowl XLII at University of Phoenix Stadium in Glendale, Arizona, Feb.
- ► The NFL set an all-time paid attendance record in 2007 for the sixth consecutive season. Attendance for all 2007 games was 22,256,502, an increase of 56,790 over the previous mark. The Washington Redskins set an all-time NFL regular-season home paid attendance record of 711,471 for eight games, breaking their own record of 708,852 in 2006.
- ► NFL clubs voted unanimously to exercise their option to shorten by two years the current Collective Bargaining Agreement, which now will run through the 2010 season and 2011 NFL Draft, May 20.
- ▶ Lucas Oil Stadium opened in Indianapolis, Indiana with a crowd of 65,333 as the Buffalo Bills defeated the Indianapolis Colts by a score of 20-7 in a preseason game, Aug. 24.
- ► The NFL established a new fan code of conduct to help support a positive fan environment at all NFL stadiums, Aug. 5.
- ▶ NFLPA Executive Director and Pro Football Hall of Famer Gene Upshaw died at the age of 63, Aug. 20.
- ▶ For the first time, an NFL game was broadcast on NBC and also streamed live in its entirety to fans on the Internet via NFL.com and NBCSports.com as the Giants beat the Redskins 16-7 in the 2009 NFL Kickoff game, Sept. 4.
- Owners approved a restructured ownership plan for the Pittsburgh Steelers that will keep the team under the control of chairman Dan Rooney and team president Art Rooney II, Dec. 17.
- ▶ The NFL announced that the 2010 Pro Bowl will be played a week prior to Super Bowl XLIV on Sunday, Jan. 31, 2010. Both games will be played in South Florida. Dec. 30.
- ▶ In the 256 regular-season games of 2008, 44.1 points per game were scored—the highest average since 1970.

### 2009

▶ Stephen M. Ross purchased an additional 45 percent of the Miami Dolphins from Wayne Huizenga and became the team's managing partner. Coupled with his April 1, 2008 purchase of 50 percent of the franchise, the stadium, and the excess developable land, Ross now owns 95 percent of the Dolphins and the stadium while Huizenga retains a five percent share of

- both and remains a 50 percent partner in that land, Jan. 20.
- ► The NFL re-named its minority coaching internship program the Bill Walsh NFL Minority Coaching Fellowship, honoring the Pro Football Hall of Fame coach who conceived of the program, Jan. 29.
- ► The Pittsburgh Steelers scored a touchdown with 42 seconds remaining to claim their NFL-record sixth Super Bowl title, defeating the Arizona Cardinals 27-23 in Super Bowl XLIII at Raymond James Stadium in Tampa Bay, Feb. 1.
- ► The NFL and Westwood One announced a new two-year agreement for Westwood One to continue as the exclusive network radio partner of the NFL, March 12.
- ► The NFLPA selected Washington-based attorney DeMaurice Smith as its new executive director, March 16.
- ► The NFL and DIRECTV announced an agreement to extend DIRECTV's rights to carry NFL Sunday Ticket through the 2014 season, March 23.
- ► The NFL reached an agreement on two-year contract extensions with two of its network television partners CBS and FOX to run through the 2013 season, May 19.
- ► The NFL extended by two years its broadcast partnership with NBC to televise the Sunday night package through the 2013 season, Aug. 19.
- ► Cowboys Stadium opened in Arlington, Texas with a crowd of 75,720 as the Dallas Cowboys defeated the Tennessee Titans by a score of 30-10 in a preseason game, Aug. 21
- ► The NFL announced games that were blacked out in home team markets during the 2009 season would be shown on NFL.com in their entirety on a delayed basis, Sept. 10.
- ► The NFL launched a new "Red Zone Channel," offering fans crucial live action cut-ins of all Sunday afternoon games, Sept.
- Pro Football Hall of Fame head coach and broadcaster John Madden was appointed special advisor to Commissioner Goodell, Sept. 10.
- ▶ NFL appointed former head coach Tony Dungy to lead a new NFL Player Advisory Forum and serve as a special advisor to Commissioner Goodell, Nov. 19.
- ➤ Commissioner Goodell notified NFL teams of new and expanded guidelines on returnto-play for any player who sustains a concussion, Dec. 2.

- ► For the first time, the Pro Bowl was played in the Super Bowl city the week before the Super Bowl, as the AFC All-Stars beat the NFC All-Stars 41-34 in the 2010 Pro Bowl at Sun Life Stadium in South Florida. The game drew 70,697 fans the highest attendance for a Pro Bowl since 1959, Jan. 31.
- ▶ The New Orleans Saints won their first Super Bowl title, defeating the Indianapolis Colts 31-17 in Super Bowl XLIV at Sun Life Stadium in South Florida, Feb. 7.





- ▶ Dr. Hunt Batjer of Northwestern University Feinberg School of Medicine and Dr. Richard G. Ellenbogen of the University of Washington School of Medicine were named co-chairs of the NFL Head, Neck and Spine Medical Committee, March 16.
- NFL owners voted to amend postseason overtime rules to a modified sudden death format, guaranteeing at least one possession for each club if the receiving team fails to score a touchdown on its first overtime possession, March 23.
- ► The NFL and NFL Alumni Association announced a new neurological care program for retired players, one of a series of NFL initiatives addressing the quality of life of retired players, March 24.
- ▶ NFL rules changes emphasized additional player safety. Protection for defenseless players was standardized and expanded, protecting a player who has just completed a catch from blows to the head or neck by an opponent who launches. Additional protection was also given to longsnappers. Play will now stop if a ball carrier's helmet is removed, March 24.
- ► The NFL Draft debuted a new three-day format, with the first two days broadcast in primetime. A record combined total of 45.4 million viewers tuned in to watch the 75th NFL Draft on NFL Network, ESPN and ESPN2, April 22-24.
- New Meadowlands Stadium opened in East Rutherford, N.J., as the New York Giants defeat the New York Jets by a score of 31-16 in a preseason game, Aug. 16.
- ▶ Stan Kroenke purchased an additional 60 percent of the St. Louis Rams from the Rosenbloom family and became the team's sole owner and chairman, Aug. 25.
- ► A renovated Arrowhead Stadium opened in Kansas City, Missouri as the Philadelphia Eagles defeated the Kansas City Chiefs 20-17 in a preseason game, Aug. 27.
- A poster created by the NFL and the Centers for Disease Control and Prevention (CDC) to help educate young athletes on concussions was released to the public. The poster, similar to one on display in NFL locker rooms, stresses the importance of recognizing a concussion, taking time to recover, and not returning to play too soon, Oct. 11.
- ▶ The NFL, NFL Alumni and Gay Culverhouse Players' Outreach Program announced a partnership to expand services for retired NFL players. The outreach program identifies retired players in need, ensuring they receive comprehensive medical evaluations and assistance in applying for the expanded benefits and services created in recent years by the NFL, Oct. 12.
- Commissioner Roger Goodell notified NFL teams that more significant discipline, including suspensions, would be imposed on players that strike an opponent in the head or neck area in violation of the rules, Oct 20.
- ► The NFL and Westwood One Radio announced the renewal of a multi-year agreement for Westwood One to continue as the exclusive network radio home of the NFL Dec. 22.

#### 2011

- ▶ The NFL appointed Pro Football Hall of Famers Ronnie Lott and John Madden as co-chairs of a new Player Safety Advisory Panel. The panel provides recommendations on a variety of safety-related football matters, while taking a long-term view towards making the game safer at every level of the sport, Jan. 4.
- ► The Green Bay Packers won their fourth Super Bowl title, defeating the Pittsburgh Steelers 31-25 in Super Bowl XLV at Cowboys Stadium in North Texas, Feb. 6.
- ► The NFL Head, Neck and Spine Committee announced a new standardized sideline concussion assessment protocol for team medical personnel. The new protocol includes a symptom checklist, limited neurologic examination and balance assessment, Feb 25
- ▶ On the steps of the Pro Football Hall of Fame in Canton, Ohio, Commissioner Goodell & NFLPA Executive Director DeMaurice Smith formally announced a comprehensive settlement of litigation and signed a new 10-year Collective Bargaining Agreement, Aug. 4. The agreement included additional funding for player alumni of \$10 billion, including a \$620 million "Legacy Fund" to increase benefits for pre-1993 retirees.
- ► A record 107.4 million fans tuned into Kickoff Weekend games on CBS, ESPN, FOX and NBC, Sept. 8, 11-12.
- ► The NFL announced an eight-year extension of its contract with ESPN for the broadcast rights to Monday Night Football through the 2021 season, Sept. 8.
- ▶ NFL teams, players and fans remembered the courage and resilience that followed the events of Sept. 11, 2001 with special tributes in each stadium and on television during all games on Sunday, Sept. 11.
- ► Al Davis, the Oakland Raiders' owner and Pro Football Hall of Famer, died at the age of 82. Oct. 8.
- ► NFL owners approved a resolution to continue playing regular-season games in the United Kingdom through the 2016 season, Oct. 11.
- ► The NFL reached an agreement on nineyear contract extensions of its Sunday broadcast television packages with CBS, FOX and NBC to run through the 2022 season, Dec. 14. The agreements also enabled the NFL to expand its Thursday night package of games on NFL Network, which increased from eight to 13 games for the 2012 season.
- ► NFL clubs unanimously approved the majority ownership transfer of the Jacksonville Jaguars from Wayne Weaver to businessman Shahid Khan at a meeting in Dallas, Dec. 14.

### 2012

- ► NFL clubs extended Commissioner Goodell's contract through March 31, 2019, Jan. 25.
- ► The New York Giants won their fourth Super Bowl title, defeating the New England

- Patriots 21-17 in Super Bowl XLVI at Lucas Oil Stadium in Indianapolis, Feb. 5.
- ► The NFL announced a new comprehensive health program, NFL Total Wellness, for former and current players to provide additional resources for physical and mental health issues, July 26.
- ▶ Art Modell, former owner of the Cleveland Browns-Baltimore Ravens franchise and longtime chairman of the NFL's Broadcast Committee, died at the age of 87, Sept. 6.
- ▶ NFL Network's Thursday Night Football schedule was expanded from eight to 13 regular-season games, debuting with the Green Bay Packers' 23-10 victory against the Chicago Bears, Sept. 13.
- ► The NFL announced an extension of its exclusive radio broadcast agreement with Dial Global through the 2017 season, Sept.
- ▶ NFL Films President Steve Sabol died at the age of 69, Sept. 18.
- ► The NFL and its game officials agreed to a new eight-year Collective Bargaining Agreement, ending a four-month dispute. The union officials returned to work for Week 4, Sept. 27.
- ▶ NFL clubs unanimously approved the majority ownership transfer of the Cleveland Browns from Randy Lerner to Jimmy Haslam at a meeting in Chicago, Oct. 16.
- ► The NFL announced the formation of the National Football League Foundation to focus on youth football, health and safety, and community, Dec. 12. The newly created Foundation resulted from the restructuring of the NFL's previous charitable arms NFL Charities and the NFL Youth Football Fund.

### 2013

- ► The Baltimore Ravens won their second Super Bowl, defeating the San Francisco 49ers 34-31 in Super Bowl XLVII at the Mercedes-Benz Superdome in New Orleans, Feb. 3.
- ► GE and the NFL announced the Head Health Initiative, a four-year, \$60 million collaboration to advance diagnostic tools for treating concussions and the development of new materials for head protection, March
- ▶ Tennessee Titans owner K.S. "Bud" Adams, Jr. a founding member of the AFL, died at the age of 90, Oct. 21.
- On the field, many all-time records were set: 11,985 points were scored, the most of any season in NFL history; games averaged an all-time high 697.0 total net yards per game; and Denver's Peyton Manning passed for 5,477 yards and 55 touchdowns.

### 2014

► The 2014 Pro Bowl introduced a new format for the NFL's All-Star Game, including a draft to determine rosters and major playing rules adjustments. Pro Football Hall of Famers Jerry Rice and Deion Sanders served as team captains. Team Rice defeated Team





- Sanders 22-21 at Aloha Stadium in Honolulu, Hawaii, Jan. 26.
- ► The Seattle Seahawks won their first Super Bowl, defeating the Denver Broncos 43-8 in Super Bowl XLVIII at MetLife Stadium in the first New York-New Jersey Super Bowl, Feb.
- Buffalo Bills owner Ralph Wilson, Jr., a founding member of the AFL, died at the age of 95. March 25.
- ▶ In addition to its Sunday afternoon package, CBS acquired the rights to broadcast earlyseason primetime Thursday Night Football games, simulcast by NFL Network, for the 2014 season, Feb. 5. NFL Network retained exclusive rights to late-season TNF games.
- Malcolm Glazer, the owner and president of the Tampa Bay Buccaneers, died at the age of 85, May 28.
- ▶ Prior to the official kickoff of the 2014 regular season, the NFL launched its next generation video service, NFL Now, providing fans personalized access to the largest digital library of NFL video anywhere, accessible through apps and browsers across an array of Internet-connected devices, Sept. 4.
- ▶ NFL personnel began using Microsoft Surface tablets on sidelines during games to enhance on-field communications, photo viewing and play calling, giving coaches, players and other personnel the technology they need to improve decision-making and on-field performance, Sept. 5.
- ► The NFL and DIRECTV announced a new multi-year agreement to extend and expand DIRECTV's exclusive rights to carry NFL SUNDAY TICKET and its package of every Sunday afternoon out-of-market games.
- ▶ NFL teams unanimously endorsed a revised and strengthened Personal Conduct Policy for all NFL employees. The policy was developed after discussions with experts inside and outside of the NFL, including current and former players, the NFL Players. Association, domestic violence/sexual assault experts and advocates, law enforcement officials, academic experts, and business leaders. The new policy lays out a clear series of steps to be taken when there is an incident that requires review, Dec. 10.
- Commissioner Goodell appointed a new league Conduct Committee comprised of representatives of NFL ownership that will review the Personal Conduct Policy annually and recommend appropriate changes.

### 2015

- ► The NFL and CBS agreed to continue a partnership to produce and televise Thursday Night Football for the 2015 season, Jan. 18. CBS will broadcast the first eight TNF games, also simulcast on NFL Network. NFL Network will exclusively televise eight games in the run-up to the playoffs.
- ► The New England Patriots won their fourth Super Bowl, defeating the Seattle Seahawks 28-24 in Super Bowl XLIX at University of Phoenix Stadium in Arizona. Viewed by an average audience of 114.4

- million viewers, it was the most-watched program in U.S. television history, Feb. 1.
- Sarah Thomas became the first female to be assigned full-time to an NFL officiating crew, April 8.
- NFL clubs at the league's spring meeting in San Francisco adopted a change to the Try for Point After Touchdown (PAT) rule in an attempt to add skill and excitement to the extra play following touchdowns. The new rule: 1. Moves the kicking spot to the defensive team's 15-yard line; 2. Places the twopoint conversion spot at the defensive team's two-yard line; and 3. Gives the defensive team the opportunity to return a blocked kick, fumble or interception for a score of two points, May 19.
- ► The NFL and Yahoo! announced an exclusive partnership to deliver the first-ever live stream of an NFL game to a global audience across devices and for free, June 3. The partnership brought the NFL's scheduled 2015 International Series game in London, between the Buffalo Bills and Jacksonville Jaguars on Oct. 25, to Yahoo! properties globally, which attract more than one billion monthly users.
- ➤ The NFL announced a \$2.5 million foundational donation to UW Medicine to establish the first-of-its-kind Sports Health and Safety Institute to advance research, education and advocacy for the prevention and treatment of sports-related concussions, Aug. 14.
- ▶ NFL clubs approved a commitment to play international regular-season games through 2025 and broadens the league's opportunity to play games in countries other than the United Kingdom at a league meeting in New York Oct 7
- ► The NFL and SiriusXM announced a sixyear extension of their satellite broadcasting and marketing agreement, Oct. 7. SiriusXM will continue to feature every NFL game live nationwide from the preseason through Super Bowl LVI in 2022.
- ▶ The NFL hosted the Second Annual International Professional Sports Concussion Research Think Tank in London, which served as a platform for leading scientific and medical experts from preeminent international sports organizations to propose ideas for future research collaborations and to share best practices and progress made in the areas of concussion diagnosis, protocols, management and treatment, Oct. 24. During the Think Tank, the NFL and International Concussion and Head Injury Research Foundation (ICHIRF) announced a partnership to fund research investigating the potential long-term effects and risk factors associated with concussion in sports.

### 2016

- ► The transfer of the Rams from St. Louis to Los Angeles for the 2016 season was approved by a vote of NFL clubs at a meeting in Houston, Jan. 12.
- ► The NFL announced expansion of Thursday Night Football for the 2016 and 2017 sea-

- sons, continuing its partnership with CBS while also adding NBC as a partner, Feb. 1. Both CBS and NBC will broadcast five Thursday Night Football games, growing the package to 10 broadcast games.
- ► The Denver Broncos won their third Super Bowl, defeating the Carolina Panthers 24-10 in Super Bowl 50 at Levi's® Stadium in Santa Clara, Calif., Feb. 7.
- ► The NFL and Twitter announced a partnership to deliver a live digital stream of Thursday Night Football to a global audience for free during the course of the 2016 season, April 5. Twitter will stream the 10 games broadcast by NBC and CBS, which will also be simulcast on NFL Network, securing the league's "Tri-Cast" distribution model of broadcast (NBC/CBS), cable (NFL Network), and digital (Twitter).
- ► The NFL returned to Mexico City for the first time since 2005, as the Houston Texans and Oakland Raiders met at Estadio Azteca in the first-ever Monday Night Football game to be played outside of the United States, Nov. 21
- ► For the first time, the Pro Bowl was played at Camping World Stadium in Orlando, Florida, and featured a return to the traditional Act vs. NFC game format following three years using a revised, "unconferenced" format. Pro Bowl practices were held alongside youth football competitions, activities and fan events at the ESPN Wide World of Sports Complex at Walt Disney World Resort
- ➤ On the field, the NFL featured 72 games won by teams that trailed in the fourth quarter of 2016, the most such games in NFL history, surpassing the previous high of 70 (1989).

- ► The Chargers exercised their option to move from San Diego to Los Angeles for the 2017 season, Jan. 12.
- ► The New England Patriots defeated the Atlanta Falcons 34-28 in Super Bowl LI in the first Super Bowl to go to overtime. Patriots quarterback Tom Brady became the only player in NFL history to win four Super Bowl Most Valuable Player Awards, setting Super Bowl single-game records in pass attempts, completions and passing yards, Feb. 5.
- ▶ The NFL reached an agreement with Amazon Prime as its exclusive partner to deliver a live digital stream of Thursday Night Football to a global audience across devices during the 2017 season. Amazon Prime Video will stream the 10 Thursday Night Football games broadcast by NBC and CBS, which will also be simulcast on NFL Network, once again securing the league's "Tri-Cast" model of broadcast (NBC/CBS), cable (NFL Network), and digital (Amazon Prime Video) distribution.
- ➤ The NFL committed to play four regular-season games in London in 2017, with two games played at both Wembley Stadium and Twickenham Stadium. NFL clubs at the





- league's annual meeting approved the future relocation of the Oakland Raiders to Las Vegas, March 27.
- ► NFL clubs at the league's annual meeting approved a rule stating that instant replay rulings during NFL games will be made by members of the league's officiating department stationed in New York, March 27.
- ➤ Sideline replay monitors are replaced with hand-held devices. In an effort to increase player safety, NFL clubs at the league's annual meeting adopted rules eliminating the "leaper" block attempt on field goal and extra point plays, prohibiting crackback blocks by a backfield player who is in motion, and giving a receiver running a pass route defenseless player protection.
- ▶ Pittsburgh Steelers owner Dan Rooney, a member of the Pro Football Hall of Fame, died at the age of 84, April 13.
- ▶ NFL clubs at the league's spring meeting in Chicago adopted a rule shortening the over-time period in the preseason and regular season from 15 to 10 minutes, May 23.
- NFL owners voted to move Super Bowl LV from Los Angeles to Tampa Bay. Super Bowl LVI will be held in Los Angeles, May 23.
- ► The NFL committed to play three regularseason games in London and one in Mexico City in 2018. In November, the NFL and Mexico's Ministry of Tourism announced an agreement to play three NFL regular-season games from 2019 to 2021.
- New Orleans Saints quarterback Drew Brees completed 386 of 536 pass attempts for an NFL-record 72.0 completion percentane
- New England Patriots quarterback Tom Brady led the NFL with 4,577 passing yards at age 40, becoming the oldest player in NFL history to lead the league in passing yards. Brady was named the Associated Press Most Valuable Player for the third time in his career, tied for the second most in league history.

### 2018

- ► The NFL announced a joint player and ownership committee focused on social justice and debuted a new campaign, Let's Listen Together, highlighting the player-led work on social and racial equality. The NFL Foundation also launched a new grant for active and retired players who develop social justice programming or partner with local non-profit organizations committed to this work. Jan. 23.
- ▶ The NFL reached an agreement with FOX Sports to broadcast the next five seasons of Thursday Night Football beginning with the 2018 season. The agreement awards FOX Sports with a five-year deal that includes 11 games between Weeks 4-15 (excluding Thanksgiving night) to be broadcast on FOX, simulcast via NFL Network, and distributed in Spanish on FOX Deportes, Jan. 21
- ► The Philadelphia Eagles defeated the New England Patriots 41-33 in Super Bowl LII to earn their first Super Bowl title in franchise

- history. Eagles quarterback Nick Foles was named MVP after becoming the first player in NFL history with a touchdown pass and a touchdown catch in a Super Bowl. Philadelphia and New England combined for 1,151 yards in Super Bowl LII, the highest total in any game in league history, Feb. 4.
- ▶ New Orleans Saints owner Tom Benson died at the age of 90, March 15.
- ▶ In an effort to take unnecessary risk out of the game and improve player safety, NFL clubs at the league's annual meeting adopted rules that make lowering the head to initiate contact with the helmet a foul. The standard for a catch is also changed, March 28.
- ► The NFL reached an agreement to renew its exclusive partnership with Amazon Prime Video to deliver a live OTT digital stream of Thursday Night Football to a global audience across devices during the 2018 and 2019 NFL Seasons, April 26.
- ► NFL clubs approved the majority ownership transfer of the Carolina Panthers from Jerry Richardson to David Tepper, May 22.
- ▶ NFL clubs adopted changes to the kickoff. including the following: the kickoff team must have at least five players on each side of the ball; the kickoff team cannot line up more than one yard from the restraining line; at least two players must be lined up outside the yard-line number and two players between the inbounds line and the yard-line number; at least eight players must be in the 15-yard "setup zone" prior to kickoff; prohibiting wedge blocks; until the ball is touched or hits the ground, no player on the receiving team may cross the restraining line or initiate a block against the kicking team in the 15-yard area from the kicking team's restraining line; the ball is dead if it is not touched by the receiving team and touches the ground in the end zone (touchback), May 22.
- ► NFL owners voted to award Super Bowl LVII to Arizona and Super Bowl LVIII to New Orleans. Nashville was named the host of the 2019 NFL Draft, May 22.
- ► NFL clubs unanimously approve a policy for all league and team personnel to stand and show respect for the flag and the Anthem. Personnel who choose not to stand for the Anthem may stay in the locker room until after the Anthem has been performed, May
- Drew Brees broke Peyton Manning's career passing record (71,940 yards), establishing the mark on a 62-yard touchdown to Tre'Quan Smith in a win over Washington on Monday Night Football, Oct. 8.
- ► Los Angeles Chargers owner Alex Spanos died at the age of 95, Oct. 9.
- ➤ Seattle Seahawks owner Paul Allen died at the age of 65, Oct. 15.
- ► Houston Texans owner Robert McNair died at the age of 81, Nov. 23.
- ► The NFL awarded the 2020 draft to Las Vegas, Dec. 12.
- ► The NFL and Youku, Alibaba Group's video entertainment platform, announced a digital partnership to bring weekly high-quality NFL programming to fans in China, Dec. 13.

► The regular season ended with an NFLrecord 73 games having been decided by three points or fewer. Three division titles and three playoff berths were decided on the final day of the season. Teams also combined to score 1,371 total touchdowns, most ever in a single NFL season, Dec. 30.

#### 2019

- ► The NFL launched the Inspire Change platform, showcasing the collaborative efforts of players, owners and the league to create positive change in communities across the country, Jan. 11.
- ► For the first time ever, both conference championship games went to overtime, as the Los Angeles Rams defeated the New Orleans Saints, 26-23, and the New England Patriots earned a 37-31 victory over the Kansas City Chiefs, Jan. 20.
- ▶ New England defeated the Los Angeles Rams, 13-3, at Atlanta's Mercedes-Benz Stadium in Super Bowl Lill, the Patriots' sixth Super Bowl victory, matching the Pittsburgh Steelers' NFL record. WR Julian Edelman earned MVP honors, Feb. 3.
- At the Annual League Meeting, clubs approved a rule change that expanded reviewable plays in Instant Replay to include pass interference, called or not called on the field, for one year only, March 26.
- ► The NFL Draft set new records in media consumption and fan attendance. With a combined 3.9 HH TV rating and average of 6.1 million viewers across NFL, ESPN and ABC TV digital channels, the 2019 Draft was the highest-rated and most-watched ever. In total across Nielsen-measured channels, Draft telecasts combined to reach more than 47.5 million viewers throughout the threeday event. In addition to media consumption, the Draft shattered records for attendance as more than 600,000 fans filled the streets of Nashville, Tennessee, to celebrate the newest class of NFL rookies, April 25-27.
- NFL owners awarded the 2021 draft to Cleveland and the 2023 draft to Kansas City, May 22
- ▶ Denver Broncos owner Pat Bowlen died at the age of 75, June 13.
- ► The Green Bay Packers and Chicago Bears, one of the league's richest rivalries, kicked off the NFL's 100th season at historic Soldier Field, Sept. 5.
- ► William V. Bidwill, the owner of the Arizona Cardinals, died at the age of 88, Oct. 2.

- ► The Kansas City Chiefs earned their first league crown in 50 years, defeating the San Francisco 49ers, 31-20, in Super Bowl LIV. Chiefs quarterback Patrick Mahomes received MVP honors, Feb. 2.
- ► NFL players voted to ratify a new, transformative 10-year Collective Bargaining Agreement that included an option to expand teams' regular-season schedules to 17 games, increased benefits for current





- and retired players, raised minimum player salaries and expanded rosters to 55 players, March 14
- ▶ Meeting remotely due to the COVID-19 pandemic, NFL owners for the first time since 1990 voted to expand the postseason, announcing both AFC and NFC playoff fields would include an additional qualifier, a No. 7 seed. Wild Card Weekend changed to six total games, three in each conference, with winners advancing to a Divisional round hosted by the highest-surviving seeds, including the only team to receive a bye in each conference, the No. 1 seed, March 31.
- ► The NFL held its annual draft in virtual fashion during the COVID-19 pandemic, with all selections and trades made remotely, and Commissioner Roger Goodell announcing selections from his New York home. On television, the three-day event established all-time highs for media consumption, topping 55 million viewers, and the NFL family raised more than \$100 million to benefit pandemicrelief efforts across the country. Meanwhile, the NFL announced that the 2022 draft would be held in Las Vegas, initially scheduled to host the 2020 event. April 23-25.
- ▶ The NFL expanded the Rooney Rule, announcing procedures to enhance diversity and career development for minorities and women. The new procedures prohibited clubs from denying an assistant coach the opportunity to apply for a coordinator role, or a burgeoning football executive from interviewing for a bona fide assistant general manager position. Changes included the requirement that clubs interview at least two external minority candidates for head-coach vacancies, and that clubs must interview minorities and/or women for all senior-level positions, May 19.
- ► The Washington Redskins franchise announced it will be known as the Washington Football Team until a permanent new name is chosen, July 13.
- Due to the COVID-19 pandemic, the NFL announced the cancellation of all 2020 preseason games, July 27.
- ▶ SoFi Stadium in Los Angeles hosted its first game when the Rams topped the Dallas Cowboys, 20-17, in primetime on Kickoff Weekend, Sept. 13.
- ➤ The Los Angeles Chargers played their first home game at SoFi Stadium, a 23-20 overtime loss to Kansas City, Sept. 20.
- Allegiant Stadium, adjacent to the Las Vegas strip, opened on Monday Night Football with the Las Vegas Raiders defeating the New Orleans Saints, 34-24, Sept. 21.

- ➤ The league concluded its most prolific offensive season, as teams in 2020 combined to score 12,692 total points and 1,473 total touchdowns, both the most in a season in NFL history. NFL games in 2020 averaged 49.6 combined points, most in a season during the era since the 1970 league merger, Ian 3
- With 13 new grants to nonprofit organizations and additional funding to support closing the 'digital divide' as part of its social justice initiative, Inspire Change, the league announced it had topped \$95 million in support of programs focused on education, economic advancement, police and community relations, and criminal justice reform, encouraging unity and respect in communities, Jan. 8.
- Super Wild Card Weekend, featuring a seventh playoff team in each conference, introduced back-to-back tripleheader postseason games for the first time, Jan. 9-10.
- ► The Centers for Disease Control and Prevention published a paper jointly authored with NFL-NFLPA medical experts and epidemiologists. The publication shared the benefit of the NFL's COVID-19 mitigation strategy, with elements that the CDC paper said could be broadly applicable throughout society to limit the spread of the virus, including "to settings such as long-term care facilities, schools and high-density environments." Evidence generated by NFL data led to a revised definition of High-Risk Contacts that led contact tracers and medical experts to consider information beyond duration and distance, such as masking and ventilation Ian 25
- ▶ In his first season with the Tampa Bay Buccaneers, Tom Brady earned his seventh Super Bowl championship, more than any franchise, leading his team to a 31-9 triumph over the Kansas City Chlefs in Super Bowl LV. The Bucs earned the right to become the first NFL team ever to play a Super Bowl on its home field by winning road playoff games in three straight weeks. Brady also captured his record fifth Super Bowl MVP, Feb. 7.
- ▶ In a remarkable achievement, including Super Bowl LV, the league completed all 269 regular-season and postseason games despite the adversity created by the ongoing COVID-19 pandemic, Feb. 7.
- ► The NFL reached long-term agreements with media partners Amazon, CBS, ESPN/ABC, FOX and NBC for the distribution of NFL games, the industry's most valuable content, over television and digital plat-

- forms, as well as additional media rights, expanding the NFL's digital footprint to reach a broader audience while maintaining its commitment to keep all NFL games on overthe-air television. The new agreements will begin with the 2023 season and run through the 2033 season, the league announces, March 18.
- ▶ Recognizing it as a monumental moment in league history, Commissioner Roger Goodell and the NFL announced an enhanced season structure with each team playing 17 regular-season games. The NFL-NFLPA Collective Bargaining Agreement signed in March of 2020 enabled the league, with the approval of the union and its players, to enhance the regular season with a move to 17 games, providing fans an extra week of regular-season NFL action. At a virtual league meeting, NFL clubs approved the league's first scheduling structure change since 1978, March 30.
- ▶ The league announced its first-ever U.S. sportsbook partnerships as Caesars Entertainment, DraftKings and FanDuel reached agreements to become Official Sports Betting Partners of the NFL, giving all three exclusive ability to leverage NFL marks within the sports-betting category and activate around retail and online sports betting April 15
- Amazon Prime Video will become the exclusive home of Thursday Night Football beginning with the 2022 season, the NFL announced May 3.
- ► The NFL announced its initial schedule featuring each team playing 17 regular-season and three preseason games, the first change to the schedule since 1978, when NFL teams began playing 16 regular-season and four preseason games, May 12.
- ► The NFL Foundation announced nearly \$2 million in donations toward pandemic recovery and COVID-19 vaccine services in vulnerable communities across the country, May 18.
- ▶ Diageo, a global leader in beverage alcohol, became the first official spirits sponsor of the National Football League, June 16.
- ► The NFL announced agreements with four approved sportsbook operators, making the operators eligible to purchase in-game commercial units and other select NFL media inventory, Aug. 30.
- ► The NFL officially opened a 450,000square-foot, state-of-the-art building, housing NFL Network studios and league offices, adjacent to SoFI Stadium at Hollywood Park in Los Angeles, Sept. 8.





- ► The league announced that approximately 100 million digital and television viewers watched games during the season-opening weekend, averaging 17.4 million per game, Sent 14
- ► HBO Sports and NFL Films announced that the first-ever presentation of Hard Knocks within an NFL season will feature the Indianapolis Colts and premiere in mid-November, Sept. 16.
- ► The NFL, the NFLPA and Dapper Labs announced a collaboration to create exclusive digital video highlight NFTs (non-fungible tokens), allowing fans to collect digital video moments using Dapper Labs' cuttingedge blockchain technology, Sept. 29.
- ▶ The NFL announced partnerships with four research universities to expand its collection of data regarding on-field head impacts, using novel mouthquard sensors, Nov. 23.
- ▶ John Madden, legendary NFL coach, broadcaster and video-game innovator, died at the age of 85, Dec. 28.
- ▶ The NFL granted a total of 18 teams access to 26 international Home Marketing Areas (HMA) across eight countries, Dec. 30.

#### 2022

- ► For the first time, an NFL playoff game took place on Monday Night Football, as the Los Angeles Rams defeat the Arizona Cardinals, 34-11, in an NFC Wild Card contest at SoFi Stadium, Jan. 17.
- ► The Washington Football Team changed its name to the Washington Commanders, Feb. 2.
- ➤ The league announced it will stage the firstever regular-season game in Germany, with Munich hosting a 2022 contest, and confirmed that Frankfurt also will host future NFL games, Feb. 9.
- ➤ The Los Angeles Rams captured their fourth world championship and second Super Bowl title, edging the Cincinnati Bengals, 23-20, at Super Bowl LVI in the Rams' home, SoFi Stadium, Feb. 13.
- At the annual meeting, NFL clubs adopted a playing-rules change to allow both teams an opportunity to possess the ball in overtime of postseason games, March 28.
- ▶ Downtown Detroit will host the 2024 NFL Draft, the league announced, March 28.
- ► NFL membership unanimously approved the sale and transition of the Denver Broncos from the Pat Bowlen Trust to the Walton-Penner Family Ownership Group, Aug. 9.

- ▶ In the first regular-season NFL game available exclusively on a streaming platform, the Kansas City Chiefs defeated the Los Angeles Chargers, 27-24, on Amazon Prime Video, Sept. 15.
- ▶ The NFL and NFLPA jointly announced that, based on the advice of the parties' respective medical experts, the Concussion Protocol would be modified to include the term ataxia as part of the mandatory "no-go" symptoms, Oct. 8.
- ➤ Calling it one of his greatest football experiences, Tom Brady led the Tampa Bay Buccaneers to a 21-16 victory over the Seattle Seahawks in the NFL's first regular-season game in Germany, at Munich's Allianz Arena, Nov. 13.
- ► The NFL hosted the first annual John Madden Thanksgiving Celebration, featuring special broadcast tributes during each of the three Thanksgiving Day games. Also, each broadcasting network names a Madden Player of the Game, who receives a \$10,000 donation in their name from the NFL Foundation to the youth or high-school football programs of the player's choosing, Nov. 24
- ► The Minnesota Vikings completed the largest comeback in NFL history, erasing a 33-point deficit in a 39-36 overtime victory over the Indianapolis Colts at U.S. Bank Stadium, Dec. 18.
- ► The NFL and Google announced a partnership to bring fans the next generation of NFL Sunday Ticket, on YouTubeTV and YouTube Primetime channels, beginning with the 2023 season, Dec. 22.

- Art McNally, the first on-field official enshrined in the Pro Football Hall of Fame and a mammoth figure in league history for his integrity and class, passed away at age 97, Jan. 1.
- ▶ Buffalo Bills assistant athletic trainer Denny Kellington performed CPR on Damar Hamlin, saving the player's life during a game in Cincinnati, Jan. 2. ... Hamlin's miraculous recovery over the next few weeks inspires the NFL to found a coalition to advance the adoption of live-saving policies for student-athletes, the Smart Heart Sports Coalition, advocating for all 50 states to adopt policies that will prevent fatal outcomes from Sudden Cardiac Arrest (SCA)

- among high-school students (announced March 27).
- ► The regular season concluded with NFL games averaging a final-score margin of only 9.70 points, the closest mark over a full season since 1932 (9.13), Jan. 8.
- ▶ Minnesota Vikings quarterback Kirk Cousins led the NFC to a flurry of late-game points to help his conference edge the AFC, 35-33, in the league's inaugural flag-football competition at Allegiant Stadium in Las Vegas. The no-tackle contest concluded the NFL's first Pro Bowl Games, a thrilling week of skills battles among the league's best players, Feh 5
- ► At Super Bowl LVII in Arizona, the Kansas City Chiefs won their second Super Bowl title in four years – and third in franchise history – with a dramatic 38-35 victory over the Philadelphia Eagles, Feb. 12.
- ▶ Revealing results of a custom survey, Nielsen and the NFL announced that approximately 200 million viewers – or 60 percent of all people in the United States – watched Super Bowl LVII, Feb. 28.
- ▶ Jerry Richardson, who founded the Carolina Panthers in 1993, owned the franchise over its first 25 NFL seasons and played on the Baltimore Colts' 1959 NFL Championship team, passed away at age 86, March 1.
- ▶ The NFL announced an expansion of its NFL Africa program into Kenya, hosting a camp to identify talent as well as a flag-football showcase, continuing to grow the game at all levels on the continent after a similar 2022 initiative in Ghana, April 10.
- ► The three-day NFL Draft drew 312,000 fans to downtown Kansas City and 54.4 million combined television and digital viewers, April 27-29.
- After the league's 2022 Germany debut generated an economic impact of more than 70 million Euros for the city of Munich, the NFL announced the first two regular-season games in Frankfurt (Miami vs. Kansas City and Indianapolis vs. New England), May 10.
- ► The NFL announced that the New York Jets will host the Miami Dolphins in Week 12 on Friday, Nov. 24, the first-ever Black Friday game to be streamed on Prime Video, May 11
- ► The league's Inspire Change contributions surpass \$300 million in efforts to strengthen advances in social justice, the NFL announced, May 18.





- ► Clubs approved a one-season trial enabling the league to flex up to two late-season matchups in the Thursday Night Football package, May 22.
- ▶ The league grants the 2025 NFL Draft to Green Bay's Lambeau Field and Titletown, and also awards Super Bowl LX – scheduled to conclude the 2025 season – to the San Francisco Bay Area and Levi's Stadium, May 22.
- ▶ Teams approved the ability to designate emergency third quarterbacks from their gameday inactive lists should two active-list quarterbacks be unable to participate, after a bylaw change passed by the NFL, May 22.
- ► To enhance player safety, NFL clubs approved a playing-rules change for one year, allowing receiving teams to fair catch a kickoff inside their own 25-yard-line and begin the ensuing drive at the 25, May 23.

# NFL COMMISSIONERS AND PRESIDENTS\*

1920 Jim Thorpe, President 1921-39 Joe Carr, President Carl Storck, President 1939-41 1941-46 Elmer Layden, Commissioner 1946-1959 Bert Bell, Commissioner 1960-1989 Pete Rozelle, Commissioner 1989-2006 Paul Tagliabue, Commissioner 2006-present Roger Goodell, Commissioner \*NFL treasurer Austin Gunsel served as president in the office of the commissioner following the death of Bert Bell (Oct. 11, 1959) until the election of Pete Rozelle (Jan. 26, 1960).





~			
Z	u	Z	Z

AMERICAN CONF	ERE	NCE				NATIONAL CONFERENCE								
East Division							East Division	East Division						
	W	L	T	Pct.	Pts.	OP		W	L	T	Pct.	Pts.	OP	
Buffalo	13	3	0	.813	455	286	Philadelphia#	14	3	0	.824	477	344	
Miami*	9	8	0	.529	397	399	Dallas*	12	5	0	.706	467	342	
New England	8	9	0	.471	364	347	N.Y. Giants*	9	7	1	.559	365	371	
N.Y. Jets	7	10	0	.412	296	316	Washington	8	8	1	.500	321	343	
North Division							North Division							
	W	L	T	Pct.	Pts.	OP		W	L	T	Pct.	Pts.	OP	
Cincinnati	12	4	0	.750	418	322	Minnesota	13	4	0	.765	424	427	
Baltimore*	10	7	0	.588	350	315	Detroit	9	8	0	.529	453	427	
Pittsburgh	9	8	0	.529	308	346	Green Bay	8	9	0	.471	370	371	
Cleveland	7	10	0	.412	361	381	Chicago	3	14	0	.176	326	463	
South Division							South Division							
	W	L	T	Pct.	Pts.	OP		W	L	T	Pct.	Pts.	OP	
Jacksonville	9	8	0	.529	404	350	Tampa Bay	8	9	0	.471	313	358	
Tennessee	7	10	0	.412	298	359	Carolina	7	10	0	.412	347	374	
Indianapolis	4	12	1	.265	289	427	New Orleans	7	10	0	.412	330	345	
Houston	3	13	1	.206	289	420	Atlanta	7	10	0	.412	365	386	
West Division							West Division							
	W	L	T	Pct.	Pts.	OP		W	L	T	Pct.	Pts.	OP	
Kansas City#	14	3	0	.824	496	369	San Francisco	13	4	0	.765	450	277	
L.A. Chargers*	10	7	0	.588	391	384	Seattle*	9	8	0	.529	407	401	
Las Vegas	6	11	0	.353	395	418	L.A. Rams	5	12	0	.294	307	384	
Denver	5	12	0	.294	287	359	Arizona	4	13	0	.235	340	449	

\*Wild Card qualifier for playoffs; #Top playoff seed in conference. One game between Buffalo and Cincinnati was cancelled.

Miami finished ahead of Pittsburgh based on head-to-head victory.

L.A. Chargers finished ahead of Baltimore based on better conference record (7-5 to Ravens' 6-6). San Francisco finished ahead of Minnesota based on better conference record (10-2 to Vikings' 8-4). Seattle finished ahead of Detroit based on head-to-head victory.

Wild Card Playoff Games: JÁCKSONVILLE 31, L.A. Chargers 30 BUFFALO 34, Miami 31

CINCINNATI 24, Baltimore 17

Divisional Playoff Games: KANSAS CITY 27, Jacksonville 20 Cincinnati 27, BUFFALO 10

AFC Championship Game: KANSAS CITY 23, Cincinnati 20 Wild Card Playoff Games: SAN FRANCISCO 41, Seattle 23 N.Y. Giants 31, MINNESOTA 24 Dallas 31, TAMPA BAY 14

Divisional Playoff Games: PHILADELPHIA 38, N.Y. Giants 7 SAN FRANCISCO 19, Dallas 12

NFC Championship Game: PHILADELPHIA 31, San Francisco 7 Super Bowl LVII: Kansas City (AFC) 38, Philadelphia (NFC) 35 at State Farm Stadium; Glendale, Ariz.

### Playoff Seeds

AFC	NFC
1. Kansas City	1. Philadelphia
2. Buffalo	<ol><li>San Francisco</li></ol>
3. Cincinnati	<ol><li>Minnesota</li></ol>
4. Jacksonville	<ol> <li>Tampa Bay</li> </ol>
5. L.A. Chargers	5. Dallas
Baltimore	6. N.Y. Giants
7. Miami	7. Seattle

In Past Standings section, home teams in playoff games are indicated by capital letters.

### 12021

-0- :														
AMERICAN CONFI	ERE	NCE					NATIONAL CONFERENCE							
East Division							East Division							
	W	L	T	Pct.	Pts.	OP		W	L	T	Pct.	Pts.	OP	
Buffalo	11	6	0	.647	483	289	Dallas	12	5	0	.706	530	358	
New England*	10	7	0	.588	462	303	Philadelphia*	9	8	0	.529	444	385	
Miami	9	8	0	.529	341	373	Washington	7	10	0	.412	335	434	
New York Jets	4	13	0	.235	310	504	New York Giants	4	13	0	.235	258	416	
North Division							North Division							
	W	L	T	Pct.	Pts.	OP		W	L	T	Pct.	Pts.	0P	
Cincinnati	10	7	0	.588	460	376	Green Bay#	13	4	0	.765	450	371	
Pittsburgh*	9	7	1	.559	343	398	Minnesota	8	9	0	.471	425	426	
Cleveland	8	9	0	.471	349	371	Chicago	6	11	0	.353	311	407	
Baltimore	8	9	0	.471	387	392	Detroit	3	13	1	.206	325	467	
South Division							South Division							
	W	L	T	Pct.	Pts.	OP		W	L	T	Pct.	Pts.	OP	
Tennessee#	12	5	0	.706	419	354	Tampa Bay	13	4	0	.765	511	353	
Indianapolis	9	8	0	.529	451	365	New Orleans	9	8	0	.529	364	335	
Houston	4	13	0	.235	280	452	Atlanta	7	10	0	.412	313	459	
Jacksonville	3	14	0	.176	253	457	Carolina	5	12	0	.294	304	404	
West Division							West Division							
	W	L	T	Pct.	Pts.	OP		W	L	T	Pct.	Pts.	0P	
Kansas City	12	5	0	.706	480	364	Los Angeles Rams	12	5	0	.706	460	372	
Las Vegas*	10	7	0	.588	374	439	Arizona*	11	6	0	.647	449	366	
Los Angeles Charger	Los Angeles Chargers 9 8 0 .529 474 459					459	San Francisco*	10	7	0	.588	427	365	
Denver	7	10	0	.412	335	322	Seattle	7	10	0	.412	395	366	
1														

"Wild Card qualifier for playoffs; #Top playoff seed in conference. Tennessee finished ahead of Kansas City based on head-to-head victory. Las Vegas finished ahead of New England based on better record in common games (5-1 to Patirols' 2-4). Green Bay finished ahead of Tampa Bay based on better conference record (9-3 to Buccaneers' 8-4). Dallas finished ahead of L.A. Rams based on better conference record (10-2 to Rams' 8-4). Philadelphia finished ahead of New Orleans based on head-tohead victory.

Wild Card Playoff Games: CINCINNATI 26, Las Vegas 19 BUFFALO 47, New England 17 KANSAS CITY 42, Pittsburgh 21

Divisional Playoff Games: Cincinnati 19, TENNESSEE 16 KANSAS CITY 42, Buffalo 36 (OT)

AFC Championship Game: Cincinnati 27, KANSAS CITY 24 (OT) Wild Card Playoff Games: TAMPA BAY 31, Philadelphia 15

San Francisco 23, DALLAS 17 LOS ANGELES RAMS 34, Arizona 11

Divisional Playoff Games: San Francisco 13, GREEN BAY 10 Los Angeles Rams 30, TAMPA BAY 27

NFC Championship Game: LOS ANGELES RAMS 20, San Francisco 17 Super Bowl LVI: Los Angeles Rams (NFC) 23, Cincinnati (AFC) 20 at SoFi Stadium; Inglewood, Calif.

AFC	NFC
1. Tennessee	<ol> <li>Green Bay</li> </ol>
2. Kansas City	<ol><li>Tampa Bay</li></ol>
3. Buffalo	3. Dallas
4. Cincinnati	4. L.A. Rams
5. Las Vegas	<ol><li>Arizona</li></ol>
6. New England	<ol><li>San Francisco</li></ol>
7. Pittsburgh	7. Philadelphia





2020															
AMERICAN CONF	EREI	NCE					NATIONAL CONFERENCE								
East Division							East Division								
	W	L	T	Pct.	Pts.	OP		W	L	T	Pct.	Pts.	OP.		
Buffalo	13	3	0	.813	501	375	Washington	7	9	0	.438	335	329		
Miami	10	6	0	.625	404	338	New York Giants	6	10	0	.375	280	357		
New England	7	9	0	.438	326	353	Dallas	6	10	0	.375	395	473		
New York Jets	2	14	0	.125	243	457	Philadelphia	4	11	1	.281	334	418		
North Division							North Division								
	W	L	T	Pct.	Pts.	OP		W	L	T	Pct.	Pts.	OP		
Pittsburgh	12	4	0	.750	416	312	Green Bay#	13	3	0	.813	509	369		
Baltimore*	11	5	0	.688	468	303	Chicago*	8	8	0	.500	372	370		
Cleveland*	11	5	0	.688	408	419	Minnesota	7	9	0	.438	430	475		
Cincinnati	4	11	1	.281	311	424	Detroit	5	11	0	.313	377	519		
South Division							South Division								
	W	L	T	Pct.	Pts.	OP		W	L	T	Pct.	Pts.	OP		
Tennessee	11	5	0	.688	491	439	New Orleans	12	4	0	.750	482	337		
Indianapolis*	11	5	0	.688	451	362	Tampa Bay*	11	5	0	.688	492	355		
Houston	4	12	0	.250	384	464	Carolina	5	11	0	.313	350	402		
Jacksonville	1	15	0	.063	306	492	Atlanta	4	12	0	.250	396	414		
West Division							West Division								
	W	L	T	Pct.	Pts.	OP		W	L	T	Pct.	Pts.	OP		
Kansas City#	14	2	0	.875	473	362	Seattle	12	4	0	.750	459	371		
Las Vegas	8	8	0	.500	434	478	Los Angeles Rams'	10	6	0	.625	372	296		
Los Angeles Charger	s 7	9	0	.438	384	426	Arizona	8	8	0	.500	410	367		
Denver	5	11	0	.313	323	446	San Francisco	6	10	0	.375	376	390		

"Wild Card qualifier for playoffs; #Top playoff seed in conference.
Baltimore finished ahead of Cleveland based on head-to-head sweep
and ahead of Indianapolis based on head-to-head victory.
Cleveland finished ahead of Indianapolis based on head-tohead victory. Tennessee finished ahead of Indianapolis based
on better division record (5-1 to Colts' 4-2). New Orleans finished ahead of Seattle based on better conference record (102 to Seahawks' 9-3). Chicago finished ahead of Arizona based
on better record in common games (3-2 to Cardinals' 1-4).

Wild Card Playoff Games: BUFFALO 27, Indianapolis 24 Baltimore 20, TENNESSEE 13 Cleveland 48, PITTSBURGH 37

Divisional Playoff Games: BUFFALO 17, Baltimore 3 KANSAS CITY 22, Cleveland 17

AFC Championship Game: KANSAS CITY 38, Buffalo 24 Wild Card Playoff Games: Los Angeles Rams 30, SEATTLE 20 Tampa Bay 31, WASHINGTON 23 NEW ORLEANS 21, Chicago 9

Divisional Playoff Games: GREEŇ BAY 32, Los Angeles Rams 18 Tampa Bay 30, NEW ORLEANS 20

NFC Championship Game: Tampa Bay 31, GREEN BAY 26 Super Bowl LV: Tampa Bay (NFC) 31, Kansas City (AFC) 9 at Raymond James Stadium; Tampa, Fla.

### Playoff Seeds

AFC	NFC
1. Kansas City	1. Green Bay
2. Buffalo	<ol><li>New Orleans</li></ol>
3. Pittsburgh	<ol><li>Seattle</li></ol>
4. Tennessee	<ol><li>Washington</li></ol>
5. Baltimore	<ol><li>Tampa Bay</li></ol>
6. Cleveland	6. L.A. Rams
7. Indianapolis	7. Chicago

### 2019

	2017														
	AMERICAN CONFE	RE	NCE					NATIONAL CONFERENCE							
	East Division							East Division							
		W	L	T	Pct.	Pts.	OP		W	L	T	Pct.	Pts.	OP	
	New England	12	4	0	.750	420	225	Philadelphia	9	7	0	.563	385	354	
1	Buffalo*	10	6	0	.625	314	259	Dallas	8	8	0	.500	434	321	
	New York Jets	7	9	0	.438	276	359	New York Giants	4	12	0	.250	341	451	
	Miami	5	11	0	.313	306	494	Washington	3	13	0	.188	266	435	
	North Division							North Division							
1		W	L	T	Pct.	Pts.	OP		W	L	T	Pct.	Pts.	OP	
	Baltimore#	14	2	0	.875	531	282	Green Bay	13	3	0	.813	376	313	
	Pittsburgh	8	8	0	.500	289	303	Minnesota*	10	6	0	.625	407	303	
	Cleveland	6	10	0	.375	335	393	Chicago	8	8	0	.500	280	298	
	Cincinnati	2	14	0	.125	279	420	Detroit	3	12	1	.219	341	423	
	South Division							South Division							
1		W	L	T	Pct.	Pts.	OP		W	L	T	Pct.	Pts.	OP	
١	Houston	10	6	0	.625	378	385	New Orleans	13	3	0	.813	458	341	
1	Tennessee*	9	7	0	.563	402	331	Atlanta	7	9	0	.438	381	399	
	Indianapolis	7	9	0	.438	361	373	Tampa Bay	7	9	0	.438	458	449	
	Jacksonville	6	10	0	.375	300	397	Carolina	5	11	0	.313	340	470	
	West Division							West Division							
1		W	L	T	Pct.	Pts.	OP		W	L	T	Pct.	Pts.	OP	
	Kansas City	12	4	0	.750	451	308	San Francisco#	13	3	0	.813	479	310	
	Denver	7	9	0	.438	282	316	Seattle*	11	5	0	.688	405	398	
	Oakland	7	9	0	.438	313	419	Los Angeles Rams	9	7	0	.563	394	364	
	Los Angeles Chargers	5	11	0	.313	337	345	Arizona	5	10	1	.344	361	442	
								1							

"Wild Card qualifier for playoffs; #Top playoff seed in conference.

Kansas City finished ahead of New England based on head-to-head victory. Denver finished ahead of Oakland based on better conference record (6-6 to Raiders' 5-7). San Francisco finished ahead of Green Bay and New Orleans based on head-to-head victory against both teams. Green Bay finished ahead of New Orleans based on better conference record (10-2 to Saints' 9-3). Allanta finished ahead of Tampa Bay based on better division record (4-2 to Buccaneers' 2-4).

Wild Card Playoff Games: HOUSTON 22, Buffalo 19 (OT); Tennessee 20, NEW ENGLAND 13

Divisional Playoff Games: Tennessee 28, BALTIMORE 12; KANSAS CITY 51, Houston 31

AFC Championship Game: KANSAS CITY 35, Tennessee 24 Wild Card Playoff Games: Minnesota 26, NEW ORLEANS 20 (OT); Seattle 17, PHILADELPHIA 9

Divisional Playoff Games: SAN FRANCISCO 27, Minnesota 10; GREEN BAY 28, Seattle 23

NFC Championship Game: SAN FRANCISCO 37, Green Bay 20 Super Bowl LIV: Kansas City (AFC) 31, San Francisco (NFC) 20 at Hard Rock Stadium; Miami Gardens, Fla.

,	
AFC	NFC
Baltimore	1. San Francisco
2. Kansas City	2. Green Bay
3. New England	3. New Orleans
4. Houston	<ol> <li>Philadelphia</li> </ol>
5. Buffalo	5. Seattle
6. Tennessee	<ol><li>Minnesota</li></ol>





2018														2017													
AMERICAN CONF	EREI	NCE					NATIONAL CONFE	RE	VCE					AMERICAN CONFI	ERE	NCE					NATIONAL CONFE	REN	ICE				
East Division							East Division							East Division							East Division						
	W	L	T	Pct.	Pts.	OP		W	L	T	Pct.	Pts.	OP		W	L	T	Pct.	Pts.	OP		W	L	T	Pct.	Pts.	OP
New England	11	5	0	.688	436	325	Dallas	10	6	0	.625	339	324	New England#	13	3	0	.813	458	296	Philadelphia#	13	3	0	.813	457	295
Miami	7	9	0	.438	319	433	Philadelphia*	9	7	0	.563	367	348	Buffalo*	9	7	0	.563	302	359	Dallas	9	7	0	.563	354	332
Buffalo	6	10	0	.375	269	374	Washington	7	9	0	.438	281	359	Miami	6	10	0	.375	281	393	Washington	7	9	0	.438	342	388
New York Jets	4	12	0	.250	333	441	New York Giants	5	11	0	.313	369	412	New York Jets	5	11	0	.313	298	382	New York Giants	3	13	0	.188	246	388
North Division							North Division							North Division							North Division						
	W	L	T	Pct.	Pts.	OP		W	L	T	Pct.	Pts.	OP		W	L	T	Pct.	Pts.	OP		W	L	T	Pct.	Pts.	OP
Baltimore	10	6	0	.625	389	287	Chicago	12	4	0	.750		283	Pittsburgh	13	3	0	.813		308	Minnesota	13	3	0	.813	382	252
Pittsburgh	9	6	1	.594	428	360	Minnesota	8	7	1	.531	360	341	Baltimore	9	7	0	.563	395	303	Detroit	9	7	0	.563	410	376
Cleveland	7	8	1	.469	359	392	Green Bay	6	9	1	.406	376	400	Cincinnati	7	9	0		290	349	Green Bay	7	9	0	.438	320	384
Cincinnati	6	10	0	.375	368	455	Detroit	6	10	0	.375	324	360	Cleveland	0	16	0	.000	234	410	Chicago	5	11	0	.313	264	320
South Division							South Division							South Division							South Division						
	W	L	T		Pts.			W	_	T		Pts.			W			Pct.				W	L		Pct.		
Houston	11	5	0	.688		316	New Orleans#	13	-	0	.813		353	Jacksonville	10	-	0	.625	417	268	New Orleans	11	-	0	.688		326
Indianapolis*	10	6	0	.625		344	Atlanta	7	9		.438		423	Tennessee*	9		0	.563		356	Carolina*	11	-	0	.688	363	
Tennessee	9		0		310		Carolina	7	9	-	.438	376		Indianapolis		12	0	.250	263		Atlanta*	10	-	0	.625	353	
Jacksonville	5	11	0	.313	245	316	Tampa Bay	5	11	0	.313	396	464	Houston	4	12	0	.250	338	436	Tampa Bay	5	11	0	.313	335	382
West Division							West Division			_				West Division			_				West Division						
	W	L	T		Pts.			W				Pts.			W			Pct.				W	-		Pct.		
Kansas City#	12	4	0		565	421	Los Angeles Rams		-	0	.813		384	Kansas City	10	6					Los Angeles Rams	11		0	.688		329
Los Angeles Chargers*	12		0	.750	428	329	Seattle*	10	-	0	.625	428		Los Angeles Chargers	9		0	.563		272	Seattle	9		0	.563	366	
Denver	-	10	-	.375	329	349	San Francisco		12		.250			Oakland			0	.375		373	Arizona	8	-	0	.500	295	
Oakland	4	12	Ü	.250	290	467	Arizona	3	13	0	.188	225	425	Denver	5	11	0	.313	289	382	San Francisco	6	10	0	.375	331	383

\*Wild Card qualifier for playoffs; #Top playoff seed in conference.
New England finished ahead of Houston based on head-to-head victory. Kansas City finished ahead of Los Angeles Chargers based on better division record (5-1 to Chargers' 4-2). New Orleans finished ahead of L.A. Rams based on head-to-head victory. Atlanta finished ahead of Carolina based on head-to-head sweep.

Wild Card Playoff Games: Indianapolis 21, HOUSTON 7; Los Angeles Chargers 23, BALTIMORE 17

Divisional Playoff Games: KANSAS CITY 31, Indianapolis 13; NEW ENGLAND 41, Los Angeles Chargers 28

AFC Championship Game: New England 37, KANSAS CITY 31 (OT)

Wild Card Playoff Games: Philadelphia 16, CHICAGO 15; DALLAS 24, Seattle 22

Divisional Playoff Games: LOS ANGELES RAMS 30, Dallas 22; NEW ORLEANS 20, Philadelphia 14

NFC Championship Game: Los Angeles Rams 26, NEW ORLEANS 23 (OT)

Super Bowl LIII: New England (AFC) 13, Los Angeles Rams (NFC) 3 at Mercdes-Benz Stadium; Atlanta, Ga.

### Playoff Seeds

•	
AFC	NFC
1. Kansas City	1. New Orleans
2. New England	2. Los Angeles Rams
3. Houston	3. Chicago
4. Baltimore	4. Dallas
5. Los Angeles Chargers	5. Seattle
6. Indianapolis	<ol><li>Philadelphia</li></ol>

\*Wild Card qualifier for playoffs; #Top playoff seed in conference. Indianapolis finished ahead of Houston based on head-to-head

sweep. Tennessee finished ahead of Buffalo, Baltimore and Los Angeles Chargers based on better conference record (Titans 8-4 to Bills 7-5, Ravens 7-5 and Chargers 7-5). Buffalo and Baltimore had better conference record than

Los Angeles Chargers (Bills 7-5 and Ravens 7-5 to Chargers 6-6). Buffalo finished ahead of Baltimore based on better strength of victory (.396 to Ravens .299). New Orleans finished ahead of Carolina based on head-to-head sweep.

Wild Card Playoff Games: Tennessee 22, KANSAS CITY 21; JACKSONVILLE 10, Buffalo 3

Divisional Playoff Games: NEW ENGLAND 35, Tennessee 14; Jacksonville 45, PITTSBURGH 42

AFC Championship Game: NEW ENGLAND 24, Jacksonville 20 Wild Card Playoff Games: Atlanta 26, LOS ANGELES RAMS 13; NEW ORLEANS 31, Carolina 26

Divisional Playoff Games: PHILADELPHIA 15, Atlanta 10; MINNESOTA 29, New Orleans 24

NFC Championship Game: PHILADELPHIA 38, Minnesota 7 Super Bowl LII: Philadelphia (NFC) 41, New England (AFC) 33 at U.S. Bank Stadium; Minneapolis, Minn.

AFC	NFC
1. New England	1. Philadelphia
2. Pittsburgh	2. Minnesota
Jacksonville	<ol><li>Los Angeles Rams</li></ol>
4. Kansas City	4. New Orleans
5. Tennessee	5. Carolina
6. Buffalo	6. Atlanta





2016													
AMERICAN CON	NATIONAL CONFERENCE												
East Division							East Division						
	W	L	T	Pct.	Pts.	OP		W	L	T	Pct.	Pts.	OP
New England#	14	2	0	.875	441	250	Dallas#	13	3	0	.813	421	306
Miami*	10	6	0	.625	363	380	New York Giants*	11	5	0	.688	310	284
Buffalo	7	9	0	.438	399	378	Washington	8	7	1	.531	396	383
New York Jets	5	11	0	.313	275	409	Philadelphia	7	9	0	.438	367	331
North Division							North Division						
	W	L	T	Pct.	Pts.	OP		W	L	T	Pct.	Pts.	OP
Pittsburgh	11	5	0	.688	399	327	Green Bay	10	6	0	.625	432	388
Baltimore	8	8	0	.500	343	321	Detroit*	9	7	0	.563	346	358
Cincinnati	6	9	1	.406	325	315	Minnesota	8	8	0	.500	327	307
Cleveland	1	15	0	.063	264	452	Chicago	3	13	0	.188	279	399
South Division							South Division						
	W	L	T	Pct.	Pts.	OP		W	L	T	Pct.	Pts.	OP
Houston	9	7	0	.563	279	328	Atlanta	11	5	0	.688	540	406
Tennessee	9	7	0	.563	381	378	Tampa Bay	9	7	0	.563	354	369
Indianapolis	8	8	0	.500	411	392	New Orleans	7	9	0	.438	469	454
Jacksonville	3	13	0	.188	318	400	Carolina	6	10	0	.375	369	402
West Division							West Division						
	W	L	T	Pct.	Pts.	OP		W	L	T	Pct.	Pts.	OP
Kansas City	12	4	0	.750	389	311	Seattle	10	5	1	.656	354	292
Oakland*	12	4	0	.750	416	385	Arizona	7	8	1	.469	418	362
Denver	9	7	0	.563	333	297	Los Angeles	4	12	0	.250	224	394
San Diego	5	11	0	.313	410	423	San Francisco	2	14	0	.125	309	480

2015 AMERICAN CONFERENCE NATIONAL CONFERENCE East Division East Division W L T Pct. Pts. OP W L T Pct. Pts. OP New England 12 4 0 .750 465 315 Washington 9 7 0 .563 388 379 7 9 0 .438 377 430 10 6 0 .625 387 314 New York Jets Philadelphia Buffalo 8 8 0 .500 379 359 6 10 0 .375 420 442 New York Giants Miami 6 10 0 .375 310 389 4 12 0 .250 275 374 Dallas North Division North Division W L T Pct. Pts. OP W L T Pct. Pts. OP Cincinnati 12 4 0 .750 419 279 Minnesota 11 5 0 .688 365 302 10 6 0 .625 368 323 Pittsburgh\* 10 6 0 .625 423 319 Green Bay\* 7 9 0 .438 358 400 Baltimore 5 11 0 .313 328 401 Detroit Cleveland 3 13 0 .188 278 432 Chicago 6 10 0 .375 335 397 South Division South Division W L T Pct. Pts. OP W L T Pct. Pts. OP Houston 9 7 0 .563 339 313 Carolina# 15 1 0 .938 500 308 8 8 0 .500 333 408 Indianapolis Atlanta 8 8 0 .500 339 345 7 9 0 .438 408 476 Jacksonville. 5 11 0 .313 376 448 New Orleans 3 13 0 .188 299 423 6 10 0 .375 342 417 Tennessee Tampa Bay West Division West Division W L T Pct. Pts. OP W L T Pct. Pts. OP 12 4 0 .750 355 296 13 3 0 .813 489 313 Denver# Arizona Kansas City\* 11 5 0 .688 405 287 Seattle\* 10 6 0 .625 423 277 Oakland 7 9 0 .438 359 399 St. Louis 7 9 0 .438 280 330 5 11 0 .313 238 387 San Diego 4 12 0 .250 320 398 San Francisco

"Wild Card qualifier for playoffs; #Top playoff seed in conference. Houston finished ahead of Tennessee based on better division record (5-1 to Titans' 2-4). Kansas City finished ahead of

Oakland based on head-to-head sweep. Detroit finished ahead of Tampa Bay based on better record vs. common opponents (3-2 to Buccaneers' 2-3).

Wild Card Playoff Games: HOUSTON 27, Oakland 14; PITTSBURGH 30, Miami 12

Divisional Playoff Games: NEW ENGLAND 34, Houston 16; Pittsburgh 18, KANSAS CITY 16

AFC Championship Game: NEW ENGLAND 36, Pittsburgh 17 Wild Card Playoff Games: SEATTLE 26, Detroit 6; GREEN BAY 38, New York Giants 13

Divisional Playoff Games: ATLANTA 36, Seattle 20; Green Bay 34, DALLAS 31

NFC Championship Game: ATLANTA 44, Green Bay 21 Super Bowl LI: New England (AFC) 34, Atlanta (NFC) 28 (OT) at NRG Stadium: Houston, Texas 'Wild Card qualifier for playoffs: #Top playoff seed in conference.

Denver finished ahead of New England and Cincinnati based on head-to-head victory against each team. New England finished ahead of Cincinnati based on better record vs. common opponents (4-1 to Bengals' 2-3). Pittsburgh finished ahead of New York Jets based on better record vs. common opponents (4-1 to Jets' 3-2). Green Bay finished ahead of Seattle based on head-to-head victory.

Wild Card Playoff Games: Kansas City 30, HOUSTON 0; Pittsburgh 18, CINCINNATI 16

Divisional Playoff Games: NEW ENGLAND 27, Kansas City 20; DENVER 23, Pittsburgh 16

AFC Championship Game: DENVER 20, New England 18 Wild Card Playoff Games: Seattle 10, MINNESOTA 9;

Green Bay 35, WASHINGTON 18
Divisional Playoff Games: ARIZONA 26, Green Bay 20 (OT);

CAROLINA 31, Seattle 24
NFC Championship Game: CAROLINA 49, Arizona 15
Super Bowl 50: Denver (AFC) 24, Carolina (NFC) 10

at Levi's Stadium; Santa Clara, Calif.

### Playoff Seeds

AFC	NFC
1. New England	1. Dallas
2. Kansas City	2. Atlanta
3. Pittsburgh	3. Seattle
4. Houston	4. Green Bay
5. Oakland	5. N.Y. Giants
6. Miami	<ol><li>Detroit</li></ol>

AFC	NFC
1. Denver	1. Carolina
2. New England	2. Arizona
3. Cincinnati	3. Minnesota
4. Houston	<ol><li>Washingtor</li></ol>
5. Kansas City	5. Green Bay
6. Pittsburgh	6. Seattle





AMERICAN CONF East Division			NATIONAL CONFERENCE East Division										
	W	L	T	Pct.	Pts.	OP		W	L	T	Pct.	Pts.	OP.
New England#	12	4	0	.750	468	313	Dallas	12	4	0	.750	467	352
Buffalo	9	7	0	.563	343	289	Philadelphia	10	6	0	.625	474	400
Miami	8	8	0	.500	388	373	New York Giants	6	10	0	.375	380	400
New York Jets	4	12	0	.250	283	401	Washington	4	12	0	.250	301	438
North Division							North Division						
	W	L	T	Pct.	Pts.	OP		W	L	T	Pct.	Pts.	OP
Pittsburgh	11	5	0	.688	436	368	Green Bay	12	4	0	.750	486	348
Cincinnati*	10	5	1	.656	365	344	Detroit*	11	5	0	.688	321	282
Baltimore*	10	6	0	.625	409	302	Minnesota	7	9	0	.438	325	343
Cleveland	7	9	0	.438	299	337	Chicago	5	11	0	.313	319	442
South Division							South Division						
	W	L	T	Pct.	Pts.	OP		W	L	T	Pct.	Pts.	OP
Indianapolis	11	5	0	.688	458	369	Carolina	7	8	1	.469	339	374
Houston	9	7	0	.563	372	307	New Orleans	7	9	0	.438	401	424
Jacksonville	3	13	0	.188	249	412	Atlanta	6	10	0	.375	381	417
Tennessee	2	14	0	.125	254	438	Tampa Bay	2	14	0	.125	277	410
West Division							West Division						
	W	L	T	Pct.	Pts.	OP		W	L	T	Pct.	Pts.	0P
Denver	12	4	0	.750	482	354	Seattle#	12	4	0	.750	394	254
Kansas City	9	7	0	.563	353	281	Arizona*	11	5	0	.688	310	299
San Diego	9	7	0	.563	348	348	San Francisco	8	8	0	.500	306	340
Oakland	3	13	0	.188	253	452	St. Louis	6	10	0	.375	324	354

2013

	_0.0													
	AMERICAN CON	FERE	NCE				NATIONAL CONFERENCE							
	East Division							East Division						
1		W	L	T	Pct.	Pts.	OP		W	L	T	Pct.	Pts.	0P
2	New England	12	4	0	.750	444	338	Philadelphia	10	6	0	.625	442	382
)	New York Jets	8	8	0	.500	290	387	Dallas	8	8	0	.500	439	432
)	Miami	8	8	0	.500	317	335	New York Giants	7	9	0	.438	294	383
3	Buffalo	6	10	0	.375	339	388	Washington	3	13	0	.188	334	478
	North Division							North Division						
1		W	L	T	Pct.	Pts.	OP		W	L	T	Pct.	Pts.	0P
3	Cincinnati	11	5	0	.688	430	305	Green Bay	8	7	1	.531	417	428
2	Pittsburgh	8	8	0	.500	379	370	Chicago	8	8	0	.500	445	478
3	Baltimore	8	8	0	.500	320	352	Detroit	7	9	0	.438	395	376
2	Cleveland	4	12	0	.250	308	406	Minnesota	5	10	1	.344	391	480
	South Division							South Division						
1		W	L	T	Pct.	Pts.	OP		W	L	T	Pct.	Pts.	0P
1	Indianapolis	11	5	0	.688	391	336	Carolina	12	4	0	.438	366	241
!	Tennessee	7	9	0	.438	362	381	New Orleans*	11	5	0	.438	414	304
1	Jacksonville	4	12	0	.250	247	449	Atlanta	4	12	0	.813	353	443
)	Houston	2	14	0	.125	276	428	Tampa Bay	4	12	0	.438	288	389
	West Division							West Division						
1		W	L	T	Pct.	Pts.	OP		W	L	T	Pct.	Pts.	0P
!	Denver#	13	3	0	.813	606	399	Seattle#	13	3	0	.813	417	231
1	Kansas City*	11	5	0	.688	430	305	San Francisco*	12	4	0	.750	406	272
)	San Diego*	9	7	0	.563	396	348	Arizona	10	6	0	.625	379	324
1	Oakland	4	12	0	.250	322	453	St. Louis	7	9	0	.438	348	364
	1							1						

"Wild Card qualifier for playoffs: #Top playoff seed in conference.

New England finished ahead of Denver based on head-to-head victory. Pittsburgh finished ahead of Indianapolis based on head-to-head victory. Kansas City finished ahead of San Diego based on head-to-head sweep. Seattle finished ahead of Green Bay and Dallas based on better conference record (10-2 to Packers' 9-3 to Cowboys' 8-4). Green Bay finished ahead of Dallas based on better conference record (9-3 to Cowboys' 8-4). Arizona finished ahead of Detroit based on head-to-head victory.

Wild Card Playoff Games: Baltimore 30, PITTSBURGH 17; INDIANAPOLIS 26, Cincinnati 10

Divisional Playoff Games: NEW ENGLAND 35, Baltimore 31; Indianapolis 24, DENVER 13

AFC Championship Game: NEW ENGLAND 45, Indianapolis 7 Wild Card Playoff Games: CAROLINA 27, Arizona 16; DALLAS 24, Detroit 20

Divisional Playoff Games: SEATTLE 31, Carolina 17; GREEN BAY 26, Dallas 21

NFC Championship Game: SEATTLE 28, Green Bay 22 (OT) Super Bowl XLIX: New England (AFC) 28, Seattle (NFC) 24 at University of Phoenix Stadium; Glendale, Ariz. "Wild Card qualifier for playoffs; #Top playoff seed in conference Cincinnati finished ahead of Indianapolis based on head-to-head victory. New York Jets finished ahead of Miami based on better division record (3-3 to Dolphins' 2-4). Pittsburgh finished ahead of Baltimore based on better division record (4-2 to Ravens' 3-3). Atlanta finished ahead of Tampa Bay based on better conference record (3-9 to Buccaneers' 2-10).

Wild Card Playoff Games: INDIANAPOLIS 45, Kansas City 44; San Diego 27, CINCINNATI 10

Divisional Playoff Games: NEW ENGLAND 43, Indianapolis 22; DENVER 24, San Diego 17

AFC Championship Game: DENVER 26, New England 16 Wild Card Playoff Games: New Orleans 26, PHILADELPHIA 24; San Francisco 23, GREEN BAY 20

Divisional Playoff Games: SEATTLE 23, New Orleans 15; San Francisco 23, CAROLINA 10

NFC Championship Game: SEATTLE 23, San Francisco 17 Super Bowl XLVIII: Seattle (NFC) 43, Denver (AFC) 8 at MetLife Stadium; East Rutherford, N.J.

### Playoff Seeds

AFC	NFC
1. New England	1. Seattle
2. Denver	2. Green Bay
3. Pittsburgh	3. Dallas
4. Indianapolis	<ol><li>Carolina</li></ol>
5. Cincinnati	<ol><li>Arizona</li></ol>
6. Baltimore	<ol><li>Detroit</li></ol>

AFC	NFC
1. Denver	1. Seattle
2. New England	2. Carolina
<ol><li>Cincinnati</li></ol>	<ol><li>Philadelphia</li></ol>
4. Indianapolis	4. Green Bay
<ol><li>Kansas City</li></ol>	<ol><li>San Francisco</li></ol>
6. San Diego	6. New Orleans





AMERICAN CONFERENCE							NATIONAL CONFERENCE							
						East Division								
W	L	T	Pct.	Pts.	OP		W	L	T	Pct.	Pts.	OP		
12	4	0	.750	557	331	Washington	10	6	0	.625	436	388		
7	9	0	.438	288	317	New York Giants	9	7	0	.563	429	344		
6	10	0	.375	281	375	Dallas	8	8	0	.500	376	400		
6	10	0	.375	344	435	Philadelphia	4	12	0	.250	280	444		
						North Division								
W	L	T	Pct.	Pts.	OP		W	L	T	Pct.	Pts.	OP		
10	6	0	.625	398	344	Green Bay	11	5	0	.688	433	336		
10	6	0	.625	391	320	Minnesota*	10	6	0	.625	379	348		
8	8	0	.500	336	314	Chicago	10	6	0	.625	375	277		
5	11	0	.313	302	368	Detroit	4	12	0	.250	372	437		
						South Division								
W	L	T	Pct.	Pts.	OP		W	L	T	Pct.	Pts.	OP		
12	4	0	.750	416	331	Atlanta#	13	3	0	.813	419	299		
11	5	0	.688	357	387	Carolina	7	9	0	.438	357	363		
6	10	0	.375	330	471	New Orleans	7	9	0	.438	461	454		
2	14	0	.125	255	444	Tampa Bay	7	9	0	.438	389	394		
						West Division								
W	L	T	Pct.	Pts.	OP		W	L	T	Pct.	Pts.	OP		
13	3	0	.813	481	289	San Francisco	11	4	1	.719	397	273		
7	9	0	.438	350	350	Seattle*	11	5	0	.688	412	245		
4	12	0	.250	290	443	St, Louis	7	8	1	.469	299	348		
2	14	0	.125	211	425	Arizona	5	11	0	.313	250	357		
	W 12 7 6 6 W 10 10 8 5 W 12 11 6 2 W 13 7 4	W L 12 4 6 10 6 10 6 10 6 10 6 10 6 10 6 10 6	W L T 12 4 0 7 9 0 6 10 0 6 10 0 W L T 10 6 0 8 8 0 5 11 0 W L T 12 4 0 11 5 0 6 10 0 W L T 13 3 0 7 9 0 4 12 0	W L T Pct. 12 4 0 .750 6 10 0 .375 6 10 0 .375 6 10 0 .625 10 6 0 .625 10 6 0 .625 11 0 .313 W L T Pct. 12 4 0 .750 11 5 0 .688 6 10 0 .375 W L T Pct. 12 14 0 .125 W L T Pct. 13 3 0 .813 4 12 0 .250	W L T Pct. Pts. 12 4 0 .750 557 7 9 0 .438 288 6 10 0 .375 281 6 10 0 .375 344  W L T Pct. Pts. 10 6 0 .625 398 10 6 0 .625 391 8 8 0 .500 336 5 11 0 .313 302  W L T Pct. Pts. 12 4 0 .750 416 11 5 0 .688 357 6 10 0 .375 330 2 14 0 .125 255  W L T Pct. Pts. 13 3 0 .813 481 7 9 0 .438 350 4 12 0 .250 290	W L T Pct. Pts. OP 12 4 0 .750 557 331 6 10 0 .375 281 375 6 10 0 .375 281 375 6 10 0 .625 398 344 10 6 0 .625 398 344 10 6 0 .625 391 320 8 8 0 .500 336 314 5 11 0 .313 302 368 W L T Pct. Pts. OP 12 4 0 .750 416 331 11 5 0 .688 373 387 6 10 0 .375 387 6 10 0 .375 387 6 10 0 .375 387 6 10 0 .375 387 6 10 0 .375 387 6 10 0 .375 387 6 10 0 .375 387 6 10 0 .375 387 6 10 0 .375 387 6 10 0 .375 387 6 10 0 .375 387 6 10 0 .375 387 6 10 0 .375 387 6 10 0 .375 387 6 10 0 .375 387 6 20 .375 387 6 30 .375 387	Maching   Mach	Maching   Mach	Maching	Maching   Nation				

"Wild Card qualifier for playoffs; #Top playoff seed in conference New York Jets finished ahead of Buffalo based on better record in common games (5-7 to Bills' 3-9). Baltimore finished ahead of Cincinnati based on better division record (4-2 to Bengals' 3-3). New England finished ahead of Houston based on head-to-head victory. Minnesota finished ahead of Chicago based on better division record (4-2 to Bears' 3-3). Carolina finished ahead of New Orleans and Tampa Bay based on better record against common opponents than Tampa Bay (6-4 to Buccaneers' 5-5) and head-tohead sweep over the Saints. New Orleans finished ahead of Tampa Bay based on head-to-head sweep.

Wild Card Playoff Games: HOUSTON 19, Cincinnati 13; BALTIMORE 24, Indianapolis 9

Divisional Playoff Games: NEW ENGLAND 41, Houston 28; Baltimore 38, DENVER 35 (2 OT)

AFC Championship Game: Baltimore 28, NEW ENGLAND 13 Wild Card Playoff Games: GREEN BAY 24, Minnesota 10; Seattle 24, WASHINGTON 14

Divisional Playoff Games: ATLANTA 30, Seattle 28; SAN FRANCISCO 45, Green Bay 31

NFC Championship Game: San Francisco 28, ATLANTA 24 Super Bowl XLVII: Baltimore (AFC) 34, San Francisco (NFC) 31 at Mercedes-Benz Superdome; New Orleans, La.

### Playoff Seeds

2012

AFC	NFC
1. Denver	1. Atlanta
2. New England	<ol><li>San Francisco</li></ol>
3. Houston	<ol><li>Green Bay</li></ol>
4. Baltimore	<ol><li>Washington</li></ol>
5. Indianapolis	5. Seattle
6. Cincinnati	<ol><li>Minnesota</li></ol>

#### 2011

1-0													
AMERICAN CONFERENCE							NATIONAL CONFERENCE						
East Division							East Division						
	W	L	T	Pct.	Pts.	OP		W	L	T	Pct.	Pts.	OP
New England#	13	3	0	.813	513	342	New York Giants	9	7	0	.563	394	400
New York Jets	8	8	0	.500	377	363	Philadelphia	8	8	0	.500	396	328
Miami	6	10	0	.375	329	313	Dallas	8	8	0	.500	369	347
Buffalo	6	10	0	.375	372	434	Washington	5	11	0	.313	288	367
North Division							North Division						
	W	L	T	Pct.	Pts.	OP		W	L	T	Pct.	Pts.	OP
Baltimore	12	4	0	.750	378	266	Green Bay#	15	1	0	.938	560	359
Pittsburgh*	12	4	0	.750	325	227	Detroit*	10	6	0	.625	474	387
Cincinnati*	9	7	0	.563	344	323	Chicago	8	8	0	.500	353	341
Cleveland	4	12	0	.250	218	307	Minnesota	3	13	0	.188	340	449
South Division							South Division						
	W	L	T	Pct.	Pts.	OP		W	L	T	Pct.	Pts.	OP
Houston	10	6	0	.625	381	278	New Orleans	13	3	0	.813	547	339
Tennessee	9	7	0	.563	325	317	Atlanta*	10	6	0	.625	402	350
Jacksonville	5	11	0	.313	243	329	Carolina	6	10	0	.375	406	429
Indianapolis	2	14	0	.125	243	430	Tampa Bay	4	12	0	.250	287	494
West Division							West Division						
	W	L	Τ	Pct.	Pts.	OP		W	L	T	Pct.	Pts.	OP
Denver	8	8	0	.500	309	390	San Francisco	13	3	0	.813	380	229
San Diego	8	8	0	.500	406	377	Arizona	8	8	0	.500	312	348
Oakland	8	8	0	.500	359	433	Seattle	7	9	0	.438	321	315
Kansas City	7	9	0	.438	212	338	St. Louis	2	14	0	.125	193	407
l '													

"Wild Card qualifier for playoffs; #Top playoff seed in conference Miami finished ahead of Buffalo based on head-to-head sweep. Ballimore finished ahead of Pittsburgh based on head-to-head sweep. Deniver finished ahead of San Diego and Oakland based on best record in common games (Deniver 5-5; Oakland 4-6; San Diego 4-6). San Diego finished ahead of Oakland based on better conference record (7-5 to Raiders' 6-6). Cincinnati finished ahead of Tennessee based on head-to-head victory. Philadelphia finished ahead of Dallas based on head-to-head victory. San Francisco finished ahead of Detroit based on head-to-head victory. San Francisco finished ahead of New Orleans based on better conference record (10-2 to Saints' 9-3).

Wild Card Playoff Games: HOUSTON 31, Cincinnati 10; DENVER 29, Pittsburgh 23 (OT)

Divisional Playoff Games: NEW ENGLAND 45, Denver 10; BALTIMORE 20, Houston 13

AFC Championship Game: NEW ENGLAND 23, Baltimore 20 Wild Card Playoff Games: NEW ORLEANS 45, Detroit 28; NEW YORK GIANTS 24, Atlanta 2

Divisional Playoff Games: SAN FRANCISCO 36, New Orleans 32; New York Giants 37, GREEN BAY 20

NFC Championship Game: New York Giants 20, SAN FRANCISCO 17 (OT) Super Bowl XLVI: New York Giants (NFC) 21, New England (AFC) 17 at Lucas Oil Stadium; Indianapolis, Ind.

AFC	NFC
1. New England	1. Green Bay
2. Baltimore	<ol><li>San Francisco</li></ol>
3. Houston	<ol><li>New Orleans</li></ol>
4. Denver	4. New York Giants
5. Pittsburgh	5. Atlanta
Cincinnati	<ol><li>Detroit</li></ol>





2010													
AMERICAN CON	NFER	REN	CE				NATIONAL CON	FER	ENC	Έ			
East Division							East Division						
	W	L	Τ	Pct.	Pts.	OP		W	L	Τ	Pct.	Pts.	OP
New England#	14	2	0	.875	518	313	Philadelphia	10	6	0	.625	439	377
New York Jets*	11	5	0	.688	367	304	New York Giants	10	6	0	.625	394	347
Miami	7	9	0	.438	273	333	Dallas	6	10	0	.375	394	436
Buffalo	4	12	0	.250	283	425	Washington	6	10	0	.375	302	377
North Division							North Division						
	W	L	Τ	Pct.	Pts.	OP		W	L	Τ	Pct.	Pts.	OP
Pittsburgh	12	4	0	.750	375	232	Chicago	11	5	0	.688	334	286
Baltimore*	12	4	0	.750	357	270	Green Bay*	10	6	0	.625	388	240
Cleveland	5	11	0	.313	271	332	Detroit	6	10	0	.375	362	369
Cincinnati	4	12	0	.250	322	395	Minnesota	6	10	0	.375	281	348
South Division							South Division						
	W	L	T	Pct.	Pts.	OP		W	L	Τ	Pct.	Pts.	OP
Indianapolis	10	6	0	.625	435	388	Atlanta#	13	3	0	.813	414	288
Jacksonville	8	8	0	.500	353	419	New Orleans*	11	5	0	.688	384	307
Houston	6	10	0	.375	390	427	Tampa Bay	10	6	0	.625	341	318
Tennessee	6	10	0	.375	356	339	Carolina	2	14	0	.125	196	408
West Division							West Division						
	W	L	T	Pct.	Pts.	OP		W	L	T	Pct.	Pts.	OP
Kansas City	10	6	0	.625	366	326	Seattle	7	9	0	.438	310	407
San Diego	9	7	0	.563	441	322	St. Louis	7	9	0	.438	289	328
Oakland	8	8	0	.500	410	371	San Francisco	6	10	0	.375	305	346
Denver	4	12	0	.250	344	471	Arizona	5	11	0	.313	289	434

"Wild Card qualifier for playoffs: #Top playoff seed in conference Pittsburgh finished ahead of Baltimore based on better division record (5-1 to 4-2). Indianapolis finished ahead of Kansas City based on head-tohead victory. Houston finished ahead of

Tennessee based on better division record (3-3 to 2-4).
Philadelphia finished ahead of the Giants based on head-to-head sweep. Dallas finished ahead of Washington based on better division record (3-3 to 2-4). Green Bay finished ahead of the Giants and Tampa Bay based on best strength of victory

(Green Bay. 475; Giants. 400; Tampa Bay. 344), Detroit finished ahead of Minnesota based on better division record (2-4 to 1-5). Seattle finished ahead of St. Louis based on better division record (4-2 to 3-3).

Wild Card Playoff Games: N.Y. Jets 17, INDIANAPOLIS 16; Baltimore 30, KANSAS CITY 7

Divisional Playoff Games: PITTSBURGH 31, Baltimore 24; N.Y. Jets 28, NEW ENGLAND 21

AFC Championship Game: PITTSBURGH 24, N.Y. Jets 19 Wild Card Playoff Games: SEATTLE 41, New Orleans 36; Green Bay 21, PHILADELPHIA 16

Divisional Playoff Games: Green Bay 48, ATLANTA 21; CHICAGO 35, Seattle 24

NFC Championship Game: Green Bay 21, CHICAGO 14 Super Bowl XLV: Green Bay (NFC) 31, Pittsburgh (AFC) 25 at Cowboys Stadium; Arlington, Texas

### Playoff Seeds

AFC	NFC
1. New England	1. Atlanta
2. Pittsburgh	2. Chicago
3. Indianapolis	<ol><li>Philadelphia</li></ol>
4. Kansas City	<ol><li>Seattle</li></ol>
5. Baltimore	<ol><li>New Orleans</li></ol>
6. N.Y. Jets	6. Green Bay

### 12009

/													
AMERICAN CON	IFER	REN	CE				NATIONAL CON	FER	ENC	Ε			
East Division							East Division						
	W	L	T	Pct.	Pts.	OP		W	L	T	Pct.	Pts.	OP
New England	10	6	0	.625	427	285	Dallas	11	5	0	.688	361	250
New York Jets*	9	7	0	.563	348	236	Philadelphia*	11	5	0	.688	429	337
Miami	7	9	0	.438	360	390	New York Giants	8	8	0	.500	402	427
Buffalo	6	10	0	.375	258	326	Washington	4	12	0	.250	266	336
North Division							North Division						
	W	L	T	Pct.	Pts.	OP		W	L	T	Pct.	Pts.	
Cincinnati	10	6	0	.625	305	291	Minnesota	12	4	0	.750	470	312
Baltimore*	9	7	0	.563	391	261	Green Bay*	11	5	0	.688	461	297
Pittsburgh				.563			Chicago	7	,	-	.438	327	375
Cleveland	5	11	0	.313	245	375	Detroit	2	14	0	.125	262	494
South Division							South Division						
	W	L	T	Pct.	Pts.	OP		W	L	T	Pct.	Pts.	OP
Indianapolis#		2	-		416		New Orleans#		3	-	.813		341
Houston	9		-		388		Atlanta		7	-	.563		
Tennessee			0	.500	354	402	Carolina	8	8	0	.500	315	308
Jacksonville	7	9	0	.438	290	380	Tampa Bay	3	13	0	.188	244	400
West Division							West Division						
	W	L	T	Pct.	Pts.	OP		W	L	T	Pct.	Pts.	
San Diego	13		0		454		Arizona	10	6	-	.625	375	325
Denver	8	8	-	.500		324	San Francisco	8	-	0	.500	330	281
Oakland	5	11	0	.313	197	379	Seattle	5	11	0	.313	280	390
Kansas City	4	12	0	.250	294	424	St. Louis	1	15	0	.063	175	436

"Wild Card qualifier for playoffs: #Top playoff seed in conference
New England finished ahead of Cincinnati based on better strength of victory (.450 to Bengals'. 438). Ballimore finished ahead of Pittsburgh based on better division record (3-3 to Steelers' 2-4). New York Jets finished ahead of Baltimore for first Wild Card based on better record vs. common opponents (4-1 to Ravens' 1-4) and ahead of Houston based on better conference record (7-5 to Texans' 6-6). Baltimore was second Wild Card based on better conference record than Houston (7-5 to Texans' 6-6). Dallas finished ahead of Philadelphia based on head-to-head sweep (2-0). Green Bay was first Wild Card ahead of Philadelphia based on better record vs. common opponents (4-1 to Eagles' 3-2).

Wild Card Playoff: New York Jets 24, CINCINNATI 14; Baltimore 33, NEW ENGLAND 14

Divisional Playoff: INDIANAPOLIS 20, Baltimore 3; New York Jets 17, SAN DIEGO 14

AFC Championship: INDIANAPOLIS 30, New York Jets 17 Wild Card Playoff: DALLAS 34, Philadelphia 14;

ARIZONA 51, Green Bay 45 (OT)

Divisional Playoff Games: NEW ORLEANS 45, Arizona 14; MINNESOTA 34, Dallas 3

NFC Championship Game: NEW ORLEANS 31, Minnesota 28 (OT) Super Bowl XLIV: New Orleans (NFC) 31, Indianapolis (AFC) 17 at Sun Life Stadium; Miami Gardens, Fla.

AFC	NFC
1. Indianapolis	1. New Orleans
2. San Diego	2. Minnesota
3. New England	3. Dallas
4. Cincinnati	4. Arizona
5. New York Jets	5. Green Bay
6. Baltimore	<ol><li>Philadelphia</li></ol>





2008														2007
AMERICAN CON	FERE	NCE					NATIONAL CONFI	EREN	VCE					AMERICAN C
East Division							East Division							East Division
	W	L	T	Pct.	Pts.	OP		W	L	T	Pct.	Pts.	OP	
Miami	11	5	0	.688	345	317	New York Giants#	12	4	0	.750	427	294	New England#
New England	11	5	0	.688	410	309	Philadelphia*	9	6	1	.594	416	289	Buffalo
New York Jets	9	7	0	.563	405	356	Dallas	9	7	0	.563	362	365	New York Jets
Buffalo	7	9	0	.438	336	342	Washington	8	8	0	.500	265	296	Miami
North Division							North Division							North Division
	W	L	T	Pct.	Pts.	OP		W	L	T	Pct.	Pts.	OP	
Pittsburgh	12	4	0	.750	347	223	Minnesota	10	6	0	.625	379	333	Pittsburgh
Baltimore*	11	5	0	.688	385	244	Chicago	9	7	0	.563	375	350	Cleveland
Cincinnati	4	11	1	.281	204	364	Green Bay	6	10	0	.375	419	380	Cincinnati
Cleveland	4	12	0	.250	232	350	Detroit	0	16	0	.000	268	517	Baltimore
South Division							South Division							South Divisio
	W	L	T	Pct.	Pts.	OP		W	L	T	Pct.	Pts.	OP	
Tennessee#	13	3	0	.813	375	234	Carolina	12	4	0	.750	414	329	Indianapolis
Indianapolis*	12	4	0	.750	377	298	Atlanta*	11	5	0	.688	391	325	Jacksonville*
Houston	8	8	0	.500	366	394	Tampa Bay	9	7	0	.563	361	323	Tennessee*
Jacksonville	5	11	0	.313	302	367	New Orleans	8	8	0	.500	463	393	Houston
West Division							West Division							West Division
	W	L	T	Pct.	Pts.	OP		W	L	T	Pct.	Pts.	OP	
San Diego	8	8	0	.500	439	347	Arizona	9	7	0	.563	427	426	San Diego
Denver	8	8	0	.500	370	448	San Francisco	7	9	0	.438	339	381	Denver
Oakland	5	11	0	.313	263	388	Seattle	4	12	0	.250	294	392	Kansas City
Kansas City	2	14	0	.125	291	440	St. Louis	2	14	0	.125	232	465	Oakland

CONFERENCE NATIONAL CONFERENCE East Division W L T Pct. Pts. OP W L T Pct. Pts. OP 16 0 0 1.000 589 274 Dallas# 13 3 0 .813 455 325 7 9 0 .438 252 354 10 6 0 .625 373 351 New York Giants\* 4 12 0 .250 268 355 9 7 0 .563 334 310 Washington\* 1 15 0 .063 267 437 8 8 0 .500 336 300 Philadelphia North Division W L T Pct. Pts. OP W L T Pct. Pts. OP 10 6 0 .625 393 269 Green Bay 13 3 0 .813 435 291 10 6 0 .625 402 382 8 8 0 .500 365 311 Minnesota 7 9 0 .438 346 444 7 9 0 .438 380 385 Detroit 5 11 0 .313 275 384 Chicago 7 9 0 .438 334 348 South Division W L T Pct. Pts. OP W L T Pct. Pts. OP 13 3 0 .813 450 262 Tampa Bay 9 7 0 .563 334 270 7 9 0 .438 267 347 11 5 0 .688 411 304 Carolina 7 9 0 .438 379 388 10 6 0 .625 301 297 New Orleans 8 8 0 .500 379 384 4 12 0 .250 259 414 Atlanta West Division W L T Pct. Pts. OP W L T Pct. Pts. OP 11 5 0 .688 412 284 10 6 0 .625 393 291 Seattle 8 8 0 .500 404 399 7 9 0 .438 320 409 Arizona 4 12 0 .250 226 335 San Francisco 5 11 0 .313 219 364 4 12 0 .250 283 398 St Louis 3 13 0 .188 263 438

"Wild Card qualifier for playoffs; #Top playoff seed in conference Miami finished ahead of New England based on better conference record (8-4 to Patriots' 7-5). Ballimore was second Wild Card ahead of New England based on better conference record (8-4 to Patriots' 7-5). San Diego finished ahead of Denver based on better division record (5-1 to Broncos' 3-3). N. Y. Giants finished ahead of Carolina based on head-to-head victory.

Wild Card Playoff: SAN DIEGO 23, Indianapolis 17 (OT); Baltimore 27, MIAMI 9

Divisional Playoff: Baltimore 13, TENNESSEE 10; PITTSBURGH 35, San Diego 24

AFC Championship: PITTSBURGH 23, Baltimore 14 Wild Card Playoff: ARIZONA 30, Atlanta 24; Philadelphia 26, MINNESOTA 14

Divisional Playoff: Arizona 33, CAROLINA 13; Philadelphia 23, N.Y. GIANTS 11

NFC Championship: ARIZONA 32, Philadelphia 25 Super Bowl XLIII: Pittsburgh (AFC) 27, Arizona (NFC) 23 at Raymond James Stadium; Tampa, Fla. "Wild Card qualifier for playoffs; #Top playoff seed in conference Pittsburgh finished ahead of Cleveland based on head-to-head sweep (2-0). Tennessee finished ahead of Cleveland based on better record vs. common opponents (4-1 to Browns' 3-2). Kansas City finished ahead of Oakland based on better record vs. common opponents (2-10 to Raiders' 1-11). Dallas finished ahead of Green Bay based on head-to-head victory. Detroit finished ahead of Chicago based on head-to-head sweep (2-0). Carolina finished ahead of New Orleans based on better conference record (7-5 to Saints' 6-6).

Wild Card Playoff: Jacksonville 31, PITTSBURGH 29; SAN DIEGO 17, Tennessee 6

Divisional Playoff: NEW ENGLAND 31, Jacksonville 20; San Diego 28, INDIANAPOLIS 24

AFC Championship: NEW ENGLAND 21, San Diego 12 Wild Card Playoff: SEATTLE 35, Washington 14; N.Y. Giants 24, TAMPA BAY 14

Divisional Playoff: GREEN BAY 42, Seattle 20; N.Y. Giants 21, DALLAS 17

NFC Championship: N.Y. Giants 23, GREEN BAY 20 (OT) Super Bowl XLII: N.Y. Giants (NFC) 17, New England (AFC) 14 at University of Phoenix Stadium; Glendale, Ariz.

### Playoff Seeds

AFC	NFC
1. Tennessee	1. N.Y. Giants
2. Pittsburgh	<ol><li>Carolina</li></ol>
3. Miami	<ol><li>Minnesota</li></ol>
4. San Diego	4. Arizona
5. Indianapolis	<ol><li>Atlanta</li></ol>
6. Baltimore	<ol><li>Philadelphia</li></ol>

AFC	NFC
1. New England	1. Dallas
2. Indianapolis	2. Green Bay
3. San Diego	3. Seattle
4. Pittsburgh	4. Tampa Bay
5. Jacksonville	5. N.Y. Giants
6. Tennessee	6. Washington





2006													
AMERICAN CON	IFEF	REN	CE				NATIONAL CONF	ER	ENC	Ε			
East Division							East Division						
	W	L	Τ	Pct.	Pts.	OP		W	L	T	Pct.	Pts.	OP
New England	12	4	0	.750	385	237	Philadelphia	10	6	0	.625	398	328
New York Jets*	10	6	0	.625	316	295	Dallas*	9	7	0	.563	425	350
Buffalo	7	9	0	.438	300	311	New York Giants*	8	8	0	.500	355	362
Miami	6	10	0	.375	260	283	Washington	5	11	0	.313	307	376
North Division							North Division						
	W	L	T	Pct.	Pts.	OP		W	L	T	Pct.	Pts.	OP
Baltimore	13	3	0	.813	353	201	Chicago#	13	3	0	.813	427	255
Cincinnati	8	8	0	.500	373	331	Green Bay	8	8	0	.500	301	366
Pittsburgh	8	8	0	.500	353	315	Minnesota	6	10	0	.375	282	327
Cleveland	4	12	0	.250	238	356	Detroit	3	13	0	.188	305	398
South Division							South Division						
	W	L	T	Pct.	Pts.	OP		W	L	T	Pct.	Pts.	OP
Indianapolis	12	4	0	.750	427	360	New Orleans	10	6	0	.625	413	322
Tennessee	8	8	0	.500	324	400	Carolina	8	8	0	.500	270	305
Jacksonville	8	8	0	.500	371	274	Atlanta	7	9	0	.438	292	328
Houston	6	10	0	.375	267	366	Tampa Bay	4	12	0	.250	211	353
West Division							West Division						
	W	L	Τ	Pct.	Pts.	OP		W	L	T	Pct.	Pts.	OP
San Diego#	14	2	0	.875	492	303	Seattle	9	7	0	.563	335	341
Kansas City*	9	7	0	.563	331	315	St. Louis	8	8	0	.500	367	381
Denver	9	7	0	.563	319	305	San Francisco	7	9	0	.438	298	412
Oakland	2	14	0	.125	168	332	Arizona	5	11	0	.313	314	389

"Wild Card qualifier for playoffs; #Top playoff seed in conference Indianapolis finished ahead of New England based on head-to-head victory. Cincinnati finished ahead of Pittsburgh based on better division record (4-2 to Steelers' 3-3). Tennessee finished ahead of Jacksonville based on better division record (4-2 to Jaguars' 2-4). Kansas City finished ahead of Denver based on better division record (4-2 to Broncos' 3-3). New Orleans finished ahead of Philadelphia based on head-to-head victory. N.Y. Giants finished ahead of Carolina and St. Louis based on better conference record (Giants' 7-5 to Panthers' 6-6 and Rams' 6-6) and ahead of Green Bay based on strength of victory (.422 to Packers' 383).

Wild Card Playoff: INDIANAPOLIS 23, Kansas City 8; NEW ENGLAND 37, N.Y. Jets 16

Divisional Playoff: Indianapolis 15, BALTIMORE 6; New England 24, SAN DIEGO 21

AFC Championship: INDIANAPOLIS 38, New England 34 Wild Card Playoff: SEATTLE 21, Dallas 20;

PHILADELPHIA 23, N.Y. Giants 20 Divisional Playoff: NEW ORLEANS 27, Philadelphia 24;

CHICAGO 27, Seattle 24 (OT)
NFC Championship: CHICAGO 39, New Orleans 14
Super Bowl XLI: Indianapolis (AFC) 29, Chicago (NFC) 17
at Dolphin Stadium; Miami Gardens, Fla.

### Playoff Seeds

AFC	NFC
1. San Diego	1. Chicago
2. Baltimore	2. New Orleans
<ol><li>Indianapolis</li></ol>	<ol><li>Philadelphia</li></ol>
4. New England	4. Seattle
5. N.Y. Jets	5. Dallas
6. Kansas City	6. N.Y. Giants

### 2005

														ı
AMERICAN CON	IFER	EN(	CE				NATIONAL CON	FER	ENC	Ε				
East Division							East Division							
	W	L	T	Pct.	Pts.	OP		W	L	T	Pct.	Pts.	OP	
New England	10	6	0	.625	379	338	N.Y. Giants	11	5	0	.688	422	314	
Miami	9	7	0	.563	318	317	Washington*	10	6	0	.625	359	293	
Buffalo	5	11	0	.313	271	367	Dallas	9	7	0	.563	325	308	
N.Y. Jets	4	12	0	.250	240	355	Philadelphia	6	10	0	.375	310	388	
North Division							North Division							
	W	L	Τ	Pct.	Pts.	OP		W	L	Τ	Pct.	Pts.	OP	
Cincinnati	11	5	0	.688	421	350	Chicago	11	5	0	.688	260	202	
Pittsburgh*	11	5	0	.688	389	258	Minnesota	9	7	0	.563	306	344	
Baltimore	6	10	0	.375	265	299	Detroit	5	11	0	.313	254	345	
Cleveland	6	10	0	.375	232	301	Green Bay	4	12	0	.250	298	344	
South Division							South Division							
	W	L	T	Pct.	Pts.	OP		W	L	T	Pct.	Pts.	OP	
Indianapolis#	14	2	0	.875	439	247	Tampa Bay	11	5	0	.688	300	274	
Jacksonville*	12	4	0	.750	361	269	Carolina*	11	5	0	.688	391	259	
Tennessee	4	12	0	.250	299	421	Atlanta	8	8	0	.500	351	341	
Houston	2	14	0	.125	260	431	New Orleans	3	13	0	.188	235	398	
West Division							West Division							
	W	L	Τ	Pct.	Pts.	OP		W	L	Τ	Pct.	Pts.	OP	
Denver	13	3	0	.813	395	258	Seattle#	13	3	0	.813	452	271	
Kansas City	10	6	0	.625	403	325	St. Louis	6	10	0	.375	363	429	
San Diego	9	7	0	.563	418	312	Arizona	5	11	0	.313	311	387	
Oakland	4	12	0	.250	290	383	San Francisco	4	12	0	.250	239	428	
							1							1

"Wild Card qualifier for playoffs: #Top playoff seed in conference Cincinnati finished ahead of Pittsburgh based on better division record (5-1 to Steelers' 4-2). Baltimore finished ahead of Cleveland based on better division record (2-4 to Browns' 1-5). Tampa Bay finished ahead of Carolina based on better division record (5-1 to Panthers' 4-2). Chicago finished ahead of Tampa Bay, and Tampa Bay finished ahead of the N.Y. Giants, based on better conference record (Bears' 10-2 to Buccaneers' 9-3 to Giants' 8-4).

Wild Card playoff: NEW ENGLAND 28, Jacksonville 3; Pittsburgh 31, CINCINNATI 17

Divisional playoff: DENVER 27, New England 13; Pittsburgh 21, INDIANAPOLIS 18

AFC Championship: Pittsburgh 34, DENVER 17 Wild Card playoffs: Washington 17, TAMPA BAY 10; Carolina 23, NEW YORK GIANTS 0

Divisional playoff: SEATTLE 20, Washington 10; Carolina 29, CHICAGO 21

NFC Championship: SEATTLE 34, Carolina 14 Super Bowl XL: Pittsburgh (AFC) 21, Seattle (NFC) 10 at Ford Field: Detroit, Mich.

AFC	NFC
1. Indianapolis	1. Seattle
2. Denver	2. Chicago
3. Cincinnati	<ol><li>Tampa Bay</li></ol>
4. New England	<ol><li>New York Giants</li></ol>
5. Jacksonville	<ol><li>Carolina</li></ol>
6. Pittsburgh	<ol><li>Washington</li></ol>





2004													
AMERICAN CON	NFER	REN	CE				NATIONAL CON	FER	ENC	Ε			
East Division							East Division						
	W	L	T	Pct.	Pts.	OP		W	L	T	Pct.	Pts.	OP
New England	14	2	0	.875	437	260	Philadelphia#	13	3	0	.813	386	260
N.Y. Jets*	10	6	0	.625	333		N.Y. Giants	6	10	0	.375	303	347
Buffalo	9	7	0	.563	395	284	Dallas	6	10	0	.375	293	405
Miami	4	12	0	.250	275	354	Washington	6	10	0	.375	240	265
North Division							North Division						
	W	L	T	Pct.	Pts.	OP		W	L	T	Pct.	Pts.	OP
Pittsburgh#	15	1	0	.938	372	251	Green Bay	10	6	0	.625	424	380
Baltimore	9	7	0	.563	317	268	Minnesota*	8	8	0	.500		395
Cincinnati	8	8	0	.500	374	372	Detroit	6	10	0	.375	296	350
Cleveland	4	12	0	.250	276	390	Chicago	5	11	0	.313	231	331
South Division							South Division						
	W	L	T	Pct.	Pts.	OP		W	L	T	Pct.	Pts.	OP
Indianapolis	12	4	0	.750	522	351	Atlanta	11	5	0	.688	340	337
Jacksonville	9	7	0	.563	261	280	New Orleans	8	8	0	.500	348	405
Houston	7	9	0	.438	309	339	Carolina	7	9	0	.438	355	339
Tennessee	5	11	0	.313	344	439	Tampa Bay	5	11	0	.313	301	304
West Division							West Division						
	W	L	T	Pct.	Pts.	OP		W	L	T	Pct.	Pts.	0P
San Diego	12	4	0	.750	446	313	Seattle	9	7	0	.563	371	373
Denver*	10	6	0	.625	381	304	St. Louis*	8	8	0	.500	319	392
Kansas City	7	9	0	.438	483	435	Arizona	6	10	0	.375	284	322
Oakland	5	11	0	.313	320	442	San Francisco	2	14	0	.125	259	452

"Wild Card qualifier for playoffs: #Top playoff seed in conference Indianapolis finished ahead of San Diego based on head-to-head victory. N.Y. Jets finished ahead of Denver based on better record vs. common opponents (5-0 to Broncos' 3-2). St. Louis finished ahead of New Orleans and Minnesota based on best conference record (7-5 to Saints' 6-6 to Vikings' 5-7), and Minnesota finished ahead of New Orleans based on head-to-head victory. N.Y. Giants finished ahead of Dallas and Washington based on better head-to-head record (3-1 to Cowboys' 2-2 to Redskins' 1-3), and Dallas finished ahead of Washington based on

head-to-head sweep (2-0).
Wild Card playoffs: N.Y. Jets 20, SAN DIEGO 17 (OT);
INDIANAPOLIS 49, Denver 24

Divisional playoffs: PITTSBURGH 20, N.Y. Jets 17 (OT); NEW ENGLAND 20, Indianapolis 3

AFC Championship: New England 41, PITTSBURGH 27 Wild Card playoffs: St. Louis 27, SEATTLE 20;

Minnesota 31, GREEN BAY 17

Divisional playoffs: ATLANTA 47, St. Louis 17; PHILADEL PHIA 27 Minnesota 14

PHILADELPHIA 27, Minnesota 14
NEC Championship: PHILADELPHIA 27, Atlan

NFC Championship: PHILADELPHIA 27, Atlanta 10
Super Bowl XXXIX: New England (AFC) 24, Philadelphia (NFC) 21
at Alltel Stadium; Jacksonville, Fla.

### Playoff Seeds

AFC	NFC
1. Pittsburgh	1. Philadelphia
2. New England	2. Atlanta
3. Indianapolis	<ol><li>Green Bay</li></ol>
4. San Diego	4. Seattle
5. N.Y. Jets	5. St. Louis
6. Denver	<ol><li>Minnesota</li></ol>

#### 2003

	2003														
	AMERICAN CON	IFER	ENG	CE				NATIONAL CONFERENCE							
	East Division							East Division							
,		W	L	Т	Pct.	Pts.	OP		W	L	Т	Pct.	Pts.	0P	
)	New England#	14	2	0	.875	348	238	Philadelphia#	12	4	0	.750	374	287	
1	Miami	10	6	0	.625	311	261	Dallas*	10	6	0	.625	289	260	
5	Buffalo	6	10	0	.375	243	279	Washington	5	11	0	.313	287	372	
5	N.Y. Jets	6	10	0	.375	283	299	N.Y. Giants	4	12	0	.250	243	387	
	North Division							North Division							
1		W	L	T	Pct.	Pts.	OP		W	L	Τ	Pct.	Pts.	0P	
)	Baltimore	10	6	0	.625	391	281	Green Bay	10	6	0	.625	442	307	
5	Cincinnati	8	8	0	.500	346	384	Minnesota	9	7	0	.563	416	353	
)	Pittsburgh	6	10	0	.375	300	327	Chicago	7	9	0	.438	283	346	
П	Cleveland	5	11	0	.313	254	322	Detroit	5	11	0	.313	270	379	
	South Division							South Division							
1		W	L	Τ	Pct.	Pts.	OP		W	L	Τ	Pct.	Pts.	0P	
1	Indianapolis	12	4	0	.750	447	336	Carolina	11	5	0	.688	325	304	
5	Tennessee*	12	4	0	.750	435	324	New Orleans	8	8	0	.500	340	326	
1	Jacksonville	5	11	0	.313	276	331	Tampa Bay	7	9	0	.438	301	264	
!	Houston	5	11	0	.313	255	380	Atlanta	5	11	0	.313	299	422	
	West Division							West Division							
1		W	L	Τ	Pct.	Pts.	OP		W	L	T	Pct.	Pts.	0P	
3	Kansas City	13	3	0	.813	484	332	St. Louis	12	4	0	.750	447	328	
2	Denver*	10	6	0	.625	381	301	Seattle*	10	6	0	.625	404	327	
2	Oakland	4	12	0	.250	270	379	San Francisco	7	9	0	.438	384	337	
2	San Diego	4	12	0	.250	313	441	Arizona	4	12	0	.250	225	452	

\*Wild Card qualifier for playoffs; #Top playoff seed in conference Buffalo finished ahead of N.Y. Jets based on better division record (2-4 to Jets' 1-5). Indianapolis finished ahead of Tennessee based on head-to-head sweep (2-0). Jacksonville finished ahead of Houston based on better division record (2-4 to Texans' 1-5). Denver finished ahead of Miami based on better conference record (9-3 to Dolphins' 7-5). Oakland finished ahead of San Diego based on better conference record (3-9 to Chargers' 2-10). Philadelphia finished ahead of St. Louis based on better conference record (9-3 to Rams' 8-4). Seattle finished ahead of

conference record (9-3 to Rams' 8-4). Seattle finished ahead of Dallas based on better strength of victory (65-95 to Cowboys' 62-98).

Wild Card playoffs: Tennessee 20, BALTIMORE 17; INDIANAPOLIS 41, Denver 10

Divisional playoffs: NEW ENGLAND 17, Tennessee 14; Indianapolis 38, KANSAS CITY 31

AFC Championship: NEW ENGLAND 24, Indianapolis 14 Wild Card playoffs: CAROLINA 29, Dallas 10;

GREEN BAY 33, Seattle 27 (OT)
Divisional playoffs: Carolina 29, ST. LOUIS 23 (2OT);
PHILADELPHIA 20, Green Bay 17 (OT)

NFC Championship: Carolina 14, PHILADELPHIA 3

Super Bowl XXXVIII: New England (AFC) 32, Carolina (NFC) 29 at Reliant Stadium; Houston, Texas

AFC	NFC
1. New England	<ol> <li>Philadelphia</li> </ol>
2. Kansas City	2. St. Louis
3. Indianapolis	3. Carolina
4. Baltimore	4. Green Bay
5. Tennessee	<ol><li>Seattle</li></ol>
6. Denver	6. Dallas





### 2002

IFFR	FN	î.F				NATIONAL CONFERENCE						
21		-				East Division						
W	L	T	Pct.	Pts.	OP		W	L	T	Pct.	Pts.	OP
9	7	0	.563	359	336	Philadelphia#	12	4	0	.750	415	241
9	7	0	.563	381	346	N.Y. Giants*	10	6	0	.625	320	279
9	7	0	.563	378	301	Washington	7	9	0	.438	307	365
8	8	0	.500	379	397	Dallas	5	11	0	.313	217	329
						North Division						
W	L	T	Pct.	Pts.	OP		W	L	T	Pct.	Pts.	OP
10	5	1	.656	390	345	Green Bay	12	4	0	.750	398	328
9	7	0	.563	344	320	Minnesota	6	10	0	.375	390	442
7	9	0	.438	316	354	Chicago	4	12	0	.250	281	379
2	14	0	.125	279	456	Detroit	3	13	0	.188	306	451
						South Division						
W	L	T	Pct.	Pts.	OP		W	L	T	Pct.	Pts.	OP
	-	-				, ,			-			
10	6	0	.625	349	313		,	6	1	.594	402	314
6	10	0	.375	328	315	New Orleans		7	0	.563	432	388
4	12	0	.250	213	356		7	9	0	.438	258	302
						West Division						
W	-						W					
	5	0						6	0			
							,	9	0			
8	-	-	.500			Seattle	,	9	0	.438		369
8	8	0	.500	467	399	Arizona	5	11	0	.313	262	417
	W 9 9 9 8 W 10 9 7 2 W 11 10 6 4 W 11 9	W L 10 5 7 9 7 9 7 9 7 9 7 9 7 9 9 7 9 9 7 9 9 7 9 9 7 9 9 7 9 9 7 9 9 1 1 1 5 10 6 6 10 4 12 W L 11 5 9 7 8 8 8	9 7 0 9 7 0 9 7 0 8 8 0 W L T 10 5 1 9 7 0 2 14 0 W L T 11 5 0 10 6 0 4 12 0 W L T 11 5 0 9 7 0 8 8 0	W L T Pct. 9 7 0 .563 9 7 0 .563 8 8 0 .500 W L T Pct. 10 5 1 .656 9 7 0 .563 7 9 0 .438 2 14 0 .125 W L T Pct. 11 5 0 .688 10 6 0 .625 6 10 0 .375 4 12 0 .250 W L T Pct. 11 5 0 .688 8 8 0 .500	W L T Pct. Pts. 9 7 0 .563 359 9 7 0 .563 381 8 8 0 .500 379 W L T Pct. Pts. 10 5 1 .656 390 9 7 0 .563 344 7 9 0 .438 316 2 14 0 .125 279 W L T Pct. Pts. 11 5 0 .688 367 10 6 0 .625 349 6 10 0 .375 328 W L T Pct. Pts. 11 5 0 .688 367 10 6 0 .625 349 6 10 0 .375 328 W L T Pct. Pts. 11 5 0 .688 367 6 10 0 .375 328 8 8 0 .500 333	W L T Pct. Pts. OP 9 7 0 .563 359 336 9 7 0 .563 381 346 9 7 0 .563 387 391 8 8 0 .500 379 397 W L T Pct. Pts. OP 10 5 1 .656 390 345 9 7 0 .563 344 320 7 9 0 .438 316 354 2 14 0 .125 279 456 W L T Pct. Pts. OP 11 5 0 .688 367 324 10 6 0 .625 349 313 6 10 0 .375 328 315 4 12 0 .250 213 355 W L T Pct. Pts. OP 11 5 0 .688 450 304 9 7 0 .563 392 344 8 8 0 .500 333 367	Bast Division	March   Mar	Bast Division   W L T Pct. Pts. OP   Philadelphia# 12 4     9 7 0 .563 359 336   Philadelphia# 12 4     9 7 0 .563 381 346   N.Y. Glants* 10 6     9 7 0 .563 381 340   Washington 7 9     8 8 0 .500 379 397   Dallas 5 11     W L T Pct. Pts. OP   W L T Pct. Pts. OP     9 7 0 .563 344 320   Minnesota 6 10     7 9 0 .438 316 354   Chicago 4 12     14 0 .125 279 456   Detroit 3 13     3 13 South Division   W L T Pct. Pts. OP     11 5 0 .688 367 324   Tampa Bay 12 4     10 6 0 .625 349 313   Allanta* 9 6     10 0 .375 328 315   New Orleans 9 7     4 12 0 .250 213 356   Carolina 7 9     W L T Pct. Pts. OP   West Division   W L T Pct. Pts. OP     11 5 0 .688 450 304   San Francisco 10 6     W L T Pct. Pts. OP   San Francisco 10 6   San Francisco 10 6     W L T Pct. Pts. OP   San Francisco 10 6   San Francisco 10 7 9     8 8 0 .500 333 367   Seattle 7 9	March   Mar	March   Mar	March   Mar

"Wild Card qualifier for playoffs; #Top playoff seed in conference New York Jets finished ahead of New England based on better record in common games (8-4 to Patriots' 7-5) and Miami based on better division record (4-2 to Dolphins' 2-4). New England finished ahead of Miami based on better division record (4-2 to Dolphins' 2-4). Cleveland finished ahead of Denver and New England based on better conference record (7-5 to Broncos' 5-7 and Patriots' 6-6). Oakland finished ahead of Tennessee based on better head-to-head record (1-0). San Diego finished ahead of Kansas City based on better division record (3-3 to Chiefs' 2-4). Philadelphia finished ahead of Green Bay and Tampa Bay based on better conference record (11-1 to Packers' 9-3 and Buccaneers' 9-3). Tampa Bay finished ahead of Green Bay based on better head-to-head record (1-0). St. Louis finished ahead of Seattle based on better division record (4-2 to Seahawks' 2-4).

Wild Card playoffs: N.Y. JETS 41, Indianapolis 0; PITTSBURGH 36, Cleveland 33

Divisional playoffs: TENNESSEE 34, Pittsburgh 31 (OT); OAKLAND 30, N.Y. Jets 10

AFC Championship: OAKLAND 41, Tennessee 24 Wild Card playoffs: Atlanta 27, GREEN BAY 7;

SAN FRANCISCO 39, N.Y. Giants 38

Divisional playoffs: PHILADELPHIA 20, Atlanta 6; TAMPA BAY 31, San Francisco 6

NFC Championship: Tampa Bay 27, PHILADELPHIA 10 Super Bowl XXXVII: Tampa Bay (NFC) 48, Oakland (AFC) 21 at Qualcomm Stadium; San Diego, Calif.

### Playoff Seeds

AFC	NFC
1. Oakland	1. Philadelphia
2. Tennessee	2. Tampa Bay
3. Pittsburgh	3. Green Bay
4. N.Y. Jets	<ol><li>San Francisco</li></ol>
<ol><li>Indianapolis</li></ol>	5. N.Y. Giants
6. Cleveland	6. Atlanta

### 2001

AMERICAN CON	IFER	EN(	CE				NATIONAL CONFERENCE						
Eastern Division	1						Eastern Division	1					
	W	L	T	Pct.	Pts.	OP		W	L	T	Pct.	Pts.	OP
New England	11	5	0	.688	371	272	Philadelphia	11	5	0	.688	343	208
Miami*	11	5	0	.688	344	290	Washington	8	8	0	.500	256	303
N.Y. Jets*	10	6	0	.625	308	295	N.Y. Giants	7	9	0	.438	294	321
Indianapolis	6	10	0	.375	413	486	Arizona	7	9	0	.438	295	343
Buffalo	3	13	0	.188	265	420	Dallas	5	11	0	.313	246	338
Central Division							Central Division	1					
	W	L	Τ	Pct.	Pts.	OP		W	L	T	Pct.	Pts.	OP
Pittsburgh#	13	3	0	.813	352	212	Chicago	13	3	0	.813	338	203
Baltimore*	10	6	0	.625	303	265	Green Bay*	12	4	0	.750	390	266
Cleveland	7	9	0	.438	285	319	Tampa Bay*	9	7	0	.563	324	280
Tennessee	7	9	0	.438	336	388	Minnesota	5	11	0	.313	290	390
Jacksonville	6	10	0	.375	294	286	Detroit	2	14	0	.125	270	424
Cincinnati	6	10	0	.375	226	309	Western Divisio	n					
Western Division	n							W	L	T	Pct.	Pts.	OP
	W	L	T	Pct.	Pts.	OP	St. Louis#	14	2	0	.875	503	273
Oakland	10	6	0	.625	399	327	San Francisco*	12	4	0	.750	409	282
Seattle	9	7	0	.563	301	324	New Orleans	7	9	0	.438	333	409
Denver	8	8	0	.500	340	339	Atlanta	7	9	0	.438	291	377
Kansas City	6	10	0	.375	320	344	Carolina	1	15	0	.063	253	410
San Diego	5	11	0	.313	332	321							

"Wild Card qualifier for playoffs; #Top playoff seed in conference New England finished ahead of Miami based on better division record (6-2 to Dolphins' 5-3). Ballimore was second Wild Card ahead of N.Y. Jets based on better record against common opponents (3-2 to Jets' 2-2). Cleveland finished ahead of Tennessee based on better division record (5-5 to Titans' 3-7). Jacksonville finished ahead of Cincinnati based on head-to-head record (2-0). N.Y. Giants finished ahead of Arizona based on headto-head record (2-0). Green Bay was first Wild Card ahead of San Francisco based on better conference record (9-3 to 49ers' 8-4). New Orleans finished ahead of Atlanta based on better division record (4-4 to Falcons' 3-5).

Wild Card playoffs: OAKLAND 38, N.Y. Jets 24; Baltimore 20, MIAMI 3

Divisional playoffs: NEW ENGLAND 16, Oakland 13 (OT); PITTSBURGH 27, Baltimore 10

AFC Championship: New England 24, PITTSBURGH 17 Wild Card playoffs: PHILADELPHIA 31, Tampa Bay 9; GREEN BAY 25, San Francisco 15

Divisional playoffs: Philadelphia 33, CHICAGO 19; ST. LOUIS 45, Green Bay 17

NFC Championship: ST. LOUIS 29, Philadelphia 24

Super Bowl XXXVI: New England (AFC) 20, St. Louis (NFC) 17 at Louisiana Superdome; New Orleans, La.

NFC
1. St. Louis
<ol><li>Chicago</li></ol>
<ol><li>Philadelphia</li></ol>
<ol><li>Green Bay</li></ol>
<ol><li>San Francisco</li></ol>
6. Tampa Bay





#### 2000

AMERICAN CON	FER	EN(	CE				NATIONAL CONFERENCE						
Eastern Division							Eastern Division						
	W	L	T	Pct.	Pts.	OP		W	L	T	Pct.	Pts.	0P
Miami	11	5	0	.688	323	226	N.Y. Giants#	12	4	0	.750	328	246
Indianapolis*	10	6	0	.625	429	326	Philadelphia*	11	5	0	.688	351	245
N.Y. Jets	9	7	0	.563	321	321	Washington	8	8	0	.500	281	269
Buffalo	8	8	0	.500	315	350	Dallas	5	11	0	.313	294	361
New England	5	11	0	.313	276	338	Arizona	3	13	0	.188	210	443
Central Division							Central Division	1					
	W	L	T	Pct.	Pts.	OP		W	L	T	Pct.	Pts.	0P
Tennessee#	13	3	0	.813	346	191	Minnesota	11	5	0	.688	397	371
Baltimore*	12	4	0	.750	333	165	Tampa Bay*	10	6	0	.625	388	269
Pittsburgh	9	7	0	.563	321	255	Green Bay	9	7	0	.563	353	323
Jacksonville	7	9	0	.438	367	327	Detroit	9	7	0	.563	307	307
Cincinnati	4	12	0	.250	185	359	Chicago	5	11	0	.313	216	355
Cleveland	3	13	0	.188	161	419	Western Division	n					
Western Division	1							W	L	T	Pct.	Pts.	OP
	W	L	T	Pct.	Pts.	OP	New Orleans	10	6	0	.625	354	305
Oakland	12	4	0	.750	479	299	St. Louis*	10	6	0	.625	540	471
Denver*	11	5	0	.688	485	369	Carolina	7	9	0	.438	310	310
Kansas City	7	9	0	.438	355	354	San Francisco	6	10	0	.375	388	422
Seattle	6	10	0	.375	320	405	Atlanta	4	12	0	.250	252	413
San Diego	1	15	0	.063	269	440							

\*Wild Card qualifier for playoffs; #Top playoff seed in conference Green Bay finished ahead of Detroit based on better division record (5-3 to Lions' 3-5). New Orleans finished ahead of St. Louis based on better division record (7-1 to Rams' 5-3). Tampa Bay was second Wild Card based on head-to-head victory over St. Louis (1-0).

Wild Card playoffs: MIAMI 23, Indianapolis 17 (OT); BALTIMORE 21, Denver 3

Divisional playoffs: OAKLAND 27, Miami 0; Baltimore 24, TENNESSEE 10

AFC Championship: Baltimore 16, OAKLAND 3

Wild Card playoffs: NEW ORLEANS 31, St. Louis 28;

PHILADELPHIA 21, Tampa Bay 3

Divisional playoffs: MINNESOTA 34, New Orleans 16;

N.Y. GIANTS 20, Philadelphia 10

NFC Championship: N.Y. GIANTS 41, Minnesota 0

Super Bowl XXXV: Baltimore (AFC) 34, N.Y. Giants (NFC) 7

at Raymond James Stadium; Tampa, Fla.

### Playoff Seeds

AFC	NFC
1. Tennessee	1. N.Y. Giants
2. Oakland	<ol><li>Minnesota</li></ol>
3. Miami	3. New Orleans
4. Baltimore	<ol> <li>Philadelphia</li> </ol>
5. Denver	5. Tampa Bay
6. Indianapolis	6. St. Louis

### 1999

	AMERICAN CON		RENG	CE			NATIONAL CONFERENCE							
	Eastern Division			_				Eastern Division			_			
OP.		W			Pct.				W				Pts.	
246	Indianapolis	13		0		423		Washington	10	6	0	.625	443	
45	Buffalo*	11	5	0	.688	320	229	Dallas*	8	-	0	.500		276
269	Miami*	9	7	0	.563	326	336	N.Y. Giants	7	9	0	.438	299	358
361	N.Y. Jets	8	8	0	.500	308	309	Arizona	6	10	0	.375	245	382
143	New England	8	8	0	.500	299	284	Philadelphia	5	11	0	.313	272	357
110	Central Division							Central Division						
OP		W	L	T	Pct.	Pts.	OP		W	L	Τ	Pct.	Pts.	0P
371	Jacksonville#	14	2	0	.875	396	217	Tampa Bay	11	5	0	.688	270	235
69	Tennessee*	13	3	0	.813	392	324	Minnesota*	10	6	0	.625	399	335
323	Baltimore	8	8	0	.500	324	277	Detroit*	8	8	0	.500	322	323
807	Pittsburgh	6	10	0	.375	317	320	Green Bay	8	8	0	.500	357	341
355	Cincinnati	4	12	0	.250	283	460	Chicago	6	10	0	.375	272	341
,00	Cleveland	2	14	0	.125	217	437	Western Division	1					
OP	Western Division	1							W	L	Τ	Pct.	Pts.	0P
305		W	L	T	Pct.	Pts.	OP	St. Louis#	13	3	0	.813	526	242
171	Seattle	9	7	0	.563	338	298	Carolina	8	8	0	.500	421	381
310	Kansas City	9	7	0	.563	390	322	Atlanta	5	11	0	.313	285	380
122	San Diego	8	8	0	.500	269	316	San Francisco	4	12	0	.250	295	453
113	Oakland	8	8	0	.500	390	329	New Orleans	3	13	0	.188	260	434
HIJ	Denver	6	10	0	.375	314	318							

\*Wild Card qualifier for playoffs; #Top playoff seed in conference Miami was third Wild Card ahead of Kansas City based on better record against common opponents (6-1 to Chiefs' 5-3). N.Y. Jets finished ahead of New England based on better division record (4-4 to Patriots' 2-6). Seattle finished ahead of Kansas City based on head-to-head sweep (2-0). San Diego finished ahead of Oakland based on better division record (5-3 to Raiders' 3-5). Dallas was second Wild Card based on better record against common opponents (4-2 to Lions' 3-3) and better conference record than Carolina (7-5 to Panthers' 6-6). Detroit was third Wild Card based on better conference record than Green Bay

(7-5 to Packers' 6-6) and head-to-head victory over Carolina. Wild Card playoffs: TENNESSEE 22, Buffalo 16;

Miami 20, SEATTLE 17

Divisional playoffs: JACKSONVILLE 62, Miami 7; Tennessee 19, INDIANAPOLIS 16

AFC Championship: Tennessee 33, JACKSONVILLE 14

Wild Card playoffs: WASHINGTON 27, Detroit 13;

MINNESOTA 27, Dallas 10

Divisional playoffs: TAMPA BAY 14, Washington 13;

ST. LOUIS 49, Minnesota 37

NFC Championship: ST. LOUIS 11, Tampa Bay 6

Super Bowl XXXIV: St. Louis (NFC) 23, Tennessee (AFC) 16 at Georgia Dome; Atlanta, Ga.

AFC	NFC
1. Jacksonville	1. St. Louis
2. Indianapolis	<ol><li>Tampa Bay</li></ol>
3. Seattle	<ol><li>Washington</li></ol>
4. Tennessee	<ol><li>Minnesota</li></ol>
5. Buffalo	5. Dallas
6. Miami	<ol><li>Detroit</li></ol>





AMERICAN CONFERENCE Eastern Division							NATIONAL CONFERENCE Eastern Division						
	W	L	T	Pct.	Pts.	OP		W	L	T	Pct.	Pts.	OP
N.Y. Jets	12	4	0	.750	416	266	Dallas	10	6	0	.625	381	275
Miami*	10	6	0	.625	321	265	Arizona*	9	7	0	.563	325	378
Buffalo*	10	6	0	.625	400	333	N.Y. Giants	8	8	0	.500	287	309
New England*	9	7	0	.563	337	329	Washington	6	10	0	.375	319	421
Indianapolis	3	13	0	.188	310	444	Philadelphia	3	13	0	.188	161	344
Central Division							Central Division						
	W	L	T	Pct.	Pts.	OP		W	L	T	Pct.	Pts.	OP
Jacksonville	11	5	0	.688	392	338	Minnesota#	15	1	0	.938	556	296
Tennessee	8	8	0	.500	330	320	Green Bay*	11	5	0	.688	408	319
Pittsburgh	7	9	0	.438	263	303	Tampa Bay	8	8	0	.500	314	295
Baltimore	6	10	0	.375	269	335	Detroit	5	11	0	.313	306	378
Cincinnati	3	13	0	.188	268	452	Chicago	4	12	0	.250	276	368
Western Division	1						Western Division						
	W	L	T	Pct.	Pts.	OP		W	L	T	Pct.	Pts.	OP
Denver#	14	2	0	.875	501	309	Atlanta	14	2	0	.875	442	289
Oakland	8	8	0	.500	288	356	San Francisco*	12	4	0	.750	479	328
Seattle	8	8	0	.500	372	310	New Orleans	6	10	0	.375	305	359
Kansas City	7	9	0	.438	327	363	Carolina	4	12	0	.250	336	413
San Diego	5	11	0	.313	241	342	St. Louis	4	12	0	.250	285	378

"Wild Card qualifier for playoffs; #Top playoff seed in conference Miami finished ahead of Buffalo based on better net division points (6 to Bills' 0). Oakland finished ahead of Seattle based on head-to-head sweep (2-0). Carolina finished ahead of St. Louis based on head-to-head sweep (2-0).

Wild Card playoffs: MIAMI 24, Buffalo 17; JACKSONVILLE 25, New England 10 Divisional playoffs: DENVER 38, Miami 3; N.Y. JETS 34, Jacksonville 24 AFC Championship: DENVER 23, N.Y. Jets 10

Wild Card playoffs: Arizona 20, DALLAS 7; SAN FRANCISCO 30, Green Bay 27 Divisional playoffs: ATLANTA 20, San Francisco 18;

MINNESOTA 41, Arizona 21 NFC Championship: Atlanta 30, MINNESOTA 27 (OT) Super Bowl XXXIII: Denver (AFC) 34, Atlanta (NFC) 19

at Pro Player Stadium; Miami, Fla.

### 1997

1777													
AMERICAN CON	AMERICAN CONFERENCE							NATIONAL CONFERENCE					
Eastern Division							Eastern Division	1					
	W	L	Τ	Pct.	Pts.	OP		W	L	T	Pct.	Pts.	0P
New England	10	6	0	.625	369	289	N.Y. Giants	10	5	1	.656	307	265
Miami*	9	7	0	.563	339	327	Washington	8	7	1	.531	327	289
N.Y. Jets	9	7	0	.563	348	287	Philadelphia	6	9	1	.406	317	372
Buffalo	6	10	0	.375	255	367	Dallas	6	10	0	.375	304	314
Indianapolis	3	13	0	.188	313	401	Arizona	4	12	0	.250	283	379
Central Division							Central Division						
	W	L	Τ	Pct.	Pts.	OP		W	L	T	Pct.	Pts.	OP
Pittsburgh	11	5	0	.688	372	307	Green Bay	13	3	0	.813	422	282
Jacksonville*	11	5	0	.688	394	318	Tampa Bay*	10	6	0	.625	299	263
Tennessee	8	8	0	.500	333	310	Detroit*	9			.563	379	306
Cincinnati	7	9	0	.438	355	405	Minnesota*	9	7	0	.563	354	359
Baltimore	6	9	1	.406	326	345	Chicago	4	12	0	.250	263	421
Western Division	1						Western Divisio	n					
	W	L	Τ	Pct.	Pts.	OP		W	L	T	Pct.	Pts.	0P
Kansas City#	13	3	0	.813	375	232	San Francisco#	13	3	0	.813	375	265
Denver*	12	4	0	.750	472	287	Carolina	7	9	0	.438	265	314
Seattle	8	8	0	.500	365	362	Atlanta	7	9	0	.438	320	361
Oakland	4	12	0	.250	324	419	New Orleans	6	10	0	.375	237	327
San Diego	4	12	0	.250	266	425	St. Louis	5	11	0	.313	299	359

"Wild Card qualifier for playoffs; #Top playoff seed in conference Miami finished ahead of N.Y. Jets based on head-to-head sweep (2-0). Pittsburgh finished ahead of Jacksonville based on better net division points (78 to Jaguars' 23). Oakland finished ahead of San Diego based on better division record (2-6 to Chargers' 1-7). San Francisco was top playoff seed based on better conference record than Green Bay (11-1 to Packers' 10-2). Detroit finished ahead of Minnesota based on head-to-head sweep (2-0). Carolina finished ahead of Atlanta based on head-to-head sweep (2-0).

Wild Card playoffs: DENVER 42, Jacksonville 17; NEW ENGLAND 17, Miami 3

Divisional playoffs: PITTSBURGH 7, New England 6; Denver 14, KANSAS CITY 10

AFC Championship: Denver 24, PITTSBURGH 21 Wild Card playoffs: Minnesota 23, N.Y. GIANTS 22; TAMPA BAY 20, Detroit 10

Divisional playoffs: SAN FRANCISCO 38, Minnesota 22; GREEN BAY 21, Tampa Bay 7

NFC Championship: Green Bay 23, SAN FRANCISCO 10 Super Bowl XXXII: Denver (AFC) 31, Green Bay (NFC) 24 at Qualcomm Stadium; San Diego, Calif.

### Playoff Seeds

AFC	NFC
1. Denver	<ol> <li>Minnesota</li> </ol>
2. N.Y. Jets	2. Atlanta
3. Jacksonville	3. Dallas
4. Miami	<ol> <li>San Francisco</li> </ol>
5. Buffalo	5. Green Bay
6. New England	<ol><li>Arizona</li></ol>

AFC	NFC
1. Kansas City	<ol> <li>San Francisco</li> </ol>
2. Pittsburgh	2. Green Bay
3. New England	3. N.Y. Giants
4. Denver	4. Tampa Bay
<ol><li>Jacksonville</li></ol>	5. Detroit
6. Miami	<ol><li>Minnesota</li></ol>





#### 1996

AMERICAN COI Eastern Division	NATIONAL CONFERENCE Eastern Division												
	W	L	T	Pct.	Pts.	OP		W	L	T	Pct.	Pts.	OP
New England	11	5	0	.688	418	313	Dallas	10	6	0	.625	286	250
Buffalo*	10	6	0	.625	319	266	Philadelphia*	10	6	0	.625	363	341
Indianapolis*	9	7	0	.563	317	334	Washington	9	7	0	.563	364	312
Miami	8	8	0	.500	339	325	Arizona	7	9	0	.438	300	397
N.Y. Jets	1	15	0	.063	279	454	N.Y. Giants	6	10	0	.375	242	297
Central Division	1						Central Division						
	W	L	T	Pct.	Pts.	OP		W	L	T	Pct.	Pts.	OP
Pittsburgh	10	6	0	.625	344	257	Green Bay#	13	3	0	.813	456	210
Jacksonville*	9	7	0	.563	325	335	Minnesota*	9	7	0	.563	298	315
Cincinnati	8	8	0	.500	372	369	Chicago	7	9	0	.438	283	305
Houston	8	8	0	.500	345	319	Tampa Bay	6	10	0	.375	221	293
Baltimore	4	12	0	.250	371	441	Detroit	5	11	0	.313	302	368
Western Divisio	n						Western Division						
	W	L	T	Pct.	Pts.	OP		W	L	T	Pct.	Pts.	OP
Denver#	13	3	0	.813	391	275	Carolina	12	4	0	.750	367	218
Kansas City	9	7	0	.563	297	300	San Francisco*	12	4	0	.750	398	257
San Diego	8	8	0	.500	310	376	St. Louis	6	10	0	.375	303	409
Oakland	7	9	0	.438	340	293	Atlanta	3	13	0	.188	309	461
Seattle	7	9	0	.438	317	376	New Orleans	3	13	0	.188	229	339

"Wild Card qualifier for playoffs; #Top playoff seed in conference Jacksonville was second Wild Card ahead of Indianapolis and

Kansas City based on better conference record (7-5 to Colls' 6-6 and Chiefs' 5-7). Indianapolis was third Wild Card based on head-to-head victory over Kansas City (1-0). Cincinnati finished ahead of Houston based on better net division points (19 to Oilers' 11). Oakland finished ahead of Seattle based on better divi-

sion record (3-5 to Seahawks' 2-6). Dallas finished ahead of Philadelphia based on better record against common opponents (7-4 to Eagles' 6-5). Minnesota was third Wild Card based on better conference record than Washington (8-4 to Redskins'

6-6). Carolina finished ahead of San Francisco based on head-lohead sweep (2-0). Atlanta finished ahead of New Orleans based on head-to-head sweep (2-0).Wild Card playoffs: Jacksonville 30, BUFFALO 27;

PITTSBURGH 42, Indianapolis 14 Divisional playoffs: Jacksonville 30, DENVER 27;

NEW ENGLAND 28, Pittsburgh 3 AFC Championship: NEW ENGLAND 20, Jacksonville 6 Wild Card playoffs: DALLAS 40, Minnesota 15;

SAN FRANCISCO 14, Philadelphia 0

Divisional playoffs: GREEN BAY 35, San Francisco 14; CAROLINA 26, Dallas 17

NFC Championship: GREEN BAY 30, Carolina 13 Super Bowl XXXI: Green Bay (NFC) 35, New England (AFC) 21 at Louisiana Superdome; New Orleans, La.

### Playoff Seeds

AFC	NFC
1. Denver	1. Green Bay
2. New England	2. Carolina
<ol><li>Pittsburgh</li></ol>	3. Dallas
4. Buffalo	<ol> <li>San Francisco</li> </ol>
<ol><li>Jacksonville</li></ol>	<ol><li>Philadelphia</li></ol>
6. Indianapolis	<ol><li>Minnesota</li></ol>

#### 1995

1775													
AMERICAN CON			NATIONAL CONFERENCE										
Eastern Division	1						Eastern Division						
	W	L	T	Pct.	Pts.	OP		W	L	Τ	Pct.	Pts.	0P
Buffalo	10	6	0	.625	350	335	Dallas#	12	4	0	.750	435	291
Indianapolis*	9	7	0	.563	331	316	Philadelphia*	10	6	0	.625	318	338
Miami*	9	7	0	.563	398	332	Washington	6	10	0	.375	326	359
New England	6	10	0	.375	294	377	N.Y. Giants	5	11	0	.313	290	340
N.Y. Jets	3	13	0	.188	233	384	Arizona	4	12	0	.250	275	422
Central Division	ı						Central Division	1					
	W	L	Τ	Pct.	Pts.	OP		W	L	T	Pct.	Pts.	0P
Pittsburgh	11	5	0	.688	407	327	Green Bay	11	5	0	.688	404	314
Cincinnati	7	9	0	.438	349	374	Detroit*	10	6	0	.625	436	336
Houston	7	9	0	.438	348	324	Chicago	9	7	0	.563	392	360
Cleveland	5	11	0	.313	289	356	Minnesota	8	8	0	.500	412	385
Jacksonville	4	12	0	.250	275	404	Tampa Bay	7	9	0	.438	238	335
Western Divisio	n						Western Division						
	W	L	T	Pct.	Pts.	OP		W	L	T	Pct.	Pts.	0P
Kansas City#	13	3	0	.813	358	241	San Francisco	11	5	0	.688	457	258
San Diego*	9	7	0	.563	321	323	Atlanta*	9	7	0	.563	362	349
Seattle	8	8	0	.500	363	366	St. Louis	7	9	0	.438	309	418
Denver	8	8	0	.500	388	345	Carolina	7	9	0	.438	289	325
Oakland	8	8	0	.500	348	332	New Orleans	7	9	0	.438	319	348

\*Wild Card qualifier for playoffs; #Top playoff seed in conference Indianapolis finished ahead of Miami based on head-to-head sweep (2-0). San Diego was first Wild Card based on head-to-head victory over Indianapolis (1-0). Cincinnati finished ahead of Houston based on better division record (4-4 to Oilers' 3-5). Seattle finished ahead of Denver and Oakland based on best head-tohead record (3-1 to Broncos' 2-2 and Raiders' 1-3). Denver finished ahead of Oakland based on head-to-head sweep (2-0). Philadelphia was first Wild Card ahead of Detroit based on better conference record (9-3 to Lions' 7-5). San Francisco was second playoff seed ahead of Green Bay based on better conference record (8-4 to Packers' 7-5). Atlanta was third Wild Card ahead of Chicago based on better record against common opponents (4-2 to Bears' 3-3). St. Louis finished ahead of Carolina and New Orleans based on best head-to-head record (3-1 to Panthers' 1-3 and Saints' 2-2). Carolina finished ahead of New Orleans based on better conference record (4-8 to 3-9).

Wild Card playoffs: BUFFALO 37, Miami 22; Indianapolis 35, SAN DIEGO 20

Divisional playoffs: PITTSBURGH 40, Buffalo 21; Indianapolis 10, KANSAS CITY 7

AFC Championship: PITTSBURGH 20, Indianapolis 16

Wild Card playoffs: PHILADELPHIA 58, Detroit 37; GREEN BAY 37, Atlanta 20

Divisional playoffs: Green Bay 27, SAN FRANCISCO 17; DALLAS 30, Philadelphia 11

NFC Championship: DALLAS 38, Green Bay 27 Super Bowl XXX: Dallas (NFC) 27, Pittsburgh (AFC) 17 at Sun Devil Stadium; Tempe, Ariz.

AFC	NFC
1. Kansas City	1. Dallas
2. Pittsburgh	<ol><li>San Francisco</li></ol>
3. Buffalo	3. Green Bay
4. San Diego	4. Philadelphia
5. Indianapolis	5. Detroit
6. Miami	6. Atlanta





### 1994

AMERICAN CONFERENCE						NATIONAL CONFERENCE							
Eastern Division	1						Eastern Division						
	W	L	T	Pct.	Pts.	OP		W	L	T	Pct.	Pts.	OP
Miami	10	6	0	.625	389	327	Dallas	12	4	0	.750	414	248
New England*	10	6	0	.625	351	312	N.Y. Giants	9	7	0	.563	279	305
Indianapolis	8	8	0	.500	307	320	Arizona	8	8	0	.500	235	267
Buffalo	7	9	0	.438	340	356	Philadelphia	7	9	0	.438	308	308
N.Y. Jets	6	10	0	.375	264	320	Washington	3	13	0	.188	320	412
Central Division							Central Division						
	W	L	Τ	Pct.	Pts.	OP		W	L	T	Pct.	Pts.	OP
Pittsburgh#	12	4	0	.750	316	234	Minnesota	10	6	0	.625	356	314
Cleveland*	11	5	0	.688	340	204	Green Bay*	9	7	0	.563	382	287
Cincinnati	3	13	0	.188	276	406	Detroit*	9	7	0	.563	357	342
Houston	2	14	0	.125	226	352	Chicago*	9	7	0	.563	271	307
Western Division	n						Tampa Bay	6	10	0	.375	251	351
	W	L	T	Pct.	Pts.	OP	Western Divisio	n					
San Diego	11	5	0	.688	381	306		W	L	T	Pct.	Pts.	OP
Kansas City*	9	7	0	.563	319	298	San Francisco#	13	3	0	.813	505	296
L.A. Raiders	9	7	0	.563	303	327	New Orleans	7	9	0	.438	348	407
Denver	7	9	0	.438	347	396	Atlanta	7	9	0	.438	317	385
Seattle	6	10	0	.375	287	323	L.A. Rams	4	12	0	.250	286	365

1993

AMERICAN CONFERENCE Eastern Division							NATIONAL CONFERENCE Eastern Division						
	W	L	T	Pct.	Pts.	OP		W	L	T	Pct.	Pts.	OP
Buffalo#	12	4	0	.750	329	242	Dallas#	12	4	0	.750	376	229
Miami	9	7	0	.563	349	351	N.Y. Giants*	11	5	0	.688	288	205
N.Y. Jets	8	8	0	.500	270	247	Philadelphia	8	8	0	.500	293	315
New England	5	11	0	.313	238	286	Phoenix	7	9	0	.438	326	269
Indianapolis	4	12	0	.250	189	378	Washington	4	12	0	.250	230	345
Central Division							Central Division						
	W	L	T	Pct.	Pts.	OP		W	L	T	Pct.	Pts.	OP
Houston	12	4	0	.750	368	238	Detroit	10	6	0	.625	298	292
Pittsburgh*	9	7	0	.563	308	281	Minnesota*	9	7	0	.563	277	290
Cleveland	7	9	0	.438	304	307	Green Bay*	9	7	0	.563	340	282
Cincinnati	3	13	0	.188	187	319	Chicago	7	9	0	.438	234	230
Western Division	1						Tampa Bay	5	11	0	.313	237	376
	W	L	T	Pct.	Pts.	0P	Western Division	n					
Kansas City	11	5	0	.688	328	291		W	L	T	Pct.	Pts.	OP
L.A. Raiders*	10	6		.625	306	326	San Francisco	10	6	0	.625	473	295
Denver*	9	7	0	.563	373	284	New Orleans	8	8	0	.500	317	343
San Diego	8	8	0	.500	322	290	Atlanta	6	10	0	.375	316	385
Seattle	6	10	0	.375	280	314	L.A. Rams	5	11	0	.313	221	367

\*Wild Card qualifier for playoffs; #Top playoff seed in conference Miami finished ahead of New England based on head-to-head sweep (2-0). Kansas City finished ahead of L.A. Raiders based on headto-head sweep (2-0). Green Bay was first Wild Card based on best head-to-head record (3-1) vs. Detroit (2-2) and Chicago (1-3) and better conference record (8-4) than N.Y. Giants (6-6). Detroit was second Wild Card based on better division record (4-4) than Chicago (3-5) and head-to-head victory over N.Y. Giants (1-0). Chicago was third Wild Card based on better record against common opponents (4-4) than N.Y. Giants (3-5). New Orleans finished ahead of Atlanta based on head-to-head sweep (2-0).

Wild Card playoffs: MIAMI 27, Kansas City 17; CLEVELAND 20, New England 13

Divisional playoffs: PITTSBURGH 29, Cleveland 9; SAN DIEGO 22, Miami 21

AFC Championship: San Diego 17, PITTSBURGH 13 Wild Card playoffs: GREEN BAY 16, Detroit 12; Chicago 35, MINNESOTA 18

Divisional playoffs: SAN FRANCISCO 44, Chicago 15;

DALLAS 35, Green Bay 9 NFC Championship: SAN FRANCISCO 38, Dallas 28

Super Bowl XXIX: San Francisco (NFC) 49, San Diego (AFC) 26 at Joe Robbie Stadium; Miami, Fla.

\*Wild Card qualifier for playoffs; #Top playoff seed in conference Buffalo was top playoff seed based on head-to-head victory over

Houston (1-0). Denver was second Wild Card ahead of Pittsburgh and Miami based on better conference record (8-4 to Steelers' 7-5 to Dolphins' 6-6). Pittsburgh was third Wild Card ahead of Miami based on head-to-head victory. San Francisco was second playoff seed based on head-to-head victory over Detroit (1-0). Minnesota finished ahead of Green Bay based on head-to-head sweep (2-0).

Wild Card playoffs: KANSAS CITY 27, Pittsburgh 24 (OT);

L.A. RAIDERS 42, Denver 24

Divisional playoffs: BUFFALO 29, L.A. Raiders 23; Kansas City 28, HOUSTON 20

AFC Championship: BUFFALO 30, Kansas City 13 Wild Card playoffs: Green Bay 28, DETROIT 24;

N.Y. GIANTS 17, Minnesota 10 Divisional playoffs: SAN FRANCISCO 44, N.Y. Giants 3;

DALLAS 27, Green Bay 17 NFC Championship: DALLAS 38, San Francisco 21

Super Bowl XXVIII: Dallas (NFC) 30, Buffalo (AFC) 13 at Georgia Dome; Atlanta, Ga.

### Playoff Seeds

AFC	NFC
1. Pittsburgh	<ol> <li>San Francisco</li> </ol>
2. San Diego	2. Dallas
3. Miami	<ol><li>Minnesota</li></ol>
4. Cleveland	4. Green Bay
5. New England	<ol><li>Detroit</li></ol>
6. Kansas City	<ol><li>Chicago</li></ol>

AFC	NFC
1. Buffalo	1. Dallas
2. Houston	<ol><li>San Francisco</li></ol>
3. Kansas City	<ol><li>Detroit</li></ol>
4. L.A. Raiders	4. N.Y. Giants
5. Denver	<ol><li>Minnesota</li></ol>
6. Pittsburgh	6. Green Bay





### 1992

AMERICAN CO Eastern Divisio		REN	CE				NATIONAL CONFERENCE Eastern Division								
	W	L	T	Pct.	Pts.	OP		W	L	T	Pct.	Pts.	OP		
Miami	11	5	0	.688	340	281	Dallas	13	3	0	.813	409	243		
Buffalo*	11	5	0	.688	381	283	Philadelphia*	11	5	0	.688	354	245		
Indianapolis	9	7	0	.563	216	302	Washington*	9	7	0	.563	300	255		
N.Y. Jets	4	12	0	.250	220	315	N.Y. Giants	6	10	0	.375	306	367		
New England	2	14	0	.125	205	363	Phoenix	4	12	0	.250	243	332		
Central Division	1						Central Division								
	W	L	T	Pct.	Pts.	OP		W	L	T	Pct.	Pts.	OP		
Pittsburgh#	11	5	0	.688	299	225	Minnesota	11	5	0	.688	374	249		
Houston*	10	6	0	.625	352	258	Green Bay	9	7	0	.563	276	296		
Cleveland	7	9	0	.438	272	275	Tampa Bay	5	11	0	.313	267	365		
Cincinnati	5	11	0	.313	274	364	Chicago	5	11	0	.313	295	361		
Western Division	n						Detroit	5	11	0	.313	273	332		
	W	L	T	Pct.	Pts.	OP	Western Divisio	n							
San Diego	11	5	0	.688				W		T		Pts.	OP		
Kansas City*	10	6	0	.625	348	282	San Francisco#	14	2	0	.875	431	236		
Denver	8	8	0	.500	262	329	New Orleans*	12	4	0	.750	330	202		
L.A. Raiders	7	9	0	.438	249	281	Atlanta	6	10	0	.375	327	414		
Seattle	2	14	0	.125	140	312	L.A. Rams	6	10	0	.375	313	383		

"Wild Card qualifier for playoffs: #Top playoff seed in conference
Pittsburgh was top playoff seed, and Miami was second playoff seed
ahead of San Diego, based on conference record (10-2 to Dolphins' 9-3 to Chargers' 9-5). Miami finished ahead of Buffalo based
on better conference record (9-3 to Bills' 7-5). Houston was second Wild Card based on head-to-head victory over Kansas City (10). Washington was third Wild Card based on
better conference record than Green Bay (7-5 to Packers' 6-6).
Tampa Bay finished ahead of Chicago and Chicago finished ahead
of Detroit based on better conference record (5-9 to Bears' 4-8 and

Lions' 3-9). Atlanta finished ahead of L.A. Rams based on better

record against common opponents (5-7 to Rams' 4-8). Wild Card playoffs: SAN DIEGO 17, Kansas City 0; BUFFALO 41, Houston 38 (OT)

Divisional playoffs: Buffalo 24, PITTSBURGH 3; MIAMI 31, San Diego 0

AFC Championship: Buffalo 29, MIAMI 10

Wild Card playoffs: Washington 24, MINNESOTA 7; Philadelphia 36, NEW ORLEANS 20

Divisional playoffs: SAN FRANCISCO 20, Washington 13;

DALLAS 34, Philadelphia 10

NFC Championship: Dallas 30, SAN FRANCISCO 20 Super Bowl XXVII: Dallas (NFC) 52, Buffalo (AFC) 17 at Rose Bowl; Pasadena, Calif.

### Playoff Seeds

AFC	NFC
Pittsburgh	1. San Francisco
2. Miami	2. Dallas
<ol><li>San Diego</li></ol>	<ol><li>Minnesota</li></ol>
4. Buffalo	4. New Orleans
<ol><li>Houston</li></ol>	<ol><li>Philadelphia</li></ol>
<ol><li>Kansas City</li></ol>	<ol><li>Washington</li></ol>

### 1991

	AMERICAN CON	FER	REN(	CE				NATIONAL CON	IFER	ENC	Ε				
	Eastern Division							Eastern Division	1						
)		W	L	T	Pct.	Pts.	OP		W	L	T	Pct.	Pts.	OP	
3	Buffalo#	13	3	0	.813	458	318	Washington#	14	2	0	.875	485	224	
5	N.Y. Jets*	8	8	0	.500	314	293	Dallas*	11	5	0	.688	342	310	
5	Miami	8		0	.500	343	349	Philadelphia	10	6	0	.625	285	244	
1	New England	6	10	0	.375	211	305	N.Y. Giants	8	8	0	.500	281	297	
2	Indianapolis	1	15	0	.063	143	381	Phoenix	4	12	0	.250	196	344	
	Central Division							Central Division	1						
)		W	L	Τ	Pct.	Pts.	OP		W	L	T	Pct.	Pts.	OP	
)	Houston	11	5	0	.688	386	251	Detroit	12	4	0	.750	339	295	
ò	Pittsburgh	7	9	0	.438	292	344	Chicago*	11	5	0	.688	299	269	
5	Cleveland	6	10	0	.375	293	298	Minnesota	8	8	0	.500	301	306	
П	Cincinnati	3	13	0	.188	263	435	Green Bay	4	12	0	.250	273	313	
2	Western Division	1						Tampa Bay	3	13	0	.188	199	365	
		W	L	T	Pct.	Pts.	OP	Western Divisio	n						
)	Denver	12	4	0	.750	304	235		W	L	T	Pct.	Pts.	OP	
5	Kansas City*	10	6	0	.625	322	252	New Orleans	11	5	0	.688	341	211	
2	L.A. Raiders*	9	7	0	.563	298	297	Atlanta*	10	6	0	.625	361	338	
!	Seattle	7	9	0	.438	276	261	San Francisco	10	6	0	.625	393	239	
3	San Diego	4	12	0	.250	274	342	L.A. Rams	3	13	0	.188	234	390	

"Wild Card qualifier for playoffs: #Top playoff seed in conference N.Y. Jets finished ahead of Miami based on head-to-head sweep (2-0). Chicago was first Wild Card based on better conference record than Dallas (9-3 to Cowboys' 8-4). Atlanta finished ahead of San Francisco based on head-to-head sweep (2-0), and was third Wild Card ahead of Philadelphia based on better conference record (7-5 to Eagles' 6-6).

Wild Card playoffs: KANSAS CITY 10, L.A. Raiders 6; HOUSTON 17, N.Y. Jets 10

Divisional playoffs: DENVER 26, Houston 24; BUFFALO 37, Kansas City 14

AFC Championship: BUFFALO 10, Denver 7 Wild Card playoffs: Atlanta 27, NEW ORLEANS 20; Dallas 17, CHICAGO 13

Divisional playoffs: WASHINGTON 24, Atlanta 7; DETROIT 38, Dallas 6

NFC Championship: WASHINGTON 41, Detroit 10 Super Bowl XXVI: Washington (NFC) 37, Buffalo (AFC) 24 at Hubert H. Humphrey Metrodome; Minneapolis, Minn.

,	
AFC	NFC
1. Buffalo	1. Washington
2. Denver	2. Detroit
3. Houston	<ol><li>New Orleans</li></ol>
<ol><li>Kansas City</li></ol>	4. Chicago
5. L.A. Raiders	5. Dallas
6. N.Y. Jets	6. Atlanta





San Diego

Denver

Marchan Confedence   Marchan	1990														1989		
Buffalo#   13   3   3   0   813   428   263   N.Y. Glants   13   3   0   813   335   211   Buffalo   9   7   Miami   12   4   0   750   356   242   Philadelphia*   10   6   0   625   365   299   Indianapolis   8   8   N.Y. Jets   6   10   0   375   295   345   Dallas   7   9   0   438   244   308   New England   1   15   0   0.63   318   345   Dallas   7   9   0   438   244   308   New England   5   11   0   313   268   396   N.Y. Jets   4   12	AMERICAN CON	NFEF	REN	CE				NATIONAL CON	FER	ENC	Ε				AMERICAN CO	NFER	ENC
Buffalo#   13   3   0   .813   428   263   N.Y. Giants   13   3   0   .813   335   211   Buffalo   9   7   Miami*   12   4   0   .750   336   242   Philadelphia*   10   6   0   .625   396   299   Indianapolis   8   8   Indianapolis   7   9   0   .438   281   353   Washington*   10   6   0   .625   391   301   Miami   8   8   N.Y. Jets   6   10   0   .375   295   345   Dallas   7   9   0   .438   244   308   New England   1   15   0   .063   181   446   Phoenix   5   11   0   .313   268   396   N.Y. Jets   4   12   Central Division	Eastern Division	n						Eastern Division	1						Eastern Divisio	n	
Miamir		W	L	T	Pct.	Pts.	OP		W	L	T	Pct.	Pts.	0P		W	L
Indianapolis   7	Buffalo#	13	3	0	.813	428	263	N.Y. Giants	13	3	0	.813	335	211	Buffalo	9	7
N.Y. Jels 6 10 0 .375 295 345 Dallas 7 9 0 .438 244 308 New England 5 11 New England 1 15 0 .063 181 446 Phoenix 5 11 0 .313 268 396 N.Y. Jels 4 12 Central Division W L T Pct. Pts. OP Cincinnatil 9 7 7 0 .563 360 352 Chicago 11 5 0 .688 348 280 Cleveland 9 6 Houston* 9 7 0 .563 360 352 Chicago 11 5 0 .688 348 280 Cleveland 9 6 Houston* 9 7 0 .563 292 240 Detroit 6 10 0 .375 264 367 Houston* 9 7 0 .563 292 240 Detroit 6 10 0 .375 373 413 Pittsburgh* 9 7 Cleveland 3 13 0 .188 228 462 Green Bay 6 10 0 .375 271 347 Clincinnati 8 8 Western Division Western Division Western Division Western Division 1 Western Division Western Division 1 Denote 1 To the North Pot. Pts. OP Denver# 11 5 0 Denver# 11 5 0 Denver# 11 5 5 Denver# 11 5 5 Denver# 11 5	Miami*	12	4	0	.750	336	242	Philadelphia*	10	6	0	.625	396	299	Indianapolis	8	8
New England	Indianapolis	7	9	0	.438	281	353	Washington*	10	6	0	.625	381	301	Miami	8	8
Central Division	N.Y. Jets	6	10	0	.375	295	345	Dallas	7	9	0	.438	244	308	New England	5	11
Variable   Variable	New England	1	15	0	.063	181	446	Phoenix	5	11	0	.313	268	396	N.Y. Jets	4	12
Cincinnati	Central Division	1						Central Division					Central Divisio	n			
Houston* 9   7   0   263   307   Tampa Bay 6   10   0   2.375   264   367   Houston* 9   7   Pittsburgh* 9   7   0   2.663   292   240   Defroit 6   10   0   2.375   373   413   Pittsburgh* 9   7   7   Cleveland 3   13   0   218   228   462   Green Bay 6   10   0   2.375   373   413   Pittsburgh* 9   7   7   7   7   7   7   7   7   7		W	L	T	Pct.	Pts.	OP		W	L	T	Pct.	Pts.	0P		W	L
Pittsburgh	Cincinnati	9	7	0	.563	360	352	Chicago	11	5	0	.688	348	280	Cleveland	9	6
Cleveland   3   13   0   188   228   462   Green Bay   6   10   0   3.75   271   347   Cincinnati   8   8   Western Division   W   L T   Pct. Pts.   OP   Western Division   Western Division   Western Division   W   L T   Pct. Pts.   OP   Denver#   11   5	Houston*	9	7	0	.563	405	307	Tampa Bay	6	10	0	.375	264	367	Houston*	9	7
Western Division         W         L         T         Pct.         Pts.         OP Western Division         Western Division         W         L         T         Pct.         Pts.         OP Usern         W         L         T         Pct.         Pts.         OP Userner#         Denver#         11         5	Pittsburgh	9	7	0	.563	292	240	Detroit	6	10	0	375	373	413	Pittsburah*	9	7
W         L         T         Pct. Pts. OP         Western Division         W         L         W         L         T         Pct. Pts. OP         Denver#         11         5									-	10	-	1010	0,0				
L.A. Raiders 12 4 0 .750 337 268 W. L. T. Pct. Pts. OP Denver# 11 5	Cleveland	3	13	0	.188	228	462	Green Bay	6		0					8	8
E 1 1 0 1 1 0 1 0 0 0 1 E 1 0 1 0 0 0 1 E 1 0 1 0		-	13	0	.188	228	462	,	-	10	-	.375	271	347	Cincinnati	0	8
Kansas City* 11 5 0 .688 369 257   San Francisco# 14 2 0 .875 353 239   Kansas City 8 7		n						Minnesota	6	10	-	.375	271	347	Cincinnati	on	Ü
	Western Divisio	n W	L	T	Pct.	Pts.	OP	Minnesota	6 n	10	-	.375 .375	271 351	347 326	Cincinnati Western Division	on W 11	L 5
Seattle 9 7 0 .563 306 286 New Orleans* 8 8 0 .500 274 275 L.A. Raiders 8 8	Western Divisio	n W 12	L 4	T 0	Pct.	Pts. 337	OP 268	Minnesota Western Division	6 n W	10 10	0 T	.375 .375 Pct.	271 351 Pts.	347 326 OP	Cincinnati Western Division Denver#	on W 11	L 5

\*Wild Card qualifier for playoffs; #Top playoff seed in conference Cincinnati finished ahead of Houston and Pittsburgh based on best head-to-head record (3-1 to Oilers' 2-2 to Steelers' 1-3). Houston was Wild Card based on better conference record (8-4) than Seattle (7-5) and Pittsburgh (6-6). Philadelphia finished ahead of Washington based on better division record (5-3 to Redskins' 4-4). Tampa Bay was second in NFC Central based on best head-

L.A. Rams

Atlanta

5 11 0 .313 345 412

5 11 0 .313 348 365

to-head record (5-1) against Detroit (2-4), Green Bay (3-3), and Minnesota (2-4). Detroit finished third based on best net division points (minus 8) against Green Bay (minus 40). Green Bay finished ahead of Minnesota based on better conference record (5-7 to Vikings' 4-8). The L.A. Rams finished ahead of Atlanta based on net points in division (plus 1 to Falcons' minus 31).

Wild Card playoffs: MIAMI 17, Kansas City 16; CINCINNATI 41, Houston 14

6 10 0 .375 315 281

5 11 0 .313 331 374

Divisional playoffs: BUFFALO 44, Miami 34;

L.A. RAIDERS 20, Cincinnati 10

AFC Championship: BUFFALO 51, L.A. Raiders 3 Wild Card playoffs: Washington 20, PHILADELPHIA 6;

CHICAGO 16, New Orleans 6

Divisional playoffs: SAN FRANCISCO 28, Washington 10;

N.Y. GIANTS 31, Chicago 3

NFC Championship: N.Y. Giants 15, SAN FRANCISCO 13 Super Bowl XXV: N.Y. Giants (NFC) 20, Buffalo (AFC) 19

at Tampa Stadium; Tampa, Fla.

### Playoff Seeds

AFC	NFC
1. Buffalo	1. San Francisco
2. L.A. Raiders	2. N.Y. Giants
<ol><li>Cincinnati</li></ol>	3. Chicago
4. Miami	<ol> <li>Philadelphia</li> </ol>
<ol><li>Kansas City</li></ol>	<ol><li>Washington</li></ol>
6. Houston	<ol><li>New Orleans</li></ol>

.,0,													
AMERICAN CONFE	REN	CE				NATIONAL CONFERENCE							
Eastern Division						Eastern Division	1						
V	L	T	Pct.	Pts.	OP		W	L	T	Pct.	Pts.	0P	
Buffalo	7	0	.563	409	317	N.Y. Giants	12	4	0	.750	348	252	
Indianapolis 8	8	0	.500	298	301	Philadelphia*	11	5	0	.688	342	274	
Miami 8	8	0	.500	331	379	Washington	10	6	0	.625	386	308	
New England 5	11	0	.313	297	391	Phoenix	5	11	0	.313	258	377	
N.Y. Jets	12	0	.250	253	411	Dallas	1	15	0	.063	204	393	
Central Division					Central Division								
V	L	T	Pct.	Pts.	OP		W	L	T	Pct.	Pts.	0P	
Cleveland	6	1	.594	334	254	Minnesota	10	6	0	.625	351	275	
Houston*	7	0	.563	365	412	Green Bay	10	6	0	.625	362	356	
Pittsburgh*	7	0	.563	265	326	Detroit	7	9	0	.438	312	364	
Cincinnati 8	8	0	.500	404	285	Chicago	6	10	0	.375	358	377	
Western Division						Tampa Bay	5	11	0	.313	320	419	
V	L	T	Pct.	Pts.	OP	Western Division	n						
Denver# 11	5	0	.688	362	226		W	L	T	Pct.	Pts.	0P	
Kansas City 8	7	1	.531	318	286	San Francisco#	14	2	0	.875	442	253	
L.A. Raiders 8	8	0	.500	315	297	L.A. Rams*	11	5	0	.688	426	344	
Seattle	9	0	.438	241	327	New Orleans	9	7	0	.563	386	301	
San Diego 6	10	0	.375	266	290	Atlanta	3	13	0	.188	279	437	

\*Wild Card qualifier for playoffs; #Top playoff seed in conference Indianapolis finished ahead of Miami based on better conference record (7-5 vs. Dolphins' 6-8). Houston finished ahead of Pittsburgh based on head-to-head sweep (2-0). The L.A. Rams did not play San Francisco in the divisional playoffs because, from 1970-1989, two teams from the same division could not meet prior to the conference championship game. Philadelphia was first Wild Card ahead of L.A. Rams based on better record against common opponents (7-3 to Rams' 5-4). Minnesota finished ahead of Green Bay based on better division record

(6-2 vs. Packers' 5-3). Wild Card playoff: Pittsburgh 26, HOUSTON 23 (OT) Divisional playoffs: CLEVELAND 34, Buffalo 30;

DENVER 24, Pittsburgh 23

AFC Championship: DENVER 37, Cleveland 21 Wild Card playoff: L.A. Rams 21, PHILADELPHIA 7 Divisional playoffs: L.A. Rams 19, N.Y. GIANTS 13 (OT);

SAN FRANCISCO 41, Minnesota 13

NFC Championship: SAN FRANCISCO 30, L.A. Rams 3 Super Bowl XXIV: San Francisco (NFC) 55, Denver (AFC) 10 at Louisiana Superdome; New Orleans, La.





#### 1988

AMEDICAN CON	rrr	TNI/	٦.				NATIONAL CONFEDENCE								
AMERICAN CON		EIW	٦Ľ				NATIONAL CONFERENCE								
Eastern Division			_				Eastern Division			_					
	W	_		Pct.				W	_	T		Pts.			
Buffalo	12	4			329		Philadelphia	10	6	0		379			
Indianapolis	9	7	0	.563	354	315	N.Y. Giants	10	6	0	.625	359	304		
New England	9	7	0	.563	250	284	Washington	7	9	0	.438	345	387		
N.Y. Jets	8	7	1	.531	372	354	Phoenix	7	9	0	.438	344	398		
Miami	6	10	0	.375	319	380	Dallas	3	13	0	.188	265	381		
Central Division							Central Division								
	W	L	Τ	Pct.	Pts.	OP		W	L	T	Pct.	Pts.	OP		
Cincinnati#	12	4	0	.750	448	329	Chicago#	12	4	0	.750	312	215		
Cleveland*	10	6	0	.625	304	288	Minnesota*	11	5	0	.688	406	233		
Houston*	10	6	0	.625	424	365	Tampa Bay	5	11	0	.313	261	350		
Pittsburgh	5	11	0	.313	336	421	Detroit	4	12	0	.250	220	313		
Western Division	1						Green Bay	4	12	0	.250	240	315		
	W	L	Τ	Pct.	Pts.	OP	Western Divisio	n							
Seattle	9	7	0	.563	339	329		W	L	T	Pct.	Pts.	0P		
Denver	8	8	0	.500	327	352	San Francisco	10	6	0	.625	369	294		
L.A. Raiders	7	9	0	.438	325	369	L.A. Rams*	10	6	0	.625	407	293		
San Diego	6	10	0	.375	231	332	New Orleans	10	6	0	.625	312	283		
Kansas City	4	11	1	.281	254	320	Atlanta	5	11	0	.313	244	315		
•							I								

\*Wild Card qualifier for playoffs; #Top playoff seed in conference Cincinnati was top playoff seed ahead of Buffalo based on head-tohead victory (1-0). Indianapolis finished ahead of New England based on better record against common opponents (7-5 to Patriots' 6-6). Cleveland finished ahead of Houston based on better division record (4-2 to Oilers' 3-3). Houston did not play Cincinnati, and Minnesota did not play Chicago in the divisional playoffs because, from 1970-1989, two teams from the same division could not meet prior to the conference championship game. Philadelphia finished first in NFC East based on head-to-head sweep of N.Y. Giants (2-0). Washington finished third in NFC East based on better division record (4-4) than Phoenix (3-5). Detroit finished fourth in NFC Central based on head-tohead sweep of Green Bay (2-0). San Francisco finished first in NFC West based on better head-to-head record (3-1) against L.A. Rams (2-2) and New Orleans (1-3). San Francisco finished with second playoff seed ahead of Philadelphia based on better record against common opponents (5-3 to Eagles' 5-4). L.A. Rams finished second in NFC West based on better division record (4-2) than New Orleans (3-3) and earned Wild-Card position based on better conference record (8-4) than N.Y. Giants (9-5) and New Orleans (6-6).

Wild Card playoff: Houston 24, CLEVELAND 23 Divisional playoffs: CINCINNATI 21, Seattle 13;

BUFFALO 17, Houston 10

AFC Championship: CINCINNATI 21, Buffalo 10 Wild Card playoff: MINNESOTA 28, L.A. Rams 17 Divisional playoffs: CHICAGO 20, Philadelphia 12; SAN FRANCISCO 34, Minnesota 9

NFC Championship: San Francisco 28, CHICAGO 3

Super Bowl XXIII: San Francisco (NFC) 20, Cincinnati (AFC) 16 at Joe Robbie Stadium; Miami, Fla.

1987

1987															
AMERICAN CON	IFER	EN(	CE				NATIONAL CONFERENCE								
Eastern Division	1						Eastern Division	1							
	W	L	T	Pct.	Pts.	OP		W	L	T	Pct.	Pts.	OP		
Indianapolis	9	6	0	.600	300	238	Washington	11	4	0	.733	379	285		
New England	8	7	0	.533	320	293	Dallas	7	8	0	.467	340	348		
Miami	8	7	0	.533	362	335	St. Louis	7	8	0	.467	362	368		
Buffalo	7	8	0	.467	270	305	Philadelphia	7	8	0	.467	337	380		
N.Y. Jets	6	9	0	.400	334	360	N.Y. Giants	6	9	0	.400	280	312		
Central Division							Central Division								
	W	L	Τ	Pct.	Pts.	OP		W	L	T	Pct.	Pts.	0P		
Cleveland	10	5	0	.667	390	239	Chicago	11	4	0	.733	356	282		
Houston*	9	6	0	.600	345	349	Minnesota*	8	7	0	.533	336	335		
Pittsburgh	8	7	0	.533	285	299	Green Bay	5	9	1	.367	255	300		
Cincinnati	4	11	0	.267	285	370	Tampa Bay	4	11	0	.267	286	360		
Western Division	n						Detroit	4	11	0	.267	269	384		
	W	L	Τ	Pct.	Pts.	OP	Western Divisio	n							
Denver#	10	4	1	.700	379	288		W	L	T	Pct.	Pts.	OP		
Seattle*	9	6	0	.600	371	314	San Francisco#	13	2	0	.867	459	253		
San Diego	8	7	0	.533	253	317	New Orleans*	12	3	0	.800	422	283		
L.A. Raiders	5	10	0	.333	301	289	L.A. Rams	6	9	0	.400	317	361		
Kansas City	4	11	0	.267	273	388	Atlanta	3	12	0	.200	205	436		

"Wild Card qualifier for playoffs: #Top playoff seed in conference
New England finished ahead of Miami based on head-to-head sweep
(2-0). Houston was first Wild Card ahead of Seattle based on better conference record (7-4 to Seahawks' 5-6). Chicago was second
playoff seed ahead of Washington based on better
conference record (9-2 to Redskins' 9-3). Dallas finished ahead of
St. Louis and Philadelphia based on better division record (4-4 to
Cardinals' 3-5 and Eagles' 3-5). St. Louis finished ahead of
Philadelphia based on better conference record (7-7 to Eagles'
4-7). Tampa Bay finished ahead of Detroit based on better
division record (3-4 to Lions' 2-5).

Wild Card playoff: HOUSTON 23, Seattle 20 (OT) Divisional playoffs: CLEVELAND 38, Indianapolis 21; DENVER 34, Houston 10

AFC Championship: DENVER 38, Cleveland 33 Wild Card playoff: Minnesota 44, NEW ORLEANS 10 Divisional playoffs: Minnesota 36, SAN FRANCISCO 24; Washington 21, CHICAGO 17

NFC Championship: WASHINGTON 17, Minnesota 10 Super Bowl XXII: Washington (NFC) 42, Denver (AFC) 10 at San Diego Jack Murphy Stadium; San Diego, Calif.

Note: 1987 regular season was reduced from 16 to 15 games for each team due to players' strike.





1700														U
AMERICAN CON	IFER	RENO	CE				NATIONAL CON	FER	ENC	Έ				A
Eastern Division							Eastern Division	1						E
	W	L	T	Pct.	Pts.	OP		W	L	T	Pct.	Pts.	OP	ı
New England	11	5	0	.688	412	307	N.Y. Giants#	14	2	0	.875	371	236	Ν
N.Y. Jets*	10	6	0	.625	364	386	Washington*	12	4	0	.750	368	296	N
Miami	8	8	0	.500	430	405	Dallas	7	9	0	.438	346	337	N
Buffalo	4	12	0	.250	287	348	Philadelphia	5	10	1	.344	256	312	Ir
Indianapolis	3	13	0	.188	229	400	St. Louis	4	11	1	.281	218	351	В
Central Division							Central Division							C
	W	L	T	Pct.	Pts.	OP		W	L	T	Pct.	Pts.	OP	ı
Cleveland#	12	4	0	.750	391	310	Chicago	14	2	0	.875	352	187	C
Cincinnati	10	6	0	.625	409	394	Minnesota	9	7	0	.563	398	273	C
Pittsburgh	6	10	0	.375	307	336	Detroit	5	11	0	.313	277	326	Р
Houston	5	11	0	.313	274	329	Green Bay	4	12	0	.250	254	418	Н
Western Division	1						Tampa Bay	2	14	0	.125	239	473	V
	W	L	T	Pct.	Pts.	OP	Western Divisio	n						ı
Denver	11	5	0	.688	378	327		W	L	T	Pct.	Pts.	OP	L
Kansas City*	10	6	0	.625	358	326	San Francisco	10	5	1	.656	374	247	D
Seattle	10	6	0	.625	366	293	L.A. Rams*	10	6	0	.625	309	267	S
L.A. Raiders	8	8	0	.500	323	346	Atlanta	7	8	1	.469	280	280	S
San Diego	4	12	0	.250	335	396	New Orleans	7	9	0	.438	288	287	K
							1							ı

Wild Card qualifier for playoffs: #Top playoff seed in conference Denver was second playoff seed ahead of New England based on head-to-head victory (1-0). N.Y. Jets were first Wild Card based on better conference record (8-4) than Kansas City (9-5), Seattle (7-5), and Cincinnati (7-5). Kansas City was second Wild Card based on better conference record (9-5) than Seattle (7-5) and Cincinnati (7-5). N.Y. Giants were top playoff seed based on better conference record than Chicago (11-1 to Bears' 10-2). Washington did not play the N.Y. Giants in the divisional playoffs because, from 1970-1989, two teams from the same division could not meet prior to the conference championship game.

Wild Card playoff: N.Y. JETS 35, Kansas City 15 Divisional playoffs: CLEVELAND 23, N.Y. Jets 20 (2 OT); DENVER 22, New England 17

AFC Championship: Denver 23, CLEVELAND 20 (OT) Wild Card playoff: WASHINGTON 19, L.A. Rams 7 Divisional playoffs: Washington 27, CHICAGO 13

N.Y. GIANTS 49, San Francisco 3 NFC Championship: N.Y. GIANTS 17, Washington 0 Super Bowl XXI: N.Y. Giants (NFC) 39, Denver (AFC) 20 at Rose Bowl; Pasadena, Calif. 11005

AMERICAN CONFERENCE						NATIONAL CONFERENCE						
Eastern Division						Eastern Division						
W	L	T	Pct.	Pts.	OP		W	L	T	Pct.	Pts.	0P
12	4	0	.750	428	320	Dallas	10	6	0	.625	357	333
11	5	0	.688	393	264	N.Y. Giants*	10	6	0	.625	399	283
11	5	0	.688	362	290	Washington	10	6	0	.625	297	312
5	11	0	.313	320	386	Philadelphia	7	9	0	.438	286	310
2	14	0	.125	200	381	St. Louis	5	11	0	.313	278	414
Central Division						Central Division						
W	L	T	Pct.	Pts.	OP		W	L	T	Pct.	Pts.	0P
8	8	0	.500	287	294	Chicago#	15	1	0	.938	456	198
7	9	0	.438	441	437	Green Bay	8	8	0	.500	337	355
7	9	0	.438	379	355	Minnesota	7	9	0	.438	346	359
5	11	0	.313	284	412	Detroit	7	9	0	.438	307	366
Western Division						Tampa Bay	2	14	0	.125	294	448
W	L	T	Pct.	Pts.	OP	Western Division						
12	4	0	.750	354	308		W	L	T	Pct.	Pts.	0P
11	5	0	.688	380	329	L.A. Rams	11	5	0	.688	340	277
8	8	0	.500	349	303	San Francisco*	10	6	0	.625	411	263
8	8	0	.500	467	435	New Orleans	5	11	0	.313	294	401
6	10	0	.375	317	360	Atlanta	4	12	0	.250	282	452
	W 12 11 11 5 2 W 8 7 7 5 W 12 11 8 8	W L L 8 8 8 7 9 7 9 9 11 12 4 11 5 11 5 11 5 11 1 5 11 1 5 1 1 1 1	W L T 12 4 0 11 5 0 11 5 0 5 11 0 2 14 0  W L T 8 8 0 7 9 0 7 9 0 5 11 0 W L T 0 0 11 5 0 0 12 4 0	W L T Pct. 12 4 0 .750 11 5 0 .688 11 5 0 .688 5 11 0 .313 2 14 0 .125 W L T Pct. 8 8 0 .500 7 9 0 .438 7 9 0 .438 7 9 0 .438 7 9 0 .313 W L T Pct. 12 4 0 .750 11 5 0 .688 8 8 0 .500 8 8 8 0 .500	W L T Pct. Pts. 12 4 0 .750 428 11 5 0 .688 393 11 5 0 .688 362 5 11 0 .313 320 2 14 0 .125 200 W L T Pct. Pts. 8 8 0 .500 287 7 9 0 .438 441 7 9 0 .438 379 5 11 0 .313 284 W L T Pct. Pts. 12 4 0 .750 384 11 5 0 .688 380 8 8 0 .500 349 8 8 8 0 .500 349	W L T Pct. Pts. OP 12 4 0 750 428 320 11 5 0 688 393 264 11 5 0 688 362 290 5 11 0 313 320 386 2 14 0 125 200 381  W L T Pct. Pts. OP 8 8 0 500 287 294 7 9 0 438 411 437 7 9 0 438 379 355 5 0 438 379 355 W L T Pct. Pts. OP 10 313 284 412	W L T Pct. Pts. OP   Dallas   Dallas	W	March   Color   Color   March   Color   March   Marc		March   Mar	Bastem Division     California   Californi

\*Wild Card qualifier for playoffs; #Top playoff seed in conference L.A. Raiders were top playoff seed ahead of Miami based on better record against common opponents (5-1 to 4-2). N.Y. Jets were first Wild Card based on better conference record (9-3) than New England (8-4) and Denver (8-4). New England was second Wild Card ahead of Denver based on better record against common opponents (4-2 to Broncos' 3-3). Cincinnati finished ahead of Pittsburgh based on head-to-head sweep (2-0). Seattle finished ahead of San Diego based on head-to-head sweep (2-0). Dallas finished ahead of N.Y. Giants and Washington based on better head-to-head record (4-0 to Giants' 1-3 and Redskins' 1-3). N.Y. Giants were first Wild Card based on better conference record (8-4) than San Francisco (7-5) and Washington (6-6). San Francisco was second Wild Card based on head-to-head victory over Washington (1-0). Minnesota finished ahead of Detroit based on better division record (3-5 to Lions' 2-6).

Wild Card playoff: New England 26, N.Y. JETS 14
Divisional playoffs: MIAMI 24, Cleveland 21;
New England 27, L.A. RAIDERS 20
AFC Championship: New England 31, MIAMI 14
Wild Card playoff: N.Y. GIANTS 17, San Francisco 3
Divisional playoffs: L.A. RAMS 20, Dallas 0;
CHICAGO 21, N.Y. Giants 0

NFC Championship: CHICAGO 24, L.A. Rams 0 Super Bowl XX: Chicago (NFC) 46, New England (AFC) 10 at Louisiana Superdome; New Orleans, La.





1	Q	Ω	1

AMERICAN CO	NFER	EN	CE				NATIONAL CON	FER	ENC	Ε			
Eastern Divisio	n						Eastern Division	1					
	W	L	T	Pct.	Pts.	OP		W	L	T	Pct.	Pts.	OP
Miami#	14	2	0	.875	513	298	Washington	11	5	0	.688	426	310
New England	9	7	0	.563	362	352	N.Y. Giants*	9	7	0	.563	299	301
N.Y. Jets	7	9	0	.438	332	364	St. Louis	9	7	0	.563	423	345
Indianapolis	4	12	0	.250	239	414	Dallas	9	7	0	.563	308	308
Buffalo	2	14	0	.125	250	454	Philadelphia	6	9	1	.406	278	320
Central Division	1						Central Division						
	W	L	Τ	Pct.	Pts.	OP		W	L	T	Pct.	Pts.	OP
Pittsburgh	9	7	0	.563	387	310	Chicago	10	6	0	.625	325	248
Cincinnati	8	8	0	.500	339	339	Green Bay	8	8	0	.500	390	309
Cleveland	5	11	0	.313	250	297	Tampa Bay	6	10	0	.375	335	380
Houston	3	13	0	.188	240	437	Detroit	4	11	1	.281	283	408
Western Divisio	n						Minnesota	3	13	0	.188	276	484
	W	L	Τ	Pct.	Pts.	OP	Western Divisio	n					
Denver	13	3	0	.813	353	241		W	L	T	Pct.	Pts.	OP
Seattle*	12	4	0	.750	418	282	San Francisco#	15	1	0	.938	475	227
L.A. Raiders*	11	5	0	.688	368	278	L.A. Rams*	10	6	0	.625	346	316
Kansas City	8	8	0	.500	314	324	New Orleans	7	9	0	.438	298	361
San Diego	7	9	0	.438			Atlanta						382

"Wild Card qualifier for playoffs; #Top playoff seed in conference N.Y. Giants finished ahead of St. Louis and Dallas based on best head-to-head record (3-1 to Cardinals' 2-2 and Cowboys' 1-3). St. Louis finished ahead of Dallas based on better division record (5-3 to Cowboys' 3-5).

Wild Card playoff: SEATTLE 13, L.A. Raiders 7
Divisional playoffs: MIAMI 31, Seattle 10;
Pittsburgh 24, DENVER 17
AFC Championship: MIAMI 45, Pittsburgh 28
Wild Card playoff: N.Y. Giants 16, L.A. RAMS 13
Divisional playoffs: SAN FRANCISCO 21, N.Y. Giants 10;

Chicago 23, WASHINGTON 19
NFC Championship: SAN FRANCISCO 23, Chicago 0
Super Bowl XIX: San Francisco (NFC) 38, Miami (AFC) 16
at Stanford Stadium; Stanford, Calif.

11983

1703													
AMERICAN COM	IFER	EN(	Œ				NATIONAL CON	FER	ENC	Ε			
Eastern Division	1						Eastern Division	1					
	W	L	T	Pct.	Pts.	OP		W	L	T	Pct.	Pts.	0P
Miami	12	4	0	.750	389	250	Washington#	14	2	0	.875	541	332
New England	8	8	0	.500	274	289	Dallas*	12	4	0	.750	479	360
Buffalo	8	8	0	.500	283	351	St. Louis	8	7	1	.531	374	428
Baltimore	7	9	0	.438	264	354	Philadelphia	5	11	0	.313	233	322
N.Y. Jets	7	9	0	.438	313	331	N.Y. Giants	3	12	1	.219	267	347
Central Division							Central Division						
	W	L	T	Pct.	Pts.	OP		W	L	T	Pct.	Pts.	OP
Pittsburgh	10	6	0	.625	355	303	Detroit	9	7	0	.563	347	286
Cleveland	9	7	0	.563	356	342	Green Bay	8	8	0	.500	429	439
Cincinnati	7	9	0	.438	346	302	Chicago	8	8	0	.500	311	301
Houston	2	14	0	.125	288	460	Minnesota	8	8	0	.500	316	348
Western Divisio	n						Tampa Bay	2	14	0	.125	241	380
	W	L	T	Pct.	Pts.	OP	Western Division	n					
L.A. Raiders#	12	4	0	.750	442	338		W	L	T	Pct.	Pts.	0P
Seattle*	9	7	0	.563	403	397	San Francisco	10	6	0	.625	432	293
Denver*	9	7	0	.563	302	327	L.A. Rams*	9	7	0	.563	361	344
San Diego	6	10	0	.375	358	462	New Orleans	8	8	0	.500	319	337
Kansas City	6	10	0	.375	386	367	Atlanta	7	9	0	.438	370	389

\*Wild Card qualifier for playoffs; #Top playoff seed in conference L.A. Raiders were top playoff seed ahead of Miami based on head-tohead victory (1-0). Seattle was first Wild Card ahead of Denver based on better division record (5-3 to Broncos' 3-5) after Cleveland was eliminated from three-way tie based on losing head-tohead to both Seattle and Denver. Seattle did not play the L.A. Raiders in the divisional playoffs because, from 1970-1989, two teams from the same division could not meet prior to the conference championship game. New England finished ahead of Buffalo based on head-to-head sweep (2-0). Baltimore finished ahead of N.Y. Jets based on better conference record (5-9 to Jets' 4-8). San Diego finished ahead of Kansas City based on head-to-head sweep (2-0). Green Bay finished ahead of Chicago based on better record against common opponents (4-4 to Bears' 3-5) after Minnesota was eliminated from three-way tie based on conference record (Chicago 7-7 and Green Bay 6-6 to Vikings' 4-8).

Wild Card playoff: SEATTLE 31, Denver 7
Divisional playoffs: Seattle 27, MIAMI 20;
L.A. RAIDERS 38, Pittsburgh 10
AFC Championship: L.A. RAIDERS 30, Seattle 14
Wild Card playoff: L.A. RAMS 24, DALLAS 17
Divisional playoffs: SAN FRANCISCO 24, Detroit 23;
WASHINGTON 51, L.A. Rams 7

NFC Championship: WASHINGTON 24, San Francisco 21 Super Bowl XVIII: L.A. Raiders (AFC) 38, Washington (NFC) 9 at Tampa Stadium; Tampa, Fla.





#### 1982

ct. Pts. OP
01. 115. 01
189 190 128
67 226 145
11 226 169
56 187 198
56 183 199
56 135 170
56 158 178
44 181 176
44 129 160
44 164 160
33 209 206
33 141 174
33 191 195
22 200 250

As the result of a 57-day players' strike, the 1982 NFL regular-season schedule was reduced from 16 weeks to nine. At the conclusion of the regular season, the NFL conducted a 16-team postseason Super Bowl Tournament. Eight teams from each conference were seeded 1-8 based on their records during the season.

#### #Top playoff seed in conference

Miami finished ahead of Cincinnati based on better conference record (6-1 to Bengals' 6-2). Pittsburgh finished ahead of San Diego based on better record against common opponents (3-1 to Chargers' 2-1) after N.Y. Jets were eliminated from three-way tie based on conference record (Pittsburgh and San Diego 5-3 to Jets' 2-3). Cleveland finished ahead of Buffalo and Seattle based on better conference record (4-3 to Bills' 3-3 to Seahawks' 3-5). Buffalo finished ahead of Seattle based on better conference record (3-3 to Seahawks' 3-5). Minnesota (4-1), Atlanta (4-3), St. Louis (5-4), Tampa Bay (3-3) seeds were determined by best won-lost record in conference games. Detroit finished ahead of New Orleans and the N.Y. Giants based on best conference record (4-4 to Saints' 3-5 to Giants' 3-5). New Orleans finished ahead of N.Y. Giants based on better record against common opponents (1-3 to Giants' 0-4). San Francisco finished ahead of Chicago, and Chicago finished ahead of Philadelphia, based on conference record (49ers' 2-3 to Bears' 2-5 to Eagles' 1-5).

First round playoff: MIAMI 28, New England 13;

L.A. RAIDERS 27, Cleveland 10;

N.Y. Jets 44, CINCINNATI 17;

San Diego 31, PITTSBURGH 28

Second round playoff: N.Y. Jets 17, L.A. RAIDERS 14;

MIAMI 34, San Diego 13

AFC Championship: MIAMI 14, N.Y. Jets 0

First round playoff: WASHINGTON 31, Detroit 7;

GREEN BAY 41, St. Louis 16; MINNESOTA 30, Atlanta 24;

DALLAS 30, Tampa Bay 17

Second round playoff: WASHINGTON 21, Minnesota 7;

DALLAS 37, Green Bay 26

NFC Championship: WASHINGTON 31, Dallas 17

Super Bowl XVII: Washington (NFC) 27, Miami (AFC) 17

at Rose Bowl; Pasadena, Calif.

#### 1981

. ,													
AMERICAN CON	FER	EN(	CE				NATIONAL CON	FER	ENC	Ε			
Eastern Division							Eastern Division	1					
	W	L	T	Pct.	Pts.	OP		W	L	T	Pct.	Pts.	OP
Miami	11	4	1	.719	345	275	Dallas	12	4	0	.750	367	277
N.Y. Jets*	10	5	1	.656	355	287	Philadelphia*	10	6	0	.625	368	221
Buffalo*	10	6	0	.625	311	276	N.Y. Giants*	9	7	0	.563	295	257
Baltimore	2	14	0	.125	259	533	Washington	8	8	0	.500	347	349
New England	2	14	0	.125	322	370	St. Louis	7	9	0	.438	315	408
Central Division							Central Division						
	W	L	T	Pct.	Pts.	OP		W	L	Τ	Pct.	Pts.	0P
Cincinnati#	12	4	0	.750	421	304	Tampa Bay	9	7	0	.563	315	268
Pittsburgh	8	8	0	.500	356	297	Detroit	8	8	0	.500	397	322
Houston	7	9	0	.438	281	355	Green Bay	8	8	0	.500	324	361
Cleveland	5	11	0	.313	276	375	Minnesota	7	9	0	.438	325	369
Western Division	1						Chicago	6	10	0	.375	253	324
	W	L	T	Pct.	Pts.	0P	Western Division	n					
San Diego	10	6	0	.625	478	390		W	L	T	Pct.	Pts.	0P
Denver	10	6	0	.625	321	289	San Francisco#	13	3	0	.813	357	250
Kansas City	9	7	0	.563	343	290	Atlanta	7	9	0	.438	426	355
Oakland	7	9	0	.438	273	343	Los Angeles	6	10	0	.375	303	351
Seattle	6	10	0	.375	322	388	New Orleans	4	12	0	.250	207	378

\*Wild Card qualifier for playoffs; #Top playoff seed in conference Baltimore finished ahead of New England based on head-to-head

sweep (2-0). San Diego finished ahead of Denver based on better division record (6-2 to Broncos' 5-3). Buffalo was second Wild Card based on head-to-head victory over Denver (1-0). Detroit finished ahead of Green Bay based on better record against common opponents (4-4 to Packers' 3-5).

Wild Card playoff: Buffalo 31, N.Y. JETS 27

Divisional playoffs: San Diego 41, MIAMI 38 (OT);

CINCINNATI 28, Buffalo 21

AFC Championship: CINCINNATI 27, San Diego 7 Wild Card playoff: N.Y. Giants 27, PHILADELPHIA 21

Divisional playoffs: DALLAS 38, Tampa Bay 0;

SAN FRANCISCO 38, N.Y. Giants 24

NFC Championship: SAN FRANCISCO 28, Dallas 27

Super Bowl XVI: San Francisco (NFC) 26, Cincinnati (AFC) 21

at Silverdome; Pontiac, Mich.





1980	Ì
------	---

1980													
AMERICAN CON	NFEF	EN	CE				NATIONAL CON	FER	ENC	Ε			
Eastern Division	ı						Eastern Division	1					
	W	L	T	Pct.	Pts.	OP		W	L	T	Pct.	Pts.	0P
Buffalo	11	5	0	.688	320	260	Philadelphia	12	4	0	.750	384	222
New England	10	6	0	.625	441	325	Dallas*	12	4	0	.750	454	311
Miami	8	8	0	.500	266	305	Washington	6	10	0	.375	261	293
Baltimore	7	9	0	.438	355	387	St. Louis	5	11	0	.313	299	350
N.Y. Jets	4	12	0	.250	302	395	N.Y. Giants	4	12	0	.250	249	425
Central Division	1						Central Division						
	W	L	Τ	Pct.	Pts.	OP		W	L	T	Pct.	Pts.	OP
Cleveland	11	5	0	.688	357	310	Minnesota	9	7	0	.563	317	308
Houston*	11	5	0	.688	295	251	Detroit	9	7	0	.563	334	272
Pittsburgh	9	7	0	.563	352	313	Chicago	7	9	0	.438	304	264
Cincinnati	6	10	0	.375	244	312	Tampa Bay	5	10	1	.344	271	341
Western Divisio	n						Green Bay	5	10	1	.344	231	371
	W	L	T	Pct.	Pts.	OP	Western Divisio	n					
San Diego#	11	5	0	.688	418	327		W	L	T	Pct.	Pts.	0P
Oakland*	11	5	0	.688	364	306	Atlanta#	12	4	0	.750	405	272
Kansas City	8	8	0	.500	319	336	Los Angeles*	11	5	0	.688	424	289
Denver	8	8	0	.500	310	323	San Francisco	6	10	0	.375	320	415
Seattle	4	12	0	.250	291	408	New Orleans	1	15	0	.063	291	487
							1						

\*Wild Card qualifier for playoffs; #Top playoff seed in conference San Diego was top playoff seed based on better conference record

than Cleveland and Buffalo (9-3 to Browns' 8-4 and Bills' 8-4). Cleveland was second playoff seed based on better record against common opponents (5-2 to Bills' 5-3). Cleveland finished ahead of Houston based on better conference record (8-4 to Oilers' 7-5). Oakland was first Wild Card based on better

conference record than Houston (9-3 to Oilers' 7-5). San Diego finished ahead of Oakland based on better net points in division games (plus 60 net points to Raiders' plus 37). Oakland did not play San Diego in the divisional playoffs because, from

1970-1989, two teams from the same division could not meet prior to the conference championship game. Kansas City finished ahead of Denver based on head-to-head sweep (2-0). Allanta was top playoff seed based on head-to-head victory over Philadelphia (1-0). Philadelphia finished ahead of Dallas based on better net points in division games (plus 84 net points to

Cowboys' plus 50). Minnesota finished ahead of Detroit based on better conference record (8-4 to Lions' 9-5). Tampa Bay finished ahead of Green Bay based on better head-to-head record (1-0-1 to Packers' (1-1-1).

Wild Card playoff: OAKLAND 27, Houston 7 Divisional playoffs: SAN DIEGO 20, Buffalo 14; Oakland 14, CLEVELAND 12

AFC Championship: Oakland 34, SAN DIEGO 27 Wild Card playoff: DALLAS 34, Los Angeles 13

Divisional playoffs: PHILADELPHIA 31, Minnesota 16; Dallas 30, ATLANTA 27

NFC Championship: PHILADELPHIA 20, Dallas 7

Super Bowl XV: Oakland (AFC) 27, Philadelphia (NFC) 10 at Louisiana Superdome; New Orleans, La.

#### 1979

Kansas City

1979													
AMERICAN CON	FER	EN	CE				NATIONAL CON	IFER	ENC	Ε			
Eastern Division							Eastern Division	n					
	W	L	T	Pct.	Pts.	OP		W	L	T	Pct.	Pts.	0P
Miami	10	6	0	.625	341	257	Dallas#	11	5	0	.688	371	313
New England	9	7	0	.563	411	326	Philadelphia*	11	5	0	.688	339	282
N.Y. Jets	8	8	0	.500	337	383	Washington	10	6	0	.625	348	295
Buffalo	7	9	0	.438	268	279	N.Y. Giants	6	10	0	.375	237	323
Baltimore	5	11	0	.313	271	351	St. Louis	5	11	0	.313	307	358
Central Division							Central Division	1					
	W	L	T	Pct.	Pts.	OP		W	L	T	Pct.	Pts.	0P
Pittsburgh	12	4	0	.750	416	262	Tampa Bay	10	6	0	.625	273	237
Houston*	11	5	0	.688	362	331	Chicago*	10	6	0	.625	306	249
Cleveland	9	7	0	.563	359	352	Minnesota	7	9	0	.438	259	337
Cincinnati	4	12	0	.250	337	421	Green Bay	5	11	0	.313	246	316
Western Division	1						Detroit	2	14	0	.125	219	365
	W	L	T	Pct.	Pts.	OP	Western Divisio	n					
San Diego#	12	4	0	.750	411	246		W	L	T	Pct.	Pts.	0P
Denver*	10	6	0	.625	289	262	Los Angeles	9	7	0	.563	323	309
Seattle	9	7	0	.563	378	372	New Orleans	8	8	0	.500	370	360
Oakland	9	7	0	563	365	337	Atlanta	6	10	0	375	300	388

"Wild Card qualifier for playoffs; #Top playoff seed in conference San Diego was top playoff seed based on head-to-head victory over Pittsburgh (1-0). Seattle finished ahead of Oakland based on head-to-head sweep (2-0). Dallas finished ahead of Philadelphia based on better conference record (10-2 to Eagles' 9-3). Philadelphia did not play Dallas in the divisional playoffs because, from 1970-1989, two teams from the same division could not meet prior to the conference championship game. Tampa Bay finished ahead of Chicago based on a better division record (6-2 to Bears' 5-3). Chicago was second Wild Card ahead of Washington based on better net points in all games (57 to Redskins' 53).

7 9 0 .438 238 262 San Francisco 2 14 0 .125 308 416

Wild Card playoff: HOUSTON 13, Denver 7 Divisional playoffs: Houston 17, SAN DIEGO 14; PITTSBURGH 34, Miami 14

AFC Championship: PITTSBURGH 27, Houston 13 Wild Card playoff: PHILADELPHIA 27, Chicago 17

Divisional playoffs: TAMPA BAY 24, Philadelphia 17; Los Angeles 21, DALLAS 19

NFC Championship: Los Angeles 9, TAMPA BAY 0 Super Bowl XIV: Pittsburgh (AFC) 31, Los Angeles (NFC) 19 at Rose Bowl; Pasadena, Calif.





#### 1978

AMERICAN CON	IFER	ENC	CE				NATIONAL CONFERENCE							
Eastern Division	ı						Eastern Division							
	W	L	T	Pct.	Pts.	OP		W	L	T	Pct.	Pts.	OP	
New England	11	5	0	.688	358	286	Dallas	12	4	0	.750	384	208	
Miami*	11	5	0	.688	372	254	Philadelphia*	9	7	0	.563	270	250	
N.Y. Jets	8	8	0	.500	359	364	Washington	8	8	0	.500	273	283	
Buffalo	5	11	0	.313	302	354	St. Louis	6	10	0	.375	248	296	
Baltimore	5	11	0	.313	239	421	N.Y. Giants	6	10	0	.375	264	298	
Central Division							Central Division							
	W	L	T	Pct.	Pts.	OP		W	L	T	Pct.	Pts.	OP	
Pittsburgh#	14	2	0	.875	356	195	Minnesota	8	7	1	.531	294	306	
Houston*	10	6	0	.625	283	298	Green Bay				.531			
Cleveland	8	8	0	.500	334	356	Detroit				.438			
Cincinnati	4	12	0	.250	252	284	Chicago							
Western Division	1						Tampa Bay	5	11	0	.313	241	259	
	W	L	T	Pct.	Pts.	OP	Western Division	1						
Denver	10	6	0	.625	282	198		W	L	T	Pct.	Pts.	OP	
Oakland	9	7	0	.563	311	283	Los Angeles#	12	4	0	.750	316	245	
Seattle	9	7	0	.563	345	358	Atlanta*	9			.563	240	290	
San Diego	9	7	0	.563	355	309	New Orleans	7	9	0	.438	281	298	
Kansas City	4	12	0	.250	243	327	San Francisco	2	14	0	.125	219	350	

\*Wild Card qualifier for playoffs; #Top playoff seed in conference New England finished ahead of Miami based on better division record (6-2 to Dolphins' 5-3). Buffalo finished ahead of Baltimore based on head-to-head sweep (2-0). Oakland finished ahead of Seattle and San Diego based on better record against common opponents (6-2 to Seahawks' 5-3 and Chargers' 4-4). Atlanta was first Wild Card ahead of Philadelphia based on better record against common opponents (5-2 to Eagles' 5-3). Houston did not play Pittsburgh, and Atlanta did not play Los Angeles in the divisional playoffs because, from 1970-1989, two teams from the same division could not meet prior to the conference championship game. Los Angeles was top playoff seed based on head-to-head victory over Dallas (1-0). St. Louis finished ahead of N.Y. Giants based on better division record (3-5 to Giants' 2-6). Minnesota finished ahead of Green Bay based on better head-tohead record (1-0-1). Detroit finished ahead of Chicago based on better division record (4-4 to Bears' 3-5).

Wild Card playoff: Houston 17, MIAMI 9

Divisional playoffs: Houston 31, NEW ENGLAND 14; PITTSBURGH 33, Denver 10

AFC Championship: PITTSBURGH 34, Houston 5 Wild Card playoff: ATLANTA 14, Philadelphia 13

Divisional playoffs: DALLAS 27, Atlanta 20; LOS ANGELES 34, Minnesota 10

NFC Championship: Dallas 28, LOS ANGELES 0 Super Bowl XIII: Pittsburgh (AFC) 35, Dallas (NFC) 31 at Orange Bowl; Miami, Fla.

#### 1977

1 / / /													
AMERICAN CON	FEF	REN	CE				NATIONAL CON	IFER	ENC	Έ			
Eastern Division							Eastern Division	n					
	W	L	T	Pct.	Pts.	OP		W	L	T	Pct.	Pts.	0P
Baltimore	10	4	0	.714	295	221	Dallas#	12	2	0	.857	345	212
Miami	10	4	0	.714	313	197	Washington	9	5	0	.643	196	189
New England	9	5	0	.643	278	217	St. Louis	7	7	0	.500	272	287
N.Y. Jets	3	11	0	.214	191	300	Philadelphia	5	9	0	.357	220	207
Buffalo	3	11	0	.214	160	313	N.Y. Giants	5	9	0	.357	181	265
Central Division							Central Division	1					
	W	L	Τ	Pct.	Pts.	OP		W	L	T	Pct.	Pts.	OP
Pittsburgh	9	5	0	.643	283	243	Minnesota	9	5	0	.643	231	227
Houston	8	6	0	.571	299	230	Chicago*	9	5	0	.643	255	253
Cincinnati	8	6	0	.571	238	235	Detroit	6	8	0	.429	183	252
Cleveland	6	8	0	.429	269	267	Green Bay	4	10	0	.286	134	219
Western Division	1						Tampa Bay	2	12	0	.143	103	223
	W	L	T	Pct.	Pts.	OP	Western Divisio	n					
Denver#	12	2	0	.857	274	148		W	L	T	Pct.	Pts.	OP
Oakland*	11	3	0	.786	351	230	Los Angeles	10			.714	302	146
San Diego	7	7	0	.500	222	205	Atlanta	7	7	0	.500	179	129
Seattle	5	9	0	.357	282	373	San Francisco	5	9	0	.357	220	260
Kansas City	2	12	0	.143	225	349	New Orleans	3	11	0	.214	232	336
I													

"Wild Card qualifier for playoffs; #Top playoff seed in conference Baltimore finished ahead of Miami based on better conference record (9-3 to Dolphins' 8-4). N.Y. Jets finished ahead of Buffalo based on better point-differential in head-to-head competition (1 point). Housion finished ahead of Cincinnati based on better point-differential in head-to-head competition (2 points). Oakland did not play Denver in the divisional playoffs because, from 1970-1989, two teams from the same division could not meet prior to the conference championship game. Minnesota finished ahead of Chicago based on better point-differential in head-to-head competition (3 points). Chicago won Wild Card ahead of Washington based on better net points in conference games (48 to Redskins' 4). Philadelphia finished ahead of N.Y. Giants based on head-to-head sweep (2-0).

Divisional playoffs: DENVER 34, Pittsburgh 21; Oakland 37, BALTIMORE 31 (OT)

AFC Championship: DENVER 20, Oakland 17 Divisional playoffs: DALLAS 37, Chicago 7; Minnesota 14, LOS ANGELES 7

NFC Championship: DALLAS 23, Minnesota 6 Super Bowl XII: Dallas (NFC) 27, Denver (AFC) 10 at Louisiana Superdome; New Orleans, La.





#### 1976

AMERICAN CON Eastern Division		REN	CE				NATIONAL CON Eastern Division		ENC	Ε			
	W	L	T	Pct.	Pts.	OP		W	L	Τ	Pct.	Pts.	OP
Baltimore	11	3	0	.786	417	246	Dallas	11	3	0	.786	296	194
New England*	11	3	0	.786	376	236	Washington*	10	4	0	.714	291	217
Miami	6	8	0	.429	263	264	St. Louis	10	4	0	.714	309	267
N.Y. Jets	3	11	0	.214	169	383	Philadelphia	4	10	0	.286	165	286
Buffalo	2	12	0	.143	245	363	N.Y. Giants	3	11	0	.214	170	250
Central Division							Central Division						
	W	L	T	Pct.	Pts.	OP		W	L	T	Pct.	Pts.	OP
Pittsburgh	10	4	0	.714	342	138	Minnesota#	11	2	1	.821	305	176
Cincinnati	10	4	0	.714	335	210	Chicago	7	7	0	.500	253	216
Cleveland	9	5	0	.643	267	287	Detroit	6	8	0	.429	262	220
Houston	5	9	0	.357	222	273	Green Bay	5	9	0	.357	218	299
Western Division	n						Western Divisio	n					
	W	L	T	Pct.	Pts.	OP		W	L	T	Pct.	Pts.	OP
Oakland#	13	1	0	.929	350	237	Los Angeles	10	3	1	.750	351	190
Denver	9	5	0	.643	315	206	San Francisco	8	6	0	.571	270	190
San Diego	6	8	0	.429	248	285	New Orleans	4	10	0	.286	253	346
Kansas City	5	9	0	.357	290	376	Atlanta	4	10	0	.286	172	312
Tampa Bay	0	14	0	.000	125	412	Seattle	2	12	0	.143	229	429

"Wild Card qualifier for playoffs; #Top playoff seed in conference Ballimore finished ahead of New England based on better division record (7-1 to Patriols' 6-2). Pittsburgh finished ahead of Cincinnati based on head-to-head sweep (2-0). Washington finished ahead of St. Louis based on head-to-head sweep (2-0). New Orleans finished ahead of Allanta based on better point-differential in head-to-head competition (27 points). Divisional playoffs: OAKLAND 24, New England 21; Pittsburgh 40, BALTIMORE 14

AFC Championship: OAKLAND 24, Pittsburgh 7
Divisional playoffs: MINNESOTA 35, Washington 20;

Los Angeles 14, DALLAS 12

NFC Championship: MINNESOTA 24, Los Angeles 13 Super Bowl XI: Oakland (AFC) 32, Minnesota (NFC) 14 at Rose Bowl; Pasadena, Calif.

#### 1975

AMERICAN COI Eastern Division		EN(	CE				NATIONAL CON Eastern Division		ENC	Ε			
l	W	L	Τ	Pct.	Pts.	OP		W	L	T	Pct.	Pts.	OP
Baltimore	10	4	0	.714	395	269	St. Louis	11	3	0	.786	356	276
Miami	10	4	0	.714	357	222	Dallas*	10	4	0	.714	350	268
Buffalo	8	6	0	.571	420	355	Washington	8	6	0	.571	325	276
N.Y. Jets	3	11	0	.214	258	433	N.Y. Giants	5	9	0	.357	216	306
New England	3	11	0	.214	258	358	Philadelphia	4	10	0	.286	225	302
Central Division	1						Central Division	l					
l	W	L	T	Pct.	Pts.	OP		W	L	T	Pct.	Pts.	OP
Pittsburgh#	12	2	0	.857	373	162	Minnesota#	12	2	0	.857	377	180
Cincinnati*	11	3	0	.786	340	246	Detroit	7	7	0	.500	245	262
Houston	10	4	0	.714	293	226	Chicago	4	10	0	.286	191	379
Cleveland	3	11	0	.214	218	372	Green Bay	4	10	0	.286	226	285
Western Divisio	n						Western Divisio	n					
l	W	L	T	Pct.	Pts.	OP		W	L	T	Pct.	Pts.	OP
Oakland	11	3	0	.786	375	255	Los Angeles	12	2	0	.857	312	135
Denver	6	8	0	.429	254	307	San Francisco	5	9	0	.357	255	286
Kansas City	5	9	0	.357	282	341	Atlanta	4	10	0	.286	240	289
San Diego	2	12	0	.143	189	345	New Orleans	2	12	0	.143	165	360

\*Wild Card qualifier for playoffs; #Top playoff seed in conference Baltimore finished ahead of Miami based on head-to-head sweep (2-0). Cincinnati did not play Pittsburgh in the divisional playoffs because, from 1970-1989, two teams from the same division could not meet prior to the conference championship game.

N.Y. Jets finished ahead of New England based on head-to-head sweep (2-0). Minnesola was top playoff seed based on better Point Rating system than Los Angeles (3 to 6). Chicago finished ahead of Green Bay based on better division record (2-4 to Bears'

Divisional playoffs: PITTSBURGH 28, Baltimore 10; OAKLAND 31, Cincinnati 28

AFC Championship: PITTSBURGH 16, Oakland 10 Divisional playoffs: LOS ANGELES 35, St. Louis 23; Dallas 17, MINNESOTA 14

NFC Championship: Dallas 37, LOS ANGELES 7 Super Bowl X: Pittsburgh (AFC) 21, Dallas (NFC) 17 at Orange Bowl; Miami, Fla.





# 1974

1//7													
AMERICAN CONFI	ER	EN(	CE				NATIONAL CON	FER	ENC	Ε			
Eastern Division							Eastern Division	1					
V	N	L	T	Pct.	Pts.	OP		W	L	T	Pct.	Pts.	OP
Miami 1	1	3	0	.786	327	216	St. Louis	10	4	0	.714	285	218
Buffalo*	9	5	0	.643	264	244	Washington*	10	4	0	.714	320	196
N.Y. Jets	7	7	0	.500	279	300	Dallas	8	6		.571	297	235
New England	7	7	0	.500	348	289	Philadelphia	7	7	0	.500	242	217
Baltimore	2	12	0	.143	190	329	N.Y. Giants	2	12	0	.143	195	299
Central Division							Central Division						
١	Ν	L	Τ	Pct.	Pts.	OP		W	L	T	Pct.	Pts.	OP
Pittsburgh 1	0	3	1	.750	305	189	Minnesota	10	4	0	.714	310	195
Houston	7	7	0	.500	236	282	Detroit	7	7	0	.500	256	270
Cincinnati	7	7	0	.500	283	259	Green Bay	6	8	0	.429	210	206
Cleveland	4	10	0	.286	251	344	Chicago	4	10	0	.286	152	279
Western Division							Western Division	1					
١	Ν	L	T	Pct.	Pts.	OP		W	L	T	Pct.	Pts.	OP
Oakland 1	2	2	0	.857	355	228	Los Angeles	10	4	0	.714	263	181
Denver	7	6	1	.536	302	294	San Francisco	6	8	0	.429	226	236
Kansas City	5	9	0	.357	233	293	New Orleans	5	9	0	.357	166	263
San Diego	5	9	0	.357	212	285	Atlanta	3	11	0	.214	111	271

\*Wild Card qualifier for playoffs

N.Y. Jets finished ahead of New England based on better conference record (5-6 to Patriots' 4-7). Houston finished ahead of Cincinnati based on head-to-head sweep (2-0). Kansas City finished ahead of San Diego based on better point-differential in head-to-head competition (3 points). St. Louis finished ahead of Washington based on head-to-head sweep (2-0).

Divisional playoffs: OAKLAND 28, Miami 26; PITTSBURGH 32, Buffalo 14

AFC Championship: Pittsburgh 24, OAKLAND 13

Divisional playoffs: MINNESOTA 30, St. Louis 14; LOS ANGELES 19, Washington 10

NFC Championship: MINNESOTA 14, Los Angeles 10 Super Bowl IX: Pittsburgh (AFC) 16, Minnesota (NFC) 6 at Tulane Stadium; New Orleans, La.

From 1933-74, sites for league/conference championship games alternated by division.

#### 1973

AMERICAN CON Eastern Division		EN	CE				NATIONAL CON Eastern Division		ENC	Ε			
	W	L	Τ	Pct.	Pts.	OP		W	L	T	Pct.	Pts.	OP
Miami	12	2	0	.857	343	150	Dallas	10	4	0	.714	382	203
Buffalo	9	5	0	.643	259	230	Washington*	10	4	0	.714	325	198
New England	5	9	0	.357	258	300	Philadelphia	5	8	1	.393	310	393
N.Y. Jets	4	10	0	.286	240	306	St. Louis	4	9	1	.321	286	365
Baltimore	4	10	0	.286	226	341	N.Y. Giants	2	11	1	.179	226	362
Central Division							Central Division	1					
	W	L	T	Pct.	Pts.	OP		W	L	T	Pct.	Pts.	OP
Cincinnati	10	4	0	.714	286	231	Minnesota	12	2	0	.857	296	168
Pittsburgh*	10	4	0	.714	347	210	Detroit	6	7	1	.464	271	247
Cleveland	7	5	2	.571	234	255	Green Bay	5	7	2	.429	202	259
Houston	1	13	0	.071	199	447	Chicago	3	11	0	.214	195	334
Western Division	n						Western Divisio	n					
	W	L	T	Pct.	Pts.	OP		W	L	T	Pct.	Pts.	OP
Oakland	9	4	1	.679	292	175	Los Angeles	12	2	0	.857	388	178
Kansas City	7	5	2	.571	231	192	Atlanta	9	5	0	.643	318	224
Denver	7			.571	354	296	San Francisco			0	.357	262	319
San Diego	2	11	1	.179	188	386	New Orleans	5	9	0	.357	163	312
*11/114 Cond		ne.	- 6	1		r.	1						

\*Wild Card qualifier for playoffs

Cincinnati finished ahead of Pittsburgh based on better conference record (8-3 to Steelers' 7-4). N.Y. Jets finished ahead of Baltimore based on head-to-head sweep (2-0). Kansas City finished ahead of Denver based on better division record (4-2 to Broncos' 3-2-1). Dallas finished ahead of Washington based on better point differential in head-to-head games (13 points). San Francisco finished ahead of New Orleans based on better division record (2-4 to Saints' 1-5).

Divisional playoffs: OAKLAND 33, Pittsburgh 14;

MIAMI 34, Cincinnati 16

AFC Championship: MIAMI 27, Oakland 10

Divisional playoffs: MINNESOTA 27, Washington 20;

DALLAS 27, Los Angeles 16

NFC Championship: Minnesota 27, DALLAS 10 Super Bowl VIII: Miami (AFC) 24, Minnesota (NFC) 7

at Rice Stadium; Houston, Texas

#### 1972

. / / –													
AMERICAN CON	IFER	REN	CE				NATIONAL (	CONFER	ENC	Έ			
Eastern Division	1						Eastern Divi	sion					
	W	L	Τ	Pct.	Pts.	0P		W	L	Τ	Pct.	Pts.	OF
Miami	14	0	0	1.000	385	171	Washington	11	3	0	.786	336	218
N.Y. Jets	7	7	0	.500	367	324	Dallas*	10	4	0	.714	319	240
Baltimore	5	9	0	.357	235	252	N.Y. Giants	8	6	0	.571	331	247
Buffalo	4	9	1	.321	257	377	St. Louis	4	9	1	.321	193	303
New England	3	11	0	.214	192	446	Philadelphia	2	11	1	.179	145	352
Central Division							Central Divi	sion					
	W	L	T	Pct.	Pts.	OP		W	L	T	Pct.	Pts.	OF
Pittsburgh	11	3	0	.786	343	175	Green Bay	10	4	0	.714	304	226
Cleveland*	10	4	0	.714	268	249	Detroit	8	5	1	.607	339	290
Cincinnati	8	6	0	.571	299	229	Minnesota	7	7	0	.500	301	252
Houston	1	13	0	.071	164	380	Chicago	4	9	1	.321	225	275
Western Division	n						Western Div	ision					
	W	L	T	Pct.	Pts.	OP		W	L	T	Pct.	Pts.	OF
Oakland	10	3	1	.750	365	248	San Francisc	:0 8	5	1	.607	353	249
Kansas City	8	6	0	.571	287	254	Atlanta	7	7	0	.500	269	274
Denver	5	9	0	.357	325	350	Los Angeles	6	7	1	.464	291	286
San Diego	4	9	1	.321	264	344	New Orleans	2	11	1	.179	215	361
*Wild Card o Dallas did n							he divisiona	l playoi	fs L	nec	ause	9,	

from 1970-1989, two teams from the same division could not meet prior to the conference championship game.
Divisional playoffs: PITTSBURGH 13, Oakland 7;

MIAMI 20, Cleveland 14

AFC Championship: Miami 21, PITTSBURGH 17 Divisional playoffs: Dallas 30, SAN FRANCISCO 28;

WASHINGTON 16, Green Bay 3 NFC Championship: WASHINGTON 26, Dallas 3 Super Bowl VII: Miami (AFC) 14, Washington (NFC) 7 at Memorial Coliseum; Los Angeles, Calif.





#### 1971

AMERICAN CON	IFER	EN(	CE				NATIONAL CON	FER	ENC	Ε			
Eastern Division	ı						Eastern Division	1					
	W	L	T	Pct.	Pts.	OP		W	L	T	Pct.	Pts.	OP
Miami	10	3	1	.769	315	174	Dallas	11	3	0	.786	406	222
Baltimore*	10	4	0	.714	313	140	Washington*	9	4	1	.692	276	190
New England	6	8	0	.429	238	325	Philadelphia	6	7	1	.462	221	302
N.Y. Jets	6	8	0	.429	212	299	St. Louis	4	9	1	.308	231	279
Buffalo	1	13	0	.071	184	394	N.Y. Giants	4	10	0	.286	228	362
Central Division							Central Division						
	W	L	T	Pct.	Pts.	OP		W	L	T	Pct.	Pts.	OP
Cleveland	9	5	0	.643	285	273	Minnesota	11	3	0	.786	245	139
Pittsburgh	6	8	0	.429	246	292	Detroit	7	6	1	.538	341	286
Houston	4	9	1	.308	251	330	Chicago	6	8	0	.429	185	276
Cincinnati	4	10	0	.286	284	265	Green Bay	4	8	2	.333	274	298
Western Division	n						Western Division	1					
	W	L	Τ	Pct.	Pts.	OP		W	L	Τ	Pct.	Pts.	OP
Kansas City	10	3	1	.769	302	208	San Francisco	9	5	0	.643	300	216
Oakland	8	4	2	.667	344	278	Los Angeles	8	5	1	.615	313	260
San Diego	6	8	0	.429	311	341	Atlanta	7	6	1	.538	274	277
Denver	4	9	1	.308	203	275	New Orleans	4	8	2	.333	266	347

"Wild Card qualifier for playoffs New England finished ahead of N.Y. Jets based on better point-differ-

ential in head-to-head competition (13 points).

Divisional playoffs: Miami 27, KANSAS CITY 24 (2 OT);

Baltimore 20, CLEVELAND 3

Baltimore 2J, CLEVELAND 3 AFC Championship: MIAMI 21, Baltimore 0 Divisional playoffs: Dallas 20, MINNESOTA 12; SAN FRANCISCO 24, Washington 20 NFC Championship: DALLAS 14, San Francisco 3

Super Bowl VI: Dallas (NFC) 24, Miami (AFC) 3 at Tulane Stadium; New Orleans, La.

From 1920-71, tie games were not included in winning percentage.

#### 1970

AMERICAN CON Eastern Division		REN	CE				NATIONAL COI		ENC	Έ			
	W	L	Т	Pct.	Pts.	OP		W	L	Т	Pct.	Pts.	OP
Baltimore	11	2	1	.846	321	234	Dallas	10	4	0	.714	299	221
Miami*	10	4	0	.714	297	228	N.Y. Giants	9	5	0	.643	301	270
N.Y. Jets	4	10	0	.286	255	286	St. Louis	8	5	1	.615	325	228
Buffalo	3	10	1	.231	204	337	Washington	6	8	0	.429	297	314
Boston Patriots	2	12	0	.143	149	361	Philadelphia	3			.231	241	332
Central Division							Central Divisio	n					
	W	L	Τ	Pct.	Pts.	OP		W	L	Τ	Pct.	Pts.	0P
Cincinnati	8	6	0	.571	312	255	Minnesota	12	2	0	.857	335	143
Cleveland	7	7	0	.500	286	265	Detroit*	10	4	0	.714	347	202
Pittsburgh	5	9	0	.357	210	272	Green Bay	6	8	0	.429	196	293
Houston	3	10	1	.231	217	352	Chicago	6	8	0	.429	256	261
Western Division	1						Western Divisi	on					
	W	L	Τ	Pct.	Pts.	OP		W	L	Τ	Pct.	Pts.	0P
Oakland	8	4	2	.667	300	293	San Francisco	10	3	1	.769	352	267
Kansas City	7	5	2	.583	272	244	Los Angeles	9	4	1	.692	325	202
San Diego	5	6	3	.455	282	278	Atlanta	4	8	2	.333	206	261
Denver	5	8	1	.385	253	264	New Orleans	2	11	1	.154	172	347
*Mild Card	7110	lifio	r f	or nl	าบาศ	ic.							

\*Wild Card qualifier for playoffs

Miami did not play Baltimore, and Detroit did not play Minnesota, in the divisional playoffs because, from 1970-1989, two teams from the same division could not meet prior to the conference championship game. Green Bay finished ahead of Chicago based on better division record (2-4 to Bears' 1-5).

Divisional playoffs: BALTIMORE 17, Cincinnati 0; OAKLAND 21, Miami 14

AFC Championship: BALTIMORE 27, Oakland 17 Divisional playoffs: DALLAS 5, Detroit 0;

San Francisco 17, MINNESOTA 14

NFC Championship: Dallas 17, SAN FRANCISCO 10 Super Bowl V: Baltimore (AFC) 16, Dallas (NFC) 13

at Orange Bowl; Miamì, Fla.

#### 1969 NFL EVCLEDNI CONIEEDENICE

EASTERN CONF	EKI		Ė				ME21EKIN COIN	FEK	FINC	Ŀ			
Capitol Division							Coastal Division	1					
	W	L	Τ	Pct.	Pts.	OP		W	L	T	Pct.	Pts.	OP
Dallas	11	2	1	.846	369	223	Los Angeles	11	3	0	.786	320	243
Washington	7	5	2	.583	307	319	Baltimore	8	5	1	.615	279	268
New Orleans	5	9	0	.357	311	393	Atlanta	6	8	0	.429	276	268
Philadelphia	4	9	1	.308	279	377	San Francisco	4	8	2	.333	277	319
Century Division	1						Central Division						
	W	L	T	Pct.	Pts.	OP		W	L	T	Pct.	Pts.	OP
Cleveland	10	3	1	.769	351	300	Minnesota	12	2	0	.857	379	133
N.Y. Giants	6	8	0	.429	264	298	Detroit	9	4	1	.692	259	188
St. Louis	4	9	1	.308	314	389	Green Bay	8	6	0	.571	269	221
Pittsburgh	1	13	0	.071	218	404	Chicago	1	13	0	.071	210	339

MECTEDNI CONFEDENCE

Conference championships: Cleveland 38, DALLAS 14;

MINNESOTA 23, Los Angeles 20

NFL championship: MINNESOTA 27, Cleveland 7

Super Bowl IV: Kansas City (AFL) 23, Minnesota (NFL) 7, at Tulane Stadium, New Orleans, Louisiana

#### 1969 AFL

ION						WESTERN DIVI	SION					
W	L	Τ	Pct.	Pts.	OP		W	L	Τ	Pct.	Pts.	0P
10	4	0	.714	353	269	Oakland	12	1	1	.923	377	242
6	6	2	.500	278	279	Kansas City	11	3	0	.786	359	177
4	10	0	.286	266	316	San Diego	8	6	0	.571	288	276
4	10	0	.286	230	359	Denver	5	8	1	.385	297	344
3	10	1	.231	233	332	Cincinnati	4	9	1	.308	280	367
	W 10 6 4 4	W L 10 4 6 6 4 10 4 10	W L T 10 4 0 6 6 2 4 10 0 4 10 0	W L T Pct. 10 4 0 .714 6 6 2 .500 4 10 0 .286 4 10 0 .286	W L T Pct. Pts. 10 4 0 .714 353 6 6 2 .500 278 4 10 0 .286 266 4 10 0 .286 230	W         L         T         Pct.         Pts.         OP           10         4         0         .714         353         269           6         6         2         .500         278         279           4         10         0         .286         266         316           4         10         0         .286         230         359	W         L         T         Pct.         Pls.         OP           10         4         0         .714         353         269         Oakland           6         6         2         .500         278         279         Kansas City           4         10         0         .286         266         316         San Diego           4         10         0         .286         230         359         Denver	W         L         T         Pct.         Pts.         OP         W           10         4         0         .714         353         269         Oakland         12           6         6         2         .500         278         279         Kansas City         11           4         10         0         .286         266         316         San Diego         8           4         10         0         .286         230         359         Denver         5	W         L         T         Pct. Pts. OP         W         L         W         L           10         4         0         .714         353         269         Oakland         12         1           6         6         2         .500         278         279         Kansas City         11         3           4         10         0         .286         266         316         San Diego         8         6           4         10         0         .286         230         359         Denver         5         8	W         L         T         Pct.         Pls.         OP         Cakland         L         T         L	W         L         T         Pct.         Pls.         OP         Oakland         L         T         Pct.         Ps.           10         4         0         .714         353         269         Oakland         12         1         1         .923           6         6         2         .500         278         279         Kansas City         11         3         0         .786           4         10         0         .286         236         316         San Diego         8         6         0         .571           4         10         0         .286         230         359         Denver         5         8         1         .385	W         L         T         Pct.         Pls.         OP         Oakland         L         T         Pct.         Pls.         OP           10         4         0         7.14         353         269         Oakland         12         1         1         .923         377           6         6         2         .500         278         279         Kansas City         11         3         0         .786         359           4         10         0         .286         236         316         San Diego         8         6         0         .571         288           4         10         0         .286         230         359         Denver         5         8         1         .385         297

Divisional playoffs: Kansas City 13, N.Y. JETS 6; OAKLAND 56, Houston 7

AFL championship: Kansas City 17, OAKLAND 7

#### 1968 NFL

EASTERN CONF	ERE	NC.	Ε				WESTERN CON	FERI	ENC	Ε			
Capitol Division							Coastal Division	1					
-	W	L	T	Pct.	Pts.	OP		W	L	T	Pct.	Pts.	OP
Dallas	12	2	0	.857	431	186	Baltimore	13	1	0	.929	402	144
N.Y. Giants	7	7	0	.500	294	325	Los Angeles	10	3	1	.769	312	200
Washington	5	9	0	.357	249	358	San Francisco	7	6	1	.538	303	310
Philadelphia	2	12	0	.143	202	351	Atlanta	2	12	0	.143	170	389
Century Division	ı						Central Division						
	W	L	Τ	Pct.	Pts.	OP		W	L	Τ	Pct.	Pts.	0P
Cleveland	10	4	0	.714	394	273	Minnesota	8	6	0	.571	282	242
St. Louis	9	4	1	.692	325	289	Chicago	7	7	0	.500	250	333
New Orleans	4	9	1	.308	246	327	Green Bay	6	7	1	.462	281	227
New Orleans Pittsburgh		9 11		.308 .154			Green Bay Detroit	6 4			.462 .333		

Conference championships: CLEVELAND 31, Dallas 20;

BALTIMORE 24, Minnesota 14

NFL championship: Baltimore 34, CLEVELAND 0 Super Bowl III: N.Y. Jets (AFL) 16, Baltimore (NFL) 7,

at Orange Bowl; Miami, Fla.

#### 1968 AFL

EASTERN DIVIS	ION						WESTERN DIVI	SION					
	W	L	T	Pct.	Pts.	OP		W	L	Τ	Pct.	Pts.	0P
N.Y. Jets	11	3	0	.786	419	280	Oakland	12	2	0	.857	453	233
Houston	7	7	0	.500	303	248	Kansas City	12	2	0	.857	371	170
Miami	5	8	1	.385	276	355	San Diego	9	5	0	.643	382	310
Boston Patriots	4	10	0	.286	229	406	Denver	5	9	0	.357	255	404
Buffalo	1	12	1	.077	199	367	Cincinnati	3	11	0	.214	215	329

Western Division playoff: OAKLAND 41, Kansas City 6 AFL championship: N.Y. JETS 27, Oakland 23





#### 1967 NFL

EASTERN CONF	ERE	NC	Ε				WESTERN CONF	FER	ENC	E			
Capitol Division							Coastal Division						
	W	L	T	Pct.	Pts.	OP		W	L	T	Pct.	Pts.	0P
Dallas	9	5	0	.643	342	268	Los Angeles	11	1	2	.917	398	196
Philadelphia	6	7	1	.462	351	409	Baltimore	11	1	2	.917	394	198
Washington	5	6	3	.455	347	353	San Francisco	7	7	0	.500	273	337
New Orleans	3	11	0	.214	233	379	Atlanta	1	12	1	.077	175	422
Century Division	1						Central Division						
	W	L	T	Pct.	Pts.	OP		W	L	T	Pct.	Pts.	0P
Cleveland	9	5	0	.643	334	297	Green Bay	9	4	1	.692	332	209
N.Y. Giants	7	7	0	.500	369	379	Chicago	7	6	1	.538	239	218
St. Louis	6	7	1	.462	333	356	Detroit	5	7	2	.417	260	259
Pittsburgh	4	9	1	.308	281	320	Minnesota	3	8	3	.273	233	294
							-						

Los Angeles finished ahead of Baltimore based on better point differential in head-to-head games (net 24 points).

Conference championships: DALLAS 52, Cleveland 14;

GREEN BAY 28, Los Angeles 7

NFL championship: GREEN BAY 21, Dallas 17 Super Bowl II: Green Bay (NFL) 33, Oakland (AFL) 14, at Orange Bowl; Miami, Fla.

#### 1967 AFL

EASTERN DIVIS	ION						WESTERN DIV	ISION					
	W	L	T	Pct.	Pts.	OP		W	L	T	Pct.	Pts.	0P
Houston	9	4	1	.692	258	199	Oakland	13	1	0	.929	468	233
N.Y. Jets	8	5	1	.615	371	329	Kansas City	9	5	0	.643	408	254
Buffalo	4	10	0	.286	237	285	San Diego	8	5	1	.615	360	352
Miami	4	10	0	.286	219	407	Denver	3	11	0	.214	256	409
Boston Patriots	3	10	1	.231	280	389							

AFL championship: OAKLAND 40, Houston 7

#### 1966 NFL

EASTERN CON	IFERI	ENC	Ε				WESTERN CON	IFERE	NC	E			
	W	L	T	Pct.	Pts.	OP		W	L	T	Pct.	Pts.	0P
Dallas	10	3	1	.769	445	239	Green Bay	12	2	0	.857	335	163
Cleveland	9	5	0	.643	403	259	Baltimore	9	5	0	.643	314	226
Philadelphia	9	5	0	.643	326	340	Los Angeles	8	6	0	.571	289	212
St. Louis	8	5	1	.615	264	265	San Francisco	6	6	2	.500	320	325
Washington	7	7	0	.500	351	355	Chicago	5	7	2	.417	234	272
Pittsburgh	5	8	1	.385	316	347	Detroit	4	9	1	.308	206	317
Atlanta	3	11	0	.214	204	437	Minnesota	4	9	1	.308	292	304
N.Y. Giants	1	12	1	.077	263	501							

NFL championship: Green Bay 34, DALLAS 27 Super Bowl I: Green Bay (NFL) 35, Kansas City (AFL) 10, at Memorial Coliseum; Los Angeles, Calif.

### 1966 AFL

. ,	_												
EASTERN DIVIS	ION						WESTERN DIVIS	SION					
	W	L	T	Pct.	Pts.	OP		W	L	T	Pct.	Pts.	0P
Buffalo	9	4	1	.692	358	255	Kansas City	11	2	1	.846	448	276
Boston Patriots	8	4	2	.667	315	283	Oakland	8	5	1	.615	315	288
N.Y. Jets	6	6	2	.500	322	312	San Diego	7	6	1	.538	335	284
Houston	3	11	0	.214	335	396	Denver	4	10	0	.286	196	381
Miami	3	11	0	.214	213	362							

AFL championship: Kansas City 31, BUFFALO 7

#### 1965 NFL

		-												
EASTERN CONF	ERE	NCI	Ε				WESTERN CON	FERI	ENC	Ε				
	W	L	T	Pct.	Pts.	OP		W	L	T	Pct.	Pts.	OP	
Cleveland	11	3	0	.786	363	325	Green Bay	10	3	1	.769	316	224	
Dallas	7	7	0	.500	325	280	Baltimore	10	3	1	.769	389	284	
N.Y. Giants	7	7	0	.500	270	338	Chicago	9	5	0	.643	409	275	
Washington	6	8	0	.429	257	301	San Francisco	7	6	1	.538	421	402	
Philadelphia	5	9	0	.357	363	359	Minnesota	7	7	0	.500	383	403	
St. Louis	5	9	0	.357	296	309	Detroit	6	7	1	.462	257	295	
Pittsburgh	2	12	0	.143	202	397	Los Angeles	4	10	0	.286	269	328	

Western Conference playoff: GREEN BAY 13, Baltimore 10 (OT) NFL championship: GREEN BAY 23, Cleveland 12

#### 1965 AFL

EASTERN DIVIS	SION						WESTERN DIVIS	SION					
	W	L	T	Pct.	Pts.	OP		W	L	T	Pct.	Pts.	0P
Buffalo N.Y. Jets	10	3	1	.769	313	226	San Diego	9	2	3	.818	340	227
								8	5	1	.615	298	239
Boston Patriots	4	8	2	.333	244	302	Kansas City	7	5	2	.583	322	285
Houston	4	10	0	.286	298	429	Denver	4	10	0	.286	303	392

AFL championship: Buffalo 23, SAN DIEGO 0

#### 1964 NFL

EASTERN CONF	ERE	NCI	Ε				WESTERN CON	FERI	ENC	Ε			
	W	L	T	Pct.	Pts.	OP		W	L	T	Pct.	Pts.	OP
Cleveland	10	3	1	.769	415	293	Baltimore	12	2	0	.857	428	225
St. Louis	9	3	2	.750	357	331	Green Bay	8	5	1	.615	342	245
Philadelphia	6	8	0	.429	312	313	Minnesota	8	5	1	.615	355	296
Washington	6	8	0	.429	307	305	Detroit	7	5	2	.583	280	260
Dallas	5	8	1	.385	250	289	Los Angeles	5	7	2	.417	283	339
Pittsburgh	5	9	0	.357	253	315	Chicago	5	9	0	.357	260	379
N.Y. Giants	2	10	2	.167	241	399	San Francisco	4	10	0	.286	236	330

NFL championship: CLEVELAND 27, Baltimore 0

# 1964 AFL

ION						WESTERN DIV	SION					
W	L	T	Pct.	Pts.	OP		W	L	T	Pct.	Pts.	0P
							8	5	1	.615	341	300
10	3	1	.769	365	297	Kansas City	7	7	0	.500	366	306
5	8	1	.385	278	315	Oakland	5	7	2	.417	303	350
4	10	0	.286	310	355	Denver	2	11	1	.154	240	438
	W 12 10 5	12 2 10 3 5 8	W L T 12 2 0 10 3 1 5 8 1	W L T Pct. 12 2 0 .857 10 3 1 .769 5 8 1 .385	W L T Pct. Pts. 12 2 0 .857 400 10 3 1 .769 365 5 8 1 .385 278	W L T Pct. Pts. OP 12 2 0 .857 400 242 10 3 1 .769 365 297 5 8 1 .385 278 315	W L T Pct. Pts. OP	W         L         T         Pct.         Pts.         OP         W           12         2         0         .857         400         242         San Diego         8           10         3         1         .769         365         297         Kansas City         7           5         8         1         .385         278         315         Oakland         5	W         L         T         Pct.         Pts.         OP         W         L         L         Z         W         L         M         L         San Diego         8         5           10         3         1         .769         365         297         Kansas City         7         7         7           5         8         1         .385         278         315         Oakland         5         7	W         L         T         Pct.         Pts.         OP         W         L         T           12         2         0         .857         400         242         San Diego         8         5         1           10         3         1         .769         365         297         Kansas City         7         7         7         0           5         8         1         .385         278         315         Oakland         5         7         2	W         L         T         Pct. Pts. OP         San Diego         W         L         T         Pct.           12         2         0         .857         400         242         San Diego         8         5         1         .615           10         3         1         .769         365         297         Kansas City         7         7         7         .0         .500           5         8         1         .385         278         315         Oakland         5         7         2         .417	W         L         T         Pct.         Pts.         OP         San Diego         W         L         T         Pct.         Pts.         Pts.           12         2         0         .857         400         242         San Diego         8         5         1         .615         341           10         3         1         .769         365         297         Kansas City         7         7         7         0         .500         366           5         8         1         .385         278         315         Oakland         5         7         2         .417         303

AFL championship: BUFFALO 20, San Diego 7

#### 1963 NFL

EASTERN CONI	FERE	ENC	Ε				WESTERN COM	IFERI	ENC	E			
	W	L	T	Pct.	Pts.	OP		W	L	T	Pct.	Pts.	0P
N.Y. Giants	11	3	0	.786	448	280	Chicago	11	1	2	.917	301	144
Cleveland	10	4	0	.714	343	262	Green Bay	11	2	1	.846	369	206
St. Louis	9	5	0	.643	341	283	Baltimore	8	6	0	.571	316	285
Pittsburgh	7	4	3	.636	321	295	Detroit	5	8	1	.385	326	265
Dallas	4	10	0	.286	305	378	Minnesota	5	8	1	.385	309	390
Washington	3	11	0	.214	279	398	Los Angeles	5	9	0	.357	210	350
Philadelphia	2	10	2	.167	242	381	San Francisco	2	12	0	.143	198	391
							I .						

NFL championship: CHICAGO 14, N.Y. Giants 10

#### 1963 AFL

EASTERN DIVIS	ION						WESTERN DIVI	SION					
	W	L	T	Pct.	Pts.	OP		W	L	T	Pct.	Pts.	OP
Boston Patriots	7	6	1	.538	327	257	San Diego	11	3	0	.786	399	255
Buffalo	7	6	1	.538	304	291	Oakland	10	4	0	.714	363	282
Houston	6	8	0	.429	302	372	Kansas City	5	7	2	.417	347	263
N.Y. Jets	5	8	1	.385	249	399	Denver	2	11	1	.154	301	473
Eastern Divis	ion	pla	yo	ff: Bo	ostor	26,	BUFFALO 8						

AFL championship: SAN DIEGO 51, Boston 10







#### 1962 NFL

EASTERN CON	ERE	NC	Ε				WESTERN CON	FER	ENC	Ε			
	W	L	Τ	Pct.	Pts.	OP		W	L	T	Pct.	Pts.	OP
N.Y. Giants	12	2	0	.857	398	283	Green Bay	13	1	0	.929	415	148
Pittsburgh	9	5	0	.643	312	363	Detroit	11	3	0	.786	315	177
Cleveland	7	6	1	.538	291	257	Chicago	9	5	0	.643	321	287
Washington	5	7	2	.417	305	376	Baltimore	7	7	0	.500	293	288
Dallas Cowboys	5	8	1	.385	398	402	San Francisco	6	8	0	.429	282	331
St. Louis	4	9	1	.308	287	361	Minnesota	2	11	1	.154	254	410
Philadelphia	3	10	1	.231	282	356	Los Angeles	1	12	1	.077	220	334

NFL championship: Green Bay 16, N.Y. GIANTS 7

#### 1962 AFL

EASTERN DIVIS	ION						WESTERN DIVI	SION					
	W	L	Τ	Pct.	Pts.	OP		W	L	Τ	Pct.	Pts.	0P
Houston	11	3	0	.786	387	270	Dallas Texans	11	3	0	.786	389	233
Boston Patriots	9	4	1	.692	346	295	Denver	7	7	0	.500	353	334
Buffalo	7	6	1	.538	309	272	San Diego	4	10	0	.286	314	392
N.Y. Titans	5	9	0	.357	278	423	Oakland	1	13	0	.071	213	370

AFL championship: Dallas Texans 20, HOUSTON 17 (OT)

#### 1961 NFL

EASTERN CONF	ERE	NC	Ε				WESTERN CON	IFERI	ENC	Ε			
	W	L	Τ	Pct.	Pts.	OP		W	L	T	Pct.	Pts.	0P
N.Y. Giants	10	3	1	.769	368	220	Green Bay	11	3	0	.786	391	223
Philadelphia	10	4	0	.714	361	297	Detroit	8	5	1	.615	270	258
Cleveland	8	5	1	.615	319	270	Baltimore	8	6	0	.571	302	307
St. Louis	7	7	0	.500	279	267	Chicago	8	6	0	.571	326	302
Pittsburgh	6	8	0	.429	295	287	San Francisco	7	6	1	.538	346	272
Dallas Cowboys	4	9	1	.308	236	380	Los Angeles	4	10	0	.286	263	333
Washington	1	12	1	.077	174	392	Minnesota	3	11	0	.214	285	407

NFL championship: GREEN BAY 37, N.Y. Giants 0

# 1961 AFL

EASTERN DIVIS	ION						WESTERN DIVIS	SION					
	W	L	Τ	Pct.	Pts.	OP		W	L	T	Pct.	Pts.	OP
Houston	10	3	1	.769	513	242	San Diego	12	2	0	.857	396	219
Boston Patriots	9	4	1	.692	413	313	Dallas Texans	6	8	0	.429	334	343
N.Y. Titans	7	7	0	.500	301	390	Denver	3	11	0	.214	251	432
Buffalo	6	8	0	.429	294	342	Oakland	2	12	0	.143	237	458

AFL championship: Houston 10, SAN DIEGO 3

# 1960 NFL

EASTERN CON	FERE	NC	Ε				WESTERN CONF	ER	ENC	Ε			
	W	L	Τ	Pct.	Pts.	OP		W	L	T	Pct.	Pts.	OP
Philadelphia	10	2	0	.833	321	246	Green Bay	8	4	0	.667	332	209
Cleveland	8	3	1	.727	362	217	Detroit	7	5	0	.583	239	212
N.Y. Giants	6	4	2	.600	271	261	San Francisco	7	5	0	.583	208	205
St. Louis	6	5	1	.545	288	230	Baltimore	6	6	0	.500	288	234
Pittsburgh	5	6	1	.455	240	275	Chicago	5	6	1	.455	194	299
Washington	1	9	2	.100	178	309	L.A. Rams	4	7	1	.364	265	297
,							Dallas Cowboys	0	11	1	.000	177	369

NFL championship: PHILADELPHIA 17, Green Bay 13

# 1960 AFL

EASTERN CONF	ERE	NC	Ε			WESTERN CON	FERE	NC	Ε				
	W	L	Τ	Pct.	Pts.		W	L	T	Pct.	Pts.	0P	
Houston	10	4	0	.714	379	285	L.A. Chargers	10	4	0	.714	373	336
N.Y. Titans	7	7	0	.500	382	399	Dallas Texans	8	6	0	.571	362	253
Buffalo	5	8	1	.385	296	303	Oakland	6	8	0	.429	319	388
Boston Patriots	5	9	0	.357	286	349	Denver	4	9	1	.308	309	393

AFL championship: HOUSTON 24, L.A. Chargers 16

#### 1959

EASTERN CON	FERE	NC	Ε				WESTERN CON	IFERI	ENC	E			
	W	L	Τ	Pct.	Pts.		W	L	T	Pct.	Pts.	0P	
N.Y. Giants	10	2	0	.833	284	170	Baltimore	9	3	0	.750	374	251
Cleveland	7	5	0	.583	270	214	Chi. Bears	8	4	0	.667	252	196
Philadelphia	7	5	0	.583	268	278	Green Bay	7	5	0	.583	248	246
Pittsburgh	6	5	1	.545	257	216	San Francisco	7	5	0	.583	255	237
Washington	3	9	0	.250	185	350	Detroit	3	8	1	.273	203	275
Chi. Cardinals	2	10	0	.167	234	324	Los Angeles	2	10	0	.167	242	315

NFL championship: BALTIMORE 31, N.Y. Giants 16

#### 1958

	EASTERN CONF	ERE	NCI	Ε				WESTERN CON	FERE	ENC	Ε			
		W	L	T	Pct.	Pts.	OP		W	L	T	Pct.	Pts.	OP
	N.Y. Giants	9	3	0	.750	246	183	Baltimore	9	3	0	.750	381	203
'	Cleveland	9	3	0	.750	302	217	Chi. Bears	8	4	0	.667	298	230
	Pittsburgh	7	4	1	.636	261	230					.667		
								San Francisco	6	6	0	.500	257	324
!	Chi. Cardinals	2	9	1	.182	261	356	Detroit	4	7	1	.364	261	276
	Philadolphia	2	0	1	182	235	306	Groon Ray	1	10	1	<b>NQ1</b>	103	382

Eastern Conference playoff: N.Y. GIANTS 10, Cleveland 0 NFL championship: Baltimore 23, N.Y. GIANTS 17 (OT)

#### 1957

EASTERN CONF	ERE	NCI	Ε				WESTERN CON	FERE	NC	E			
	W	L	Τ	Pct.	Pts.	OP		W	L	T	Pct.	Pts.	OP
Cleveland	9	2	1	.818	269	172	Detroit	8	4	0	.667	251	231
N.Y. Giants	7	5	0	.583	254	211	San Francisco	8	4	0	.667	260	264
Pittsburgh	6	6	0	.500	161	178	Baltimore	7	5	0	.583	303	235
Washington	5	6	1	.455	251	230	Los Angeles	6	6	0	.500	307	278
Philadelphia	4	8	0	.333	173	230	Chi. Bears	5	7	0	.417	203	211
Chi. Cardinals	3	9	0	.250	200	299	Green Bay	3	9	0	.250	218	311

Western Conference playoff: Detroit 31, SAN FRANCISCO 27 NFL championship: DETROIT 59, Cleveland 14

#### 1956

EASTERN CONF	FERE	NC	Ε				WESTERN CON	FERE	:NC	E			
	W	L	T	Pct.	Pts.	OP		W	L	T	Pct.	Pts.	OP
N.Y. Giants	8	3	1	.727	264	197	Chi. Bears	9	2	1	.818	363	246
Chi. Cardinals	7	5	0	.583	240	182	Detroit	9	3	0	.750	300	188
Washington	6	6	0	.500	183	225	San Francisco	5	6	1	.455	233	284
Cleveland	5	7	0	.417	167	177	Baltimore	5	7	0	.417	270	322
Pittsburgh	5	7	0	.417	217	250	Green Bay	4	8	0	.333	264	342
Philadelphia	3	8	1	.273	143	215	Los Angeles	4	8	0	.333	291	307

NFL championship: N.Y. GIANTS 47, Chi. Bears 7

#### 1955

EASTERN CONF	ERE	NCI	Ł				WESTERN CONF	FKF	NC.	Ł				l
	W	L	T	Pct.	Pts.	OP		W	L	T	Pct.	Pts.	0P	l
Cleveland	9	2	1	.818	349	218	Los Angeles	8	3	1	.727	260	231	l
Washington	8	4	0	.667	246	222	Chi. Bears	8	4	0	.667	294	251	l
N.Y. Giants	6	5	1	.545	267	223	Green Bay	6	6	0	.500	258	276	l
Chi. Cardinals	4	7	1	.364	224	252	Baltimore	5	6	1	.455	214	239	l
Philadelphia	4	7	1	.364	248	231	San Francisco	4	8	0	.333	216	298	l
Pittsburgh	4	8	0	.333	195	285	Detroit	3	9	0	.250	230	275	l
														ı

NFL championship: Cleveland 38, LOS ANGELES 14





#### 1954

EASTERN CONI	FERE	NC	Ε				WESTERN CON	FERE	NC	Ε			
	W	L	T	Pct.	Pts.		W	L	T	Pct.	Pts.	0P	
Cleveland	9	3	0	.750	336	162	Detroit	9	2	1	.818	337	189
Philadelphia	7	4	1	.636	284	230	Chi. Bears	8	4	0	.667	301	279
N.Y. Giants	7	5	0	.583	293	184	San Francisco	7	4	1	.636	313	251
Pittsburgh	5	7	0	.417	219	263	Los Angeles	6	5	1	.545	314	285
Washington	3	9	0	.250	207	432	Green Bay	4	8	0	.333	234	251
Chi. Cardinals	2	10	0	.167	183	347	Baltimore	3	9	0	.250	131	279

NFL championship: CLEVELAND 56, Detroit 10

#### 1953

EASTERN COM	IFERE	NC	Ε				WESTERN CON	IFERE	NC	E			
	W	L	T	Pct.	Pts.		W	L	T	Pct.	Pts.	OP	
Cleveland	11	1	0	.917	348	162	Detroit	10	2	0	.833	271	205
Philadelphia	7	4	1	.636	352	215	San Francisco	9	3	0	.750	372	237
Washington	6	5	1	.545	208	215	Los Angeles	8	3	1	.727	366	236
Pittsburgh	6	6	0	.500	211	263	Chi. Bears	3	8	1	.273	218	262
N.Y. Giants	3	9	0	.250	179	277	Baltimore	3	9	0	.250	182	350
Chi. Cardinals	1	10	1	.091	190	337	Green Bay	2	9	1	.182	200	338

NFL championship: DETROIT 17, Cleveland 16

#### 1952

AMERICAN CON	IFER	EN(	CE				NATIONAL CON	FERE	ENC	Ε			
	W	L	Τ	Pct.	Pts.	OP		W	L	T	Pct.	Pts.	0P
Cleveland	8	4	0	.667	310	213	Detroit	9	3	0	.750	344	192
N.Y. Giants	7	5	0	.583	234	231	Los Angeles	9	3	0	.750	349	234
Philadelphia	7	5	0	.583	252	271	San Francisco	7	5	0	.583	285	221
Pittsburgh	5	7	0	.417	300	273	Green Bay	6	6	0	.500	295	312
Chi. Cardinals	4	8	0	.333	172	221	Chi. Bears	5	7	0	.417	245	326
Washington	4	8	0	.333	240	287	Dallas Texans	1	11	0	.083	182	427

National Conference playoff: DETROIT 31, Los Angeles 21 NFL championship: Detroit 17, CLEVELAND 7

#### 1951

AMERICAN CON	IFER	EN(	CE				NATIONAL CON	IFERE	NC	Ε			
	W	L	T	Pct.	Pts.		W	L	T	Pct.	Pts.	0P	
Cleveland	11	1	0	.917	331	152	Los Angeles	8	4	0	.667	392	261
N.Y. Giants	9	2	1	.818	254	161	Detroit	7	4	1	.636	336	259
Washington	5	7	0	.417	183	296	San Francisco	7	4	1	.636	255	205
Pittsburgh	4	7	1	.364	183	235	Chi. Bears	7	5	0	.583	286	282
Philadelphia	4	8	0	.333	234	264	Green Bay	3	9	0	.250	254	375
Chi. Cardinals	3	9	0	.250	210	287	N.Y. Yanks	1	9	2	.100	241	382

NFL championship: LOS ANGELES 24, Cleveland 17

#### 1950

AMERICAN CO	NFER	EN(	CE				NATIONAL CON	IFERE	ENC	Ε			
	W	L	Τ	Pct.	Pts.	OP		W	L	T	Pct.	Pts.	0P
Cleveland	10	2	0	.833	310	144	Los Angeles	9	3	0	.750	466	309
N.Y. Giants	10	2	0	.833	268	150	Chi. Bears	9	3	0	.750	279	207
Philadelphia	6	6	0	.500	254	141	N.Y. Yanks	7	5	0	.583	366	367
Pittsburgh	6	6	0	.500	180	195	Detroit	6	6	0	.500	321	285
Chi. Cardinals	5	7	0	.417	233	287	Green Bay	3	9	0	.250	244	406
Washington	3	9	0	.250	232	326	San Francisco	3	9	0	.250	213	300
							Baltimore	1	11	0	.083	213	462

American Conference playoff: CLEVELAND 8, N.Y. Giants 3 National Conference playoff: LOS ANGELES 24, Chi. Bears 14 NFL championship: CLEVELAND 30, Los Angeles 28

#### 1949

EASTERN DIVIS	ION					WESTERN DIVI	SION						
	W	L	T	Pct.	Pts.	OP		W	L	T	Pct.	Pts.	0P
Philadelphia	11	1	0	.917	364	134	Los Angeles	8	2	2	.800	360	239
Pittsburgh	6	5	1	.545	224	214	Chi. Bears	9	3	0	.750	332	218
N.Y. Giants	6	6	0	.500	287	298	Chi. Cardinals	6	5	1	.545	360	301
Washington	4	7	1	.364	268	339	Detroit	4	8	0	.333	237	259
N.Y. Bulldogs	1	10	1	.091	153	368	Green Bay	2	10	0	.167	114	329

NFL championship: Philadelphia 14, LOS ANGELES 0

#### 1948

EASTERN DIVI	SION						WESTERN DIV	SION					
	W	L	T	Pct.	Pts.	OP		W	L	T	Pct.	Pts.	0P
Philadelphia	9	2	1	.818	376	156	Chi. Cardinals	11	1	0	.917	395	226
Washington	7	5	0	.583	291	287	Chi. Bears	10	2	0	.833	375	151
N.Y. Giants	4	8	0	.333	297	388	Los Angeles	6	5	1	.545	327	269
Pittsburgh	4	8	0	.333	200	243	Green Bay	3	9	0	.250	154	290
Boston	3	9	0	.250	174	372	Detroit	2	10	0	.167	200	407

NFL championship: PHILADELPHIA 7, Chi. Cardinals 0

#### 1947

EASTERN DIVIS	ION						WESTERN DIVI	SION					
	W	L	T	Pct.	Pts.	OP		W	L	T	Pct.	Pts.	OP
Philadelphia	8	4	0	.667	308	242	Chi. Cardinals	9	3	0	.750	306	231
Pittsburgh	8	4	0	.667	240	259	Chi. Bears	8	4	0	.667	363	241
Boston	4	7	1	.364	168	256	Green Bay	6	5	1	.545	274	210
Washington	4	8	0	.333	295	367	Los Angeles	6	6	0	.500	259	214
N.Y. Giants	2	8	2	.200	190	309	Detroit	3	9	0	.250	231	305

Eastern Division playoff: Philadelphia 21, PITTSBURGH 0 NFL championship: CHI. CARDINALS 28, Philadelphia 21

### 1946

EASTERN DIVIS	ION						WESTERN DIVIS	ION						l
	W	L	T	Pct.	Pts.	OP		W	L	T	Pct.	Pts.	0P	
N.Y. Giants	7	3	1	.700	236	162	Chi. Bears	8	2	1	.800	289	193	
Philadelphia	6	5	0	.545	231	220	Los Angeles	6	4	1	.600	277	257	
Washington	5	5	1	.500	171	191	Green Bay	6	5	0	.545	148	158	
Pittsburgh	5	5	1	.500	136	117	Chi. Cardinals	6	5	0	.545	260	198	
Boston	2	8	1	.200	189	273	Detroit	1	10	0	.091	142	310	

NFL championship: Chi. Bears 24, N.Y. GIANTS 14

#### 1945

ı	EASTERN DIVISI	ON						WESTERN DIVI	SION					
ı		W	L	T	Pct.	Pts.	OP		W	L	T	Pct.	Pts.	0P
	Washington	8	2	0	.800	209	121	Cleveland	9	1	0	.900	244	136
ı	Philadelphia	7	3	0	.700	272	133	Detroit	7	3	0	.700	195	194
ı	N.Y. Giants	3	6	1	.333	179	198	Green Bay	6	4	0	.600	258	173
		3	6	1	.333	123	211	Chi. Bears	3	7	0	.300	192	235
ı	Pittsburgh	2	8	0	.200	79	220	Chi. Cardinals	1	9	0	.100	98	228
ı	Pittsburgh	2	8	0	.200	/9	220	Chi. Cardinals	1	9	0	.100	98	228

NFL championship: CLEVELAND 15, Washington 14

# 1944

EASTERN DIVIS	SION						WESTERN DIV	ISION					
l	W	L	T	Pct.	Pts.	OP		W	L	T	Pct.	Pts.	0P
N.Y. Giants		1	1	.889	206	75	Green Bay	8	2	0	.800	238	141
Philadelphia	7	1	2	.875	267	131	Chi. Bears	6	3	1	.667	258	172
Washington	6	3	1	.667	169	180	Detroit	6	3	1	.667	216	151
Boston	2	8	0	.200	82	233	Cleveland	4	6	0	.400	188	224
Brooklyn	0	10	0	.000	69	166	Card-Pitt	0	10	0	.000	108	328

NFL championship: Green Bay 14, N.Y. GIANTS 7





#### 1943

EASTERN DIVIS	SION						WESTERN DIVIS	ION					
	W	L	T	Pct.	Pts.	OP		W	L	T	Pct.	Pts.	0P
Washington							Chi. Bears	8	1	1	.889	303	157
N.Y. Giants	6	3	1	.667	197	170	Green Bay	7	2	1	.778	264	172
Phil-Pitt	5	4	1	.556	225	230	Detroit	3	6	1	.333	178	218
Brooklyn	2	8	0	.200	65	234	Chi. Cardinals	0	10	0	.000	95	238

Eastern Division playoff: Washington 28, N.Y. GIANTS 0 NFL championship: CHI. BEARS 41, Washington 21

#### 1942

EASTERN DIVIS	ION						WESTERN DIVIS	ION					
	W	L	T	Pct.	Pts.	OP		W	L	T	Pct.	Pts.	OP.
Washington	10	1	0	.909	227	102	Chi. Bears	11	0	0	1.000	376	84
Pittsburgh	7	4	0	.636	167	119	Green Bay	8	2	1	.800	300	215
N.Y. Giants	5	5	1	.500	155	139	Cleveland	5	6	0	.455	150	207
Brooklyn	3	8	0	.273	100	168	Chi. Cardinals	3	8	0	.273	98	209
Philadelphia	2	9	0	.182	134	239	Detroit	0	11	0	.000	38	263
							1						

NFL championship: WASHINGTON 14, Chi. Bears 6

#### 1941

EASTERN DIVISI	ON						WESTERN DIVI	SION						
	W	L	T	Pct.	Pts.	OP		W	L	Τ	Pct.	Pts.	OP	
N.Y. Giants	8	3	0	.727	238	114	Chi. Bears	10	1	0	.909	396	147	
Brooklyn	7	4	0	.636	158	127	Green Bay	10	1	0	.909	258	120	
Washington	6	5	0	.545	176	174	Detroit	4	6	1	.400	121	195	
Philadelphia	2	8	1	.200	119	218	Chi. Cardinals	3	7	1	.300	127	197	
Pittsburgh	1	9	1	.100	103	276	Cleveland	2	9	0	.182	116	244	

Western Division playoff: CHI. BEARS 33, Green Bay 14 NFL championship: CHI. BEARS 37, N.Y. Giants 9

### 1940

	EASTERN DIVISI	ON						WESTERN DIVI	SION					
		W	L	T	Pct.	Pts.	OP		W	L	T	Pct.	Pts.	0P
	Washington	9	2	0	.818	245	142	Chi. Bears	8	3	0	.727	238	152
	Brooklyn	8	3	0	.727	186	120	Green Bay	6	4	1	.600	238	155
	N.Y. Giants	6	4	1	.600	131	133	Detroit	5	5	1	.500	138	153
	Pittsburgh	2	7	2	.222	60	178	Cleveland	4	6	1	.400	171	191
	Philadelphia	1	10	0	.091	111	211	Chi. Cardinals	2	7	2	.222	139	222
П														

NFL championship: Chi. Bears 73, WASHINGTON 0

### 1939

.,.,													
EASTERN DIVISI	ON						WESTERN DIVI	SION					
	W	L	T	Pct.	Pts.	OP		W	L	T	Pct.	Pts.	0P
N.Y. Giants	9	1	1	.900	168	85	Green Bay	9	2	0	.818	233	153
Washington	8	2	1	.800	242	94	Chi. Bears	8	3	0	.727	298	157
Brooklyn	4	6	1	.400	108	219	Detroit	6	5	0	.545	145	150
Philadelphia	1	9	1	.100	105	200	Cleveland	5	5	1	.500	195	164
Pittsburgh	1	9	1	.100	114	216	Chi. Cardinals	1	10	0	.091	84	254

NFL championship: GREEN BAY 27, N.Y. Giants 0

# 1938

EASTERN DIVIS	ION						WESTERN DIVI	SION					
	W	L	T	Pct.	Pts.	OP		W	L	T	Pct.	Pts.	OP
N.Y. Giants	8	2	1	.800	194	79	Green Bay	8	3	0	.727	223	118
Washington	6	3	2	.667	148	154	Detroit	7	4	0	.636	119	108
Brooklyn	4	4	3	.500	131	161	Chi. Bears	6	5	0	.545	194	148
Philadelphia	5	6	0	.455	154	164	Cleveland	4	7	0	.364	131	215
Pittsburgh	2	9	0	.182	79	169	Chi. Cardinals	2	9	0	.182	111	168
							1						

NFL championship: N.Y. GIANTS 23, Green Bay 17

#### 1937

EASTERN DIVIS	ION						WESTERN DIV	ISION					
	W	L	T	Pct.	Pts.	OP		W	L	Τ	Pct.	Pts.	0P
Washington	8	3	0	.727	195	120	Chi. Bears	9	1	1	.900	201	100
N.Y. Giants	6	3	2	.667	128	109	Green Bay	7	4	0	.636	220	122
Pittsburgh	4	7	0	.364	122	145	Detroit	7	4	0	.636	180	105
Brooklyn	3	7	1	.300	82	174	Chi. Cardinals	5	5	1	.500	135	165
Philadelphia	2	8	1	.200	86	177	Cleveland	1	10	0	.091	75	207

NFL championship: Washington 28, CHI. BEARS 21

#### 1936

EASTERN DIVI	SION						WESTERN DIVI	SION					
	W	L	T	Pct.	Pts.	OP		W	L	T	Pct.	Pts.	OP
Boston							Green Bay	10	1	1	.909	248	118
Pittsburgh	6	6	0	.500	98	187	Chi. Bears	9	3	0	.750	222	94
N.Y. Giants	5	6	1	.455	115	163	Detroit	8					
Brooklyn	3	8	1	.273	92	161	Chi. Cardinals	3	8	1	.273	74	143
Philadelphia	1	11	0	.083	51	206							

NFL championship: Green Bay 21, Boston 6; at Polo Grounds, New York, N.Y.

#### 1935

EASTERN DIVIS	SION						WESTERN DIVI	SION					
	W	L	T	Pct.	Pts.	OP		W	L	T	Pct.	Pts.	0P
N.Y. Giants	9	3	0	.750	180	96	Detroit	7	3	2	.700	191	111
Brooklyn	5	6	1	.455	90	141	Green Bay	8	4	0	.667	181	96
Pittsburgh	4	8	0	.333	100	209	Chi. Bears	6	4	2	.600	192	106
Boston	2	8	1	.200	65	123	Chi. Cardinals	6	4	2	.600	99	97
Philadelphia	2	9	0	.182	60	179							

NFL championship: DETROIT 26, N.Y. Giants 7

One game between Boston and Philadelphia was cancelled.

#### 1934

EASTERN DIVIS	ION						WESTERN DIVI	SION					
	W	L	T	Pct.	Pts.	OP		W	L	T	Pct.	Pts.	0P
N.Y. Giants	8	5	0	.615	147	107	Chi. Bears	13	0	0	1.000	286	86
Boston	6	6	0	.500	107	94	Detroit	10	3	0	.769	238	59
Brooklyn	4	7	0	.364	61	153	Green Bay	7	6	0	.538	156	112
Philadelphia	4	7	0	.364	127	85	Chi. Cardinals	5	6	0	.455	80	84
Pittsburgh	2	10	0	.167	51	206	St. Louis	1	2	0	.333	27	61
							Cincinnati	0	8	0	.000	10	243

NFL championship: N.Y. GIANTS 30, Chi. Bears 13

### 1933

EASTERN DIVI	SION						WESTERN DIV	SION					
l	W	L	Τ	Pct.	Pts.	OP		W	L	T	Pct.	Pts.	0P
N.Y. Giants	11	3	0	.786	244	101	Chi. Bears	10	2	1	.833	133	82
Brooklyn	5	4	1	.556	93	54	Portsmouth	6	5	0	.545	128	87
Boston	5	5	2	.500	103	97	Green Bay	5	7	1	.417	170	107
Philadelphia	3	5	1	.375	77	158	Cincinnati	3	6	1	.333	38	110
Pittsburgh	3	6	2	.333	67	208	Chi. Cardinals	1	9	1	.100	52	101

NFL championship: CHI. BEARS 23, N.Y. Giants 21





hicago Bears and Portsmouth hed regularly scheduled game lace. Bears won playoff game, punted in standings.  931  Wreen Bay Packers 12 ortsmouth Spartans 11 hicago Bears 8 hicago Cardinals 5 ew York Giants 7 rovidence Steam Roller 4 taten Island Stapletons 4 teveland Indians 2 cooklyn Dodgers 2 ankford Yellow Jackets 1 930  Wreen Bay Packers 10 ew York Giants 13 hicago Bears 10 feath of the Island Stapletons 5 hicago Cardinals 5 totsmouth Spartans 5 hicago Cardinals 5 totsmouth Spartans 5 totsmouth Spartans 5 timepolis Red Jackets 4 inneapolis Red Jackets 14 hinneapolis Red	7 1 1 3 3 5 2 4 4 4 6 8 9 9 9 9 9 9 9 9 9 9 9 9 9 9 9 9 9 9	6 1 4 2 0 2 3 anrtan ed fo 0 0 0 0 0 1 3	.875 .769 .750 .500 .400 .250 .250 .222 s fin- r first .857 .786 .615 .556	New York Gianls Green Bay Packers Chicago Bears Chicago Bears Cleveland Bulldogs Providence Steam Roller New York Yankees Frankford Yellow Jackels Pottsville Maroons Chicago Cardinals Dayton Triangles Duluth Eskimos Buffalo Bisons  1926 Frankford Yellow Jackels Chicago Bears	W 11 7 9 8 8 7 6 5 3 1 1 0	L 1 2 3 4 5 8 9 8 7 6 8 5 L	T 1 1 2 1 1 1 3 0 1 1 0 0	Pct917 .778 .750 .667 .615 .467 .400 .385 .300 .143 .111 .000	Cleveland Bulldogs Chicago Bears Frankford Yellow Jackets Duluth Kelleys Rock Island Independents Green Bay Packers Racine Legion Chicago Cardinals Buffalo Bisons Columbus Tigers Hammond Pros Milwaukee Badgers	W 7 6 11 5 5 7 4 5 6 4 2 5	2 1 2 4 3 4 5	1 .875 4 .857 1 .846 0 .833 2 .714 0 .636 3 .571 1 .556 0 .545 0 .500 1 .500	Chicago Staleys Buffalo All-Americans Akron Pros Canton Bulldogs Rock Island Independents Evansville Crimson Giants Green Bay Packers Dayton Triangles Chicago Cardinals Rochester Jeffersons	3 4 3 2 3 1	1 3 2 2 2 2 4 3 5	1 .9 2 .9
hicago Bears 7 reen Bay Packers 10 ordsmouth Spartans 6 oston Braves 4 ew York Giants 4 ew York Giants 2 taten Island Stapletons 2 taten Island Stapletons 2 thicago Bears and Portsmouth hed regularly scheduled game lace. Bears won playoff game, pounted in standings.  931  Wreen Bay Packers 12 ordsmouth Spartans 11 hicago Bears 8 hicago Cardinals 5 ew York Giants 7 rovidence Steam Roller 4 telveland Indians 2 rooklyn Dodgers 2 rankford Yellow Jackets 1 ew York Giants 13 hicago Bears 9 rooklyn Dodgers 7 rovidence Steam Roller 1 stand Stapletons 4 telveland Indians 2 rooklyn Dodgers 7 rovidence Steam Roller 1 stand Stapletons 10 ew York Giants 13 hicago Bears 9 rooklyn Dodgers 7 rovidence Steam Roller 1 stand Stapletons 15 hicago Cardinals 13 hicago Cardinals 14 hicago Cardinals 14 hicago Cardinals 15 hicago Cardinals 15 hicago Cardinals 15 hicago Cardinals 15 hicago Cardinals 15 hicago Cardinals 15 hicago Cardinals 15 hicago Cardinals 15 hicago Cardinals 15 hicago Cardinals 15 hicago Cardinals 15 hicago Cardinals 15 hicago Cardinals 15 hicago Cardinals 15 hicago Cardinals 15 hicago Cardinals 15 hicago Cardinals 15 hicago Cardinals 15 hicago Cardinals 16 hicago Cardinals 16 hicago Cardinals 16 hicago Cardinals 16 hicago Cardinals 16 hicago Cardinals 16 hicago Cardinals 17 hicago Cardinals 17 hicago Cardinals 18 hicago Cardinals 18 hicago Cardinals 18 hicago Cardinals 18 hicago Cardinals 18 hicago Cardinals 18 hicago Cardinals 18 hicago Cardinals 18 hicago Cardinals 18 hicago Cardinals 18 hicago Cardinals 18 hicago Cardinals 18 hicago Cardinals 18 hicago Cardinals	7 1 1 3 3 5 2 4 4 4 6 8 9 9 9 9 9 9 9 9 9 9 9 9 9 9 9 9 9 9	6 1 4 2 0 2 3 anrtan ed fo 0 0 0 0 0 1 3	.875 .769 .750 .500 .400 .250 .250 .222 s fin- r first .857 .786 .615 .556	Green Bay Packers Chicago Bears Cleveland Bulldogs Providence Steam Roller New York Yankees Frankford Yellow Jackets Pottsville Maroons Chicago Cardinals Dayton Triangles Duluth Eskimos Buffalo Bisons  1926 Frankford Yellow Jackets Chicago Bears	11 7 9 8 8 7 6 5 3 1 1 0	1 2 3 4 5 8 9 8 7 6 8 5	1 1 2 1 1 1 3 0 1 1 0	.917 .778 .750 .667 .615 .467 .400 .385 .300 .143 .111	Chicago Bears Frankford Yellow Jackets Duluth Kelleys Rock Island Independents Green Bay Packers Racine Legion Chicago Cardinals Buffalo Bisons Columbus Tigers Hammond Pros Milwaukee Badgers	7 6 11 5 7 4 5 6 4 2	1 1 2 1 2 4 3 4 5 4 2	1 .875 4 .857 1 .846 0 .833 2 .714 0 .636 3 .571 1 .556 0 .545 0 .500 1 .500	Chicago Staleys Buffalo All-Americans Akron Pros Canton Bulldogs Rock Island Independents Evansville Crimson Giants Green Bay Packers Dayton Triangles Chicago Cardinals Rochester Jeffersons	9 9 8 5 4 3 4 3 2 3	1 1 3 2 2 2 2 2 4 3 3 5	1 .9 .9 .7 .7 .7 .7 .7 .7 .7 .6 .6 .6 .6 .6 .6 .6 .6 .6 .6 .6 .6 .6
reen Bay Packers 10 ortsmouth Spartans 6 soston Braves 4 ew York Giants 4 ew York Giants 2 taken Island Stapletons 2 thicago Cardinals 2 talen Island Stapletons 2 thicago Bears and Portsmouth hed regularly scheduled game lace. Bears won playoff game, numled in standings.  931  Wreen Bay Packers 12 ortsmouth Spartans 11 hicago Bears 8 hicago Cardinals 5 hicago Bears 8 hicago Cardinals 7 rovidence Steam Roller 4 talen Island Stapletons 4 teveland Indians 2 rooklyn Dodgers 2 rankford Yellow Jackets 1  930  Wreen Bay Packers 10 ew York Giants 7 rovidence Steam Roller 1 talen Island Stapletons 4 teveland Indians 2 rooklyn Dodgers 2 rooklyn Dodgers 2 rooklyn Dodgers 3 rovidence Steam Roller 1 talen Island Stapletons 5 hicago Cardinals 5 rotsmouth Spartans 5 rankford Yellow Jackets 4 inneapolis Red Jackets 1 ewark Tornadoes 1	) 3 2 4 4 4 6 8 9 2 6 2 7 7 6 8 8 5 4 4 4 6 8 2 8 2 12	1 4 2 2 0 2 3 artan ed fo , who	.769 .750 .500 .400 .250 .222 s fin- r first ich Pct. .857 .786 .615	Green Bay Packers Chicago Bears Cleveland Bulldogs Providence Steam Roller New York Yankees Frankford Yellow Jackets Pottsville Maroons Chicago Cardinals Dayton Triangles Duluth Eskimos Buffalo Bisons  1926 Frankford Yellow Jackets Chicago Bears	7 9 8 8 7 6 5 3 1 1 0	2 3 4 5 8 9 8 7 6 8 5	1 2 1 1 1 3 0 1 1 0	.778 .750 .667 .615 .467 .400 .385 .300 .143	Chicago Bears Frankford Yellow Jackets Duluth Kelleys Rock Island Independents Green Bay Packers Racine Legion Chicago Cardinals Buffalo Bisons Columbus Tigers Hammond Pros Milwaukee Badgers	6 11 5 7 4 5 6 4 2	1 2 1 2 4 3 4 5 4	4 .857 1 .846 0 .833 2 .714 0 .636 3 .571 1 .556 0 .545 0 .500 1 .500	Buffalo All-Americans Akron Pros Canton Bulldogs Rock Island Independents Evansville Crimson Giants Green Bay Packers Dayton Triangles Chicago Cardinals Rochester Jeffersons	9 8 5 4 3 4 3 2 3	1 3 2 2 2 2 4 3 5	2 .9 1 .7 3 .7 1 .6 0 .6 1 .5 2 .5 0 .4 0 .3
ortsmouth Spartans 6 oston Braves 4 ew York Giants 4 trooklyn Dodgers 3 hicago Cardinals 2 taten Island Stapletons 2 hicago Ears won playoff game, burnled in standings.  931 Wreen Bay Packers 12 ortsmouth Spartans 11 hicago Bears 2 totsmouth Spartans 11 hicago Bears 8 hicago Cardinals 5 ew York Giants 7 rovidence Steam Roller 4 taten Island Stapletons 4 eleveland Indians 2 rotoklyn Dodgers 2 ankford Yellow Jackets 1 930 Wreen Bay Packers 10 ew York Giants 1 1 hicago Bears 10 hicago Ears 11 hicago Ears 10 hicago Ears 11 hicago Ears 11 hicago Ears 12 hicago Ears 12 hicago Ears 13 hicago Cardinals 5 hicago Ears 10 hicago Cardinals 5 h	5 2 4 4 6 6 8 9 9 9 9 9 9 9 9 9 9 9 9 9 9 9 9 9	4 2 0 2 3 anrtan ed fo 0 0 0 0 1 3	.750 .500 .400 .250 .250 .222 s fin- r first .857 .786 .615	Chicago Bears Cleveland Bulldogs Providence Steam Roller New York Yankees Frankford Yellow Jackets Pottsville Maroons Chicago Cardinals Dayton Triangles Duluth Eskinos Buffalo Bisons  1926 Frankford Yellow Jackets Chicago Bears	9 8 7 6 5 3 1 1 0	3 4 5 8 9 8 7 6 8 5	2 1 1 1 3 0 1 1 0	.750 .667 .615 .467 .400 .385 .300 .143	Frankford Yellow Jackets Duluth Kelleys Rock Island Independents Green Bay Packers Racine Legion Chicago Cardinals Buffalo Bisons Columbus Tigers Hammond Pros Milwaukee Badgers	11 5 7 4 5 6 4 2	2 1 2 4 3 4 5 4 2	1 .846 0 .833 2 .714 0 .636 3 .571 1 .556 0 .545 0 .500 1 .500	Akron Pros Canton Bulldogs Rock Island Independents Evansville Crimson Giants Green Bay Packers Dayton Triangles Chicago Cardinals Rochester Jeffersons	8 5 4 3 4 3 2 3	3 2 2 2 2 4 3 5	1 .7 3 .7 1 .6 0 .6 1 .5 2 .5 0 .4 0 .3
oston Braves 4  ew York Giants 4  rocklyn Dodgers 3  hicago Cardinals 2  taten Island Stapletons 2  thicago Bears and Portsmouth head regularly scheduled game lace. Bears won playoff game, punted in standings.  931  wreen Bay Packers 12  ortsmouth Spartans 11  hicago Bears 8  hicago Cardinals 5  ew York Giants 7  rovidence Steam Roller 4  taten Island Stapletons 4  teveland Indians 2  rocklyn Dodgers 2  rankford Yellow Jackets 1  930  wreen Bay Packers 10  ew York Giants 13  hicago Bears 9  rocklyn Dodgers 2  ronklyn Dodgers 1  rocklyn Dodgers 1  rovidence Steam Roller 1  staten Island Stapletons 15  hicago Cardinals 13  hicago Cardinals 13  hicago Cardinals 13  hicago Cardinals 13  rocklyn Dodgers 9  rovidence Steam Roller 1  staten Island Stapletons 5  hicago Cardinals 5  ortsmouth Spartans 5  ronkford Yellow Jackets 4  inneapolis Red Jackets 1  ewark Tornadoes 1	1 4 6 6 8 9 9 9 9 9 9 9 9 9 9 9 9 9 9 9 9 9	2 0 2 3 anrtan ed fo 0 0 0 0 1 3	.500 .400 .250 .250 .222 s fin- r first ich Pct. .857 .786 .615	Cleveland Bulldogs Providence Steam Roller New York Yankees Frankford Yellow Jackets Pottsville Maroons Chicago Cardinals Dayton Triangles Duluth Eskimos Buffalo Bisons 1926 Frankford Yellow Jackets Chicago Bears	8 7 6 5 3 1 1 0	4 5 8 9 8 7 6 8 5	1 1 3 0 1 1 0	.667 .615 .467 .400 .385 .300 .143	Duluth Kelleys Rock Island Independents Green Bay Packers Racine Legion Chicago Cardinals Buffalo Bisons Columbus Tigers Hammond Pros Milwaukee Badgers	5 7 4 5 6 4 2	1 2 4 3 4 5 4 2	0 .833 2 .714 0 .636 3 .571 1 .556 0 .545 0 .500	Canton Bulldogs Rock Island Independents Evansville Crimson Giants Green Bay Packers Dayton Triangles Chicago Cardinals Rochester Jeffersons	5 4 3 4 3 2 3 1	2 2 2 2 4 3 5	3 .7 1 .6 0 .6 1 .6 1 .5 2 .5 0 .4 0 .3
ew York Giants	1 6 3 9 2 6 2 7 7 1th Spanes tié e, 9-0 1 L 2 2 1 3 5 4 4 6 4 6 2 8 2 12	2 0 2 3 artan ed fo , who	.400 .250 .250 .222 s fin- r first ich Pct. .857 .786 .615	Providence Steam Roller New York Yankees Frankford Yellow Jackels Pottsville Maroons Chicago Cardinals Dayton Triangles Duluth Eskimos Buffalo Bisons 1926 Frankford Yellow Jackels Chicago Bears	8 7 6 5 3 1 1 0	5 8 9 8 7 6 8 5	1 1 3 0 1 1 0	.615 .467 .400 .385 .300 .143 .111	Rock Island Independents Green Bay Packers Racine Legion Chicago Cardinals Buffalo Bisons Columbus Tigers Hammond Pros Milwaukee Badgers	5 7 4 5 6 4 2	2 4 3 4 5 4 2	2 .714 0 .636 3 .571 1 .556 0 .545 0 .500 1 .500	Rock Island Independents Evansville Crimson Giants Green Bay Packers Dayton Triangles Chicago Cardinals Rochester Jeffersons	4 3 3 4 3 2 3 1	2 2 4 3 5 2	1 .6 0 .6 1 .5 2 .5 0 .4 0 .3
rooklyn Dodgers 3 hicago Cardinals 2 talen Island Staplelons 2 hicago Bears and Portsmouth hed regularly scheduled game ace. Bears won playoff game, nunted in standings.  931  Wreen Bay Packers 12 tortsmouth Spartans 11 hicago Bears 8 hicago Cardinals 5 ew York Giants 7 rovidence Steam Roller 4 talen Island Staplelons 4 leveland Indians 2 rooklyn Dodgers 2 rankford Yellow Jackets 10  930  Wreen Bay Packers 10 ew York Giants 13 hicago Bears 10 hicago Bears 10 rooklyn Dodgers 2 rooklyn Dodgers 17 rovidence Steam Roller 13 hicago Bears 15 rooklyn Dodgers 17 rovidence Steam Roller 15 talen Island Stapletons 15 hicago Bears 15 rooklyn Dodgers 17 rovidence Steam Roller 15 talen Island Stapletons 15 hicago Cardinals 5 rooklyn Dodgers 7 rovidence Steam Roller 15 talen Island Stapletons 15 hicago Cardinals 5 rotsmouth Spartans 15 ronkford Yellow Jackets 1 ewark Tornadoes 1	3 9 9 6 2 7 7 6 2 7 7 7 7 1 1 L 2 2 2 1 3 3 3 5 5 4 4 4 4 4 6 8 2 12 12 12 12 12 12 12 12 12 12 12 12 1	0 2 3 antan ed fo , wh	.250 .250 .222 s fin- r first ich Pct. .857 .786 .615	New York Yankees Frankford Yellow Jackels Pottsville Maroons Chicago Cardinals Dayton Triangles Duluth Eskimos Buffalo Bisons 1926 Frankford Yellow Jackels Chicago Bears	7 6 5 3 1 1 0	8 9 8 7 6 8 5	1 3 0 1 1 0	.467 .400 .385 .300 .143 .111	Green Bay Packers Racine Legion Chicago Cardinals Buffalo Bisons Columbus Tigers Hammond Pros Milwaukee Badgers	7 4 5 6 4 2	4 3 4 5 4 2	0 .636 3 .571 1 .556 0 .545 0 .500 1 .500	Evansville Crimson Giants Green Bay Packers Dayton Triangles Chicago Cardinals Rochester Jeffersons	3 4 3 2 3 1	2 2 4 3 5 2	0 .6 1 .6 1 .5 2 .5 0 .4 0 .3
1	2 6 7 7 1th Spanes tiete e, 9-0, 1 L 2 2 2 1 3 3 5 4 4 4 6 8 2 12 12	2 3 nrtan ed fo , who 0 0 0 0 1 3	.250 .222 s fin- r first ich Pct. .857 .786 .615	Frankford Yellow Jackels Pottsville Maroons Chicago Cardinals Dayton Triangles Duluth Eskimos Buffalo Bisons 1926 Frankford Yellow Jackels Chicago Bears	6 5 3 1 1 0	9 8 7 6 8 5	3 0 1 1 0	.400 .385 .300 .143 .111	Racine Légion Chicago Cardinals Buffalo Bisons Columbus Tigers Hammond Pros Milwaukee Badgers	4 5 6 4 2	3 4 5 4 2	3 .571 1 .556 0 .545 0 .500 1 .500	Green Bay Packers Dayton Triangles Chicago Cardinals Rochester Jeffersons	3 4 3 2 3 1	2 4 3 5 2	1 .6 1 .5 2 .5 0 .4 0 .3
taten Island Stapletons         2           thicago Bears and Portsmouth           hed regularly scheduled game           ace. Bears won playoff game,           pounted in standings.           931           wreen Bay Packers         12           ortsmouth Spartans         11           hicago Bears         8           hicago Cardinals         5           ew York Giants         7           voidence Steam Roller         4           taten Island Stapletons         2           teveland Indians         2           ronklyn Dodgers         2           rankford Yellow Jackets         1           930         W           reen Bay Packers         9           ow York Giants         13           hicago Bears         9           rovidence Steam Roller         6           taten Island Stapletons         5           forbindings         5           rovidence Steam Roller         6           taten Island Stapletons         5           staten Island Stapletons         5           staten Island Stapletons         5           staten Island Stapletons         5           staten Island Stapleton	2 7 7 th Spanes tiet   1 L 2 2 2 1 3 3 5 4 4 4 6 8 2 8 2 12	3 artan ed fo. who T 0 0 0 1 3	.222 s fin- r first ich Pct. .857 .786 .615 .556	Pottsville Maroons Chicago Cardinals Dayton Triangles Duluth Eskimos Buffalo Bisons 1926 Frankford Yellow Jackets Chicago Bears	5 3 1 1 0	8 7 6 8 5	0 1 1 0	.385 .300 .143 .111	Chicago Cardinals Buffalo Bisons Columbus Tigers Hammond Pros Milwaukee Badgers	5 6 4 2	4 5 4 2	1 .556 0 .545 0 .500 1 .500	Dayton Triangles Chicago Cardinals Rochester Jeffersons	4 3 2 3 1	4 3 3 5 2	1 .! 2 .! 0 0 .:
hicago Bears and Portsmouth hed regularly scheduled game ace. Bears won playoff game, variety of the properties of the p	I L L 2 2 2 1 3 3 5 4 4 4 4 6 4 4 6 2 8 2 12	T 0 0 0 1 3	r first ich Pct. .857 .786 .615	Chicago Cardinals Dayton Triangles Duluth Eskimos Buffalo Bisons 1926 Frankford Yellow Jackets Chicago Bears	3 1 1 0	7 6 8 5	1 1 0	.300 .143 .111	Buffalo Bisons Columbus Tigers Hammond Pros Milwaukee Badgers	6 4 2	5 4 2	0 .545 0 .500 1 .500	Chicago Cardinals Rochester Jeffersons	3 2 3 1	3 5 2	2 . 0 . 0 .
hed regularly scheduled game ace. Bears won playoff game, punted in standings.  931  Wreen Bay Packers 12 trytsmouth Spartans 11 hicago Bears 8 hicago Cardinals 5 ew York Giants 7 ovidence Steam Roller 4 aten Island Stapletons 4 eveland Indians 2 cooklyn Dodgers 2 cankford Yellow Jackets 1 930  Wreen Bay Packers 10 ew York Giants 13 hicago Bears 10 ovidence Steam Roller 10 ovidence Steam Roller 10 ovidence Steam Roller 11 ovidence Steam Roller 12 ovidence Steam Roller 13 hicago Bears 9 cooklyn Dodgers 7 ovidence Steam Roller 13 hicago Bears 15 steam Roller 14 aten Island Stapletons 15 hicago Cardinals 5 stembouth Spartans 15 ankford Yellow Jackets 1 ewark Tornadoes 1 average 2 ankford Yellow Jackets 1 ewark Tornadoes 1 average 2 ankford Yellow Jackets 1 ewark Tornadoes 1	nes tiée, 9-0, 1 L 2 2 2 1 3 3 5 4 4 4 4 6 4 2 8 2 12	T 0 0 0 1 3	Pct857 .786 .615 .556	Dayton Triangles Duluth Eskimos Buffalo Bisons  1926 Frankford Yellow Jackets Chicago Bears	1 1 0	6 8 5	1 0	.143 .111	Columbus Tigers Hammond Pros Milwaukee Badgers	4	4	0 .500 1 .500	Rochester Jeffersons	2 3 1	3 5 2	0 . 0 . 0 .
ace. Bears won playoff game, vunted in standings.  931  Wreen Bay Packers 12 strtsmouth Spartans 11 nicago Bears 8 nicago Cardinals 5 ew York Giants 7 ovidence Steam Roller 4 aten Island Stapletons 4 eveland Indians 2 ooklyn Dodgers 2 ankford Yellow Jackets 1  930  Wreen Bay Packers 10 ew York Giants 13 nicago Bears 9 ooklyn Dodgers 5 strismouth Stapletons 5 ankford Yellow Jackets 4 nneapolis Red Jackets 1 ewark Tornadoes 1	e, 9-0, 1 L 2 2 2 1 3 3 5 4 4 4 6 2 8 2 12	T 0 0 0 1 3	Pct. .857 .786 .615	Duluth Eskimos Buffalo Bisons 1926 Frankford Yellow Jackets Chicago Bears	1 0	8 5	0	.111	Hammond Pros Milwaukee Badgers	2	2	1 .500		3	5 2	0 .
931  Ween Bay Packers 12 ordsmouth Spartans 11 nicago Bears 8 nicago Cardinals 5 week (Giants 7 ovidence Steam Roller 4 aten Island Stapletons 2 ankford Yellow Jackets 10 ew York Giants 13 nicago Bears 9 ooklyn Dodgers 2 ankford Yellow Jackets 10 ew York Giants 13 nicago Bears 9 ooklyn Dodgers 7 ovidence Steam Roller 13 ankford Yellow Jackers 10 ew York Giants 13 nicago Bears 9 ooklyn Dodgers 7 ovidence Steam Roller 15 aten Island Stapletons 5 aten Island	1 L 2 2 2 1 3 3 5 4 7 6 4 4 4 4 6 2 8 2 12	T 0 0 0 0 1 3	Pct. .857 .786 .615	Buffalo Bisons  1926 Frankford Yellow Jackets Chicago Bears	0 W	5			Milwaukee Badgers					1	2	0 .
931  Wreen Bay Packers 12  vitsmouth Spartans 11  licago Bears 8  licago Cardinals 5  sw York Giants 7  ovidence Steam Roller 4  aten Island Stapletons 4  eveland Indians 2  ooklyn Dodgers 1  930  Wreen Bay Packers 10  wy York Giants 13  hicago Bears 9  ooklyn Dodgers 2  ooklyn Dodgers 10  ooklyn Dodgers 5  ooklyn Dodgers 5  sow York Giants 13  hicago Bears 9  ooklyn Dodgers 7  ovidence Steam Roller 16  aten Island Stapletons 5  sincago Cardinals 5  vrtsmouth Spartans 5  ankford Yellow Jackets 4  Inneapolis Red Jackets 1  ewark Tornadoes 1	2 2 3 3 5 4 7 6 4 4 4 6 2 8 2 12	0 0 0 0 1 3	.857 .786 .615 .556	1926 Frankford Yellow Jackets Chicago Bears	W		U	.000					Washington Senators			
ween Bay Packers 12  Introduction Spartans 12  Introduction Spartans 13  Inicago Bears 8  Inicago Cardinals 5  Introduction Steam Roller 4  Interest 15  Interest	2 2 3 3 5 4 7 6 4 4 4 6 2 8 2 12	0 0 0 0 1 3	.857 .786 .615 .556	Frankford Yellow Jackets Chicago Bears		L			Akron Indians	2	6			1		
ween Bay Packers 12  Introduction Spartans 12  Introduction Spartans 13  Inicago Bears 8  Inicago Cardinals 5  Introduction Steam Roller 4  Interest 15  Interest	2 2 3 3 5 4 7 6 4 4 4 6 2 8 2 12	0 0 0 0 1 3	.857 .786 .615 .556	Frankford Yellow Jackets Chicago Bears		L			Dayton Triangles	2	6			1		1
een Bay Packers         12           virtsmouth Spartans         11           iicago Bears         8           iicago Bears         8           iicago Cardinals         7           ew York Giants         7           ovidence Steam Roller         4           aten Island Stapletons         2           eveland Indians         2           ooklyn Dodgers         2           ankford Yellow Jackels         1           930           we een Bay Packers         10           ew York Giants         13           iicago Bears         9           owldence Steam Roller         3           aten Island Stapletons         5           iicago Cardinals         5           ristmouth Spartans         5           ankford Yellow Jackets         4           nneapolis Red Jackets         1           ewark Tornadoes         1	2 2 3 3 5 4 7 6 4 4 4 6 2 8 2 12	0 0 0 0 1 3	.857 .786 .615 .556	Chicago Bears			Τ	Pct.	Kansas City Blues	2	7			1		0
11   12   13   14   15   15   16   16   16   16   16   16	3 5 4 7 6 4 4 4 4 6 2 8 2 12	0 0 0 1 3	.786 .615 .556	Chicago Bears		1	2	.933	Kenosha Maroons	0	4			1	5	
1	3 5 5 4 7 6 1 4 1 6 2 8 2 12	0 0 1 3	.615 .556		12	1	3	.923	Minneapolis Marines	0	6	000.		1	8	0
1	5 4 7 6 4 4 4 6 2 8 2 12	0 1 3	.556	Pottsville Maroons	10	2		.833	Rochester Jeffersons	0		000.		0		0
w York Giants 7 ovidence Steam Roller 4 aten Island Stapletons 4 eveland Indians 2 ooklyn Dodgers 1  930  ween Bay Packers 10 wew York Giants 13 icago Bears 9 ooklyn Dodgers 7 ovidence Steam Roller 6 aten Island Stapletons 5 icago Cardinals 5 istsmouth Spartans 3 ankford Yellow Jackets 1 wark Tornadoes 1	7 6 1 4 1 6 2 8 2 12	1		Kansas City Cowboys	8	3	0	.727					Muncie Flyers	0	2	0
2014   2014	4 4 6 2 8 2 12	3	E20	Green Bay Packers	7	3	3	.700	1923				Louisville Brecks	0		0
### atten Island Stapletons   4   ### eveland Indians   2   ### ooklyn Dodgers   2   ### attention   2   #	4 6 2 8 2 12		.538	Los Angeles Buccaneers	6	3	1	.667		W	L	T Pct		0	2	
eveland Indians         2           obdyn Dodgers         2           ankford Yellow Jackets         1           9300           ween Bay Packers         10           w York Glants         13           icago Bears         9           ooklyn Dodgers         7           ovlidence Steam Roller         5           aten Island Stapletons         5           icago Cardinals         5           irsmouth Spartans         5           ankford Yellow Jackets         4           nneapolis Red Jackets         1           wark Tornadoes         1	2 8 2 12	- 1		New York Giants	8	4	i	.667	Canton Bulldogs	11		1 1.000		-		
200klyn Dodgers	12	Λ	.400	Duluth Eskimos	6	5	3	.545	Chicago Bears	9		1 .818				
930   Ween Bay Packers   10   Ween Bay Packers   10   Work Glants   13   icago Bears   9   oktyn Dodgers   7   ovidence Steam Roller   6   icago Cardinato   5   icago Cardina			.200	Buffalo Rangers	4	4	2	.500	Green Bay Packers	7		1 .778		W	L	Т
930 Ween Bay Packers 10 W York Giants 13 icago Bears 9 ooklyn Dodgers 7 ovidence Steam Roller 16 eten Island Stapletons 5 irsmouth Spartans 5 ankford Yellow Jackets 4 nneapolis Red Jackets 1 wark Tornadoes 10 word Yellow Jackets 1 wark Tornadoes 10 meet	l 6		.143	Chicago Cardinals	5	6	1	.455	Milwaukee Badgers	7		3 .778		8		3 1
ween Bay Packers 10 w York Glants 13 icago Bears 9 boklyn Dodgers 7 vividence Steam Roller 6 aten Island Stapletons 5 rasmouth Spartans 5 rismouth Spartans 4 nneapolis Red Jackets 1 wark Tornadoes 1		1	.143	Providence Steam Roller	5	7	1	.417	Cleveland Indians	3		3 .750		10		2
ween Bay Packers 10 w York Glants 13 icago Bears 9 boklyn Dodgers 7 vividence Steam Roller 6 aten Island Stapletons 5 rasmouth Spartans 5 rismouth Spartans 4 nneapolis Red Jackets 1 wark Tornadoes 1				Detroit Panthers	4	6	2	.400	Chicago Cardinals	8		0 .667		9		1
een Bay Packers         10           w York Giants         13           icago Bears         9           ooktyn Dodgers         7           ovidence Steam Roller         6           sten Island Stapletons         5           icago Cardinals         5           rtsmouth Spartans         5           ankford Yellow Jackets         4           nneapolis Red Jackets         1           wark Tornadoes         1				Hartford Blues	3	7	0	.300	Duluth Kelleys	4		0 .571		6		2
w York Glants         13           icago Bears         9           soklyn Dodgers         7           vividence Steam Roller         5           sten Island Stapletons         5           icago Cardinals         5           stramouth Spartans         5           snkford Yellow Jackets         4           nneapolis Red Jackets         1           wark Tornadoes         1			Pct.	Brooklyn Lions	3	8	0	.273	Buffalo All-Americans	5		3 .556				2
icago Bears 9, oklyn Dodgers 7, dielen Island Stapletons 5, icago Cardinals 5, rismouth Spartans 5, nikford Yellow Jackets 4, nneapolis Red Jackets 1, wark Tornadoes 1			.769	Milwaukee Badgers	2	7	0	.222	Columbus Tigers	5	4			5		2
ooklyn Dodgers 7  ovidence Steam Roller 6  toten Island Stapletons 5  icago Cardinals 5  rtsmouth Spartans 5  ankford Yellow Jackets 4  nneapolis Red Jackets 1  wark Tornadoes 1			.765	Akron Indians	1	4	3	.200	Racine Legion	4		2 .500		6		2
ovidence Steam Roller 6 sten Island Stapletons 5 icago Cardinals 5 rtsmouth Spartans 5 ntheford Yellow Jackets 4 nneapolis Red Jackets 1 wark Tornadoes 1	4	1	.692	Dayton Triangles	1	4	1	.200	Toledo Maroons	3		2 .500		7		2
aten Island Stapletons 5 iicago Cardinals 5 tsmouth Spartans 5 ankford Yellow Jackets 4 neapolis Red Jackets 1 wark Tornadoes 1	4	1	.636	Racine Tornadoes	1	4	0	.200	Rock Island Independents		3			2	3	
icago Cardinals 5 rtsmouth Spartans 5 ankford Yellow Jackets 4 nneapolis Red Jackets 1 wark Tornadoes 1	5 4	1	.600	Columbus Tigers	1	6	0	.143	Minneapolis Marines	2		2 .286		2		2
rtsmouth Spartans 5 ankford Yellow Jackets 4 nneapolis Red Jackets 1 wark Tornadoes 1	5	2	.500	Canton Bulldogs	1	9	3	.100	St. Louis All-Stars	1		2 .200		2	5	
ankford Yellow Jackets 4 nneapolis Red Jackets 1 wark Tornadoes 1	6	2	.455	Hammond Pros	0	4	0	.000	Hammond Pros	1	5			2		0
nneapolis Red Jackets 1 wark Tornadoes 1	6	3	.455	Louisville Colonels	0	4	0	.000	Dayton Triangles	1	6			2		2
wark Tornadoes 1	1 13	1	.222	Edulaville Goldriela	U	7	U	.000	Akron Indians	1	6			0		0
ewark Tornadoes 1	1 7	1	.125	1925					Oorang Indians		10			·		
929	10	1	.091	1723	W	L	Τ	Pct.	Louisville Brecks	0		000.		main	taineo	l fo
929				Chicago Cardinals	11	2	1	.846	Rochester Jeffersons	0		000.		mpion	shin v	vas
				Pottsville Maroons	10	2	0	.833	Troundator Solidioonis	•			awarded to the Akron Pros			
W	/ L	Τ	Pct.	Detroit Panthers	8	2		.800	1922				ing on April 30, 1921. Club			
een Bay Packers 12			1.000	New York Giants	8	4	0	.667	.,	W	L	T Pct			00 00	100
ew York Giants 13			.929	Akron Indians	4	2	2	.667	Canton Bulldogs	10		2 1.000				
ankford Yellow Jackets 10			.714	Frankford Yellow Jackets		7	0	.650	Chicago Bears	9		0 .750				
icago Cardinals 6			.500	Chicago Bears	9	5	3	.643	Chicago Cardinals	8		0 .727				
ston Bulldogs 4			.500	Rock Island Independents	5	3	3	.625	Toledo Maroons	5		2 .714				
aten Island Stapletons 3			.429	Green Bay Packers	8	5	0	.615	Rock Island Independents	4	2		I			
ovidence Steam Roller 4			.400	Providence Steam Roller	6	5	1	.545	Racine Legion	6		1 .600				
ange Tornadoes 3		4	.375	Canton Bulldogs	4	4	0	.500	Dayton Triangles	4	3					
icago Bears 4			.308	Cleveland Bulldogs	5	8	1	.385	Green Bay Packers	4	3					
ffalo Bisons 1		1	.125	Kansas City Cowboys	2	5	1	.286	Buffalo All-Americans	5	4					
nneapolis Red Jackets 1		0	.100	Hammond Pros	1	4	0	.200	Akron Pros	3	5					
				Buffalo Bisons	i			.143	Milwaukee Badgers	2		3 .333				
yton Triangles 0	) 6	U	.000	Duluth Kellevs	0			.000	Oorang Indians	3	6					
020				Rochester Jeffersons	0		1	.000	Minneapolis Marines	1	3					
928	, ,	_	D.1	Milwaukee Badgers	0	6		.000	Louisville Brecks	1	3					
			Pct.	Dayton Triangles	0			.000	Evansville Crimson Giants		3					
ovidence Steam Roller 8			.889	Columbus Tigers	0			.000	Rochester Jeffersons	0	4					
ankford Yellow Jackets 11		2	.786	Columbus rigers	U	7	U	.000	Hammond Pros	0	5					
troit Wolverines 7			.778	1					Columbus Panhandles	0	8					
een Bay Packers 6			.600							,	~	000	1			
icago Bears 7		1		1									1			
w York Giants 4		2	.364										1			
w York Yankees 4	1 8	1	.333	1									1			
ttsville Maroons 2	2 8	0	.200										1			
nicago Cardinals 1			.167	1									1			
ayton Triangles 0		0	.000										1			
, , , , , ,		-		1									1			
				1									1			
													1			
													1			





RS=REGULAR SEASON
PS=POSTSEASON
*ARIZONA vs. ATLANTA RS: Series tied, 16-16;
DC 0 1 1 1 1 1 1 1 1 1 1 1 1 1 1 1 1 1 1
1966—Falcons, 16-10 (Atl)
1968—Cardinals, 17-12 (StL)
1971—Calullais, 20-9 (All) 1973—Cardinals 32-10 (Atl)
1975—Cardinals, 23-20 (StL)
1978—Cardinals, 42-21 (StL)
PS: Cardinals lead series, 1-0 1966—Falcons, 16-10 (Atl) 1968—Cardinals, 17-12 (StL) 1971—Cardinals, 26-9 (Atl) 1973—Cardinals, 23-10 (Atl) 1975—Cardinals, 23-20 (StL) 1978—Cardinals, 42-21 (StL) 1980—Falcons, 33-27 (StL) OT 1981—Falcons, 41-20 (Atl) 1982—Cardinals, 23-20 (Atl) 1986—Falcons, 33-13 (Atl)
1982—Cardinals 23-20 (Atl)
1986—Falcons, 33-13 (Atl)
1987—Cardinals, 34-21 (Atl)
1989—Cardinals, 34-20 (P) 1990—Cardinals, 34-13 (Δtl)
1991—Cardinals, 16-10 (P)
1982—Cardinais, 23-20 (Ati) 1986—Falcons, 33-13 (Ati) 1987—Cardinals, 34-21 (Ati) 1989—Cardinals, 34-20 (P) 1990—Cardinals, 24-13 (Ati) 1991—Cardinals, 16-10 (P) 1992—Falcons, 20-17 (Ati) 1993—Cardinals, 27-10 (Ati) 1994—Falcons, 10-6 (Ati) 1995—Cardinals, 40-37 (Ariz) OT
1993—Cardinals, 27-10 (Atl)
1994—Falcons, 10-6 (All) 1995—Cardinals, 40-37 (Ariz) OT
1995—Cardinals, 40-37 (Ariz) OT 1997—Cardinals, 29-26 (Ariz) 1999—Falcons, 37-14 (Atl) 2001—Falcons, 34-14 (Ariz)
1999—Falcons, 37-14 (Atl)
2001—Falcons, 34-14 (ANZ) 2004—Falcons, 6-3 (Atl)
2004—Falcons, 0-3 (Atl) 2006—Falcons, 32-10 (Atl)
2007—Cardinals, 30-27 (Áriz) OT
2008—**Cardinals, 30-24 (Ariz)
2010—Falcons, 41-7 (Atl) 2012—Falcons, 23-19 (Atl)
2013—Cardinals, 27-13 (Ariz)
2014—Falcons, 29-18 (Atl)
2016—Falcons, 38-19 (Atl) 2018—Falcons, 40-14 (Atl)
2019—Cardinals, 34-33 (Ariz)
2001—Falcons, 34-14 (Ariz) 2004—Falcons, 6-3 (Atil) 2006—Falcons, 32-10 (Atil) 2007—Cardinals, 30-27 (Ariz) OT 2008—**Cardinals, 30-24 (Ariz) 2010—Falcons, 41-7 (Atil) 2012—Falcons, 23-19 (Atil) 2013—Cardinals, 27-13 (Ariz) 2014—Falcons, 29-18 (Atil) 2016—Falcons, 38-19 (Atil) 2018—Falcons, 40-14 (Atil) 2019—Cardinals, 34-33 (Ariz) 2022—Falcons, 20-19 (Atil) (RS Pts.—Falcons, 755, Cardinals 688)
(RS Pts.—Falcons 755, Cardinals 688) (PS Pts.—Cardinals 30, Falcons 24)
*Franchise known as Phoenix prior to 1994
and in St. Louis prior to 1988 **NFC Wild Card Playoff
*ARIZONA vs. BALTIMORE RS: Ravens lead series, 5-2
2000—Ravens, 13-7 (A)
2003—Ravens, 26-18 (A)
2007—Ravens, 20-23 (B) 2011—Ravens, 30-27 (B)
1997 — Cardinals, 16-13 (B) 2000 — Ravens, 13-7 (A) 2003 — Ravens, 26-18 (A) 2007 — Ravens, 26-23 (B) 2011 — Ravens, 30-27 (B) 2015 — Cardinals, 26-18 (A) 2019 — Ravens, 23-17 (B) (RS Pts — Pavens 149 Cardinals 134)
2019—Ravens, 23-17 (B)
(RS Pts.—Ravens 149, Ćardinals 134) *ARIZONA vs. BUFFALO
RS: Bills lead series 7-5
1971—Cardinals, 28-23 (B)
1971—Cardinals, 28-23 (B) 1975—Bills, 32-14 (StL) 1981—Cardinals, 24-0 (StL) 1984—Cardinals, 37-7 (StL)
1981—Cardinals, 24-0 (SIL) 1984—Cardinals, 37-7 (Stl.)
1986—Bills, 17-10 (B)
1986—Bills, 17-10 (B) 1990—Bills, 45-14 (B)
1999—Bills, 31-21 (A)
1999—Bills, 31-21 (A) 2004—Bills, 38-14 (B) 2008—Cardinals, 41-17 (A) 2012—Bills, 19-16 (A) OT 2016—Bills, 33-18 (B) 2020—Cardinals, 32-30 (A)
2012—Bills, 19-16 (A) OT
2016—Bills, 33-18 (B)
2020—Cardinais, 32-30 (A) (RS Pts.—Bills 292, Cardinals 269)
*Franchise known as Phoenix prior to 1994
and in St. Louis prior to 1988 ARIZONA vs. CAROLINA
ARIZONA vs. CAROLINA
RS: Panthers lead series, 12-5; PS: Panthers lead series, 2-1
1995—Panthers, 27-7 (C)
2001—Cardinals, 30-7 (C)
1995—Panthers, 27-7 (C) 2001—Cardinals, 30-7 (C) 2002—Cardinals, 16-13 (C) 2003—Panthers, 20-17 (A) 2004—Panthers, 35-10 (C)
2004—Panthers, 35-10 (C)
` '

```
2005—Panthers, 24-20 (A)
2007-Panthers, 25-10 (A)
2008—Panthers, 27-23 (C)
           *Cardinals, 33-13 (C)
2009—Panthers, 34-21 (A)
2010—Panthers, 19-12 (C)
2011—Cardinals, 28-21 (A)
2013—Cardinals, 22-6 (A)
2014—**Panthers, 27-16 (C)
2015—***Panthers, 49-15 (C)
2015— Parliners, 49-15 (
2016—Panthers, 30-20 (C)
2019—Panthers, 38-20 (A)
2020—Panthers, 31-21 (C)
2021—Panthers, 34-10 (A)
2022—Falcons, 26-16 (C)
(RS Pts.—Panthers 407, Cardinals 313)
(PS Pts.—Panthers 89, Cardinals 64)
 *NFC Divisional Playoff
**NFC Wild Card Playoff
***NFC Championship
*ARIZONA vs. **CHICAGO
RS: Bears lead series, 57-29-6
(NP denotes Normal Park;
 Wr denotes Wrigley Field;
Co denotes Comiskey Park;
So denotes Soldier Field:
all Chicago)
1920—Cardinals, 7-6 (NP)
Staleys, 10-0 (Wr)
1921—Tie, 0-0 (Wr)
1922—Cardinals, 6-0 (Co)
Cardinals, 9-0 (Co)
1923—Bears, 3-0 (Wr)
1924—Bears, 6-0 (Wr)
Bears, 21-0 (Co)
1925—Cardinals, 9-0 (Co)
           Tie, 0-0 (Wr)
1926—Bears, 16-0 (Wr)
Bears, 10-0 (So)
Tie, 0-0 (Wr)
1927—Bears, 9-0 (NP)
           Cardinals, 3-0 (Wr)
1928-Bears, 15-0 (NP)
           Bears, 34-0 (Wr)
1929-Tie, 0-0 (Wr)
           Cardinals, 40-6 (Co)
1930-Bears, 32-6 (Co)
           Bears, 6-0 (Wr)
1931—Bears, 26-13 (Wr)
           Bears, 18-7 (Wr)
1932-Tie, 0-0 (Wr)
Bears, 34-0 (Wr)
1933—Bears, 12-9 (Wr)
           Bears, 22-6 (Wr)
1934—Bears, 20-0 (Wr)
Bears, 17-6 (Wr)
1935—Tie, 7-7 (Wr)
Bears, 13-0 (Wr)
1936-
         -Bears, 7-3 (Wr)
         Cardinals, 14-7 (Wr)
-Bears, 16-7 (Wr)
           Bears, 42-28 (Wr)
         -Bears, 16-13 (So)
           Bears, 34-28 (Wr)
          Bears, 44-7 (Wr)
           Bears, 48-7 (Co)
          -Cardinals, 21-7 (Co)
           Bears, 31-23 (Wr)
         -Bears, 53-7 (Wr)
           Bears, 34-24 (Co)
1942—Bears, 41-14 (Wr)
Bears, 21-7 (Co)
1943—Bears, 20-0 (Wr)
Bears, 35-24 (Co)
1945—Cardinals, 16-7 (Wr)
           Bears, 28-20 (Co)
1946—Bears, 34-17 (Co)
```

1947—Cardinals, 31-7 (Co)
Cardinals, 30-21 (Wr) 1948—Bears, 28-17 (Co)
Cardinals, 24-21 (Wr)
1949—Bears, 17-7 (Co)
Bears, 52-21 (Wr) 1950—Bears, 27-6 (Wr)
1950—Bears, 27-6 (Wr)
Cardinals, 20-10 (Co) 1951—Cardinals, 28-14 (Co)
Cardinals, 24-14 (Wr)
1952—Cardinals, 21-10 (Co)
Bears, 10-7 (Wr) 1953—Cardinals 24-17 (Wr)
1952—Cardinals, 21-10 (Co) Bears, 10-7 (Wr) 1953—Cardinals, 24-17 (Wr) 1954—Bears, 29-7 (Co) 1955—Cardinals, 53-14 (Co) 1955—Cardinals, 53-14 (Co) 1956—Bears, 10-3 (Wr) 1957—Bears, 14-6 (Co) 1958—Bears, 30-14 (Wr) 1959—Bears, 30-14 (Wr) 1965—Bears, 34-13 (Wr) 1966—Cardinals, 24-17 (StL) 1967—Bears, 30-3 (Wr) 1969—Cardinals, 20-17 (StL) 1972—Bears, 27-10 (StL) 1972—Bears, 27-10 (StL) 1972—Bears, 17-10 (So) 1979—Cardinals, 16-13 (StL) 1978—Bears, 17-10 (So) 1982—Cardinals, 10-7 (So) 1982—Cardinals, 10-7 (So) 1984—Cardinals, 38-21 (StL) 1990—Bears, 31-21 (P) 1994—Bears, 19-16 (A) OT 1998—Cardinals, 20-7 (A) 2001—Bears, 20-13 (So) 2003—Bears, 28-23 (So) 2003—Bears, 28-23 (A) 2009—Cardinals, 48-23 (So) 2015—Cardinals, 48-23 (So) 2015—Cardinals, 33-22 (So) (RS Pts.—Bears, 1,6-14 (A) 2021—Cardinals, 33-22 (So)
1955—Cardinals, 53-14 (Co)
1956—Bears, 10-3 (Wr)
1957—Bedis, 14-0 (C0) 1958—Rears 30-1/L(Wr)
1959—Bears, 31-7 (So)
1965—Bears, 34-13 (Wr)
1966—Cardinals, 24-17 (StL)
1967—Bears, 30-3 (WI) 1969—Cardinals 20-17 (Stl.)
1972—Bears, 27-10 (StL)
1975—Cardinals, 34-20 (So)
19//—Cardinals, 16-13 (StL)
1976—Bears, 17-10 (30) 1979—Bears, 42-6 (So)
1982—Cardinals, 10-7 (So)
1984—Cardinals, 38-21 (StL)
1990—Bears, 31-21 (P)
1994—Bears, 19-10 (A) O1 1998—Cardinals 20-7 (A)
2001—Bears, 20-13 (So)
2003—Bears, 28-3 (So)
2006—Bears, 24-23 (A) 2009 Cardinals 41 21 (So)
2012—Bears, 28-13 (A)
2015—Cardinals, 48-23 (So)
2018—Bears, 16-14 (A)
2021—Cardinals, 33-22 (S0) (DS Dts.—Rears 1.756, Cardinals 1.222)
*Franchise known as Phoenix prior to 1994
prior to 1960
'**Franchise in Decatur prior to 1921 and known as Staleys prior to 1922
*ARIZONA vs. CINCINNATI
RS: Series tied, 6-6
1973—Bengals, 42-24 (C) 1979—Bengals, 34-28 (C)
1979—Bengals, 34-28 (C) 1985—Cardinals, 41-27 (StL) 1998—Bengals, 21-14 (C) 1994—Cardinals, 28-7 (A) 1997—Bengals, 24-21 (C) 2000—Bengals, 24-13 (C) 2003—Cardinals, 17-14 (A) 2007—Cardinals, 35-27 (C) 2011—Bengals, 23-16 (C) 2015—Cardinals, 34-31 (A) 2019—Cardinals, 26-23 (C) (RS Pts.—Cardinals, 297, Bengals 297)
1988—Bengals, 21-14 (C)
1994—Cardinals, 28-7 (A)
1997—Bengals, 24-21 (C)
2003—Cardinals, 17-14 (A)
2007—Cardinals, 35-27 (C)
2011—Bengals, 23-16 (C)
2015—Cardinals, 34-31 (A) 2010—Cardinals, 26-23 (C)
(RS Pts.—Cardinals 297, Bengals 297)
*Franchise known as Phoenix prior to 1994
and in St. Louis prior to 1988 *ARIZONA vs. CLEVELAND
RS: Browns lead series 33-16-3
RS: Browns lead series, 33-16-3 1950—Browns, 34-24 (Cle)
Browns T()-/ ((;hi)
1951—Browns, 34-17 (Chi) Browns, 49-28 (Cle)
1952—Browns, 28-13 (Cle)
Browns, 10-0 (Chi)
Browns, 10-0 (Chi) 1953—Browns, 27-7 (Chi)
Browns, 27-16 (Ćle) 1954—Browns, 31-7 (Cle)
Browns, 31-7 (Cle)
1954—Browns, 31-7 (Cle) Browns, 35-3 (Chi) 1955—Browns, 26-20 (Chi) Browns, 26-20 (Chi)
Browns, 35-24 (Cle)
B1011115/ 00 21 (010)





Cardinals, 35-28 (Wr)



1054 Cardinals 0.7 (Chi)
1956—Cardinals, 9-7 (Chi) Cardinals, 24-7 (Cle)
1957—Browns, 17-7 (Chi)
1937—DIUWIS, 17-7 (CIII)
Browns, 31-0 (Clé)
1958—Browns, 35-28 (Cle)
Browns, 38-24 (Chi) 1959—Browns, 34-7 (Chi)
1959—Browns, 34-7 (Chi)
Browns, 17-7 (Cle)
Browns, 17-7 (Clé) 1960—Browns, 28-27 (Cle) Tie, 17-17 (StL)
Tie, 17-17 (StL)
1961—Browns, 20-17 (Cle)
Browns, 21-10 (StL) 1962—Browns, 34-7 (StL)
Browns, 38-14 (Cle)
1963—Cardinals, 20-14 (Cle)
1963—Cardinals, 20-14 (Cle) Browns, 24-10 (StL)
10/4 Tio 22 22 (Clo)
1964—Tie, 33-33 (Cle)
Cardinals, 28-19 (StL)
1965—Cardinals, 49-13 (Cle)
Browns, 27-24 (StL)
1966—Cardinals, 34-28 (Cle)
Browns, 38-10 (StL) 1967—Browns, 20-16 (Cle)
1967—Browns, 20-16 (Cle)
Browns, 20-16 (StL)
1968—Cardinals, 27-21 (Cle)
Cardinals, 27-16 (StĹ)
1040 Tio 21 21 (Clo)
Browns 27-21 (Stl.)
1974—Cardinals 29-7 (St.)
1070 - Rrowns 38-20 (Stl.)
1005 Cardinals 27 24 (Cla) OT
1000 Prounc 20 21 (D)
1900—DIUWIIS, 29-21 (P)
1994—DIUWIIS, 32-U (CIE)
2000—Calullais, 29-21 (A)
Provins, 27-21 (StL) 1974—Cardinals, 29-7 (StL) 1979—Browns, 38-20 (StL) 1978—Cardinals, 27-24 (Cle) OT 1988—Browns, 29-21 (P) 1994—Browns, 32-0 (Cle) 2000—Cardinals, 29-21 (A) 2003—Browns, 44-6 (Cle) 2007—Cardinals, 27-21 (A)
2007—Cardinals, 27-21 (A)
2011—Cardinals, 20-17 (A) O1
2015Cardinals_34_20_(Cla)
2013—Cardinais, 34-20 (Cic)
2019—Cardinals, 34-20 (Cie) 2019—Cardinals, 38-24 (A)
2019—Cardinals, 34-20 (Cle) 2019—Cardinals, 38-24 (A) 2021—Cardinals, 37-14 (C)
2007—Cardinals, 27-21 (A) 2001—Cardinals, 20-17 (A) OT 2015—Cardinals, 34-20 (Cle) 2019—Cardinals, 38-24 (A) 2021—Cardinals, 37-14 (C) (RS Pts.—Browns 1,302, Cardinals 988)
(RS Pts.—Browns 1,302, Cardinals 988)
*Franchise known as Phoenix prior to 1994,
*Franchise known as Phoenix prior to 1994, in St. Louis prior to 1988,
(RS PIS.—BIOWIIS 1,302, Caldillats 988) *Franchise known as Phoenix prior to 1994, in St. Louis prior to 1988, and in Chicago prior to 1960
*Franchise known as Phoenix prior to 1994, in St. Louis prior to 1988, and in Chicago prior to 1960 *ARIZONA vs. DALLAS
*Franchise known as Phoenix prior to 1994, in St. Louis prior to 1988, and in Chicago prior to 1960 *ARIZONA vs. DALLAS
(RS Pts.—Blowns 1,302, Calcillatin 986) "Franchise known as Phoenix prior to 1994, in St. Louis prior to 1988, and in Chicago prior to 1960 "ARIZONA vs. DALLAS RS: Cowboys lead series, 56-33-1; PS: Cardinals lead series, 1-0
(RS Pts.—Blowns 1,302, Calcillatin 986) "Franchise known as Phoenix prior to 1994, in St. Louis prior to 1988, and in Chicago prior to 1960 "ARIZONA vs. DALLAS RS: Cowboys lead series, 56-33-1; PS: Cardinals lead series, 1-0
(RS Pts.—Blowns 1,302, Calullaria 98a), "Franchise known as Phoenix prior to 1994, in St. Louis prior to 1988, and in Chicago prior to 1960 "ARIZONA vs. DALLAS RS: Cowboys lead series, 56-33-1; PS: Cardinals lead series, 1-0 1960—Cardinals, 12-10 (StL) 1961—Cardinals, 31-17 (D)
(RS Pts.—Blowns 1,302, Caldinlan 98a), "Franchise known as Phoenix prior to 1994, in St. Louis prior to 1988, and in Chicago prior to 1960 "ARIZONA vs. DALLAS RS: Cowboys lead series, 56-33-1; PS: Cardinals lead series, 1-0 1960—Cardinals, 12-10 (StL) 1961—Cardinals, 31-17 (D) Cardinals, 31-13 (StL)
(RS Pts.—Blowns 1,302, Calcillatis 486)  "Franchise known as Phoenix prior to 1994, in St. Louis prior to 1988, and in Chicago prior to 1960  "ARIZONA vs. DALLAS RS: Cowboys lead series, 56-33-1; PS: Cardinals lead series, 1-0  1960—Cardinals, 12-10 (StL)  1961—Cardinals, 31-17 (D)  Cardinals, 31-13 (StL)  1962—Cardinals, 28-24 (D)
(RS Pts.—Blowns 1,302, Calcillatis 486)  "Franchise known as Phoenix prior to 1994, in St. Louis prior to 1988, and in Chicago prior to 1960  "ARIZONA vs. DALLAS RS: Cowboys lead series, 56-33-1; PS: Cardinals lead series, 1-0  1960—Cardinals, 12-10 (StL)  1961—Cardinals, 31-17 (D)  Cardinals, 31-13 (StL)  1962—Cardinals, 28-24 (D)
(RS Pts.—Blowns 1,302, Calillatis 98a), "Franchise known as Phoenix prior to 1994, in St. Louis prior to 1988, and in Chicago prior to 1960 "ARIZONA vs. DALLAS RS: Cowboys lead series, 56-33-1; PS: Cardinals lead series, 1-0 1960—Cardinals, 12-10 (StL) 1961—Cardinals, 31-17 (D) Cardinals, 31-13 (StL) 1962—Cardinals, 28-24 (D) Cardinals, 52-20 (StL) 1963—Cardinals, 34-7 (D)
(RS Pts.—Blowns 1,302, Calillatis 98a), "Franchise known as Phoenix prior to 1994, in St. Louis prior to 1988, and in Chicago prior to 1960 "ARIZONA vs. DALLAS RS: Cowboys lead series, 56-33-1; PS: Cardinals lead series, 1-0 1960—Cardinals, 12-10 (StL) 1961—Cardinals, 31-17 (D) Cardinals, 31-13 (StL) 1962—Cardinals, 28-24 (D) Cardinals, 52-20 (StL) 1963—Cardinals, 34-7 (D)
(RS Pts.—Blowns 1, 302, Caldinlar 946).  Franchise known as Phoenix prior to 1994, in St. Louis prior to 1988, and in Chicago prior to 1960  *ARIZONA vs. DALLAS  RS: Cowboys lead series, 56-33-1; PS: Cardinals lead series, 1-0 1960—Cardinals, 12-10 (StL) 1961—Cardinals, 31-17 (D) Cardinals, 31-13 (StL) 1962—Cardinals, 28-24 (D) Cardinals, 52-20 (StL) 1963—Cardinals, 34-7 (D) Cowboys, 28-24 (StL) 1964—Cardinals, 16-6 (D)
(RS Pts.—Blowns 1, 302, Caldinlar 946).  Franchise known as Phoenix prior to 1994, in St. Louis prior to 1988, and in Chicago prior to 1960  *ARIZONA vs. DALLAS  RS: Cowboys lead series, 56-33-1; PS: Cardinals lead series, 1-0 1960—Cardinals, 12-10 (StL) 1961—Cardinals, 31-17 (D) Cardinals, 31-13 (StL) 1962—Cardinals, 28-24 (D) Cardinals, 52-20 (StL) 1963—Cardinals, 34-7 (D) Cowboys, 28-24 (StL) 1964—Cardinals, 16-6 (D)
(RS Pts.—Blowns 1,302, Callinlan 98a),  "Franchise known as Phoenix prior to 1994, in St. Louis prior to 1988, and in Chicago prior to 1960  "ARIZONA vs. DALLAS RS: Cowboys lead series, 56-33-1; PS: Cardinals, 12-10 (StL) 1960—Cardinals, 12-10 (StL) 1961—Cardinals, 31-17 (D) Cardinals, 31-13 (StL) 1962—Cardinals, 28-24 (D) Cardinals, 28-24 (D) Cardinals, 52-20 (StL) 1963—Cardinals, 34-7 (D) Cowboys, 28-24 (StL) 1964—Cardinals, 16-6 (D) Cowboys, 31-13 (StL) 1965—Cardinals, 20-13 (StL)
(RS Pts.—Blowns 1, 302, Caldinlar 946).  **Franchise known as Phoenix prior to 1994, in St. Louis prior to 1988, and in Chicago prior to 1960  **ARIZONA vs. DALLAS  RS: Cowboys lead series, 56-33-1; PS: Cardinals lead series, 1-0 1960—Cardinals, 12-10 (StL) 1961—Cardinals, 31-17 (D) Cardinals, 31-13 (StL) 1962—Cardinals, 28-24 (D) Cardinals, 28-24 (D) Cardinals, 34-7 (D) Cowboys, 28-24 (StL) 1964—Cardinals, 16-6 (D) Cowboys, 31-13 (StL) 1965—Cardinals, 20-13 (StL) Cowboys, 27-13 (D)
(RS Pts.—Blowns 1, 302, Callinlan 948), in St. Louis prior to 1988, and in Chicago prior to 1960 **ARIZONA vs. DALLAS RS: Cowboys lead series, 56-33-1; PS: Cardinals, 12-10 (StL) 1961—Cardinals, 12-10 (StL) 1962—Cardinals, 31-17 (D) Cardinals, 31-13 (StL) 1962—Cardinals, 28-24 (D) Cardinals, 28-24 (D) Cardinals, 28-24 (StL) 1963—Cardinals, 34-7 (D) Cowboys, 28-24 (StL) 1964—Cardinals, 16-6 (D) Cowboys, 31-13 (StL) 1965—Cardinals, 20-13 (StL) 1966—Cardinals, 20-13 (StL)
(RS Pts.—Blowns 1, 302, Callinlan 948), in St. Louis prior to 1988, and in Chicago prior to 1960 **ARIZONA vs. DALLAS RS: Cowboys lead series, 56-33-1; PS: Cardinals, 12-10 (StL) 1961—Cardinals, 12-10 (StL) 1962—Cardinals, 31-17 (D) Cardinals, 31-13 (StL) 1962—Cardinals, 28-24 (D) Cardinals, 28-24 (D) Cardinals, 28-24 (StL) 1963—Cardinals, 34-7 (D) Cowboys, 28-24 (StL) 1964—Cardinals, 16-6 (D) Cowboys, 31-13 (StL) 1965—Cardinals, 20-13 (StL) 1966—Cardinals, 20-13 (StL)
(RS Pts.—Blowns 1, 302, Callinlan 946).  **Franchise known as Phoenix prior to 1994, in St. Louis prior to 1988, and in Chicago prior to 1960  **ARIZONA vs. DALLAS  RS: Cowboys lead series, 56-33-1;  PS: Cardinals, 12-10 (StL)  1960—Cardinals, 12-10 (StL)  1961—Cardinals, 31-17 (D)  Cardinals, 31-13 (StL)  1962—Cardinals, 28-24 (D)  Cardinals, 28-24 (StL)  1963—Cardinals, 34-7 (D)  Cowboys, 28-24 (StL)  1964—Cardinals, 16-6 (D)  Cowboys, 31-13 (StL)  1965—Cardinals, 20-13 (StL)  Cowboys, 27-13 (D)  1966—Tie, 10-10 (StL)  Cowboys, 31-17 (D)
(RS Pts.—Blowns 1, 302, Callinlan 946).  **Franchise known as Phoenix prior to 1994, in St. Louis prior to 1988, and in Chicago prior to 1960  **ARIZONA vs. DALLAS  RS: Cowboys lead series, 56-33-1;  PS: Cardinals, 12-10 (StL)  1960—Cardinals, 12-10 (StL)  1961—Cardinals, 31-17 (D)  Cardinals, 31-13 (StL)  1962—Cardinals, 28-24 (D)  Cardinals, 28-24 (StL)  1963—Cardinals, 34-7 (D)  Cowboys, 28-24 (StL)  1964—Cardinals, 16-6 (D)  Cowboys, 31-13 (StL)  1965—Cardinals, 20-13 (StL)  Cowboys, 27-13 (D)  1966—Tie, 10-10 (StL)  Cowboys, 31-17 (D)
(RS Pts.—Blowns 1, 302, Callinlan 98a)  **Franchise known as Phoenix prior to 1994, in St. Louis prior to 1988, and in Chicago prior to 1960  **ARIZONA vs. DALLAS  RS: Cowboys lead series, 56-33-1;  PS: Cardinals lead series, 56-33-1;  PS: Cardinals, 12-10 (StL)  1960—Cardinals, 12-10 (StL)  1962—Cardinals, 31-17 (D)  Cardinals, 38-24 (D)  Cardinals, 28-24 (D)  Cardinals, 28-24 (D)  Cardinals, 34-7 (D)  Cowboys, 28-24 (StL)  1963—Cardinals, 16-6 (D)  Cowboys, 31-13 (StL)  Cowboys, 31-13 (StL)  Cowboys, 31-17 (D)  1966—Tie, 10-10 (StL)  Cowboys, 31-17 (D)  1967—Cowboys, 46-21 (D)  1968—Cowboys, 27-10 (StL)
(RS Pts.—Blowns 1, 302, Callinlan 98a)  **Franchise known as Phoenix prior to 1994, in St. Louis prior to 1988, and in Chicago prior to 1960  **ARIZONA vs. DALLAS  RS: Cowboys lead series, 56-33-1;  PS: Cardinals lead series, 56-33-1;  PS: Cardinals, 12-10 (StL)  1960—Cardinals, 12-10 (StL)  1962—Cardinals, 31-17 (D)  Cardinals, 38-24 (D)  Cardinals, 28-24 (D)  Cardinals, 28-24 (D)  Cardinals, 34-7 (D)  Cowboys, 28-24 (StL)  1963—Cardinals, 16-6 (D)  Cowboys, 31-13 (StL)  Cowboys, 31-13 (StL)  Cowboys, 31-17 (D)  1966—Tie, 10-10 (StL)  Cowboys, 31-17 (D)  1967—Cowboys, 46-21 (D)  1968—Cowboys, 27-10 (StL)
(RS Pts.—Blowns 1, 30.C, callullar 948)  "Franchise known as Phoenix prior to 1994, in St. Louis prior to 1988, and in Chicago prior to 1960  "ARIZONA vs. DALLAS RS: Cowboys lead series, 56-33-1; PS: Cardinals, 12-10 (StL) 1960—Cardinals, 12-10 (StL) 1961—Cardinals, 31-13 (StL) 1962—Cardinals, 31-13 (StL) 1962—Cardinals, 28-24 (D) Cardinals, 52-20 (StL) 1963—Cardinals, 52-20 (StL) 1964—Cardinals, 16-6 (D) Cowboys, 28-24 (StL) 1965—Cardinals, 20-13 (StL) 1965—Cardinals, 20-13 (StL) Cowboys, 27-13 (D) 1966—Tie, 10-10 (StL) Cowboys, 31-17 (D) 1967—Cowboys, 46-21 (D) 1968—Cowboys, 27-10 (StL) 1969—Cowboys, 27-10 (StL) 1969—Cowboys, 27-10 (StL) 1970—Cardinals, 20-7 (StL)
(RS Pts.—Blowns 1, 30.C, callullar 948)  "Franchise known as Phoenix prior to 1994, in St. Louis prior to 1988, and in Chicago prior to 1960  "ARIZONA vs. DALLAS RS: Cowboys lead series, 56-33-1; PS: Cardinals, 12-10 (StL) 1960—Cardinals, 12-10 (StL) 1961—Cardinals, 31-13 (StL) 1962—Cardinals, 31-13 (StL) 1962—Cardinals, 28-24 (D) Cardinals, 52-20 (StL) 1963—Cardinals, 52-20 (StL) 1964—Cardinals, 16-6 (D) Cowboys, 28-24 (StL) 1965—Cardinals, 20-13 (StL) 1965—Cardinals, 20-13 (StL) Cowboys, 27-13 (D) 1966—Tie, 10-10 (StL) Cowboys, 31-17 (D) 1967—Cowboys, 46-21 (D) 1968—Cowboys, 27-10 (StL) 1969—Cowboys, 27-10 (StL) 1969—Cowboys, 27-10 (StL) 1970—Cardinals, 20-7 (StL)
(RS Pts.—Blowns 1, 302, Callinlan 946)  **Franchise known as Phoenix prior to 1994, in St. Louis prior to 1988, and in Chicago prior to 1960  **ARIZONA vs. DALLAS  RS: Cowboys lead series, 56-33-1; PS: Cardinals, 12-10 (StL)  1960—Cardinals, 12-10 (StL)  1961—Cardinals, 31-17 (D)  Cardinals, 31-13 (StL)  1962—Cardinals, 28-24 (D)  Cardinals, 28-24 (D)  Cardinals, 28-24 (StL)  1963—Cardinals, 28-24 (StL)  1964—Cardinals, 16-6 (D)  Cowboys, 28-21 (StL)  1965—Cardinals, 20-13 (StL)  Cowboys, 27-13 (D)  1966—Tie, 10-10 (StL)  Cowboys, 31-17 (D)  1966—Cowboys, 46-21 (D)  1968—Cowboys, 27-10 (StL)  1969—Cowboys, 24-3 (D)  1970—Cardinals, 20-7 (StL)  Cardinals, 38-0 (D)
(RS Pts.—Blowns 1, 302, Calillatis 946).  **Franchise known as Phoenix prior to 1994, in St. Louis prior to 1988, and in Chicago prior to 1960  **ARIZONA vs. DALLAS  RS: Cowboys lead series, 56-33-1; PS: Cardinals lead series, 1-0 1960—Cardinals, 31-10 (StL) 1961—Cardinals, 31-17 (D) Cardinals, 31-13 (StL) 1962—Cardinals, 28-24 (D) Cardinals, 34-7 (D) Cowboys, 28-24 (StL) 1964—Cardinals, 16-6 (D) Cowboys, 31-13 (StL) 1965—Cardinals, 20-13 (StL) 1965—Cardinals, 20-13 (StL) Cowboys, 31-17 (D) 1966—Tie, 10-10 (StL) Cowboys, 31-17 (D) 1968—Cowboys, 46-21 (D) 1968—Cowboys, 27-10 (StL) 1969—Cowboys, 24-3 (D) 1970—Cardinals, 20-7 (StL) Cardinals, 38-0 (D) 1971—Cowboys, 16-13 (StL) Cowboys, 11-12 (D)
(RS Pts.—Blowns 1, 302, Callinlan 946).  **Franchise known as Phoenix prior to 1994, in St. Louis prior to 1988, and in Chicago prior to 1960  **ARIZONA vs. DALLAS  RS: Cowboys lead series, 56-33-1; PS: Cardinals lead series, 1-0 1960—Cardinals, 31-10 (StL) 1961—Cardinals, 31-17 (D) Cardinals, 31-13 (StL) 1962—Cardinals, 28-24 (D) Cardinals, 28-24 (D) Cardinals, 28-24 (D) Cowboys, 28-24 (StL) 1963—Cardinals, 34-7 (D) Cowboys, 28-13 (StL) 1964—Cardinals, 16-6 (D) Cowboys, 31-13 (StL) 1965—Cardinals, 20-13 (StL) Cowboys, 31-17 (D) 1966—Tie, 10-10 (StL) Cowboys, 31-17 (D) 1968—Cowboys, 24-3 (D) 1970—Cardinals, 20-7 (StL) Cardinals, 28-0 (D) 1971—Cowboys, 16-13 (StL) Cowboys, 16-13 (StL) Cowboys, 31-12 (D) 1971—Cowboys, 31-12 (D)
(RS Pts.—Blowns 1, 302, Callinlan 946).  **Franchise known as Phoenix prior to 1994, in St. Louis prior to 1988, and in Chicago prior to 1960  **ARIZONA vs. DALLAS  RS: Cowboys lead series, 56-33-1;  PS: Cardinals lead series, 1-0  1960—Cardinals, 12-10 (StL)  1961—Cardinals, 31-17 (D)  Cardinals, 31-13 (StL)  1962—Cardinals, 28-24 (D)  Cardinals, 32-20 (StL)  1963—Cardinals, 34-7 (D)  Cowboys, 28-24 (StL)  1964—Cardinals, 16-6 (D)  Cowboys, 27-13 (StL)  Cowboys, 31-13 (StL)  Cowboys, 27-13 (D)  1966—Tie, 10-10 (StL)  Cowboys, 31-17 (D)  1966—Cowboys, 46-21 (D)  1968—Cowboys, 27-10 (StL)  Cardinals, 20-7 (StL)  Cardinals, 20-7 (StL)  Cardinals, 38-0 (D)  1971—Cowboys, 16-13 (StL)  Cowboys, 31-12 (D)  1972—Cowboys, 33-24 (D)  1972—Cowboys, 33-24 (D)
(RS Pts.—Blowns 1, 302, Callinian 946)  "Franchise known as Phoenix prior to 1994, in St. Louis prior to 1988, and in Chicago prior to 1960  "ARIZONA vs. DALLAS RS: Cowboys lead series, 56-33-1; PS: Cardinals lead series, 1-0 1960—Cardinals, 12-10 (StL) 1961—Cardinals, 31-17 (D) Cardinals, 31-13 (StL) 1962—Cardinals, 28-24 (D) Cardinals, 28-24 (D) Cardinals, 28-24 (StL) 1963—Cardinals, 24-7 (D) Cowboys, 28-24 (StL) 1964—Cardinals, 16-6 (D) Cowboys, 27-13 (D) 1965—Cardinals, 20-13 (StL) Cowboys, 27-10 (StL) Cowboys, 31-17 (D) 1966—Tie, 10-10 (StL) Cowboys, 46-21 (D) 1968—Cowboys, 46-21 (D) 1970—Cardinals, 20-7 (StL) Cardinals, 20-7 (StL) Cardinals, 38-0 (D) 1971—Cowboys, 14-31 (StL) Cowboys, 31-12 (D) 1972—Cowboys, 31-12 (D) 1972—Cowboys, 33-24 (D) Cowboys, 27-6 (StL) 1973—Cowboys, 27-6 (StL)
(RS Pts.—Blowns 1, 302, Callinian 946)  "Franchise known as Phoenix prior to 1994, in St. Louis prior to 1988, and in Chicago prior to 1960  "ARIZONA vs. DALLAS RS: Cowboys lead series, 56-33-1; PS: Cardinals lead series, 1-0 1960—Cardinals, 12-10 (StL) 1961—Cardinals, 31-17 (D) Cardinals, 31-13 (StL) 1962—Cardinals, 28-24 (D) Cardinals, 28-24 (D) Cardinals, 28-24 (StL) 1963—Cardinals, 24-7 (D) Cowboys, 28-24 (StL) 1964—Cardinals, 16-6 (D) Cowboys, 27-13 (D) 1965—Cardinals, 20-13 (StL) Cowboys, 27-10 (StL) Cowboys, 31-17 (D) 1966—Tie, 10-10 (StL) Cowboys, 46-21 (D) 1968—Cowboys, 46-21 (D) 1970—Cardinals, 20-7 (StL) Cardinals, 20-7 (StL) Cardinals, 38-0 (D) 1971—Cowboys, 14-31 (StL) Cowboys, 31-12 (D) 1972—Cowboys, 31-12 (D) 1972—Cowboys, 33-24 (D) Cowboys, 27-6 (StL) 1973—Cowboys, 27-6 (StL)
(RS Pts.—Blowns 1, 302, Callinlan 946).  **Franchise known as Phoenix prior to 1994, in St. Louis prior to 1988, and in Chicago prior to 1960  **ARIZONA vs. DALLAS  RS: Cowboys lead series, 56-33-1;  PS: Cardinals lead series, 56-33-1;  PS: Cardinals, 12-10 (StL)  1960—Cardinals, 12-10 (StL)  1962—Cardinals, 31-13 (StL)  1962—Cardinals, 32-24 (D)  Cardinals, 32-24 (D)  Cardinals, 34-7 (D)  Cowboys, 28-24 (StL)  1963—Cardinals, 16-6 (D)  Cowboys, 28-13 (StL)  1965—Cardinals, 20-13 (StL)  Cowboys, 31-13 (StL)  Cowboys, 31-17 (D)  1966—Tie, 10-10 (StL)  Cowboys, 31-17 (D)  1968—Cowboys, 27-10 (StL)  Cardinals, 20-7 (StL)  Cardinals, 20-7 (StL)  Cardinals, 38-0 (D)  1971—Cowboys, 16-13 (StL)  Cowboys, 31-12 (D)  1972—Cowboys, 31-24 (D)  1972—Cowboys, 33-24 (D)  Cowboys, 33-324 (D)  Cowboys, 27-6 (StL)  1973—Cowboys, 45-10 (D)  Cowboys, 30-3 (StL)
(RS Pts.—Blowns 1, 302, Callinlan 946).  **Franchise known as Phoenix prior to 1994, in St. Louis prior to 1988, and in Chicago prior to 1960  **ARIZONA vs. DALLAS  RS: Cowboys lead series, 56-33-1;  PS: Cardinals lead series, 56-33-1;  PS: Cardinals, 12-10 (StL)  1960—Cardinals, 12-10 (StL)  1962—Cardinals, 31-13 (StL)  1962—Cardinals, 32-24 (D)  Cardinals, 32-24 (D)  Cardinals, 34-7 (D)  Cowboys, 28-24 (StL)  1963—Cardinals, 16-6 (D)  Cowboys, 28-13 (StL)  1965—Cardinals, 20-13 (StL)  Cowboys, 31-13 (StL)  Cowboys, 31-17 (D)  1966—Tie, 10-10 (StL)  Cowboys, 31-17 (D)  1968—Cowboys, 27-10 (StL)  Cardinals, 20-7 (StL)  Cardinals, 20-7 (StL)  Cardinals, 38-0 (D)  1971—Cowboys, 16-13 (StL)  Cowboys, 31-12 (D)  1972—Cowboys, 31-24 (D)  1972—Cowboys, 33-24 (D)  Cowboys, 33-324 (D)  Cowboys, 27-6 (StL)  1973—Cowboys, 45-10 (D)  Cowboys, 30-3 (StL)
(RS Pts.—Blowns 1, 302, Callinlan 946).  **Franchise known as Phoenix prior to 1994, in St. Louis prior to 1988, and in Chicago prior to 1960  **ARIZONA vs. DALLAS  RS: Cowboys lead series, 56-33-1;  PS: Cardinals lead series, 1-0  1960—Cardinals, 12-10 (StL)  1961—Cardinals, 31-17 (D)  Cardinals, 31-13 (StL)  1962—Cardinals, 28-24 (D)  Cardinals, 28-24 (D)  Cardinals, 34-7 (D)  Cowboys, 28-24 (StL)  1963—Cardinals, 16-6 (D)  Cowboys, 31-13 (StL)  1965—Cardinals, 20-13 (StL)  Cowboys, 31-17 (D)  1966—Tie, 10-10 (StL)  Cowboys, 31-17 (D)  1966—Cowboys, 42-3 (D)  1970—Cardinals, 20-7 (StL)  1969—Cowboys, 16-13 (StL)  Cowboys, 31-12 (D)  1971—Cowboys, 16-13 (StL)  Cowboys, 31-12 (D)  1972—Cowboys, 33-24 (D)  Cowboys, 31-2 (D)  Cowboys, 31-3 (StL)  1973—Cowboys, 45-10 (D)  Cowboys, 31-3 (StL)
(RS Pts.—Blowns 1, 302, Callinlan 946).  **Franchise known as Phoenix prior to 1994, in St. Louis prior to 1988, and in Chicago prior to 1960  **ARIZONA vs. DALLAS  RS: Cowboys lead series, 56-33-1;  PS: Cardinals lead series, 1-0  1960—Cardinals, 12-10 (StL)  1961—Cardinals, 31-17 (D)  Cardinals, 31-13 (StL)  1962—Cardinals, 28-24 (D)  Cardinals, 28-24 (D)  Cardinals, 34-7 (D)  Cowboys, 28-24 (StL)  1963—Cardinals, 16-6 (D)  Cowboys, 31-13 (StL)  1965—Cardinals, 20-13 (StL)  Cowboys, 31-17 (D)  1966—Tie, 10-10 (StL)  Cowboys, 31-17 (D)  1966—Cowboys, 42-3 (D)  1970—Cardinals, 20-7 (StL)  1969—Cowboys, 16-13 (StL)  Cowboys, 31-12 (D)  1971—Cowboys, 16-13 (StL)  Cowboys, 31-12 (D)  1972—Cowboys, 33-24 (D)  Cowboys, 31-2 (D)  Cowboys, 31-3 (StL)  1973—Cowboys, 45-10 (D)  Cowboys, 31-3 (StL)
(RS Pts.—Blowns 1, 302, Callinia y 96)  "Franchise known as Phoenix prior to 1994, in St. Louis prior to 1988, and in Chicago prior to 1960  "ARIZONA vs. DALLAS RS: Cowboys lead series, 56-33-1; PS: Cardinals lead series, 1-0 1960—Cardinals, 12-10 (StL) 1961—Cardinals, 31-13 (StL) 1962—Cardinals, 28-24 (D) Cardinals, 28-20 (StL) 1963—Cardinals, 34-7 (D) Cowboys, 28-24 (StL) 1964—Cardinals, 16-6 (D) Cowboys, 31-13 (StL) 1965—Cardinals, 20-13 (StL) Cowboys, 27-13 (D) 1966—Tie, 10-10 (StL) Cowboys, 31-17 (D) 1967—Cowboys, 46-21 (D) 1968—Cowboys, 24-3 (D) 1970—Cardinals, 20-7 (StL) Cardinals, 20-7 (StL) Cardinals, 20-7 (StL) Cordobys, 16-13 (StL) Cowboys, 31-12 (D) 1972—Cowboys, 31-28 (D) 1973—Cowboys, 45-10 (D) Cowboys, 30-3 (StL) 1974—Cardinals, 31-28 (StL) Cowboys, 37-31 (D) 1975—Cowboys, 37-31 (D) 1975—Cowboys, 37-31 (D) 1975—Cowboys, 37-31 (D) 1976—Cardinals, 31-17 (StL)
(RS Pts.—Blowns 1, 302, Callinlan 946).  **Franchise known as Phoenix prior to 1994, in St. Louis prior to 1988, and in Chicago prior to 1960  **ARIZONA vs. DALLAS  RS: Cowboys lead series, 56-33-1;  PS: Cardinals lead series, 56-33-1;  PS: Cardinals, 12-10 (StL)  1960—Cardinals, 12-10 (StL)  1962—Cardinals, 31-13 (StL)  1962—Cardinals, 32-24 (D)  Cardinals, 32-24 (D)  Cardinals, 34-7 (D)  Cowboys, 28-24 (StL)  1963—Cardinals, 16-6 (D)  Cowboys, 28-13 (StL)  1965—Cardinals, 20-13 (StL)  Cowboys, 31-13 (StL)  Cowboys, 31-17 (D)  1966—Tie, 10-10 (StL)  Cowboys, 31-17 (D)  1968—Cowboys, 27-10 (StL)  Cardinals, 20-7 (StL)  Cardinals, 20-7 (StL)  Cardinals, 38-0 (D)  1971—Cowboys, 16-13 (StL)  Cowboys, 31-12 (D)  1972—Cowboys, 31-24 (D)  1972—Cowboys, 33-24 (D)  Cowboys, 33-324 (D)  Cowboys, 27-6 (StL)  1973—Cowboys, 45-10 (D)  Cowboys, 30-3 (StL)

1077	Compose 30 34 (Ctl.)
19//-	-Cowboys, 30-24 (StL)
1070	Cardinals, 24-17 (D)
1978-	-Cowboys, 21-12 (D)
	Cowboys, 24-21 (StL) OT
1979-	-Cowboys, 22-21 (StL)
	Cowboys, 22-13 (D)
1980-	-Cowboys, 27-24 (StL)
	Cowboys, 31-21 (D)
1981-	–Cowboys, 30-17 (Ď)
	Cardinals, 20-17 (StL)
1982-	_Cowhovs 24-7 (StL)
1983-	-Cowboys, 24-7 (StL) -Cowboys, 34-17 (StL)
1703-	Cowboys, 34-17 (StL)
1984-	Cowboys, 35-17 (D)
1904-	-Cardinals, 31-20 (Ď)
4005	Cowboys, 24-17 (StL)
1985-	-Cardinais, 21-10 (StL)
	Cowboys, 35-17 (D) -Cowboys, 31-7 (StL)
1986-	–Cowboys, 31-7 (StL)
	Cowboys, 37-6 (D)
1987-	-Cardinals, 24-13 (StL)
	Cowboys, 21-16 (D)
1988-	–Cowboys, 17-14 (P)
.,,,,	Cardinals 16-10 (D)
1989-	Cardinals, 16-10 (D) -Cardinals, 19-10 (D)
1707-	Cardinals, 17 10 (D)
1990-	Cardinals, 24-20 (P) –Cardinals, 20-3 (P)
1770-	
1001	Cowboys, 41-10 (D)
1991-	–Cowboys, 17-9 (P)
	Cowboys, 27-7 (D)
1992-	–Cowboys, 31-20 (D)
	Cowboys, 16-10 (P) -Cowboys, 17-10 (P)
1993-	–Cowboys, 17-10 (P)
	Cowboys, 20-15 (D)
1994-	Cowboys, 20-15 (D) -Cowboys, 38-3 (D)
	Cowboys, 28-21 (A)
1995-	-Cowboys, 34-20 (D)
	Cowboys, 37-13 (A)
1996-	–Cowboys, 17-3 (D)
	Cowboys, 10-6 (Á)
1997-	-Calullais, 23-22 (A) O I
	Cowboys, 24-6 (D) -Cowboys, 38-10 (D)
1998-	-Cowboys 38-10 (D)
1770	Cowboys, 35-28 (A)
	**Cardinals, 20-7 (D)
1999-	-Cowboys, 35-7 (D)
1777	
2000	Cardinals, 13-9 (A)
2000-	-Cardinals, 32-31 (A)
2001	Cowboys, 48-7 (D)
2001-	-Cowboys, 17-3 (D)
0000	Cardinals, 17-10 (A)
2002-	-Cardinals, 9-6 (A) OT
2003-	-Cardinals, 9-6 (A) OT -Cowboys, 24-7 (D)
2005-	-C0WD0YS, 34-13 (D)
2006-	–Cowboys, 27-10 (A)
2008-	-Cardinals, 30-24 (A) OT
2010-	Cardinals 27.24 (A)
2011-	-Cardinals, 27-20 (A) -Cardinals, 19-13 (A) OT -Cardinals, 28-17 (D) -Cowboys, 28-17 (A)
2014-	–Cardinals, 28-17 (D)
2017-	-Cowboys, 28-17 (A)
2020-	-Cardinals 38-10 (D)
2021-	–Cardináls, 38-10 (D) –Cardinals, 25-22 (D)
/DS D	ts.—Cowboys 2,076, Cardinals 1,591)
(DC DI	s.—Cardinals 20, Cowboys 7)
*Eron	s.—Caluliais 20, Cowbuys 1) chico known ac Dhooniy prior to 100
i'ldll	chise known as Phoenix prior to 1994
#*NIF	n St. Louis prior to 1988 C Wild Card Playoff
- ۱۷ <i>۱</i> -۲	ONA VE DENVED
ARIZ	ONA vs. DENVER
K5: B	roncos lead series, 10-1-1
19/3-	-11e, 17-17 (StL)
1977-	–Tie, 17-17 (StL) –Broncos, 7-0 (D) –Broncos, 37-0 (P)
1989-	–Broncos, 37-0 (P)
1991-	-Broncos, 24-19 (D)
1995-	-Broncos, 38-6 (D)
2001-	–Broncos, 38-17 (A)
2002-	–Broncos, 37-7 (Ď)
2006-	–Broncos, 38-6 (D) –Broncos, 38-17 (A) –Broncos, 37-7 (D) –Broncos, 37-20 (A)
2010-	–Cardinals, 43-13 (A) –Broncos, 41-20 (D)
2014	Propose 41 20 (D)
/(11//-	

2010 Propose 45.10 (A)
2018—Broncos, 45-10 (A) 2022—Broncos, 24-15 (D)
(RS Pts.—Broncos 358, Cardinals 174)
*Franchise known as Phoenix prior to 1994
and in St. Louis prior to 1988
and in St. Louis prior to 1988 ' *ARIZONA vs. **DETROIT
RS: Lions lead series, 35-28-6
1930—Tie, 0-0 (Port)
Cardinals, 23-0 (C)
1931—Spartans, 13-3 (Port)
Cardinals, 20-19 (C)
1932—Tie, 7-7 (Port)
1933—Spartans, 7-6 (Port)
1934—Lions, 6-0 (D)
Lions, 17-13 (C)
1935—Tie, 10-10 (D)
Lions, 7-6 (C) 1936—Lions, 39-0 (D)
1936—Lions, 39-0 (D)
Lions, 14-7 (Ć) 1937—Lions, 16-7 (Ć)
1937—Lions, 16-7 (C)
Lions, 16-7 (D) 1938—Lions, 10-0 (D)
Lions 7-2 (C)
Lions, 7-3 (C) 1939—Lions, 21-3 (D)
Lions, 17-3 (C)
1940—Tie, 0-0 (Buffalo)
Lions, 43-14 (C)
1941—Tie. 14-14 (C)
1941—Tie, 14-14 (C) Lions, 21-3 (D)
1942—Cardinals 13-0 (C)
Cardinals, 7-0 (D)
1943—LIONS, 35-17 (D)
Lions, 7-0 (Buffalo)
Lions, 7-0 (Buffalo) 1945—Lions, 10-0 (Milwaukee)
LIONS, 26-0 (D)
1946—Cardinals, 34-14 (C)
Cardinals, 36-14 (D)
1947—Cardinals, 45-21 (C)
Cardinals, 17-7 (D) 1948—Cardinals, 56-20 (C)
1948—Cardinals, 56-20 (C)
1949_I ions 24.7 (C)
Cardinals, 28-14 (Ď) 1949—Lions, 24-7 (Č) Cardinals, 42-19 (D)
1959—Lions, 45-21 (D)
1959—Lions, 45-21 (D) 1961—Lions, 45-14 (StL) 1967—Cardinals, 38-28 (StL)
1967—Cardinals, 38-28 (StL)
1969—Lions, 20-0 (D) 1970—Lions, 16-3 (D) 1973—Lions, 20-16 (StL) 1975—Cardinals, 24-13 (D) 1978—Cardinals, 21-14 (StL)
1970—Lions, 16-3 (D)
1973—Lions, 20-16 (StL)
1975—Cardinals, 24-13 (D)
1978—Cardinals, 21-14 (StL)
Cardinals, 24-23 (StL) 1989—Cardinals, 16-13 (D)
1989—Cardinais, 16-13 (D) 1993—Lions, 26-20 (D)
Lions, 21-14 (Phx)
1905Cardinals 20-17 (D)
1995—Cardinals, 20-17 (D) 1998—Cardinals, 17-15 (D) 1999—Cardinals, 23-19 (A)
1999—Cardinals, 23-19 (A)
2001—Cardinals, 45-38 (A)
2001—Cardinals, 45-38 (A) 2002—Cardinals, 23-20 (A) OT
2003—Lions, 42-24 (D)
2004—Lions, 26-12 (D)
2005—Lions, 29-21 (D)
2006—Cardinals, 17-10 (A)
2007—Cardinals, 31-21 (A)
2009—Cardinals, 31-24 (D)
2012—Cardinals, 38-10 (A)
2013—Cardinals, 25-21 (A) 2014 Cardinals, 14-4 (A)
2014—Calullals, 14-0 (A) 2015—Cardinals 42-17 (D)
2013—Calullais, 42-17 (D) 2017—Lions 35-23 (D)
2017 — Lions, 33-23 (D) 2018— Lions 17-3 (A)
2019—Tie. 27-27 (A) OT
2002—Cardinals, 23-20 (A) OT 2003—Lions, 42-24 (D) 2004—Lions, 26-12 (D) 2005—Lions, 29-21 (D) 2006—Cardinals, 17-10 (A) 2007—Cardinals, 31-21 (A) 2009—Cardinals, 31-24 (D) 2012—Cardinals, 38-10 (A) 2013—Cardinals, 25-21 (A) 2014—Cardinals, 14-6 (A) 2015—Cardinals, 14-6 (A) 2015—Cardinals, 14-17 (D) 2017—Lions, 35-23 (D) 2018—Lions, 17-3 (A) 2019—Tie, 27-27 (A) OT 2020—Lions, 26-23 (A) 2021—Lions, 30-12 (D) (RS Pts.—Lions 1,282, Cardinals 1,150)
2021—Lions, 30-12 (D)
(RS Pts.—Lions 1,282, Cardinals 1,150)
,





\*Franchise known as Phoenix prior to 1994, in St. Louis prior to 1988, and in Chicago prior to 1960 \*\*Franchise in Portsmouth prior to 1934 and known as the Spartans \*ARIZONA vs. GREEN BAY RS: Packers lead series, 45-24-4; PS: Cardinals lead series, 2-1 PS: cardinals lead series, 2-1921—Tie, 3-3 (C)
1922—Cardinals, 16-3 (C)
1924—Cardinals, 3-0 (C)
1925—Cardinals, 9-6 (C)
1926—Cardinals, 13-7 (GB)
Packers, 3-0 (C) 1927-Packers, 13-0 (GB) Tie, 6-6 (C) 1928—Packers, 20-0 (GB) 1929—Packers, 9-2 (GB) Packers, 7-6 (C) Packers, 12-0 (C) 1930—Packers, 14-0 (GB) Cardinals, 13-6 (C) -Packers, 26-7 (GB) Cardinals, 21-13 (C) -Packers, 15-7 (GB) Packers, 19-9 (C) 1933—Packers, 14-6 (C) 1934—Packers, 15-0 (GB) Cardinals, 9-0 (GB) Cardinals, 6-0 (C) –Cardinals, 7-6 (GB) Cardinals, 3-0 (Mil) Cardinals, 9-7 (C) 1936—Packers, 10-7 (GB) Packers, 24-0 (Mil) Tie, 0-0 (C)
1937—Cardinals, 14-7 (GB)
Packers, 34-13 (Mil)
1938—Packers, 28-7 (Mil) Packers, 24-22 (Buffalo) -Packers, 14-10 (GB) Packers, 27-20 (Mil) 1940—Packers, 31-6 (Mil) Packers, 28-7 (C) -Packers, 14-13 (Mil) Packers, 17-9 (GB) 1942—Packers, 17-13 (C) Packers, 55-24 (GB) 1943—Packers, 28-7 (C) Packers, 35-14 (Mil) 1945—Packers, 33-14 (GB) 1946—Packers, 19-7 (C) Cardinals, 24-6 (GB) -Cardinals, 14-10 (GB) Cardinals, 14-10 (GB Cardinals, 21-20 (C) 1948—Cardinals, 17-7 (Mil) Cardinals, 42-7 (Nil)
–Cardinals, 39-17 (Mil) Cardinals, 41-21 (C) 1955-Packers, 31-14 (GB) 1956-Packers, 24-21 (C) 1962-Packers, 17-0 (Mil) 1963—Packers, 30-7 (StL) 1967—Packers, 31-23 (StL) 1969—Packers, 45-28 (GB) 1971—Tie, 16-16 (StL) 1973—Packers, 25-21 (GB) 1976—Cardinals, 29-0 (StL) 1982—\*\*Packers, 41-16 (GB) 1984—Packers, 24-23 (GB) 1985—Cardinals, 43-28 (StL) 1985—Cardinals, 43-28 (StL) 1988—Packers, 26-17 (P) 1990—Packers, 24-21 (P) 1999—Packers, 49-24 (GB) 2000—Packers, 29-3 (A)

\*\*Cardinals, 51-45 (A) OT 2012—Packers, 31-17 (GB) 2015—Cardinals, 38-8 (A) \*\*\*Cardinals, 26-20 (A) OT 2018—Cardinals, 20-17 (GB) 2021—Packers, 24-21 (A) (RS Pts.—Packers 1,313, Cardinals 987) (PS Pts.—Packers 106, Cardinals 93) \*Franchise known as Phoenix prior to 1994, in St. Louis prior to 1988, and in Chicago prior to 1960
\*\*NFC First-Round/Wild Card Playoff \*\*\*NFC Divisional Playoff ARIZONA vs. HOUSTON RS: Cardinals lead series, 3-2 2005—Texans, 30-19 (H) 2009—Cardinals, 28-21 (A) 2013—Cardinals, 27-24 (A) 2017—Texans, 31-21 (H) 2021—Cardinals, 31-5 (A) (RS Pts.—Cardinals 126, Texans 111) \*ARIZONA vs. \*\*INDIANAPOLIS RS: Colts lead series, 9-8 1961-Colts, 16-0 (B) 1964—Colts, 47-27 (B) 1968—Colts, 27-0 (B) 1972—Cardinals, 10-3 (B) 1976—Cardinals, 24-17 (StL) 1978—Colts, 30-17 (StL) 1980—Cardinals, 17-10 (B) 1981—Cardinals, 35-24 (B) 1984—Cardinals, 34-33 (I) 1990—Cardinals, 20-17 (P) 1990—Cardinals, 20-17 (P) 1992—Colts, 16-13 (I) 1996—Colts, 20-13 (I) 2005—Colts, 17-13 (I) 2009—Colts, 31-10 (A) 2013—Cardinals, 40-11 (A) 2017—Cardinals, 16-13 (I) OT 2021—Colts, 22-16 (A) (RS Pts.—Colts 354, Cardinals 305) \*Franchise known as Phoenix prior to 1994 and in St. Louis prior to 1988 \*Franchise in Baltimore prior to 1984 ARIZONA vs. JACKSOŃVILLE RS: Cardinals lead series, 4-2 2000—Jaguars, 44-10 (J) 2005—Jaguars, 24-17 (A) 2009—Cardinals, 31-17 (J) 2013—Cardinals, 27-14 (J) 2017—Cardinals, 27-24 (A) 2021—Cardinals, 31-19 (J) (RS Pts.—Cardinals 143, Jaguars 142) ARIZONA vs. KANSAS CITY RS: Chiefs lead series, 10-3-1 1970—Tie, 6-6 (KC) 1974—Chiefs, 17-13 (StL) 1980—Chiefs, 21-13 (StL) 1983—Chiefs, 38-14 (KC) 1986—Cardinals, 23-14 (StL) 1995—Chiefs, 24-3 (A) 1998—Chiefs, 34-24 (KC) 2001—Cardinals, 24-16 (A) 2002-Chiefs, 49-0 (KC) 2006—Chiefs, 23-20 (A) 2010—Chiefs, 31-13 (KC) 2014—Cardinals, 17-14 (A) 2014—Calulials, 17-14 (A) 2018—Chiefs, 26-14 (KC) 2022—Chiefs, 44-21 (A) (RS Pts.—Chiefs 357, Cardinals 205) "Franchise known as Phoenix prior to 1994 and in St. Louis prior to 1988
\*ARIZONA vs. \*\*LAS VEGAS RS: Raiders lead series, 6-5 1973—Raiders, 17-10 (StL) 1983—Cardinals, 34-24 (LA) 1989—Raiders, 16-14 (LA) 1998—Raiders, 23-20 (A)

2001—Cardinals, 34-31 (O) OT 2002—Raiders, 41-20 (A) 2006—Raiders, 22-9 (O) 2010—Cardinals, 24-23 (A 2014—Cardinals, 24-13 (O) 2018—Raiders, 23-21 (A) 2022—Cardinals, 29-23 (LV) OT (RS Pts.— Raiders 256, Cardinals 239) \*Franchise known as Phoenix prior to 1994 and in St. Louis prior to 1988 \*\*Franchise in Los Angeles from 1982-94 and in Oakland from 1960-81 and from 1995-\*ARIZONA vs. \*\*L.A. CHARGERS RS: Chargers lead series, 11-4 1971—Chargers, 20-17 (SD) 1976—Chargers, 43-24 (SD) 1983—Cardinals, 44-14 (SIL) 1987—Chargers, 28-24 (SD) 1989—Chargers, 24-13 (P) 1989—Chargers, 24-13 (P)
1992—Chargers, 27-21 (P)
1995—Chargers, 28-25 (SD)
1998—Cardinals, 16-13 (A)
2001—Cardinals, 20-17 (SD)
2002—Chargers, 23-15 (A)
2006—Chargers, 27-20 (SD)
2010—Chargers, 41-10 (SD)
2014—Cardinals, 18-17 (A)
2018—Chargers, 45-10 (IA)
2022—Chargers, 25-24 (A)
(RS Pts.—Chargers 392, Cardinals 301)
"Franchise known as Phoenix prior to 19" \*Franchise known as Phoenix prior to 1994, in St. Louis prior to 1988 \*\*Franchise in San Diego from 1961-2016 \*ARIZONA vs. \*\*L.A. RAMS RS: Rams lead series, 46-40-2; PS: Rams lead series, 2-0 1937—Cardinals, 6-0 (Cle) Cardinals, 13-7 (Chi) 1938—Cardinals, 7-6 (Cle) Cardinals, 31-17 (Chi) 1939—Rams, 24-0 (Chi) Rams, 14-0 (Clé) 1940—Rams, 26-14 (Cle) Cardinals, 17-7 (Chi) Rams, 10-6 (Cle) Cardinals, 7-0 (Chi) Cardinals, 7-0 (Buffalo) Rams, 7-3 (Cle) 1945-Rams, 21-0 (Cle) Rams, 35-21 (Chi) -Cardinals, 34-10 (Chi) Rams, 17-14 (LA) -Rams, 27-7 (LA) Cardinals, 17-10 (Chi) 1948—Cardinals, 27-22 (LA) Cardinals, 27-24 (Chi) 1949—Tie, 28-28 (Chi) Cardinals, 31-27 (LA) 1951—Rams, 45-21 (LA) 1953—Tie, 24-24 (Chi) 1954-Rams, 28-17 (LA) 1958-Rams, 20-14 (Chi) 1960—Cardinals, 43-21 (LA) 1965-Rams, 27-3 (StL) 1968-Rams, 24-13 (StL) 1970—Rams, 34-13 (LA) 1972—Cardinals, 24-14 (StL) 1975—\*\*\*\*Rams, 35-23 (LA) 1976—Cardinals, 30-28 (LA) 1976—Cardinals, 30-28 (LA) 1979—Rams, 21-0 (LA) 1980—Rams, 21-13 (StL) 1984—Rams, 16-13 (StL) 1985—Rams, 46-14 (LA) 1986—Rams, 16-10 (StL) 1987—Rams, 27-24 (StL) 1988—Cardinals, 41-27 (LA)

2003—Cardinals, 20-13 (A)

2006—Packers, 31-14 (GB)

2009—Packers, 33-7 (A)

1989—Rams, 37-14 (LA)





1991—Cardinals, 24-14 (LA) 1992—Cardinals, 20-14 (LA) 1993—Cardinals, 38-10 (P) 1994-Rams, 14-12 (LA) 1996—Cardinals, 31-28 (A) OT 1998—Cardinals, 20-17 (StL) 2002-Rams, 27-14 (A) Rams, 30-28 (StL) 2003-Rams, 37-13 (StL) Rams, 30-27 (A) OT Rallis, 30-27 (A) OT 2004—Rams, 17-10 (StL) Cardinals, 31-7 (A) 2005—Rams, 17-12 (A) Cardinals, 38-28 (StL) 2006—Rams, 16-14 (A) Cardinals, 34-20 (StL) 2007—Cardinals, 34-31 (StL) Cardinals, 48-19 (A) -Cardinals, 34-13 (ŠtĹ) Cardinals, 34-10 (A) -Cardinals, 21-13 (StL) Cardinals, 31-10 (A) -Cardinals, 17-13 (StL) Rams, 19-6 (A) -Cardinals, 19-13 (A) OT Cardinals, 23-20 (StL) -Rams, 17-3 (StL) Rams, 31-17 (A) -Rams, 27-24 (StL) Cardinals, 30-10 (A) -Cardinals, 31-14 (A) Cardinals, 12-6 (StL) -Rams, 24-22 (A) Cardinals, 27-3 (StL) 2016—Rams, 17-13 (A) Cardinals, 44-6 (LA) -Rams, 33-0 (London) Rams, 32-16 (A) 2018—Rams, 34-0 (LÀ) Rams, 31-9 (A) -Rams, 34-7 (A) Rams, 31-24 (LA) 2020--Rams, 38-28 (À) Rams, 18-7 (LA) -Cardinals, 37-20 (LA) Rams, 30-23 (A) \*\*\*Rams, 34-11 (LA) 2022—Rams, 20-12 (A) Cardinals, 27-17 (LA) (RS Pts.—Rams 1,795, Cardinals 1,694) (PS Pts.—Rams 69, Cardinals 34) \*Franchise known as Phoenix prior to 1994, in St. Louis prior to 1988, and in Chicago prior to 1960 \*\*Franchise in St. Louis from 1995-2015 and in Cleveland prior to 1946 \*\*\*NFC Wild Card Playoff \*\*\*NFC Divisional Playoff \*ARIZONA vs. MIAMI RS: Dolphins lead series, 10-3 1972—Dolphins, 31-10 (M) 1977—Dolphins, 55-14 (StL) 1978—Dolphins, 24-10 (M) 1981—Dolphins, 20-7 (StL) 1984-Dolphins, 36-28 (StL) 1990—Dolphins, 23-3 (M) 1996-Dolphins, 38-10 (A) 1999—Dolphins, 19-16 (M) 2004—Cardinals, 24-23 (M) 2008—Cardinals, 31-10 (A) 2012—Cardinals, 31-10 (A) 2012—Cardinals, 24-21 (A) OT 2016—Dolphins, 26-23 (M) 2020—Dolphins, 34-31 (A)

\*ARIZONA vs. MINNESOTA RS: Vikings lead series, 16-12; PS: Vikings lead series, 2-0 1963—Cardinals, 56-14 (M) 1967—Cardinals, 34-24 (M) 1969-Vikings, 27-10 (StL) 1972—Cardinals, 19-17 (M) 1974—Vikings, 28-24 (StL) \*\*Vikings, 30-14 (M) 1977—Cardinals, 27-7 (M) 1979—Cardinals, 37-7 (StL) 1981—Cardinals, 30-17 (StL) 1983—Cardinals, 41-31 (StL) 1991—Vikings, 34-7 (M) Vikings, 28-0 (P) 1994—Cardinals, 17-7 (A) 1995—Vikings, 30-24 (A) OT 1996—Vikings, 41-17 (M) 1997—Vikings, 20-19 (A) 1998—\*\*Vikings, 41-21 (M) 2000-Vikings, 31-14 (M) 2003—Cardinals, 18-17 (A) 2006-Vikings, 31-26 (M) 2008-Vikings, 35-14 (A) 2009—Cardinals, 30-17 (A) 2010—Vikings, 27-24 (M) OT 2011—Vikings, 34-10 (M) 2012—Vikings, 21-14 (M) 2015—Cardinals, 23-20 (A) 2016—Vikings, 30-24 (M) 2018—Vikings, 27-17 (M) 2018—Vikings, 27-17 (w) 2021—Cardinals, 34-33 (A) 2022—Vikings, 34-26 (M) (RS Pts.—Vikings 689, Cardinals 636) (PS Pts.—Vikings 71, Cardinals 35) \*\*Tranchise known as Phoenix prior to 1994 and in St. Louis prior to 1988

\*\*NFC Divisional Playoff

\*ARIZONA vs. \*\*NEW ENGLAND

RS: Patirots lead series, 9-7

1970—Cardinale 21 of 5th 1970-Cardinals, 31-0 (StL) 1975—Cardinals, 24-17 (StL) 1978-Patriots, 16-6 (StL) 1981—Cardinals, 27-20 (NE) 1984—Cardinals, 33-10 (NE) 1990—Cardinals, 34-14 (P) 1991—Cardinals, 24-10 (P) 1993—Patriots, 23-21 (P) 1996—Patriots, 31-0 (NE) 1999—Patriots, 27-3 (A) 2004—Patriots, 23-12 (A) 2008—Patriots, 47-7 (NE) 2012—Cardinals, 20-18 (NE) 2016—Patriots, 23-21 (A) 2020—Patriots, 20-17 (NE) 2022—Patriots, 27-13 (A) (RS Pts.—Patriots 326, Cardinals 293) \*Franchise known as Phoenix prior to 1994 and in St. Louis prior to 1988 \*Franchise in Boston prior to 1971 \*ARIZONA vs. NEW ÓRLEANS RS: Cardinals lead series, 16-15; PS: Saints lead series, 1-0 1967—Cardinals, 31-20 (StL) 1968—Cardinals, 21-20 (NO) Cardinals, 31-17 (StL) 1969—Saints, 51-42 (StL) 1970—Cardinals, 24-17 (StL) 1974—Saints, 14-0 (NO) 1974—Saints, 14-0 (NO) 1977—Cardinals, 49-31 (StL) 1980—Cardinals, 40-7 (NO) 1981—Cardinals, 30-3 (StL) 1982—Cardinals, 21-7 (NO) 1983—Saints, 28-17 (NO) 1984—Saints, 34-24 (NO) 1985—Cardinals, 28-16 (StL)

1990-Saints, 28-7 (NO) 1991—Saints, 27-3 (P) 1992—Saints, 30-21 (P) 1993—Saints, 20-17 (P) 1996—Cardinals, 28-14 (NO) 1997—Saints, 27-10 (NO) 1998—Cardinals, 19-17 (A) 2000-Saints, 21-10 (A) 2004—Cardinals, 34-10 (A) 2007—Saints, 31-24 (NO) 2009—\*\*Saints, 45-14 (NO) 2010—Cardinals, 30-20 (A) 2013—Saints, 31-7 (NO) 2015—Cardinals, 31-19 (A) 2016—Saints, 48-41 (A) 2019—Saints, 31-9 (NO) 2022—Cardinals, 42-34 (A) (RS Pts.—Cardinals 722, Saints 708) (PS Pts.—Saints 45, Cardinals 14) \*Franchise known as Phoenix prior to 1994 and in St. Louis prior to 1988 \*\*NFC Divisional Playoff \*ARIZONA vs. N.Y. GIANTS RS: Giants lead series, 80-46-2 1926-Giants, 20-0 (NY) 1927—Giants, 28-7 (NY) 1929—Giants, 24-21 (NY) 1930-Giants, 25-12 (NY) Giants, 13-7 (C) 1935—Cardinals, 14-13 (NY) 1936—Giants, 14-6 (NY) 1938—Giants, 6-0 (NY) 1939—Giants, 17-7 (NY) 1941—Cardinals, 10-7 (NY) 1942—Giants, 21-7 (NY) 1943—Giants, 24-13 (NY) 1946—Giants, 28-24 (NY) 1947—Giants, 35-31 (NY) 1948—Cardinals, 63-35 (NY) 1949-Giants, 41-38 (C) 1950—Cardinals, 17-3 (C) Giants, 51-21 (NY) -Giants, 28-17 (NY) Giants, 10-0 (C) Cardinals, 24-23 (NY) Giants, 28-6 (C) -Giants, 21-7 (NY) Giants, 23-20 (C) Giants, 41-10 (C) Giants, 31-17 (NY) -Cardinals, 28-17 (NY) -Cardinals, 28-17 (C) Giants, 10-0 (NY) -Cardinals, 35-27 (C) Giants, 23-10 (NY) -Giants, 27-14 (NY) Giants, 28-21 (C) Giants, 37-7 (Buffalo) Cardinals, 23-6 (NY) Giants, 9-3 (NY) Giants, 30-20 (Minn) Giants, 35-14 (StL) Cardinals, 20-13 (NY) Cardinals, 21-10 (NY) Giants, 24-9 (StL) Giants, 31-14 (StL) Giants, 31-28 (NÝ) Giants, 38-21 (StL) Cardinals, 24-17 (NY) Giants, 34-17 (NY) Tie. 10-10 (StL) Giants, 14-10 (NY) Giants, 28-15 (StL) -Cardinals, 24-19 (StL) Cardinals, 20-17 (NY) -Giants, 37-20 (StL) Giants, 37-14 (NY)



1986—Saints, 16-7 (StL) 1987—Cardinals, 24-19 (StL)

1968—Cardinals, 28-21 (NY) 1969—Cardinals, 42-17 (StL)

(RS Pts.—Dolphins 360, Cardinals 231)
\*Franchise known as Phoenix prior to 1994

and in St. Louis prior to 1988



Giants, 49-6 (NY)
Giants, 49-6 (NY) 1970—Giants, 35-17 (NY) Giants, 34-17 (StL)
1971—Giants, 21-20 (StL)
( ardinals 24-7 (NY)
Giants, 13-7 (StL)
1973—Cardinals, 35-27 (StL) Giants, 24-13 (New Haven)
1974—Cardinals, 23-21 (New Haven)
Cardinals, 26-14 (StL) 1975—Cardinals, 26-14 (StL)
Cardinals, 20-13 (NY)
1976—Cardinals, 27-21 (StL) Cardinals, 17-14 (NY)
1977—Cardinals, 28-0 (StL)
Giants, 27-7 (NY) 1978—Cardinals, 20-10 (StL)
Giants, 17-0 (NY)
1979—Cardinals, 27-14 (NY)
Cardinals, 29-20 (StL) 1980—Giants, 41-35 (StL) Cardinals, 23-7 (NY)
Cardinals, 23-7 (NY) 1981—Giants, 34-14 (NY)
Giants, 20-10 (StL)
1982—Cardinals, 24-21 (StL) 1983—Tie, 20-20 (StL) OT
Cardinals, 10-6 (NY)
1984—Giants, 16-10 (NY)
Cardinals, 31-21 (StL) 1985—Giants, 27-17 (NY)
Giants, 34-3 (StL) 1986—Giants, 13-6 (StL)
Giants, 27-7 (NY)
1987—Giants, 30-7 (NY) Cardinals, 27-24 (Stl.)
Cardinals, 27-24 (StL) 1988—Cardinals, 24-17 (P)
Giants, 44-7 (NY) 1989—Giants, 35-7 (NY)
Giants, 20-13 (P)
Giants, 24-21 (P) 1991—Giants, 20-9 (NY)
Giants, 21-14 (P) 1992—Giants, 31-21 (NY)
Cardinals, 19-0 (P) 1993—Giants, 19-17 (NY)
Cardinals, 17-6 (P)
1994—Giants, 20-17 (A) Cardinals, 10-9 (NY)
Cardinals, 10-9 (NY) 1995—Giants, 27-21 (NY) OT
Giants, 10-6 (A) 1996—Giants, 16-8 (NY)
Cardinals, 31-23 (A)
1997—Giants, 27-13 (A) Giants, 19-10 (NY)
1998—Giants, 34-7 (NY)
Giants, 23-19 (A) 1999—Cardinals, 14-3 (A)
Cardinals, 34-24 (NY)
2000—Giants, 21-16 (NY) Giants, 31-7 (A) 2001—Giants, 17-10 (A)
2001—Giants, 17-10 (A)
Giants, 17-13 (NY) 2002—Cardinals, 21-7 (A)
2004—Cardinals, 17-14 (Å)
2005—Glaffs, 42-19 (NY) 2008—Glants, 37-29 (A)
Giants, 17-13 (NY) 2002—Cardinals, 21-7 (A) 2004—Cardinals, 21-7 (A) 2005—Giants, 42-19 (NY) 2008—Giants, 37-29 (A) 2009—Cardinals, 24-17 (NY) 2011—Giants, 31-27 (A) 2014—Cardinals, 25-14 (NY) 2017—Cardinals, 25-10 (A) 2019—Cardinals, 27-21 (NY) 2020—Cardinals, 26-7 (NY) (RS Pts.—Giants 2,788, Cardinals 2,227) Franchise known as Phoenix prior to 1994,
2011—Glants, 31-27 (A) 2014—Cardinals, 25-14 (NY)
2017—Cardinals, 23-0 (A)
2020—Cardinals, 26-7 (NY)
(RS Pts.—Giants 2,788, Cardinals 2,227)  *Franchise known as Phoenix prior to 1994,
in St. Louis prior to 1988,
and in Chicago prior to 1960

\*ARIZONA vs. N.Y. JETS RS: Jets lead series, 6-4 1971—Cardinals, 17-10 (StL) 1975—Cardinals, 37-6 (NY) 1978—Jets, 23-10 (NY) 1996—Jets, 31-21 (A) 1999—Jets, 12-7 (NY) 2004—Jets, 13-3 (A) 2008—Jets, 56-35 (NY) 2012—Jets, 7-6 (NY) 2016—Cardinals, 28-3 (A) 2020—Cardinals, 30-10 (NY) (RS Pts.—Cardinals 194, Jets 171) \*Franchise known as Phoenix prior to 1994 and in St. Louis prior to 1988
\*ARIZONA vs. PHILADELPHIA RS: Cardinals lead series, 58-56-5; PS: Cardinals lead series, 2-1 1935—Cardinals, 12-3 (C) 1936—Cardinals, 13-0 (C) 1937—Tie, 6-6 (P) 1938—Eagles, 7-0 (Erie, Pa.) 1941—Eagles, 21-14 (P) 1945—Eagles, 21-6 (P) 1947—Cardinals, 45-21 (P) \*\*Cardinals, 28-21 (C) 1948—Cardinals, 21-14 (C) \*\*Eagles, 7-0 (P) 1949—Eagles, 28-3 (P) 1950—Eagles, 45-7 (C) Cardinals, 14-10 (P) 1951—Eagles, 17-14 (C) 1952—Eagles, 10-7 (P) Cardinals, 28-22 (C) 1953—Eagles, 56-17 (C) Eagles, 38-0 (P) -Eagles, 35-16 (C) Eagles, 30-14 (P) 1955—Tie, 24-24 (C) Eagles, 27-3 (P) -Cardinals, 20-6 (P) Cardinals, 28-17 (C) 1957—Eagles, 38-21 (C) Cardinals, 31-27 (P) 1958-Tie, 21-21 (C) Eagles, 49-21 (P) —Eagles, 28-24 (Minn) Eagles, 27-17 (P) 1960—Eagles, 31-27 (P) Eagles, 20-6 (StL) 1961—Cardinals, 30-27 (P) Eagles, 20-7 (StL) 1962—Cardinals, 27-21 (P) Cardinals, 45-35 (StL) -Cardinals, 28-24 (P) Cardinals, 38-14 (StL) -Cardinals, 38-13 (P) Cardinals, 36-34 (StL) -Eagles, 34-27 (P) Eagles, 28-24 (StL) -Cardinals, 16-13 (StL) Cardinals, 41-10 (P) 1967—Cardinals, 48-14 (ŠtĹ) 1968—Cardinals, 45-17 (P) 1969—Eagles, 34-30 (StL) 1970—Cardinals, 35-20 (P) Cardinals, 23-14 (StL) 1971—Eagles, 37-20 (StL) Eagles, 19-7 (P) 1972—Tie. 6-6 (P) 19/2— Iie, 6-6 (P)
Cardinals, 24-23 (StL)
1973—Cardinals, 34-23 (P)
Eagles, 27-24 (StL)
1974—Cardinals, 7-3 (StL)
Cardinals, 7-3 (StL)
Cardinals, 31-20 (StL)
Cardinals, 31-20 (StL) Cardinals, 24-23 (P) 1976—Cardinals, 33-14 (StL)

Cardinals, 17-14 (P) -Cardinals, 21-17 (P) Cardinals, 21-16 (StL) -Cardinals, 16-10 (P) Eagles, 14-10 (StL) 1979—Eagles, 24-20 (StL) Eagles, 16-13 (P) -Cardinals, 24-14 (StL) Eagles, 17-3 (P) 1981—Eagles, 52-10 (StL) Eagles, 38-0 (P) Edgles, 38-0 (P) 1982—Cardinals, 23-20 (P) 1983—Cardinals, 14-11 (P) Cardinals, 31-7 (StL) 1984—Cardinals, 34-14 (P) Cardinals, 17-16 (StL) 1985-Eagles, 30-7 (P) Eăgles, 24-14 (StL) -Cardinals, 13-10 (StL) Tie, 10-10 (P) OT 1987—Eagles, 28-23 (StL) Cardinals, 31-19 (P) 1988—Eagles, 31-21 (P) Eagles, 23-17 (Phx) -Eagles, 17-5 (Phx) Eagles, 31-14 (P 1990—Cardinals, 23-21 (P) Eagles, 23-21 (Phx) 1991—Cardinals, 26-10 (P) Eagles, 34-14 (Phx) 1992—Eagles, 31-14 (Phx) Eagles, 7-3 (P) -Eagles, 23-17 (P) Cardinals, 16-3 (Phx) 1994—Eagles, 17-7 (P) Cardinals, 12-6 (A) 1995—Eagles, 31-19 (A) Eagles, 21-20 (P) 1996—Cardinals, 36-30 (A) Eagles, 29-19 (P) 1997—Eagles, 13-10 (P) OT Cardinals, 31-21 (A) 1998—Cardinals, 17-3 (A) Cardinals, 20-17 (P) OT 1999—Cardinals, 25-24 (P) Cardinals, 21-17 (A) 2000—Eagles, 33-14 (A) Eagles, 34-9 (P) Eagles, 34-9 (P)
2001—Cardinals, 21-20 (P)
Eagles, 21-7 (A)
2002—Eagles, 38-14 (P)
2005—Cardinals, 27-21 (A)
2008—Eagles, 48-20 (P)
\*\*\*Cardinals, 32-25 (A) 2011—Cardinals, 21-17 (P) 2012—Cardinals, 27-6 (A) 2013—Eagles, 24-21 (P) 2014—Cardinals, 24-20 (A) 2015—Cardinals, 40-17 (P) 2017—Eagles, 34-7 (P) 2020—Cardinals, 33-26 (A) 2022—Eagles, 20-17 (A) (RS Pts.—Eagles 2,552, Cardinals 2,343) (PS Pts.—Cardinals 60, Eagles 53) \*Franchise known as Phoenix prior to 1994, in St. Louis prior to 1988, and in Chicago prior to 1960 \*NFL Championship \*\*\*NFC Championship \*ARIZONA vs. \*\*PITTSBURGH RS: Steelers lead series, 34-23-3; PS: Steelers lead series, 1-0 1933—Pirates, 14-13 (P) 1935—Pirates, 17-13 (P) 1935—Pilates, 17-13 (P) 1936—Cardinals, 14-6 (C) 1937—Cardinals, 13-7 (P) 1939—Cardinals, 10-0 (P) 1940—Tie, 7-7 (P)

and in Chicago prior to 1960





/(==
10/12 Stoolors 10.2 (D)
1942—Steelers, 19-3 (P)
1945—Steelers, 23-0 (P)
1946—Steelers, 14-7 (P)
1946—Steelers, 23-0 (P) 1946—Steelers, 14-7 (P) 1948—Cardinals, 24-7 (P) 1950—Steelers, 28-17 (C)
1950—Steelers, 28-17 (C)
Steelers, 28-7 (P) 1951—Steelers, 28-14 (C) 1952—Steelers, 34-28 (C)
1951—Steelers, 28-14 (C)
1952—Steelers, 34-28 (C)
Steelers, 17-14 (P)
1953—Steelers, 31-28 (P)
Steelers, 21-17 (C)
1954—Cardinals, 17-14 (C) Steelers, 20-17 (P) 1955—Steelers, 14-7 (P)
Steelers, 20-17 (P)
1955—Steelers, 14-7 (P)
Cardinals, 27-13 (C)
1956—Steelers, 14-7 (P)
Cardinals, 38-27 (C)
1957—Steelers, 29-20 (P)
Steelers, 27-2 (C)
1958—Steelers, 27-20 (C)
Steelers, 38-21 (P)
1959—Cardinals, 45-24 (C)
Steelers, 35-20 (P)
1959—Cardinals, 45-24 (C) Steelers, 35-20 (P) 1960—Steelers, 27-14 (P)
Cardinais, 38-7 (SIL)
1961—Steelers, 30-27 (P)
Cardinals, 20-0 (StL)
1962—Steelers, 26-17 (StL)
Steelers, 19-7 (P)
1963—Steelers, 23-10 (P)
Cardinals, 24-23 (StL)
1964—Cardinals, 34-30 (StL)
Cardinals, 21-20 (P)
1965—Cardinais, 20-7 (P)
Cardinals, 21-17 (StL)
1966—Steelers, 30-9 (P)
Cardinals, 6-3 (StL) 1967—Cardinals, 28-14 (P)
1967—Cardinals, 28-14 (P)
Tie, 14-14 (StL)
1968—Tie, 28-28 (StL) Cardinals, 20-10 (P)
1969—Cardinals, 27-14 (P)
1969—Cardinals, 27-14 (P) Cardinals, 47-10 (StL)
1972—Steelers 25-19 (Stl.)
1979—Steelers 24-21 (Stl.)
1972—Steelers, 25-19 (StL) 1979—Steelers, 24-21 (StL) 1985—Steelers, 23-10 (P)
1988—Cardinals, 31-14 (Phx) 1994—Cardinals, 20-17 (A) OT 1997—Steelers, 26-20 (A) OT 2003—Steelers, 28-15 (P)
1994—Cardinals, 20-17 (A) OT
1997—Steelers, 26-20 (A) OT
2003—Steelers, 28-15 (P)
2007—Cardinals, 21-14 (A)
2008—***Steelers, 27-23 (Tampa Bay)
2011—Steelers, 32-20 (A)
2007—Cardinals, 21-14 (A) 2008—***Steelers, 27-23 (Tampa Bay) 2011—Steelers, 22-20 (A) 2015—Steelers, 25-13 (P) 2019—Steelers, 23-17 (A)
2019—Steelers, 23-17 (A)
(RS Pts.—Steelers 1.186, Cardinals 1.109)
(RS Pts.—Steelers 1,186, Cardinals 1,109) (PS Pts.—Steelers 27, Cardinals 23)
*Franchise known as Phoenix prior to 1994,
in St. Louis prior to 1988,
and in Chicago prior to 1960
**Steelers known as Pirates prior to 1940
***Super Bowl XLIII
*ARIZONA vs. SAN FRANCISCO
1951—Cardinals, 27-21 (SF)
1957—Cardinals, 20-10 (SF)
1962—49ers, 24-17 (StL)
1964—Cardinals, 23-13 (SF)
1968—49ers, 35-17 (SF)
19/1—49ers, 26-14 (StL)
19/4—Cardinals, 34-9 (SF)
19/6—Cardinals, 23-20 (StL) OT
19/8—Cardinals, 16-10 (SF)
19/9—Cardinals, 13-10 (StL)
1980—49ers, 24-21 (SF) OT
1987_49ers 31_20 (Stl.)
1702 47013, 31 20 (312)
RS: 49ers lead series, 34-29 1951—Cardinals, 27-21 (SF) 1955—Cardinals, 20-10 (SF) 1962—49ers, 24-17 (SIL) 1964—Cardinals, 23-13 (SF) 1968—49ers, 35-17 (SF) 1971—49ers, 26-14 (SIL) 1974—Cardinals, 34-9 (SF) 1976—Cardinals, 23-20 (SIL) 1978—Cardinals, 13-10 (SIL) 1980—49ers, 24-21 (SF) OT 1982—49ers, 24-21 (SF) 1986—49ers, 42-27 (SIL) 1986—49ers, 43-17 (SF)

```
1987-49ers, 34-28 (SF)
1988—Cardinals, 24-23 (P)
1991-49ers, 14-10 (SF)
1992—Cardinals, 24-14 (P)
1993-49ers, 28-14 (SF)
1999—49ers, 24-10 (A)
2000—49ers, 27-20 (SF)
2002—49ers, 38-28 (SF)
         49ers, 17-14 (A)
2003-Cardinals, 16-13 (A) OT
        49ers, 50-14 (SF)
-49ers, 31-28 (SF) OT
49ers, 31-28 (A) OT
2005—Cardinals, 31-14 (Mex. City)
         Cardinals, 17-10 (SF)
        -Cardinals, 34-27 (À)
         Cardinals, 26-20 (SF)
2007-49ers, 20-17 (SF)
49ers, 37-31 (A) OT
2008—Cardinals, 23-13 (SF)
         Cardinals, 29-24 (A)
2009-49ers, 20-16 (A)
         49ers, 24-9 (SF)
       -49ers, 27-6 (À)
         49ers, 38-7 (SF)
2011—49ers, 23-7 (SF)
Cardinals, 21-19 (A)
2012-49ers, 24-3 (A)
49ers, 27-13 (SF)
2013—49ers, 32-20 (SF)
49ers, 23-20 (A)
2014—Cardinals, 23-14 (A)
         49ers, 20-17 (SF)
2015—Cardinals, 47-7 (A)
         Cardinals, 19-13 (SF)
2016—Cardinals, 33-21 (SF)
         Cardinals, 23-20 (A)
2017—Cardinals, 18-15 (A) OT
         Cardinals, 20-10 (SF)
2018—Cardinals, 28-18 (SF)
         Cardinals, 18-15 (A)
2019-49ers, 28-25 (A)
         49ers, 36-26 (SF)
        -Cardinals, 24-20 (SF)
         49ers, 20-12 (A)
        -Cardinals, 17-10 (A)
         Cardinals, 31-17 (SF)
2022-49ers, 38-10 (A)
         49ers, 38-13 (SF)
(RS Pts.-49ers 1,444, Cardinals 1,281)
 *Franchise known as Phoenix prior to 1994.
in St. Louis prior to 1988, and in Chicago
prior to 1960
*ARIZONA vs. SEATTLE
RS: Seahawks lead series, 25-22-1
1976-Cardinals, 30-24 (S)
1983—Cardinals, 33-28 (StL)
1989—Cardinals, 34-24 (S)
1993—Cardinals, 30-27 (S) OT
1995—Cardinals, 20-14 (A) OT
1998—Seahawks, 33-14 (S)
2002—Cardinals, 24-13 (S)
         Seahawks, 27-6 (A)
2003-Seahawks, 38-0 (A)
         Seahawks, 28-10 (S)
2004—Cardinals, 25-17 (A)
         Seahawks, 24-21 (S)
2005—Seahawks, 37-12 (S)
Seahawks, 33-12 (s)
Seahawks, 33-19 (A)
2006—Seahawks, 21-10 (S)
Cardinals, 27-21 (A)
2007—Cardinals, 23-20 (A)
        Seahawks, 42-21 (S)

-Cardinals, 26-20 (S)
Cardinals, 34-21 (Á)
2009—Cardinals, 27-3 (S)
```

2	010—Seahawks, 22-10 (S)
,	Seahawks, 36-18 (A) 011—Seahawks, 13-10 (S)
-	Cardinals, 23-20 (A) OT
2	012—Cardinals, 20-16 (A)
2	Seahawks, 58-0 (Ś) 013—Seahawks, 34-22 (A)
١,	Cardinais, 17-10 (S)
4	014—Seahawks, 19-3 (S) Seahawks, 35-6 (A)
2	015—Cardinals, 39-32 (S)
1,	Seahawks, 36-6 (A) 016—Tie, 6-6 (A) OT
-	Cardinals, 34-31 (S)
2	017—Seahawks, 22-16 (A)
2	Cardinals, 26-24 (S) 018—Seahawks, 20-17 (A)
١,	Seahawks, 27-24 (S)
4	019—Seahawks, 27-10 (A) Cardinals, 27-13 (S)
2	020—Cardinals, 37-34 (A) OT
,	Seahawks, 28-21 (S) 021—Cardinals, 23-13 (S)
-	Seahawks, 38-30 (A)
2	022—Seahawks, 19-9 (S)
(1	Seahawks, 31-21 (A) RS Pts.—Seahawks 1,199, Cardinals 952)
*	Franchise known as Phoenix prior to 1994
	and in St. Louis prior to 1988 ARIZONA vs. TAMPA BAY
	RS: Series tied, 11-11
1	977—Buccaneers, 17-7 (TB)
1	981—Buccaneers, 20-10 (TB) 983—Cardinals, 34-27 (TB) 985—Buccaneers, 16-0 (TB)
1	985—Buccaneers, 16-0 (TB)
	986—Cardinals, 30-19 (TB)  Cardinals, 21-17 (Stl.)
1	Cardinals, 21-17 (StL) 987—Cardinals, 31-28 (StL)
1	Cardinals, 31-14 (TB) 988—Cardinals, 30-24 (TB) 989—Buccaneers, 14-13 (P) 992—Buccaneers, 23-7 (TB)
1	989—Buccaneers, 14-13 (P)
1	992—Buccaneers, 23-7 (TB) Buccaneers, 7-3 (P)
1	996—Cardinals, 13-9 (A)
1	997—Buccaneers, 19-18 (TB) 004—Cardinals, 12-7 (A)
2	004—Cardinals, 12-7 (A) 007—Buccaneers, 17-10 (TB)
2	007—Buccaneers, 17-10 (TB) 010—Buccaneers, 38-35 (A) 013—Cardinals, 13-10 (TB)
2	013—Cardinals, 13-10 (TB) 016—Cardinals, 40-7 (Δ)
2	016—Cardinals, 40-7 (A) 017—Cardinals, 38-33 (A) 019—Buccaneers, 30-27 (TB)
2	019—Buccaneers, 30-27 (TB) 022—Buccaneers, 19-16 (A) OT
(1	RS Pts.—Cardinals 439, Buccaneers 415)
	Franchise known as Phoenix prior to 1994
*	and in St. Louis prior to 1988 ARIZONA vs. **TENNESSEE
F	RS: Cardinals lead series, 8-4
1	970—Cardinals, 44-0 (StL) 974—Cardinals, 31-27 (H)
i	974—Cardinals, 31-27 (H) 979—Cardinals, 24-17 (H)
1 1	985—Oilers, 20-10 (StL)
1	988—Oilers, 38-20 (H) 994—Cardinals, 30-12 (H) 997—Oilers, 41-14 (A)
1	997—Oilers, 41-14 (A)
1 2	005—Cardinals, 20-10 (A) 009—Titans. 20-17 (T)
2	005—Cardinals, 20-10 (A) 009—Titans, 20-17 (T) 013—Cardinals, 37-34 (T) OT 017—Cardinals, 12-7 (A) 021—Cardinals, 38-13 (T)
2	01/—Cardinals, 12-/ (A) 021—Cardinals, 38-13 (T)
(!	RS PIS.—Cardinais 297, Tilans 239)
	Franchise known as Phoenix prior to 1994
*	and in St. Louis prior to 1988 *Franchise in Houston prior to 1997; known
a	s Oilers prior to 1999
	ARIZONA vs. **WASHINGTON RS: Commanders lead series, 76-47-2
	932—Cardinals, 9-0 (B)



Cardinals, 31-20 (A)

1986-49ers, 43-17 (SF)



# **ALL-TIME TEAM**

Braves, 8-6 (C)
1933—Redskins, 10-0 (C)
Tie, 0-0 (B)
1935—Cardinals, 6-0 (B)
1936—Redskins, 13-10 (B)
1934—Redskins, 9-0 (B) 1935—Cardinals, 6-0 (B) 1936—Redskins, 13-10 (B) 1937—Cardinals, 21-14 (W) 1939—Redskins, 28-7 (W) 1940—Redskins, 28-21 (W)
1939—Redskins, 28-7 (W)
1942—Redskins, 28-0 (W)
1943—Redskins, 13-7 (W)
1942—Redskins, 28-0 (W) 1943—Redskins, 13-7 (W) 1945—Redskins, 13-7 (W) 1947—Redskins, 45-21 (W) 1949—Cardinals, 38-7 (C)
1947—Redskins, 45-21 (W)
1951—Reaskins, 7-3 (C)
Redskins, 20-17 (W)
1952—Redskins, 23-7 (C) Cardinals, 17-6 (W)
1953—Redskins 24-13 (C)
Redskins, 28-17 (W)
1954—Cardinals, 38-16 (C)
Redskins, 37-20 (W) 1955—Cardinals, 24-10 (W)
Redskins, 31-0 (C)
Redskins, 31-0 (C) 1956—Cardinals, 31-3 (W)
Redskins, 17-14 (C) 1957—Redskins, 37-14 (C)
Cardinals, 44-14 (W)
1958—Cardinals, 37-10 (C)
Redskins, 45-31 (W) 1959—Cardinals, 49-21 (C)
1959—Cardinals, 49-21 (C) Redskins, 23-14 (W)
1960—Cardinals, 44-7 (StL)
Cardinals, 26-14 (W)
1961—Cardinals, 24-0 (W)
Cardinals, 38-24 (StL) 1962—Redskins, 24-14 (W)
Tie, 17-17 (StL)
1963—Cardinals, 21-7 (W)
Cardinals, 24-20 (StL) 1964—Cardinals, 23-17 (W)
Cardinals, 38-24 (StL)
1965—Cardinals 37-16 (W)
Redskins, 24-20 (StL) 1966—Cardinals, 23-7 (StL)
Redskins, 26-20 (W) 1967—Cardinals, 27-21 (W) 1968—Cardinals, 41-14 (StL) 1969—Redskins, 33-17 (W)
1967—Cardinals, 27-21 (W)
1968—Cardinals, 41-14 (StL)
1970—Redskins, 33-17 (W) 1970—Cardinals, 27-17 (StL)
Redskins, 28-27 (W) 1971—Redskins, 24-17 (StL)
1971—Redskins, 24-17 (StL)
Redskins, 20-0 (W) 1972—Redskins, 24-10 (W)
Redskins, 33-3 (StL)
Redskins, 33-3 (StL) 1973—Cardinals, 34-27 (StL)
Redskins, 31-13 (W) 1974—Cardinals, 17-10 (W)
Cardinals, 17-10 (W)
1975—Redskins, 27-17 (W)
Cardinals, 20-17 (StL) OT
1976—Redskins, 20-10 (W)
Redskins, 16-10 (StL) 1977—Redskins, 24-14 (W) Redskins, 26-20 (StL) 1978—Redskins, 28-10 (StL)
Redskins, 26-20 (StL)
1978—Redskins, 28-10 (StL)
Cardinals, 27-17 (W) 1979—Redskins, 17-7 (StL)
Redskins, 30-28 (W)
1980—Redskins, 23-0 (W)
Redskins, 31-7 (StL) 1981—Cardinals, 40-30 (StL)
Redskins, 42-21 (W)
Redskins, 42-21 (W) 1982—Redskins, 12-7 (StL)
Redskins, 28-0 (W) 1983—Redskins, 38-14 (StL) Redskins, 45-7 (W)
Redskins, 45-7 (W)

1984—Cardinals, 26-24 (StL)
Redskins, 29-27 (W) 1985—Redskins, 27-10 (W)
Redskins, 27-10 (W) Redskins, 27-16 (StL)
1986—Redskins, 28-21 (W)
Redskins, 20-17 (StL)
1987—Redskins, 28-21 (W)
Redskins, 34-17 (StL) 1988—Cardinals, 30-21 (P)
Redskins, 33-17 (W) 1989—Redskins, 30-28 (W)
1989—Redskins, 30-28 (W)
Redskins, 29-10 (P) 1990—Redskins, 31-0 (W)
Redskins, 38-10 (W)
1991—Redskins, 34-0 (W)
Redskins, 20-14 (P)
1992—Cardinals, 27-24 (P)
Redskins, 41-3 (W) 1993—Cardinals, 17-10 (W)
Cardinals, 36-6 (P)
1994—Cardinals, 19-16 (Ŵ) OT
Cardinals, 17-15 (A) 1995—Redskins, 27-7 (W)
Cardinals, 24-20 (A)
1996—Cardinals, 37-34 (Ŵ) OT
Cardinals, 27-26 (A) 1997—Redskins, 19-13 (W) OT
Redskins, 38-28 (A) 1998—Cardinals, 29-27 (A)
Cardinals, 45-42 (W)
1999—Redskins, 24-10 (A) Redskins, 28-3 (W)
2000—Cardinals, 16-15 (A)
Redskins, 20-3 (W)
2001—Redskins, 20-10 (A)
Redskins, 20-17 (W) 2002—Redskins, 31-23 (W) 2005—Redskins, 17-13 (A) 2007—Redskins, 21-19 (W) 2008—Redskins, 24-17 (W)
2005—Redskins, 17-13 (A)
2007—Redskins, 21-19 (W)
2008—Redskins, 24-17 (W) 2011—Redskins, 22-21 (W)
2014—Cardinals, 30-20 (A)
2014—Cardinals, 30-20 (A) 2016—Cardinals, 31-23 (A) 2017—Redskins, 20-15 (W) 2018—Redskins, 24-6 (A) 2020—Cardinals, 30-15 (A)
2017—Redskins, 20-15 (W)
2010—Redskins, 24-0 (A) 2020—Cardinals 30-15 (A)
(RS Pts.—Commanders 2,769, Cardinals 2,336)
*Franchise known as Phoenix prior to 1994,
in St. Louis prior to 1988, and in Chicago prior to 1960
**Franchise in Boston prior to 1937 and
known as Braves prior to 1933; known as
Redskins prior to 2020; known as Washington Football Team prior to 2022
wasnington i ootbali leani phoi to 2022
ATLANTA vs. ARIZONA
RS: Series tied, 16-16; PS: Cardinals lead series, 1-0;
See Arizona vs. Atlanta
ATLANTA vs. BALTIMORE
RS: Ravens lead series, 5-2
1999—Ravens, 19-13 (A) OT
2002—Falcons, 20-17 (A) 2006—Ravens, 24-10 (B) 2010—Falcons, 26-21 (A) 2014—Ravens, 29-7 (B)
2010—Falcons, 26-21 (A)
2014—Ravens, 29-7 (B)
2018—Ravens, 26-16 (Å) 2022—Ravens, 17-9 (B)
(RS Pts.—Ravens 153, Falcons 101)
ATLANTA vs. BUFFALO
RS: Falcons lead series, 7-6
1973—Bills, 17-6 (A) 1977—Bills, 3-0 (B)
1980—Falcons, 30-14 (B)
1983—Falcons, 31-14 (A)
1989—Falcons, 30-28 (A) 1992—Rills 41-14 (R)
1 / / L = DIII3, 4 1 - 14 (D)
1995—Bills, 23-17 (B)
1977—Bils, 30 (b) 1980—Falcons, 30-14 (B) 1983—Falcons, 31-14 (A) 1998—Bils, 41-14 (B) 1995—Bills, 23-17 (B) 2001—Falcons, 33-30 (A)

vs	TEAM RESULT	9
2005—F	Falcons, 24-16 (B) Falcons, 31-3 (A) Falcons, 34-31 (Toronto) OT Bills, 23-17 (A) Bills, 29-15 (B)	
2013—F	Falcons, 34-31 (Toronto) OT	
2017—E 2021—F	3111S, 23-17 (A) 3111S, 29-15 (B)	
(RS Pts.	.—Falcons 282, Bills 272)	
	TA vs. CAROLINA cons lead series, 35-21	
1995—F	alcons, 23-20 (A) OT	
1996—F	Panthers, 21-17 (C) Panthers, 29-6 (C)	
1997—F	Panthers, 29-6 (C) Falcons, 20-17 (A)	
	Panthers, 9-6 (A) Panthers, 21-12 (C)	
	Falcons, 19-14 (C) Falcons, 51-23 (A)	
1999—F	Falcons, 27-20 (Å) Panthers, 34-28 (C)	
2000—F	Falcons, 15-10 (C)	
	Falcons, 13-12 (Á) Falcons, 24-16 (Á)	
2002 5	Falcons, 10-7 (C) Falcons, 30-0 (A) Falcons, 30-0 (C) Panthers, 22-3 (C)	
2002—F	Falcons, 30-0 (A)	
2004—F	Falcons, 20-14 (A) OT Falcons, 27-10 (C)	
	Falcons, 34-31 (A) O1	
2005—F	Panthers, 24-6 (C) Panthers, 44-11 (A)	
2006—F	Falcons, 20-6 (C) Panthers, 10-3 (A)	
2007—F	Panthers, 27-20 (A)	
2008—F	Falcons, 20-13 (C) Panthers, 24-9 (C)	
2009—F	Panthers, 24-9 (Č) Falcons, 45-28 (A) Falcons, 28-20 (A)	
	Panthers, 28-19 (C)	
2010—F	Falcons, 31-10 (C) Falcons, 31-10 (A)	
2011—F	Falcons, 31-10 (Å) Falcons, 31-17 (A)	
2012—F	Falcons, 31-23 (Ć) Falcons, 30-28 (A)	
2013—F	Panthers, 30-20 (C) Panthers, 34-10 (C)	
2014 5	Panthers, 34-10 (C) Panthers, 21-20 (A)	
2014—F	Falcons, 19-17 (C) Panthers, 34-3 (A)	
2015—F	Panthers, 34-3 (Å) Panthers, 38-0 (C) Falcons, 20-13 (A)	
2016—F	Falcons, 48-33 (A)	
	Falcons, 33-16 (C)	
2017—	Panthers, 20-17 (C) Falcons, 22-10 (A) Falcons, 31-24 (A)	
2018—F	Falcons, 31-24 (A)	
2019—F	Falcons, 24-10 (Ć) Falcons, 29-3 (C)	
	Falcons, 40-20 (A) Panthers, 23-16 (A)	
	Falcons 25-17 (C)	
2021—F	Panthers, 19-13 (A) Falcons, 29-21 (C) Falcons, 37-34 (A) OT	
2022—F	alcons, 37-34 (A) OT Panthers, 25-15 (C)	
(RS Pts.	Panthers, 25-15 (C) .—Falcons 1,232, Panthers 1,105	j)
	TA vs. CHICAGO rrs lead series, 15-14	
1966—E	Bears, 23-6 (C)	
1967—E	Bears, 23-14 (A)	
1968—F	-aicons, 16-13 (C) -alcons, 48-31 (A)	
1970—E	Bears, 23-14 (A)	
1972—F	alcons, 37-21 (C)	
1974—F	alcutts, 40-0 (A) Falcons 13-10 (A)	
1976—F	Falcons, 10-0 (C)	
1977—F	rrs lead series, 15-14 Bears, 23-6 (C) Bears, 23-14 (A) Falcons, 16-13 (C) Falcons, 48-31 (A) Falcons, 37-21 (C) Falcons, 37-21 (C) Falcons, 13-10 (A) Falcons, 10-0 (C) Falcons, 10-0 (C) Falcons, 10-10 (C) Falcons, 13-7 (C)	
17/ŏ—È	ocais, 13-7 (U)	







1980—Falcons 28-17 (A)
1980—Falcons, 28-17 (A) 1983—Falcons, 20-17 (C)
1985—Bears 36-0 (C)
1986—Rears 13-10 (Δ)
1983—Falcons, 20-17 (C) 1985—Bears, 36-0 (C) 1986—Bears, 13-10 (A) 1990—Bears, 30-24 (C) 1992—Bears, 41-31 (C) 1993—Bears, 6-0 (C) 1998—Falcons, 20-13 (A) 2001—Bears, 31-3 (A) 2002—Bears, 14-13 (A) 2005—Bears, 16-3 (C) 2008—Falcons, 22-20 (A) 2009—Falcons, 21-14 (A) 2011—Bears, 30-12 (C) 2014—Bears, 27-13 (A) 2017—Falcons, 23-17 (C)
1992_Rears 41-31 (C)
1003 Boars 6.0 (C)
1008_Falcons 20.12 (A)
2001 Poore 21.2 (A)
2001—Dedis, 31-3 (A) 2002 Poors 14 12 (A)
2002—Dedis, 14-13 (A)
2005—Beats, 10-3 (C)
2008—Falcons, 22-20 (A)
2009—Falcons, 21-14 (A)
2011—Bears, 30-12 (C)
2014—Bears, 27-13 (A)
2017—Falcons, 23-17 (C) 2020—Bears, 30-26 (A) 2022—Falcons, 27-24 (A)
2020—Bears, 30-26 (A)
2022—Falcons, 27-24 (A)
(RS Pts.—Bears 569, Falcons 523)
ATLANTA vs. CINCINNATI
RS: Bengals lead series, 10-5
1971—Falcons, 9-6 (C)
1971—Falcons, 9-6 (C) 1975—Bengals, 21-14 (A)
1978—Bengals, 27-7 (C)
1981_Rengals 30-28 (Δ)
1004 Pongals 25 14 (C)
1704—Deligais, 33-14 (C) 1007 Pongols 14 10 (A)
1987—Beligais, 10-10 (A)
1990—Falcons, 38-17 (A)
1993—Bengais, 21-17 (C)
1996—Bengais, 41-31 (C)
2002—Falcons, 30-3 (A)
2006—Falcons, 29-27 (C)
2010—Falcons, 39-32 (A)
1975—Bengals, 21-14 (A) 1978—Bengals, 37-7 (C) 1981—Bengals, 37-7 (C) 1981—Bengals, 30-28 (A) 1984—Bengals, 35-14 (C) 1987—Bengals, 16-10 (A) 1990—Falcons, 38-17 (A) 1993—Bengals, 21-17 (C) 1996—Bengals, 41-31 (C) 2006—Falcons, 30-3 (A) 2006—Falcons, 39-32 (A) 2014—Bengals, 37-36 (A) 2014—Bengals, 37-36 (A) 2022—Bengals, 35-17 (C) (RS Pts.—Bengals 382, Falcons 329)
2018—Bengals, 37-36 (A)
2022—Bengals, 35-17 (C)
(RS Pts.—Bengals 382, Falcons 329)
(RS Pts.—Bengals 382, Falcons 329) ATLANTA vs. CLEVELAND
RS: Browns lead series, 12-4
1966—Browns, 49-17 (A)
1966—Browns, 49-17 (A) 1968—Browns, 30-7 (C)
1966—Browns, 49-17 (A) 1968—Browns, 30-7 (C) 1971—Falcons, 31-14 (C)
1966—Browns, 49-17 (A) 1968—Browns, 30-7 (C) 1971—Falcons, 31-14 (C) 1976—Browns, 20-17 (A)
1966—Browns, 49-17 (A) 1968—Browns, 30-7 (C) 1971—Falcons, 31-14 (C) 1976—Browns, 20-17 (A) 1978—Browns, 24-16 (A)
1966—Browns, 49-17 (A) 1968—Browns, 30-7 (C) 1971—Falcons, 31-14 (C) 1976—Browns, 20-17 (A) 1978—Browns, 20-17 (A)
1966—Browns, 49-17 (A) 1968—Browns, 30-7 (C) 1971—Falcons, 31-14 (C) 1976—Browns, 20-17 (A) 1978—Browns, 24-16 (A) 1981—Browns, 28-17 (C)
1966—Browns, 49-17 (A) 1968—Browns, 30-7 (C) 1971—Falcons, 31-14 (C) 1978—Browns, 20-17 (A) 1978—Browns, 24-16 (A) 1981—Browns, 28-17 (C) 1984—Browns, 23-7 (A)
1966—Browns, 49-17 (A) 1968—Browns, 30-7 (C) 1971—Falcons, 31-14 (C) 1976—Browns, 20-17 (A) 1978—Browns, 24-16 (A) 1981—Browns, 28-17 (C) 1984—Browns, 23-7 (A) 1987—Browns, 23-7 (A)
1966—Browns, 49-17 (A) 1968—Browns, 30-7 (C) 1971—Falcons, 31-14 (C) 1978—Browns, 20-17 (A) 1978—Browns, 24-16 (A) 1981—Browns, 28-17 (C) 1984—Browns, 23-7 (A) 1987—Browns, 38-3 (C) 1990—Browns, 13-10 (C)
1966—Browns, 49-17 (A) 1968—Browns, 30-7 (C) 1971—Falcons, 31-14 (C) 1976—Browns, 20-17 (A) 1978—Browns, 24-16 (A) 1981—Browns, 28-17 (C) 1984—Browns, 23-7 (A) 1987—Browns, 38-3 (C) 1990—Browns, 13-10 (C) 1993—Falcons, 17-14 (A)
1966—Browns, 49-17 (A) 1968—Browns, 30-7 (C) 1971—Falcons, 31-14 (C) 1976—Browns, 20-17 (A) 1978—Browns, 24-16 (A) 1981—Browns, 28-17 (C) 1984—Browns, 28-7 (A) 1987—Browns, 28-3 (C) 1990—Browns, 13-10 (C) 1990—Browns, 17-14 (A) 2002—Browns, 17-14 (C)
1966—Browns, 49-17 (A) 1968—Browns, 30-7 (C) 1971—Falcons, 31-14 (C) 1976—Browns, 20-17 (A) 1978—Browns, 24-16 (A) 1981—Browns, 28-17 (C) 1984—Browns, 28-7 (A) 1987—Browns, 38-3 (C) 1990—Browns, 13-10 (C) 1993—Falcons, 17-14 (A) 2002—Browns, 17-13 (A)
1966—Browns, 49-17 (A) 1968—Browns, 30-7 (C) 1971—Falcons, 31-14 (C) 1976—Browns, 20-17 (A) 1978—Browns, 24-16 (A) 1981—Browns, 28-17 (C) 1984—Browns, 28-7 (A) 1987—Browns, 38-3 (C) 1990—Browns, 13-10 (C) 1993—Falcons, 17-14 (A) 2002—Browns, 17-13 (A)
1966—Browns, 49-17 (A) 1968—Browns, 30-7 (C) 1971—Falcons, 31-14 (C) 1976—Browns, 20-17 (A) 1978—Browns, 24-16 (A) 1981—Browns, 28-17 (C) 1984—Browns, 28-7 (A) 1987—Browns, 38-3 (C) 1990—Browns, 13-10 (C) 1993—Falcons, 17-14 (A) 2002—Browns, 17-13 (A)
1966—Browns, 49-17 (A) 1968—Browns, 30-7 (C) 1971—Falcons, 31-14 (C) 1976—Browns, 20-17 (A) 1978—Browns, 24-16 (A) 1981—Browns, 28-17 (C) 1984—Browns, 28-7 (A) 1987—Browns, 38-3 (C) 1990—Browns, 13-10 (C) 1993—Falcons, 17-14 (A) 2002—Browns, 17-13 (A)
1966—Browns, 49-17 (A) 1968—Browns, 30-7 (C) 1971—Falcons, 31-14 (C) 1976—Browns, 20-17 (A) 1978—Browns, 24-16 (A) 1981—Browns, 28-17 (C) 1984—Browns, 28-17 (C) 1984—Browns, 38-3 (C) 1990—Browns, 13-10 (C) 1993—Falcons, 17-14 (A) 2002—Browns, 24-16 (C) 2006—Browns, 24-16 (C) 2014—Browns, 20-10 (C) 2014—Browns, 20-20 (A) 2018—Browns, 20-30 (C) 2014—Browns, 20-30 (A)
1966—Browns, 49-17 (A) 1968—Browns, 30-7 (C) 1971—Falcons, 31-14 (C) 1976—Browns, 20-17 (A) 1978—Browns, 24-16 (A) 1981—Browns, 28-17 (C) 1984—Browns, 28-17 (C) 1984—Browns, 38-3 (C) 1990—Browns, 13-10 (C) 1993—Falcons, 17-14 (A) 2002—Browns, 24-16 (C) 2006—Browns, 24-16 (C) 2014—Browns, 20-10 (C) 2014—Browns, 20-20 (A) 2018—Browns, 20-30 (C) 2014—Browns, 20-30 (A)
1966—Browns, 49-17 (A) 1968—Browns, 30-7 (C) 1971—Falcons, 31-14 (C) 1976—Browns, 20-17 (A) 1978—Browns, 24-16 (A) 1981—Browns, 28-17 (C) 1984—Browns, 28-17 (C) 1984—Browns, 38-3 (C) 1990—Browns, 31-10 (C) 1993—Falcons, 17-14 (A) 2002—Browns, 13-10 (C) 2006—Browns, 17-13 (A) 2010—Falcons, 20-10 (C) 2014—Browns, 26-24 (A) 2018—Browns, 28-16 (C) 2022—Falcons, 23-20 (A) (RS Pts.—Browns 378, Falcons 254) ATI_ANTA_Vs. DALLAS
1966—Browns, 49-17 (A) 1968—Browns, 30-7 (C) 1971—Falcons, 31-14 (C) 1976—Browns, 20-17 (A) 1978—Browns, 24-16 (A) 1981—Browns, 28-17 (C) 1984—Browns, 28-17 (C) 1984—Browns, 38-3 (C) 1990—Browns, 31-10 (C) 1993—Falcons, 17-14 (A) 2002—Browns, 13-10 (C) 2006—Browns, 17-13 (A) 2010—Falcons, 20-10 (C) 2014—Browns, 26-24 (A) 2018—Browns, 28-16 (C) 2022—Falcons, 23-20 (A) (RS Pts.—Browns 378, Falcons 254) ATI_ANTA_Vs. DALLAS
1966—Browns, 49-17 (A) 1968—Browns, 30-7 (C) 1971—Falcons, 31-14 (C) 1976—Browns, 20-17 (A) 1978—Browns, 24-16 (A) 1981—Browns, 28-17 (C) 1984—Browns, 28-17 (C) 1984—Browns, 28-3 (C) 1990—Browns, 38-3 (C) 1990—Browns, 13-10 (C) 1990—Browns, 17-14 (A) 2002—Browns, 17-14 (A) 2002—Browns, 17-13 (A) 2010—Falcons, 20-10 (C) 2014—Browns, 28-16 (C) 2022—Falcons, 23-20 (A) (RS Pts.—Browns 378, Falcons 254) ATLANTA vs. DALLAS RS: Cowboys lead series, 17-11; PS: Cowboys lead series, 2-0
1966—Browns, 49-17 (A) 1968—Browns, 30-7 (C) 1971—Falcons, 31-14 (C) 1976—Browns, 20-17 (A) 1978—Browns, 24-16 (A) 1981—Browns, 28-17 (C) 1984—Browns, 28-17 (C) 1984—Browns, 28-3 (C) 1990—Browns, 38-3 (C) 1990—Browns, 13-10 (C) 1990—Browns, 17-14 (A) 2002—Browns, 17-14 (A) 2002—Browns, 17-13 (A) 2010—Falcons, 20-10 (C) 2014—Browns, 28-16 (C) 2022—Falcons, 23-20 (A) (RS Pts.—Browns 378, Falcons 254) ATLANTA vs. DALLAS RS: Cowboys lead series, 17-11; PS: Cowboys lead series, 2-0
1966—Browns, 49-17 (A) 1968—Browns, 30-7 (C) 1971—Falcons, 31-14 (C) 1976—Browns, 20-17 (A) 1978—Browns, 24-16 (A) 1981—Browns, 28-17 (C) 1984—Browns, 28-17 (C) 1984—Browns, 28-3 (C) 1990—Browns, 38-3 (C) 1990—Browns, 13-10 (C) 1990—Browns, 17-14 (A) 2002—Browns, 17-14 (A) 2002—Browns, 17-13 (A) 2010—Falcons, 20-10 (C) 2014—Browns, 28-16 (C) 2022—Falcons, 23-20 (A) (RS Pts.—Browns 378, Falcons 254) ATLANTA vs. DALLAS RS: Cowboys lead series, 17-11; PS: Cowboys lead series, 2-0
1966—Browns, 49-17 (A) 1968—Browns, 30-7 (C) 1971—Falcons, 31-14 (C) 1976—Browns, 20-17 (A) 1978—Browns, 24-16 (A) 1981—Browns, 28-17 (C) 1984—Browns, 28-17 (C) 1984—Browns, 28-3 (C) 1990—Browns, 38-3 (C) 1990—Browns, 13-10 (C) 1990—Browns, 17-14 (A) 2002—Browns, 17-14 (A) 2002—Browns, 17-13 (A) 2010—Falcons, 20-10 (C) 2014—Browns, 28-16 (C) 2022—Falcons, 23-20 (A) (RS Pts.—Browns 378, Falcons 254) ATLANTA vs. DALLAS RS: Cowboys lead series, 17-11; PS: Cowboys lead series, 2-0
1966—Browns, 49-17 (A) 1968—Browns, 30-7 (C) 1971—Falcons, 31-14 (C) 1976—Browns, 20-17 (A) 1978—Browns, 24-16 (A) 1981—Browns, 28-17 (C) 1984—Browns, 28-17 (C) 1984—Browns, 28-3 (C) 1990—Browns, 38-3 (C) 1990—Browns, 13-10 (C) 1990—Browns, 17-14 (A) 2002—Browns, 17-14 (A) 2002—Browns, 17-13 (A) 2010—Falcons, 20-10 (C) 2014—Browns, 28-24 (A) 2018—Browns, 28-26 (C) 2022—Falcons, 23-20 (A) (RS Pts.—Browns 378, Falcons 254) ATLANTA vs. DALLAS RS: Cowboys lead series, 17-11; PS: Cowboys lead series, 2-0
1966—Browns, 49-17 (A) 1968—Browns, 30-7 (C) 1971—Falcons, 31-14 (C) 1976—Browns, 20-17 (A) 1978—Browns, 24-16 (A) 1981—Browns, 28-17 (C) 1984—Browns, 28-17 (C) 1984—Browns, 28-3 (C) 1990—Browns, 38-3 (C) 1990—Browns, 13-10 (C) 1990—Browns, 17-14 (A) 2002—Browns, 17-14 (A) 2002—Browns, 17-13 (A) 2010—Falcons, 20-10 (C) 2014—Browns, 28-24 (A) 2018—Browns, 28-26 (C) 2022—Falcons, 23-20 (A) (RS Pts.—Browns 378, Falcons 254) ATLANTA vs. DALLAS RS: Cowboys lead series, 17-11; PS: Cowboys lead series, 2-0
1966—Browns, 49-17 (A) 1968—Browns, 30-7 (C) 1971—Falcons, 31-14 (C) 1976—Browns, 20-17 (A) 1978—Browns, 24-16 (A) 1981—Browns, 28-17 (C) 1984—Browns, 28-17 (C) 1984—Browns, 28-3 (C) 1990—Browns, 38-3 (C) 1990—Browns, 13-10 (C) 1990—Browns, 17-14 (A) 2002—Browns, 17-14 (A) 2002—Browns, 17-13 (A) 2010—Falcons, 20-10 (C) 2014—Browns, 28-24 (A) 2018—Browns, 28-26 (C) 2022—Falcons, 23-20 (A) (RS Pts.—Browns 378, Falcons 254) ATLANTA vs. DALLAS RS: Cowboys lead series, 17-11; PS: Cowboys lead series, 2-0
1966—Browns, 49-17 (A) 1968—Browns, 30-7 (C) 1971—Falcons, 31-14 (C) 1976—Browns, 20-17 (A) 1978—Browns, 24-16 (A) 1981—Browns, 28-17 (C) 1984—Browns, 28-17 (C) 1984—Browns, 28-3 (C) 1990—Browns, 38-3 (C) 1990—Browns, 13-10 (C) 1990—Browns, 17-14 (A) 2002—Browns, 17-14 (A) 2002—Browns, 17-13 (A) 2010—Falcons, 20-10 (C) 2014—Browns, 28-24 (A) 2018—Browns, 28-26 (C) 2022—Falcons, 23-20 (A) (RS Pts.—Browns 378, Falcons 254) ATLANTA vs. DALLAS RS: Cowboys lead series, 17-11; PS: Cowboys lead series, 2-0
1966—Browns, 49-17 (A) 1968—Browns, 30-7 (C) 1971—Falcons, 31-14 (C) 1976—Browns, 20-17 (A) 1978—Browns, 24-16 (A) 1981—Browns, 28-17 (C) 1984—Browns, 28-17 (C) 1984—Browns, 28-3 (C) 1990—Browns, 38-3 (C) 1990—Browns, 13-10 (C) 1990—Browns, 17-14 (A) 2002—Browns, 17-14 (A) 2002—Browns, 17-13 (A) 2010—Falcons, 20-10 (C) 2014—Browns, 28-24 (A) 2018—Browns, 28-26 (C) 2022—Falcons, 23-20 (A) (RS Pts.—Browns 378, Falcons 254) ATLANTA vs. DALLAS RS: Cowboys lead series, 17-11; PS: Cowboys lead series, 2-0
1966—Browns, 49-17 (A) 1968—Browns, 30-7 (C) 1971—Falcons, 31-14 (C) 1976—Browns, 20-17 (A) 1978—Browns, 24-16 (A) 1981—Browns, 28-17 (C) 1984—Browns, 28-17 (C) 1984—Browns, 28-3 (C) 1990—Browns, 38-3 (C) 1990—Browns, 13-10 (C) 1990—Browns, 17-14 (A) 2002—Browns, 17-14 (A) 2002—Browns, 17-13 (A) 2010—Falcons, 20-10 (C) 2014—Browns, 28-24 (A) 2018—Browns, 28-26 (C) 2022—Falcons, 23-20 (A) (RS Pts.—Browns 378, Falcons 254) ATLANTA vs. DALLAS RS: Cowboys lead series, 17-11; PS: Cowboys lead series, 2-0
1966—Browns, 49-17 (A) 1968—Browns, 30-7 (C) 1971—Falcons, 31-14 (C) 1976—Browns, 20-17 (A) 1978—Browns, 24-16 (A) 1981—Browns, 28-17 (C) 1984—Browns, 28-17 (C) 1984—Browns, 28-3 (C) 1990—Browns, 38-3 (C) 1990—Browns, 13-10 (C) 1990—Browns, 17-14 (A) 2002—Browns, 17-14 (A) 2002—Browns, 17-13 (A) 2010—Falcons, 20-10 (C) 2014—Browns, 28-24 (A) 2018—Browns, 28-26 (C) 2022—Falcons, 23-20 (A) (RS Pts.—Browns 378, Falcons 254) ATLANTA vs. DALLAS RS: Cowboys lead series, 17-11; PS: Cowboys lead series, 2-0
1966—Browns, 49-17 (A) 1968—Browns, 30-7 (C) 1971—Falcons, 31-14 (C) 1976—Browns, 20-17 (A) 1978—Browns, 24-16 (A) 1981—Browns, 28-17 (C) 1984—Browns, 28-17 (C) 1984—Browns, 28-3 (C) 1990—Browns, 38-3 (C) 1990—Browns, 13-10 (C) 1990—Browns, 17-14 (A) 2002—Browns, 17-14 (A) 2002—Browns, 17-13 (A) 2010—Falcons, 20-10 (C) 2014—Browns, 28-24 (A) 2018—Browns, 28-26 (C) 2022—Falcons, 23-20 (A) (RS Pts.—Browns 378, Falcons 254) ATLANTA vs. DALLAS RS: Cowboys lead series, 17-11; PS: Cowboys lead series, 2-0
1966—Browns, 49-17 (A) 1968—Browns, 30-7 (C) 1971—Falcons, 31-14 (C) 1976—Browns, 20-17 (A) 1978—Browns, 24-16 (A) 1981—Browns, 28-17 (C) 1984—Browns, 28-17 (C) 1984—Browns, 28-3 (C) 1990—Browns, 38-3 (C) 1990—Browns, 13-10 (C) 1990—Browns, 17-14 (A) 2002—Browns, 17-14 (A) 2002—Browns, 17-13 (A) 2010—Falcons, 20-10 (C) 2014—Browns, 28-24 (A) 2018—Browns, 28-26 (C) 2022—Falcons, 23-20 (A) (RS Pts.—Browns 378, Falcons 254) ATLANTA vs. DALLAS RS: Cowboys lead series, 17-11; PS: Cowboys lead series, 2-0
1966—Browns, 49-17 (A) 1968—Browns, 30-7 (C) 1971—Falcons, 31-14 (C) 1976—Browns, 20-17 (A) 1978—Browns, 24-16 (A) 1981—Browns, 28-17 (C) 1984—Browns, 28-17 (C) 1984—Browns, 28-3 (C) 1990—Browns, 38-3 (C) 1990—Browns, 13-10 (C) 1990—Browns, 17-14 (A) 2002—Browns, 17-14 (A) 2002—Browns, 17-13 (A) 2010—Falcons, 20-10 (C) 2014—Browns, 28-24 (A) 2018—Browns, 28-26 (C) 2022—Falcons, 23-20 (A) (RS Pts.—Browns 378, Falcons 254) ATLANTA vs. DALLAS RS: Cowboys lead series, 17-11; PS: Cowboys lead series, 2-0
1966—Browns, 49-17 (A) 1968—Browns, 30-7 (C) 1971—Falcons, 31-14 (C) 1976—Browns, 20-17 (A) 1978—Browns, 24-16 (A) 1981—Browns, 28-17 (C) 1984—Browns, 28-17 (C) 1984—Browns, 28-3 (C) 1990—Browns, 38-3 (C) 1990—Browns, 13-10 (C) 1993—Falcons, 17-14 (A) 2002—Browns, 17-14 (A) 2002—Browns, 17-13 (A) 2010—Falcons, 20-10 (C) 2014—Browns, 28-24 (A) 2018—Browns, 28-26 (C) 2022—Falcons, 23-20 (A) (RS Pts.—Browns 378, Falcons 254) ATLANTA vs. DALLAS RS: Cowboys lead series, 17-11; PS: Cowboys lead series, 2-0
1966—Browns, 49-17 (A) 1968—Browns, 30-7 (C) 1971—Falcons, 31-14 (C) 1976—Browns, 20-17 (A) 1978—Browns, 24-16 (A) 1981—Browns, 28-17 (C) 1984—Browns, 28-17 (C) 1984—Browns, 28-3 (C) 1990—Browns, 38-3 (C) 1990—Browns, 13-10 (C) 1993—Falcons, 17-14 (A) 2002—Browns, 17-14 (A) 2002—Browns, 17-13 (A) 2010—Falcons, 20-10 (C) 2014—Browns, 28-24 (A) 2018—Browns, 28-26 (C) 2022—Falcons, 23-20 (A) (RS Pts.—Browns 378, Falcons 254) ATLANTA vs. DALLAS RS: Cowboys lead series, 17-11; PS: Cowboys lead series, 2-0
1966—Browns, 49-17 (A) 1968—Browns, 30-7 (C) 1971—Falcons, 31-14 (C) 1976—Browns, 20-17 (A) 1978—Browns, 24-16 (A) 1981—Browns, 28-17 (C) 1984—Browns, 28-17 (C) 1984—Browns, 28-3 (C) 1990—Browns, 38-3 (C) 1990—Browns, 13-10 (C) 1993—Falcons, 17-14 (A) 2002—Browns, 17-14 (A) 2002—Browns, 17-13 (A) 2010—Falcons, 20-10 (C) 2014—Browns, 28-24 (A) 2018—Browns, 28-26 (C) 2022—Falcons, 23-20 (A) (RS Pts.—Browns 378, Falcons 254) ATLANTA vs. DALLAS RS: Cowboys lead series, 17-11; PS: Cowboys lead series, 2-0
1966—Browns, 49-17 (A) 1968—Browns, 30-7 (C) 1971—Falcons, 31-14 (C) 1976—Browns, 20-17 (A) 1978—Browns, 24-16 (A) 1981—Browns, 28-17 (C) 1984—Browns, 28-17 (C) 1984—Browns, 28-3 (C) 1990—Browns, 38-3 (C) 1990—Browns, 13-10 (C) 1993—Falcons, 17-14 (A) 2002—Browns, 17-14 (A) 2002—Browns, 17-13 (A) 2010—Falcons, 20-10 (C) 2014—Browns, 28-24 (A) 2018—Browns, 28-26 (C) 2022—Falcons, 23-20 (A) (RS Pts.—Browns 378, Falcons 254) ATLANTA vs. DALLAS RS: Cowboys lead series, 17-11; PS: Cowboys lead series, 2-0
1966—Browns, 49-17 (A) 1968—Browns, 30-7 (C) 1971—Falcons, 31-14 (C) 1976—Browns, 20-17 (A) 1978—Browns, 24-16 (A) 1981—Browns, 28-17 (C) 1984—Browns, 28-17 (C) 1984—Browns, 28-3 (C) 1990—Browns, 38-3 (C) 1990—Browns, 13-10 (C) 1993—Falcons, 17-14 (A) 2002—Browns, 17-14 (A) 2002—Browns, 17-13 (A) 2010—Falcons, 20-10 (C) 2014—Browns, 28-24 (A) 2018—Browns, 28-26 (C) 2022—Falcons, 23-20 (A) (RS Pts.—Browns 378, Falcons 254) ATLANTA vs. DALLAS RS: Cowboys lead series, 17-11; PS: Cowboys lead series, 2-0
1966—Browns, 49-17 (A) 1968—Browns, 30-7 (C) 1971—Falcons, 31-14 (C) 1976—Browns, 20-17 (A) 1978—Browns, 24-16 (A) 1978—Browns, 28-17 (C) 1984—Browns, 28-17 (C) 1984—Browns, 28-17 (C) 1990—Browns, 13-10 (C) 1993—Falcons, 17-14 (A) 2002—Browns, 13-10 (C) 1993—Falcons, 17-13 (A) 2010—Falcons, 20-10 (C) 2014—Browns, 26-24 (A) 2018—Browns, 28-16 (C) 2022—Falcons, 23-20 (A) (RS Pts.—Browns 378, Falcons 254) ATLANTA vs. DALLAS RS: Cowboys lead series, 17-11; PS: Cowboys lead series, 2-0

```
1999-Cowboys, 24-7 (D)
2001—Falcons, 20-13 (A)
2003—Falcons, 27-13 (D)
2006—Cowboys, 38-28 (A)
2009—Cowboys, 37-21 (D)
2012—Falcons, 19-13 (A)
2015—Falcons, 39-28 (D)
2017—Falcons, 27-7 (A)
2017—Falcons, 27-7 (A)
2018—Cowboys, 22-19 (A)
2020—Cowboys, 40-39 (D)
2021—Cowboys, 43-3 (D)
(RS Pts.—Cowboys 702, Falcons 557)
(PS Pts.—Cowboys 57, Falcons 47)
"NFC Divisional Playoff
ATLANTA vs. DENVER
RS: Broncos lead series, 8-7;
PS: Broncos lead series, 1-0
1970-Broncos, 24-10 (D)
1972—Falcons, 23-20 (A)
1975—Falcons, 35-21 (A)
1979—Broncos, 20-17 (A) OT
1982—Falcons, 34-27 (D)
1985-Broncos, 44-28 (A)
1988-Broncos, 30-14 (D)
1994—Broncos, 32-28 (D)
1997—Broncos, 29-21 (A)
1998—*Broncos, 34-19 (South Florida)
2000—Broncos, 42-14 (D)
2004—Falcons, 41-28 (D)
2008—Broncos, 24-20 (A)
2012—Falcons, 27-21 (A)
2016—Falcons, 23-16 (D)
2020—Falcons, 34-27 (A)
(RS Pts.—Broncos 405, Falcons 369)
(PS Pts.—Broncos 34, Falcons 19)
 Super Bowl XXXIII
ATLANTA vs. DETROIT
RS: Lions lead series, 25-14
1966-Lions, 28-10 (D)
1967-Lions, 24-3 (D)
1968-Lions, 24-7 (A)
1969-Lions, 27-21 (D)
1971-Lions, 41-38 (D)
1972—Lions, 26-23 (A)
1973-Lions, 31-6 (D)
1975-Lions, 17-14 (A)
1976-Lions, 24-10 (D)
1977—Falcons, 17-6 (A)
1978—Falcons, 14-0 (A)
1979-Lions, 24-23 (D)
1980—Falcons, 43-28 (A)
1983—Falcons, 30-14 (D)
1984—Lions, 27-24 (A) OT
1985-Lions, 28-27 (A)
1986—Falcons, 20-6 (D)
1987—Lions, 30-13 (A)
1988—Lions, 31-17 (D)
1989-Lions, 31-24 (A)
1990-Lions, 21-14 (D)
1993-Lions, 30-13 (D)
1994—Lions, 31-28 (D) OT
1995—Falcons, 34-22 (A)
1996—Lions, 28-24 (D)
1997—Lions, 28-17 (D)
1998—Falcons, 24-17 (D)
2000-Lions, 13-10 (D)
2002—Falcons, 36-15 (A)
2004—Lions, 17-10 (A)
2005—Falcons, 27-7 (D)
2006—Lions, 30-14 (D)
```

ATLANTA vs. GREEN BAY
DC: Dackare load carioe 17.14:
NS. Fackers read series, 17-14, PS: Series tied, 2-2 1966—Packers, 56-3 (Mil) 1967—Packers, 23-0 (Mil) 1968—Packers, 28-10 (GB) 1970—Packers, 28-10 (GB) 1970—Packers, 27-24 (GB) 1971—Falcons, 28-21 (A) 1972—Falcons, 10-3 (A) 1975—Packers, 22-13 (GB) 1976—Packers, 22-13 (GB) 1976—Packers, 24-20 (A) 1981—Falcons, 31-17 (GB) 1982—Packers, 38-7 (A) 1983—Falcons, 47-41 (A) OT 1988—Falcons, 20-0 (A) 1999—Packers, 28-21 (Mil) 1991—Falcons, 35-31 (A) 1992—Falcons, 21-17 (Mil) 1995—Packers, 37-20 (GB) 2002—Packers, 37-34 (GB) OT "Falcons, 27-7 (GB) 2005—Packers, 37-35 (A)
1967—Packers, 30-3 (Will)
1968—Packers, 38-7 (A)
1969—Packers, 28-10 (GB)
19/0—Packers, 2/-24 (GB)
1972—Falcons, 10-9 (Mil)
1974—Falcons, 10-3 (A)
1975—Packers, 22-13 (GB)
1976—Packers, 24-20 (A) 1979—Falcons 25-7 (A)
1981—Falcons, 31-17 (GB)
1982—Packers, 38-7 (Å)
1983—Falcons, 47-41 (A) O1
1989—Packers 23-21 (Mil)
1991—Falcons, 35-31 (A)
1992—Falcons, 24-10 (A)
1994—Packers, 21-17 (Mil) 1995—*Packers, 37-20 (CR)
2001—Falcons, 23-20 (GB)
2002—Packers, 37-34 (GB) OT
"Falcons, 27-7 (GB) 2005—Packers, 33-25 (A) 2008—Falcons, 27-24 (GB) 2010—Falcons, 20-17 (A) ""Packers, 48-21 (A)
2005—Packers, 33-25 (A) 2008—Falcons 27-24 (GR)
2010—Falcons, 20-17 (A)
**Packers, 48-21 (A)
2011—Packers, 25-14 (A) 2013—Packers, 22-21 (GB)
2015—Packers, 22-21 (GB) 2014—Packers, 43-37 (GB)
2014—Packers, 43-37 (GB) 2016—Falcons, 33-32 (A)
*****Faicons, 44-21 (A)
2017—Falcons, 34-23 (A)
2018—Packers, 34-20 (GB) 2020—Packers, 30-16 (GB)
(RS Pts.—Packers 779, Falcons 656) (PS Pts.—Packers 113, Falcons 112)
(PS Pts.—Packers 113, Falcons 112)
*NFC Wild Card Playoff **NFC Divisional Playoff
**NFC Divisional Playoff ***NFC Championship
ATLANTA VS. HOUSTON
RS: Texans lead series, 3-2
2007—Falcons, 26-16 (A)
2011—Texans, 17-10 (H)
2003—Texans, 17-13 (H) 2007—Falcons, 26-16 (A) 2011—Texans, 17-10 (H) 2015—Falcons, 48-21 (A)
2019—Texans, 53-32 (H) (RS Pts.—Falcons 129, Texans 124)
ATLANTA vs. *INDIANAPOLIS
RS: Colts lead series, 15-2
1966—Colts, 19-7 (A)
1966—Colts, 19-7 (A) 1967—Colts, 38-31 (B) Colts, 49-7 (A)
1968—Colts, 28-20 (A)
Colts, 44-0 (B) 1969—Colts, 21-14 (A)
1969—Colts, 21-14 (A)
1974—Colts, 17-7 (A)
Colts, 13-6 (B) 1974—Colts, 17-7 (A) 1986—Colts, 28-23 (A)
1989—Colts, 13-9 (I)
1998—Falcons, 28-21 (A) 2001—Colts 41-27 (I)
2003—Colts, 41-27 (I) 2003—Colts, 38-7 (I)
1986—Colts, 28-23 (A) 1989—Colts, 13-9 (I) 1998—Falcons, 28-21 (A) 2001—Colts, 41-27 (I) 2003—Colts, 38-7 (I) 2007—Colts, 31-13 (A) 2011—Falcons, 31-7 (I) 2015—Colts, 24-21 (A) 2019—Colts, 27-24 (I)
2011—Falcons, 31-7 (I)
2013—Colls, 24-21 (A) 2019—Colls, 27-24 (I)
(113 1 13. COILS 437, 1 dicolls 273)
*Franchise in Baltimore prior to 1984
ATLANTA vs. JACKSONVILLE
RS: Falcons lead series, 5-3
1999—Jaguars, 30-7 (A)
1996—Jaguars, 19-17 (J) 1999—Jaguars, 30-7 (A) 2003—Falcons, 21-14 (A) 2007—Jaguars, 13-7 (J)
2007—Jaguais, 13-7 (J)



2008—Falcons, 34-21 (A) 2011—Falcons, 23-16 (D) 2012—Falcons, 31-18 (D) 2014—Lions, 22-21 (London) 2017—Falcons, 30-26 (D) 2020—Lions, 23-22 (A) 2021—Falcons, 20-16 (A)

(RS Pts.-Lions 868, Falcons 816)

1996—Cowboys, 32-28 (D)



2011—Falcons, 41-14 (A)
2011—Falcons, 41-14 (A) 2015—Falcons, 23-17 (J) 2019—Falcons, 24-12 (A) 2021—Falcons, 21-14 (J)
2019—Falcons, 24-12 (A)
2021—Falcons, 21-14 (J) (DS Dts Falcons 161 Jaquare 122)
(RS Pts.—Falcons 161, Jaguars 133) ATLANTA vs. KANSAS CITY
1972—Chiefs, 17-14 (A)
1985—Chiefs, 38-10 (KC)
1994—Chiefs, 14-3 (KC) 1994—Chiefs, 30-10 (A)
RS: Chiefs lead seles, 7-3 1972—Chiefs, 17-14 (A) 1985—Chiefs, 38-10 (KC) 1991—Chiefs, 38-10 (A) 2000—Falcons, 29-13 (A) 2004—Chiefs, 56-10 (KC) 2008—Falcons, 38-14 (A) 2012—Falcons, 40-24 (KC) 2016—Chiefs, 29-28 (A) 2020—Chiefs, 17-14 (KC) (RS PIs.—Chiefs, 252, Falcons 196)
2004—Chiefs, 56-10 (KC)
2008—Falcons, 38-14 (A) 2012—Falcons, 40-24 (KC)
2016—Chiefs, 29-28 (A)
2020—Chiefs, 17-14 (KC)
ATLANTA vs. *LAS VEGAS RS: Falcons lead series, 8-7
1971—Falcons, 24-13 (A)
1975—Raiders, 37-34 (O) OT
19/9—Raiders, 50-19 (O)
1985—Raiders, 36-14 (A)
1988—Falcons, 12-6 (LA)
1991—Falcons, 21-17 (A)
1994—Raiders, 30-17 (LA) 1997—Raiders, 36-31 (Δ)
RS: Falcons lead series, 8-7 1971—Falcons, 24-13 (A) 1975—Raiders, 37-34 (O) OT 1979—Raiders, 50-19 (O) 1982—Raiders, 38-14 (A) 1985—Raiders, 38-12 (A) 1988—Falcons, 12-6 (LA) 1991—Falcons, 21-17 (A) 1994—Raiders, 30-17 (LA) 1997—Raiders, 30-17 (LA) 1990—Raiders, 36-31 (A) 2000—Raiders, 41-14 (O) 2004—Falcons, 35-10 (A) 2008—Falcons, 35-10 (A) 2016—Falcons, 23-20 (A) 2016—Falcons, 23-20 (A) 2016—Falcons, 43-6 (A) (RS Pts.—Falcons 370, Raiders 366)
2004—Falcons, 35-10 (A)
2008—Falcons, 24-0 (U) 2012 Falcons, 22-20 (A)
2016—Falcons, 35-28 (O)
2020—Falcons, 43-6 (A)
(RS Pts.—Falcons 370, Raiders 366)
*Franchise in Los Angeles from 1982-94; in Oakland from 1960-81 and 1995-2019
Oakland from 1960-81 and 1995-2019 ATLANTA vs. *L.A. CHARGERS
19/3—Falcons, 41-0 (SD) 1979—Falcons, 28-26 (SD)
1988—Chargers, 10-7 (A)
1991—Falcons, 13-10 (SD)
1994—Falcons, 10-9 (A)
1997—Falcons, 14-3 (SD)
2004—Falcons, 21-20 (A) 2008—Falcons, 22-16 (SD)
2004—Falcons, 21-20 (A) 2008—Falcons, 22-16 (SD) 2012—Falcons, 27-3 (SD)
2004—Falcons, 21-20 (A) 2008—Falcons, 22-16 (SD) 2012—Falcons, 27-3 (SD) 2016—Chargers, 20-17 (LA)
2008—Falcons, 22-16 (SD) 2012—Falcons, 27-3 (SD) 2016—Chargers, 33-30 (A) OT 2020—Chargers, 20-17 (LA) 2022—Chargers, 20-17 (A)
RS: Falcons lead series, 8-4 1973—Falcons, 41-0 (SD) 1979—Falcons, 28-26 (SD) 1988—Chargers, 10-7 (A) 1991—Falcons, 13-10 (SD) 1994—Falcons, 10-9 (A) 1997—Falcons, 14-3 (SD) 2004—Falcons, 21-20 (A) 2008—Falcons, 22-16 (SD) 2012—Falcons, 27-3 (SD) 2016—Chargers, 33-30 (A) OT 2020—Chargers, 20-17 (LA) 2022—Chargers, 20-17 (A) (RS Pts.—Falcons 247, Chargers 170)
*Franchise in San Diego from 1961-2016 ATLANTA vs. *L.A. RAMS
*Franchise in San Diego from 1961-2016 ATLANTA vs. *L.A. RAMS RS: Rams lead series, 49-28-2; PS: Falcons lead series, 2-0
*Franchise in San Diego from 1961-2016 ATLANTA vs. *L.A. RAMS RS: Rams lead series, 49-28-2; PS: Falcons lead series, 2-0
*Franchise in San Diego from 1961-2016 ATLANTA vs. *L.A. RAMS RS: Rams lead series, 49-28-2; PS: Falcons lead series, 2-0 1966—Rams, 19-14 (A) 1967—Rams, 31-3 (A)
Franchise in San Diego from 1961-2016 ATLANTA vs. *L.A. RAMS RS: Rams lead series, 49-28-2; PS: Falcons lead series, 2-0 1966—Rams, 19-14 (A) 1967—Rams, 31-3 (A) Rams, 20-3 (I A)
*Franchise in San Diego from 1961-2016 ATLANTA vs. *L.A. RAMS RS: Rams lead series, 49-28-2; PS: Falcons lead series, 2-0 1966—Rams, 19-14 (A) 1967—Rams, 31-3 (A) Rams, 20-3 (LA) 1968—Rams, 27-14 (LA) Rams, 17-10 (A)
*Franchise in San Diego from 1961-2016 ATLANTA vs. 'L.A. RAMS RS: Rams lead series, 49-28-2; PS: Falcons lead series, 2-0 1966—Rams, 19-14 (A) 1967—Rams, 31-3 (A) Rams, 20-3 (LA) 1968—Rams, 27-14 (LA) Rams, 17-10 (A) 1969—Rams. 17-7 (LA)
Franchise in San Diego from 1961-2016 ATLANTA vs. 'L.A. RAMS RS: Rams lead series, 49-28-2; PS: Falcons lead series, 2-0 1966—Rams, 19-14 (A) 1967—Rams, 31-3 (A) Rams, 20-3 (LA) 1968—Rams, 27-14 (LA) Rams, 17-10 (A) 1969—Rams, 17-7 (LA) Rams, 38-6 (A)
Franchise in San Diego from 1961-2016 ATLANTA vs. *LA. RAMS RS: Rams lead series, 49-28-2; PS: Falcons lead series, 2-0 1966—Rams, 19-14 (A) 1967—Rams, 31-3 (A) Rams, 20-3 (LA) 1968—Rams, 27-14 (LA) Rams, 17-10 (A) 1969—Rams, 17-1 (LA) Rams, 38-6 (A) 1970—Tie, 10-10 (LA)
*Franchise in San Diego from 1961-2016 ATLANTA vs. 'L.A. RAMS RS: Rams lead series, 49-28-2; PS: Falcons lead series, 2-0 1966—Rams, 19-14 (A) 1967—Rams, 31-3 (A) Rams, 20-3 (LA) 1968—Rams, 27-14 (LA) Rams, 17-10 (A) 1969—Rams, 17-7 (LA) Rams, 38-6 (A) 1970—Tie, 10-10 (LA) Rams, 17-7 (A) 1971—Tie, 20-20 (LA)
Franchise in San Diego from 1961-2016 ATLANTA vs. 'L.A. RAMS RS: Rams lead series, 49-28-2; PS: Falcons lead series, 2-0 1966—Rams, 19-14 (A) 1967—Rams, 31-3 (A) Rams, 20-3 (LA) 1968—Rams, 27-14 (LA) Rams, 17-10 (A) 1969—Rams, 17-7 (LA) Rams, 18-6 (A) 1970—Tie, 10-10 (LA) Rams, 17-7 (A) 1971—Tie, 20-20 (LA) Rams, 24-16 (A)
*Franchise in San Diego from 1961-2016 ATLANTA vs. 'L.A. RAMS RS: Rams lead series, 49-28-2; PS: Falcons lead series, 2-0 1966—Rams, 19-14 (A) 1967—Rams, 31-3 (A) Rams, 20-3 (LA) 1968—Rams, 27-14 (LA) Rams, 17-10 (A) 1969—Rams, 17-7 (LA) Rams, 17-7 (LA) 1970—Tie, 10-10 (LA) Rams, 17-7 (A) 1971—Tie, 20-20 (LA) Rams, 24-16 (A) 1972—Falcons, 31-3 (A) Rams, 20-7 (I A)
*Franchise in San Diego from 1961-2016 ATLANTA vs. 'L.A. RAMS RS: Rams lead series, 49-28-2; PS: Falcons lead series, 2-0 1966—Rams, 19-14 (A) 1967—Rams, 31-3 (A) Rams, 20-3 (LA) 1968—Rams, 27-14 (LA) Rams, 17-10 (A) 1969—Rams, 17-7 (LA) Rams, 17-7 (LA) Rams, 17-7 (A) 1970—Tie, 10-10 (LA) Rams, 17-7 (A) 1971—Tie, 20-20 (LA) Rams, 24-16 (A) 1972—Falcons, 31-3 (A) Rams, 20-7 (LA) 1973—Rams, 31-0 (LA)
Franchise in San Diego from 1961-2016 ATLANTA vs. 'L.A. RAMS RS: Rams lead series, 49-28-2; PS: Falcons lead series, 2-0 1966—Rams, 19-14 (A) 1967—Rams, 31-3 (A) Rams, 20-3 (LA) 1968—Rams, 27-14 (LA) Rams, 17-10 (A) 1969—Rams, 17-7 (LA) Rams, 17-7 (LA) Rams, 17-7 (LA) 1970—Tie, 10-10 (LA) Rams, 17-7 (A) 1971—Tie, 20-20 (LA) Rams, 24-16 (A) 1972—Falcons, 31-3 (A) Rams, 20-7 (LA) 1973—Rams, 31-0 (LA) Falcons, 15-13 (A)
Franchise in San Diego from 1961-2016 ATLANTA vs. 'L.A. RAMS RS: Rams lead series, 49-28-2; PS: Falcons lead series, 2-0 1966—Rams, 19-14 (A) 1967—Rams, 31-3 (A) Rams, 20-3 (LA) 1968—Rams, 27-14 (LA) Rams, 17-10 (A) 1969—Rams, 17-10 (A) 1970—Tie, 10-10 (LA) Rams, 38-6 (A) 1970—Tie, 10-10 (LA) Rams, 17-7 (A) 1971—Tie, 20-20 (LA) Rams, 24-16 (A) 1972—Falcons, 31-3 (A) Rams, 20-7 (LA) 1973—Rams, 31-0 (LA) Falcons, 15-13 (A) 1974—Rams, 21-0 (LA)
*Franchise in San Diego from 1961-2016 ATLANTA vs. 'L.A. RAMS RS: Rams lead series, 49-28-2; PS: Falcons lead series, 2-0 1966—Rams, 19-14 (A) 1967—Rams, 31-3 (A) Rams, 20-3 (LA) 1968—Rams, 27-14 (LA) Rams, 17-10 (A) 1969—Rams, 17-7 (LA) Rams, 38-6 (A) 1970—Tie, 10-10 (LA) Rams, 17-7 (A) 1971—Tie, 20-20 (LA) Rams, 24-16 (A) 1972—Falcons, 31-3 (A) Rams, 20-7 (LA) 1973—Rams, 31-0 (LA) Falcons, 15-13 (A) 1974—Rams, 21-0 (LA) Rams, 20-7 (LA) 1975—Rams, 22-7 (LA)
*Franchise in San Diego from 1961-2016 ATLANTA vs. 'L.A. RAMS RS: Rams lead series, 49-28-2; PS: Falcons lead series, 2-0 1966—Rams, 19-14 (A) 1967—Rams, 31-3 (A) Rams, 20-3 (LA) 1968—Rams, 27-14 (LA) Rams, 17-10 (A) 1969—Rams, 17-7 (LA) Rams, 38-6 (A) 1970—Tie, 10-10 (LA) Rams, 17-7 (A) 1971—Tie, 20-20 (LA) Rams, 24-16 (A) 1972—Falcons, 31-3 (A) Rams, 20-7 (LA) 1973—Rams, 31-0 (LA) Falcons, 15-13 (A) 1974—Rams, 21-0 (LA) Rams, 20-7 (LA) 1975—Rams, 22-7 (LA)
*Franchise in San Diego from 1961-2016 ATLANTA vs. 'L.A. RAMS RS: Rams lead series, 49-28-2; PS: Falcons lead series, 2-0 1966—Rams, 19-14 (A) 1967—Rams, 31-3 (A) Rams, 20-3 (LA) 1968—Rams, 27-14 (LA) Rams, 17-10 (A) 1969—Rams, 17-7 (LA) Rams, 38-6 (A) 1970—Tie, 10-10 (LA) Rams, 17-7 (A) 1971—Tie, 20-20 (LA) Rams, 24-16 (A) 1972—Falcons, 31-3 (A) 1973—Rams, 31-0 (LA) Falcons, 15-13 (A) 1974—Rams, 21-0 (LA) Rams, 22-7 (LA) 1975—Rams, 22-7 (LA) Rams, 30-7 (A) 1975—Rams, 22-7 (LA) Rams, 17-6 (A) 1975—Rams, 21-7 (A)
*Franchise in San Diego from 1961-2016 ATLANTA vs. 'L.A. RAMS RS: Rams lead series, 49-28-2; PS: Falcons lead series, 2-0 1966—Rams, 19-14 (A) 1967—Rams, 31-3 (A) Rams, 20-3 (LA) 1968—Rams, 27-14 (LA) Rams, 17-10 (A) 1969—Rams, 17-7 (LA) Rams, 38-6 (A) 1970—Tie, 10-10 (LA) Rams, 17-7 (A) 1971—Tie, 20-20 (LA) Rams, 24-16 (A) 1972—Falcons, 31-3 (A) Rams, 20-7 (LA) 1973—Rams, 31-0 (LA) Falcons, 15-13 (A) 1974—Rams, 21-0 (LA) Rams, 20-7 (LA) 1975—Rams, 22-7 (LA)

Rams, 23-7 (LA)  1978—Rams, 10-0 (LA) Falcons, 15-7 (A)  1979—Rams, 20-14 (LA) Rams, 20-14 (LA) Rams, 20-14 (LA) Rams, 24-13 (A)  1980—Falcons, 13-10 (A) Rams, 21-16 (LA)  1982—Falcons, 34-17 (LA) 1983—Rams, 27-21 (LA) Rams, 27-21 (LA) Rams, 26-13 (A)  1984—Falcons, 30-28 (LA) Rams, 24-10 (A) 1985—Rams, 17-6 (LA) Falcons, 30-14 (A) 1986—Falcons, 30-14 (A) 1986—Falcons, 26-14 (A) Rams, 33-0 (LA) Rams, 33-0 (LA) 1988—Rams, 31-2 (A) Rams, 33-0 (LA) 1989—Rams, 31-21 (A) Rams, 33-0 (A) Rams, 33-11 (A) 1990—Rams, 44-24 (LA) Falcons, 31-14 (LA) 1990—Rams, 31-14 (LA) 1991—Falcons, 31-14 (LA) 1992—Falcons, 31-14 (LA) 1993—Falcons, 31-14 (LA) 1994—Falcons, 31-14 (LA) 1995—Rams, 31-19 (SIL) Falcons, 31-14 (LA) 1994—Falcons, 31-14 (LA) 1995—Rams, 31-13 (A) Falcons, 31-13 (A) Falcons, 31-13 (A) Falcons, 31-13 (A) Falcons, 31-14 (A) 1995—Rams, 21-19 (SIL) Falcons, 31-15 (A) 1996—Rams, 59-16 (SIL) Rams, 34-27 (A) 1999—Rams, 59-16 (SIL) Rams, 35-7 (SIL) 1999—Rams, 35-7 (SIL) 1999—Rams, 35-7 (SIL) 1999—Rams, 31-10 (SIL) Rams, 31-10 (SIL) Rams, 31-10 (A)
Falcons, 15-7 (A) 1979—Rams, 20-14 (LA) Rams, 20-14 (LA) Rams, 20-17 (LA) 1980—Falcons, 13-10 (A) Rams, 21-16 (LA) 1982—Falcons, 34-17 (A) 1983—Rams, 27-21 (LA) Rams, 21-16 (LA) 1983—Rams, 27-21 (LA) Rams, 26-13 (A) 1984—Falcons, 30-28 (LA) Rams, 26-13 (A) 1985—Rams, 17-6 (LA) Falcons, 30-14 (A) 1986—Falcons, 26-14 (A) Rams, 24-10 (A) 1987—Falcons, 24-20 (A) Rams, 33-0 (LA) 1988—Rams, 33-0 (LA) 1988—Rams, 33-12 (A) Rams, 22-7 (LA) 1989—Rams, 31-21 (A) 1990—Rams, 44-24 (LA) Falcons, 31-14 (LA) 1991—Falcons, 31-14 (LA) 1992—Falcons, 31-14 (LA) 1993—Falcons, 31-14 (LA) 1994—Falcons, 31-14 (LA) 1995—Rams, 31-10 (LA) 1995—Rams, 31-10 (LA) 1994—Falcons, 31-14 (LA) 1995—Rams, 31-13 (A) Falcons, 31-16 (A) 1995—Rams, 21-19 (Sit) Rams, 34-27 (A) 1996—Rams, 59-16 (Sit) Rams, 34-27 (A) 1997—Falcons, 31-31 (A) Falcons, 27-21 (Sit) 1998—Falcons, 37-31 (A) Falcons, 27-21 (Sit) 1998—Falcons, 37-31 (A) Falcons, 27-10 (Sit) Rams, 34-27 (A) 1999—Rams, 35-7 (Sit) Rams, 34-27 (A) 1999—Rams, 35-7 (Sit) Rams, 31-10 (Sit) Rams, 34-27 (A)
1979—Rams, 20-14 (LA) Rams, 34-13 (A) 1980—Falcons, 13-10 (A) Rams, 37-35 (A) Rams, 27-16 (LA) 1982—Falcons, 34-17 (A) 1983—Rams, 27-21 (LA) Rams, 36-13 (A) 1984—Falcons, 30-28 (LA) Rams, 24-10 (A) 1985—Rams, 17-6 (LA) Falcons, 30-14 (A) 1986—Falcons, 26-14 (A) Rams, 34-10 (A) 1988—Rams, 33-0 (LA) 1988—Rams, 33-0 (LA) 1988—Rams, 33-0 (LA) 1988—Rams, 33-0 (LA) 1989—Rams, 31-21 (A) Rams, 22-7 (LA) 1990—Rams, 41-24 (LA) 1991—Falcons, 30-14 (LA) 1991—Falcons, 30-14 (LA) 1991—Falcons, 31-14 (LA) 1992—Falcons, 31-14 (LA) 1992—Falcons, 31-14 (LA) 1993—Falcons, 30-24 (A) Falcons, 31-13 (A) Falcons, 31-13 (A) 1994—Falcons, 31-13 (A) 1995—Rams, 21-19 (StL) Falcons, 31-6 (A) 1995—Rams, 21-19 (StL) Rams, 59-16 (StL) Rams, 34-27 (A) 1997—Falcons, 31-31 (A) Falcons, 27-21 (StL) Rams, 34-27 (A) 1998—Falcons, 37-15 (A) Falcons, 27-15 (A) Falcons, 27-17 (StL) Rams, 34-27 (A) 1999—Rams, 35-7 (StL) Rams, 31-10 (StL) Rams, 31-10 (StL) Rams, 31-10 (StL) Rams, 31-10 (StL) Rams, 31-10 (StL) Rams, 31-10 (StL) Rams, 31-10 (StL) Rams, 31-10 (A)
Rams, 34-13 (A) P80—Falcons, 13-10 (A) Rams, 20-17 (LA) OT P81—Rams, 37-35 (A) Rams, 21-16 (LA) P82—Falcons, 34-17 (A) P83—Rams, 27-21 (LA) Rams, 36-13 (A) P84—Falcons, 30-28 (LA) Rams, 24-10 (A) P85—Rams, 17-6 (LA) Falcons, 30-14 (A) P85—Rams, 17-6 (LA) Falcons, 30-14 (A) P86—Falcons, 26-14 (A) Rams, 14-7 (LA) P88—Rams, 33-0 (LA) P88—Rams, 33-0 (LA) P88—Rams, 33-0 (LA) P88—Rams, 33-0 (A) Rams, 22-7 (LA) P89—Rams, 31-21 (A) Rams, 26-14 (LA) P90—Rams, 44-24 (LA) Falcons, 31-14 (A) Falcons, 31-14 (A) Falcons, 31-14 (A) Falcons, 31-14 (A) P91—Falcons, 31-14 (A) Falcons, 31-19 (LA) P92—Falcons, 30-28 (A) Rams, 38-27 (LA) P93—Falcons, 31-3 (LA) P94—Falcons, 31-13 (A) Falcons, 31-6 (A) P95—Rams, 21-19 (StL) Rams, 34-27 (A) P97—Falcons, 34-31 (A) Falcons, 27-21 (StL) P89—Falcons, 37-15 (A) Falcons, 27-17 (StL) Rams, 34-27 (A) P99—Rams, 35-7 (StL) Rams, 34-13 (A) Rams, 34-13 (A) Rams, 34-13 (A)
Rams, 21-16 (LA) 1982—Falcons, 34-17 (A) 1983—Rams, 27-21 (LA) Rams, 36-13 (A) 1984—Falcons, 30-28 (LA) Rams, 36-13 (A) 1985—Rams, 17-6 (LA) Falcons, 30-14 (A) 1986—Falcons, 26-14 (A) Rams, 31-7 (LA) 1987—Falcons, 24-20 (A) Rams, 33-0 (LA) 1988—Rams, 33-0 (LA) 1989—Rams, 33-12 (A) Rams, 22-7 (LA) 1999—Rams, 31-12 (A) Rams, 20-13 (A) 1990—Rams, 44-24 (LA) 1990—Rams, 41-14 (LA) 1991—Falcons, 31-14 (LA) 1992—Falcons, 30-28 (A) Rams, 38-27 (LA) 1993—Falcons, 30-28 (A) Falcons, 31-13 (A) 1994—Falcons, 31-13 (A) 1994—Falcons, 31-13 (A) 1995—Rams, 21-19 (StL) Falcons, 31-6 (A) 1995—Rams, 21-19 (StL) Rams, 34-27 (A) 1996—Rams, 59-16 (StL) Rams, 34-27 (A) 1997—Falcons, 37-31 (A) Falcons, 27-21 (StL) 1998—Falcons, 37-15 (A) Falcons, 21-10 (StL) Rams, 34-27 (StL) Rams, 35-7 (StL) Rams, 35-7 (StL) Rams, 31-13 (A)
Rams, 21-16 (LA) 1982—Falcons, 34-17 (A) 1983—Rams, 27-21 (LA) Rams, 36-13 (A) 1984—Falcons, 30-28 (LA) Rams, 36-13 (A) 1985—Rams, 17-6 (LA) Falcons, 30-14 (A) 1986—Falcons, 26-14 (A) Rams, 31-7 (LA) 1987—Falcons, 24-20 (A) Rams, 33-0 (LA) 1988—Rams, 33-0 (LA) 1989—Rams, 33-12 (A) Rams, 22-7 (LA) 1999—Rams, 31-12 (A) Rams, 20-13 (A) 1990—Rams, 44-24 (LA) 1990—Rams, 41-14 (LA) 1991—Falcons, 31-14 (LA) 1992—Falcons, 30-28 (A) Rams, 38-27 (LA) 1993—Falcons, 30-28 (A) Falcons, 31-13 (A) 1994—Falcons, 31-13 (A) 1994—Falcons, 31-13 (A) 1995—Rams, 21-19 (StL) Falcons, 31-6 (A) 1995—Rams, 21-19 (StL) Rams, 34-27 (A) 1996—Rams, 59-16 (StL) Rams, 34-27 (A) 1997—Falcons, 37-31 (A) Falcons, 27-21 (StL) 1998—Falcons, 37-15 (A) Falcons, 21-10 (StL) Rams, 34-27 (StL) Rams, 35-7 (StL) Rams, 35-7 (StL) Rams, 31-13 (A)
1982—Falcons, 34-17 (A) 1983—Rams, 27-21 (LA) Rams, 36-13 (A) 1984—Falcons, 30-28 (LA) Rams, 24-10 (A) 1985—Rams, 17-6 (LA) Falcons, 30-14 (A) 1986—Falcons, 26-14 (A) Rams, 14-7 (LA) 1987—Falcons, 24-20 (A) Rams, 33-0 (LA) 1988—Rams, 33-0 (LA) 1988—Rams, 33-12 (A) Rams, 22-7 (LA) 1989—Rams, 31-21 (A) Rams, 26-14 (LA) 1990—Rams, 44-24 (LA) 1991—Falcons, 31-14 (A) 1991—Falcons, 31-14 (LA) 1992—Falcons, 30-28 (A) Rams, 38-27 (LA) 1993—Falcons, 31-30 (LA) 1994—Falcons, 31-13 (A) 1994—Falcons, 31-13 (A) 1995—Rams, 26-16 (Sit) 1996—Rams, 59-16 (Sit) Rams, 34-27 (A) 1997—Falcons, 31-15 (A) 1996—Rams, 59-16 (Sit) Rams, 34-27 (A) 1997—Falcons, 37-15 (A) 1998—Falcons, 37-15 (A) 1998—Falcons, 37-15 (A) Falcons, 21-10 (Sit) 1998—Falcons, 27-15 (A) Falcons, 21-10 (Sit) Rams, 34-27 (Sit) Rams, 35-7 (Sit) Rams, 35-7 (Sit) Rams, 31-13 (A)
Rams, 36-13 (A) 1984—Falcons, 30-28 (LA) Rams, 24-10 (A) 1985—Rams, 17-6 (LA) Falcons, 30-14 (A) 1986—Falcons, 26-14 (A) 1987—Falcons, 24-20 (A) Rams, 14-7 (LA) 1988—Rams, 33-0 (LA) 1988—Rams, 33-0 (LA) 1989—Rams, 31-21 (A) Rams, 22-7 (LA) 1990—Rams, 41-21 (A) Falcons, 20-13 (A) 1991—Falcons, 31-14 (LA) 1992—Falcons, 30-28 (A) Rams, 38-27 (LA) 1993—Falcons, 30-28 (A) Rams, 38-27 (LA) 1993—Falcons, 31-14 (LA) 1994—Falcons, 31-16 (LA) 1994—Falcons, 31-16 (A) 1995—Rams, 21-19 (StL) Falcons, 31-6 (K) 1996—Rams, 59-16 (StL) Rams, 34-27 (A) 1997—Falcons, 34-31 (A) Falcons, 27-21 (StL) 1998—Falcons, 37-15 (A) Falcons, 27-11 (StL) Rams, 35-7 (StL) Rams, 35-7 (StL) Rams, 31-13 (A) Falcons, 21-10 (StL) Rams, 38-11 (A) Falcons, 21-10 (StL) Rams, 37-15 (A) Falcons, 21-10 (StL) Rams, 37-15 (A) Rams, 38-7 (StL) Rams, 41-13 (A)
1984—Falcons, 30-28 (LA) Rams, 24-10 (A) 1985—Rams, 17-6 (LA) Falcons, 30-14 (A) 1986—Falcons, 26-14 (A) 1987—Falcons, 24-20 (A) Rams, 34-0 (LA) 1988—Rams, 33-0 (LA) 1988—Rams, 33-0 (LA) 1989—Rams, 31-21 (A) Rams, 22-7 (LA) 1989—Rams, 31-21 (A) 1990—Rams, 44-24 (LA) 1990—Rams, 44-24 (LA) Falcons, 20-13 (A) 1991—Falcons, 31-14 (LA) 1992—Falcons, 30-28 (A) Rams, 38-27 (LA) 1993—Falcons, 31-13 (A) 1994—Falcons, 31-14 (LA) 1995—Rams, 38-17 (LA) 1995—Rams, 38-27 (LA) 1995—Rams, 31-13 (A) 1996—Rams, 31-13 (A) 1996—Rams, 31-15 (A) 1996—Rams, 31-16 (Sit) Rams, 34-27 (A) 1997—Falcons, 37-31 (A) 1998—Falcons, 37-31 (A) Falcons, 27-21 (Sit) 1998—Falcons, 37-15 (A) Falcons, 21-10 (Sit) Rams, 34-27 (Sit) Rams, 34-27 (A) 1999—Rams, 35-7 (Sit) 1999—Rams, 35-7 (Sit) Rams, 34-13 (A) Rams, 34-20 (A)
1985—Rams, 17-6 (LA) Falcons, 30-14 (A) 1986—Falcons, 26-14 (A) Rams, 14-7 (LA) 1987—Falcons, 24-20 (A) Rams, 33-0 (LA) 1988—Rams, 33-0 (LA) 1989—Rams, 33-0 (A) Rams, 22-7 (LA) 1989—Rams, 31-21 (A) Rams, 26-14 (LA) 1990—Rams, 44-24 (LA) 1990—Rams, 44-24 (LA) 1990—Falcons, 20-13 (A) 1991—Falcons, 31-14 (A) Falcons, 31-14 (A) 1992—Falcons, 30-28 (A) Rams, 38-27 (LA) 1993—Falcons, 31-3 (A) 1994—Falcons, 31-13 (A) Falcons, 31-16 (A) 1995—Rams, 21-19 (StL) Falcons, 31-6 (A) 1996—Rams, 59-16 (StL) Rams, 34-27 (A) 1997—Falcons, 37-15 (A) Falcons, 27-21 (StL) 1998—Falcons, 37-15 (A) Falcons, 21-10 (StL) Rams, 35-7 (StL) Rams, 35-7 (StL) Rams, 31-13 (A) Falcons, 21-10 (StL) Rams, 37-15 (A) Falcons, 21-10 (StL) Rams, 34-27 (A)
Falcons, 30-14 (A) 1986—Falcons, 26-14 (A) Rams, 14-7 (LA) 1987—Falcons, 24-20 (A) Rams, 33-0 (LA) 1988—Rams, 33-0 (LA) 1989—Rams, 33-12 (A) Rams, 22-7 (LA) 1990—Rams, 44-24 (LA) 1990—Rams, 44-24 (LA) 1990—Rams, 44-24 (LA) 1991—Falcons, 31-14 (LA) 1991—Falcons, 31-14 (LA) 1992—Falcons, 30-28 (A) Rams, 38-27 (LA) 1993—Falcons, 31-3 (A) 1994—Falcons, 31-13 (A) 1994—Falcons, 31-13 (A) 1995—Rams, 21-19 (StL) 1996—Rams, 21-19 (StL) 1996—Rams, 34-27 (A) 1997—Falcons, 31-15 (A) 1998—Falcons, 37-15 (A) 1998—Falcons, 37-15 (A) 1998—Falcons, 37-15 (A) 1998—Falcons, 37-15 (A) 1999—Rams, 35-7 (StL) 1999—Rams, 35-7 (StL) 1999—Rams, 35-7 (StL) 1999—Rams, 34-20 (A)
1987—Falcons, 24-20 (A) Rams, 33-0 (LA) 1988—Rams, 33-0 (LA) 1989—Rams, 31-21 (A) Rams, 22-7 (LA) 1989—Rams, 31-21 (A) Rams, 26-14 (LA) 1990—Rams, 44-24 (LA) Falcons, 20-13 (A) 1991—Falcons, 31-14 (A) Falcons, 31-14 (A) 1992—Falcons, 30-28 (A) Rams, 38-27 (LA) 1993—Falcons, 30-24 (A) Falcons, 31-3 (LA) 1994—Falcons, 31-3 (LA) 1994—Falcons, 31-16 (LA) 1995—Rams, 21-19 (StL) Falcons, 31-6 (K) 1996—Rams, 59-16 (StL) Rams, 34-27 (A) 1997—Falcons, 37-15 (A) Falcons, 37-15 (A) Falcons, 21-10 (StL) 1998—Falcons, 37-15 (A) Falcons, 21-10 (StL) Rams, 35-7 (StL) Rams, 34-27 (A)
Ralms, 22-7 (LA) 1989—Rams, 31-21 (A) Rams, 26-14 (LA) 1990—Rams, 44-24 (LA) Falcons, 20-13 (A) 1991—Falcons, 31-14 (A) Falcons, 31-14 (LA) 1992—Falcons, 30-28 (A) Rams, 38-27 (LA) 1993—Falcons, 30-24 (A) Falcons, 31-30 (LA) 1994—Falcons, 31-13 (A) Falcons, 31-13 (A) Falcons, 31-16 (A) 1995—Rams, 21-19 (StL) Falcons, 31-6 (K) 1996—Rams, 21-10 (StL) 1996—Rams, 21-10 (StL) 1998—Falcons, 37-15 (A) Falcons, 21-10 (StL) 1999—Rams, 35-7 (StL) Rams, 34-13 (A) 2000—Rams, 41-13 (A)
Ralms, 22-7 (LA) 1989—Rams, 31-21 (A) Rams, 26-14 (LA) 1990—Rams, 44-24 (LA) Falcons, 20-13 (A) 1991—Falcons, 31-14 (A) Falcons, 31-14 (LA) 1992—Falcons, 30-28 (A) Rams, 38-27 (LA) 1993—Falcons, 30-24 (A) Falcons, 31-30 (LA) 1994—Falcons, 31-13 (A) Falcons, 31-13 (A) Falcons, 31-16 (A) 1995—Rams, 21-19 (StL) Falcons, 31-6 (K) 1996—Rams, 21-10 (StL) 1996—Rams, 21-10 (StL) 1998—Falcons, 37-15 (A) Falcons, 21-10 (StL) 1999—Rams, 35-7 (StL) Rams, 34-12 (A) 1999—Rams, 35-7 (StL) Rams, 41-13 (A) 2000—Rams, 41-20 (A)
Rams, 26-14 (LA) 1990—Rams, 44-24 (LA) Falcons, 20-13 (A) 1991—Falcons, 31-14 (A) Falcons, 31-14 (A) Falcons, 31-14 (LA) 1992—Falcons, 30-28 (A) Rams, 38-27 (LA) 1993—Falcons, 30-24 (A) Falcons, 31-3 (LA) 1994—Falcons, 31-13 (A) Falcons, 8-5 (LA) 1995—Rams, 21-19 (StL) Falcons, 31-6 (A) 1996—Rams, 59-16 (StL) Rams, 34-27 (A) 1997—Falcons, 37-31 (A) Falcons, 27-21 (StL) 1998—Falcons, 37-15 (A) Falcons, 21-10 (StL) 1999—Rams, 35-7 (StL) Rams, 41-13 (A) 2000—Rams, 41-13 (A)
1990—Rams, 44-24 (LA) Falcons, 20-13 (A) 1991—Falcons, 31-14 (A) Falcons, 31-14 (LA) 1992—Falcons, 30-28 (A) Rams, 38-27 (LA) 1993—Falcons, 30-24 (A) Falcons, 31-30 (LA) 1994—Falcons, 31-13 (A) Falcons, 31-13 (A) Falcons, 8-5 (LA) 1995—Rams, 21-19 (StL) Falcons, 31-6 (A) 1996—Rams, 59-16 (StL) Rams, 34-27 (A) 1997—Falcons, 34-31 (A) Falcons, 27-21 (StL) 1998—Falcons, 37-15 (A) Falcons, 21-10 (StL) 1999—Rams, 35-7 (StL) Rams, 41-13 (A) 2000—Rams, 41-20 (A)
Falcons, 20-13 (A) 1991—Falcons, 31-14 (IA) Falcons, 31-14 (ILA) 1992—Falcons, 30-28 (A) Rams, 38-27 (ILA) 1993—Falcons, 30-24 (A) Falcons, 31-30 (ILA) 1994—Falcons, 31-30 (ILA) 1995—Rams, 21-19 (StL) Falcons, 31-6 (A) 1996—Rams, 59-16 (StL) Rams, 34-27 (A) 1997—Falcons, 34-31 (A) Falcons, 27-21 (StL) 1998—Falcons, 37-15 (A) Falcons, 21-10 (StL) Rams, 35-7 (StL) Rams, 35-7 (StL) Rams, 35-7 (StL) Rams, 41-13 (A) 2000—Rams, 41-20 (A)
Falcons, 31-14 (LA) 1992—Falcons, 30-28 (A) Rams, 38-27 (LA) 1993—Falcons, 30-24 (A) Falcons, 31-3-0 (LA) 1994—Falcons, 31-13 (A) Falcons, 8-5 (LA) 1995—Rams, 21-19 (StL) Falcons, 31-6 (A) 1996—Rams, 59-16 (StL) Rams, 34-27 (A) 1997—Falcons, 34-31 (A) Falcons, 27-21 (StL) 1998—Falcons, 37-15 (A) Falcons, 21-10 (StL) 1999—Rams, 35-7 (StL) Rams, 34-13 (A) 2000—Rams, 41-13 (A)
1994—Falcons, 31-13 (A) Falcons, 8-5 (LA) 1995—Rams, 21-19 (StL) Falcons, 31-6 (A) 1996—Rams, 59-16 (StL) Rams, 34-27 (A) 1997—Falcons, 34-31 (A) Falcons, 27-21 (StL) 1998—Falcons, 37-15 (A) Falcons, 27-21 (StL) 1999—Rams, 35-7 (StL) Rams, 41-13 (A) 2000—Rams, 41-20 (A)
1994—Falcons, 31-13 (A) Falcons, 8-5 (LA) 1995—Rams, 21-19 (StL) Falcons, 31-6 (A) 1996—Rams, 59-16 (StL) Rams, 34-27 (A) 1997—Falcons, 34-31 (A) Falcons, 27-21 (StL) 1998—Falcons, 37-15 (A) Falcons, 27-21 (StL) 1999—Rams, 35-7 (StL) Rams, 41-13 (A) 2000—Rams, 41-20 (A)
1994—Falcons, 31-13 (A) Falcons, 8-5 (LA) 1995—Rams, 21-19 (StL) Falcons, 31-6 (A) 1996—Rams, 59-16 (StL) Rams, 34-27 (A) 1997—Falcons, 34-31 (A) Falcons, 27-21 (StL) 1998—Falcons, 37-15 (A) Falcons, 27-21 (StL) 1999—Rams, 35-7 (StL) Rams, 41-13 (A) 2000—Rams, 41-20 (A)
Falcons, 8-5 (LA) 1995—Rams, 21-19 (StL) Falcons, 31-6 (A) 1996—Rams, 59-16 (StL) Rams, 34-27 (A) 1997—Falcons, 34-31 (A) Falcons, 27-21 (StL) 1998—Falcons, 37-15 (A) Falcons, 21-10 (StL) 1999—Rams, 35-7 (StL) Rams, 41-13 (A) 2000—Rams, 41-20 (A)
Falcons, 31-è (A) 1996—Rams, 59-16 (StL) Rams, 34-27 (A) 1997—Falcons, 34-31 (A) Falcons, 27-21 (StL) 1998—Falcons, 37-15 (A) Falcons, 21-10 (StL) 1999—Rams, 35-7 (StL) Rams, 41-13 (A) 2000—Rams, 41-20 (A)
1996—Rams, 59-16 (StL) Rams, 34-27 (A) 1997—Falcons, 34-31 (A) Falcons, 27-21 (StL) 1998—Falcons, 37-15 (A) Falcons, 21-10 (StL) 1999—Rams, 35-7 (StL) Rams, 41-13 (A) 2000—Rams, 41-20 (A)
1997—Falcons, 34-31 (A) Falcons, 27-21 (StL) 1998—Falcons, 37-15 (A) Falcons, 21-10 (StL) 1999—Rams, 35-7 (StL) Rams, 41-13 (A) 2000—Rams, 41-20 (A)
1998—Falcons, 37-15 (A) Falcons, 21-10 (StL) 1999—Rams, 35-7 (StL) Rams, 41-13 (A) 2000—Rams, 41-20 (A)
1999—Rams, 35-7 (StL) Rams, 41-13 (A) 2000—Rams, 41-20 (A)
Rams, 41-13 (A) 2000—Rams, 41-20 (A)
2000—Rams, 41-20 (A)
Rams, 45-29 (StL)
2001—Rams, 35-6 (A)
Rams, 31-13 (StL) 2003—Rams, 36-0 (StL)
2004—Falcons, 34-17 (A)
**Falcons, 47-17 (A) 2007—Rams, 28-16 (SiL) 2008—Falcons, 31-27 (A)
2008—Falcons, 31-27 (A) 2010—Falcons, 34-17 (Stl.)
2013—Falcons, 31-24 (A)
2010—Falcons, 34-17 (StL) 2013—Falcons, 31-24 (A) 2016—Falcons, 42-14 (LA) 2017—***Falcons, 26-13 (LA)
2019—Rams, 37-10 (A) 2022—Rams, 31-27 (LA)
(RS Pts.—Rams 1,878, Falcons 1,358) (PS Pts.—Falcons 73, Rams 30)
(PS Pts.—Falcons 73, Rams 30) *Franchise in St. Louis from 1995-2015
**NFC Divisional Playoff ***NFC Wild Card Playoff
ATLANTA vs. MIAMI
RS: Dolphins lead series, 9-5 1970—Dolphins, 20-7 (A)
1970—Dolphins, 20-7 (A) 1974—Dolphins, 42-7 (M) 1980—Dolphins, 20-17 (A)
1980—Dolphins, 31-24 (M) 1983—Dolphins, 31-24 (M) 1986—Falcons, 20-14 (M) 1992—Dolphins, 21-17 (M) 1995—Dolphins, 21-17 (M) 1998—Falcons, 38-16 (A) 2001—Dolphins, 21-14 (M) 2005—Falcons, 17-10 (M) 2009—Falcons, 19-7 (A) 2013—Dolphins, 27-23 (M)
1986—Falcons, 20-14 (M) 1992—Dolphins, 21-17 (M)
1995—Dolphins, 21-20 (M)
1990—Falcons, 38-16 (A) 2001—Dolphins, 21-14 (M)
2005—Falcons, 17-10 (M) 2009—Falcons, 19-7 (A)
2013—Dolphins, 27-23 (M) 2017—Dolphins, 20-17 (A)
2017—Dolphins, 20-17 (A)

VS. TEAM RESULT
2021—Falcons, 30-28 (M)
(RS Pts.—Dolphins 298, Falcons 270)
ATLANTA vs. MINNESOTA RS: Vikings lead series, 19-11;
PS: Series tied, 1-1
1966—Falcons, 20-13 (M) 1967—Falcons, 21-20 (A)
1968—Vikings, 47-7 (M)
1969—Falcons, 10-3 (A) 1970—Vikings 37-7 (A)
1968—Vikings, 47-7 (M) 1969—Falcons, 10-3 (A) 1970—Vikings, 37-7 (A) 1971—Vikings, 24-7 (M)
19/3—Falcons, 20-14 (A) 1974—Vikings 23-10 (M)
1971—Vikings, 24-7 (M) 1973—Falcons, 20-14 (A) 1974—Vikings, 23-10 (M) 1975—Vikings, 38-0 (M) 1977—Vikings, 38-0 (M) 1980—Vikings, 24-23 (M) 1981—Falcons, 31-30 (A) 1982—Vikings, 30-24 (M) 1984—Vikings, 27-20 (M) 1985—Falcons, 14-13 (A) 1987—Vikings, 24-13 (M) 1989—Vikings, 24-13 (M) 1999—Vikings, 23-17 (A) 1999—Vikings, 23-17 (A) 1999—Vikings, 24-17 (A) 2002—Falcons, 30-24 (M) OT 2003—Vikings, 39-26 (A) 2005—Falcons, 30-10 (A) 2007—Vikings, 24-17 (M) 2008—Falcons, 24-17 (M) 2011—Falcons, 24-14 (A)
1977—Vikings, 14-7 (A) 1980—Vikings, 24-23 (M)
1981—Falcons, 31-30 (A)
1982—*Vikings, 30-24 (M)
1984—Vikings, 27-20 (M) 1985—Falcons, 14-13 (A)
1987—Vikings, 24-13 (M)
1989—Vikings, 43-17 (M) 1991—Vikings, 20-19 (A)
1996—Vikings, 23-17 (A)
1998—**Falcons, 30-27 (M) OT 1999—Vikings 17-14 (A)
2002—Falcons, 30-24 (M) OT
2003—Vikings, 39-26 (A)
2007—Vikings, 24-3 (M)
2008—Falcons, 24-17 (M) 2011—Falcons, 24-14 (A)
2011—Falcons, 24-14 (A) 2014—Vikings, 41-28 (M)
2014—Vikings, 41-28 (M) 2015—Vikings, 20-10 (A) 2017—Vikings, 14-9 (A) 2019—Vikings, 28-12 (M) 2020—Falcons, 40-23 (M)
2017—Vikings, 14-9 (A) 2019—Vikings, 28-12 (M)
2020—Falcons, 40-23 (M)
(RS Pts.—Vikings 708, Falcons 513) (PS Pts.—Vikings 57, Falcons 54)
*NFC First-Round/Wild Card Playoff
**NFC Championship ATLANTA vs. NEW ENGLAND
RS: Patriots lead series, 9-6; PS: Patriots lead series, 1-0
PS: Patriots lead series, 1-0
1972—Patriots, 21-20 (NE) 1977—Patriots, 16-10 (A) 1980—Falcons, 37-21 (NE) 1983—Falcons, 24-13 (A)
1980—Falcons, 37-21 (NE)
1986—Patriots, 25-17 (NE)
1986—Patriots, 25-17 (NE) 1989—Falcons, 16-15 (A) 1992—Falcons, 34-0 (A) 1995—Falcons, 30-17 (A) 1998—Falcons, 41-10 (NE)
1995—Falcons, 30-17 (A)
1998—Falcons, 41-10 (NÉ)
1996—Falcoits, 24-10 (NE) 2001—Patriots, 24-10 (A) 2005—Patriots, 31-28 (A) 2009—Patriots, 26-10 (NE) 2013—Patriots, 30-23 (A) 2016—"Patriots, 24-8 (Houston) OT
2009—Patriots, 26-10 (NE)
2013—Patriots, 30-23 (A) 2016—*Patriots, 34-28 (Houston) OT
2016—"Patriots, 34-28 (Houston) OT 2017—Patriots, 23-7 (NE) 2021—Patriots, 25-0 (A)
2021—Patriots, 25-0 (A) (RS Pts.—Falcons 307, Patriots 297)
(PS Pts.—Patriots 34, Falcons 28)
*Super Bowl LI ATLANTA vs. NEW ORLEANS
RS: Saints lead series, 54-53;
PS: Falcons lead series, 1-0
1967—Saints, 27-24 (NO) 1969—Falcons, 45-17 (A) 1970—Falcons, 14-3 (NO)
1970—Falcons, 14-3 (NO)
Falcons, 32-14 (A) 1971—Falcons, 28-6 (A)
Falcons, 24-20 (NO)
1972—Falcons, 21-14 (NO) Falcons, 36-20 (A)
1973—Falcons, 62-7 (NO)
Falcons, 14-10 (A) 1974—Saints, 14-13 (NO)
Saints, 13-3 (A)
1975—Falcons, 14-7 (A)





	Saints, 23-7 (NO)
1976-	Saints, 23-7 (NO) -Saints, 30-0 (NO)
	Falcons, 23-20 (A)
1977-	-Saints 21-20 (NO)
	Falcons, 35-7 (A) -Falcons, 20-17 (NO)
1978-	-Falcons, 20-17 (NO)
	Falcons, 20-17 (A)
1979–	-Falcons, 40-34 (NO) OT
	-Falcons, 40-34 (NÓ) OT Saints, 37-6 (A) -Falcons, 41-14 (NO)
1980–	-Falcons, 41-14 (NO)
4004	Falcons, 31-13 (A)
1981–	-Falcons, 27-0 (A)
1000	Falcons, 41-10 (NO) -Falcons, 35-0 (A) Saints, 35-6 (NO) -Saints, 19-17 (A)
1982–	-Falcons, 35-0 (A)
1983-	Salills, 30-0 (NU)
1983-	-Saints, 19-17 (A) Saints, 27-10 (NO)
1984-	Saints, 27-10 (NO)
1704-	-Falcons, 36-28 (NO) Saints, 17-13 (A)
1985-	Lalcone 21 24 (A)
1700	Falcons, 31-24 (N) Falcons, 16-10 (NO) Falcons, 31-10 (NO) Saints, 14-9 (A) -Saints, 38-0 (A) -Saints, 29-21 (A)
1986-	-Falcons 31-10 (NO)
.,00	Saints, 14-9 (A)
1987-	-Saints, 38-0 (A)
1988-	-Saints, 29-21 (A)
	Saints, 10-9 (NO) -Saints, 20-13 (NO)
1989-	-Saints, 20-13 (NO)
	Saints, 26-17 (A)
1990-	-Falcons, 28-27 (Á) Saints, 10-7 (NO) -Saints, 27-6 (A)
	Saints, 10-7 (NO)
1991–	-Saints, 27-6 (A)
	Faicons, 23-20 (NO) OT
1000	*Falcons, 27-20 (NO) -Saints, 10-7 (A)
1992-	-Saints, 10-7 (A)
1993-	Saints, 22-14 (NO) -Saints, 34-31 (A)
1993-	Falcons, 26-15 (NO)
1994-	-Saints, 33-32 (NO)
1774	Saints, 29-20 (A)
1995-	-Falcons, 27-24 (NO) OT
.,,0	Falcons, 19-14 (A)
1996-	-Falcons 17-15 (A)
	Falcons, 31-15 (NO) -Falcons, 23-17 (NO)
1997-	-Falcons, 23-17 (NO)
	Falcons, 20-3 (A)
1998-	Falcons, 20-3 (A) -Falcons, 31-23 (A)
	Falcons, 27-17 (NO)
1999–	-Falcons, 20-17 (NO)
	Falcons, 35-12 (A)
2000-	-Saints, 21-19 (A)
2001	Saints, 23-7 (NO)
2001–	-Falcons, 20-13 (NO)
2002-	Saints, 28-10 (A)
2002-	-Falcons, 37-35 (NO) Falcons, 24-17 (A) -Saints, 45-17 (A)
2003-	- Sainte 15-17 (A)
2003-	Saints, 23-20 (NO) OT
2004-	-Falcons, 24-21 (A)
2001	Saints, 26-13 (NO)
2005-	-Falcons, 34-31 (San Antonio)
2000	Falcons, 36-17 (A)
2006-	-Saints, 23-3 (NO)
	Saints, 31-13 (A)
2007-	-Saints, 22-16 (NO)
	Saints 34-14 (A)
2008-	-Falcons, 34-20 (A) Saints, 29-25 (NO) -Saints, 35-27 (NO)
	Saints, 29-25 (NO)
2009-	-Saints, 35-27 (NO)
	3d111(5, 20-23 (A)
2010-	-Falcons, 27-24 (NO) OT Saints, 17-14 (A) -Saints, 26-23 (A) OT
	Saints, 17-14 (A)
2011	Cointo 2/ 22 /A) OT

Falcons, 30-14 (NO) Saints, 31-21 (NO) Saints, 20-17 (A) -Falcons, 45-32 (NO) Falcons, 38-32 (A) 2017—Falcons, 20-17 (A) Saints, 23-13 (NO) -Saints, 43-37 (A) OT Saints, 31-17 (NO) 2019—Falcons, 26-9 (NO) Saints, 26-18 (A) 2020—Saints, 24-9 (NO) Saints, 21-16 (A) 2021—Falcons, 27-25 (NO) Saints, 30-20 (A) -Saints, 27-26 (A) Saints, 21-18 (NO) (RS Pts.—Falcons 2,360, Saints 2,282) (PS Pts.—Falcons 27, Saints 20) \*NFC Wild Card Playoff ATLANTA vs. N.Y. GIANTS RS: Falcons lead series, 14-11; PS: Giants lead series, 1-0 1966-Falcons, 27-16 (NY) 1968—Falcons, 24-21 (A) 1971—Giants, 21-17 (A) 1974—Falcons, 14-7 (New Haven) 1977—Falcons, 17-3 (A) 1978—Falcons, 23-20 (A) 1979—Giants, 24-3 (NY) 1981—Giants, 27-24 (A) OT 1982—Falcons, 16-14 (NY) 1983—Giants, 16-13 (A) OT 1984—Giants, 19-7 (Å) 1988—Giants, 23-16 (Å) 1998—Falcons, 34-20 (NY) 2000—Giants, 13-6 (A) 2002—Falcons, 17-10 (NY) 2003—Falcons, 27-7 (NY) 2004—Falcons, 14-10 (NY) 2006-Giants, 27-14 (A) 2007—Giants, 31-10 (A) 2009—Giants, 34-31 (NY) OT 2011—\*Giants, 24-2 (NY) 2012—Falcons, 34-0 (A) 2014—Giants, 30-20 (NY) 2015—Falcons, 24-20 (NY) 2018—Falcons, 23-20 (A) 2021—Falcons, 17-14 (NY) (RS Pts.—Falcons 472, Giants 447) (PS Pts.—Giants 24, Falcons 2) \*NFC Wild Card Playoff ATLANTA vs. N.Y. JETS RS: Falcons lead series, 8-5 1973—Falcons, 28-20 (NY) 1980—Jets, 14-7 (A) 1983—Falcons, 27-21 (NY) 1986-Jets, 28-14 (A) 1989-Jets, 27-7 (NY) 1992-Falcons, 20-17 (A) 1995—Falcons, 13-3 (A) 1998-Jets, 28-3 (NY) 2005—Falcons, 27-14 (A) 2009—Falcons, 10-7 (NY) 2013-Jets, 30-28 (A) 2017—Falcons, 25-20 (NY) 2021—Falcons 27-20 (London) (RS Pts.—Jets 249, Falcons 236) ATLANTA vs. PHILADELPHIA RS: Eagles lead series, 18-14-1; PS: Eagles lead series, 3-1 1966—Eagles, 23-10 (P) 1967—Eagles, 38-7 (A) 1969—Falcons, 27-3 (P) 1970—Tie, 13-13 (P) 1973—Falcons, 44-27 (P) 1976-Eagles, 14-13 (A) 1978-\*Falcons, 14-13 (A)

1979-Falcons, 14-10 (P) 1980—Falcons, 20-17 (P) 1981—Eagles, 16-13 (P) 1983—Eagles, 28-24 (A) 1984—Falcons, 26-10 (A) 1985—Eagles, 23-17 (P) OT 1986—Eagles, 16-0 (A) 1988—Falcons, 27-24 (P) 1990—Eagles, 24-23 (A) 1994—Falcons, 28-21 (A) 1996—Eagles, 33-18 (A) 1997—Falcons, 20-17 (A) 1998—Falcons, 17-12 (A) 1998—Falcons, 17-12 (A) 2000—Eagles, 38-10 (P) 2002—\*\*Eagles, 20-6 (P) 2003—Eagles, 23-16 (A) 2004—\*\*\*Eagles, 27-10 (P) 2005—Falcons, 14-10 (A) 2006—Eagles, 24-17 (P) 2008—Eagles, 27-14 (P) 2009—Eagles, 34-7 (A) 2010—Eagles, 31-17 (P) 2011—Falcons, 35-31 (A) 2012—Falcons, 30-17 (P) 2015-Falcons, 26-24 (A) 2016—Eagles, 24-15 (P) 2017—\*\*Eagles, 15-10 (P) 2018—Eagles, 18-12 (P) 2019—Falcons, 24-20 (A) 2021—Eagles, 32-6 (A) (RS Pts.—Eagles 722, Falcons 604) (PS Pts.—Eagles 75, Falcons 40)
\*NFC Wild Card Playoff \*\*NFC Divisional Playoff
\*\*\*NFC Championship ATLANTA vs. PITTSBURGH RS: Steelers lead series, 15-2-1 1966—Steelers, 57-33 (A) 1968—Steelers, 41-21 (A) 1970—Steelers, 27-16 (A) 1974—Steelers, 24-17 (P) 1978—Steelers, 31-7 (P) 1981—Steelers, 34-20 (A) 1984—Steelers, 35-10 (P) 1987-Steelers, 28-12 (A) 1990-Steelers, 21-9 (P) 1993-Steelers, 45-17 (A) 1996—Steelers, 20-17 (A) 1999—Steelers, 13-9 (P) 2002—Tie, 34-34 (P) OT 2006—Falcons, 41-38 (A) OT 2010—Steelers, 15-9 (P) OT 2014—Steelers, 27-20 (A) 2018—Steelers, 41-17 (P) 2022—Steelers, 19-16 (A) (RS Pts.—Steelers 539, Falcons 336) ATLANTA vs. SAN FRANCISCO RS: 49ers lead series, 47-32-1; PS: Series tied, 1-1 1966-49ers, 44-7 (A) 1967-49ers, 38-7 (SF) 49ers, 34-28 (Á) 49ers, 28-13 (ŠF) 49ers, 14-12 (A) Falcons, 24-12 (A) Falcons, 21-7 (SF) -Falcons, 21-20 (A) 49ers, 24-20 (SF) 1971—Falcons, 20-17 (A) 49ers. 24-3 (SF) -49ers, 49-14 (A) 49ers, 20-0 (SF) 1973—49ers, 13-9 (A) Falcons, 17-3 (SF) -49ers, 16-10 (A) 49ers, 27-0 (SF) 1975—Falcons, 17-3 (SF) Falcons, 31-9 (A)



Saints, 45-16 (NO) 2012—Saints, 31-27 (NO) Falcons, 23-13 (A) 2013—Saints, 23-17 (NO)

Saints, 17-13 (A)

2014-Falcons, 37-34 (Á) OT



1976—49ers, 15-0 (SF)
Falcons, 21-16 (A)
1977—Falcons, 7-0 (SF)
49ers, 10-3 (A)
1978—Falcons, 20-17 (SF) Falcons, 21-10 (A)
1979—49ers, 20-15 (SF)
Falcons, 31-21 (A)
1980—Falcons, 20-17 (\$F)
Falcons, 35-10 (A) 1981—Falcons, 34-17 (A)
49ers, 17-14 (SF)
49ers, 17-14 (SF) 1982—Falcons, 17-7 (SF)
1983—49ers, 24-20 (SF)
Falcons, 28-24 (A) 1984—49ers, 14-5 (SF)
49ers, 35-17 (A)
1985—49ers, 35-16 (SF)
49ers, 38-17 (A) 1986—Tie, 10-10 (A) OT
49ers, 20-0 (SF)
1987—49ers, 25-17 (A)
49ers, 35-7 (SF)
1988—Falcons, 34-17 (SF)
49ers, 13-3 (A) 1989—49ers, 45-3 (SF)
49ers, 23-10 (A)
1990—49ers, 19-13 (SF)
49ers, 45-35 (A)
1991—Falcons, 39-34 (ŚF) Falcons, 17-14 (A)
1992—49ers, 56-17 (SF)
49ers, 41-3 (A)
1993—49ers, 37-30 (SF)
Falcons, 27-24 (A) 1994—49ers, 42-3 (A)
49ers, 50-14 (SF)
1995—49ers, 41-10 (SF)
Falcons, 28-27 (A) 1996—49ers, 39-17 (SF)
49ers, 34-10 (A)
49ers, 34-10 (A) 1997—49ers, 34-7 (SF)
49ers, 35-28 (A) 1998—49ers, 31-20 (SF)
Falcons, 31-20 (3F)
*Falcons, 20-18 (A)
1999—49ers. 26-7 (SF)
Falcons, 34-29 (A)
2000—Falcons, 36-28 (A) 49ers, 16-6 (SF)
49ers, 16-6 (SF) 2001—49ers, 16-13 (SF) OT
2004—Falcons, 21-19 (SF)
2007—Falcons, 20-10 (A) 2009—Falcons, 45-10 (SF)
2010—Falcons, 16-14 (A)
49ets, 7-31 (A) 01 2004—Falcons, 21-19 (SF) 2007—Falcons, 20-16 (A) 2009—Falcons, 45-10 (SF) 2010—Falcons, 16-14 (A) 2012—"49ers, 28-24 (A) 2013—49ers, 34-24 (SF) 2015—49ers, 17-16 (SF) 2016—Falcons 41-13 (A)
2013—49ers, 34-24 (SF) 2015—40ers, 17-16 (SF)
2019—Falcons, 29-22 (SF)
2019—Falcons, 29-22 (SF) 2021—49ers, 31-13 (SF) 2022—Falcons, 28-14 (A)
2022—Falcons, 28-14 (A) (RS Pts.—49ers 1,901, Falcons 1,428)
(PS Pts.—49ers 46, Falcons 44)
*NFC Divisional Playoff
**NFC Championship ATLANTA vs. SEATTLE
RS: Seahawks lead series, 12-7;
PS: Falcons lead series, 2-0
PS: Falcons lead series, 2-0 1976—Seahawks, 30-13 (S) 1979—Seahawks, 31-28 (A) 1985—Seahawks, 31-26 (S)
19/9—Seahawks, 31-28 (A)
1700—Sealiawks, 30-20 (S) 1988—Seahawks 31-20 (A)
1991—Falcons, 26-13 (A)
1007 Folcone 24 17 (C)
1997—Falculis, 24-17 (3)
1977—Sealawks, 31-20 (A) 1985—Seahawks, 30-26 (S) 1988—Seahawks, 31-20 (A) 1991—Falcons, 26-13 (A) 1997—Falcons, 24-17 (S) 2000—Seahawks, 30-10 (A) 2002—Seahawks, 30-24 (A) OT 2004—Seahawks, 30-24 (S)

2005—Seahawks, 21-18 (S) 2007—Falcons, 44-41 (A) 2010—Falcons, 34-18 (S) 2011—Falcons, 30-28 (S) 2012—\*Falcons, 30-28 (A) 2013—Seahawks, 33-10 (A) 2016—Seahawks, 26-24 (S) \*Falcons, 36-20 (A) 2017—Falcons, 34-31 (S) 2019—Seahawks, 27-20 (A) 2020—Seahawks, 38-25 (A) 2022—Falcons, 27-23 (S) (RS Pts.—Seahawks 526, Falcons 463) (PS Pts.—Falcons 66, Seahawks 48) \*NFC Divisional Playoff ATLANTA vs. TAMPA BAY RS: Buccaneers lead series, 30-29 1977—Falcons, 17-0 (TB) 1978—Buccaneers, 14-9 (TB) 1979—Falcons, 17-14 (A) 1981—Buccaneers, 24-23 (TB) 1984—Buccaneers, 23-6 (TB) 1986—Falcons, 23-20 (TB) ÓT 1987—Buccaneers, 48-10 (TB) 1988—Falcons, 17-10 (A) 1990—Buccaneers, 23-17 (TB) 1991—Falcons, 43-7 (A) 1992—Falcons, 35-7 (TB) 1993—Buccaneers, 31-24 (A) 1994—Falcons, 34-13 (A) 1995—Falcons, 24-21 (TB) 1997—Buccaneers, 31-10 (A) 1999—Buccaneers, 19-10 (TB) 2000-Buccaneers, 27-14 (A) 2002—Buccaneers, 20-6 (A) Buccaneers, 34-10 (TB) -Buccaneers, 31-10 (A) Falcons, 30-28 (TB) 2004—Falcons, 24-14 (A) Buccaneers, 27-0 (TB) –Buccaneers, 30-27 (A) Buccaneers, 27-24 (TB) OT 2006—Falcons, 14-3 (A) Falcons, 17-6 (TB) 2007—Buccaneers, 31-7 (A) Buccaneers, 37-3 (TB) 2008—Buccaneers, 24-9 (TB) Falcons, 13-10 (A) OT -Falcons, 20-17 (À) Falcons, 20-10 (TB) 2010—Falcons, 27-21 (Å) Falcons, 28-24 (TB) -Buccaneers, 16-13 (TB) Falcons, 45-24 (A) 2012—Falcons, 24-23 (TB) Buccaneers, 22-17 (A) 2013—Falcons, 31-23 (A) Buccaneers, 41-28 (TB) 2014-Falcons, 56-14 (A) Falcons, 27-17 (TB) -Buccaneers, 23-20 (A) OT Buccaneers, 23-19 (TB) 2016—Buccaneers, 31-24 (A) Falcons, 43-28 (TB) 2017—Falcons, 34-20 (A) Falcons, 24-21 (TB) 2018—Falcons, 34-29 (A) Falcons, 34-32 (TB) -Buccaneers, 35-22 (A)

1972—Falcons, 20-10 (A) 1976—Oilers, 20-14 (H) 1978—Falcons, 20-14 (A) 1981—Falcons, 31-27 (H) 1984—Falcons, 42-10 (A) 1987—Oilers, 37-33 (H) 1990—Falcons, 47-27 (A) 1993-Oilers, 33-17 (H) 1996—Oilers, 23-13 (A) 1999-Titans, 30-17 (T 2003—Titans, 38-31 (A) 2007—Titans, 20-13 (T 2011—Falcons, 23-17 (A) 2015—Falcons, 10-7 (T) 2019—Titans, 24-10 (A) (RS Pts.—Falcons 341, Titans 337) \*Franchise in Houston prior to 1997; known as Oilers prior to 1999 ATLANTÁ vs. \*WASHINGTON RS: Commanders lead series, 16-10-1; PS: Commanders lead series, 1-0 1966—Redskins, 33-20 (W) 1965—REUSKIIIS, 33-20 (W) 1967—Tie, 20-20 (A) 1969—Redskins, 27-20 (W) 1972—Redskins, 24-13 (W) 1975—Redskins, 30-27 (A) 1977—Redskins, 10-6 (W) 1978—Falcons, 20-17 (A) 1979—Redskins, 16-7 (A) 1980—Falcons, 10-6 (A) 1983—Redskins, 37-21 (W) 1984—Redskins, 27-14 (W) 1985—Redskins, 44-10 (A) 1987—Falcons, 21-20 (A) 1989-Redskins, 31-30 (A) 1991—Redskins, 56-17 (W) \*\*Redskins, 24-7 (W) 1992-Redskins, 24-17 (W) 1993-Redskins, 30-17 (W) 1994—Falcons, 27-20 (W) 2003—Redskins, 33-31 (A) 2006—Falcons, 24-14 (W) 2009—Falcons, 31-17 (A) 2012—Falcons, 24-17 (W) 2012—Falcons, 24-17 (w), 2013—Falcons, 27-26 (A) 2015—Falcons, 25-19 (A) OT 2018—Falcons, 38-14 (W) 2021—Washington, 34-30 (A) 2022—Commanders, 19-13 (W) (RS Pts.—Commanders 665, Falcons 560) (PS Pts.—Commanders 24, Falcons 7) \*\*Franchise known as Redskins prior to 2020; known as Washington Football Team prior to 2022 \*\*NFC Divisional Playoff BALTIMORE vs. ARIZONA RS: Ravens lead series, 5-2; See Arizona vs. Baltimore

BALTIMORE vs. ATLANTA RS: Ravens lead series, 5-2; See Atlanta vs. Baltimore BALTIMORE vs. BUFFALO RS: Ravens lead series, 6-4: PS: Bills lead series, 1-0 1999-Bills, 13-10 (Balt) 2004—Ravens, 20-6 (Balt) 2006—Ravens, 19-7 (Balt) 2007—Bills, 19-14 (Buf) 2010—Ravens, 37-34 (Balt) OT 2013-Bills, 23-20 (Buf) 2016—Ravens, 13-7 (Balt) 2018—Ravens, 47-3 (Balt) 2019—Ravens, 24-17 (Buf) 2020—\*Bills, 17-3 (Buf) 2022—Bills, 23-20 (Balt) \*AFC Divisional Playoff (RS Pts.—Ravens 224, Bills 152) (PS Pts.—Bills 17, Ravens 3)



2004—Seahawks, 28-26 (S)



Falcons, 28-22 (TB) OT-Buccaneers, 31-27 (A)

Buccaneers, 44-27 (TB) -Buccaneers, 48-25 (TB)

Buccaneers, 30-17 (A)

(RS Pts.—Buccaneers 1,361, Falcons 1,286)

-Buccaneers, 21-15 (TB) Falcons, 30-17 (A)

ATLANTA vs. \*TENNESSEE RS: Titans lead series, 8-7



BALTIMORE vs. CAROLINA
RS: Panthers lead series, 4-3 1996—Panthers, 27-16 (C)
1996—Panthers, 27-16 (C) 2002—Panthers, 10-7 (C) 2006—Panthers, 23-21 (B) 2010—Ravens, 37-13 (C)
2006—Panthers, 23-21 (B)
2010—Ravens, 37-13 (C)
2014—Ravells, 30-10 (b) 2018—Panthers 36-21 (C)
2010—Ravens, 37-13 (C) 2014—Ravens, 38-10 (B) 2018—Panthers, 36-21 (C) 2022—Ravens, 13-3 (B)
(RS Pts.—Ravens 153, Pantners 122)
BALTIMORE vs. CHICAGO RS: Bears lead series, 4-3
1998—Bears, 24-3 (C)
1998—Bears, 24-3 (C) 2001—Ravens, 17-6 (B)
2005—Bears, 10-6 (C) 2009—Ravens, 31-7 (C) 2013—Bears, 23-20 (C) OT 2017—Bears, 27-24 (B) OT 2021—Ravens, 16-13 (C)
2013—Bears, 23-20 (C) OT
2017—Bears, 27-24 (B) OT
2021—Ravens, 16-13 (C)
(RS Pts.—Ravens 117, Bears 110) BALTIMORE vs. CINCINNATI
RS: Ravens lead series, 28-26
PS: Bengals lead series, 1-0
1996—Bengals, 24-21 (B) Bengals, 21-14 (C)
1997—Ravens, 23-10 (B)
Bengals, 16-14 (C)
1998—Ravens, 31-24 (B) Ravens, 20-13 (C)
1999—Ravens, 34-31 (C)
Ravens, 22-0 (B)
2000—Ravens, 37-0 (B) Ravens, 27-7 (C)
2001—Bengals, 21-10 (C)
Ravens, 16-0 (B)
2002—Ravens, 38-27 (B) Ravens, 27-23 (C)
l 2003—Bengals, 34-26 (C)
Kaveiis, 31-13 (D)
2004—Ravens, 23-9 (C) Bengals, 27-26 (B)
Bengals, 27-26 (B) 2005—Bengals, 21-9 (B)
Bengals, 42-29 (C) 2006—Ravens, 26-20 (B)
Bengals, 13-7 (C)
2007—Bengals, 27-20 (C) Bengals, 21-7 (B)
2008—Ravens, 17-10 (B)
Ravens, 34-3 (C) 2009—Bengals, 17-14 (B)
2009—Bengals, 17-14 (B)
Bengals, 17-7 (C) 2010—Bengals, 15-10 (C)
Ravens, 13-7 (B)
2011—Ravens, 31-24 (B)
Ravens, 24-16 (Ć) 2012—Ravens, 44-13 (B)
Bengals, 23-17 (C)
2013—Ravens, 20-17 (B) OT Bengals, 34-17 (C)
2014—Bengals, 23-16 (B)
Bendals 27-24 (C)
2015—Bengals, 28-24 (B) Bengals, 24-16 (C)
Bengals, 24-16 (C) 2016—Ravens, 19-14 (B)
Bengals, 27-10 (C)
2017—Ravens, 20-0 (C) Bengals, 31-27 (B)
Bengals, 31-27 (B) 2018—Bengals, 34-23 (C)
Ravens, 24-21 (B) 2019—Ravens, 23-17 (B)
Ravens, 49-13 (C)
2020—Ravens, 27-3 (B)
Ravens, 38-3 (C) 2021—Bengals, 41-17 (B)
Bengals, 41-21 (C)
2022—Ravens, 19-17 (B)
Bengals, 27-16 (C) *Bengals, 24-17 (C)
J = · · · · · · · · · ·

RAI TIMORE VS CAROLINA

(RS Pts.—Ravens 1,199, Bengals 1,031) (PS Pts.—Bengals 24, Ravens 17) \*AFC Wild Card Playoff BALTIMORE vs. CLEVELAND RS: Ravens lead series, 35-13 1999-Ravens, 17-10 (B) Ravens, 41-9 (C) 2000—Ravens, 12-0 (C) Ravens, 44-7 (B) 2001—Browns, 24-14 (C) Browns, 27-17 (B) 2002-Ravens, 26-21 (C) Browns, 14-13 (B) -Ravens, 33-13 (È) Ravens, 35-0 (C) –Browns, 20-3 (Ċ) Ravens, 27-13 (B) -Ravens, 16-3 (B) Browns, 20-16 (C) -Ravens, 15-14 (Č) Ravens, 27-17 (B) Browns, 27-13 (C) Browns, 33-30 (B) OT -Ravens, 28-10 (B) Ravens, 37-27 (C) 2009-Ravens, 34-3 (B) Ravens, 16-0 (C) 2010-Ravens, 24-17 (B) Ravens, 20-10 (C) 2011—Ravens, 24-10 (C) Ravens, 20-14 (B) 2012—Ravens, 23-16 (B) Ravens, 25-15 (Ć) 2013-Ravens, 14-6 (B) Browns, 24-18 (C) –Ravens, 23-21 (Č) Ravens, 20-10 (B) 2015-Browns, 33-30 (B) OT Ravens, 33-27 (C) 2016—Ravens, 25-20 (C) Ravens, 28-7 (B) 2017—Ravens, 24-10 (B) Ravens, 27-10 (C) 2018-Browns, 12-9 (C) ÓT Ravens, 26-24 (B) 2019—Browns, 40-25 (B) Ravens, 31-15 (C) 2020—Ravens, 38-6 (B) Ravens, 47-42 (C) 2021—Ravens, 16-10 (B) Browns, 24-22 (C) 2022—Ravens, 23-20 (B) Browns, 13-3 (C) (RS Pts.—Ravens 1,132, Browns 768) BALTIMORE vs. DALLAS RS: Ravens lead series, 5-1 2000-Ravens, 27-0 (B) 2004—Ravens, 30-10 (B) 2008—Ravens, 33-24 (D) 2012-Ravens, 31-29 (B) 2016—Cowboys, 27-17 (D) 2020-Ravens, 34-17 (B) (RS Pts.—Ravens 172, Cowboys 107) BALTIMORE vs. DENVER RS: Ravens lead series, 8-6; PS: Ravens lead series, 2-0 1996—Broncos, 45-34 (D) 2000—\*Ravens, 21-3 (B) 2001—Ravens, 20-13 (D) 2002—Ravens, 34-23 (B) 2003—Ravens, 26-6 (B) 2005-Broncos, 12-10 (D) 2006—Broncos, 13-3 (D) 2009-Ravens, 30-7 (B) 2010-Ravens, 31-17 (B) 2012-Broncos, 34-17 (B) \*\*Ravens, 38-35 (D) 2 OT

2018-Ravens, 27-14 (B) 2021—Ravens, 23-7 (D) 2022-Ravens, 10-9 (B) (RS Pts.—Ravens 305, Broncos 268) (PS Pts.—Ravens 59, Broncos 38) \*AFC Wild Card Playoff \*\*AFC Divisional Playofi BALTIMORE vs. DÉTROIT RS: Ravens lead series, 5-1 1998—Ravens, 19-10 (B) 2005—Lions, 35-17 (D) 2009—Ravens, 48-3 (B) 2013—Ravens, 18-16 (D) 2017—Ravens, 44-20 (B) 2021—Ravens, 19-17 (D) (RS Pts.—Ravens 165, Lions 101) BALTIMORE vs. GREEN BAY RS: Packers lead series, 5-2 1998-Packers, 28-10 (GB) 2001-Packers, 31-23 (GB) 2005-Ravens, 48-3 (B) 2009-Packers, 27-14 (GB) 2013-Packers, 19-17 (B) 2017-Ravens, 23-0 (GB) 2021—Packers, 31-30 (B) (RS Pts.—Ravens 165, Packers 139) BALTIMORE vs. HOUSTON RS: Ravens lead series, 9-2; PS: Ravens lead series, 1-0 2002—Ravens, 23-19 (H) 2005—Ravens, 16-15 (B) 2008—Ravens, 41-13 (H) 2010—Ravens, 34-28 (H) OT 2011—Ravens, 29-14 (B) \*Ravens, 20-13 (B) 2012—Texans, 43-13 (H) 2013—Ravens, 30-9 (B) 2014—Texans, 25-13 (H) 2017-Ravens, 23-16 (B) 2019—Ravens, 41-7 (B) 2020-Ravens, 33-16 (H) (RS Pts.—Ravens 296, Texans 205) (PS Pts.—Ravens 20, Texans 13) \*AFC Divisional Playoff BALTIMORE vs. INDIANAPOLIS RS: Colts lead series, 8-6; PS: Colts lead series, 2-1 1996—Colts, 26-21 (l) 1998—Ravens, 38-31 (B) 2001—Ravens, 39-27 (B) 2002—Colts, 22-20 (l) 2004—Colts, 20-10 (I) 2005—Colts, 24-7 (B) 2006—\*Colts, 15-6 (B) 2007—Colts, 44-20 (B) 2008-Colts, 31-3 (I) 2009-Colts, 17-15 (B) \*Colts, 20-3 (I) 2011—Ravens, 24-10 (B) 2012—\*\*Ravens, 24-9 (B) 2014-Colts, 20-13 (I) 2017—Ravens, 23-16 (B) 2020—Ravens, 24-10 (I) 2021—Ravens, 31-25 (B) OT (RS Pts.—Colts 323, Ravens 288) (PS Pts.—Colts 44, Ravens 33) \*AFC Divisional Plavoff \*\*AFC Wild Card Playoff BALTIMORE vs. JACKSONVILLE RS: Jaguars lead series, 13-10 1996—Jaguars, 30-27 (J) Jaguars, 28-25 (B) OT 1997—Jaguars, 28-27 (B) Jaguars, 29-27 (J) 1998-Jaguars, 24-10 (J) Jaguars, 45-19 (B) Jaguars, 6-3 (J) Jăguars, 30-23 (B) 2000-Ravens, 39-36 (B)



2013-Broncos, 49-27 (D)

2015-Broncos, 19-13 (D)



Ravens, 15-10 (J)
2001—Ravens, 18-17 (B)
2001—Ravens, 18-17 (B) Ravens, 24-21 (J)
2002—Ravens, 17-10 (B) 2003—Ravens, 24-17 (B)
2003—Ravens, 24-17 (B)
2005—Jaguars, 30-3 (J) 2008—Ravens, 27-7 (B) 2011—Jaguars, 12-7 (J) 2014—Ravens, 20-12 (B)
2008—Ravens, 27-7 (B)
2011—Jayuais, 12-7 (J) 2014—Payons 20-12 (R)
2014—Ravens, 20-12 (B) 2015— Januars, 22-20 (B)
2016—Ravens, 19-17 (J)
2015—Jaguars, 22-20 (B) 2016—Ravens, 19-17 (J) 2017—Jaguars, 44-7 (London) 2020—Ravens, 40-14 (B) 2022—Jaguars, 28-27 (J)
2020—Ravens, 40-14 (B)
2022—Jaguars, 28-27 (J)
(RS Pts.—Jaguars 517, Ravens 468) BALTIMORE vs. KANSAS CITY
RS: Chiefs lead series, 7-4; PS: Ravens lead series, 1-0
1999—Chiefs 35-8 (B)
1999—Chiefs, 35-8 (B) 2003—Chiefs, 17-10 (B) 2004—Chiefs, 27-24 (B) 2006—Ravens, 20-10 (KC)
2004—Chiefs, 27-24 (B)
2006—Ravens, 20-10 (KC)
2009—Ravens, 38-24 (B)
2010—*Ravens, 30-7 (KC)
2012—Ravens, 9-6 (KC)
2015—Clilets, 34-14 (B) 2019 Chiefe 27 24 (VC) OT
2010—Chiefs, 27-24 (KC) 01 2019—Chiefs, 33-28 (KC)
2020—Chiefs, 34-20 (B)
2009—Ravens, 38-24 (B) 2010—"Ravens, 30-7 (KC) 2012—Ravens, 9-6 (KC) 2015—Chiefs, 34-14 (B) 2018—Chiefs, 27-24 (KC) OT 2019—Chiefs, 33-28 (KC) 2020—Chiefs, 34-20 (B) 2021—Ravens, 36-35 (B)
(RS Pts.—Chiefs 282, Ravens 231) (PS Pts.—Ravens 30, Chiefs 7)
(PS Pts.—Ravens 30, Chiefs 7)
*AFC Wild Card Playoff
BALTIMORE vs. **LAS VEGAS
RS: Ravens lead series, 8-4; PS: Ravens lead series, 1-0
1996—Ravens 19-14 (B)
1996—Ravens, 19-14 (B) 1998—Ravens, 13-10 (B)
2000—Ravens, 16-3 (O) 2003—Raiders, 20-12 (O) 2006—Ravens, 28-6 (B) 2008—Ravens, 29-10 (B)
2003—Raiders, 20-12 (O)
2006—Ravens, 28-6 (B)
2008—Ravens, 29-10 (B)
2009—Ravens, 21-13 (U) 2012 Payons 55 20 (P)
2012—Ravens, 55-20 (b) 2015—Raiders, 37-33 (O)
2016—Raiders, 28-27 (B)
2008—Ravens, 24-10 (B) 2009—Ravens, 21-13 (O) 2012—Ravens, 55-20 (B) 2015—Raiders, 37-33 (O) 2016—Raiders, 28-27 (B) 2017—Ravens, 30-17 (O) 2018—Ravens, 34-17 (B) 2021—Raiders, 33-27 (LV) OT (PS Pts.—Ravens, 32, Paiders, 225)
2018—Ravens, 34-17 (B)
2021—Raiders, 33-27 (LV) OT
(RS Pts.—Ravens 328, Raiders 225) (PS Pts.—Ravens 16, Raiders 3)
(PS Pts.—Ravens 16, Raiders 3)
*AFC Championship **Franchise in Oakland from 1996-2019
BALTIMORE vs. *L.A. CHARGERS
RS: Ravens lead series, 8-5;
PS: Chargers lead series, 1-0
1997—Chargers, 21-17 (SD) 1998—Chargers, 14-13 (SD) 2000—Ravens, 24-3 (B)
1998—Chargers, 14-13 (SD)
2000—Ravens, 24-3 (B)
2003—Ravens, 24-10 (SD) 2006—Ravens, 16-13 (B)
2007—Chargers, 32-14 (SD)
2007—Chargers, 32-14 (SD) 2009—Ravens, 31-26 (SD) 2011—Chargers, 34-14 (SD) 2012—Ravens, 16-13 (SD) OT 2014—Chargers, 34-33 (B) 2015—Ravens, 29-26 (B) 2018—Ravens, 22-10 (LA)
2011—Chargers, 34-14 (SD)
2012—Ravens, 16-13 (SD) OT
2014—Chargers, 34-33 (B)
2015—Ravens, 29-26 (B)
**Chargers, 23-17 (B)
2021—Ravens, 34-6 (B)
(RS Pts.—Ravens 287, Chargers 242)
(RS Pts.—Ravens 287, Chargers 242) (PS Pts.—Chargers 23, Ravens 17)
*Franchise in San Diego from 1961-2016
**AFC Wild Card Playoff
BALTIMORE vs. *L.A. RAMS
RS: Ravens lead series, 5-3
1996—Ravens, 37-31 (B) OT 1999—Rams, 27-10 (StL)

```
ALL-TIME TEAM
 2003—Rams, 33-22 (StL)
 2007—Ravens, 22-3 (B)
 2011—Ravens, 37-7 (StL)
 2015—Ravens, 16-13 (B)
 2019-Ravens, 45-6 (LA)
 2021—Rams, 20-19 (B)
 (RS Pts.—Ravens 208, Rams 140)
  *Franchise in St. Louis from 1995-2015
 BALTIMORE vs. MIAMI
 RS: Series tied, 8-8;
 PS: Ravens lead series, 2-0
PS: Ravens lead series, 2-0
1997—Dolphins, 24-13 (B)
2000—Dolphins, 19-6 (M)
2001—*Ravens, 20-3 (M)
2002—Dolphins, 26-7 (M)
2003—Dolphins, 9-6 (M) OT
 2004-Ravens, 30-23 (B)
 2007-Dolphins, 22-16 (M) OT
 2008-Ravens, 27-13 (M)
              *Ravens, 27-9 (M)
 2010—Ravens, 26-10 (B)
 2013—Ravens, 26-23 (M)
 2014—Ravens, 28-13 (M)
2015—Dolphins, 15-13 (M)
2016—Ravens, 38-6 (B)
2017—Ravens, 40-0 (B)
2019—Ravens, 59-10 (M)
2021—Dolphins, 22-10 (M)
2022—Dolphins, 42-38 (B)
(RS Pts.—Ravens 383, Dolphins 277)
(PS Pts.—Ravens 47, Dolphins 12)
*AFC Wild Card Playoff
BALTIMORE vs. MINNESOTA
RS: Ravens lead series, 4-3 1998—Vikings, 38-28 (B) 2001—Ravens, 19-3 (B) 2005—Ravens, 30-23 (B) 2009—Vikings, 32-31 (M)
 2009—Vikings, 33-31 (M)
2013-Ravens, 29-26 (B)
 2017—Vikings, 24-16 (M)
2021—Ravens, 34-31 (B) OT (RS Pts.—Ravens 187, Vikings 178)
 BALTIMORE vs. NEW ENGLAND
 RS: Patriots lead series, 9-3;
 PS: Series tied, 2-2
1996—Patriots, 46-38 (B)
1999—Patriots, 20-3 (NE)
1999—Patriots, 20-3 (NE)
2004—Patriots, 24-3 (NE)
2007—Patriots, 27-24 (B)
2009—Patriots, 27-21 (NE)
"Ravens, 33-14 (NE)
2010—Patriots, 23-20 (NE)
2012—Ravens, 31-30 (B)
"Ravens, 31-30 (RE)
2013—Patriots, 41-7 (B)
2014—***Patriots, 35-31 (NE)
2016—Patriots, 30-23 (NE)
2019—Ravens, 37-20 (B)
 2019-Ravens, 37-20 (B)
 2020-Patriots, 23-17 (NE)
 2022—Ravens, 37-26 (NE)
 (RS Pts.—Patriots 337, Ravens 261)
(PS Pts.—Ravens 112, Patriots 85)
  *AFC Wild Card Playoff
 **AFC Championship
***AFC Divisional Playoff
 BALTIMORE vs. NEW ORLEANS
 RS: Ravens lead series, 6-2
1996—Ravens, 17-10 (B)
1999—Ravens, 17-10 (B)
1999—Ravens, 31-8 (B)
2002—Saints, 37-25 (B)
2006—Ravens, 35-22 (NO)
2010—Ravens, 30-24 (B)
2010—Raveris, 30-24 (B)
2014—Ravens, 34-27 (NO)
2018—Saints, 24-23 (B)
2022—Ravens, 27-13 (NO)
 (RS Pts.-Ravens 222, Saints 165)
```

VS.	TEAM	RESU
<b>RAITII</b>	MORE vs. N.Y.	GIANTS
RS: Ra	ivens lead serie	es. 4-3:
PS: Ra	ivens lead serie	es, 1-0
1997—	Ravens, 24-23	(NY)
2000—	Ravens, 24-23 *Ravens, 34-7 Ravens, 37-14	(Tampa)
2004-	-Ravens, 37-14	(B)
2008-	Giants, 30-10   Ravens, 33-14 Giants, 27-23   Ravens, 27-13 Giants, 24-20	(ŇÝ)
2012-	-Ravens, 33-14	(B)
2016—	-Giants, 27-23	(ŇÝ)
2020-	Ravens, 27-13	(B)
2022-	-Giants, 24-20	(ŇÝ)
(RS Pt	s.—Ravens 17	4. Giants 145)
(PS Pt	s.—Ravens 17 s.—Ravens 34,	Giants 7)
*Super	Bowl XXXV	
BALTII	MORE vs. N.Y.	JETS
RS: Ra	ivens lead serie	es. 10-2
1997—	Lets 19-16 (N)	Y) OT
1998—	-Jets, 19-16 (N' -Ravens, 24-10	(NY)
2000—	-Ravens, 24-10 -Ravens, 34-20 -Ravens, 20-17 -Ravens, 20-13 -Ravens, 10-9 -Ravens, 34-17 -Ravens, 19-3 -Jets, 24-16 -Jets, 24-16 -Ravens, 42-21 -Ravens, 24-9	(B)
2000	Payons 20.17	(NIV) OT
2004-	Davone 12 2 /	(N1) O1
2003-	Davone 20 12	(D)
2007-	Payone 10.0	(D)
2010-	-Ravells, 10-9 (	(D)
2011—	Ravens, 34-17	(B)
2013-	-Ravens, 19-3 (	(B)
2010-	-Jels, 24-16 (N	Y)
2019-	-Ravens, 42-21	(B)
2022—	-Ravens, 24-9 (	(NY)
BALTII	MORE vs. PHI	LADELPHIA
RS: Ra	ivens lead serie	es, 3-2-1
1997—	Tie, 10-10 (B)	OT
2004—	-Eagles, 15-10	(P)
2008-	-Tie, 10-10 (B) -Eagles, 15-10 -Ravens, 36-7 ( -Eagles, 24-23	(B)
2012-	-Eagles, 24-23	(P)
2016-	-Ravens, 27-26 -Ravens, 30-28	(B)
2020-	-Ravens, 30-28	(P)
(RS Pt	s.—Ravens 13	6, Eagles 110)
BALTII	MORE vs. PIT	<b>ISBURGH</b>
RS: St	eelers lead seri	es. 30-24:
PS: Ste	eelers lead seri	es, 3-1
1996-	-Steelers, 31-1.	/ (P)
	Ravens, 31-1	7 (B)
1997-	Steelers, 42-34	4 (B)
	Steelers, 37-0	(P)
1998-	Steelers, 20-13	3 (B)
	Steelers, 16-6 Steelers, 23-20	(P)
1999-	Steelers, 23-20	) (B)
	Ravens, 31-2 Ravens, 16-0 (	4 (P)
2000-	Ravens 16-0 (	P)
2000	Steelers 9-6	(B)
2001_	Steelers, 9-6 Ravens, 13-10	(P)
2001	Steelers, 26-2	(I ) (I (B)
	*Steelers, 27-	10 (D)
2002—	-Steelers, 31-18	R (B)
2002-	Stoolore 24.2	) (D) )1 (D)
2002	Steelers, 34-3 Steelers, 34-15 Ravens, 13-1	(P)
2003—	-Steelers, 34-13	) (P) (D) OT
2004	Ravens, 13-1	0 (B) O I
0005	Steelers, 20-7 Steelers, 20-19	(P)
2005—	-Steelers, 20-19	7 (P)
0001	Ravens, 16-1 -Ravens, 27-0 (	ว (R) ก I
2006—	-Ravens, 27-0 (	(B)
	Ravens, 31-7	(P)
2007—	-Steelers, 38-7	(P)
	Ravens, 31-7 Steelers, 38-7 Ravens, 27-2 Steelers, 23-20 Steelers, 13-9	1 (B)
2008-	-Steelers, 23-20	) (P) OT
	Steelers, 13-9	(B)
	Siecicis, 23	-14 (F)
2009-	-Kavens, 20-1 <i>1</i>	(B) O1
	Steelers, 23-2	20 (P)
2010—	-Ravens, 17-14	(P)
	Steelers, 13-1	Ò (B)
	Steelers, 13-1 *Steelers, 31-	24 (P)
2011—	Ravens, 35-7 (	'R) ` ′

Ravens, 23-20 (P) 2012—Ravens, 13-10 (P)

Steelers, 23-20 (B)





2013-Steelers, 19-16 (P) Ravens, 22-20 (B) 2014-Ravens, 26-6 (B) Steelers, 43-23 (P) \*\*\*Ravens, 30-17 (P) 2015—Ravens, 23-20 (P) OT Ravens, 20-17 (B) 2016—Ravens, 21-14 (B) Steelers, 31-27 (P) 2017—Steelers, 26-9 (B) Steelers, 39-38 (P) 2018—Ravens, 26-14 (P) Steelers, 23-16 (B) 2019—Ravens, 26-23 (P) OT Ravens, 28-10 (B) 2020—Steelers, 28-24 (B) Steelers, 19-14 (P) 2021—Steelers, 20-19 (P) Steelers, 16-13 (B) OT 2022-Ravens, 16-14 (P) Steelers, 16-13 (B) (RS Pts.—Steelers 1,077, Ravens 1,056) (PS Pts.—Steelers 98, Ravens 78) \*AFC Divisional Playoff \*\*AFC Championship \*\*\*AFC Wild Card Playoff BALTIMORE vs. SAN FRANCISCO RS: Ravens lead series, 4-2; PS: Ravens lead series, 1-0 PS: Ravens lead series, 1-0 1996—49ers, 38-20 (SF) 2003—Ravens, 44-6 (B) 2007—Ravens, 9-7 (SF) 2011—Ravens, 16-6 (B) 2012—'Ravens, 34-31 (New Orleans) 2015—49ers, 25-20 (SF) 2019—Ravens, 20-17 (B) (RS Pts.—Ravens 129, 49ers 99) (PS Pts.—Ravens 34, 49ers 31) "Super Bowl XLVII BALTIMORE vs. SEATTLE RS: Series tied, 3-3 RS: Series tied, 3-3 1997—Ravens, 31-24 (B) 2003-Ravens, 44-41 (B) OT 2007—Seahawks, 27-6 (S) 2011—Seahawks, 22-17 (Ś) 2015-Seahawks, 35-6 (B) 2019—Ravens, 30-16 (S) (RS Pts.—Seahawks 165, Ravens 134) BALTIMORE vs. TAMPA BAY RS: Ravens lead series, 5-2 2001—Buccaneers, 22-10 (TB) 2002—Buccaneers, 25-0 (B) 2002—Buccaneers, 25-0 (B) 2006—Ravens, 27-0 (TB) 2010—Ravens, 17-10 (B) 2014—Ravens, 48-17 (TB) 2018—Ravens, 20-12 (B) 2022—Ravens, 27-22 (TB) (RS Pts.—Ravens 149, Buccaneers 108) BALTIMORE vs. \*TENNESSEE PS. Titans least series 11.10: RS: Titans lead series, 11-10; PS: Ravens lead series, 3-2 1996-Oilers, 29-13 (H) Oilers, 24-21 (B) 1997—Ravens, 36-10 (T) Ravens, 21-19 (B) 1998-Oilers, 12-8 (B) Oilers, 16-14 (T) 1999—Titans, 14-11 (T) Ravens, 41-14 (B) 2000—Titans, 14-6 (B) 2000— litans, 14-6 (B)
Ravens, 24-23 (T)
"Ravens, 24-10 (T)
2001—Ravens, 26-7 (B)
Ravens, 16-10 (T)
2002—Ravens, 13-12 (B)
2003—""Titans, 20-17 (B)
2005— Titans, 25-10 (T)

2008-Titans, 13-10 (B) \*\*Ravens, 13-10 (T) 2011-Titans, 26-13 (T) 2014—Ravens, 21-7 (B) 2017-Titans, 23-20 (T) 2018—Ravens, 21-0 (T) 2019—\*\*Titans, 28-12 (B) 2020—Titans, 30-24 (B) OT \*\*\*Ravens, 20-13 (T) (RS Pts.—Ravens 396, Titans 354) (PS Pts.—Ravens 86, Titans 81) \*Franchise in Houston prior to 1997; known as Oilers prior to 1999 \*\*AFC Divisional Playoff \*\*\*AFC Wild Card Playoff BALTIMORE vs. \*WASHINGTON RS: Ravens lead series, 4-3 1997-Ravens, 20-17 (W) 2000—Redskins, 10-3 (W) 2004—Ravens, 17-10 (W) 2008-Ravens, 24-10 (B) 2012—Redskins, 31-28 (W) OT 2016—Redskins, 16-10 (B) 2020—Ravens, 31-17 (W) (RS Pts.—Ravens 133, Commanders 111) \*Franchise known as Redskins prior to 2020; known as Washington Football Team prior to 2022 BUFFALO vs. ARIZONA RS: Bills lead series, 7-5; See Arizona vs. Buffalo **BUFFALO vs. ATLANTA** 

RS: Falcons lead series, 7-6; See Atlanta vs. Buffalo
BUFFALO vs. BALTIMORE RS: Ravens lead series, 6-4; PS: Bills lead series, 1-0; See Baltimore vs. Buffalo BUFFALO vs. CAROLINA RS: Bills lead series, 6-2 1995-Bills, 31-9 (B) 1998—Bills, 30-14 (C) 2001-Bills, 25-24 (B) 2005—Panthers, 13-9 (B) 2009-Bills, 20-9 (C) 2013-Bills, 24-23 (B) 2017—Panthers, 9-3 (C) 2021—Bills, 31-14 (B) (RS Pts.—Bills 173, Panthers 115) BUFFALO vs. CHICAGO RS: Bears lead series, 8-6 RS: Bears lead series, 8-6 1970—Bears, 31-13 (C) 1974—Bills, 16-6 (B) 1979—Bears, 7-0 (B) 1988—Bears, 24-3 (C) 1991—Bills, 35-20 (B) 1994—Bears, 20-13 (C) 1997—Bears, 20-3 (C) 2000—Bills, 20-3 (B) 2002—Bills, 33-27 (B) OT

2006—Bears, 40-7 (C) 2010—Bears, 22-19 (Toronto) 2014-Bills, 23-20 (C) OT 2018-Bears, 41-9 (B) 2022—Bills, 35-13 (C) (RS Pts.—Bears 294, Bills 229) BUFFALO vs. CINCINNATI RS: Bills lead series, 17-13; PS: Bengals lead series, 3-0 PS: Bengals lead series, 3-0 1968—Bengals, 34-23 (C) 1969—Bills, 16-13 (B) 1970—Bengals, 43-14 (B) 1973—Bengals, 16-13 (B) 1975—Bengals, 33-24 (C) 1978—Bills, 5-0 (B) 1979—Bills, 51-24 (B) 1980—Bills, 14-0 (C) 1981—Bengals, 27-24 (C) OT \*Bengals, 28-21 (C)

1983-Bills, 10-6 (C) 1984—Bengals, 52-21 (C) 1985—Bengals, 23-17 (B) 1986—Bengals, 36-33 (C) OT 1988—Bengals, 35-21 (C) \*\*Bengals, 21-10 (C) 1989—Bills, 24-7 (B) 1991—Bills, 35-16 (B) 1991—Bills, 33-16 (B) 1996—Bills, 31-17 (B) 1998—Bills, 33-20 (C) 2002—Bills, 27-9 (B) 2003—Bills, 22-16 (B) OT 2004—Bills, 33-17 (C) 2005—Bills, 37-27 (C) 2007—Bills, 33-21 (B) 2010—Bills, 49-31 (C) 2011—Bengals, 23-20 (C) 2013—Bengals, 27-24 (B) OT 2013—Bengals, 27-24 (B) 01 2015—Bengals, 34-21 (B) 2016—Bills, 16-12 (C) 2017—Bengals, 20-16 (C) 2019—Bills, 21-17 (B) 2022—\*\*\*Bengals, 27-10 (B) (RS Pts.—Bills 728, Bengals 656) (PS Pts.—Bengals 76, Bills 41) \*AFC Divisional Playoff \*\*AFC Championship \*\*\*AFC Wild Card Playoff BUFFALO vs. CLEVÉLAND RS: Browns lead series, 12-10; PS: Browns lead series, 1-0 PS: Browns lead series, I 1972—Browns, 27-10 (C) 1974—Bills, 15-10 (C) 1977—Browns, 27-16 (B) 1978—Browns, 41-20 (C) 1981—Bills, 22-13 (B) 1984—Browns, 13-10 (B)

1985—Browns, 17-7 (C) 1986—Browns, 21-17 (B) 1986—Browns, 21-17 (B) 1987—Browns, 27-21 (C) 1989—\*Browns, 34-30 (C) 1990—Bills, 42-0 (C) 1995—Bills, 22-19 (C) 2004—Bills, 37-7 (B) 2007—Browns, 8-0 (C) 2008-Browns, 29-27 (B) 2009—Browns, 6-3 (B) 2010-Bills, 13-6 (B) 2012—Bills, 24-14 (C) 2013—Browns, 37-24 (C) 2014—Bills, 26-10 (B) 2016—Bills, 33-13 (B) 2019—Browns, 19-16 (C) 2022—Bills, 31-23 (Detroit)

(RS Pts.—Bills 436, Browns 387) (PS Pts.—Browns 34, Bills 30) \*AFC Divisional Playoff BUFFALO vs. DALLAS RS: Cowboys lead series, 6-5; PS: Cowboys lead series, 2-0 1971—Cowboys, 49-37 (B) 1976—Cowboys, 17-10 (D) 1981—Cowboys, 27-14 (D) 1984—Bills, 14-3 (B)

1992—\*Cowboys, 52-17 (Pasadena) 1993—Bills, 13-10 (D) \*\*Cowboys, 30-13 (Atlanta) 1996—Bills, 10-7 (B) 2003—Cowboys, 10-6 (D) 2007—Cowboys, 25-24 (B) 2011—Cowboys, 44-7 (D) 2015—Bills, 16-6 (B) 2019—Bills, 26-15 (D) (RS Pts.—Cowboys 213, Bills 177) (PS Pts.—Cowboys 82, Bills 30) "Stipper Boys XXVIII

'Super Bowl XXVII \*\*Super Bowl XXVIII



2006-Ravens, 27-26 (T)



BUFFALO vs. DENVER
RS: Bills lead series, 22-16-1; PS: Bills lead series, 1-0
PS: BIIIS lead series, I-U
1960—Broncos, 27-21 (B)
Tie, 38-38 (D) 1961—Broncos, 22-10 (B)
Bills, 23-10 (D)
1962—Broncos, 23-20 (B)
Bills, 45-38 (D) 1963—Bills, 30-28 (D)
1963—Bills, 30-28 (Ď)
Bills, 27-17 (É) 1964—Bills, 30-13 (B)
1964—Bills, 30-13 (B)
Bills, 30-19 (D) 1965—Bills, 30-15 (D)
1905—Bills, 30-15 (D)
Bills, 31-13 (B) 1966—Bills, 38-21 (B) 1967—Bills, 17-16 (D)
1967—Bills, 17-16 (D)
Broncos, 21-20 (B)
1968—Broncos, 34-32 (D)
1969—Bills, 41-28 (B)
1967—Bills, 17-16 (D) Broncos, 21-20 (B) 1968—Broncos, 21-20 (B) 1969—Bills, 41-28 (B) 1970—Broncos, 25-10 (B) 1975—Bills, 38-14 (B) 1977—Broncos, 26-6 (D) 1979—Broncos, 19-16 (B) 1981—Bills, 97 (B) 1984—Broncos, 37-7 (B) 1984—Broncos, 28-14 (B) 1989—Broncos, 28-14 (B) 1990—Bills, 21-14 (B) 1990—Bills, 27-20 (B) 1991—Bills, 27-20 (B) 1992—Bills, 27-20 (B) 1995—Broncos, 22-7 (D) 1997—Broncos, 28-23 (D) 2005—Broncos, 28-17 (B)
1975—Bills, 38-14 (B)
19//—Broncos, 26-6 (D)
19/9—Broncos, 19-16 (B)
1981—BillS, 9-7 (B)
1904—DIUILUS, 37-7 (D) 1007—Rille 21-14 (R)
1989—Broncos 28-14 (B)
1990—Bills, 29-28 (B)
1991—*Bills, 10-7 (B)
1992—Bills, 27-17 (B)
1994—Bills, 27-20 (B)
1995—Broncos, 22-7 (D)
1997—Broncos, 23-20 (B) OT
2002—Broncos, 28-23 (D)
2005—BIORCOS, 28-17 (B) 2007 Propose 15 14 (P)
2007—BIORCOS, 13-14 (B) 2009 Bills 20 22 (D)
2000—Bills, 30-23 (D) 2011—Rills 40-14 (R)
2002—Broncos, 28-23 (D) 2005—Broncos, 28-17 (B) 2007—Broncos, 15-14 (B) 2008—Bills, 30-23 (D) 2011—Bills, 40-14 (B) 2014—Broncos, 24-17 (D) 2017—Bills, 26-16 (B) 2019—Bills, 20-3 (B) 2020—Bills, 48-19 (D) (RS PIs —Bills, 949 Broncos 833)
2017—Bills. 26-16 (B)
2019—Bills, 20-3 (B)
2020—Bills, 48-19 (Ď)
(RS Pts.—Bills 949, Broncos 833) (PS Pts.—Bills 10, Broncos 7)
(PS Pts.—Bills 10, Broncos 7)
*AFC Championship
BUFFALO vs. DETROIT
RS: Bills lead series, 7-4-1
1972—Tie, 21-21 (B) 1976—Lions, 27-14 (D) 1979—Bills, 20-17 (D)
1979—Rills 20-17 (D)
1991—Lions, 17-14 (B) OT
1994—Lions, 35-21 (D)
1997—Bills, 22-13 (B)
2002—Bills, 24-17 (B)
2006—Lions, 20-17 (D)
1919—Bills, 20-17 (D) 1991—Lions, 17-14 (B) OT 1994—Lions, 35-21 (D) 1997—Bills, 22-13 (B) 2002—Bills, 24-17 (B) 2006—Lions, 20-17 (D) 2010—Bills, 14-12 (B) 2014—Bills, 14-13 (B) 2022—Bills, 28-25 (D) (RS Pts.—Lions 231, Bills 226)
2014—Bills, 17-14 (D)
2018—Bills, 14-13 (B)
2022—BillS, 28-23 (D) (DS Dts - Lions 221 Bills 226)
(RS Pts.—Lions 231, Bills 226) BUFFALO vs. GREEN BAY RS: Bills lead series, 9-5
RS: Rills lead series 9-5
1974—Bills, 27-7 (GB)
1979—Bills, 19-12 (B)
1982—Packers, 33-21 (Mil)
1988—Bills, 28-0 (B)
1991—Bills, 34-24 (Mil)
1994—Bills 29-20 (B)
1997—Packers, 31-21 (GB)
2000—BillS 27-18 (B) 2002 - Dackors 10.0 (CP)
2002—Fackers, 10-0 (GD) 2006—Rills 24-10 (R)
2010—Packers 34-7 (GR)
2014—Bills, 21-13 (B)
2018—Packers, 22-0 (GB)
RS: Bills lead series, 9-5 1974—Bills, 27-17 (GB) 1979—Bills, 19-12 (B) 1982—Packers, 33-21 (Mil) 1988—Bills, 28-0 (B) 1991—Bills, 34-24 (Mil) 1994—Bills, 34-24 (Mil) 1994—Bills 29-20 (B) 1997—Packers, 31-21 (GB) 2000—Bills 27-18 (B) 2002—Packers, 10-0 (GB) 2006—Bills, 24-10 (B) 2010—Packers, 34-7 (GB) 2014—Bills, 21-13 (B) 2018—Packers, 22-0 (GB) 2022—Bills, 27-17 (B) (RS Pts.—Bills 285, Packers 251)
(RS Pts.—Bills 285, Packers 251)

BUFFALO vs. HOUSTON RS: Series tied, 5-5; PS: Texans lead series, 1-0 2002—Bills, 31-24 (H) 2003—Texans, 12-10 (B) 2005—Bills, 22-7 (B) 2006—Bills, 24-21 (H)
2009—Texans, 31-10 (B) 2012—Texans, 21-9 (H) 2014—Texans, 23-17 (H) 2015—Bills, 30-21 (B)
2018—Texans, 20-13 (H) 2019—*Texans, 22-19 (H) OT 2021—Bills, 40-0 (B)
(RS Pts.—Bills 206, Texans 180) (PS Pts.—Texans 22, Bills 19) *AFC Wild Card Playoff
BUFFALO vs. *INDIANAPOLIS RS: Bills lead series, 37-33-1; PS: Bills lead series, 1-0 1970—Tie, 17-17 (Balt)
Colts, 20-14 (Buff) 1971—Colts, 43-0 (Buff)
Colts, 24-0 (Balt) 1972—Colts, 17-0 (Buff) Colts, 35-7 (Balt)
1973—Bills, 31-13 (Buff) Bills, 24-17 (Balt) 1974—Bills, 27-14 (Balt)
Bills, 6-0 (Buff) 1975—Bills, 38-31 (Balt)
Colts, 42-35 (Buff) 1976—Colts, 31-13 (Buff) Colts, 58-20 (Balt)
Colts, 58-20 (Baft) 1977—Colts, 17-14 (Balt) Colts, 31-13 (Buff) 1978—Bills, 24-17 (Buff)
Bills, 21-14 (Balt) 1979—Bills, 31-13 (Balt)
Colts, 14-13 (Buff) 1980—Colts, 17-12 (Buff) Colts, 28-24 (Balt)
1981—Bills, 35-3 (Balt) Bills, 23-17 (Buff)
Rills 30-7 (Balt)
1984—Colts, 31-17 (I) Bills, 21-15 (Buff)
Bills, 21-9 (Buff) 1986—Bills, 24-13 (Buff)
Colts, 24-14 (I) 1987—Colts, 47-6 (Buff) Bills, 27-3 (I) 1988—Bills, 34-23 (Buff)
1988—Bills, 34-23 (Buff) Colts, 17-14 (I)
Colts, 17-14 (I) 1989—Colts, 37-14 (I) 1989—Colts, 37-14 (I) Bills, 30-7 (Buff) 1990—Bills, 26-10 (Buff)
1991—Bills, 42-6 (Buff)
Bills, 35-7 (I) 1992—Bills, 38-0 (Buff) Colts, 16-13 (I) OT
1993—Bills, 23-9 (Buff) Bills, 30-10 (I) 1994—Colts, 27-17 (Buff)
Colts, 10-9 (l) 1995—Bills, 20-14 (Buff)
Bills, 16-10 (I) 1996—Bills, 16-13 (Buff) OT Colts, 13-10 (I) OT
1997—Bills, 37-35 (Buff) Bills, 9-6 (I)
1998—Bills, 31-24 (I) Bills, 34-11 (Buff) 1999—Colts, 31-14 (I)
_

Bills, 31-6 (Buff) 2000—Colts, 18-16 (Buff)
2000—Colts 18-16 (Buff)
Colts, 44-20 (I)
2001 C-4- 42 27 (1)
2001—Colts, 42-26 (I)
Colts, 30-14 (Buff) 2003—Colts, 17-14 (Buff) 2006—Colts, 17-16 (I) 2009—Bills, 30-7 (Buff) 2012—Colts, 20-13 (I) 2015—Bills, 27-14 (Buff) 2017—Bills, 13-7 (Buff) OT 2018—Colts 37-5 (I)
2006 Colts 17-16 (I)
2000—C0113, 17-10 (1)
2009—Bills, 30-7 (Buπ)
2012—Colts, 20-13 (I)
2015—Rills 27-14 (Ruff)
2017 Bills 12 7 (Buff) OT
2017—DIIIS, 13-7 (DUII) UT
2018—Colts, 37-5 (I) 2020—**Bills, 27-24 (Buff) 2021—Colts, 41-15 (Buff)
2020—**Bills, 27-24 (Buff)
2021—Colts 41-15 (Buff)
(RS Pts.—Bills 1,450, Colts 1,397)
(RS Pts.—Dills 1,430, Cuits 1,341)
(PS Pts.—Bills 27, Colts 24)
*Franchise in Baltimore prior to 1984 **AFC Wild Card Playoff
**AFC Wild Card Playoff
DUEEN ON INCKCOMMULE
BUFFALO vs. JACKSONVILLE
RS: Bills lead series, 9-7;
PS: Jaguars lead series, 2-0
1996* lanuars 30-27 (R)
1007 Jaguara 20 14 (D)
1771—Jaguais, 20-14 (B)
1998—Bills, 17-16 (B)
2001—Bills, 13-10 (J)
RS. bills lead series, 9-7.0 1996— Jaguars, 18-7.0 1996— Jaguars, 30-27 (B) 1997— Jaguars, 20-14 (B) 1998—Bills, 17-16 (B) 2001—Bills, 13-10 (J) 2003—Bills, 38-17 (J) 2004—Jaguars, 13-10 (B) 2006—Bills, 27-24 (B) 2007—Jaguars, 36-14 (J) 2008—Bills, 20-16 (J) 2019—Jaguars, 18-15 (J) 2010—Jaguars, 36-26 (B) 2012—Bills, 34-18 (B) 2013—Bills, 27-20 (J) 2015—Jaguars, 34-31 (London) 2016—Bills, 28-21 (B) 2017—'Jaguars, 10-3 (J) 2018—Bills, 24-21 (B)
2000 Dillo, 00 17 (J)
2004—Jaguais, 13-10 (B)
2006—Bills, 27-24 (B)
2007—Jaguars, 36-14 (J)
2008 Bills 20.16 (1)
2000—Dill3, 20-10 (J)
2009—Jaguars, 18-15 (J)
2010—Jaguars, 36-26 (B)
2012—Bills, 34-18 (B)
2013Bills_27_20 (I)
2015—Dills, 27-20 (J)
2015—Jaguais, 34-31 (London)
2016—Bills, 28-21 (B)
2017—*Jaguars, 10-3 (J)
2018—Rills 24-21 (R)
2010 Dill3, 24 21 (D)
2021—Jaguars, 9-6 (J)
(RS Pts.—Bills 344, Jaguars 329)
(RS Pts.—Bills 344, Jaguars 329)
(RS Pts.—Bills 344, Jaguars 329) (PS Pts.—Jaguars 40, Bills 30)
(RS Pts.—Bills 344, Jaguars 329) (PS Pts.—Jaguars 40, Bills 30) *AFC Wild Card Playoff
(RS Pts.—Bills 344, Jaguars 329) (PS Pts.—Jaguars 40, Bills 30) "AFC Wild Card Playoff BUFFALO vs. "KANSAS CITY
(RS Pts.—Bills 344, Jaguars 329) (PS Pts.—Jaguars 40, Bills 30) "AFC Wild Card Playoff BUFFALO vs. "KANSAS CITY
(RS Pts.—Bills 344, Jaguars 329) (PS Pts.—Jaguars 40, Bills 30) "AFC Wild Card Playoff BUFFALO vs. "KANSAS CITY RS: Bills lead series, 26-21-1;
(RS Pts.—Bills 344, Jaguars 329) (PS Pts.—Jaguars 40, Bills 30)  *AFC Wild Card Playoff  BUFFALO vs. *KANSAS CITY  RS: Bills lead series, 26-21-1;  PS: Chiefs lead series, 3-2
(RS Pts.—Bills 344, Jaguars 329) (PS Pts.—Jaguars 40, Bills 30)  *AFC Wild Card Playoff  BUFFALO vs. *KANSAS CITY  RS: Bills lead series, 26-21-1;  PS: Chiefs lead series, 3-2
(RS Pts.—Jaguars 40, Bills 344, Jaguars 329) (PS Pts.—Jaguars 40, Bills 30)  "AFC Wild Card Playoff BUFFALO vs. "KANSAS CITY RS: Bills lead series, 26-21-1; PS: Chiefs lead series, 3-2 1960—Texans, 45-28 (B) Texans, 24-7 (D)
(RS Pts.—Bills 344, Jaguars 329) (PS Pts.—Jaguars 40, Bills 30)  *AFC Wild Card Playoff  BUFFALO vs. *KANSAS CITY  RS: Bills lead series, 26-21-1;  PS: Chiefs lead series, 3-2
2021—Jayuals, 9-6 (J) (RS Pts.—Bills 344, Jaguars 329) (PS Pts.—Jaguars 40, Bills 30) "AFC Wild Card Playoff BUFFALO vs. "KANSAS CITY RS: Bills lead series, 26-21-1; PS: Chiefs lead series, 3-2 1960—Texans, 45-28 (B) Texans, 24-7 (D) 1961—Bills, 27-24 (B)
2021—Jayudas, 9-6 (J) (RS Pts.—Bills 344, Jaguars 329) (PS Pts.—Jaguars 40, Bills 30)  *AFC Wild Card Playoff  BUFFALO vs. "KANSAS CITY RS: Bills lead series, 26-21-1; PS: Chiefs lead series, 26-21-1; PS: Chiefs lead series, 2-2  1960—Texans, 45-28 (B)  Texans, 24-7 (D)  1961—Bills, 27-24 (B)  Bills, 30-20 (D)
2021—Jayudas, 9-6 (J) (RS Pts.—Bills 344, Jaguars 329) (PS Pts.—Jaguars 40, Bills 30)  *AFC Wild Card Playoff BUFFALO vs. *KANSAS CITY RS: Bills lead series, 26-21-1; PS: Chiefs lead series, 3-2 1960—Texans, 45-28 (B) Texans, 24-7 (D) 1961—Bills, 27-24 (B) Bills, 30-20 (D) 1962—Texans, 41-21 (D)
2021—Jayubalis, 9-6 (J) (RS Pts.—Bills 344, Jaguars 329) (PS Pts.—Jaguars 40, Bills 30)  *AFC Wild Card Playoff  BUFFALO vs. "KANSAS CITY RS: Bills lead series, 26-21-1; PS: Chiefs lead series, 3-2 1960—Texans, 45-28 (B)  Texans, 24-7 (D) 1961—Bills, 27-24 (B)  Bills, 30-20 (D) 1962—Texans, 41-21 (D) Bills, 23-14 (B)
2021—Jayudas, 9-6 (J) (RS Pts.—Bills 344, Jaguars 329) (PS Pts.—Jaguars 40, Bills 30) "AFC Wild Card Playoff BUFFALO vs. "KANSAS CITY RS: Bills lead series, 26-21-1; PS: Chiefs lead series, 3-2 1960—Texans, 45-28 (B) Texans, 24-7 (D) 1961—Bills, 27-24 (B) Bills, 30-20 (D) 1962—Texans, 41-21 (D) Bills, 23-14 (B) 1963—Tie 27-27 (R)
2021—Jayudas, 9-6 (J) (RS Pts.—Bills 344, Jaguars 329) (PS Pts.—Jaguars 40, Bills 30) "AFC Wild Card Playoff BUFFALO vs. "KANSAS CITY RS: Bills lead series, 26-21-1; PS: Chiefs lead series, 3-2 1960—Texans, 45-28 (B) Texans, 24-7 (D) 1961—Bills, 27-24 (B) Bills, 30-20 (D) 1962—Texans, 41-21 (D) Bills, 23-14 (B) 1963—Tie 27-27 (R)
2021—Jayudas, 9-6 (J) (RS Pts.—Bills 344, Jaguars 329) (PS Pts.—Jaguars 40, Bills 30) "AFC Wild Card Playoff BUFFALO vs. "KANSAS CITY RS: Bills lead series, 26-21-1; PS: Chiefs lead series, 3-2 1960—Texans, 45-28 (B) Texans, 24-7 (D) 1961—Bills, 27-24 (B) Bills, 30-20 (D) 1962—Texans, 41-21 (D) Bills, 23-14 (B) 1963—Tie 27-27 (R)
2021—Jayudas, 9-6 (J) (RS Pts.—Bills 344, Jaguars 329) (PS Pts.—Jaguars 40, Bills 30)  *AFC Wild Card Playoff  BUFFALO vs. "KANSAS CITY RS: Bills lead series, 26-21-1; PS: Chiefs lead series, 26-21-1; PS: Chiefs lead series, 3-2 1960—Texans, 45-28 (B) Texans, 24-7 (D) 1961—Bills, 27-24 (B) Bills, 30-20 (D) 1962—Texans, 41-21 (D) Bills, 23-14 (B) 1963—Tie, 27-27 (B) Bills, 35-26 (KC) 1964—Bills, 34-17 (B)
2021—Jayudas, 9-6 (J) (RS Pts.—Bills 344, Jaguars 329) (PS Pts.—Jaguars 40, Bills 30)  *AFC Wild Card Playoff  BUFFALO vs. "KANSAS CITY RS: Bills lead series, 26-21-1; PS: Chiefs lead series, 26-21-1; PS: Chiefs lead series, 3-2 1960—Texans, 45-28 (B) Texans, 24-7 (D) 1961—Bills, 27-24 (B) Bills, 30-20 (D) 1962—Texans, 41-21 (D) Bills, 23-14 (B) 1963—Tie, 27-27 (B) Bills, 33-26 (KC) 1964—Bills, 34-17 (B) Bills, 35-22 (KC)
2021—Jayudas, 9-6 (J) (RS Pts.—Bills 344, Jaguars 329) (PS Pts.—Jaguars 40, Bills 30)  *AFC Wild Card Playoff  BUFFALO vs. "KANSAS CITY RS: Bills lead series, 26-21-1; PS: Chiefs lead series, 26-21-1; PS: Chiefs lead series, 3-2 1960—Texans, 45-28 (B) Texans, 24-7 (D) 1961—Bills, 27-24 (B) Bills, 30-20 (D) 1962—Texans, 41-21 (D) Bills, 23-14 (B) 1963—Tie, 27-27 (B) Bills, 33-26 (KC) 1964—Bills, 34-17 (B) Bills, 35-22 (KC)
2021—Jayudas, 9-6 (J) (RS Pts.—Bills 344, Jaguars 329) (PS Pts.—Jaguars 40, Bills 30)  *AFC Wild Card Playoff  BUFFALO vs. "KANSAS CITY RS: Bills lead series, 26-21-1; PS: Chiefs lead series, 26-21-1; PS: Chiefs lead series, 3-2 1960—Texans, 45-28 (B) Texans, 24-7 (D) 1961—Bills, 27-24 (B) Bills, 30-20 (D) 1962—Texans, 41-21 (D) Bills, 23-14 (B) 1963—Tie, 27-27 (B) Bills, 33-26 (KC) 1964—Bills, 34-17 (B) Bills, 35-22 (KC)
2021—Jayudas, 9-6 (J) (RS Pts.—Bills 344, Jaguars 329) (PS Pts.—Jaguars 40, Bills 30) 'AFC Wild Card Playoff BUFFALO vs. 'KANSAS CITY RS: Bills lead series, 26-21-1; PS: Chiefs lead series, 3-2 1960—Texans, 45-28 (B) Texans, 24-7 (D) 1961—Bills, 27-24 (B) Bills, 30-20 (D) 1962—Texans, 41-21 (D) Bills, 23-14 (B) 1963—Tie, 27-27 (B) Bills, 35-26 (KC) 1964—Bills, 34-17 (B) Bills, 35-22 (KC) 1965—Bills, 23-7 (KC) Bills, 34-25 (B)
2021—Jayudas, 9-6 (J) (RS Pts.—Bills 344, Jaguars 329) (PS Pts.—Jaguars 40, Bills 30)  *AFC Wild Card Playoff  BUFFAL Ovs. "KANSAS CITY RS: Bills lead series, 26-21-1; PS: Chiefs lead series, 26-21-1; PS: Chiefs lead series, 3-2 1960—Texans, 45-28 (B) Texans, 27-24 (B) Bills, 27-24 (B) Bills, 30-20 (D) 1962—Texans, 41-21 (D) Bills, 23-14 (B) 1963—Tie, 27-27 (B) Bills, 35-26 (KC) 1964—Bills, 34-17 (B) Bills, 35-22 (KC) 1965—Bills, 23-7 (KC) Bills, 34-25 (B) 1966—Chiefs, 42-20 (B)
2021—Jayudas, 9-6 (J) (RS Pts.—Bills 344, Jaguars 329) (PS Pts.—Bills 344, Jaguars 329) (PS Pts.—Jaguars 40, Bills 30)  *AFC Wild Card Playoff  BUFFALO vs. "KANSAS CITY RS: Bills lead series, 26-21-1; PS: Chiefs lead series, 26-21-1; PS: Chiefs lead series, 3-2 1960—Texans, 45-28 (B) Texans, 24-7 (D) 1961—Bills, 27-24 (B) Bills, 30-20 (D) 1962—Texans, 41-21 (D) Bills, 30-20 (D) 1963—Tie, 27-27 (B) Bills, 33-14 (B) 1964—Bills, 34-17 (B) Bills, 35-26 (KC) 1965—Bills, 23-7 (KC) Bills, 34-25 (B) 1966—Chiefs, 42-20 (B) Bills, 29-14 (KC)
2021—Jayudas, 9-6 (J) (RS Pts.—Bills 344, Jaguars 329) (PS Pts.—Jaguars 40, Bills 30)  *AFC Wild Card Playoff BUFFALO vs. "KANSAS CITY RS: Bills lead series, 26-21-1; PS: Chiefs lead series, 3-2 1960—Texans, 45-28 (B) Texans, 24-7 (D) 1961—Bills, 27-24 (B) Bills, 30-20 (D) 1962—Texans, 41-21 (D) Bills, 23-14 (B) 1963—Tie, 27-27 (B) Bills, 35-26 (KC) 1964—Bills, 34-17 (B) Bills, 35-22 (KC) 1965—Bills, 23-7 (KC) Bills, 34-25 (B) 1966—Chiefs, 42-20 (B) Bills, 29-14 (KC) "*Chiefs, 31-7 (B)
2021—Jayudas, 9-6 (J) (RS Pts.—Bills 344, Jaguars 329) (PS Pts.—Jaguars 40, Bills 30)  *AFC Wild Card Playoff BUFFALO vs. "KANSAS CITY RS: Bills lead series, 26-21-1; PS: Chiefs lead series, 3-2 1960—Texans, 45-28 (B) Texans, 24-7 (D) 1961—Bills, 27-24 (B) Bills, 30-20 (D) 1962—Texans, 41-21 (D) Bills, 23-14 (B) 1963—Tie, 27-27 (B) Bills, 35-26 (KC) 1964—Bills, 34-17 (B) Bills, 35-22 (KC) 1965—Bills, 23-7 (KC) Bills, 34-25 (B) 1966—Chiefs, 42-20 (B) Bills, 29-14 (KC) "*Chiefs, 31-7 (B)
2021—Jayudra, 9-6 (J) (RS Pts.—Bills 344, Jaguars 329) (PS Pts.—Bills 344, Jaguars 329) (PS Pts.—Jaguars 40, Bills 30) "AFC Wild Card Playoff BUFFALO vs. "KANSAS CITY RS: Bills lead series, 26-21-1; PS: Chiefs lead series, 3-2 1960—Texans, 45-28 (B) Texans, 27-24 (B) Bills, 30-20 (D) 1962—Texans, 41-21 (D) Bills, 23-14 (B) 1963—Tie, 27-27 (B) Bills, 35-26 (KC) 1964—Bills, 34-17 (B) Bills, 35-22 (KC) 1965—Bills, 23-7 (KC) Bills, 34-25 (B) 1966—Chiefs, 42-20 (B) Bills, 34-25 (B) 1966—Chiefs, 42-20 (B) Bills, 37-7 (B) 1967—Chiefs, 23-13 (KC)
2021—Jayudra, 9-6 (J) (RS Pts.—Bills 344, Jaguars 329) (PS Pts.—Jaguars 40, Bills 30)  *AFC Wild Card Playoff  BUFFALO vs. "KANSAS CITY RS: Bills lead series, 26-21-1; PS: Chiefs lead series, 3-2 1960—Texans, 45-28 (B)
2021—Jayudra, 9-6 (J) (RS Pts.—Bills 344, Jaguars 329) (PS Pts.—Jaguars 40, Bills 30)  *AFC Wild Card Playoff BUFFALO vs. *KANSAS CITY RS: Bills lead series, 26-21-1; PS: Chiefs lead series, 3-2 1960—Texans, 45-28 (B)
2021—Jayudra, 9-6 (J) (RS Pts.—Bills 344, Jaguars 329) (PS Pts.—Jaguars 40, Bills 30)  *AFC Wild Card Playoff BUFFALO vs. *KANSAS CITY RS: Bills lead series, 26-21-1; PS: Chiefs lead series, 3-2 1960—Texans, 45-28 (B)
2021—Jayudas, 9-6 (J) (RS Pts.—Bills 344, Jaguars 329) (PS Pts.—Bills 344, Jaguars 329) (PS Pts.—Jaguars 40, Bills 30)  *AFC Wild Card Playoff  RS: Bills lead series, 26-21-1; PS: Chiefs lead series, 26-21-1; PS: Chiefs lead series, 26-21-1; PS: Chiefs lead series, 3-2 1960—Texans, 45-28 (B) Texans, 24-7 (D) 1961—Bills, 27-24 (B) Bills, 30-20 (D) 1962—Texans, 41-21 (D) Bills, 30-20 (D) 1964—Bills, 32-14 (B) 1964—Bills, 34-17 (B) Bills, 35-26 (KC) 1965—Bills, 23-7 (KC) Bills, 34-25 (B) 1966—Chiefs, 22-20 (B) Bills, 29-14 (KC) **Chiefs, 31-7 (B) 1967—Chiefs, 23-13 (KC) 1968—Chiefs, 29-7 (B) Chiefs, 22-19 (KC)
2021—Jayudas, 9-6 (J) (RS Pts.—Bills 344, Jaguars 329) (PS Pts.—Bills 344, Jaguars 329) (PS Pts.—Jaguars 40, Bills 30)  *AFC Wild Card Playoff  RS: Bills lead series, 26-21-1; PS: Chiefs lead series, 26-21-1; PS: Chiefs lead series, 26-21-1; PS: Chiefs lead series, 3-2 1960—Texans, 45-28 (B) Texans, 24-7 (D) 1961—Bills, 27-24 (B) Bills, 30-20 (D) 1962—Texans, 41-21 (D) Bills, 30-20 (D) 1964—Bills, 32-14 (B) 1964—Bills, 34-17 (B) Bills, 35-26 (KC) 1965—Bills, 23-7 (KC) Bills, 34-25 (B) 1966—Chiefs, 22-20 (B) Bills, 29-14 (KC) **Chiefs, 31-7 (B) 1967—Chiefs, 23-13 (KC) 1968—Chiefs, 29-7 (B) Chiefs, 22-19 (KC)
2021—Jayudas, 9-6 (J) (RS Pts.—Bills 344, Jaguars 329) (PS Pts.—Bills 344, Jaguars 329) (PS Pts.—Jaguars 40, Bills 30)  *AFC Wild Card Playoff  RS: Bills lead series, 26-21-1; PS: Chiefs lead series, 26-21-1; PS: Chiefs lead series, 26-21-1; PS: Chiefs lead series, 3-2 1960—Texans, 45-28 (B) Texans, 24-7 (D) 1961—Bills, 27-24 (B) Bills, 30-20 (D) 1962—Texans, 41-21 (D) Bills, 30-20 (D) 1964—Bills, 32-14 (B) 1964—Bills, 34-17 (B) Bills, 35-26 (KC) 1965—Bills, 23-7 (KC) Bills, 34-25 (B) 1966—Chiefs, 22-20 (B) Bills, 29-14 (KC) **Chiefs, 31-7 (B) 1967—Chiefs, 23-13 (KC) 1968—Chiefs, 29-7 (B) Chiefs, 22-19 (KC)
2021—Jayudas, 9-6 (J) (RS Pts.—Bills 344, Jaguars 329) (PS Pts.—Bills 344, Jaguars 329) (PS Pts.—Jaguars 40, Bills 30)  *AFC Wild Card Playoff  RS: Bills lead series, 26-21-1; PS: Chiefs lead series, 26-21-1; PS: Chiefs lead series, 26-21-1; PS: Chiefs lead series, 3-2 1960—Texans, 45-28 (B) Texans, 24-7 (D) 1961—Bills, 27-24 (B) Bills, 30-20 (D) 1962—Texans, 41-21 (D) Bills, 30-20 (D) 1964—Bills, 32-14 (B) 1964—Bills, 34-17 (B) Bills, 35-26 (KC) 1965—Bills, 23-7 (KC) Bills, 34-25 (B) 1966—Chiefs, 22-20 (B) Bills, 29-14 (KC) **Chiefs, 31-7 (B) 1967—Chiefs, 23-13 (KC) 1968—Chiefs, 29-7 (B) Chiefs, 22-19 (KC)
2021—Jayudas, 9-6 U) (RS Pts.—Bills 344, Jaguars 329) (PS Pts.—Bills 344, Jaguars 329) (PS Pts.—Jaguars 40, Bills 30) 'AFC Wild Card Playoff BUFFALO vs. 'KANSAS CITY RS: Bills lead series, 26-21-1; PS: Chiefs lead series, 3-2 1960—Texans, 45-28 (B) Texans, 27-24 (B) Bills, 30-20 (D) 1962—Texans, 41-21 (D) Bills, 23-14 (B) 1963—Tie, 27-27 (B) Bills, 35-26 (KC) 1964—Bills, 34-17 (B) Bills, 35-22 (KC) 1964—Bills, 23-7 (KC) Bills, 34-17 (B) Bills, 34-20 (B) Bills, 34-25 (B) 1966—Chiefs, 42-20 (B) Bills, 34-27 (KC) -**Chiefs, 31-7 (B) 1967—Chiefs, 23-13 (KC) 1968—Chiefs, 18-7 (B) 1969—Chiefs, 22-19 (KC) 1971—Chiefs, 22-9 (KC) 1973—Bills, 23-14 (B) 1976—Bills, 50-17 (B) 1978—Bills, 50-17 (B) 1978—Bills, 52-13 (B)
2021—Jayudas, 9-6 U) (RS Pts.—Bills 344, Jaguars 329) (PS Pts.—Bills 344, Jaguars 329) (PS Pts.—Jaguars 40, Bills 30) 'AFC Wild Card Playoff BUFFALO vs. 'KANSAS CITY RS: Bills lead series, 26-21-1; PS: Chiefs lead series, 3-2 1960—Texans, 45-28 (B) Texans, 27-24 (B) Bills, 30-20 (D) 1962—Texans, 41-21 (D) Bills, 23-14 (B) 1963—Tie, 27-27 (B) Bills, 35-26 (KC) 1964—Bills, 34-17 (B) Bills, 35-22 (KC) 1964—Bills, 23-7 (KC) Bills, 34-17 (B) Bills, 34-20 (B) Bills, 34-25 (B) 1966—Chiefs, 42-20 (B) Bills, 34-27 (KC) -**Chiefs, 31-7 (B) 1967—Chiefs, 23-13 (KC) 1968—Chiefs, 18-7 (B) 1969—Chiefs, 22-19 (KC) 1971—Chiefs, 22-9 (KC) 1973—Bills, 23-14 (B) 1976—Bills, 50-17 (B) 1978—Bills, 50-17 (B) 1978—Bills, 52-13 (B)
2021—Jayudas, 9-6 U) (RS Pts.—Bills 344, Jaguars 329) (PS Pts.—Bills 344, Jaguars 329) (PS Pts.—Jaguars 40, Bills 30) 'AFC Wild Card Playoff BUFFALO vs. 'KANSAS CITY RS: Bills lead series, 26-21-1; PS: Chiefs lead series, 3-2 1960—Texans, 45-28 (B) Texans, 27-24 (B) Bills, 30-20 (D) 1962—Texans, 41-21 (D) Bills, 23-14 (B) 1963—Tie, 27-27 (B) Bills, 35-26 (KC) 1964—Bills, 34-17 (B) Bills, 35-22 (KC) 1964—Bills, 23-7 (KC) Bills, 34-17 (B) Bills, 34-20 (B) Bills, 34-25 (B) 1966—Chiefs, 42-20 (B) Bills, 34-27 (KC) -**Chiefs, 31-7 (B) 1967—Chiefs, 23-13 (KC) 1968—Chiefs, 18-7 (B) 1969—Chiefs, 22-19 (KC) 1971—Chiefs, 22-9 (KC) 1973—Bills, 23-14 (B) 1976—Bills, 50-17 (B) 1978—Bills, 50-17 (B) 1978—Bills, 52-13 (B)
2021—Jayudas, 9-6 U) (RS Pts.—Bills 344, Jaguars 329) (PS Pts.—Bills 344, Jaguars 329) (PS Pts.—Jaguars 40, Bills 30) 'AFC Wild Card Playoff BUFFALO vs. 'KANSAS CITY RS: Bills lead series, 26-21-1; PS: Chiefs lead series, 3-2 1960—Texans, 45-28 (B) Texans, 27-24 (B) Bills, 30-20 (D) 1962—Texans, 41-21 (D) Bills, 23-14 (B) 1963—Tie, 27-27 (B) Bills, 35-26 (KC) 1964—Bills, 34-17 (B) Bills, 35-22 (KC) 1964—Bills, 23-7 (KC) Bills, 34-17 (B) Bills, 34-20 (B) Bills, 34-25 (B) 1966—Chiefs, 42-20 (B) Bills, 34-27 (KC) -**Chiefs, 31-7 (B) 1967—Chiefs, 23-13 (KC) 1968—Chiefs, 18-7 (B) 1969—Chiefs, 22-19 (KC) 1971—Chiefs, 22-9 (KC) 1973—Bills, 23-14 (B) 1976—Bills, 50-17 (B) 1978—Bills, 50-17 (B) 1978—Bills, 52-13 (B)
2021—Jayudas, 9-6 U) (RS Pts.—Bills 344, Jaguars 329) (PS Pts.—Bills 344, Jaguars 329) (PS Pts.—Jaguars 40, Bills 30) 'AFC Wild Card Playoff BUFFALO vs. 'KANSAS CITY RS: Bills lead series, 26-21-1; PS: Chiefs lead series, 3-2 1960—Texans, 45-28 (B) Texans, 27-24 (B) Bills, 30-20 (D) 1962—Texans, 41-21 (D) Bills, 23-14 (B) 1963—Tie, 27-27 (B) Bills, 35-26 (KC) 1964—Bills, 34-17 (B) Bills, 35-22 (KC) 1964—Bills, 23-7 (KC) Bills, 34-17 (B) Bills, 34-20 (B) Bills, 34-25 (B) 1966—Chiefs, 42-20 (B) Bills, 34-27 (KC) -**Chiefs, 31-7 (B) 1967—Chiefs, 23-13 (KC) 1968—Chiefs, 18-7 (B) 1969—Chiefs, 22-19 (KC) 1971—Chiefs, 22-9 (KC) 1973—Bills, 23-14 (B) 1976—Bills, 50-17 (B) 1978—Bills, 50-17 (B) 1978—Bills, 52-13 (B)
2021—Jayudas, 9-6 U) (RS Pts.—Bills 344, Jaguars 329) (PS Pts.—Bills 344, Jaguars 329) (PS Pts.—Jaguars 40, Bills 30) "AFC Wild Card Playoff BUFFALO vs. "KANSAS CITY RS: Bills lead series, 26-21-1; PS: Chiefs lead series, 26-21-1; PS: Chiefs lead series, 22- 1960—Texans, 45-28 (B) Texans, 22-17 (D) 1961—Bills, 27-24 (B) 1961—Bills, 30-20 (D) 1962—Texans, 41-21 (D) 1961—Bills, 30-20 (D) 1964—Bills, 32-14 (B) 1963—Tie, 27-27 (B) 1964—Bills, 34-17 (B) 1965—Bills, 35-26 (KC) 1965—Bills, 34-25 (B) 1966—Chiefs, 22-20 (KC) 1965—Chiefs, 31-7 (B) 1968—Chiefs, 18-7 (B) 1969—Chiefs, 22-9 (KC) 1971—Chiefs, 22-9 (KC) 1971—Chiefs, 22-9 (KC) 1971—Chiefs, 23-13 (B) 1976—Bills, 29-14 (B) 1976—Bills, 29-14 (B) 1976—Bills, 29-14 (B) 1978—Bills, 28-13 (B) Chiefs, 14-9 (B) 1988—Bills, 14-9 (B) 1983—Bills, 14-9 (B)
2021—Jayudas, 9-6 U) (RS Pts.—Bills 344, Jaguars 329) (PS Pts.—Bills 344, Jaguars 329) (PS Pts.—Jaguars 40, Bills 30) "AFC Wild Card Playoff BUFFALO vs. "KANSAS CITY RS: Bills lead series, 26-21-1; PS: Chiefs lead series, 26-21-1; PS: Chiefs lead series, 22- 1960—Texans, 45-28 (B) Texans, 22-17 (D) 1961—Bills, 27-24 (B) 1961—Bills, 30-20 (D) 1962—Texans, 41-21 (D) 1961—Bills, 30-20 (D) 1964—Bills, 32-14 (B) 1963—Tie, 27-27 (B) 1964—Bills, 34-17 (B) 1965—Bills, 35-26 (KC) 1965—Bills, 34-25 (B) 1966—Chiefs, 22-20 (KC) 1965—Chiefs, 31-7 (B) 1968—Chiefs, 18-7 (B) 1969—Chiefs, 22-9 (KC) 1971—Chiefs, 22-9 (KC) 1971—Chiefs, 22-9 (KC) 1971—Chiefs, 23-13 (B) 1976—Bills, 29-14 (B) 1976—Bills, 29-14 (B) 1976—Bills, 29-14 (B) 1978—Bills, 28-13 (B) Chiefs, 14-9 (B) 1988—Bills, 14-9 (B) 1983—Bills, 14-9 (B)
2021—Jayudas, 9-6 U) (RS Pts.—Bills 344, Jaguars 329) (PS Pts.—Bills 344, Jaguars 329) (PS Pts.—Jaguars 40, Bills 30) 'AFC Wild Card Playoff BUFFALO vs. 'KANSAS CITY RS: Bills lead series, 26-21-1; PS: Chiefs lead series, 26-21-1; PS: Chiefs lead series, 22- 1960—Texans, 45-28 (B) Texans, 24-7 (D) 1961—Bills, 27-24 (B) Bills, 30-20 (D) 1962—Texans, 41-21 (D) Bills, 23-14 (B) 1963—Tie, 27-27 (B) Bills, 35-26 (KC) 1964—Bills, 34-17 (B) Bills, 35-22 (KC) 1965—Bills, 23-17 (KC) Bills, 34-25 (B) 1966—Chiefs, 22-20 (B) Bills, 29-14 (KC) "Chiefs, 31-7 (B) 1968—Chiefs, 18-7 (B) 1969—Chiefs, 29-7 (B) Chiefs, 22-19 (KC) 1971—Chiefs, 22-9 (KC) 1971—Chiefs, 22-10 (KC) 1971—Chiefs, 21-10 (KC) 1971—Bills, 28-11 (B) 1976—Bills, 28-11 (B) 1978—Bills, 14-9 (KC) 1982—Bills, 14-9 (KC) 1982—Bills, 14-9 (KC) 1981—Bills, 14-10 (KC) 1981—Bills, 14-10 (KC) 1981—Bills, 14-10 (KC) 1981—Bills, 14-10 (KC) 1981—Bills, 14-10 (KC) 1981—Bills, 14-10 (KC) 1981—Bills, 17-14 (KC)
2021—Jayudas, 9-6 U) (RS Pts.—Bills 344, Jaguars 329) (PS Pts.—Bills 344, Jaguars 329) (PS Pts.—Jaguars 40, Bills 30) 'AFC Wild Card Playoff BUFFALO vs. 'KANSAS CITY RS: Bills lead series, 26-21-1; PS: Chiefs lead series, 3-2 1960—Texans, 45-28 (B)
2021—Jayudas, 9-6 U) (RS Pts.—Bills 344, Jaguars 329) (PS Pts.—Bills 344, Jaguars 329) (PS Pts.—Jaguars 40, Bills 30) "AFC Wild Card Playoff BUFFALO vs. "KANSAS CITY RS: Bills lead series, 26-21-1; PS: Chiefs lead series, 26-21-1; PS: Chiefs lead series, 22-1960—Texans, 45-28 (B) Texans, 24-7 (D) 1961—Bills, 27-24 (B) Bills, 30-20 (D) 1962—Texans, 41-21 (D) Bills, 30-20 (D) 1964—Bills, 32-14 (B) 1963—Tie, 27-27 (B) Bills, 35-26 (KC) 1964—Bills, 34-17 (B) Bills, 35-22 (KC) 1965—Bills, 23-7 (KC) Bills, 34-25 (B) 1966—Chiefs, 22-20 (B) Bills, 29-14 (KC) "Chiefs, 31-7 (B) 1969—Chiefs, 22-19 (KC) 1971—Chiefs, 22-9 (KC) 1971—Chiefs, 22-19 (KC) 1971—Chiefs, 22-19 (KC) 1973—Bills, 23-14 (B) 1976—Bills, 28-13 (B) Chiefs, 14-10 (KC) 1982—Bills, 14-9 (B) 1983—Bills, 14-9 (KC) 1986—Chiefs, 20-17 (B) Bills, 11-14 (KC) 1991—Chiefs, 33-6 (KC) ""Bills, 37-14 (B)
2021—Jayudas, 9-6 (J) (RS Pts.—Bills 344, Jaguars 329) (PS Pts.—Bills 344, Jaguars 329) (PS Pts.—Jaguars 40, Bills 30) 'AFC Wild Card Playoff BUFFALO vs. 'KANSAS CITY RS: Bills lead series, 26-21-1; PS: Chiefs lead series, 26-21-1; PS: Chiefs lead series, 22- 1960—Texans, 45-28 (B) Texans, 22-14 (B) Bills, 30-20 (D) 1962—Texans, 41-21 (D) Bills, 30-20 (D) 1964—Bills, 34-17 (B) Bills, 35-26 (KC) 1964—Bills, 34-17 (B) Bills, 35-22 (KC) 1965—Bills, 23-7 (KC) Bills, 34-25 (B) 1966—Chiefs, 22-19 (KC) 1968—Chiefs, 31-7 (B) 1968—Chiefs, 18-7 (B) 1969—Chiefs, 29-7 (B) Chiefs, 22-19 (KC) 1971—Chiefs, 29-1 (KC) 1971—Chiefs, 29-1 (KC) 1971—Bills, 28-14 (B) 1976—Bills, 28-17 (B) 1978—Bills, 14-9 (B) 1983—Bills, 14-9 (B) 1983—Bills, 14-9 (C) 1991—Chiefs, 30-17 (B) Bills, 17-14 (KC) 1991—Chiefs, 33-6 (KC) ***Bills, 37-14 (B) 1993—Chiefs, 23-7 (KC)
2021—Jayudas, 9-6 U) (RS Pts.—Bills 344, Jaguars 329) (PS Pts.—Bills 344, Jaguars 329) (PS Pts.—Jaguars 40, Bills 30) "AFC Wild Card Playoff BUFFALO vs. "KANSAS CITY RS: Bills lead series, 26-21-1; PS: Chiefs lead series, 26-21-1; PS: Chiefs lead series, 22-1960—Texans, 45-28 (B) Texans, 24-7 (D) 1961—Bills, 27-24 (B) Bills, 30-20 (D) 1962—Texans, 41-21 (D) Bills, 30-20 (D) 1964—Bills, 32-14 (B) 1963—Tie, 27-27 (B) Bills, 35-26 (KC) 1964—Bills, 34-17 (B) Bills, 35-22 (KC) 1965—Bills, 23-7 (KC) Bills, 34-25 (B) 1966—Chiefs, 22-20 (B) Bills, 29-14 (KC) "Chiefs, 31-7 (B) 1969—Chiefs, 22-19 (KC) 1971—Chiefs, 22-9 (KC) 1971—Chiefs, 22-19 (KC) 1971—Chiefs, 22-19 (KC) 1973—Bills, 23-14 (B) 1976—Bills, 28-13 (B) Chiefs, 14-10 (KC) 1982—Bills, 14-9 (B) 1983—Bills, 14-9 (KC) 1986—Chiefs, 20-17 (B) Bills, 11-14 (KC) 1991—Chiefs, 33-6 (KC) ""Bills, 37-14 (B)





1996-Bills, 20-9 (B) 1997—Chiefs, 22-16 (KC) 2000-Bills, 21-17 (KC) 2002—Chiefs, 17-16 (KC) 2003-Chiefs, 38-5 (KC) 2005—Bills, 14-3 (B) 2008—Bills, 54-31 (KC) 2009—Bills, 16-10 (KC) 2010—Chiefs, 13-10 (KC) OT 2011—Bills, 41-7 (KC) 2012—Bills, 35-17 (B) 2012—Bills, 35-17 (B) 2013—Chiefs, 23-13 (B) 2014—Chiefs, 17-13 (B) 2015—Chiefs, 30-22 (KC) 2017—Bills, 16-10 (KC) 2020—Chiefs, 26-17 (B) \*\*\*\*Chiefs, 38-24 (KC) 2021—Bills, 38-20 (KC) \*\*\*Chiefs, 42-36 (KC) OT 2022—Bills, 24-20 (KC) (RS Pts.—Bills 1,049, Chiefs 968) (PS Pts.—Chiefs 138, Bills 138) \*Franchise in Dallas prior to 1963 and known as Texans \*\*AFL Championship \*\*\*\*AFC Divisional Playoff
\*\*\*\*\*AFC Divisional Playoff
\*\*\*\*\*AFC Championship
BUFFALO vs. \*LAS VEGAS
RS: Raiders lead series, 21-19;
PS: Bills lead series, 2-0
1040 Pills 29 0 (9) 1960—Bills, 38-9 (B) Raiders, 20-7 (O) 1961—Raiders, 31-22 (B) Bills, 26-21 (O) 1962-Bills, 14-6 (B) Bills, 10-6 (O) 1963—Raiders, 35-17 (O) Bills, 12-0 (B) 1964—Bills, 23-20 (B) Raiders, 16-13 (O) 1965-Bills, 17-12 (B) Bills, 17-14 (O) 1966-Bills, 31-10 (O) 1967—Raiders, 24-20 (B) Raiders, 28-21 (O) 1968—Raiders, 48-6 (B) 1968—Raiders, 48-6 (B) Raiders, 13-10 (O) 1969—Raiders, 50-21 (O) 1972—Raiders, 28-16 (O) 1974—Bills, 21-20 (B) 1977—Raiders, 34-13 (O) 1980—Bills, 24-7 (B) 1980—Bills, 24-7 (B) 1983—Raiders, 27-24 (B) 1987—Raiders, 34-21 (LA) 1988—Bills, 37-21 (B) 1990—Bills, 38-24 (B) "\*Bills, 51-3 (B) 1991—Bills, 30-27 (LA) OT 1992-Raiders, 20-3 (LA) 1993—Raiders, 25-24 (B) \*\*\*Bills, 29-23 (B) 1998—Bills, 44-21 (B) 1999-Raiders, 20-14 (B) 2002—Raiders, 49-31 (B) 2004—Raiders, 13-10 (O) 2005-Raiders, 38-17 (O) 2008—Bills, 24-23 (B) 2011—Bills, 38-35 (B) 2014—Raiders, 26-24 (O) 2016—Raiders, 38-24 (O) 2017—Bills, 34-14 (B) 2020—Bills, 30-23 (LV) (RS Pts.—Raiders 930, Bills 866) (PS Pts.—Bills 80, Raiders 26) \*Franchise in Los Angeles from 1982-94 and in Oakland from 1960-81 and from 1995-2019 \*\*AFC Championship \*\*\*AFC Divisional Playoff

BUFFALO vs. \*L.A. CHARGERS RS: Chargers lead series, 24-11-2; PS: Bills lead series, 2-1 1960—Chargers, 24-10 (B) Bills, 32-3 (LA) 1961—Chargers, 19-11 (B) Chargers, 28-10 (SD) 1962—Bills, 35-10 (B) Bills, 40-20 (SD) -Chargers, 14-10 (SD) Chargers, 14-10 (SD)
Chargers, 23-13 (B)
1964—Bills, 30-3 (B)
Bills, 27-24 (SD)
\*\*Bills, 20-7 (B) 1965—Chargers, 34-3 (B) Tie, 20-20 (SD) \*Bills, 23-0 (SD) -Chargers, 27-7 (SD) Tie, 17-17 (B) 1967—Chargers, 37-17 (B) 1968—Chargers, 21-6 (B) 1969—Chargers, 45-6 (SD) 1971—Chargers, 20-3 (SD) 1973—Chargers, 34-7 (SD) 1976—Chargers, 34-13 (B) 1979—Chargers, 27-19 (SD) 1980—Bills, 26-24 (SD) \*\*\*Chargers, 20-14 (SD) 1981—Bills, 28-27 (SD) 1985—Chargers, 14-9 (B) Chargers, 14-9 (B)
Chargers, 40-7 (SD)
1998—Chargers, 16-14 (SD)
2000—Bills, 27-24 (B) OT
2001—Chargers, 27-24 (SD)
2002—Bills, 20-13 (B) 2005-Chargers, 48-10 (SD) 2006—Chargers, 24-21 (B) 2008—Bills, 23-14 (B) 2011—Chargers, 37-10 (SD) 2014—Chargers, 22-10 (B) 2017—Chargers, 54-24 (LA) 2018—Chargers, 31-20 (B) 2020-Bills, 27-17 (B) (RS Pts.—Chargers 916, Bills 636) (PS Pts.—Bills 57, Chargers 27) Franchise in San Diego from 1961-2016 \*\*AFL Championship \*\*\*AFC Divisional Playoff BUFFALO vs. \*L.A. RAMS RS: Bills lead series, 9-5 1970—Rams, 19-0 (B) 1974—Rams, 19-14 (LA) 1980—Bills, 10-7 (B) OT 1983—Rams, 41-17 (LA) 1989—Bills, 23-20 (B) 1992—Bills, 40-7 (B) 1995—Bills, 45-27 (StL) 1998—Rams, 34-33 (B) 2004-Bills, 37-17 (B) 2008-Bills, 31-14 (StL) 2012—Rams, 15-12 (B) 2016-Bills, 30-19 (LA) 2020—Bills, 35-32 (B) 2022—Bills, 31-10 (LA) (RS Pts.—Bills 358, Rams 281) Franchise in St. Louis from 1995-2015 BUFFALO vs. MIAMI RS: Dolphins lead series, 61-52-1; PS: Bills lead series, 4-1 1966—Bills, 58-24 (B) Bills, 29-0 (M) –Bills, 35-13 (B) 1967-Dolphins, 17-14 (M) -Tie, 14-14 (M)

Dolphins, 21-17 (B)

-Dolphins, 24-6 (M)

–Dolphins, 33-14 (B)

Dolphins, 45-7 (M)

Bills, 28-3 (B)

1969-

1970-

1971-Dolphins, 29-14 (B) Dolphins, 34-0 (M) -Dolphins, 24-23 (M) Dolphins, 30-16 (B) 1973—Dolphins, 27-6 (M) Dolphins, 17-0 (B) -Dolphins, 24-16 (B) Dolphins, 35-28 (M)

–Dolphins, 35-30 (B) Dolphins, 31-21 (M) -Dolphins, 30-21 (B) Dolphins, 45-27 (M) 1977—Dolphins, 13-0 (B) Dolphins, 31-14 (M) -Dolphins, 31-24 (M) Dolphins, 25-24 (B) 1979—Dolphins, 9-7 (B) Dolphins, 17-7 (M) -Bills, 17-7 (B) Dolphins, 17-14 (M) 1981-Bills, 31-21 (B) Dolphins, 16-6 (M) -Dolphins, 9-7 (B) Dolphins, 27-10 (M) 1983—Dolphins, 12-0 (B) Bills, 38-35 (M) OT -Dolphins, 21-17 (B) Dolphins, 38-7 (M) 1985—Dolphins, 23-14 (B) Dolphins, 28-14 (B)
Dolphins, 28-0 (M)
1986—Dolphins, 27-14 (M)
Dolphins, 34-24 (B)
1987—Bills, 34-31 (M) OT Bills, 27-0 (B) 1988-Bills, 9-6 (B) Bills, 31-6 (M) 1989-Bills, 27-24 (M) Bills, 31-17 (B) 1990—Dolphins, 30-7 (M) Bills, 24-14 (B) \*Bills, 44-34 (B) 1991—Bills, 35-31 (B) Bills, 41-27 (M) 1992-Dolphins, 37-10 (B) Bills, 26-20 (M) \*\*Bills, 29-10 (M) 1993-Dolphins, 22-13 (B) 1993—Dolphins, 22-13 (B) Bills, 47-34 (M) 1994—Bills, 21-11 (B) Bills, 42-31 (M) 1995—Dolphins, 23-6 (M) Bills, 23-20 (B) \*\*\*Bills, 23-20 (b) \*\*\*Bills, 37-22 (B) 1996—Dolphins, 21-7 (B) Dolphins, 16-14 (M) 1997-Bills, 9-6 (B) Dolphins, 30-13 (M) 1998-Dolphins, 13-7 (M) Bills, 30-24 (B) \*\*\*Dolphins, 24-17 (M) 1999-Bills, 23-18 (M) Bills, 23-3 (B) 2000-Dolphins, 22-13 (M) Dolphins, 33-6 (B) -Dolphins, 34-27 (B) Dolphins, 34-7 (M) Dolphins, 34-7 (M) 2002—Bills, 23-10 (M) Bills, 38-21 (B) 2003—Dolphins, 17-7 (M) Dolphins, 20-3 (B) 2004—Bills, 20-13 (B) Bills, 42-32 (M) 2005—Bills, 20-14 (B) Dolphins, 24-23 (M) 2006--Bills, 16-6 (M) Bills, 21-0 (B) 2007-Bills, 13-10 (M) Bills, 38-17 (B)

-<del>-</del>



2008—Dolphins, 25-16 (M)
Dolphins, 16-3 (Toronto) 2009—Dolphins, 38-10 (M)
2009—Dolphins, 38-10 (M)
BIIIS, 31-14 (B)
2010—Dolphins, 15-10 (B) Bills, 17-14 (M)
2011—Dolphins, 35-8 (M)
Dolphins, 30-23 (B)
Dolphins, 30-23 (B) 2012—Bills, 19-14 (B)
Dolphins, 24-10 (M)
2013—Bills, 23-21 (M)
Bills, 19-0 (B) 2014—Bills, 29-10 (B)
2014—Bills, 29-10 (B) Dolphins, 22-9 (M)
2015—Bills, 41-14 (M)
Bills, 33-17 (B)
2016—Dolphins, 28-25 (M)
Dolphins, 34-31 (B) OT
2017—Bills, 24-16 (B)
Bills, 22-16 (M)
2018—Dolphins, 21-17 (M) Bills, 42-17 (B)
2019—Bills, 31-21 (B)
2019—Bills, 31-21 (B) Bills, 37-20 (M)
2020—Bills, 31-28 (M)
Bills, 56-26 (B) 2021—Bills, 35-0 (M)
2021—Bills, 35-0 (M)
BIIIS, 26-11 (B)
2022—Dolphins, 21-19 (M) Bills, 32-29 (B)
***Bills, 34-31 (B)
(RS Pts.—Dolphins 2.415, Bills 2.325)
(RS Pts.—Dolphins 2,415, Bills 2,325) (PS Pts.—Bills 161, Dolphins 121)
*AFC Divisional Playoff* **AFC Championship
**AFC Championship
***AFC Wild Card Playoff
BUFFALO vs. MINNÉSOTA
RS: Vikings lead series, 9-6
1771 VIKINGS, 17 0 (IVI)
1975—Vikinas, 35-13 (B)
1975—Vikings, 35-13 (B) 1979—Vikings, 10-3 (M)
1975—Vikings, 35-13 (B) 1979—Vikings, 10-3 (M) 1982—Bills, 23-22 (B)
1975—Vikings, 35-13 (B) 1979—Vikings, 10-3 (M) 1982—Bills, 23-22 (B) 1985—Vikings, 27-20 (B)
1975—Vikings, 35-13 (B) 1979—Vikings, 10-3 (M) 1982—Bills, 23-22 (B) 1985—Vikings, 27-20 (B) 1988—Bills, 13-10 (B)
1971—Vikings, 19-0 (M) 1975—Vikings, 35-13 (B) 1979—Vikings, 10-3 (M) 1982—Bills, 23-22 (B) 1988—Bills, 13-10 (B) 1994—Vikings, 27-20 (B) 1994—Vikings, 27-17 (B)
1975—Vikings, 35-13 (B) 1979—Vikings, 10-3 (M) 1982—Bills, 23-22 (B) 1985—Vikings, 27-20 (B) 1988—Bills, 13-10 (B) 1994—Vikings, 21-17 (B) 1997—Vikings, 31-13 (B)
1975—Vikings, 35-13 (B) 1979—Vikings, 10-3 (M) 1982—Bills, 23-22 (B) 1988—Vikings, 27-20 (B) 1988—Bills, 13-10 (B) 1994—Vikings, 21-17 (B) 1997—Vikings, 34-13 (B) 2000—Vikings, 31-27 (M) 2002—Bills, 45-39 (M) OT
1994—Wikings, 21-17 (B) 1997—Vikings, 34-13 (B) 2000—Vikings, 31-27 (M) 2002—Bills, 45-39 (M) OT 2006—Bills 17-12 (B)
1994—Wikings, 21-17 (B) 1997—Vikings, 34-13 (B) 2000—Vikings, 31-27 (M) 2002—Bills, 45-39 (M) OT 2006—Bills 17-12 (B)
1994—Wikings, 21-17 (B) 1997—Vikings, 34-13 (B) 2000—Vikings, 31-27 (M) 2002—Bills, 45-39 (M) OT 2006—Bills 17-12 (B)
1994—Wikings, 21-17 (B) 1997—Vikings, 34-13 (B) 2000—Vikings, 31-27 (M) 2002—Bills, 45-39 (M) OT 2006—Bills 17-12 (B)
1994—Wikings, 21-17 (B) 1997—Vikings, 34-13 (B) 2000—Vikings, 31-27 (M) 2002—Bills, 45-39 (M) OT 2006—Bills 17-12 (B)
1973—Vikings, 34-13 (B) 2000—Vikings, 31-27 (M) 2002—Bills, 45-39 (M) OT 2006—Bills, 17-12 (B) 2010—Vikings, 38-14 (M) 2014—Bills, 17-16 (B) 2018—Bills, 27-6 (M) 2022—Vikings, 33-30 (B) OT (RS Pts.—Vikings 353, Bills 279)
1973—Vikings, 34-13 (B) 2000—Vikings, 31-27 (M) 2002—Bills, 45-39 (M) OT 2006—Bills, 17-12 (B) 2010—Vikings, 38-14 (M) 2014—Bills, 17-16 (B) 2018—Bills, 27-6 (M) 2022—Vikings, 33-30 (B) OT (RS Pts.—Vikings 353, Bills 279) BUFFALO vs. "NEW ENGLAND
1973—Vikings, 34-13 (B) 2000—Vikings, 31-27 (M) 2002—Bills, 45-39 (M) OT 2006—Bills, 17-12 (B) 2010—Vikings, 38-14 (M) 2014—Bills, 17-16 (B) 2018—Bills, 27-6 (M) 2022—Vikings, 33-30 (B) OT (R\$ Pts.—Vikings 353, Bills 279) BUFFALO vs. "NEW ENGLAND RS: Patriots lead series, 76-48-1;
1973—Vikings, 34-13 (B) 2000—Vikings, 34-13 (B) 2000—Vikings, 31-27 (M) 2002—Bills, 45-39 (M) OT 2006—Bills, 17-12 (B) 2010—Vikings, 38-14 (M) 2014—Bills, 17-16 (B) 2018—Bills, 27-6 (M) 2022—Vikings, 33-30 (B) OT (RS Pts.—Vikings 353, Bills 279) BUFFALO vs. "NEW ENGLAND RS: Patriots lead series, 76-48-1; PS: Series tied, 1-1 1960—Bills, 13-0 (Bos)
1973—Vikings, 34-13 (B) 2000—Vikings, 34-13 (B) 2000—Bills, 31-27 (M) 2002—Bills, 45-39 (M) OT 2006—Bills, 17-12 (B) 2010—Vikings, 38-14 (M) 2014—Bills, 17-16 (B) 2018—Bills, 27-6 (M) 2022—Vikings, 33-30 (B) OT (RS Pts.—Vikings 353, Bills 279) BUFFALO vs. *NEW ENGLAND RS: Patriots lead series, 76-48-1; PS: Series tied, 1-1 1960—Bills, 13-0 (Bos) Bills, 38-14 (Buff)
1973—Vikings, 34-13 (B) 2000—Vikings, 34-13 (B) 2000—Vikings, 31-27 (M) 2002—Bills, 45-39 (M) OT 2006—Bills, 17-12 (B) 2010—Vikings, 38-14 (M) 2014—Bills, 17-16 (B) 2018—Bills, 27-6 (M) 2022—Vikings, 33-30 (B) OT (RS Pts.—Vikings, 33-30 (B) OT (RS Pts.—Vikings, 33-30 (B) OT (RS Pts.—Vikings, 353, Bills 279) BUFFALO vs. "NEW ENGLAND RS: Patriotis lead series, 76-48-1; PS: Series tied, 1-1 1960—Bills, 13-0 (Bos) Bills, 38-14 (Buff) 1961—Patriots, 23-21 (Buff)
1974—Vikings, 34-13 (B) 2000—Vikings, 34-13 (B) 2000—Vikings, 31-27 (M) 2002—Bills, 45-39 (M) OT 2006—Bills, 17-12 (B) 2010—Vikings, 38-14 (M) 2014—Bills, 17-16 (B) 2018—Bills, 27-6 (M) 2022—Vikings, 33-30 (B) OT (RS Pts.—Vikings 353, Bills 279) BUFFALO vs. "NEW ENGLAND RS: Patriots lead series, 76-48-1; PS: Series tied, 1-1 1960—Bills, 13-0 (Bos) Bills, 38-14 (Buff) 1961—Patriots, 23-21 (Buff) Patriots, 52-21 (Bos)
1973—Vikings, 34-13 (B) 2000—Vikings, 34-13 (B) 2000—Bills, 31-27 (M) 2002—Bills, 45-39 (M) OT 2006—Bills, 17-12 (B) 2010—Vikings, 38-14 (M) 2014—Bills, 17-16 (B) 2018—Bills, 27-6 (M) 2022—Vikings, 33-30 (B) OT (RS Pts.—Vikings 353, Bills 279) BUFFALO vs. 'NEW ENGLAND RS: Patriots lead series, 76-48-1; PS: Series tied, 1-1 1960—Bills, 13-0 (Bos) Bills, 13-0 (Bos) Bills, 38-14 (Buff) 1961—Patriots, 23-21 (Buff) Patriots, 52-21 (Bos) 1962—Tie, 28-28 (Buff)
1973—Vikings, 34-13 (B) 2000—Vikings, 34-13 (B) 2000—Wikings, 31-27 (M) 2002—Bills, 45-39 (M) OT 2006—Bills, 17-12 (B) 2010—Vikings, 38-14 (M) 2014—Bills, 17-16 (B) 2018—Bills, 27-6 (M) 2022—Vikings, 33-30 (B) OT (RS Pts.—Vikings, 33-30 (B) OT (RS
1973—Vikings, 34-13 (B) 2000—Vikings, 34-13 (B) 2000—Bills, 31-27 (M) 2002—Bills, 45-39 (M) OT 2006—Bills, 17-12 (B) 2010—Vikings, 38-14 (M) 2014—Bills, 17-16 (B) 2018—Bills, 27-6 (M) 2022—Vikings, 33-30 (B) OT (RS Pts.—Vikings 353, Bills 279) BUFFALO vs. *NEW ENGLAND RS: Patriots lead series, 76-48-1; PS: Series tied, 1-1 1960—Bills, 13-0 (Bos) Bills, 38-14 (Buff) 1961—Patriots, 23-21 (Buff) Patriots, 52-21 (Bos) 1962—Tie, 28-28 (Buff) Patriots, 21-10 (Bos) 1963—Bills, 28-21 (Buff) Patriots, 17-7 (Bos)
1973—Vikings, 34-13 (B) 2000—Vikings, 34-13 (B) 2000—Wikings, 31-27 (M) 2002—Bills, 45-39 (M) OT 2006—Bills, 17-12 (B) 2010—Vikings, 38-14 (M) 2014—Bills, 27-6 (M) 2018—Bills, 27-6 (M) 2022—Vikings, 33-30 (B) OT (RS Pts.—Vikings, 33-30 (B) OT (RS Pts.—Vikings, 33-30 (B) OT (RS Pts.—Vikings, 35-3, Bills 279) BUFFALO vs. "NEW ENGLAND RS: Patriots lead series, 76-48-1; PS: Series tied, 1-1 1960—Bills, 13-0 (Bos) Bills, 38-14 (Buff) 1961—Patriots, 23-21 (Buff) Patriots, 52-21 (Bos) 1962—Tie, 28-28 (Buff) Patriots, 21-10 (Bos) 1963—Bills, 28-21 (Buff) Patriots, 77-7 (Bos) "Patriots, 26-8 (Buff)
1973—Vikings, 34-13 (B) 2000—Vikings, 34-13 (B) 2000—Vikings, 31-27 (M) 2002—Bills, 45-39 (M) OT 2006—Bills, 17-12 (B) 2010—Vikings, 38-14 (M) 2014—Bills, 17-16 (B) 2018—Bills, 27-6 (M) 2022—Vikings, 33-30 (B) OT (RS Pts.—Vikings, 33-31 (B) OT (RS Pts.—Vikings, 33-31 (B) OT (RS Pts.—Vikings, 33-31 (B) OT (RS Pts.—Vikings, 32-21 (Buff) Patriots, 22-21 (Buff) Patriots, 21-10 (Bos) 1963—Bills, 28-21 (Buff) Patriots, 17-7 (Bos) "Patriots, 26-8 (Buff) 1964—Patriots, 36-28 (Buff)
1973—Vikings, 34-13 (B) 2000—Vikings, 34-13 (B) 2000—Vikings, 31-27 (M) 2002—Bills, 45-39 (M) OT 2006—Bills, 17-12 (B) 2010—Vikings, 38-14 (M) 2014—Bills, 17-16 (B) 2018—Bills, 27-6 (M) 2022—Vikings, 33-30 (B) OT (RS Pts.—Vikings, 33-31 (B) OT (RS Pts.—Vikings, 33-31 (B) OT (RS Pts.—Vikings, 33-31 (B) OT (RS Pts.—Vikings, 32-21 (Buff) Patriots, 22-21 (Buff) Patriots, 21-10 (Bos) 1963—Bills, 28-21 (Buff) Patriots, 17-7 (Bos) "Patriots, 26-8 (Buff) 1964—Patriots, 36-28 (Buff)
1973—Vikings, 34-13 (B) 2000—Vikings, 34-13 (B) 2000—Wikings, 31-27 (M) 2002—Bills, 45-39 (M) OT 2006—Bills, 17-12 (B) 2010—Vikings, 38-14 (M) 2014—Bills, 17-16 (B) 2018—Bills, 27-6 (M) 2022—Vikings, 33-30 (B) OT (RS Pts.—Vikings 353, Bills 279) BUFFALO vs. "NEW ENGLAND RS: Patriots lead series, 76-48-1; PS: Series tied, 1-1 1960—Bills, 13-0 (Bos) Bills, 38-14 (Buff) 1961—Patriots, 22-21 (Buff) Patriots, 22-21 (Buff) Patriots, 21-10 (Bos) 1962—Tie, 28-28 (Buff) Patriots, 21-10 (Bos) 1963—Bills, 28-21 (Buff) Patriots, 21-7 (Bos) 1964—Patriots, 36-28 (Buff) 1964—Patriots, 36-28 (Buff) 1964—Patriots, 36-28 (Buff) 1965—Bills, 24-14 (Bos) 1965—Bills, 24-17 (Buff)
1973—Vikings, 34-13 (B) 2000—Vikings, 34-13 (B) 2000—Wikings, 34-13 (B) 2000—Bills, 45-39 (M) OT 2006—Bills, 17-12 (B) 2010—Vikings, 38-14 (M) 2014—Bills, 17-16 (B) 2018—Bills, 27-6 (M) 2022—Vikings, 33-30 (B) OT (RS Pts.—Vikings, 35-3. B) Ill 529 ID Bills, 38-14 (Buff) Patriots, 22-21 (Buff) Patriots, 21-10 (Bos) 1963—Bills, 28-21 (Buff) Patriots, 26-8 (Buff) 1964—Patriots, 36-28 (Buff) Bills, 24-7 (Buff) Bills, 24-7 (Buff) Bills, 24-7 (Buff) Bills, 23-7 (Bos)
1973—Vikings, 34-13 (B) 2000—Vikings, 34-13 (B) 2000—Vikings, 31-27 (M) 2002—Bills, 45-39 (M) OT 2006—Bills, 17-12 (B) 2010—Vikings, 38-14 (M) 2014—Bills, 17-16 (B) 2018—Bills, 27-6 (M) 2022—Vikings, 33-30 (B) OT (RS Pts.—Vikings, 33-30 (B) OT (RS Pts.—Vikings, 353, Bills 279) BUFFALO vs. 'NEW ENGLAND RS: Patriots lead series, 76-48-1; PS: Series tied, 1-1 1960—Bills, 13-0 (Bos) Bills, 38-14 (Buff) Patriots, 23-21 (Buff) Patriots, 23-21 (Buff) Patriots, 25-21 (Buff) Patriots, 21-10 (Bos) 1963—Bills, 28-21 (Buff) Patriots, 21-17 (Bos) "*Patriots, 21-10 (Bos) 1963—Bills, 28-21 (Buff) Patriots, 21-10 (Bos) 1963—Bills, 28-21 (Buff) Patriots, 27-7 (Bos) "*Patriots, 26-8 (Buff) Bills, 24-14 (Bos) 1965—Bills, 24-7 (Buff) Bills, 23-7 (Bos)
1973—Vikings, 34-13 (B) 2000—Vikings, 34-13 (B) 2000—Wikings, 31-27 (M) 2002—Bills, 45-39 (M) OT 2006—Bills, 17-16 (B) 2010—Vikings, 38-14 (M) 2014—Bills, 17-16 (B) 2018—Bills, 27-6 (M) 2022—Vikings, 33-30 (B) OT (RS Pts.—Vikings 353, Bills 279) BUFFALO vs. "NEW ENGLAND RS: Patriots lead series, 76-48-1; PS: Series tied, 1-1 1960—Bills, 13-0 (Bos) Bills, 38-14 (Buff) 1961—Patriots, 52-21 (Buff) Patriots, 52-21 (Buff) Patriots, 52-21 (Buff) Patriots, 21-10 (Bos) 1962—Tie, 28-28 (Buff) Patriots, 21-10 (Bos) 1963—Bills, 28-21 (Buff) Patriots, 21-7 (Bos) 1964—Patriots, 36-28 (Buff) 1964—Patriots, 36-28 (Buff) 1965—Bills, 24-7 (Buff) Bills, 23-7 (Bos) 1966—Patriots, 0-10 (Buff) Patriots, 14-3 (Bos)
1973—Vikings, 34-13 (B) 2000—Vikings, 34-13 (B) 2000—Vikings, 31-27 (M) 2002—Bills, 45-39 (M) OT 2006—Bills, 17-12 (B) 2010—Vikings, 38-14 (M) 2014—Bills, 17-16 (B) 2018—Bills, 27-6 (M) 2022—Vikings, 33-30 (B) OT (RS Pts.—Vikings, 35-28 (B) PS Series tied, 1-1 1960—Bills, 13-0 (Bos) Bills, 28-21 (Buff) Patriots, 21-10 (Bos) 1963—Bills, 28-21 (Buff) Patriots, 26-8 (Buff) 1964—Patriots, 36-28 (Buff) Bills, 24-7 (Buff) Bills, 24-7 (Buff) Bills, 24-7 (Bos) 1966—Patriots, 20-10 (Buff) Patriots, 14-3 (Bos) 1967—Patriots, 20-0 (Buff) Bills, 44-16 (Bos)
1973—Vikings, 34-13 (B) 2000—Vikings, 34-13 (B) 2000—Vikings, 31-27 (M) 2002—Bills, 45-39 (M) OT 2006—Bills, 17-12 (B) 2010—Vikings, 38-14 (M) 2014—Bills, 17-16 (B) 2018—Bills, 27-6 (M) 2022—Vikings, 33-30 (B) OT (RS Pts.—Vikings 353, Bills 279) BUFFALO vs. *NEW ENGLAND RS: Patriots lead series, 76-48-1; PS: Series tied, 1-1 1960—Bills, 13-0 (Bos) Bills, 13-0 (Bos) Bills, 38-14 (Buff) Patriots, 23-21 (Buff) Patriots, 25-21 (Buff) Patriots, 21-10 (Bos) 1962—Tie, 28-28 (Buff) Patriots, 21-10 (Bos) 1963—Bills, 28-21 (Buff) Patriots, 21-77 (Bos) **Patriots, 26-8 (Buff) 1964—Patriots, 36-28 (Buff) Bills, 24-17 (Buff) Bills, 24-7 (Buff) Bills, 24-17 (Buff) Bills, 24-17 (Buff) Bills, 23-0 (Buff) Patriots, 14-3 (Bos) 1966—Patriots, 23-0 (Buff) Bills, 44-16 (Bos) 1968—Patriots, 16-7 (Buff)
1973—Vikings, 34-13 (B) 2000—Vikings, 34-13 (B) 2000—Wikings, 31-27 (M) 2002—Bills, 45-39 (M) OT 2006—Bills, 17-16 (B) 2010—Vikings, 38-14 (M) 2014—Bills, 17-16 (B) 2018—Bills, 27-6 (M) 2022—Vikings, 33-30 (B) OT (RS Pts.—Vikings, 35-3, Bills 279) BUFFALO vs. "NEW ENGLAND RS: Patriots lead series, 76-48-1; PS: Series tied, 1-1 1960—Bills, 13-0 (Bos) Bills, 38-14 (Buff) 1961—Patriots, 23-21 (Buff) Patriots, 52-21 (Bos) 1962—Tie, 28-28 (Buff) Patriots, 21-10 (Bos) 1963—Bills, 28-21 (Buff) Patriots, 26-8 (Buff) 1964—Patriots, 36-28 (Buff) 1964—Patriots, 36-28 (Buff) 1965—Bills, 24-7 (Buff) 1965—Bills, 24-7 (Buff) 1966—Patriots, 20-10 (Buff) Patriots, 14-3 (Bos) 1967—Patriots, 23-0 (Buff) Bills, 44-16 (Bos) 1968—Patriots, 16-7 (Buff) Patriots, 21-6 (Bos)
1973—Vikings, 34-13 (B) 2000—Vikings, 34-13 (B) 2000—Wikings, 31-27 (M) 2002—Bills, 43-99 (M) OT 2006—Bills, 17-12 (B) 2010—Vikings, 38-14 (M) 2014—Bills, 17-16 (B) 2018—Bills, 27-6 (M) 2022—Vikings, 33-30 (B) OT (RS Pts.—Vikings, 33-31 (B) OF (RS Pts.—Vikings, 35-21 (Buff) Patriots, 21-10 (Bos) 1963—Bills, 28-21 (Buff) Patriots, 21-10 (Bos) 1963—Bills, 24-7 (Buff) Bills, 24-14 (Bos) 1965—Bills, 24-7 (Buff) Bills, 24-7 (Buff) Bills, 24-7 (Bos) 1966—Patriots, 20-10 (Buff) Patriots, 14-3 (Bos) 1967—Patriots, 23-6 (Bos) 1969—Bills, 23-16 (Buff) Patriots, 23-6 (Bos)
1973—Vikings, 34-13 (B) 2000—Vikings, 34-13 (B) 2000—Wikings, 31-27 (M) 2002—Bills, 45-39 (M) OT 2006—Bills, 17-16 (B) 2010—Vikings, 38-14 (M) 2014—Bills, 17-16 (B) 2018—Bills, 27-6 (M) 2022—Vikings, 33-30 (B) OT (RS Pts.—Vikings, 35-3, Bills 279) BUFFALO vs. "NEW ENGLAND RS: Patriots lead series, 76-48-1; PS: Series tied, 1-1 1960—Bills, 13-0 (Bos) Bills, 38-14 (Buff) 1961—Patriots, 23-21 (Buff) Patriots, 52-21 (Bos) 1962—Tie, 28-28 (Buff) Patriots, 21-10 (Bos) 1963—Bills, 28-21 (Buff) Patriots, 26-8 (Buff) 1964—Patriots, 36-28 (Buff) 1964—Patriots, 36-28 (Buff) 1965—Bills, 24-7 (Buff) 1965—Bills, 24-7 (Buff) 1966—Patriots, 20-10 (Buff) Patriots, 14-3 (Bos) 1967—Patriots, 23-0 (Buff) Bills, 44-16 (Bos) 1968—Patriots, 16-7 (Buff) Patriots, 21-6 (Bos)

Patriots, 14-10 (Buff) 1971—Patriots, 38-33 (NE) Bills, 27-20 (Buff) 1972—Bills, 38-14 (Buff) Bills, 27-24 (NE) 1973—Bills, 31-13 (NE) Bills, 37-13 (Buff) 1974—Bills, 30-28 (Buff) Bills, 29-28 (NE) 1975—Bills, 45-31 (Buff) Bills, 29-28 (NE) 1976—Patriots, 26-22 (Buff) Patriots, 26-22 (Buff) Patriots, 26-27 (Buff) 1978—Patriots, 26-24 (NE) 1979—Patriots, 26-6 (Buff) Patriots, 26-24 (NE) 1979—Patriots, 26-6 (Buff) Patriots, 26-13 (NE) 1980—Bills, 31-13 (Buff) Patriots, 24-14 (NE) 1981—Bills, 31-13 (Buff) Patriots, 24-17 (NE) 1982—Patriots, 30-19 (NE) 1983—Patriots, 31-0 (Buff) Patriots, 38-10 (NE) 1985—Patriots, 31-0 (Buff) Patriots, 21-17 (NE) 1986—Patriots, 23-3 (Buff) Patriots, 21-17 (NE) 1987—Patriots, 13-7 (Buff) Patriots, 13-7 (Buff) 1988—Bills, 31-10 (Buff) Patriots, 33-24 (NE) 1990—Bills, 27-10 (NE) Bills, 27-10 (NE) Bills, 27-10 (NE) Bills, 27-10 (NE) Bills, 38-14 (Buff) 1991—Bills, 22-17 (Buff) Patriots, 41-7 (NE) Bills, 16-7 (Buff) 1991—Bills, 23-10 (NE) 1992—Bills, 31-10 (NE) 1993—Bills, 31-10 (NE) 1994—Bills, 33-35 (NE) Patriots, 31-7 (NE) 1995—Bills, 31-10 (NE) 1995—Bills, 31-10 (NE) 1996—Bills, 13-10 (NE) 1997—Patriots, 33-6 (NE) Patriots, 33-7 (NE) 1998—Bills, 13-10 (NE) 1999—Bills, 13-10 (NE) 1999—Bills, 13-10 (NE) 1990—Bills, 13-10 (NE) 1991—Patriots, 21-17 (NE) 1991—Patriots, 33-7 (NE) 1991—Patriots, 33-7 (NE) 1992—Bills, 31-10 (NE) 1994—Bills, 31-10 (NE) 1995—Patriots, 31-7 (NE) 1995—Patriots, 33-7 (NE) 1996—Patriots, 33-7 (NE) 1997—Patriots, 33-7 (NE) 1998—Patriots, 33-7 (NE) 1999—Bills, 31-10 (NE) 1999—Bills, 31-10 (NE) 1990—Patriots, 33-7 (NE) 1990—Patriots, 33-7 (NE) 1991—Patriots, 33-7	ALL-I IIVIE	ı
1971—Patriots, 38-33 (NE)   Bills, 27-20 (Buff)   1972—Bills, 38-14 (Buff)   Bills, 37-13 (NE)   1973—Bills, 31-13 (NE)   1974—Bills, 30-28 (Buff)   1974—Bills, 30-28 (Buff)   1975—Bills, 45-31 (Buff)   1976—Patriots, 26-22 (Buff)   24-14 (NE)   24-1	Patriots, 14-10 (Buff)	
1972—Bills, 38-14 (Buff) Bills, 27-24 (NE) 1973—Bills, 37-13 (NE) Bills, 37-13 (Buff) 1974—Bills, 30-28 (WE) 1975—Bills, 45-31 (Buff) Bills, 29-28 (NE) 1975—Bills, 45-31 (Buff) Bills, 24-14 (NE) 1976—Bills, 45-31 (Buff) Patriots, 20-7 (Buff) 1978—Patriots, 26-6 (Buff) Patriots, 20-6 (Buff) Patriots, 26-6 (Buff) Patriots, 26-6 (Buff) Patriots, 26-6 (Buff) Bills, 16-13 (NE) OT 1980—Bills, 31-13 (Buff) Patriots, 24-2 (NE) 1991—Bills, 20-17 (Buff) Bills, 19-10 (NE) 1982—Patriots, 30-19 (NE) 1982—Patriots, 31-0 (Buff) Patriots, 21-17 (NE) 1984—Patriots, 21-17 (NE) 1985—Patriots, 17-14 (Buff) Patriots, 21-17 (NE) 1985—Patriots, 17-14 (Buff) Patriots, 23-3 (Buff) Patriots, 22-19 (NE) 1987—Patriots, 17-7 (NE) 1988—Bills, 16-14 (NE) Bills, 31-10 (Buff) Patriots, 33-24 (NE) 1990—Bills, 31-10 (Buff) Patriots, 16-13 (NE) 1991—Bills, 22-17 (Buff) Patriots, 16-13 (NE) 1991—Bills, 31-10 (Buff) Patriots, 41-7 (NE) Bills, 14-7 (NE) Bills, 14-7 (NE) Bills, 14-17 (NE) Bills, 14-17 (NE) Bills, 14-17 (NE) Bills, 14-17 (NE) Bills, 14-17 (NE) Bills, 14-17 (NE) Bills, 14-17 (NE) Patriots, 31-10 (Buff) Patriots	19/1—Patriots, 38-33 (NE)	
Bills, 27-24 (NE)  1973—Bills, 31-13 (Buff)  1974—Bills, 30-28 (Buff)  Bills, 32-28 (NE)  1975—Bills, 45-31 (Buff)  Bills, 29-28 (NE)  1975—Bills, 45-31 (Buff)  Bills, 34-14 (NE)  Patriols, 20-10 (NE)  1977—Bills, 24-14 (NE)  Patriols, 20-7 (Buff)  Patriols, 26-6 (Buff)  Bills, 16-13 (NE) OT  1980—Bills, 31-13 (Buff)  Patriols, 24-2 (NE)  1991—Bills, 20-17 (Buff)  Bills, 16-13 (NE) OT  1981—Patriols, 30-19 (NE)  1982—Patriols, 30-19 (NE)  1982—Patriols, 31-0 (Buff)  Patriols, 21-7 (NE)  1984—Patriols, 21-17 (Buff)  Patriols, 21-17 (Buff)  Patriols, 21-3 (Buff)  Patriols, 21-3 (Buff)  Patriols, 31-10 (NE)  1985—Patriols, 17-14 (Buff)  Patriols, 14-3 (NE)  1986—Patriols, 13-7 (Buff)  Patriols, 32-20 (Buff)  1988—Bills, 16-14 (NE)  Bills, 32-20 (Buff)  1999—Bills, 22-17 (Buff)  Patriols, 33-24 (NE)  1990—Bills, 22-17 (Buff)  Patriols, 16-13 (NE)  1991—Bills, 22-17 (Buff)  Patriols, 16-13 (NE)  1992—Bills, 41-7 (NE)  Bills, 14-17 (NE)  Bills, 14-17 (NE)  Patriols, 31-10 (Buff)  P	Bills, 27-20 (Buff)	
Bills, 37-13 (Buff) 1974—Bills, 30-28 (Buff) Bills, 29-28 (NE) 1975—Bills, 45-31 (Buff) Bills, 24-14 (NE) 1976—Patriots, 26-22 (Buff) Patriots, 20-7 (Buff) 1978—Patriots, 20-7 (Buff) 1978—Patriots, 26-6 (Buff) Patriots, 26-6 (Buff) Patriots, 26-6 (Buff) Bills, 16-13 (NE) OT 1980—Bills, 31-13 (Buff) Patriots, 24-2 (NE) 1981—Bills, 20-17 (Buff) Bills, 19-10 (NE) 1982—Patriots, 30-19 (NE) 1982—Patriots, 31-0 (Buff) Patriots, 21-7 (NE) 1984—Patriots, 21-17 (Buff) Patriots, 21-17 (Buff) Patriots, 21-17 (NE) 1985—Patriots, 17-14 (Buff) Patriots, 21-37 (Buff) Patriots, 38-10 (NE) 1986—Patriots, 14-3 (NE) 1986—Patriots, 17-14 (Buff) Patriots, 23-3 (Buff) Patriots, 23-3 (Buff) Patriots, 33-3 (Buff) Patriots, 33-3 (Buff) Patriots, 33-24 (NE) 1990—Bills, 31-10 (Buff) Patriots, 33-24 (NE) 1990—Bills, 31-10 (Buff) Patriots, 16-13 (NE) 1991—Bills, 22-17 (Buff) Patriots, 14-17 (NE) Bills, 14-1 (NE) Bills, 14-1 (NE) Bills, 14-10 (Buff) Patriots, 31-10 (Buff) Patriots	Rills 27-24 (NF)	
Bills, 37-13 (Buff) 1974—Bills, 30-28 (Buff) Bills, 29-28 (NE) 1975—Bills, 45-31 (Buff) Bills, 24-14 (NE) 1976—Patriots, 26-22 (Buff) Patriots, 20-7 (Buff) 1978—Patriots, 20-7 (Buff) 1978—Patriots, 26-6 (Buff) Patriots, 26-6 (Buff) Patriots, 26-6 (Buff) Bills, 16-13 (NE) OT 1980—Bills, 31-13 (Buff) Patriots, 24-2 (NE) 1981—Bills, 20-17 (Buff) Bills, 19-10 (NE) 1982—Patriots, 30-19 (NE) 1982—Patriots, 31-0 (Buff) Patriots, 21-7 (NE) 1984—Patriots, 21-17 (Buff) Patriots, 21-17 (Buff) Patriots, 21-17 (NE) 1985—Patriots, 17-14 (Buff) Patriots, 21-37 (Buff) Patriots, 38-10 (NE) 1986—Patriots, 14-3 (NE) 1986—Patriots, 17-14 (Buff) Patriots, 23-3 (Buff) Patriots, 23-3 (Buff) Patriots, 33-3 (Buff) Patriots, 33-3 (Buff) Patriots, 33-24 (NE) 1990—Bills, 31-10 (Buff) Patriots, 33-24 (NE) 1990—Bills, 31-10 (Buff) Patriots, 16-13 (NE) 1991—Bills, 22-17 (Buff) Patriots, 14-17 (NE) Bills, 14-1 (NE) Bills, 14-1 (NE) Bills, 14-10 (Buff) Patriots, 31-10 (Buff) Patriots	1973—Bills, 31-13 (NE)	
1975—Bills, 45-31 (Buff) Bills, 34-14 (NE) 1976—Patriots, 26-22 (Buff) Patriots, 20-10 (NE) 1977—Bills, 24-14 (NE) Patriots, 20-7 (Buff) 1978—Patriots, 26-6 (Buff) Patriots, 26-6 (Buff) Bills, 31-13 (Buff) Patriots, 24-2 (NE) 1979—Patriots, 24-2 (NE) 1981—Bills, 31-13 (Buff) Patriots, 24-2 (NE) 1981—Bills, 20-17 (Buff) Bills, 19-10 (NE) 1982—Patriots, 31-0 (Buff) Patriots, 21-17 (NE) 1983—Patriots, 31-0 (Buff) Patriots, 21-17 (NE) 1984—Patriots, 21-17 (Buff) Patriots, 21-17 (Buff) Patriots, 21-3 (Buff) Patriots, 14-3 (NE) 1986—Patriots, 13-3 (Buff) Patriots, 22-3 (Buff) Patriots, 22-19 (NE) 1987—Patriots, 13-7 (Buff) 1988—Bills, 16-14 (NE) Bills, 23-20 (Buff) 1999—Bills, 31-10 (Buff) Patriots, 33-24 (NE) 1990—Bills, 22-17 (NE) Bills, 14-7 (NE) Bills, 14-7 (NE) Bills, 14-7 (NE) Patriots, 41-17 (Buff) Patriots, 41-17 (Buff) Patriots, 31-25 (Buff) 1993—Bills, 31-35 (NE) 1994—Bills, 31-30 (NE) 1994—Bills, 31-30 (NE) 1994—Bills, 31-30 (NE) 1995—Patriots, 33-52 (Buff) 1996—Bills, 17-10 (Buff) Patriots, 33-52 (NE) Patriots, 33-6 (NE) Patriots, 33-10 (Buff) Patriots, 31-10  Bills. 37-13 (Buff)		
1975—Bills, 45-31 (Buff) Bills, 34-14 (NE) 1976—Patriots, 26-22 (Buff) Patriots, 20-10 (NE) 1977—Bills, 24-14 (NE) Patriots, 20-7 (Buff) 1978—Patriots, 26-6 (Buff) Patriots, 26-6 (Buff) Bills, 31-13 (Buff) Patriots, 24-2 (NE) 1979—Patriots, 24-2 (NE) 1981—Bills, 31-13 (Buff) Patriots, 24-2 (NE) 1981—Bills, 20-17 (Buff) Bills, 19-10 (NE) 1982—Patriots, 31-0 (Buff) Patriots, 21-17 (NE) 1983—Patriots, 31-0 (Buff) Patriots, 21-17 (NE) 1984—Patriots, 21-17 (Buff) Patriots, 21-17 (Buff) Patriots, 21-3 (Buff) Patriots, 14-3 (NE) 1986—Patriots, 13-3 (Buff) Patriots, 22-3 (Buff) Patriots, 22-19 (NE) 1987—Patriots, 13-7 (Buff) 1988—Bills, 16-14 (NE) Bills, 23-20 (Buff) 1999—Bills, 31-10 (Buff) Patriots, 33-24 (NE) 1990—Bills, 22-17 (NE) Bills, 14-7 (NE) Bills, 14-7 (NE) Bills, 14-7 (NE) Patriots, 41-17 (Buff) Patriots, 41-17 (Buff) Patriots, 31-25 (Buff) 1993—Bills, 31-35 (NE) 1994—Bills, 31-30 (NE) 1994—Bills, 31-30 (NE) 1994—Bills, 31-30 (NE) 1995—Patriots, 33-52 (Buff) 1996—Bills, 17-10 (Buff) Patriots, 33-52 (NE) Patriots, 33-6 (NE) Patriots, 33-10 (Buff) Patriots, 31-10  1974—BIIIS, 30-28 (BUIT) Rills, 20-28 (NE)		
Bills, 34-14 (NE) 1976—Patriots, 26-22 (Buff) Patriots, 20-10 (NE) 1977—Bills, 24-14 (NE) Patriots, 20-10 (NE) 1978—Bartiots, 14-10 (Buff) Patriots, 26-24 (NE) 1979—Patriots, 26-6 (Buff) Bills, 16-13 (NE) OT 1980—Bills, 31-13 (Buff) Patriots, 24-2 (NE) 1981—Bills, 20-17 (Buff) Bills, 19-10 (NE) 1982—Patriots, 31-9 (NE) 1983—Patriots, 31-0 (Buff) Patriots, 31-10 (Buff) Patriots, 21-7 (NE) 1984—Patriots, 21-17 (Buff) Patriots, 21-17 (Buff) Patriots, 21-17 (Buff) Patriots, 21-3 (Buff) Patriots, 21-3 (Buff) Patriots, 23-3 (Buff) Patriots, 14-3 (NE) 1986—Patriots, 14-7 (NE) Bills, 16-14 (NE) Bills, 31-10 (Buff) Patriots, 32-20 (Buff) 1998—Bills, 31-10 (Buff) Patriots, 16-13 (NE) 1990—Bills, 22-17 (Buff) Patriots, 16-13 (NE) 1992—Bills, 14-7 (NE) Bills, 14-7 (NE) Bills, 14-17 (NE) Bills, 14-17 (NE) Bills, 13-10 (NE) OT 1994—Bills, 38-14 (Buff) Bills, 13-10 (NE) OT 1994—Bills, 33-6 (NE) Patriots, 27-14 (NE) Patriots, 27-14 (NE) Patriots, 27-14 (NE) Patriots, 27-17 (Buff) Patriots, 28-25 (NE) 1999—Bills, 17-10 (Buff) Patriots, 28-25 (NE) 1999—Bills, 11-10 (Buff) Patriots, 28-25 (NE) 1999—Bills, 11-10 (Buff) Patriots, 28-27 (NE) 1999—Bills, 11-10 (Buff) Patriots, 28-17 (NE) Patriots, 21-17 (NE) 2000—Bills, 17-10 (Buff) Patriots, 21-10 (NE) Patriots, 21-10 (NE) Patriots, 21-10 (NE) Patriots, 28-7 (Buff) Patriots, 28-7 (Buff) Patriots, 28-7 (Buff) Patriots, 28-7 (Buff) Patriots, 28-7 (NE) Patriots, 38-7 (NE) Patri	1975—Bills, 45-31 (Buff)	
Patriots, 20-10 (NE)  1977—Bills, 24-14 (NE) Patriots, 20-7 (Buff)  1978—Patriots, 14-10 (Buff) Patriots, 26-6 (Buff) Bills, 16-13 (NE) OT  1980—Bills, 31-13 (Buff) Patriots, 24-2 (NE)  1981—Bills, 20-17 (Buff) Bills, 19-10 (NE)  1982—Patriots, 30-19 (NE) 1982—Patriots, 31-0 (Buff) Patriots, 21-17 (NE) 1984—Patriots, 21-17 (NE) 1984—Patriots, 21-17 (NE) 1985—Patriots, 17-14 (Buff) Patriots, 21-33 (Buff) Patriots, 21-37 (NE) 1986—Patriots, 14-3 (NE) 1986—Patriots, 17-14 (Buff) Patriots, 23-3 (Buff) Patriots, 23-3 (Buff) Patriots, 23-3 (Buff) Patriots, 23-3 (Buff) Patriots, 33-20 (Buff) 1988—Bills, 16-14 (NE) Bills, 31-10 (Buff) Patriots, 33-24 (NE) 1990—Bills, 21-71 (NE) Bills, 14-7 (NE) Bills, 14-7 (NE) Bills, 14-7 (NE) Bills, 14-7 (NE) Bills, 14-7 (NE) Bills, 14-17 (NE) Bills, 14-17 (NE) Bills, 14-17 (NE) Bills, 14-17 (NE) Datriots, 16-13 (NE) 1991—Bills, 38-35 (NE) Patriots, 31-10 (Buff) Patriots, 31-10 (Buff) Patriots, 27-14 (NE) Patriots, 27-14 (NE) Patriots, 31-10 (Buff) Patriots, 31-10 (Buf	Bills, 34-14 (NE)	
1977—Bills, 24-14 (NE) Patriots, 20-7 (Buff) Patriots, 20-7 (Buff) Patriots, 26-6 (Buff) Bills, 16-13 (NE) OT 1980—Bills, 31-13 (Buff) Patriots, 24-2 (NE) 1991—Bills, 20-17 (Buff) Bills, 19-10 (NE) 1982—Patriots, 30-19 (NE) 1982—Patriots, 31-0 (Buff) Patriots, 21-7 (NE) 1984—Patriots, 21-7 (NE) 1984—Patriots, 21-7 (NE) 1984—Patriots, 21-7 (NE) 1985—Patriots, 21-7 (NE) 1985—Patriots, 21-7 (NE) 1985—Patriots, 21-7 (NE) 1985—Patriots, 23-3 (Buff) Patriots, 23-3 (Buff) Patriots, 23-3 (Buff) Patriots, 13-7 (WE) Patriots, 13-7 (WE) Bills, 31-10 (Buff) Patriots, 32-20 (Buff) 1998—Bills, 31-10 (Buff) Patriots, 33-24 (NE) 1990—Bills, 22-17 (Buff) Patriots, 16-13 (NE) 1991—Bills, 21-17 (Buff) Patriots, 16-13 (NE) 1992—Bills, 31-10 (Buff) Patriots, 33-35 (NE) Patriots, 33-35 (NE) Patriots, 31-10 (Buff) Bills, 14-17 (NE) Bills, 14-17 (Buff) 1993—Bills, 38-14 (Buff) 1995—Patriots, 27-14 (NE) Patriots, 27-14 (NE) Patriots, 27-14 (NE) Patriots, 28-25 (NE) 1999—Bills, 17-7 (Buff) Patriots, 28-25 (NE) 1999—Bills, 17-7 (Buff) Patriots, 28-25 (NE) 1999—Bills, 17-7 (Buff) Patriots, 28-27 (NE) 1999—Bills, 17-7 (Buff) Patriots, 28-27 (NE) 1999—Bills, 17-7 (Buff) Patriots, 28-17 (NE) 1999—Bills, 17-7 (Buff) Patriots, 21-10 (NE) Patriots, 21-17 (NE) 2002—Patriots, 31-10 (Buff) Patriots, 21-17 (NE) 2004—Patriots, 31-7 (Buff) Patriots, 29-6 (NE) Patriots, 38-7 (NE) Patriots, 38-7 (NE) Patriots, 38-7 (NE) Patriots, 38-7 (NE) Patriots, 56-10 (Buff) Patriots, 56-10 (Buff) Patriots, 58-7 (Buff) 2007—Patriots, 38-7 (NE) Patriots, 58-7 (Buff) 2009—Patriots, 58-7 (RE) Patriots, 58-7 (RE) Pa		
Patriots, 20-7 (Buff) 1978—Patriots, 14-10 (Buff) Patriots, 26-24 (NE) 1979—Patriots, 26-6 (Buff) Bills, 36-13 (NE) OT 1980—Bills, 31-13 (Buff) Patriots, 24-2 (NE) 1981—Bills, 20-17 (Buff) Bills, 19-10 (NE) 1982—Patriots, 30-19 (NE) 1982—Patriots, 30-19 (NE) 1983—Patriots, 21-7 (NE) 1984—Patriots, 21-17 (Buff) Patriots, 21-17 (Buff) Patriots, 17-14 (Buff) Patriots, 17-14 (Buff) Patriots, 17-14 (Buff) Patriots, 22-19 (NE) 1986—Patriots, 23-3 (Buff) Patriots, 13-7 (Buff) 1988—Bills, 16-14 (NE) Bills, 23-20 (Buff) 1989—Bills, 31-10 (Buff) Patriots, 33-24 (NE) 1990—Bills, 22-17 (Buff) 1991—Bills, 22-17 (Buff) Patriots, 16-13 (NE) 1992—Bills, 41-7 (NE) Bills, 16-7 (Buff) 1993—Bills, 38-34 (Buff) 1994—Bills, 38-35 (NE) Patriots, 41-17 (Buff) 1995—Patriots, 33-25 (Buff) 1996—Bills, 17-10 (Reff) Patriots, 33-25 (Buff) 1996—Bills, 11-10 (Buff) Patriots, 33-36 (NE) Patriots, 33-36 (NE) Patriots, 33-36 (NE) Patriots, 31-10 (Buff) Patriots, 31-10 (Buff) Patriots, 31-10 (Buff) Patriots, 31-10 (Buff) Patriots, 31-10 (Buff) Patriots, 31-10 (Buff) Patriots, 31-10 (Buff) Patriots, 31-10 (Buff) Patriots, 31-10 (Buff) Patriots, 31-10 (Buff) Patriots, 31-17 (Buff) Patriots, 31-10 (Buff) Patriots, 31-17 (Buff) Patriots, 31-10 (Buff) Patriots, 31-10 (Buff) Patriots, 31-10 (Buff) Patriots, 31-17 (Buff) Patriots, 31-10 (Buff)	1977—Bills, 24-14 (NE)	
Patriots, 26-24 (NE)  1979—Patriots, 26-6 (Buff)  Bills, 36-13 (NE) OT  1980—Bills, 31-13 (Buff)  Patriots, 24-2 (NE)  1981—Bills, 20-17 (Buff)  Bills, 19-10 (NE)  1982—Patriots, 30-19 (NE)  1982—Patriots, 31-0 (Buff)  Patriots, 21-17 (NE)  1984—Patriots, 21-17 (Buff)  Patriots, 21-17 (NE)  1985—Patriots, 17-14 (Buff)  Patriots, 38-10 (NE)  1986—Patriots, 17-14 (Buff)  Patriots, 23-3 (Buff)  Patriots, 23-3 (Buff)  Patriots, 23-3 (Buff)  Patriots, 14-7 (NE)  Bills, 31-10 (Buff)  1988—Bills, 16-14 (NE)  Bills, 31-10 (Buff)  1999—Bills, 31-10 (Buff)  Patriots, 33-24 (NE)  1990—Bills, 22-17 (Buff)  Patriots, 33-24 (NE)  1991—Bills, 41-7 (NE)  Bills, 14-7 (NE)  Bills, 14-7 (NE)  Bills, 14-7 (NE)  Bills, 14-17 (NE)  Patriots, 35-25 (Buff)  1995—Patriots, 27-14 (NE)  Patriots, 31-10 (Buff)  Pat	Patriots, 20-7 (Buff)	
1919	1978—Patriots, 14-10 (Buff) Patriots, 26-24 (NE)	
1980—Bills, 31-13 (Buff) Patriots, 24-2 (NE) 1981—Bills, 20-17 (Buff) Bills, 19-10 (NE) 1982—Patriots, 30-19 (NE) 1983—Patriots, 31-0 (Buff) Patriots, 21-17 (NE) 1984—Patriots, 21-17 (NE) 1985—Patriots, 17-14 (Buff) Patriots, 21-17 (ME) 1985—Patriots, 17-14 (Buff) Patriots, 23-3 (Buff) Patriots, 22-19 (NE) 1987—Patriots, 13-7 (Buff) 1988—Bills, 16-14 (NE) Bills, 23-20 (Buff) 1989—Bills, 31-10 (Buff) Patriots, 33-24 (NE) 1990—Bills, 21-10 (NE) Bills, 14-10 (Buff) Patriots, 16-13 (NE) 1991—Bills, 22-17 (Buff) Patriots, 16-13 (NE) 1992—Bills, 41-7 (NE) Bills, 14-7 (NE) Bills, 14-7 (NE) Bills, 14-17 (NE) Bills, 14-17 (NE) Patriots, 27-14 (NE) Patriots, 27-14 (NE) Patriots, 27-14 (NE) Patriots, 27-14 (NE) Patriots, 27-14 (NE) Patriots, 27-16 (NE) Patriots, 31-10 (Buff) Patriots, 28-25 (NE) 1997—Patriots, 23-6 (NE) Patriots, 31-10 (Buff) Patriots, 31-10 (Buff) Patriots, 31-10 (Buff) Patriots, 31-10 (Suff) Patriots, 31-10 (Suff) Patriots, 31-10 (NE) OT 2000—Bills, 16-13 (NE) OT 201—Patriots, 31-10 (Suff) Patriots, 27-17 (NE) 203—Bills, 13-10 (Buff) Patriots, 31-10 (Suff) Patriots, 31-10 (NE) OPatriots, 31-10 (NE) Patriots, 33-7 (NE) Patriots, 38-7 (NE)	1979—Patriots, 26-6 (Buff)	
Patriots, 2.4-2 (NE) 1981—Bills, 20-17 (Buff) Bills, 19-10 (NE) 1982—Patriots, 30-19 (NE) 1983—Patriots, 31-0 (Buff) Patriots, 21-17 (Buff) Patriots, 21-17 (Buff) Patriots, 21-17 (Buff) Patriots, 17-14 (Buff) Patriots, 14-3 (NE) 1986—Patriots, 23-3 (Buff) Patriots, 14-7 (NE) Patriots, 13-7 (Buff) 1988—Bills, 23-20 (Buff) 1989—Bills, 31-10 (Buff) Patriots, 33-24 (NE) 1990—Bills, 27-10 (NE) Bills, 24-10 (NE) Bills, 24-10 (NE) Bills, 24-10 (NE) Bills, 31-10 (Buff) Patriots, 16-13 (NE) 1991—Bills, 22-17 (Buff) Patriots, 16-13 (NE) 1992—Bills, 41-7 (NE) Bills, 13-10 (NE) Bills, 13-10 (NE) Datriots, 27-14 (NE) Patriots, 33-25 (Buff) 1995—Patriots, 33-25 (Buff) 1996—Bills, 17-10 (Buff) Patriots, 33-10 (Buff) Patriots, 33-10 (NE) Datriots, 31-10 (Buff) Patriots, 31-10 (Buff) Patriots, 31-10 (Buff) Patriots, 31-10 (Buff) Patriots, 21-11 (NE) Patriots, 21-11 (NE) Patriots, 21-11 (NE) Patriots, 21-11 (NE) Patriots, 21-11 (NE) Patriots, 21-11 (NE) Patriots, 31-10 (Buff) Patriots, 31-10 (Buff) Patriots, 31-10 (Buff) Patriots, 31-10 (Buff) Patriots, 31-10 (Buff) Patriots, 31-10 (Buff) Patriots, 31-17 (Buff) Patriots, 31-17 (Buff) Patriots, 31-17 (Buff) Patriots, 31-17 (Buff) Patriots, 31-17 (Buff) Patriots, 31-17 (Buff) Patriots, 31-10 (Buff) Patriots, 31-10 (NE) Patriots, 31-10 (NE) Patriots, 31-10 (NE) Patriots, 31-10 (NE) Patriots, 31-10 (NE) Patriots, 38-7 (NE)		
1981		
Bills, 19-10 (NE) 1982—Patriots, 30-19 (NE) 1983—Patriots, 31-0 (Buff) Patriots, 21-17 (NE) 1984—Patriots, 21-17 (NE) 1985—Patriots, 21-17 (NE) 1985—Patriots, 38-10 (NE) 1986—Patriots, 17-14 (Buff) Patriots, 23-3 (Buff) Patriots, 23-3 (Buff) Patriots, 23-3 (Buff) Patriots, 23-3 (Buff) 1987—Patriots, 14-7 (NE) Patriots, 13-7 (Buff) 1988—Bills, 16-14 (NE) Bills, 23-20 (Buff) 1989—Bills, 31-10 (Buff) Patriots, 33-24 (NE) 1990—Bills, 27-10 (NE) Bills, 41-7 (NE) Bills, 41-7 (NE) Bills, 41-7 (NE) Bills, 41-7 (NE) Bills, 41-7 (NE) Bills, 41-7 (NE) Bills, 41-7 (NE) Bills, 38-35 (NE) Patriots, 35-25 (Buff) 1995—Patriots, 27-14 (NE) Patriots, 27-14 (NE) Patriots, 27-14 (NE) Patriots, 31-10 (Buff) Patriots, 27-14 (NE) Patriots, 31-10 (Buff) Patriots, 31-10 (Buff) Patriots, 31-10 (Buff) Patriots, 31-10 (Buff) Patriots, 31-10 (Buff) Patriots, 31-10 (Suff) Patriots, 31-10 (Suff) Patriots, 31-10 (NE) OT 2000—Bills, 16-13 (NE) OT 201—Patriots, 21-11 (NE) Patriots, 31-10 (Buff) Patriots, 31-10 (Buff) Patriots, 31-10 (Buff) Patriots, 31-10 (RU) Patriots, 31-10 (Buff) Patriots, 31-10 (RU) Patriots, 31-10 (Buff) Patriots, 31-10 (Buff) Patriots, 31-10 (NE) Patriots, 31-10 (NE) Patriots, 31-10 (NE) Patriots, 31-10 (NE) Patriots, 31-10 (NE) Patriots, 31-10 (NE) Patriots, 31-10 (NE) Patriots, 31-10 (NE) Patriots, 31-10 (NE) Patriots, 31-10 (NE) Patriots, 31-10 (NE) Patriots, 31-10 (NE) Patriots, 31-10 (NE) Patriots, 31-10 (NE) Patriots, 31-10 (NE) Patriots, 31-10 (NE) Patriots, 38-7 (NE)	1981—Bills, 20-17 (Buff)	
Patriots, 31-0 (Buff) Patriots, 21-17 (NE)  1984—Patriots, 21-17 (Buff) Patriots, 38-10 (NE)  1985—Patriots, 17-14 (Buff) Patriots, 14-3 (NE)  1986—Patriots, 14-3 (NE)  1986—Patriots, 22-19 (NE)  1987—Patriots, 22-19 (NE) Patriots, 13-7 (Buff)  1988—Bills, 23-20 (Buff)  1989—Bills, 31-10 (Buff) Patriots, 33-24 (NE)  1990—Bills, 31-10 (Buff) Patriots, 33-24 (NE)  1990—Bills, 27-10 (NE) Bills, 14-0 (Buff)  1991—Bills, 22-17 (Buff) Patriots, 16-13 (NE)  1992—Bills, 41-7 (NE) Bills, 14-0 (Buff)  1993—Bills, 38-14 (Buff) Bills, 38-14 (Buff) Bills, 38-14 (Buff) Patriots, 27-14 (NE) Patriots, 37-14 (NE) Patriots, 37-14 (NE) Patriots, 31-10 (Buff) Patriots, 31-10 (Buff) Patriots, 31-10 (Buff) Patriots, 31-10 (Buff) Patriots, 31-10 (Buff) Patriots, 27-17 (NE)  1999—Bills, 11-7 (Buff) Bills, 13-10 (Buff) Patriots, 27-17 (NE) Patriots, 27-17 (NE) Patriots, 31-10 (Buff) Patriots, 31-17 (Buff) Patriots, 31-17 (Buff) Patriots, 31-17 (Buff) Patriots, 31-17 (Buff) Patriots, 31-17 (Buff) Patriots, 31-17 (Buff) Patriots, 31-17 (Buff) Patriots, 31-17 (Buff) Patriots, 31-17 (Buff) Patriots, 31-17 (Buff) Patriots, 31-17 (Buff) Patriots, 31-17 (Buff) Patriots, 31-17 (Buff) Patriots, 31-10 (NE) Patriots, 31-10 (NE) Patriots, 38-7 (NE) Patriots, 38-7 (NE) Patriots, 38-7 (NE) Patriots, 58-7 (Buff) 2000—Patriots, 58-7 (Buff) 2001—Patriots, 58-7 (Buff) Patriots, 58-7 (	Bills 19-10 (NF)	
Patriots, 21-7 (NE)  1984—Patriots, 21-17 (Buff) Patriots, 38-10 (NE)  1985—Patriots, 14-3 (NE) Patriots, 14-3 (NE) Patriots, 23-3 (Buff) Patriots, 22-3 (Buff) Patriots, 23-3 (Buff) Patriots, 22-19 (NE)  1987—Patriots, 13-7 (Buff)  1988—Bills, 14-1 (NE) Bills, 23-20 (Buff) Patriots, 33-24 (NE) 1990—Bills, 31-10 (Buff) Patriots, 33-24 (NE) 1990—Bills, 21-10 (NE) Bills, 14-1 (Buff) Patriots, 16-13 (NE) 1991—Bills, 22-17 (Buff) Patriots, 16-13 (NE) 1992—Bills, 31-10 (Re) 1993—Bills, 38-14 (Buff) 1993—Bills, 38-14 (Buff) 1993—Bills, 38-35 (NE) Patriots, 41-17 (Buff) Patriots, 41-17 (Buff) Patriots, 27-14 (NE) Patriots, 27-14 (NE) Patriots, 31-10 (Buff) Patriots, 28-25 (NE) 1997—Patriots, 23-52 (NE) 1998—Bills, 17-7 (Buff) Patriots, 31-10 (Buff) Patriots, 31-10 (Ruff) Patriots, 21-11 (NE) 1999—Bills, 17-7 (Buff) Bills, 13-10 (NE) OT 2000—Bills, 16-13 (NE) OT 2010—Patriots, 31-10 (Buff) Patriots, 21-11 (NE) Patriots, 31-10 (Buff) Patriots, 31-10 (Buff) Patriots, 31-10 (Buff) Patriots, 31-10 (Buff) Patriots, 31-10 (Buff) Patriots, 31-10 (NE) OT 2004—Patriots, 31-17 (Buff) Patriots, 31-10 (NE) Patriots, 31-10 (NE) Patriots, 31-10 (NE) Patriots, 31-10 (NE) Patriots, 31-10 (NE) Patriots, 31-10 (NE) Patriots, 31-10 (NE) Patriots, 31-10 (NE) Patriots, 31-10 (NE) Patriots, 31-10 (NE) Patriots, 31-10 (NE) Patriots, 31-10 (NE) Patriots, 31-10 (NE) Patriots, 31-10 (NE) Patriots, 31-10 (NE) Patriots, 38-7 (NE) Patriots, 38-7 (NE) Patriots, 38-7 (NE) Patriots, 38-7 (NE) Patriots, 38-7 (NE) Patriots, 38-7 (NE) Patriots, 38-7 (NE) Patriots, 38-7 (NE) Patriots, 31-10 (NE)	1982—Patriots, 30-19 (NE) 1983—Patriots, 31-0 (Ruff)	
Patriots, 38-10 (NE)  1985—Patriots, 17-14 (Buff) Patriots, 14-3 (NE)  1986—Patriots, 23-3 (Buff) Patriots, 22-19 (NE)  1997—Patriots, 14-7 (NE) Patriots, 13-7 (Buff)  1988—Bills, 61-4 (NE) Bills, 23-20 (Buff)  1989—Bills, 31-10 (Buff) Patriots, 33-24 (NE)  1990—Bills, 27-10 (NE) Bills, 22-17 (Buff) Patriots, 16-13 (NE)  1991—Bills, 22-17 (Buff) Patriots, 16-13 (NE)  1992—Bills, 41-7 (NE) Bills, 41-7 (NE) Bills, 38-14 (Buff) 1993—Bills, 38-35 (NE) Patriots, 31-10 (NE) OT  1994—Bills, 38-35 (NE) Patriots, 27-14 (NE) Patriots, 31-10 (Buff) Patriots, 31-10 (Buff) Patriots, 31-10 (Buff) Patriots, 31-10 (Buff) Patriots, 31-10 (Buff) Patriots, 31-10 (Buff) Patriots, 21-11 (NE) Patriots, 13-10 (Buff) Patriots, 21-11 (NE) Patriots, 21-11 (NE) Patriots, 21-11 (NE) Patriots, 21-11 (NE) Patriots, 31-10 (Buff) Patriots, 31-10 (Buff) Patriots, 31-17 (Buff) Patriots, 31-17 (Buff) Patriots, 31-17 (Buff) Patriots, 31-17 (Buff) Patriots, 31-17 (Buff) Patriots, 31-17 (Buff) Patriots, 31-17 (Buff) Patriots, 31-17 (Buff) Patriots, 31-17 (NE)  2004—Patriots, 31-17 (NE) Patriots, 38-7 (NE) Patriots, 38-7 (NE) Patriots, 38-7 (NE) Patriots, 58-6 (D (Buff) 2007—Patriots, 38-7 (NE) Patriots, 58-6 (D (Buff) 2007—Patriots, 58-7 (Buff) Patriots, 58-7 (Buff)	Patriots, 21-7 (NE)	
Patriots, 17-14 (Butt) Patriots, 14-13 (NE) Patriots, 22-19 (NE) 1986—Patriots, 23-3 (Buff) Patriots, 22-19 (NE) 1987—Patriots, 14-7 (NE) Patriots, 13-7 (Buff) 1988—Bills, 14-14 (NE) Bills, 23-20 (Buff) 1999—Bills, 31-10 (Buff) Patriots, 33-24 (NE) 1990—Bills, 22-17 (NE) Bills, 14-0 (Buff) Patriots, 16-13 (NE) 1992—Bills, 41-7 (NE) Bills, 14-7 (Ruff) 1993—Bills, 38-14 (Buff) Bills, 13-10 (NE) OT 1994—Bills, 38-35 (NE) Patriots, 27-14 (NE) Patriots, 27-14 (NE) Patriots, 31-10 (Buff) 1996—Bills, 17-10 (Buff) Patriots, 31-10 (NE) OT 2001—Patriots, 31-10 (NE) OT 2001—Patriots, 31-10 (NE) OT 2001—Patriots, 31-10 (Buff) Patriots, 27-17 (NE) Patriots, 31-10 (NE) Patriots, 31-10 (NE) Patriots, 31-10 (NE) Patriots, 31-10 (NE) Patriots, 31-10 (NE) Patriots, 31-10 (NE) Patriots, 31-10 (NE) Patriots, 31-10 (NE) Patriots, 31-10 (NE) Patriots, 31-10 (NE) Patriots, 31-10 (NE) Patriots, 31-10 (NE) Patriots, 31-10 (NE) Patriots, 31-10 (NE) Patriots, 31-10 (NE) Patriots, 31-10 (NE) Patriots, 38-7 (N	1984—Patriots, 21-17 (Buff)	
1986—Patriots, 23-3 (Buff) Patriots, 22-19 (NE) 1987—Patriots, 12-7 (NE) Patriots, 13-7 (Buff) 1988—Bills, 16-14 (NE) Bills, 23-20 (Buff) 1989—Bills, 31-10 (Buff) Patriots, 33-24 (NE) 1990—Bills, 27-10 (NE) Bills, 24-10 (NE) Bills, 14-0 (Buff) 1991—Bills, 22-17 (Buff) Patriots, 16-13 (NE) 1992—Bills, 41-7 (NE) Bills, 41-7 (NE) Bills, 38-14 (Buff) 1993—Bills, 38-14 (Buff) 1994—Bills, 38-14 (Buff) 1995—Patriots, 41-17 (Buff) 1995—Patriots, 27-14 (NE) Patriots, 37-14 (NE) Patriots, 37-14 (NE) Patriots, 33-6 (NE) Patriots, 33-6 (NE) Patriots, 31-10 (Buff) 1998—Bills, 13-10 (Buff) 1998—Bills, 13-10 (Buff) Patriots, 27-17 (NE) 1999—Bills, 16-13 (NE) OT Patriots, 21-11 (Ne) Patriots, 21-17 (NE) Patriots, 21-17 (NE) 2004—Patriots, 31-0 (Buff) Patriots, 31-10 (Buff) Patriots, 31-17 (Buff) Patriots, 31-17 (Buff) Patriots, 31-17 (Buff) Patriots, 31-17 (NE) 2004—Patriots, 31-17 (NE) 2005—Patriots, 31-17 (NE) 2005—Patriots, 38-7 (NE) Patriots, 38-7 (NE) Patriots, 28-6 (Buff) 2007—Patriots, 58-10 (Suff) 2008—Patriots, 25-24 (NE) Patriots, 25-24 (NE)	Patriots, 38-10 (NE)	
1986—Patriots, 23-3 (Buff) Patriots, 22-19 (NE) 1987—Patriots, 12-7 (NE) Patriots, 13-7 (Buff) 1988—Bills, 16-14 (NE) Bills, 23-20 (Buff) 1989—Bills, 31-10 (Buff) Patriots, 33-24 (NE) 1990—Bills, 27-10 (NE) Bills, 24-10 (NE) Bills, 14-0 (Buff) 1991—Bills, 22-17 (Buff) Patriots, 16-13 (NE) 1992—Bills, 41-7 (NE) Bills, 41-7 (NE) Bills, 38-14 (Buff) 1993—Bills, 38-14 (Buff) 1994—Bills, 38-14 (Buff) 1995—Patriots, 41-17 (Buff) 1995—Patriots, 27-14 (NE) Patriots, 37-14 (NE) Patriots, 37-14 (NE) Patriots, 33-6 (NE) Patriots, 33-6 (NE) Patriots, 31-10 (Buff) 1998—Bills, 13-10 (Buff) 1998—Bills, 13-10 (Buff) Patriots, 27-17 (NE) 1999—Bills, 16-13 (NE) OT Patriots, 21-11 (Ne) Patriots, 21-17 (NE) Patriots, 21-17 (NE) 2004—Patriots, 31-0 (Buff) Patriots, 31-10 (Buff) Patriots, 31-17 (Buff) Patriots, 31-17 (Buff) Patriots, 31-17 (Buff) Patriots, 31-17 (NE) 2004—Patriots, 31-17 (NE) 2005—Patriots, 31-17 (NE) 2005—Patriots, 38-7 (NE) Patriots, 38-7 (NE) Patriots, 28-6 (Buff) 2007—Patriots, 58-10 (Suff) 2008—Patriots, 25-24 (NE) Patriots, 25-24 (NE)	Patriots, 14-3 (NE)	
Patriots, 13-7 (Buff)  1988—Bills, 16-14 (NE)  Bills, 23-20 (Buff)  1989—Bills, 31-10 (Buff)  Patriots, 33-24 (NE)  1990—Bills, 21-10 (NE)  Bills, 14-0 (Buff)  Patriots, 16-13 (NE)  1992—Bills, 41-7 (NE)  Bills, 41-7 (NE)  Bills, 38-14 (Buff)  1993—Bills, 38-14 (Buff)  1994—Bills, 38-14 (Buff)  Bills, 13-10 (NE) OT  1994—Bills, 38-35 (NE)  Patriots, 41-17 (Buff)  1995—Patriots, 27-14 (NE)  Patriots, 35-25 (Buff)  1996—Bills, 17-10 (Buff)  Patriots, 33-6 (NE)  Patriots, 33-6 (NE)  Patriots, 31-10 (Buff)  1998—Bills, 13-10 (Buff)  1998—Bills, 13-10 (Buff)  Patriots, 25-21 (NE)  1999—Bills, 17-7 (Buff)  Bills, 13-10 (NE) OT  Patriots, 21-11 (NE)  Patriots, 21-11 (NE)  Patriots, 21-11 (NE)  Patriots, 21-17 (NE)  2003—Bills, 31-0 (Buff)  Patriots, 31-0 (Buff)  Patriots, 31-17 (Buff)  Patriots, 31-17 (Buff)  Patriots, 31-17 (Buff)  Patriots, 31-17 (Buff)  Patriots, 31-17 (NE)  2004—Patriots, 31-17 (NE)  2005—Patriots, 29-6 (NE)  Patriots, 28-6 (Buff)  2007—Patriots, 38-7 (NE)  Patriots, 28-6 (Buff)  2008—Patriots, 28-6 (Buff)  2008—Patriots, 25-24 (NE)  Patriots, 25-24 (NE)  Patriots, 25-24 (NE)  Patriots, 25-24 (NE)  Patriots, 25-24 (NE)	1986—Patriots, 23-3 (Buff)	
Patriots, 13-7 (Buff)  1988—Bills, 16-14 (NE)  Bills, 23-20 (Buff)  1989—Bills, 31-10 (Buff)  Patriots, 33-24 (NE)  1990—Bills, 21-10 (NE)  Bills, 14-0 (Buff)  Patriots, 16-13 (NE)  1992—Bills, 41-7 (NE)  Bills, 41-7 (NE)  Bills, 38-14 (Buff)  1993—Bills, 38-14 (Buff)  1994—Bills, 38-14 (Buff)  Bills, 13-10 (NE) OT  1994—Bills, 38-35 (NE)  Patriots, 41-17 (Buff)  1995—Patriots, 27-14 (NE)  Patriots, 35-25 (Buff)  1996—Bills, 17-10 (Buff)  Patriots, 33-6 (NE)  Patriots, 33-6 (NE)  Patriots, 31-10 (Buff)  1998—Bills, 13-10 (Buff)  1998—Bills, 13-10 (Buff)  Patriots, 25-21 (NE)  1999—Bills, 17-7 (Buff)  Bills, 13-10 (NE) OT  Patriots, 21-11 (NE)  Patriots, 21-11 (NE)  Patriots, 21-11 (NE)  Patriots, 21-17 (NE)  2003—Bills, 31-0 (Buff)  Patriots, 31-0 (Buff)  Patriots, 31-17 (Buff)  Patriots, 31-17 (Buff)  Patriots, 31-17 (Buff)  Patriots, 31-17 (Buff)  Patriots, 31-17 (NE)  2004—Patriots, 31-17 (NE)  2005—Patriots, 29-6 (NE)  Patriots, 28-6 (Buff)  2007—Patriots, 38-7 (NE)  Patriots, 28-6 (Buff)  2008—Patriots, 28-6 (Buff)  2008—Patriots, 25-24 (NE)  Patriots, 25-24 (NE)  Patriots, 25-24 (NE)  Patriots, 25-24 (NE)  Patriots, 25-24 (NE)	Patriots, 22-19 (NE)	
1988—Bills, 16-14 (NE) Bills, 23-20 (Buff) 1989—Bills, 31-10 (Buff) Patriots, 33-24 (NE) 1990—Bills, 27-10 (NE) Bills, 14-0 (Buff) 1991—Bills, 22-17 (Buff) Patriots, 16-13 (NE) 1992—Bills, 41-7 (NE) Bills, 16-7 (Buff) 1993—Bills, 38-14 (Buff) Bills, 38-15 (NE) Patriots, 31-10 (NE) OT 1994—Bills, 38-35 (NE) Patriots, 27-14 (NE) Patriots, 31-17 (Buff) 1995—Patriots, 27-14 (NE) Patriots, 33-25 (Buff) 1996—Bills, 17-10 (Buff) Patriots, 33-6 (NE) Patriots, 33-6 (NE) Patriots, 31-10 (Buff) 1998—Bills, 17-7 (Buff) Bills, 13-10 (Buff) Patriots, 31-10 (Buff) Patriots, 31-10 (Buff) OT 2001—Bills, 16-13 (NE) OT 2001—Patriots, 21-11 (NE) Patriots, 21-11 (NE) Patriots, 21-17 (NE) 2003—Bills, 31-0 (Buff) Patriots, 31-10 (Buff) Patriots, 27-17 (NE) 2004—Patriots, 31-17 (Buff) Patriots, 31-10 (Buff) Patriots, 31-10 (RE) Patriots, 31-10 (NE) Patriots, 31-10 (NE) Patriots, 31-10 (NE) Patriots, 31-10 (NE) Patriots, 29-6 (NE) Patriots, 29-6 (NE) Patriots, 38-7 (NE) Patriots, 38-7 (NE) Patriots, 38-7 (NE) Patriots, 38-7 (NE) Patriots, 38-7 (NE) Patriots, 38-7 (NE) Patriots, 38-10 (NE) Patriots, 38-10 (NE) Patriots, 38-10 (NE) Patriots, 38-10 (NE) Patriots, 38-10 (NE) Patriots, 38-10 (NE) Patriots, 38-10 (NE) Patriots, 38-10 (NE) Patriots, 38-10 (NE) Patriots, 28-24 (NE) Patriots, 28-24 (NE)	Patriots, 13-7 (NE)	
1989—Bills, 31-10 (Buff) Patriots, 33-24 (NE) 1990—Bills, 27-10 (NE) Bills, 14-0 (Buff) 1991—Bills, 22-17 (Buff) Patriots, 16-13 (NE) 1992—Bills, 41-7 (NE) Bills, 16-7 (Buff) 1993—Bills, 38-14 (Buff) 1993—Bills, 38-14 (Buff) 1994—Bills, 38-15 (NE) Patriots, 41-17 (Buff) 1995—Patriots, 41-17 (Buff) 1995—Patriots, 27-14 (NE) Patriots, 35-25 (Buff) 1996—Bills, 17-10 (Buff) 1997—Patriots, 33-6 (NE) Patriots, 33-6 (NE) Patriots, 31-10 (Buff) 1998—Bills, 13-10 (Buff) 1998—Bills, 13-10 (Buff) 1999—Bills, 17-7 (Buff) Bills, 13-10 (Suff) 1999—Bills, 16-13 (NE) OT Patriots, 27-17 (NE) 2000—Patriots, 21-11 (NE) Patriots, 27-17 (NE) 2003—Bills, 31-0 (Buff) Patriots, 31-17 (Buff) Patriots, 31-17 (Buff) Patriots, 31-17 (Buff) Patriots, 31-17 (Buff) Patriots, 31-17 (NE) 2004—Patriots, 31-17 (NE) 2005—Patriots, 29-6 (NE) Patriots, 28-6 (Buff) 2007—Patriots, 38-7 (NE) Patriots, 56-10 (Buff) 2008—Patriots, 25-24 (NE) Patriots, 25-24 (NE)	1988—Bills, 16-14 (NE)	
Patriots, 33-24 (NE)  1990—Bills, 27-10 (NE)  Bills, 14-0 (Buff)  1991—Bills, 22-17 (Buff)  Patriots, 16-13 (NE)  1992—Bills, 41-7 (NE)  Bills, 31-10 (NE)  1993—Bills, 38-14 (Buff)  Bills, 38-14 (Buff)  Bills, 38-16 (NE)  Patriots, 38-14 (Buff)  1994—Bills, 38-35 (NE)  Patriots, 27-14 (NE)  Patriots, 27-14 (NE)  Patriots, 28-25 (Buff)  1996—Bills, 17-10 (Buff)  Patriots, 38-6 (NE)  Patriots, 33-6 (NE)  Patriots, 31-10 (Buff)  1998—Bills, 13-10 (Buff)  1998—Bills, 17-7 (Buff)  Bills, 13-10 (Buff)  Patriots, 25-21 (NE)  1999—Bills, 17-7 (Buff)  Bills, 13-10 (NE) OT  2000—Bills, 16-13 (NE) OT  Patriots, 21-11 (NE)  Patriots, 27-17 (NE)  2003—Bills, 31-0 (Buff)  Patriots, 31-17 (Buff)  Patriots, 31-17 (Buff)  Patriots, 31-17 (Buff)  Patriots, 31-17 (NE)  2004—Patriots, 31-17 (NE)  2005—Patriots, 31-17 (NE)  Patriots, 29-6 (NE)  Patriots, 29-6 (NE)  Patriots, 28-6 (Buff)  2007—Patriots, 38-7 (NE)  Patriots, 28-6 (Buff)  2008—Patriots, 28-6 (Buff)  2009—Patriots, 33-0 (NE)  Patriots, 31-0 (NE)  Patriots, 25-24 (NE)  Patriots, 25-24 (NE)  Patriots, 25-24 (NE)	Bills, 23-20 (Buff) 1989—Rills, 31-10 (Ruff)	
Bills, 14-0 (Buff)  1991—Bills, 22-17 (Buff) Patriots, 16-7 (Buff) Patriots, 16-7 (Buff) 1992—Bills, 41-7 (NE) Bills, 38-14 (Buff) 1993—Bills, 38-14 (Buff) Bills, 38-14 (Buff) Bills, 38-15 (NE) Patriots, 27-14 (NE) Patriots, 27-14 (NE) Patriots, 27-14 (NE) Patriots, 35-25 (Buff) 1996—Bills, 17-10 (Buff) Patriots, 28-25 (NE) 1997—Patriots, 33-6 (NE) Patriots, 31-10 (Buff) 1998—Bills, 13-10 (Buff) 1998—Bills, 13-10 (Buff) Patriots, 25-21 (NE) 1999—Bills, 17-7 (Buff) Bills, 13-10 (NE) OT Patriots, 21-11 (NE) OT Patriots, 21-11 (NE) Patriots, 21-11 (NE) Patriots, 21-11 (NE) Patriots, 31-17 (Buff) Patriots, 31-17 (Buff) Patriots, 31-17 (Buff) Patriots, 31-17 (Buff) Patriots, 31-17 (Buff) Patriots, 31-17 (Buff) Patriots, 35-7 (Buff) 2004—Patriots, 29-6 (NE) Patriots, 28-6 (Buff) 2007—Patriots, 38-7 (NE) Patriots, 28-6 (Buff) 2008—Patriots, 28-6 (Buff) 2008—Patriots, 25-24 (NE) Patriots, 25-24 (NE)		
1991—Bills, 22-17 (Buff) Patriols, 16-13 (NE) 1992—Bills, 41-7 (NE) Bills, 41-7 (NE) Bills, 38-14 (Buff) Bills, 38-14 (Buff) Bills, 38-14 (Buff) Bills, 38-14 (NE) OT 1994—Bills, 38-35 (NE) Patriols, 27-14 (NE) Patriols, 37-14 (NE) Patriols, 35-25 (Buff) 1996—Bills, 17-10 (Buff) Patriols, 33-6 (NE) Patriols, 33-6 (NE) Patriols, 31-10 (Buff) 1998—Bills, 13-10 (Buff) Patriols, 31-10 (Buff) Patriols, 25-21 (NE) 1999—Bills, 17-7 (Buff) Bills, 13-10 (NE) OT 2000—Bills, 16-13 (NE) OT Patriols, 21-11 (NE) Patriols, 21-11 (NE) Patriols, 21-11 (NE) 2004—Patriols, 31-17 (Buff) Patriols, 31-10 (Buff) Patriols, 31-10 (NE) 2004—Patriols, 31-17 (Buff) Patriols, 31-17 (Buff) Patriols, 31-16 (NE) 2005—Patriols, 31-16 (NE) Patriols, 38-7 (NE) Patriols, 38-7 (NE) Patriols, 58-6 (Buff) 2007—Patriols, 38-7 (NE) Patriols, 58-10 (Buff) 2008—Patriols, 28-6 (Buff) 2009—Patriols, 31-0 (NE) Patriols, 31-0 (NE)	1990—Bills, 27-10 (NE)	
Patriots, 16-13 (NE)  1992—Bills, 41-7 (NE)  Bills, 16-7 (Buff)  1993—Bills, 38-14 (Buff)  Bills, 38-14 (Buff)  Bills, 38-35 (NE)  Patriots, 41-17 (Buff)  1995—Patriots, 27-14 (NE)  Patriots, 25-25 (Buff)  1996—Bills, 17-10 (Buff)  Patriots, 28-25 (NE)  1997—Patriots, 33-6 (NE)  Patriots, 33-6 (NE)  Patriots, 33-10 (Buff)  Patriots, 25-21 (NE)  1999—Bills, 17-7 (Buff)  Bills, 13-10 (NE) OT  2000—Bills, 16-13 (NE) OT  2001—Patriots, 21-11 (NE)  Patriots, 21-11 (NE)  Patriots, 21-17 (NE)  2003—Bills, 31-0 (Buff)  Patriots, 31-7 (Buff)  Patriots, 31-7 (Buff)  Patriots, 37-7 (Buff)  Patriots, 31-17 (Buff)  Patriots, 31-17 (Buff)  Patriots, 31-17 (Buff)  Patriots, 31-10 (NE)  2005—Patriots, 31-17 (NE)  2005—Patriots, 31-10 (NE)  Patriots, 38-7 (NE)  Patriots, 38-7 (NE)  Patriots, 38-7 (NE)  Patriots, 38-7 (NE)  Patriots, 38-7 (NE)  Patriots, 38-7 (NE)  Patriots, 33-0 (Muff)  2008—Patriots, 33-10 (NE)  Patriots, 33-10 (NE)  Patriots, 33-10 (NE)  Patriots, 38-10 (NE)	1991—Bills, 22-17 (Buff)	
Bills, 16-7 (Buff) 1993—Bills, 38-14 (Buff) Bills, 38-14 (NE) OT 1994—Bills, 38-35 (NE) Patriots, 27-14 (NE) Patriots, 27-14 (NE) Patriots, 35-25 (Buff) 1996—Bills, 17-10 (Buff) Patriots, 33-6 (NE) Patriots, 33-6 (NE) Patriots, 33-10 (Buff) 1998—Bills, 13-10 (Buff) Patriots, 31-10 (Buff) Patriots, 31-10 (Buff) Patriots, 25-21 (NE) 1999—Bills, 17-7 (Buff) Bills, 13-10 (NE) OT 2000—Bills, 16-13 (NE) OT 201—Patriots, 21-11 (NE) Patriots, 21-11 (NE) Patriots, 21-11 (NE) Patriots, 27-17 (NE) 2003—Bills, 31-0 (Buff) Patriots, 31-17 (Buff) Patriots, 31-17 (Buff) Patriots, 31-17 (Buff) Patriots, 35-7 (Buff) 2004—Patriots, 35-7 (Buff) 2005—Patriots, 28-6 (Buff) 2007—Patriots, 38-7 (NE) Patriots, 56-10 (Buff) 2008—Patriots, 56-10 (Buff) 2008—Patriots, 13-0 (ME) Patriots, 13-0 (Buff) 2009—Patriots, 25-24 (NE) Patriots, 25-24 (NE) Patriots, 25-24 (NE) Patriots, 25-24 (NE)	Patriots, 16-13 (NE)	
1993—Bills, 38-14 (Buff) Bills, 13-10 (NE) OT 1994—Bills, 38-35 (NE) Patriots, 41-17 (Buff) 1995—Patriots, 27-14 (NE) Patriots, 35-25 (Buff) 1996—Bills, 17-10 (Buff) Patriots, 38-6 (NE) Patriots, 33-6 (NE) Patriots, 33-6 (NE) Patriots, 31-10 (Buff) 1998—Bills, 13-10 (Buff) Patriots, 31-10 (Buff) Patriots, 31-10 (NE) OT 2000—Bills, 16-13 (NE) OT 2001—Patriots, 13-10 (Buff) OT 2001—Patriots, 13-10 (Buff) OT 2001—Patriots, 21-11 (NE) Patriots, 21-11 (NE) Patriots, 27-17 (NE) 2003—Bills, 31-0 (Buff) Patriots, 31-17 (Buff) Patriots, 31-17 (Buff) Patriots, 31-17 (Buff) Patriots, 31-17 (Buff) Patriots, 31-10 (NE) 2004—Patriots, 19-17 (NE) 2005—Patriots, 19-17 (NE) Patriots, 38-7 (NE) Patriots, 56-10 (Buff) 2007—Patriots, 38-7 (NE) Patriots, 51-10 (NE) Patriots, 13-10 (NE) Patriots, 13-0 (Buff) 2009—Patriots, 25-24 (NE) Patriots, 25-24 (NE) Patriots, 25-24 (NE)	1992—Bills, 41-7 (NE)   Rills 16-7 (Ruff)	
1994—Bills, 38-35 (NE) Patriots, 41-17 (Buff) 1995—Patriots, 27-14 (NE) Patriots, 27-14 (NE) Patriots, 35-25 (Buff) 1996—Bills, 17-10 (Buff) Patriots, 28-25 (NE) 1997—Patriots, 33-6 (NE) Patriots, 33-6 (NE) Patriots, 31-10 (Buff) 1998—Bills, 13-10 (Buff) Patriots, 25-21 (NE) 1999—Bills, 17-7 (Buff) Bills, 13-10 (NE) OT 2000—Bills, 16-13 (NE) OT Patriots, 13-10 (Buff) OT 2001—Patriots, 21-11 (NE) Patriots, 21-11 (NE) Patriots, 27-17 (NE) 2003—Bills, 31-0 (Buff) Patriots, 31-17 (Buff) Patriots, 31-17 (Buff) Patriots, 31-17 (Buff) 2004—Patriots, 31-17 (Buff) 2005—Patriots, 29-6 (NE) Patriots, 29-6 (NE) Patriots, 28-6 (Buff) 2007—Patriots, 38-7 (NE) Patriots, 56-10 (Buff) 2008—Patriots, 33-0 (NE) Patriots, 28-6 (Buff) 2009—Patriots, 31-0 (NE) Patriots, 31-10 (NE) Patriots, 13-0 (Buff) 2009—Patriots, 25-24 (NE) Patriots, 25-24 (NE) Patriots, 25-24 (NE)	1993—Bills, 38-14 (Buff)	
Patriots, 41-17 (Buff)  1995—Patriots, 27-14 (NE) Patriots, 27-14 (NE) Patriots, 35-25 (Buff)  1996—Bills, 17-10 (Buff) Patriots, 28-25 (NE)  1997—Patriots, 33-6 (NE) Patriots, 33-10 (Buff)  1998—Bills, 31-10 (Buff) Patriots, 25-21 (NE)  1999—Bills, 17-7 (Buff) Bills, 13-10 (NE) OT  2000—Bills, 16-13 (NE) OT Patriots, 21-11 (NE) OT  2001—Patriots, 21-11 (NE) Patriots, 27-17 (NE)  2002—Patriots, 38-7 (Buff) Patriots, 37-10 (Buff) Patriots, 31-10 (Buff) Patriots, 31-17 (Buff) Patriots, 31-17 (Buff) Patriots, 31-17 (Buff) Patriots, 31-17 (Buff) Patriots, 29-6 (NE)  2005—Patriots, 19-17 (NE) Patriots, 9-17 (NE) Patriots, 56-10 (Buff) 2007—Patriots, 38-7 (NE) Patriots, 38-7 (NE) Patriots, 31-10 (NE) Patriots, 31-10 (NE) Patriots, 31-10 (NE) Patriots, 31-10 (NE) Patriots, 31-10 (NE) Patriots, 31-10 (NE) Patriots, 31-10 (NE) Patriots, 31-10 (NE) Patriots, 31-10 (NE) Patriots, 31-10 (NE)	Bills, 13-10 (NE) OT	
1995—Patriots, 27-14 (WE) Patriots, 35-25 (Buff) 1996—Bills, 17-10 (Buff) Patriots, 28-25 (NE) 1997—Patriots, 33-6 (NE) Patriots, 33-6 (NE) Patriots, 33-10 (Buff) 1998—Bills, 13-10 (Buff) Patriots, 25-21 (NE) 1999—Bills, 17-7 (Buff) Bills, 13-10 (NE) OT 2000—Bills, 16-13 (NE) OT 2001—Patriots, 21-11 (NE) Patriots, 21-11 (NE) Patriots, 21-17 (NE) 2002—Patriots, 38-7 (Buff) Patriots, 37-17 (NE) 2003—Bills, 31-0 (Buff) Patriots, 31-17 (Buff) Patriots, 31-17 (Buff) Patriots, 31-17 (Buff) Patriots, 31-3 (NE) 2005—Patriots, 29-6 (NE) 2005—Patriots, 19-17 (NE) Patriots, 38-7 (NE) Patriots, 56-10 (Buff) 2007—Patriots, 38-7 (NE) Patriots, 56-10 (Buff) 2008—Patriots, 33-0 (NE) Patriots, 13-0 (ME) Patriots, 13-0 (ME) Patriots, 25-24 (NE) Patriots, 25-24 (NE) Patriots, 25-24 (NE)	Patriots 41-17 (Buff)	
1996—Bills, 17-10 (Buff) Patriots, 28-25 (NE) 1997—Patriots, 33-6 (NE) Patriots, 33-6 (NE) Patriots, 33-10 (Buff) 1998—Bills, 31-10 (Buff) Patriots, 25-21 (NE) 1999—Bills, 17-7 (Buff) Bills, 13-10 (NE) OT 2000—Bills, 16-13 (NE) OT Patriots, 13-10 (Buff) OT 2001—Patriots, 13-10 (Buff) OT 2001—Patriots, 21-11 (NE) Patriots, 27-17 (NE) 2003—Bills, 31-0 (Buff) Patriots, 37-17 (NE) 2004—Patriots, 31-17 (Buff) Patriots, 31-10 (NE) 2004—Patriots, 31-17 (Buff) Patriots, 29-6 (NE) 2005—Patriots, 19-17 (NE) Patriots, 19-17 (NE) Patriots, 28-6 (Buff) 2007—Patriots, 38-7 (NE) Patriots, 31-10 (NE) Patriots, 13-10 (NE) Patriots, 31-10 (NE) Patriots, 31-10 (NE) Patriots, 33-7 (NE) Patriots, 31-10 (NE) Patriots, 31-10 (NE) Patriots, 31-10 (NE) Patriots, 31-10 (NE) Patriots, 31-10 (NE) Patriots, 31-10 (NE) Patriots, 31-10 (NE)	1995—Patriots, 27-14 (NE)	
Patriots, 28-25 (NE)  1997—Patriots, 33-6 (NE) Patriots, 33-6 (NE) Patriots, 33-10 (Buff)  1998—Bills, 13-10 (Buff) Patriots, 25-21 (NE)  1999—Bills, 17-7 (Buff) Bills, 13-10 (NE) OT 2000—Bills, 16-13 (NE) OT Patriots, 21-11 (NE) Patriots, 21-11 (NE) Patriots, 21-17 (NE)  2002—Patriots, 38-7 (Buff) Patriots, 27-17 (NE)  2003—Bills, 31-0 (Buff) Patriots, 31-17 (Buff) Patriots, 31-17 (Buff) Patriots, 31-17 (NE)  2004—Patriots, 31-17 (NE)  2005—Patriots, 21-16 (NE) Patriots, 35-7 (Buff)  2006—Patriots, 19-17 (NE) Patriots, 28-6 (Buff)  2007—Patriots, 56-10 (Buff)  2008—Patriots, 50-10 (NE) Patriots, 13-0 (Buff)  2008—Patriots, 20-10 (NE) Patriots, 25-24 (NE) Patriots, 25-24 (NE) Patriots, 25-24 (NE) Patriots, 25-24 (NE) Patriots, 25-24 (NE) Patriots, 25-24 (NE) Patriots, 25-24 (NE) Patriots, 25-24 (NE)		
1997—Patriots, 33-6 (NE) Patriots, 31-10 (Buff) 1998—Bills, 13-10 (Buff) Patriots, 25-21 (NE) 1999—Bills, 17-7 (Buff) Bills, 13-10 (Puff) Bills, 13-10 (Puff) Patriots, 13-10 (Buff) OT 2000—Bills, 16-13 (NE) OT Patriots, 21-11 (NE) Patriots, 21-11 (NE) Patriots, 21-17 (NE) 2003—Bills, 31-0 (Buff) Patriots, 27-17 (NE) 2004—Patriots, 31-17 (Buff) Patriots, 31-17 (Buff) Patriots, 35-7 (Buff) Patriots, 35-7 (Buff) 2005—Patriots, 21-16 (NE) Patriots, 25-7 (Buff) 2006—Patriots, 19-17 (NE) Patriots, 28-6 (Buff) 2007—Patriots, 38-7 (NE) Patriots, 56-10 (Buff) 2008—Patriots, 20-10 (NE) Patriots, 13-0 (Buff) 2009—Patriots, 25-24 (NE) Patriots, 25-24 (NE)	Patriots 28-25 (NF)	
Patriots, 31-10 (Buff) 1998—Bills, 13-10 (Buff) Patriots, 25-21 (NE) 1999—Bills, 17-7 (Buff) Bills, 13-10 (NE) OT 2000—Bills, 16-13 (NE) OT Patriots, 13-10 (Buff) OT 2001—Patriots, 21-11 (NE) Patriots, 21-11 (NE) Patriots, 27-17 (NE) 2002—Patriots, 38-7 (Buff) Patriots, 27-17 (NE) 2003—Bills, 31-0 (Buff) Patriots, 31-10 (Buff) Patriots, 31-17 (Buff) Patriots, 31-17 (Buff) Patriots, 29-6 (NE) 2005—Patriots, 21-16 (NE) Patriots, 35-7 (Buff) 2006—Patriots, 19-17 (NE) Patriots, 28-6 (Buff) 2007—Patriots, 38-7 (NE) Patriots, 56-10 (Buff) 2008—Patriots, 13-0 (Buff) 2009—Patriots, 13-0 (Buff) 2009—Patriots, 25-24 (NE) Patriots, 25-24 (NE)	1997—Patriots, 33-6 (NE)	
Patriots, 25-21 (NE)  1999—Bills, 17-7 (Buff)  Bills, 13-10 (NE) OT  2000—Bills, 16-13 (NE) OT  Patriots, 13-10 (Buff) OT  2001—Patriots, 21-11 (NE)  Patriots, 21-11 (NE)  Patriots, 31-7 (Buff)  Patriots, 37-17 (NE)  2003—Bills, 31-0 (Buff)  Patriots, 31-17 (Buff)  Patriots, 31-17 (Buff)  Patriots, 35-7 (Buff)  Patriots, 35-7 (Buff)  2005—Patriots, 21-16 (NE)  Patriots, 25-7 (Buff)  2006—Patriots, 19-17 (NE)  Patriots, 28-6 (Buff)  2007—Patriots, 38-7 (NE)  Patriots, 56-10 (Buff)  2008—Patriots, 20-10 (NE)  Patriots, 13-0 (Buff)  2009—Patriots, 25-24 (NE)  Patriots, 25-24 (NE)  Patriots, 25-24 (NE)	Patriots, 31-10 (Buff)	
1999—Bills, 17-7 (Buff) Bills, 13-10 (NE) OT 2000—Bills, 16-13 (NE) OT Patriots, 13-10 (NE) OT Patriots, 21-11 (NE) Patriots, 21-11 (NE) Patriots, 38-7 (Buff) OT 2002—Patriots, 38-7 (Buff) Patriots, 27-17 (NE) 2003—Bills, 31-0 (Buff) Patriots, 31-10 (NE) 2004—Patriots, 31-17 (Buff) Patriots, 31-17 (Buff) Patriots, 35-7 (Buff) 2005—Patriots, 29-6 (NE) 2005—Patriots, 19-17 (NE) Patriots, 28-6 (Buff) 2007—Patriots, 38-7 (NE) Patriots, 56-10 (Buff) 2008—Patriots, 13-10 (NE) Patriots, 13-0 (Buff) 2009—Patriots, 25-24 (NE) Patriots, 25-24 (NE) Patriots, 25-24 (NE) Patriots, 13-10 (Buff)		
Patriots, 13-10 (Buff) OT 2001—Patriots, 21-11 (NE) Patriots, 21-11 (NE) Patriots, 12-9 (Buff) OT 2002—Patriots, 38-7 (Buff) Patriots, 27-17 (NE) 2003—Bills, 31-0 (Buff) Patriots, 31-17 (NE) 2004—Patriots, 31-17 (Buff) Patriots, 29-6 (NE) 2005—Patriots, 21-16 (NE) Patriots, 35-7 (Buff) 2006—Patriots, 19-17 (NE) Patriots, 38-7 (NE) Patriots, 38-7 (NE) Patriots, 56-10 (Buff) 2008—Patriots, 56-10 (Buff) 2008—Patriots, 13-0 (Buff) 2009—Patriots, 25-24 (NE) Patriots, 25-24 (NE) Patriots, 25-24 (NE) Patriots, 13-10 (Buff)	1999—Bills, 17-7 (Buff)	
Patriots, 13-10 (Buff) OT 2001—Patriots, 21-11 (NE) Patriots, 21-11 (NE) Patriots, 12-9 (Buff) OT 2002—Patriots, 38-7 (Buff) Patriots, 27-17 (NE) 2003—Bills, 31-0 (Buff) Patriots, 31-17 (NE) 2004—Patriots, 31-17 (Buff) Patriots, 29-6 (NE) 2005—Patriots, 21-16 (NE) Patriots, 35-7 (Buff) 2006—Patriots, 19-17 (NE) Patriots, 38-7 (NE) Patriots, 38-7 (NE) Patriots, 56-10 (Buff) 2008—Patriots, 56-10 (Buff) 2008—Patriots, 13-0 (Buff) 2009—Patriots, 25-24 (NE) Patriots, 25-24 (NE) Patriots, 25-24 (NE) Patriots, 13-10 (Buff)	Bills, 13-10 (NE) OT	
2001—Patriots, 21-11 (NE) Patriots, 12-9 (Buff) OT 2002—Patriots, 38-7 (Buff) Patriots, 37-17 (NE) 2003—Bills, 31-0 (Buff) Patriots, 31-0 (NE) 2004—Patriots, 31-17 (Buff) Patriots, 29-6 (NE) 2005—Patriots, 21-16 (NE) Patriots, 35-7 (Buff) 2006—Patriots, 28-6 (Buff) 2007—Patriots, 38-7 (NE) Patriots, 56-10 (Buff) 2008—Patriots, 56-10 (Buff) 2008—Patriots, 20-10 (NE) Patriots, 13-0 (Buff) 2009—Patriots, 25-24 (NE) Patriots, 25-24 (NE) Patriots, 13-10 (Buff)	Patriots, 13-10 (Buff) OT	
2003—018, 31-0 (Bulf) Patriots, 31-0 (NE) 2004—Patriots, 31-17 (Buff) Patriots, 29-6 (NE) 2005—Patriots, 21-16 (NE) Patriots, 35-7 (Buff) 2006—Patriots, 19-17 (NE) Patriots, 28-6 (Buff) 2007—Patriots, 38-7 (NE) Patriots, 56-10 (Buff) 2008—Patriots, 20-10 (NE) Patriots, 13-0 (Buff) 2009—Patriots, 25-24 (NE) Patriots, 25-24 (NE) Patriots, 25-10 (Buff)	2001—Patriots, 21-11 (NF)	
2003—018, 31-0 (Bulf) Patriots, 31-0 (NE) 2004—Patriots, 31-17 (Buff) Patriots, 29-6 (NE) 2005—Patriots, 21-16 (NE) Patriots, 35-7 (Buff) 2006—Patriots, 19-17 (NE) Patriots, 28-6 (Buff) 2007—Patriots, 38-7 (NE) Patriots, 56-10 (Buff) 2008—Patriots, 20-10 (NE) Patriots, 13-0 (Buff) 2009—Patriots, 25-24 (NE) Patriots, 25-24 (NE) Patriots, 25-10 (Buff)	Patriots, 12-9 (Buff) U1 2002—Patriots 38-7 (Buff)	
2003—018, 31-0 (Bulf) Patriots, 31-0 (NE) 2004—Patriots, 31-17 (Buff) Patriots, 29-6 (NE) 2005—Patriots, 21-16 (NE) Patriots, 35-7 (Buff) 2006—Patriots, 19-17 (NE) Patriots, 28-6 (Buff) 2007—Patriots, 38-7 (NE) Patriots, 56-10 (Buff) 2008—Patriots, 20-10 (NE) Patriots, 13-0 (Buff) 2009—Patriots, 25-24 (NE) Patriots, 25-24 (NE) Patriots, 25-10 (Buff)	Patriots, 27-17 (NE)	
2006—Patriots, 19-17 (NE) Patriots, 28-6 (Buff) 2007—Patriots, 38-7 (NE) Patriots, 56-10 (Buff) 2008—Patriots, 56-10 (Buff) 2008—Patriots, 13-0 (Buff) 2009—Patriots, 25-24 (NE) Patriots, 71-10 (Buff)	2003—Bills, 31-0 (Buff)	
2006—Patriots, 19-17 (NE) Patriots, 28-6 (Buff) 2007—Patriots, 38-7 (NE) Patriots, 56-10 (Buff) 2008—Patriots, 56-10 (Buff) 2008—Patriots, 13-0 (Buff) 2009—Patriots, 25-24 (NE) Patriots, 71-10 (Buff)	2004—Patriots, 31-17 (Buff)	
2006—Patriots, 19-17 (NE) Patriots, 28-6 (Buff) 2007—Patriots, 38-7 (NE) Patriots, 56-10 (Buff) 2008—Patriots, 56-10 (Buff) 2008—Patriots, 13-0 (Buff) 2009—Patriots, 25-24 (NE) Patriots, 71-10 (Buff)	Patriots, 29-6 (NE)	
2006—Patriots, 19-17 (NE) Patriots, 28-6 (Buff) 2007—Patriots, 38-7 (NE) Patriots, 56-10 (Buff) 2008—Patriots, 20-10 (NE) Patriots, 13-0 (Buff) 2009—Patriots, 25-24 (NE) Patriots, 17-10 (Ruff)	2005—Patriots, 21-16 (NE) Patriots, 35-7 (Ruff)	
2007—Patriots, 38-7 (NE) Patriots, 56-10 (Buff) 2008—Patriots, 20-10 (NE) Patriots, 13-0 (Buff) 2009—Patriots, 25-24 (NE) 2009—Patriots, 25-24 (NE)	2006—Patriots, 19-17 (NE)	
Patriots, 56-10 (Buff) 2008—Patriots, 20-10 (NE) Patriots, 13-0 (Buff) 2009—Patriots, 25-24 (NE) Patriots 17-10 (Buff)	Patriots, 28-6 (Buff)	
Patriots, 13-0 (Buff) 2009—Patriots, 25-24 (NE) Patriots, 17-10 (Buff)	Patriots, 56-10 (Buff)	
2009—Patriots, 25-24 (NE) Patriots, 17-10 (Buff)	2008—Patriots, 20-10 (NE)	
Patriots, 17-10 (Buff) 2010—Patriots, 38-30 (NE)	2009—Patriots, 13-0 (Buff)	
2010—Patriots, 38-30 (NE)	Patriots, 17-10 (Buff)	
-	2010—Patriots, 38-30 (NE)	

Patriots, 34-3 (Buff)
2011—Bills, 34-31 (Buff)
Patriots, 49-21 (NE)
2012—Patriots, 52-28 (Buff)
Patriots, 37-31 (NE)
Patriots, 37-31 (NE) 2013—Patriots, 23-21 (Buff)
Patriots, 34-20 (NE) 2014—Patriots, 37-22 (Buff) Bills, 17-9 (NE)
2014—Patriots, 37-22 (Buff)
Bills 17-9 (NF)
2015—Patriots 40-32 (Buff)
2015—Patriots, 40-32 (Buff) Patriots, 20-13 (NE)
2016—Bills, 16-0 (NE)
Dotriots 41 2E (Duff)
Patriots, 41-25 (Buff)
2017—Patriots, 23-3 (Buff)
Patriots, 37-16 (NE) 2018—Patriots, 25-6 (Buff)
2018—Patriots, 25-6 (Buff)
Patriots, 24-12 (NE)
2019—Patriots, 16-10 (Buff)
Patriots, 24-12 (NE) 2019—Patriots, 16-10 (Buff) Patriots, 24-17 (NE)
2020—Bills, 24-21 (Buff)
Bills, 38-9 (NE)
2021—Patriots, 14-10 (Buff)
Bills, 33-21 (NE)
***Bills, 47-17 (Buff)
2022 Pille 24 10 (NE)
2022—Bills, 24-10 (NE)
Bills, 35-23 (Buff)
(RS Pts.—Patriots 2,746, Bills 2,328) (PS Pts.—Bills 55, Patriots 43)
(PS Pts.—Bills 55, Patriots 43)
*Franchise in Boston prior to 1971
**Division Playoff
***AFC Wild Card Playoff
BUFFALO vs. NEW ÓRLEANS
RS: Saints lead series 7-5
1973—Saints 13-0 (NO)
1980—Rills 35-26 (NO)
1973—Saints, 13-0 (NO) 1980—Bills, 35-26 (NO) 1983—Bills, 27-21 (B) 1989—Saints, 22-19 (B)
1000 Coints 22 10 (D)
1989—Salinis, 22-19 (B) 1992—Bills, 20-16 (NO) 1998—Bills, 45-33 (NO) 2001—Salinis, 24-6 (B) 2005—Salinis, 19-7 (San Antonio) 2009—Salinis, 35-17 (NO) 2017—Salinis, 47-10 (B) 2021—Bills, 31-6 (NO) (RS PIs.—Salinis 289, Bills 224)
1992—Bills, 20-10 (NO)
1998—BIIIS, 45-33 (NO)
2001—Saints, 24-6 (B)
2005—Saints, 19-7 (San Antonio)
2009—Saints, 27-7 (B)
2013—Saints, 35-17 (NO)
2017—Saints, 47-10 (B)
2021—Bills, 31-6 (NO)
(RS Pts.—Saints 289, Bills 224)
BUFFALO vs. N.Y. GIANTS
RS: Bills lead series, 7-6;
PS: Giants lead series, 1-0
1070 Cianto 20 4 (NV)
1970—Giants, 20-6 (NY)
1970—Giants, 20-6 (NY) 1975—Giants, 17-14 (B)
1970—Giants, 20-6 (NY) 1975—Giants, 17-14 (B)
1970—Giants, 20-6 (NY) 1975—Giants, 17-14 (B)
1970—Giants, 20-6 (NY) 1975—Giants, 17-14 (B) 1978—Bills, 41-17 (B) 1987—Bills, 6-3 (B) OT 1990—Bills, 17-13 (NY)
1970—Giants, 20-6 (NY) 1975—Giants, 17-14 (B) 1978—Bills, 41-17 (B) 1987—Bills, 6-3 (B) OT 1990—Bills, 17-13 (NY) Giants, 20-19 (Tanna)
1970—Giants, 20-6 (NY) 1975—Giants, 17-14 (B) 1978—Bills, 41-17 (B) 1987—Bills, 6-3 (B) OT 1990—Bills, 17-13 (NY) Giants, 20-19 (Tanna)
1970—Giants, 20-6 (NY) 1975—Giants, 17-14 (B) 1978—Bills, 41-17 (B) 1987—Bills, 6-3 (B) OT 1990—Bills, 17-13 (NY) Giants, 20-19 (Tanna)
1970—Giants, 20-6 (NY) 1975—Giants, 17-14 (B) 1978—Bills, 41-17 (B) 1987—Bills, 6-3 (B) OT 1990—Bills, 17-13 (NY) Giants, 20-19 (Tanna)
1970—Giants, 20-6 (NY) 1975—Giants, 17-14 (B) 1978—Bills, 41-17 (B) 1987—Bills, 6-3 (B) OT 1990—Bills, 17-13 (NY) "Giants, 20-19 (Tampa) 1993—Bills, 17-14 (B) 1996—Bills, 23-20 (NY) OT 1999—Giants, 19-17 (B) 2003—Bills 24-7 (NY)
1970—Giants, 20-6 (NY) 1975—Giants, 17-14 (B) 1978—Bills, 41-17 (B) 1987—Bills, 6-3 (B) OT 1990—Bills, 17-13 (NY) "Giants, 20-19 (Tampa) 1993—Bills, 17-14 (B) 1996—Bills, 23-20 (NY) OT 1999—Giants, 19-17 (B) 2003—Bills 24-7 (NY)
1970—Giants, 20-6 (NY) 1975—Giants, 17-14 (B) 1978—Bills, 41-17 (B) 1987—Bills, 6-3 (B) OT 1990—Bills, 17-13 (NY) "Giants, 20-19 (Tampa) 1993—Bills, 17-14 (B) 1996—Bills, 23-20 (NY) OT 1999—Giants, 19-17 (B) 2003—Bills 24-7 (NY)
1970—Giants, 20-6 (NY) 1975—Giants, 17-14 (B) 1978—Bills, 41-17 (B) 1987—Bills, 6-3 (B) OT 1990—Bills, 17-13 (NY) "Giants, 20-19 (Tampa) 1993—Bills, 17-14 (B) 1996—Bills, 23-20 (NY) OT 1999—Giants, 19-17 (B) 2003—Bills 24-7 (NY)
1970—Giants, 20-6 (NY) 1975—Giants, 17-14 (B) 1978—Bills, 41-17 (B) 1987—Bills, 6-3 (B) OT 1990—Bills, 17-13 (NY) "Giants, 20-19 (Tampa) 1993—Bills, 17-14 (B) 1996—Bills, 23-20 (NY) OT 1999—Giants, 19-17 (B) 2003—Bills 24-7 (NY)
1970—Giants, 20-6 (NY) 1975—Giants, 17-14 (B) 1978—Bills, 41-17 (B) 1987—Bills, 6-3 (B) OT 1990—Bills, 17-13 (NY) "Giants, 20-19 (Tampa) 1993—Bills, 17-14 (B) 1996—Bills, 23-20 (NY) OT 1999—Giants, 19-17 (B) 2003—Bills, 24-7 (NY) 2007—Giants, 38-21 (B) 2011—Giants, 27-24 (NY) 2015—Giants, 24-10 (B) 2019—Bills (28-14 (NY)
1970—Giants, 20-6 (NY) 1975—Giants, 17-14 (B) 1978—Bills, 41-17 (B) 1987—Bills, 6-3 (B) OT 1990—Bills, 17-13 (NY) "Giants, 20-19 (Tampa) 1993—Bills, 17-14 (B) 1996—Bills, 23-20 (NY) OT 1999—Giants, 19-17 (B) 2003—Bills, 24-7 (NY) 2007—Giants, 38-21 (B) 2011—Giants, 27-24 (NY) 2015—Giants, 24-10 (B) 2019—Bills (28-14 (NY)
1970—Giants, 20-6 (NY) 1975—Giants, 17-14 (B) 1978—Bills, 41-17 (B) 1987—Bills, 41-17 (B) 1997—Bills, 17-13 (NY) "Giants, 20-19 (Tampa) 1993—Bills, 17-14 (B) 1999—Giants, 19-17 (B) 2003—Bills, 23-20 (NY) OT 1999—Giants, 19-17 (B) 2003—Bills, 24-7 (NY) 2007—Giants, 38-21 (B) 2011—Giants, 27-24 (NY) 2015—Giants, 24-10 (B) 2019—Bills, 28-14 (NY) (RS Pts.—Bills 248, Giants 233) (PS Pts.—Giants 20, Bills 19)
1970—Giants, 20-6 (NY) 1975—Giants, 17-14 (B) 1978—Bills, 41-17 (B) 1987—Bills, 41-17 (B) 1987—Bills, 6-3 (B) OT 1990—Bills, 17-13 (NY)
1970—Giants, 20-6 (NY) 1975—Giants, 17-14 (B) 1978—Bills, 41-17 (B) 1987—Bills, 6-3 (B) OT 1990—Bills, 17-13 (NY) "Giants, 20-19 (Tampa) 1993—Bills, 17-14 (B) 1996—Bills, 23-20 (NY) OT 1999—Giants, 19-17 (B) 2003—Bills, 24-7 (NY) 2007—Giants, 38-21 (B) 2011—Giants, 27-24 (NY) 2015—Giants, 24-10 (B) 2019—Bills, 28-14 (NY) (RS Pts.—Bills 248, Giants 233) (PS Pts.—Giants 20, Bills 19) "Super Bowl XXV BUFFALO vs. "N.Y. JETS
1970—Giants, 20-6 (NY) 1975—Giants, 17-14 (B) 1978—Bills, 41-17 (B) 1987—Bills, 6-3 (B) OT 1990—Bills, 17-13 (NY) "Giants, 20-19 (Tampa) 1993—Bills, 17-14 (B) 1996—Bills, 23-20 (NY) OT 1999—Giants, 19-17 (B) 2003—Bills, 24-7 (NY) 2007—Giants, 38-21 (B) 2011—Giants, 27-24 (NY) 2015—Giants, 24-10 (B) 2019—Bills, 28-14 (NY) (RS Pts.—Bills 248, Giants 233) (PS Pts.—Giants 20, Bills 19) "Super Bowl XXV BUFFALO vs. "N.Y. JETS
1970—Giants, 20-6 (NY) 1975—Giants, 17-14 (B) 1978—Bills, 41-17 (B) 1987—Bills, 6-3 (B) OT 1990—Bills, 17-13 (NY) "Giants, 20-19 (Tampa) 1993—Bills, 17-14 (B) 1996—Bills, 23-20 (NY) OT 1999—Giants, 19-17 (B) 2003—Bills, 24-7 (NY) 2007—Giants, 38-21 (B) 2011—Giants, 27-24 (NY) 2015—Giants, 24-10 (B) 2019—Bills, 28-14 (NY) (RS Pts.—Bills 248, Giants 233) (PS Pts.—Giants 20, Bills 19) "Super Bowl XXV BUFFALO vs. "N.Y. JETS
1970—Giants, 20-6 (NY) 1975—Giants, 17-14 (B) 1978—Bills, 41-17 (B) 1987—Bills, 41-17 (B) 1987—Bills, 6-3 (B) OT 1990—Bills, 17-13 (NY)
1970—Giants, 20-6 (NY) 1975—Giants, 17-14 (B) 1978—Bills, 41-17 (B) 1987—Bills, 41-17 (B) 1990—Bills, 17-13 (NY)
1970—Giants, 20-6 (NY) 1975—Giants, 17-14 (B) 1978—Bills, 41-17 (B) 1987—Bills, 41-17 (B) 1987—Bills, 41-17 (B) 1998—Bills, 17-13 (NY)
1970—Giants, 20-6 (NY) 1975—Giants, 17-14 (B) 1978—Bills, 41-17 (B) 1987—Bills, 41-17 (B) 1987—Bills, 41-17 (B) 1998—Bills, 17-13 (NY)
1970—Giants, 20-6 (NY) 1975—Giants, 17-14 (B) 1978—Bills, 41-17 (B) 1987—Bills, 41-17 (B) 1987—Bills, 41-17 (B) 1998—Bills, 17-13 (NY)
1970—Giants, 20-6 (NY) 1975—Giants, 17-14 (B) 1978—Bills, 41-17 (B) 1987—Bills, 41-17 (B) 1987—Bills, 41-17 (B) 1998—Bills, 17-13 (NY)
1970—Giants, 20-6 (NY) 1975—Giants, 17-14 (B) 1978—Bills, 41-17 (B) 1987—Bills, 41-17 (B) 1987—Bills, 6-3 (B) OT 1990—Bills, 17-13 (NY) "Giants, 20-19 (Tampa) 1993—Bills, 17-14 (B) 1999—Giants, 19-17 (B) 2003—Bills, 24-7 (NY) 2007—Giants, 38-21 (B) 2011—Giants, 27-24 (NY) 2015—Giants, 27-24 (NY) 2015—Giants, 24-10 (B) 2019—Bills, 28-14 (NY) (RS Pts.—Bills 248, Giants 233) (PS Pts.—Giants 20, Bills 19) "Super Bowl XXV BUFFALO vs. "N.Y. JETS RS: Bills lead series, 67-57; PS: Bills lead series, 1-0 1960—Titans, 27-3 (NY) Titans, 17-13 (B) 1961—Bills, 41-31 (B) Titans, 21-14 (NY) 1962—Titans, 17-6 (B) Bills, 20-3 (NY)
1970—Giants, 20-6 (NY) 1975—Giants, 17-14 (B) 1978—Bills, 41-17 (B) 1987—Bills, 41-17 (B) 1987—Bills, 6-3 (B) OT 1990—Bills, 17-13 (NY) "Giants, 20-19 (Tampa) 1993—Bills, 17-14 (B) 1996—Bills, 23-20 (NY) OT 1999—Giants, 19-17 (B) 2003—Bills, 24-7 (NY) 2007—Giants, 38-21 (B) 2011—Giants, 27-24 (NY) 2015—Giants, 24-10 (B) 2019—Bills, 28-14 (NY) (RS Pts.—Bills 248, Giants 233) (PS Pts.—Giants 20, Bills 19) "Super Bom XXV BUFFALO vs. "N.Y. JETS RS: Bills lead series, 67-57; PS: Bills lead series, 1-0 1960—Titans, 27-3 (NY) Titans, 17-13 (B) 1961—Bills, 41-31 (B) Titans, 21-14 (NY) 1963—Bills, 20-3 (NY) 1963—Titans, 17-6 (B) Bills, 20-3 (NY) 1963—Bills, 44-31 (B)
1970—Giants, 20-6 (NY) 1975—Giants, 17-14 (B) 1978—Bills, 41-17 (B) 1987—Bills, 41-17 (B) 1987—Bills, 6-3 (B) OT 1990—Bills, 17-13 (NY) "Giants, 20-19 (Tampa) 1993—Bills, 17-14 (B) 1996—Bills, 23-20 (NY) OT 1999—Giants, 19-17 (B) 2003—Bills, 24-7 (NY) 2007—Giants, 38-21 (B) 2011—Giants, 27-24 (NY) 2015—Giants, 24-10 (B) 2019—Bills, 28-14 (NY) (RS Pts.—Bills 248, Giants 233) (PS Pts.—Giants 20, Bills 19) "Super Bom XXV BUFFALO vs. "N.Y. JETS RS: Bills lead series, 67-57; PS: Bills lead series, 1-0 1960—Titans, 27-3 (NY) Titans, 17-13 (B) 1961—Bills, 41-31 (B) Titans, 21-14 (NY) 1963—Bills, 20-3 (NY) 1963—Titans, 17-6 (B) Bills, 20-3 (NY) 1963—Bills, 44-31 (B)
1970—Giants, 20-6 (NY) 1975—Giants, 17-14 (B) 1978—Bills, 41-17 (B) 1987—Bills, 41-17 (B) 1987—Bills, 6-3 (B) OT 1990—Bills, 17-13 (NY) "Giants, 20-19 (Tampa) 1993—Bills, 17-14 (B) 1999—Giants, 19-17 (B) 2003—Bills, 24-7 (NY) 2007—Giants, 38-21 (B) 2011—Giants, 27-24 (NY) 2015—Giants, 27-24 (NY) 2015—Giants, 24-10 (B) 2019—Bills, 28-14 (NY) (RS Pts.—Bills 248, Giants 233) (PS Pts.—Giants 20, Bills 19) "Super Bowl XXV BUFFALO vs. "N.Y. JETS RS: Bills lead series, 67-57; PS: Bills lead series, 1-0 1960—Titans, 27-3 (NY) Titans, 17-13 (B) 1961—Bills, 41-31 (B) Titans, 21-14 (NY) 1962—Titans, 17-6 (B) Bills, 20-3 (NY)





1965-Bills, 33-21 (B)	ALL-TIME T
1906-bills, 33-23 (NY)   1916-bills, 21-12 (NY)   1918-bills, 21-13 (NY)   1968-bills, 20-10 (NY)   1968-bills, 37-35 (B)   1958-bills, 37-35 (B)   1958-bills, 37-35 (B)   1958-bills, 37-35 (B)   1958-bills, 34-31 (B)   1958-bills, 34-31 (B)   1958-bills, 34-31 (B)   1958-bills, 34-31 (B)   1958-bills, 34-31 (B)   1958-bills, 34-14 (NY)   1973-bills, 9-7 (B)   1958-bills, 34-14 (NY)   1974-bills, 16-12 (B)   1958-bills, 34-14 (NY)   1975-bills, 24-14 (B)   1958-bills, 24-14 (B)   1958-bills, 24-14 (B)   1958-bills, 24-19 (B)   1958-bills, 24-10 (NY)   1958-bills, 24-10 (NY)   1958-bills, 24-10 (NY)   1958-bills, 24-10 (NY)   1958-bills, 24-10 (B)   1958-bills, 24-17 (NY)   1958-bills, 24-18 (NY)   1958-bills, 24-19 (NY)   1958-bills, 37-14 (NY)   1958-bills, 37-14 (NY)   1958-bills, 37-14 (NY)   1959-bills, 34-3 (D)   1959-bills, 34-3 (D)   1959-bills, 34-3 (D)   1959-bills, 34-3 (D)   1959-bills, 34-10 (D)   1959-bills, 34-12 (NY)   1958-bills, 34-10 (D)   1959-bills, 24-20 (NY)   1958-bills, 24-20 (NY)	1965—Bills, 33-21 (B)
196/-Bills, 20-10 (NY)   1968-Bills, 37-35 (B)   Jets, 20-10 (NY)   1968-Bills, 37-35 (B)   Jets, 25-21 (NY)   1969-Jets, 33-19 (B)   Jets, 16-6 (NY)   1970-Bills, 34-31 (B)   Bills, 10-6 (NY)   1971-Jets, 28-17 (NY)   Jets, 20-7 (B)   1972-Jets, 41-24 (B)   Jets, 41-3 (NY)   1973-Bills, 9-7 (B)   Bills, 34-14 (NY)   1974-Bills, 16-12 (B)   Jets, 20-10 (NY)   1975-Bills, 42-14 (B)   Jets, 20-10 (NY)   1975-Bills, 42-14 (R)   Jets, 19-14 (R)   Jets, 19-14 (R)   1977-Jets, 24-19 (B)   Jets, 20-10 (R)   1978-Jets, 21-20 (B)   Jets, 45-14 (NY)   1979-Bills, 46-31 (B)   Bills, 31-24 (NY)   1980-Bills, 20-10 (B)   Jets, 33-14 (NY)   1981-Bills, 31-0 (B)   Jets, 33-14 (NY)   1984-Jets, 28-26 (B)   Jets, 21-17 (NY)   1985-Jets, 42-3 (NY)   1985-Jets, 42-3 (NY)   1986-Jets, 28-24 (B)   Jets, 14-13 (NY)   1988-Bills, 37-1 (NY)   1988-Bills, 37-1 (NY)   1989-Bills, 34-3 (B)   Bills, 34-3 (B)   Bills, 34-3 (B)   Bills, 34-3 (B)   Bills, 34-13 (B)   Jets, 24-17 (B)   1991-Bills, 23-20 (NY)   Bills, 24-20 (NY)   Jets, 24-17 (B)   1992-Bills, 24-20 (NY)   Jets, 24-17 (B)   1994-Jets, 23-3 (B)   Jets, 17-10 (B)   1995-Bills, 28-22 (NY)   Bills, 28-24 (NY)   Jets, 17-10 (R)   1999-Bills, 17-3 (R)   Jets, 17-10 (R)   1999-Bills, 17-3 (R)   Jets, 17-10 (R)   1999-Bills, 17-6 (R)   1999-Bills, 17-6 (R)   1999-Bills, 17-6 (R)   1999-Bills, 17-6 (R)   1999-Bills, 17-6 (R)   1999-Bills, 17-6 (R)   1999-Bills, 17-6 (R)   1999-Bills, 17-6 (R)   1999-Bills, 17-6 (R)	1900—Bills 33-73 (NY)
Jets, 25-21 (NY) 1969—Jets, 33-19 (B) Jets, 16-6 (NY) 1970—Bills, 34-31 (B) Bills, 10-6 (NY) 1971—Jets, 28-17 (NY) Jets, 20-7 (B) 1972—Jets, 41-24 (B) Jets, 41-3 (NY) 1973—Bills, 9-7 (B) Bills, 34-14 (NY) 1974—Bills, 16-12 (B) Jets, 20-10 (NY) 1975—Bills, 42-14 (B) Jets, 20-10 (NY) 1975—Bills, 24-21 (NY) 1976—Jets, 17-14 (NY) Jets, 19-14 (B) 1977—Jets, 24-19 (B) Bills, 24-23 (NY) 1978—Jets, 21-20 (B) Jets, 45-14 (NY) 1979—Bills, 14-10 (NY) 1979—Bills, 31-0 (B) Jets, 31-24 (NY) 1980—Bills, 20-10 (B) Bills, 31-27 (NY) 1981—Bills, 31-27 (NY) 1983—Jets, 34-10 (B) Bills, 31-27 (NY) 1984—Jets, 28-26 (B) Jets, 21-17 (NY) 1985—Jets, 42-3 (NY) Jets, 28-26 (B) Jets, 14-13 (NY) 1986—Jets, 28-24 (B) Jets, 14-13 (NY) 1987—Jets, 31-28 (B) Bills, 37-14 (NY) 1988—Bills, 37-14 (NY) 1989—Bills, 30-7 (NY) 1990—Bills, 30-7 (NY) 1990—Bills, 30-7 (NY) 1991—Bills, 23-20 (NY) Bills, 34-31 (B) 1992—Bills, 24-20 (NY) Bills, 24-20 (NY) Bills, 24-20 (NY) Bills, 28-22 (NY) Bills, 28-22 (NY) Bills, 28-22 (NY) Bills, 36-10 (B) 1999—Bills, 17-3 (B) Jets, 17-10 (B) 1999—Bills, 17-3 (B) Jets, 17-10 (B) 1999—Bills, 17-3 (B) Jets, 31-13 (NY) 2000—Jets, 32-30 (NY) Bills, 13-10 (B) 1999—Bills, 17-3 (B) Jets, 17-10 (B) 1999—Bills, 17-3 (B) Jets, 17-10 (B) 1999—Bills, 17-3 (B) Jets, 31-13 (NY) 2000—Jets, 31-31 (NY) 2001—Jets, 42-36 (B) Bills, 17-6 (B)	1967—Bills, 20-17 (B)
1969—Jets, 33-19 (B)   Jets, 16-6 (NY)   1970—Bills, 34-31 (B)   Bills, 10-6 (NY)   1971—Jets, 28-17 (NY)   1971—Jets, 28-17 (NY)   1972—Jets, 41-24 (B)   Jets, 41-3 (NY)   1973—Bills, 9-7 (B)   Bills, 34-14 (NY)   1974—Bills, 16-12 (B)   Jets, 20-10 (NY)   1975—Bills, 42-14 (B)   Bills, 24-23 (NY)   1976—Jets, 24-19 (B)   Bills, 14-10 (NY)   1978—Jets, 24-19 (B)   Bills, 14-12 (NY)   1979—Bills, 46-31 (B)   Bills, 14-12 (NY)   1980—Bills, 20-10 (B)   Jets, 45-14 (NY)   1981—Bills, 31-24 (NY)   1981—Bills, 31-26 (NY)   1981—Bills, 31-27 (NY)   1983—Jets, 34-10 (B)   Bills, 24-17 (NY)   1984—Jets, 28-26 (B)   Jets, 27-7 (B)   Jets, 27-7 (B)   Jets, 31-28 (B)   Bills, 37-14 (NY)   1985—Jets, 31-28 (B)   Bills, 37-3 (NY)   1989—Bills, 34-3 (B)   Bills, 37-3 (NY)   1989—Bills, 34-3 (B)   1991—Bills, 23-20 (NY)   1991—Bills, 23-20 (NY)   1991—Bills, 23-20 (NY)   1993—Bills, 24-20 (NY)   1995—Bills, 25-22 (NY)   1995—Bills, 25-22 (NY)   1995—Bills, 25-22 (NY)   1995—Bills, 25-22 (NY)   1995—Bills, 25-22 (NY)   1995—Bills, 25-22 (NY)   1995—Bills, 25-22 (NY)   1995—Bills, 25-20 (NY)   1996—Bills, 25-22 (NY)   1997—Bills, 28-22 (NY)   1998—Jets, 37-31 (B) OT   Jets, 37-31	1968—Bills, 37-35 (B)
1970—Bills, 34-31 (B) Bills, 10-6 (NY) 1971—Jets, 28-17 (NY) Jets, 20-7 (B) 1972—Jets, 41-24 (B) Jets, 41-3 (NY) 1973—Bills, 9-7 (B) Bills, 34-14 (NY) 1974—Bills, 16-12 (B) Jets, 20-10 (NY) 1975—Bills, 42-14 (B) Bills, 24-23 (NY) 1976—Jets, 17-14 (NY) Jets, 19-14 (B) 1977—Jets, 24-19 (B) Bills, 24-20 (B) Jets, 21-10 (RY) 1978—Jets, 17-14 (NY) 1978—Jets, 17-14 (NY) 1979—Bills, 46-31 (B) Bills, 14-12 (NY) 1981—Bills, 31-0 (B) Jets, 33-14 (NY) 1981—Bills, 31-0 (B) Jets, 23-17 (NY) 1983—Jets, 46-31 (B) Bills, 31-24 (NY) 1984—Jets, 28-26 (B) Jets, 21-77 (NY) 1985—Jets, 42-3 (NY) Jets, 28-24 (B) Jets, 14-13 (NY) 1986—Jets, 28-24 (B) Jets, 14-13 (NY) 1988—Bills, 37-14 (NY) 1988—Bills, 37-14 (NY) 1989—Bills, 34-3 (B) Bills, 34-3 (B) Bills, 34-3 (B) Bills, 34-3 (B) Bills, 34-3 (B) 1991—Bills, 23-20 (NY) Bills, 30-27 (B) 1991—Bills, 24-20 (NY) Bills, 24-20 (NY) Bills, 24-20 (NY) Bills, 24-17 (NY) 1995—Bills, 24-20 (NY) Bills, 25-22 (NY) Bills, 25-22 (NY) Bills, 25-22 (NY) Bills, 28-22 (NY) Bills, 28-20 (NY) Bills, 28-20 (NY) Bills, 28-20 (NY) Bills, 28-20 (NY) Bills, 28-20 (NY) Bills, 28-20 (NY) Bills, 28-20 (NY) Bills, 28-20 (NY) Bills, 28-20 (NY) Bills, 28-20 (NY) Bills, 28-20 (NY) Bills, 28-20 (NY) Bills, 28-20 (NY) Bills, 28-20 (NY) Bills, 28-20 (NY) Bills, 28-20 (NY) Bills, 38-10 (B) 1999—Bills, 17-3 (B) Jets, 17-10 (B) 1999—Bills, 17-3 (B) Jets, 17-10 (B) 1999—Bills, 17-3 (B) Jets, 31-13 (NY) 2000—Jets, 37-31 (B) OT Jets, 31-13 (NY) 2001—Jets, 33-33 (NY)	1969—Jets, 33-19 (B)
1971—Jets, 28-17 (NY) Jets, 20-7 (B) 1972—Jets, 41-24 (B) Jets, 41-3 (NY) 1973—Bills, 9-7 (B) Bills, 39-7 (B) Bills, 34-14 (NY) 1974—Bills, 16-12 (B) Jets, 20-10 (NY) 1975—Bills, 42-14 (B) Bills, 24-23 (NY) 1976—Jets, 17-14 (NY) Jets, 19-14 (B) Bills, 14-10 (NY) 1978—Jets, 24-19 (B) Jets, 45-14 (NY) 1978—Jets, 21-20 (B) Jets, 45-14 (NY) 1980—Bills, 14-10 (B) Bills, 31-24 (NY) 1981—Bills, 31-24 (NY) 1981—Bills, 31-24 (NY) 1981—Bills, 31-27 (NY) 1983—Jets, 33-14 (NY) "Bills, 31-27 (NY) 1984—Jets, 28-26 (B) Jets, 24-17 (NY) 1985—Jets, 28-24 (B) Jets, 14-13 (NY) 1987—Jets, 31-28 (B) Bills, 17-14 (NY) 1988—Bills, 37-14 (NY) 1988—Bills, 37-14 (NY) 1988—Bills, 37-14 (NY) 1988—Jets, 34-3 (B) Bills, 37-10 (NY) 1990—Bills, 30-27 (B) 1991—Bills, 30-27 (B) 1991—Bills, 23-20 (NY) Bills, 24-13 (B) 1991—Bills, 22-20 (NY) Bills, 24-10 (NY) Jets, 22-17 (NY) 1995—Bills, 22-21 (NY) Bills, 25-22 (NY) Bills, 28-22 (NY) Bills, 28-24 (NY)	1970—Bills, 34-31 (B)
1972—Jets, 41-24 (B)     Jets, 41-3 (NY) 1973—Bills, 9-7 (B)     Bills, 34-14 (NY) 1974—Bills, 16-12 (B)     Jets, 20-10 (NY) 1975—Bills, 42-14 (B)     Bills, 24-23 (NY) 1976—Jets, 17-14 (NY)     Jets, 19-14 (B) 1977—Jets, 24-19 (B)     Jets, 19-14 (B) 1978—Jets, 21-20 (B)     Jets, 45-14 (NY) 1979—Bills, 46-31 (B)     Bills, 14-12 (NY) 1980—Bills, 20-10 (B)     Jets, 45-14 (NY) 1981—Bills, 31-24 (NY) 1981—Bills, 31-27 (NY) 1981—Bills, 31-27 (NY) 1983—Jets, 33-14 (NY)     "Bills, 31-27 (NY) 1984—Jets, 28-26 (B)     Jets, 21-17 (NY) 1985—Jets, 42-3 (NY)     Jets, 27-7 (B) 1986—Jets, 31-28 (B)     Bills, 37-14 (NY) 1987—Jets, 31-28 (B)     Bills, 37-10 (NY) 1990—Bills, 34-3 (B) 1991—Bills, 34-3 (B) 1991—Bills, 34-3 (B) 1991—Bills, 23-20 (NY)     Bills, 30-27 (B) 1991—Bills, 23-20 (NY)     Bills, 19-10 (NY)     Jets, 22-17 (NY) 1995—Bills, 22-22 (NY)     Bills, 25-22 (NY)     Bills, 25-22 (NY)     Bills, 28-24 (NY)     Jets, 31-13 (B) 1997—Bills, 28-22 (NY)     Bills, 28-20 (NY)     Bills, 28-20 (NY)     Bills, 28-20 (NY)     Bills, 28-20 (NY)     Bills, 28-20 (NY)     Bills, 28-20 (NY)     Bills, 28-20 (NY)     Bills, 28-20 (NY)     Bills, 28-20 (NY)     Bills, 28-20 (NY)     Bills, 37-10 (B) 1997—Bills, 28-21 (NY)     Jets, 17-10 (B) 1999—Bills, 17-3 (B)     Jets, 17-10 (B) 1999—Bills, 17-3 (B) 2001—Jets, 42-36 (B) 2001—Jets, 42-36 (B) 2001—Jets, 37-31 (B) OT     Jets, 31-13 (NY) 2003—Jets, 30-33 (NY) Bills, 17-6 (B)	19/1—Jets, 28-17 (NY)
1973—Bills, 9-7 (B) Bills, 34-14 (NY) 1974—Bills, 16-12 (B) Jets, 20-10 (NY) 1975—Bills, 42-14 (B) Bills, 24-23 (NY) 1976—Jets, 17-14 (NY) Jets, 19-14 (B) 1977—Jets, 24-19 (B) Bills, 14-10 (NY) 1978—Jets, 21-20 (B) Jets, 45-14 (NY) 1979—Bills, 46-31 (B) Bills, 14-10 (NY) 1980—Bills, 20-10 (B) Bills, 31-24 (NY) 1981—Bills, 31-24 (NY) 1981—Bills, 31-27 (NY) 1983—Jets, 33-14 (NY) "Bills, 31-27 (NY) 1984—Jets, 28-26 (B) Jets, 21-17 (NY) 1985—Jets, 42-3 (NY) Jets, 27-7 (B) 1986—Jets, 28-24 (B) Jets, 14-13 (NY) 1987—Jets, 31-28 (B) Bills, 37-14 (NY) 1988—Bills, 37-14 (NY) 1988—Bills, 37-10 (NY) 1990—Bills, 30-7 (NY) 1991—Bills, 23-20 (NY) Bills, 30-7 (NY) 1991—Bills, 24-20 (NY) Bills, 25-22 (NY) Bills, 26-22 (NY) Bills, 28-22 (NY) Bills, 28-22 (NY) Bills, 28-20 (NY) Bills, 28-22 (NY) Bills, 28-20 (NY) Bills, 28-20 (NY) Bills, 28-20 (NY) Bills, 28-21 (NY) Bills, 28-21 (NY) Bills, 28-21 (NY) Bills, 28-22 (NY) Bills, 28-21 (NY) Bills, 28-21 (NY) Bills, 28-21 (NY) Bills, 28-21 (NY) Bills, 28-21 (NY) Bills, 28-21 (NY) Bills, 28-21 (NY) Bills, 28-21 (NY) Bills, 28-22 (NY) Bills, 28-21 (NY) Bills, 28-21 (NY) Bills, 28-22 (NY) Bills, 28-21 (NY) Bills, 28-22 (NY) Bills, 28-21 (NY) Bills, 28-22 (NY) Bills, 28-21 (NY) Bills, 28-22 (NY) Bills, 28-21 (NY) Bills, 28-22 (NY) Bills, 28-21 (NY) Bills, 28-21 (NY) Bills, 28-22 (NY) Bills, 28-23 (NB) Bills, 17-6 (R)	1972—Jets, 41-24 (B)
Jets, 20-10 (NY) 1975–Bills, 42-14 (B) Bills, 24-23 (NY) 1976–Jets, 17-14 (NY) Jets, 19-14 (B) 1977–Jets, 24-19 (B) Bills, 14-10 (NY) 1978–Jets, 24-19 (B) Bills, 14-10 (NY) 1979–Bills, 46-31 (B) Bills, 14-12 (NY) 1980–Bills, 20-10 (B) Bills, 31-24 (NY) 1981–Bills, 31-10 (B) Jets, 33-14 (NY) 1981–Bills, 31-27 (NY) 1983–Jets, 34-10 (B) Jets, 24-17 (NY) 1983–Jets, 34-10 (B) Jets, 24-17 (NY) 1984–Jets, 28-26 (B) Jets, 21-17 (NY) 1985–Jets, 42-3 (NY) Jets, 27-7 (B) 1986–Jets, 42-3 (NY) Jets, 27-7 (B) 1986–Jets, 42-3 (NY) 1988–Bills, 37-14 (NY) 1988–Bills, 37-14 (NY) 1988–Bills, 37-10 (NY) 1990–Bills, 30-7 (NY) 1990–Bills, 30-7 (NY) Bills, 30-7 (NY) Bills, 30-7 (NY) Bills, 24-20 (NY) Jets, 24-17 (B) 1993–Bills, 24-20 (NY) Bills, 24-20 (NY) Bills, 24-20 (NY) Bills, 25-22 (NY) Bills, 28-22 (N) 1995–Bills, 28-22 (NY) Bills, 28-20 (NY) 1995–Bills, 17-3 (B) Jets, 17-7 (NY) 2000–Jets, 37-31 (B) OT Jets, 31-13 (NY) 2001–Jets, 42-36 (B) Bills, 17-6 (B) 1997–Bills, 19-10 (NY) Bills, 14-9 (NY) Dets, 37-31 (B) OT Jets, 31-31 (NY) 2003–Jets, 37-31 (R) OT Bills, 17-6 (B)	1973—Bills, 9-7 (B)
1975—Bills, 42-14 (B) Bills, 24-23 (NY) 1976—Jets, 17-14 (NY) Jets, 19-14 (B) 1977—Jets, 24-19 (B) Bills, 14-10 (NY) 1978—Jets, 21-20 (B) Jets, 45-14 (NY) 1979—Bills, 46-31 (B) Bills, 34-31 (B) Bills, 31-20 (IV) 1981—Bills, 31-24 (NY) 1981—Bills, 31-24 (NY) 1981—Bills, 31-27 (NY) 1983—Jets, 33-14 (NY) "Bills, 31-27 (NY) 1983—Jets, 34-10 (B) Bills, 22-17 (IV) 1984—Jets, 28-26 (B) Jets, 21-17 (NY) 1985—Jets, 42-3 (NY) Jets, 27-7 (B) 1986—Jets, 24-3 (NY) 1987—Jets, 31-28 (B) Bills, 37-14 (NY) 1988—Bills, 37-14 (NY) 1989—Bills, 34-3 (B) Bills, 37-10 (NY) 1990—Bills, 34-3 (B) 1991—Bills, 23-20 (NY) Bills, 30-27 (B) 1991—Bills, 23-20 (NY) Bills, 34-3 (B) 1992—Bills, 24-20 (NY) Bills, 24-20 (NY) Bills, 24-20 (NY) Bills, 25-22 (NY) Bills, 25-22 (NY) Bills, 25-22 (NY) Bills, 28-22 (NY) 1996—Bills, 28-22 (NY) Bills, 28-21 (NY) 1997—Bills, 28-22 (NY) Bills, 28-21 (NY) 1998—Jets, 34-12 (NY) 2001—Jets, 42-36 (B) 2001—Jets, 42-36 (B) Bills, 17-6 (B) 1903—Bils, 17-3 (R) 1905—Bils, 37-31 (R) 1907—Bils, 37-31 (R) 1907—Bils, 37-31 (R) 1907—Jets, 37-31 (R) 19	Jets, 20-10 (NY)
Jets, 19-14 (B) 1977—Jets, 24-19 (B) Bills, 24-19 (B) Bills, 14-10 (NY) 1978—Jets, 21-20 (B) Jets, 45-14 (NY) 1979—Bills, 46-31 (B) Bills, 14-12 (NY) 1980—Bills, 20-10 (B) Bills, 31-24 (NY) 1981—Bills, 31-0 (B) Jets, 33-14 (NY) 1983—Jets, 34-10 (B) Bills, 24-17 (NY) 1984—Jets, 28-26 (B) Jets, 21-17 (NY) 1985—Jets, 42-3 (NY) Jets, 27-7 (B) 1986—Jets, 28-24 (B) Jets, 14-13 (NY) 1987—Jets, 31-28 (B) Bills, 37-14 (NY) 1988—Bills, 37-14 (NY) 1988—Bills, 37-14 (NY) 1989—Bills, 34-3 (B) Bills, 37-0 (NY) 1990—Bills, 30-7 (NY) 1991—Bills, 20-20 (NY) Bills, 30-27 (B) 1991—Bills, 23-20 (NY) Bills, 30-31 (NY) 1995—Bills, 24-20 (NY) Bills, 24-13 (B) 1992—Bills, 24-20 (NY) Bills, 25-22 (NY) Bills, 16-14 (B) 1994—Jets, 23-3 (B) Jets, 22-17 (NY) 1995—Bills, 28-22 (NY) Bills, 28-20 (NY)	1975—Bills, 42-14 (B)
Bills, 14-10 (NY) 1978—Jets, 21-20 (B) Jets, 45-14 (NY) 1979—Bills, 46-31 (B) Bills, 14-12 (NY) 1980—Bills, 20-10 (B) Bills, 31-24 (NY) 1981—Bills, 31-24 (NY) 1981—Bills, 31-27 (NY) 1983—Jets, 33-14 (NY) "Bills, 31-27 (NY) 1983—Jets, 34-10 (B) Jets, 24-17 (NY) 1984—Jets, 28-26 (B) Jets, 21-17 (NY) 1985—Jets, 28-26 (B) Jets, 21-17 (NY) 1985—Jets, 42-3 (NY) 1985—Jets, 31-28 (B) Bills, 37-14 (NY) 1987—Jets, 31-28 (B) Bills, 37-14 (NY) 1988—Bills, 37-14 (NY) 1988—Bills, 37-10 (NY) Bills, 30-7 (NY) Bills, 30-7 (NY) Bills, 30-7 (NY) Bills, 30-7 (NY) Jets, 24-17 (B) 1991—Bills, 24-20 (NY) Jets, 24-17 (B) 1993—Bills, 10 (NY) Bills, 24-20 (NY) Bills, 24-20 (NY) Bills, 24-20 (NY) Bills, 25-22 (NY) Bills, 28-22 (NY) Bills, 28-22 (NY) Bills, 35-10 (B) 1997—Bills, 28-22 (NY) Jets, 17-10 (B) 1999—Bills, 17-3 (B) Jets, 17-7 (NY) Jets, 27-14 (NY) Jets, 27-14 (NY) Jets, 27-14 (NY) Jets, 27-14 (NY) Bills, 23-20 (B) 1999—Bills, 17-3 (B) Jets, 17-7 (NY) 2000—Jets, 27-14 (NY) Bills, 23-20 (B) Bills, 14-9 (NY) Jets, 31-13 (NY) 2003—Jets, 37-31 (B) OT Jets, 31-31 (NY) 2003—Jets, 30-31 (NY) Bills, 17-6 (B)	1976—Jets, 17-14 (NY) Jets, 19-14 (B)
1978—Jets, 21-20 (B) Jets, 45-14 (NY) 1979—Bills, 46-31 (B) Bills, 14-12 (NY) 1980—Bills, 20-10 (B) Bills, 31-24 (NY) 1981—Bills, 31-10 (B) Jets, 33-14 (NY) 1983—Jets, 33-14 (NY) 1984—Jets, 28-26 (B) Jets, 21-17 (NY) 1985—Jets, 24-23 (NY) 1985—Jets, 24-23 (NY) 1985—Jets, 24-23 (NY) 1985—Jets, 24-23 (NY) 1986—Jets, 28-24 (B) Jets, 11-14 (NY) 1987—Jets, 31-28 (B) Bills, 37-14 (NY) 1988—Bills, 37-14 (NY) 1988—Bills, 37-0 (NY) 1990—Bills, 30-7 (NY) 1991—Bills, 23-20 (NY) Bills, 30-7 (NY) Bills, 30-10 (NY) Bills, 24-20 (NY) Jets, 24-17 (B) 1993—Bills, 16-14 (B) 1994—Jets, 23-3 (B) Jets, 22-17 (NY) 1995—Bills, 28-22 (NY) Bills, 28-22 (NY) Jets, 17-10 (B) 1999—Bills, 17-3 (B) Jets, 17-7 (NY) Jets, 17-7 (NY) 2000—Jets, 27-14 (NY) 2001—Jets, 42-36 (B) Bills, 14-9 (NY) Dets, 37-31 (B) OT Jets, 31-33 (NY) 2003—Jets, 30-33 (NY) Bills, 17-6 (B)	1977—Jets, 24-19 (B) Bills, 14-10 (NY)
1979—Bills, 46-31 (B) Bills, 14-12 (NY) 1980—Bills, 20-10 (B) Bills, 31-24 (NY) 1981—Bills, 31-24 (NY) 1981—Bills, 31-24 (NY) 1981—Bills, 31-27 (NY) 1983—Jets, 33-14 (NY) 1983—Jets, 34-10 (B) Bills, 24-17 (NY) 1984—Jets, 28-26 (B) Jets, 21-17 (NY) 1985—Jets, 28-26 (B) Jets, 21-17 (NY) 1985—Jets, 28-26 (B) Jets, 21-17 (NY) 1985—Jets, 31-28 (B) Bills, 31-14 (NY) 1987—Jets, 31-28 (B) Bills, 31-14 (NY) 1988—Bills, 31-14 (NY) 1988—Bills, 37-10 (NY) Bills, 30-7 (NY) Bills, 30-7 (NY) 1990—Bills, 23-20 (NY) Bills, 30-27 (B) 1991—Bills, 24-20 (NY) Jets, 24-17 (B) 1993—Bills, 19-10 (NY) Bills, 19-10 (NY) Bills, 29-10 (B) 1994—Jets, 23-3 (B) Jets, 22-17 (NY) 1995—Bills, 28-22 (NY) Bills, 35-10 (B) 1997—Bills, 28-22 (NY) Bills, 35-10 (B) 1999—Bills, 17-3 (B) Jets, 17-10 (B) 1999—Bills, 17-3 (B) Jets, 17-7 (NY) 2000—Jets, 27-14 (NY) Bills, 23-20 (B) 2001—Jets, 42-36 (B) Bills, 11-3 (BY) 2003—Jets, 37-31 (B) OT Jets, 31-13 (NY) 2003—Jets, 30-3 (NY) Bills, 17-6 (B)	1978—Jets, 21-20 (B)
1980—Bills, 20-10 (B) Bills, 31-24 (NY) 1981—Bills, 31-24 (NY) 1981—Bills, 31-24 (NY) 1983—Jets, 33-14 (NY) 1983—Jets, 34-10 (B) Bills, 24-17 (NY) 1984—Jets, 28-26 (B) Jets, 21-17 (NY) 1985—Jets, 42-3 (NY) Jets, 27-7 (B) 1986—Jets, 28-24 (B) Jets, 14-13 (NY) 1987—Jets, 31-28 (B) Bills, 17-14 (NY) 1988—Bills, 37-14 (NY) Bills, 9-6 (B) OT 1989—Bills, 37-10 (NY) 1990—Bills, 34-3 (B) Bills, 37-0 (NY) 1990—Bills, 30-27 (B) 1991—Bills, 23-20 (NY) Bills, 30-27 (B) 1991—Bills, 23-20 (NY) Bills, 24-20 (NY) Jets, 24-17 (B) 1993—Bills, 16-14 (B) 1994—Jets, 23-3 (B) Jets, 22-17 (NY) 1995—Bills, 29-20 (NY) Bills, 38-10 (B) Bills, 28-22 (NY) Bills, 28-22 (NY) Bills, 28-22 (NY) Bills, 28-22 (NY) Bills, 28-21 (NY) Jets, 17-10 (B) 1999—Bills, 17-3 (B) Jets, 17-7 (NY) 2000—Jets, 42-36 (B) Bills, 13-3 (RY) 2001—Jets, 42-36 (B) Bills, 17-3 (B) Jets, 37-31 (B) OT Jets, 31-13 (NY) 2003—Jets, 30-3 (NY) Bills, 17-6 (B)	l 1979—Bills, 46-31 (B)
1981—Bills, 31-0 (B)	1980—Bills, 20-10 (B)
"Bills, 31-27 (NY) 1983—Jets, 34-10 (B) Bills, 24-17 (NY) 1984—Jets, 28-26 (B) Jets, 21-17 (NY) 1985—Jets, 42-3 (NY) Jets, 27-7 (B) 1986—Jets, 28-24 (B) Jets, 14-13 (NY) 1987—Jets, 31-28 (B) Bills, 31-14 (NY) 1988—Bills, 31-14 (NY) 1988—Bills, 37-10 (NY) 1990—Bills, 34-3 (B) Bills, 37-0 (NY) 1990—Bills, 30-27 (B) 1991—Bills, 23-20 (NY) Bills, 24-20 (NY) Jets, 24-17 (B) 1993—Bills, 24-20 (NY) Jets, 24-17 (B) 1993—Bills, 19-10 (NY) Bills, 30-7 (RY) 1995—Bills, 24-20 (NY) Jets, 22-17 (NY) 1995—Bills, 28-22 (NY) 1996—Bills, 28-22 (NY) Bills, 35-10 (B) 1997—Bills, 28-22 (NY) Bills, 35-10 (B) 1999—Bills, 17-3 (B) 1999—Bills, 17-3 (B) 1999—Bills, 17-3 (B) Jets, 17-7 (NY) 2000—Jets, 27-14 (NY) 201—Jets, 27-14 (NY) 201—Jets, 42-36 (B) 2001—Jets, 42-36 (B) 2001—Jets, 37-31 (B) OT Jets, 31-13 (NY) 2003—Jets, 30-3 (NY) Bills, 17-6 (B)	1981—Bills, 31-0 (B) Jets, 33-14 (NY)
1984—Jets, 28-26 (B) Jets, 21-17 (NY) 1985—Jets, 42-3 (NY) 1985—Jets, 42-3 (NY) 1986—Jets, 28-24 (B) Jets, 14-13 (NY) 1987—Jets, 31-28 (B) Bills, 17-14 (NY) 1988—Bills, 37-14 (NY) 1989—Bills, 34-3 (B) Bills, 37-0 (NY) 1990—Bills, 30-7 (NY) 1990—Bills, 30-27 (B) 1991—Bills, 23-20 (NY) Bills, 24-13 (B) 1992—Bills, 24-20 (NY) Jets, 24-17 (B) 1993—Bills, 19-10 (NY) Bills, 29-10 (B) Bills, 29-10 (B) 1995—Bills, 29-10 (B) 1995—Bills, 28-22 (NY) Bills, 35-10 (B) 1997—Bills, 28-22 (NY) Bills, 35-10 (B) 1999—Bills, 17-3 (B) Jets, 17-10 (B) 1999—Bills, 17-3 (B) Jets, 17-10 (B) 1999—Bills, 28-20 (B) 2001—Jets, 42-36 (B) 2001—Jets, 42-36 (B) 2003—Jets, 30-31 (NY) 2003—Jets, 30-31 (NY) 2003—Jets, 30-31 (NY) Bills, 31-3 (NY) 2003—Jets, 30-31 (NY) Bills, 17-3 (B) Jets, 37-31 (B) OT Jets, 31-13 (NY) 2003—Jets, 30-31 (NY) Bills, 17-6 (B)	**Bills, 31-27 (NY)
1985—Jets, 42-3 (NY) Jets, 27-7 (B) 1986—Jets, 28-24 (B) Jets, 14-13 (NY) 1987—Jets, 31-28 (B) Bills, 17-14 (NY) 1988—Bills, 37-14 (NY) 1989—Bills, 37-14 (NY) 1990—Bills, 34-3 (B) Bills, 30-27 (B) 1991—Bills, 23-20 (NY) Bills, 30-27 (B) 1992—Bills, 24-20 (NY) Jets, 24-17 (B) 1993—Bills, 19-10 (NY) Bills, 16-14 (B) 1994—Jets, 23-3 (B) Jets, 22-17 (NY) 1995—Bills, 29-20 (NY) Bills, 28-22 (NY) Bills, 39-10 (B) 1997—Bills, 28-22 (NY) Bills, 28-22 (NY) Bills, 39-10 (B) 1997—Bills, 28-22 (NY) Bills, 28-20 (NY) Jets, 17-10 (B) 1999—Bills, 17-3 (B) Jets, 17-7 (NY) 2000—Jets, 42-36 (B) Bills, 14-9 (NY) 2001—Jets, 42-36 (B) Jets, 37-31 (B) OT Jets, 31-13 (NY) 2003—Jets, 30-30 (NY) Bills, 17-3 (B) Jets, 31-13 (NY) 2003—Jets, 30-31 (NY) Bills, 17-6 (B)	1984—Jets, 28-26 (B)
1986—Jets, 28-24 (B)     Jets, 14-13 (NY) 1987—Jets, 31-28 (B)     Bills, 17-14 (NY) 1988—Bills, 31-14 (NY) 1988—Bills, 37-14 (NY) Bills, 9-6 (B) OT 1989—Bills, 34-3 (B)     Bills, 37-0 (NY) 1990—Bills, 30-27 (R) 1991—Bills, 23-20 (NY)     Bills, 24-20 (NY)     Jets, 24-17 (B) 1992—Bills, 24-20 (NY)     Jets, 24-17 (B) 1993—Bills, 19-10 (NY)     Bills, 19-10 (R) 1995—Bills, 29-10 (B) 1995—Bills, 29-10 (B) 1995—Bills, 29-10 (B) 1995—Bills, 28-22 (NY)     Bills, 35-10 (B) 1997—Bills, 28-22 (NY)     Bills, 35-10 (B) 1999—Bills, 17-3 (B)     Jets, 17-10 (B) 1999—Bills, 17-3 (B)     Jets, 17-10 (B) 1999—Bills, 27-14 (NY) 2000—Jets, 37-31 (B) (C) 2001—Jets, 42-36 (B) 2001—Jets, 42-36 (B) 2003—Jets, 37-31 (B) OT Jets, 31-13 (NY) 2003—Jets, 30-3 (NY) Bills, 17-6 (B)	1985— Jets 42-3 (NY)
Bills, 17-14 (NY) 1988—Bills, 37-14 (NY) 1989—Bills, 34-3 (B) Bills, 37-0 (NY) 1990—Bills, 34-3 (B) 1991—Bills, 30-27 (B) 1991—Bills, 23-20 (NY) Bills, 24-13 (B) 1992—Bills, 24-20 (NY) Jets, 24-17 (B) 1993—Bills, 19-10 (NY) Bills, 19-10 (NY) Bills, 26-17 (NY) 1995—Bills, 29-10 (B) Bills, 29-10 (B) Bills, 29-10 (B) 1997—Bills, 28-22 (NY) Bills, 25-10 (B) 1997—Bills, 28-22 (NY) Bills, 28-10 (B) 1999—Bills, 17-3 (B) Jets, 17-10 (B) 1999—Bills, 17-3 (B) Jets, 17-10 (B) 1999—Bills, 28-20 (RY) Jets, 17-10 (B) 1999—Bills, 17-3 (B) Jets, 17-10 (B) 1999—Bills, 17-3 (B) Jets, 17-10 (B) 1999—Bills, 17-3 (B) Jets, 17-10 (B) 1999—Bills, 17-3 (B) Jets, 17-10 (B) 1999—Bills, 17-3 (B) Jets, 17-10 (B) 1999—Bills, 17-3 (B) Jets, 17-10 (B) 1999—Bills, 17-3 (B) Jets, 17-10 (B) 1999—Bills, 17-3 (B) 1999—Bills, 17-3 (B) 2001—Jets, 42-36 (B) 2001—Jets, 42-36 (B) 2003—Jets, 37-31 (B) OT Jets, 31-13 (NY) 2003—Jets, 30-3 (NY) Bills, 17-6 (B)	1986—Jets, 28-24 (B)
1988—Bills, 37-14 (NY) Bills, 9-6 (B) OT 1989—Bills, 34-3 (B) Bills, 37-0 (NY) 1990—Bills, 30-7 (NY) 1991—Bills, 30-27 (B) 1991—Bills, 23-20 (NY) Bills, 24-10 (NY) Jets, 24-17 (B) 1993—Bills, 19-10 (NY) Bills, 19-10 (NY) Bills, 19-10 (NY) 1995—Bills, 29-10 (B) Bills, 29-10 (B) Bills, 29-10 (B) Bills, 29-10 (B) Bills, 28-22 (NY) Bills, 35-10 (B) 1997—Bills, 28-22 (NY) Bills, 35-10 (B) 1999—Bills, 17-3 (B) Jets, 17-10 (B) 1999—Bills, 17-3 (B) Jets, 17-10 (B) 1999—Bills, 17-3 (B) Jets, 17-10 (B) 1999—Bills, 23-20 (B) 2001—Jets, 42-36 (B) 2001—Jets, 42-36 (B) 2001—Jets, 37-31 (B) OT Jets, 31-13 (NY) 2003—Jets, 30-3 (NY) Bills, 17-6 (B)	Jets, 14-13 (NY) 1987—Jets, 31-28 (B)
1989—Bills, 34-3 (B) Bills, 37-0 (NY) 1990—Bills, 30-7 (NY) Bills, 30-27 (B) 1991—Bills, 23-20 (NY) Bills, 24-13 (B) 1992—Bills, 24-20 (NY) Jets, 24-17 (B) 1993—Bills, 19-10 (NY) Bills, 16-14 (B) 1994—Jets, 23-3 (B) Jets, 22-17 (NY) 1995—Bills, 29-10 (B) Bills, 28-26 (NY) 1996—Bills, 25-22 (NY) Bills, 25-10 (B) 1997—Bills, 28-22 (NY) Bills, 34-12 (NY) Jets, 17-10 (B) 1999—Bills, 17-3 (B) Jets, 17-7 (NY) 2000—Jets, 27-14 (NY) 2001—Jets, 42-36 (B) Bills, 14-9 (NY) 2002—Jets, 37-31 (B) OT Jets, 31-13 (NY) 2003—Jets, 30 (NY) Bills, 17-6 (B)	1 1988—BIIIS, 37-14 (NY)
1990—Bills, 30-7 (NY) Bills, 30-27 (B) 1991—Bills, 23-20 (NY) Bills, 24-20 (NY) Bills, 24-20 (NY) Bills, 24-13 (B) 1992—Bills, 24-20 (NY) Jets, 24-17 (B) 1993—Bills, 19-10 (NY) Bills, 18-14 (B) 1994—Jets, 23-3 (B) Jets, 22-17 (NY) 1995—Bills, 29-10 (B) Bills, 29-10 (B) 1996—Bills, 25-22 (NY) Bills, 35-10 (B) 1997—Bills, 28-22 (NY) Jets, 34-12 (NY) Jets, 34-12 (NY) Jets, 17-10 (B) 1999—Bills, 17-3 (B) Jets, 17-7 (NY) 2000—Jets, 27-14 (NY) 2001—Jets, 42-36 (B) Bills, 14-9 (NY) 2002—Jets, 37-31 (B) OT Jets, 31-13 (NY) 2003—Jets, 30-3 (NY) Bills, 30-3 (NY) Bills, 17-6 (B)	1 1989—BIIIS 34-3 (B)
1991—Bills, 23-20 (NY) Bills, 24-13 (B) 1992—Bills, 24-12 (NY) Jets, 24-17 (B) 1993—Bills, 19-10 (NY) Bills, 19-10 (NY) 918, 19-10 (R) 1994—Jets, 23-3 (B) Jets, 22-17 (NY) 1995—Bills, 29-10 (B) Bills, 29-10 (B) Bills, 25-22 (NY) Bills, 35-10 (B) 1997—Bills, 28-22 (NY) Bills, 20-10 (B) 1998—Jets, 34-12 (NY) Jets, 17-10 (B) 1999—Bills, 17-3 (B) Jets, 17-7 (NY) 2000—Jets, 27-14 (NY) 2001—Jets, 42-36 (B) 2001—Jets, 42-36 (B) 2001—Jets, 42-36 (B) 2001—Jets, 37-31 (B) OT Jets, 31-13 (NY) 2003—Jets, 30-3 (NY) Bills, 17-6 (B)	1990—BIIIS, 30-7 (NY)
1992—Bills, 24-20 (NY) Jets, 24-17 (B) 1993—Bills, 19-10 (NY) Bills, 16-14 (B) 1994—Jets, 23-3 (B) Jets, 22-17 (NY) 1995—Bills, 29-10 (B) Bills, 28-26 (NY) 1996—Bills, 28-22 (NY) Bills, 35-10 (B) 1997—Bills, 28-22 (NY) Bills, 34-12 (NY) Jets, 17-10 (B) 1999—Bills, 17-3 (B) Jets, 17-7 (NY) 2000—Jets, 27-14 (NY) 201—Jets, 42-36 (B) Bills, 14-9 (NY) 2002—Jets, 30-31 (NY) 2003—Jets, 30-31 (NY) Bills, 17-3 (B) Tets, 31-13 (NY) 2003—Jets, 30-31 (NY) Bills, 17-6 (B)	1991—Bills, 23-20 (NY)
Bills, 16-14 (B) 1994—Jets, 23-3 (B) Jets, 22-17 (NY) 1995—Bills, 29-10 (B) Bills, 28-26 (NY) 1996—Bills, 25-22 (NY) Bills, 35-10 (B) 1997—Bills, 28-22 (NY) Bills, 20-10 (B) 1998—Jets, 34-12 (NY) Jets, 17-10 (B) 1999—Bills, 17-3 (B) Jets, 17-7 (NY) 2000—Jets, 27-14 (NY) Bills, 23-20 (B) 2011—Jets, 42-36 (B) Bills, 14-9 (NY) 2002—Jets, 37-31 (B) OT Jets, 31-13 (NY) 2003—Jets, 30-3 (NY) Bills, 17-6 (B)	1992—Bills, 24-20 (NY)
1994—Jets, 23-3 (B) Jets, 22-17 (NY) 1995—Bills, 29-10 (B) Bills, 28-26 (NY) 1996—Bills, 28-22 (NY) Bills, 35-10 (B) 1997—Bills, 28-22 (NY) Bills, 34-12 (NY) Jets, 17-10 (B) 1999—Bills, 17-3 (B) Jets, 17-7 (NY) 2000—Jets, 27-14 (NY) Bills, 23-20 (B) 2001—Jets, 42-36 (B) Bills, 14-9 (NY) 2002—Jets, 37-31 (B) OT Jets, 31-13 (NY) 2003—Jets, 30-3 (NY) Bills, 17-6 (B)	1993—Bills, 19-10 (NY)
1995—Bills, 29-10 (B) Bills, 28-26 (NY) 1996—Bills, 25-22 (NY) Bills, 35-10 (B) 1997—Bills, 28-22 (NY) Bills, 28-22 (NY) Bills, 20-10 (B) 1998—Jets, 34-12 (NY) Jets, 17-10 (B) 1999—Bills, 17-3 (B) Jets, 17-7 (NY) 2000—Jets, 27-14 (NY) Bills, 23-20 (B) 2001—Jets, 42-36 (B) Bills, 14-9 (NY) 2002—Jets, 37-31 (B) OT Jets, 31-13 (NY) 2003—Jets, 30 (NY) Bills, 17-6 (B)	l 1994—Jets. 23-3 (B)
Bills, 35-10 (B) 1997—Bills, 28-22 (NY) Bills, 20-10 (B) 1998—Jets, 34-12 (NY) Jets, 17-10 (B) 1999—Bills, 17-3 (B) Jets, 17-7 (NY) 2000—Jets, 27-14 (NY) Bills, 23-20 (B) 2001—Jets, 42-36 (B) Bills, 14-9 (NY) 2002—Jets, 37-31 (B) OT Jets, 31-13 (NY) 2003—Jets, 30-3 (NY) Bills, 17-6 (B)	1995—BillS, 29-10 (B)
1997—Bills, 28-22 (NY) Bills, 20-10 (B) 1998—Jets, 34-12 (NY) Jets, 17-10 (B) 1999—Bills, 17-3 (B) Jets, 17-7 (NY) 2000—Jets, 27-14 (NY) Bills, 23-20 (B) 2001—Jets, 42-36 (B) Bills, 14-9 (NY) 2002—Jets, 37-31 (B) OT Jets, 31-13 (NY) 2003—Jets, 30-3 (NY) Bills, 17-6 (B)	1996—Bills, 25-22 (NY)
Jets, 17-10 (B) 1999—Bills, 17-3 (B) Jets, 17-7 (NY) 2000—Jets, 27-14 (NY) Bills, 23-20 (B) 2001—Jets, 42-36 (B) Bills, 14-9 (NY) 2002—Jets, 37-31 (B) OT Jets, 31-13 (NY) 2003—Jets, 30-3 (NY) Bills, 17-6 (B)	1997—Bills, 28-22 (NY)
1999—Bills, 17-3 (B) Jets, 17-7 (NY) 2000—Jets, 27-14 (NY) Bills, 23-20 (B) 2001—Jets, 42-36 (B) Bills, 14-9 (NY) 2002—Jets, 37-31 (B) OT Jets, 31-13 (NY) 2003—Jets, 30-3 (NY) Bills, 17-6 (B)	l lets 17-10 (R)
2000—Jets, 27-14 (NY) Bills, 23-20 (B) 2001—Jets, 42-36 (B) Bills, 14-9 (NY) 2002—Jets, 37-31 (B) OT Jets, 31-13 (NY) 2003—Jets, 30-3 (NY) Bills, 17-6 (B)	1999—Bills, 17-3 (B) Jets, 17-7 (NY)
2001—Jets, 42-36 (B) Bills, 14-9 (NY) 2002—Jets, 37-31 (B) OT Jets, 31-13 (NY) 2003—Jets, 30-3 (NY) Bills, 17-6 (B)	2000 lets 27_14 (NIV)
2002—Jets, 37-31 (B) OT Jets, 31-13 (NY) 2003—Jets, 30-3 (NY) Bills, 17-6 (B)	2001—Jets, 42-36 (B) Bills 14-9 (NY)
l Bills, 1/-6 (B)	2002—Jets. 37-31 (B) OT
2004—Jets, 16-14 (NY) Bills, 22-17 (B)	l Bills, 1/-6 (B)
	2004—Jets, 16-14 (ŃÝ) Bills, 22-17 (B)

2005-Bills, 27-17 (B) Jets, 30-26 (NY) Jets, 28-20 (B) Bills, 31-13 (NY) -Bills, 17-14 (B) Bills, 13-3 (NY) 2008-Jets, 26-17 (B) Jets, 31-27 (NY) 2009-Bills, 16-13 (NY) OT Jets, 19-13 (Toronto) -Jets, 38-14 (B) Jets, 38-7 (NY) 2011—Jets, 27-11 (B) Jets, 28-24 (NY) -Jets, 48-28 (NY) Bills, 28-9 (B) 2013—Jets, 27-20 (NY) Bills, 37-14 (B) -Bills. 43-23 (NY) Bills, 38-3 (Detroit) 2015—Bills, 22-17 (NY) Bills, 22-17 (B) -Jets, 37-31 (B) Jets, 30-10 (NY) 2017-Bills, 21-12 (B) Jets, 34-21 (NY) 2018-Bills, 41-10 (NY) Jets, 27-23 (B) 2019—Bills, 17-16 (NY) Jets, 13-6 (B) –Bills, 27-17 (B) Bills, 18-10 (NY) 2021—Bills, 45-17 (NY) Bills, 27-10 (B) 2022—Jets, 20-17 (NY) Bills, 20-12 (B) (RS Pts.—Bills 2,613, Jets 2,494) (PS Pts.—Bills 31, Jets 27) Lets known as Titans prior to 1963 \*\*AFC Wild Card Playoff
BUFFALO vs. PHILADELPHIA RS: Eagles lead series, 8-6 1973—Bills, 27-26 (B) 1981-Eagles, 20-14 (B) 1984—Eagles, 27-17 (B) 1985—Eagles, 21-17 (P) 1987-Eagles, 17-7 (P) 1990—Bills, 30-23 (B) 1993-Bills, 10-7 (P) 1996-Bills, 24-17 (P) 1999—Bills, 26-0 (B) 2003—Eagles, 23-13 (B) 2007—Eagles, 17-9 (P) 2011—Bills, 31-24 (B) 2015—Eagles, 23-20 (P) 2019—Eagles, 31-13 (B) (RS Pts.—Eagles 276, Bills 258) BUFFALO vs. PITTSBURGH RS: Steelers lead series, 15-11; PS: Steelers lead series, 2-1 1970-Steelers, 23-10 (P) 1972—Steelers, 38-21 (B) 1974—\*Steelers, 32-14 (P) 1975-Bills, 30-21 (P) 1978-Steelers, 28-17 (B) 1979—Steelers, 28-0 (P) 1980-Bills, 28-13 (B) 1982-Bills, 13-0 (B) 1985-Steelers, 30-24 (P) 1986-Bills, 16-12 (B) 1988—Bills, 36-28 (B) 1991—Bills, 52-34 (B) 1992—Bills, 28-20 (B) \*Bills, 24-3 (P) 1993—Steelers, 23-0 (P) 1994—Steelers, 23-10 (P) 1995—\*Steelers, 40-21 (P) 1996—Steelers, 24-6 (P)

2001—Steelers, 20-3 (B) 2004—Steelers, 29-24 (B) 2007—Steelers, 26-3 (P) 2010—Steelers, 19-16 (B) OT 2010—Steelers, 19-16 (b) 2013—Steelers, 23-10 (P) 2016—Steelers, 27-20 (B) 2019—Bills, 17-10 (P) 2020—Bills, 26-15 (B) 2021—Steelers, 23-16 (B) 2022—Bills, 38-3 (B) (RS Pts.—Steelers 561, Bills 488) (PS Pts.—Steelers 75, Bills 59) \*AFC Divisional Playoff BUFFALO vs. SAN FRANCISCO RS: Bills lead series, 7-6 1972-Bills, 27-20 (B) 1980-Bills, 18-13 (SF) 1983—49ers, 23-10 (B) 1989—49ers, 21-10 (SF) 1992—Bills, 34-31 (SF) 1995—49ers, 27-17 (SF) 1998—Bills, 26-21 (B) 2001-49ers, 35-0 (SF) 2004—Bills, 41-7 (SF) 2008—49ers, 10-3 (B) 2012—49ers, 45-3 (SF) 2016-Bills, 45-16 (B) 2020—Bills, 34-24 (Arizona) (RS Pts.—49ers 293, Bills 268) **BUFFALO** vs. SEATTLE RS: Seahawks lead series, 8-6 1977—Seahawks, 56-17 (S) 1984—Seahawks, 31-28 (S) 1988—Bills, 13-3 (S) 1988—Bills, 13-3 (5) 1989—Seahawks, 17-16 (S) 1995—Bills, 27-21 (B) 1996—Seahawks, 26-18 (S) 1999—Seahawks, 26-16 (S) 2000-Bills, 42-23 (S) 2001—Seahawks, 23-20 (B) 2004—Bills, 38-9 (S) 2008—Bills, 34-10 (B) 2012—Seahawks, 50-17 (Toronto) 2016—Seahawks, 31-25 (S) 2020—Bills, 44-34 (B) (RS Pts.—Seahawks 360, Bills 355) BUFFALO vs. TAMPA BAY RS: Buccaneers lead series, 8-4 1976—Bills, 14-9 (TB) 1978—Buccaneers, 31-10 (TB) 1982—Buccaneers, 24-23 (TB) 1986—Buccaneers, 34-28 (TB) 1988-Buccaneers, 10-5 (TB) 1991-Bills, 17-10 (TB) 2000—Buccaneers, 31-17 (TB) 2005—Buccaneers, 19-3 (TB) 2009—Bills, 33-20 (B) 2013—Buccaneers, 27-6 (TB) 2017—Bills, 30-27 (B) 2021—Buccaneers, 33-27 (TB) OT (RS Pts.—Buccaneers 275, Bills 213) BUFFALO vs. \*TENNESSEE RS: Titans lead series, 29-18; PS: Bills lead series, 2-1 1960-Bills, 25-24 (B) Oilers, 31-23 (H) 1961-Bills, 22-12 (H) Oilers, 28-16 (B) Oilers, 28-23 (B) Oilers, 17-14 (H) -Oilers, 31-20 (B) Oilers, 28-14 (H) -Bills, 48-17 (H) Bills, 24-10 (B) 1965—Oilers, 19-17 (B) Bills, 29-18 (H) Bills, 27-20 (B) 1966-Bills, 42-20 (H) 1967-Oilers, 20-3 (B)

1999-Bills, 24-21 (B)



Oilers, 10-3 (H) -Oilers, 30-7 (B) Oilers, 35-6 (H) -Oilers, 17-3 (B) Oilers, 28-14 (H) 1971-Oilers, 20-14 (B) 1974—Oilers, 21-9 (B) 1976—Oilers, 13-3 (B) 1978—Oilers, 17-10 (H) 1983—Bills, 30-13 (B) 1985—Bills, 20-0 (B) 1985—Bills, 20-0 (B) 1986—Oilers, 16-7 (H) 1987—Bills, 34-30 (B) 1988—\*Bills, 17-10 (B) 1989—Bills, 47-41 (H) OT 1990—Oilers, 27-24 (H) 1992—Oilers, 27-3 (H) \*\*\*Bills, 41-38 (B) OT 1993—Bills, 35-7 (B) 1994—Bills, 15-7 (H) 1995—Oilers, 28-17 (B) 1997—Oilers, 31-14 (T) 1999—\*\*\*Titans, 22-16 (T) 2000—Bills, 16-13 (B) 2003—Titans, 28-26 (T) 2006—Titans, 30-29 (B) 2009—Titans, 41-17 (T) 2011—Titans, 23-17 (B) 2012—Titans, 35-34 (B) 2015—Bills, 14-13 (T) 2018—Bills, 13-12 (B) 2019—Bills, 14-7 (T) 2020—Titans, 42-16 (T) 2020—Italis, 42-16 (1) 2021—Titans, 34-31 (T) 2022—Bills, 41-7 (B) (RS Pts.—Titans 1,026, Bills 930) (PS Pts.—Bills 74, Titans 70) \*\*Tranships in Mayatan prior to 100 \*Franchise in Houston prior to 1997; known as Oilers prior to 1999 \*\*AFC Divisional Playoff \*\*\*AFC Wild Card Playoff BUFFALO vs. \*WASHINGTON RS: Bills lead series, 10-5; PS: Commanders lead series, 1-0 1972-Bills, 24-17 (W) 1977-Redskins, 10-0 (B) 1981-Bills, 21-14 (B) 1984—Redskins, 41-14 (W) 1987—Redskins, 27-7 (B) 1990—Redskins, 29-14 (W) 1991—\*\*Redskins, 37-24 (Minneapolis) 1991—\*Redskins, 37-24 (I 1993—Bills, 24-10 (B) 1996—Bills, 38-13 (B) 1999—Bills, 34-17 (W) 2003—Bills, 24-7 (B) 2001—Bills, 23-0 (Toronto) 2015—Padskins, 35-35 (W) 2015—Redskins, 35-25 (W) 2019—Bills, 24-9 (B) 2021—Bills, 43-21 (RS Pts.—Bills 332, Commanders 266) (PS Pts.—Commanders 37, Bills 24) \*Franchise known as Redskins prior to 2020; known as Washington Football Team prior to 2022

CAROLINA vs. ARIZONA RS: Panthers lead series, 12-5;

\*\*Super Bowl XXVI

PS: Panthers lead series, 2-1; See Arizona vs. Carolina CAROLINA vs. ATLANTA RS: Falcons lead series, 35-21: See Atlanta vs. Carolina
CAROLINA vs. BALTIMORE RS: Panthers lead series, 4-3 See Baltimore vs. Carolina CAROLINA vs. BUFFALO RS: Bills lead series, 6-2; See Buffalo vs. Carolina

CAROLINA vs. CHICAGO RS: Bears lead series, 7-3; PS: Panthers lead series, 1-0 1995—Bears, 31-27 (Chi) 2002-Panthers, 24-14 (Car) -Bears, 13-3 (Chi) \*Panthers, 29-21 (Chi) 2008—Panthers, 20-17 (Car) 2010—Bears, 23-6 (Car) 2011—Bears, 34-29 (Chi) 2012-Bears, 23-22 (Chi) 2014—Panthers, 31-24 (Car) 2017—Bears, 17-3 (Chi) 2020—Bears, 23-16 (Car) (RS Pts.—Bears 219, Panthers 181) (PS Pts.—Panthers 29, Bears 21) \*NFC Divisional Playoff
CAROLINA vs. CINCINNATI RS: Series tied, 3-3-1 1999-Panthers, 27-3 (Car) 2002—Panthers, 52-31 (Car) 2006—Bengals, 17-14 (Čin) 2010—Bengals, 20-7 (Car) 2014-Tied, 37-37 (Cin) OT 2018—Panthers, 31-21 (Car) 2022—Bengals, 42-21 (Cin) (RS Pts.—Panthers 189, Bengals 171) CAROLINA vs. CLEVELAND RS: Panthers lead series, 4-3 RS: Panthers lead series, 4-3 1999—Panthers, 31-17 (Cle) 2002—Panthers, 13-6 (Cle) 2006—Panthers, 20-12 (Car) 2010—Browns, 24-23 (Cle) 2014—Panthers, 17-13 (Car) 2018—Browns, 26-20 (Cle) 2022—Browns, 26-24 (Car) (RS Pts.—Panthers 148, Browns 124) CAROLINA vs. DALLAS RS: Cowboys lead series, 10-3; PS: Panthers lead series, 2-0 1996—\*Panthers, 26-17 (C) 1997—Panthers, 23-13 (D) 1998—Cowboys, 27-20 (D) 2000—Cowboys, 16-13 (C) OT 2002—Cowboys, 14-13 (D) 2003—Cowboys, 24-20 (D) \*\*Panthers, 29-10 (C) 2005—Cowboys, 24-20 (C) 2005—Cowboys, 24-20 (c) 2006—Cowboys, 35-14 (c) 2007—Cowboys, 20-13 (c) 2009—Cowboys, 21-7 (D) 2012—Cowboys, 19-14 (C) 2015—Panthers, 33-14 (D) 2018—Panthers, 16-8 (C) 2021—Cowboys, 36-28 (D) (RS Pts.—Cowboys 271, Panthers 234) (PS Pts.—Panthers 55, Cowboys 27) \*NFC Divisional Playoff \*NFC Wild Card Playoff CAROLINA vs. DEŃVER RS: Broncos lead series, 5-2 PS: Broncos lead series, 1-0 1997—Broncos, 34-0 (D) 2004—Broncos, 20-17 (D)

2008—Panthers, 30-10 (C) 2012—Broncos, 36-14 (C) 2015—\*Broncos, 24-10 (San Francisco) 2016—Broncos, 21-20 (D) 2020—Broncos, 32-27 (C) 2022—Panthers, 23-10 (Ć)

(RS Pts.—Broncos 163, Panthers 131) (PS Pts.—Broncos 24, Panthers 10) \*Super Bowl 50

CAROLINA vs. DETROIT RS: Panthers lead series, 8-3 1999—Lions, 24-9 (C) 2002—Panthers, 31-7 (C)

2003—Panthers, 20-14 (C)

2005—Panthers, 21-20 (D) 2008—Panthers, 31-22 (C) 2011-Lions, 49-35 (D) 2014—Panthers, 24-7 (C) 2017—Panthers, 27-24 (D) 2018—Lions, 20-19 (D) 2020—Panthers, 20-0 (C) 2022—Panthers, 37-23 (C) (RS Pts.—Panthers 274, Lions 210) CAROLINA vs. GREEN BAY RS: Packers lead series, 10-6; PS: Packers lead series, 1-0 PS: Packers lead series, 1-0 1996—\*Packers, 30-13 (GB) 1997—Packers, 31-10 (C) 1998—Packers, 37-30 (C) 1999—Panthers, 33-31 (GB) 2000—Panthers, 31-14 (C) 2001—Packers, 28-7 (C) 2002—Packers, 17-14 (GB) 2004—Packers, 24-14 (C) 2005—Panthers, 32-29 (Ć) 2007—Packers, 31-17 (ĠB) 2008—Panthers, 35-31 (GB) 2011—Packers, 30-23 (C) 2014—Packers, 38-17 (GB) 2015—Panthers, 37-29 (C) 2017—Panthers, 31-24 (C) 2019—Packers, 24-16 (GB) 2020—Packers, 24-16 (GB) (RS Pts.—Packers 442, Panthers 363) (PS Pts.—Packers 30, Panthers 13) (PS Pts.—Packers 30, Panther WFC Championship CAROLINA vs. HOUSTON RS: Panthers lead series, 4-2 2003—Texans, 14-10 (H) 2007—Texans, 34-21 (C) 2011—Panthers, 28-13 (H) 2015—Panthers, 24-17 (C) 2019—Panthers, 16-10 (H) 2021—Panthers, 24-9 (H)

2021—Panthers, 24-9 (H) (RS Pts.—Panthers 123, Texans 97) CAROLINA vs. INDIANAPOLIS RS: Panthers lead series, 5-2 1995—Panthers, 13-10 (C) 1998—Panthers, 27-19 (I) 2003—Panthers, 23-20 (I) OT 2007—Colts, 31-7 (C)

2011—Panthers, 27-19 (I) 2015—Panthers, 29-26 (C) OT 2015—Panthers, 29-26 (C) OI 2019—Colts, 38-6 (I) (RS Pts.—Colts 163, Panthers 132) CAROLINA vs. JACKSONVILLE RS: Panthers lead series, 4-3 1996—Jaguars, 24-14 (J) 1999—Jaguars, 22-20 (C) 2003—Panthers, 24-23 (C) 2007—Jaguars, 37-6 (I) 2005—Faithers, 24-23 (C) 2007—Jaguars, 37-6 (J) 2011—Panthers, 16-10 (C) 2015—Panthers, 20-9 (J) 2019—Panthers, 34-27 (C) (RS Pts.—Jaguars 152, Panthers 134) CAROLINA vs. KANSAS CITY

RS: Chiefs lead series, 5-2 1997—Chiefs, 35-14 (C) 2000—Chiefs, 15-14 (KC) 2004—Panthers, 28-17 (KC) 2008—Panthers, 34-0 (C) 2012—Chiefs, 27-21 (KC) 2016—Chiefs, 20-17 (C) 2020—Chiefs, 33-31 (KC) (RS Pts.—Panthers 159, Chiefs 147)

CAROLINA vs. \*LAS VEGAS CAROLINA VS. LAS VEGA RS: Raiders lead series, 4-3 1997—Panthers, 38-14 (C) 2000—Raiders, 52-9 (O) 2004—Raiders, 27-24 (C) 2008—Panthers, 17-6 (C) 2012—Panthers, 17-6 (C)







2016—Raiders, 35-32 (O) 2020—Raiders, 34-30 (C) (RS Pts.— Raiders 174, Panthers 167) Franchise in Oakland from 1995-2019 CAROLINA vs. \*L.A. CHARGERS RS: Panthers lead series, 6-1 1997—Panthers, 26-7 (SD) 2000-Panthers, 30-22 (C) 2004—Chargers, 17-6 (C) 2008-Panthers, 26-24 (SD) 2012—Panthers, 31-7 (SD) 2012—Parliners, 28-16 (C)
2016—Parlihers, 28-16 (C)
2020—Parlihers, 21-16 (LA)
(RS PIs.—Parlihers 168, Chargers 109)
\*\*Franchise in San Diego from 1961-2016
\*\*CARDALINA vs. \*\*1 A. RAMS CAROLINA vs. \*\*L.A. RAMS
RS: Panthers lead series, 12-10;
PS: Panthers lead series, 1-0
1995—Rams, 31-10 (C) 1995—Rallis, 31-10 (C) Rams, 28-17 (StL) 1996—Panthers, 45-13 (C) Panthers, 20-10 (StL) 1997—Panthers, 16-10 (StL) Rams, 30-18 (C) 1998—Panthers, 24-20 (StL) Panthers, 20-13 (C) 1999-Rams, 35-10 (StL) Rams, 34-21 (C) 2000—Panthers, 27-24 (StL) Panthers, 16-3 (C) 2001-Rams, 48-14 (StL) Rams, 38-32 (C) 2003—\*Panthers, 29-23 (StL) 2OT 2004—Panthers, 20-7 (C) 2006—Panthers, 15-0 (C) 2007—Panthers, 27-13 (StL) 2010—Rams, 20-10 (StL) 2013—Panthers, 30-15 (C 2013—Panthers, 30-15 (C)
2016—Panthers, 13-10 (LA)
2019—Rams, 30-27 (C)
2022—Rams, 24-10 (LA)
(RS Pts.—Rams 456, Panthers 442)
(PS Pts.—Panthers 29, Rams 23)
\*NFC Divisional Playoff
\*\*Franchise in St. Louis from 1995-2015
CARDI INA vs. MIAMI CAROLINA vs. MIAMI RS: Dolphins lead series, 5-2 1998—Dolphins, 13-9 (C) 2001-Dolphins, 23-6 (M) 2005—Dolphins, 27-24 (M) 2009—Dolphins, 24-17 (C) 2013—Panthers, 20-16 (M) 2017—Panthers, 45-21 (C) 2021—Dolphins, 33-10 (M) (RS Pts.—Dolphins 157, Panthers 131) CAROLINA vs. MINNESOTA RS: Vikings lead series, 10-6 RS: Vikings lead series, 10-1996—Vikings, 14-12 (M) 1997—Vikings, 21-14 (M) 2000—Vikings, 31-17 (M) 2001—Panthers, 24-13 (M) 2002—Panthers, 21-14 (M) 2005—Panthers, 38-13 (C) 2006—Vikings, 16-13 (M) OT 2008—Vikings, 20-10 (M) 2009-Panthers, 26-7 (C) 2011—Vikings, 24-21 (C) 2013—Panthers, 35-10 (M) 2014—Vikings, 31-13 (M) 2016—Vikings, 22-10 (C) 2017—Panthers, 31-24 (C) 2020—Vikings, 28-27 (M) 2021—Vikings, 34-28 (C) OT (RS Pts.—Panthers 340, Vikings 322) CAROLINA vs. NEW ENGLAND RS: Panthers lead series, 4-3: PS: Patriots lead series, 1-0 1995—Panthers, 20-17 (NE) OT

2003—\*Patriots, 32-29 (Houston) 2005—Panthers, 27-17 (C) 2009-Patriots, 20-10 (NE) 2013-Panthers, 24-20 (C) 2017—Panthers, 33-30 (NE) 2021—Patriots, 24-6 (C) (RS Pts.—Patriots 166, Panthers 126) (PS Pts.—Patriots 32, Panthers 29) Super Bowl XXXVIII CAROLINA vs. NEW ORLEANS RS: Series tied, 28-28; PS: Saints lead series, 1-0 1995-Panthers, 20-3 (C) Saints, 34-26 (NO) Saints, 34-26 (NO) 1996—Panthers, 22-20 (NO) Panthers, 19-7 (C) 1997—Panthers, 13-0 (NO) Saints, 16-13 (C) 1998—Saints, 19-14 (NO) Panthers, 31-17 (C) 1999—Saints, 19-10 (NO) Panthers, 45-13 (C) 2000—Saints, 24-6 (NO) -Saints, 24-6 (NO) Saints, 20-10 (C) 2001-Saints, 27-25 (C) Saints, 27-23 (NO) -Saints, 34-24 (Č) Panthers, 10-6 (NO) 2003—Panthers, 19-13 (C) Panthers, 23-20 (NO) OT 2004—Panthers, 32-21 (NO) Saints, 21-18 (C) -Saints, 23-20 (C) Panthers, 27-10 (Baton Rouge)
–Panthers, 21-18 (C) 2006—Panthers, 21-18 (Č)
Panthers, 31-21 (NO)
2007—Panthers, 16-13 (NO)
Saints, 31-6 (C)
2008—Panthers, 30-7 (C)
Panthers, 33-31 (NO)
2009—Saints, 30-20 (NO)
Panthers, 23-10 (C)
2010—Saints, 16-14 (NO)
Saints, 34-3 (C)
2011—Saints, 30-27 (C)
Saints, 45-17 (NO) Saints, 45-17 (NO) –Panthers, 35-27 (C) Panthers, 44-38 (NO) -Saints, 31-13 (NO) Panthers, 17-13 (C) -Saints, 28-10 (C) Panthers, 41-10 (NO) -Panthers, 27-22 (C) Panthers, 41-38 (NO) 2016—Saints, 41-38 (NO) Panthers, 23-20 (C) 2017—Saints, 34-13 (C) Saints, 31-21 (NO) \*Saints, 31-26 (NO) 2018-Saints, 12-9 (C) Panthers, 33-14 (NO) 2019-Saints, 34-31 (NO) Saints, 42-10 (C) 2020—Saints, 27-24 (NO) Saints, 33-7 (C) 2021-Panthers, 26-7 (C) Saints, 18-10 (NO) –Panthers, 22-14 (C) Panthers, 10-7 (NO) (RS Pts.—Saints 1,221, Panthers 1,196) (PS Pts.—Saints 31, Panthers 26) \*NFC Wild Card Playoff CAROLINA vs. N.Y. GIANTS RS: Series tied, 6-6; PS: Panthers lead series, 1-0 1996—Panthers, 27-17 (C) 2003—Panthers, 37-24 (NY) 2005—\*Panthers, 23-0 (NY)

2008—Giants, 34-28 (NY) OT 2009—Panthers, 41-9 (NY) 2010—Giants, 31-18 (NY) 2012—Giants, 36-7 (C) 2013—Panthers, 38-0 (C) 2015—Panthers, 38-35 (NY) 2018—Panthers, 33-31 (C) 2021—Giants, 25-3 (NY) 2022-Giants, 19-16 (NY) (RS Pts.—Panthers 299, Giants 288) (PS Pts.—Panthers 23, Giants 0) \*NFC Wild Card Playoft CAROLINA vs. N.Y. JETS RS: Panthers lead series, 5-3 1995-Panthers, 26-15 (C) 1998—Jets, 48-21 (NY) 2001—Jets, 13-12 (C) 2005—Panthers, 30-3 (C) 2005—Panthers, 30-3 (C) 2009—Jets, 17-6 (NY) 2013—Panthers, 30-20 (C) 2017—Panthers, 35-27 (NY) 2021—Panthers, 19-14 (C) (RS Pts.—Panthers 179, Jets 157) CAROLINA vs. PHILADELPHIA RS: Eagles lead series, 8-4; PS: Panthers lead series, 1-0 1996—Eagles, 20-9 (P) 1999—Panthers, 33-7 (C) 2003—Eagles, 25-16 (C) \*Panthers, 14-3 (P) 2004—Eagles, 30-8 (P) 2006-Eagles, 27-24 (P) 2009—Eagles, 38-10 (C) 2012—Panthers, 30-22 (P) 2014—Eagles, 45-21 (P) 2015—Panthers, 27-16 (C) 2017—Eagles, 28-23 (C) 2017—Edgles, 26-23 (C) 2018—Panthers, 21-17 (P) 2021—Eagles, 21-18 (C) (RS Pts.—Eagles 296, Panthers 240) (PS Pts.—Panthers 14, Eagles 3) \*NFC Championship CAROLINA vs. PITTSBURGH CAROLINA vs. PITTSBURG RS: Steelers lead series, 7-1 1996—Panthers, 18-14 (C) 1999—Steelers, 30-20 (P) 2002—Steelers, 30-14 (P) 2006—Steelers, 37-3 (C) 2010—Steelers, 27-3 (P) 2014—Steelers, 37-19 (C) 2018—Steelers, 27-16 (C) 2022—Steelers, 24-16 (C) (RS Pts.—Steelers 251, Panthers 114) CAROLINA vs. SAN FRANCISCO RS: Panthers lead series, 13-9; PS: 49ers lead series, 1-0 1995—Panthers, 13-7 (SF) 49ers, 31-10 (C) 1996—Panthers, 23-7 (C) Panthers, 30-24 (SF) 1997—49ers, 34-21 (C) 49ers, 27-19 (ŚF) -49ers, 25-23 (ŚF) 1998-49ers, 31-28 (C) OT –Panthers, 31-29 (SF) Panthers, 41-24 (C) 2000—Panthers, 38-22 (SF) Panthers, 34-16 (C) 49ers, 24-14 (SF) 49ers, 25-22 (C) OT 2004—Panthers, 37-27 (SF) 2007-Panthers, 31-14 (C) 2010—Panthers, 23-20 (C) 2013—Panthers, 10-9 (SF) \*49ers, 23-10 (C) 2016—Panthers, 46-27 (C) 2017—Panthers, 23-3 (SF) 2019—49ers, 51-13 (SF) 2022-49ers, 37-15 (C)



2006-Giants, 27-13 (C)

2001—Patriots, 38-6 (C)



(DS DtcDanthors 5/15 //Oars 51/1)
(RS Pts.—Panthers 545, 49ers 514) (PS Pts.—49ers 23, Panthers 10)
*NFC Divisional Playoff
CAROLINA vs. SEATTLE
RS: Seahawks lead series, 8-4;
PS: Seahawks lead series, 0-4,
2000—Panthers, 26-3 (C) 2004—Seahawks, 23-17 (S)
2004—3edilawks, 23-17 (3) 2005—*Spahawks 24-14 (S)
2004—Seahawks, 34-14 (S) 2005—Seahawks, 34-14 (S) 2007—Panthers, 13-10 (C) 2010—Seahawks, 31-14 (S) 2012—Seahawks, 16-12 (C) 2013—Seahawks, 12-7 (C) 2014—Seahawks, 13-9 (C)
2007—Fallitiets, 13-10 (C) 2010 — Soahawke 21 14 (C)
2010—Scaliawks, 31-14 (S) 2012 Scaliawks 16 12 (C)
2012—3callawks, 10-12 (C)
2013—ScalidWKS, 12-7 (C)
**Seahawks, 31-17 (S)
2015—Panthers, 27-23 (S) **Panthers, 31-24 (C)
2014 Coobanks 40.7 (C)
2016—Seahawks, 40-7 (S) 2018—Seahawks, 30-27 (C) 2019—Seahawks, 30-24 (C) 2022—Panthers, 30-24 (S)
2010—ScalidWKS, 50-27 (C)
2019—StalidWKS, 50-24 (C) 2022 Dopthore 20 24 (C)
(DC Dtc Conhauke 2EE Danthore 212)
(RS Pts.—Seahawks 255, Panthers 213) (PS Pts.—Seahawks 89, Panthers 62)
*NEC Championahin
*NFC Championship **NFC Divisional Playoff
CAROLINA vs. TAMPA BAY
RS: Panthers lead series, 25-20
1995—Buccaneers, 20-13 (C) 1996—Panthers, 24-0 (C)
1990—Pallillers, 24-0 (C)
1998—Buccaneers, 16-13 (TB) 2002—Buccaneers, 12-9 (C)
Duccaneers, 12-9 (C)
Buccaneers, 23-10 (TB)
2003—Panthers, 12-9 (TB) OT
Panthers, 27-24 (C)
2004—Panthers, 21-14 (Č)
Panthers, 37-20 (TB)
2005—Panthers, 34-14 (TB)
Buccaneers, 20-10 (C) 2006—Panthers, 26-24 (TB)
Panthers, 24-10 (C)
2007—Buccaneers, 20-7 (C)
Panthers, 31-23 (TB)
2008—Buccaneers, 27-3 (TB)
Panthers, 38-23 (C)
2009—Panthers, 28-21 (TB)
Panthers, 16-6 (C)
2010—Buccaneers, 20-7 (C)
Buccaneers, 31-16 (TB) 2011—Panthers, 38-19 (TB)
2011—Pantners, 38-19 (1B)
Panthers, 48-16 (C)
2012—Buccaneers, 16-10 (TB) Buccaneers, 27-21 (C) OT
Buccaneers, 27-21 (C) U1
2013—Panthers, 31-13 (TB)
Panthers, 27-6 (C) 2014—Panthers, 20-14 (TB)
2014—Pantners, 20-14 (1B)
Panthers, 19-17 (C)
2015—Panthers, 37-23 (TB)
Panthers, 38-10 (C)
2016—Buccaneers, 17-14 (C)
Buccaneers, 17-16 (TB) 2017—Panthers, 17-3 (TB)
2017—Panthers, 17-3 (1B)
Pantners, 22-19 (C)
2018—Panthers, 42-28 (Č)
Buccaneers, 24-17 (TB) 2019—Buccaneers, 20-14 (C)
2019—Buccaneers, 20-14 (C)
Pantners, 37-26 (Longon)
2020—Buccaneers, 31-17 (TB)
Buccaneers 46-23 (C)
2021—Buccaneers, 32-6 (C)
2021—Buccaneers, 32-6 (C) Buccaneers, 41-17 (TB) 2022—Panthers, 21-3 (C)
2022—Panthers, 21-3 (C)
Buccaneers, 30-24 (TB) (RS Pts.—Panthers 982, Buccaneers 875)
(RS Pts.—Panthers 982, Buccaneers 875)
CAROLINA vs. ^TENNESSEE
RS: Series tied, 3-3
1996—Panthers, 31-6 (H) 2003—Titans, 37-17 (C) 2007—Titans, 20-7 (T) 2011—Titans, 30-3 (C)
2003—Titans, 37-17 (C)
2007—Titans, 20-7 (1)

2015—Panthers, 27-10 (T) 2019—Panthers, 30-20 (C) (RS Pts.—Titans 123, Panthers 115)
\*Franchise in Houston prior to 1997; known as Oilers prior to 1999 CAROLINA vs. \*WASHINGTON RS: Commanders lead series, 10-7 1995-Redskins, 20-17 (W) 1997—Redskins, 24-10 (C) 1998—Redskins, 28-25 (C) 1999—Redskins, 38-36 (W) 2000—Redskins, 20-17 (W) 2001-Redskins, 17-14 (W) OT 2003—Panthers, 20-17 (C) 2006—Redskins, 17-13 (W) 2009—Panthers, 20-17 (C) 2011—Panthers, 33-20 (C) 2012—Panthers, 21-13 (W) 2015—Panthers, 44-16 (C) 2016—Panthers, 26-15 (W) 2018—Redskins, 23-17 (W) 2019—Redskins, 29-21 (C) 2020—Panthers, 20-13 (W) 2021—Washington, 27-21 (C) (RS Pts.—Panthers 375, Commanders 354) \*Franchise known as Redskins prior to 2020; Washington Football Team prior to 2022 CHICAGO vs. ARIZONA RS: Bears lead series, 57-29-6; See Arizona vs. Chicago CHICAGO vs. ATLANTA RS: Bears lead series, 15-14; See Atlanta vs. Chicago CHICAGO vs. BALTIMORE RS: Bears lead series, 4-3; See Baltimore vs. Chicago CHICAGO vs. BUFFALO RS: Bears lead series, 8-6; See Buffalo vs. Chicago CHICAGO vs. CAROLINA RS: Bears lead series, 7-3; PS: Panthers lead series, 1-0; See Carolina vs. Chicago CHICAGO vs. CINCINNATI RS: Series tied, 6-6 1972—Bengals, 13-3 (Chi) 1980—Bengals, 17-14 (Chi) OT 1986—Bears, 44-7 (Cin) 1989—Bears, 17-14 (Chi) 1992—Bengals, 31-28 (Chi) OT 1995—Bengals, 16-10 (Cin) 2001-Bears, 24-0 (Cin) 2005—Bengals, 24-7 (Chi) 2009—Bengals, 45-10 (Cin) 2013—Bears, 24-21 (Chi) 2017—Bears, 33-7 (Cin) 2021-Bears, 20-17 (Chi) (RS Pts.—Bears 234, Bengals 212) CHICAGO vs. CLEVELAND RS: Browns lead series, 10-7 1951—Browns, 42-21 (Cle) 1954—Browns, 39-10 (Chi) 1960—Browns, 42-0 (Čle) 1961—Bears, 17-14 (Chi) 1967—Browns, 24-0 (Cle) 1969—Browns, 28-24 (Chi) 1972—Bears, 17-0 (Cle) 1980-Browns, 27-21 (Cle) 1986—Bears, 41-31 (Chi) 1989—Browns, 27-7 (Cle) 1992—Browns, 27-14 (Cle) 2001-Bears, 27-21 (Chi) OT 2005—Browns, 20-10 (Cle) 2009—Bears, 30-6 (Chi) 2013—Bears, 38-31 (Cle) 2017-Bears, 20-3 (Chi)

CHICAGO vs. DALLAS RS: Cowboys lead series, 14-12; PS: Cowboys lead series, 2-0 1960—Bears, 17-7 (C) 1962—Bears, 34-33 (D) 1964—Cowboys, 24-10 (C) 1968—Cowboys, 34-3 (C) 1971—Bears, 23-19 (C) 1973—Cowboys, 20-17 (C) 1976—Cowboys, 31-21 (D) 1977—\*Cowboys, 37-7 (D) 1979—Cowboys, 24-20 (D) 1981—Cowboys, 10-9 (D) 1984—Cowboys, 23-14 (C) 1985—Bears, 44-0 (D) 1986—Bears, 24-10 (D) 1988—Bears, 17-7 (C) 1991–\*\*Cowboys, 17-13 (C) 1992—Cowboys, 27-14 (D) 1996—Bears, 22-6 (C) 1997—Cowboys, 27-3 (D) 1998—Bears, 13-12 (C 2004—Cowboys, 21-7 (D) 2007—Cowboys, 34-10 (C) 2010—Bears, 27-20 (D) 2012—Bears, 34-18 (D) 2013—Bears, 45-28 (C 2014—Cowboys, 41-28 (C) 2016—Cowboys, 31-17 (D) 2019—Bears, 31-24 (C) 2022—Cowboys, 49-29 (D) (RS Pts.—Cowboys 580, Bears 533) (PS Pts.—Cowboys 54, Bears 20) \*NFC Divisional Playoff \*\*NFC Wild Card Playoff CHICAGO vs. DENVER RS: Series tied. 8-8 1971—Broncos, 6-3 (D) 1973—Bears, 33-14 (D) 1976—Broncos, 28-14 (C) 1978—Broncos, 16-7 (D) 1981—Bears, 35-24 (C) 1983—Bears, 31-14 (C) 1984—Bears, 27-0 (C) 1987—Broncos, 31-29 (D) 1990-Bears, 16-13 (D) OT 1993—Broncos, 13-3 (C) 1996—Broncos, 17-12 (D) 2003—Bears, 19-10 (D) 2007—Bears, 37-34 (C) OT 2011—Broncos, 13-10 (D) OT 2015—Broncos, 17-15 (C) 2019—Bears, 16-14 (D) (RS Pts.—Bears 307, Broncos 264) CHICAGO vs. \*DETROIT RS: Bears lead series, 104-77-5 1930—Spartans, 7-6 (P) Bears, 14-6 (C) 1931—Bears, 9-6 (C) Spartans, 3-0 (P) 1932—Tie, 13-13 (C) Tie, 7-7 (P) Bears, 9-0 (C 1933—Bears, 17-14 (C) Bears, 17-7 (P) 1934—Bears, 19-16 (D) Bears, 10-7 (C) 1935-Tie, 20-20 (C) Lions, 14-2 (D) 1936—Bears, 12-10 (Ć) Lions, 13-7 (D) 1937—Bears, 28-20 (Ć) Bears, 13-0 (D) 1938—Lions, 13-7 (C) Lions, 14-7 (D) 1939—Lions, 10-0 (C) Bears, 23-13 (D) 1940—Bears, 7-0 (C)

Lions, 17-14 (D)



(RS Pts.—Browns 408, Bears 303)

2021—Browns, 26-6 (Cle)



ALL-TIME TEAM VS.	TEAM RESULTS	
1941—Bears, 49-0 (C)	Bears, 23-17 (D) OT	Lions, 34-30 (C)
Bears, 24-7 (D)	1981—Lions, 48-17 (D)	2021—Bears, 24-14 (C)
1942—Bears, 16-0 (C) Bears, 42-0 (D)	Lions, 23-7 (C) 1982—Lions, 17-10 (D)	Bears, 16-14 (D) 2022—Lions, 31-30 (C)
1943—Bears, 27-21 (D)	Bears, 20-17 (C)	Lions, 41-10 (D)
Bears, 35-14 (C)	1983—Lions, 31-17 (D)	(RS Pts.—Bears 3,647, Lions 3,380)
1944—Tie, 21-21 (C) Lions, 41-21 (D)	Lions, 38-17 (C) 1984—Bears, 16-14 (C)	*Franchise in Portsmouth prior to 1934 and known as the Spartans
1945—Lions, 16-10 (D)	Bears, 30-13 (D)	*CHICAGO vs. GREEN BAY
Lions, 35-28 (C) 1946—Bears, 42-6 (C)	1985—Bears, 24-3 (C) Bears, 37-17 (D)	RS: Packers lead series, 104-94-6; PS: Series tied, 1-1
Bears, 45-24 (D)	1986—Bears, 13-7 (C)	1921—Staleys, 20-0 (C)
1947—Bears, 33-24 (C)	Bears, 16-13 (D)	1923—Bears, 3-0 (GB)
Bears, 34-14 (D) 1948—Bears, 28-0 (C)	1987—Bears, 30-10 (C) 1988—Bears, 24-7 (D)	1924—Bears, 3-0 (C) 1925—Packers, 14-10 (GB)
Bears, 42-14 (D)	Bears, 13-12 (C)	Bears, 21-0 (C)
1949—Bears, 27-24 (C) Bears, 28-7 (D)	1989—Bears, 47-27 (D) Lions, 27-17 (C)	1926—Tie, 6-6 (GB) Bears, 19-13 (C)
1950—Bears, 35-21 (D)	1990—Bears, 23-17 (C) OT	Tie, 3-3 (C)
Bears, 6-3 (C)	Lions, 38-21 (D)	1927—Bears, 7-6 (GB)
1951—Bears, 28-23 (D) Lions, 41-28 (C)	1991—Bears, 20-10 (C) Lions, 16-6 (D)	Bears, 14-6 (C) 1928—Tie, 12-12 (GB)
1952—Bears, 24-23 (C)	1992—Bears, 27-24 (C)	Packers, 16-6 (C)
Lions, 45-21 (D)	Lions, 16-3 (D)	Packers, 6-0 (C)
1953—Lions, 20-16 (C) Lions, 13-7 (D)	1993—Bears, 10-6 (D) Lions, 20-14 (C)	1929—Packers, 23-0 (GB) Packers, 14-0 (C)
1954—Lions, 48-23 (D)	1994—Lions, 21-16 (D)	Packers, 25-0 (C)
Bears, 28-24 (C) 1955—Bears, 24-14 (D)	Bears, 20-10 (C) 1995—Lions, 24-17 (C)	1930—Packers, 7-0 (GB) Packers, 13-12 (C)
Bears, 21-20 (C)	Lions, 27-7 (D)	Bears, 21-0 (C)
1956—Lions, 42-10 (D)	1996—Lions, 35-16 (D)	1931—Packers, 7-0 (GB)
Bears, 38-21 (C) 1957—Bears, 27-7 (D)	Bears, 31-14 (C) 1997—Lions, 32-7 (C)	Packers, 6-2 (C) Bears, 7-6 (C)
Lions, 21-13 (C)	Lions, 55-20 (D)	1932—Tie, 0-0 (GB)
1958—Bears, 20-7 (D) Bears, 21-16 (C)	1998—Bears, 31-27 (C) Lions, 26-3 (D)	Packers, 2-0 (C) Bears, 9-0 (C)
1959—Bears, 24-14 (D)	1999—Lions, 21-17 (D)	1933—Bears, 14-7 (GB)
Bears, 25-14 (C)	Bears, 28-10 (C)	Bears, 10-7 (C) Bears, 7-6 (C)
1960—Bears, 28-7 (C) Lions, 36-0 (D)	2000—Lions, 21-14 (C) Bears, 23-20 (D)	1934—Bears, 24-10 (GB)
1961—Bears, 31-17 (D)	2001—Bears, 13-10 (C)	Bears, 27-14 (C)
Lions, 16-15 (C) 1962—Lions, 11-3 (D)	Bears, 24-0 (D) 2002—Lions, 23-20 (D) OT	1935—Packers, 7-0 (GB) Packers, 17-14 (C)
Bears, 3-0 (C)	Bears, 20-17 (C) OT	1936—Bears, 30-3 (GB)
1963—Bears, 37-21 (D) Bears, 24-14 (C)	2003—Bears, 24-16 (C) Lions, 12-10 (D)	Packers, 21-10 (C) 1937—Bears, 14-2 (GB)
1964—Lions, 10-0 (C)	2004—Lions, 20-16 (Č)	Packers, 24-14 (C)
Bears, 27-24 (D) 1965—Bears, 38-10 (C)	Lions, 19-13 (D) 2005—Bears, 38-6 (C)	1938—Bears, 2-0 (GB)
Bears, 17-10 (D)	Bears, 19-13 (D) OT	Packers, 24-17 (C) 1939—Packers, 21-16 (GB)
1966—Lions, 14-3 (D)	2006—Bears, 34-7 (C)	Bears, 30-27 (C)
Tie, 10-10 (C) 1967—Bears, 14-3 (C)	Bears, 26-21 (D) 2007—Lions, 37-27 (D)	1940—Bears, 41-10 (GB) Bears, 14-7 (C)
Bears, 27-13 (D)	Lions, 16-7 (C)	1941—Bears, 25-17 (GB)
1968—Lions, 42-0 (D) Lions, 28-10 (C)	2008—Bears, 34-7 (D) Bears, 27-23 (C)	Packers, 16-14 (C) **Bears, 33-14 (C)
1969—Lions, 13-7 (D)	2009—Bears, 48-24 (C)	1942—Bears, 44-28 (GB)
Lions, 20-3 (C)	Bears, 37-23 (D)	Bears, 38-7 (C)
1970—Lions, 28-14 (D) Lions, 16-10 (C)	2010—Bears, 19-14 (C) Bears, 24-20 (D)	1943—Tie, 21-21 (GB) Bears, 21-7 (C)
1971—Bears, 28-23 (D)	2011—Lions, 24-13 (D)	1944—Packers, 42-28 (GB)
Lions, 28-3 (C) 1972—Lions, 38-24 (C)	Bears, 37-13 (C) 2012—Bears, 13-7 (C)	Bears, 21-0 (C) 1945—Packers, 31-21 (GB)
Lions, 14-0 (D)	Bears, 26-24 (D)	Bears, 28-24 (C)
1973—Lions, 30-7 (C) Lions, 40-7 (D)	2013—Lions, 40-32 (D) Lions, 21-19 (C)	1946—Bears, 30-7 (GB) Bears, 10-7 (C)
1974—Bears, 17-9 (C)	2014—Lions, 34-17 (Ď)	1947—Packers, 29-20 (GB)
Lions, 34-17 (D) 1975—Lions, 27-7 (D)	Lions, 20-14 (C) 2015—Lions, 37-34 (D) OT	Bears, 20-17 (C) 1948—Bears, 45-7 (GB)
Bears, 25-21 (C)	Lions, 24-20 (Ć)	Bears, 7-6 (C)
1976—Bears, 10-3 (C) Lions, 14-10 (D)	2016—Bears, 17-14 (C) Lions, 20-17 (D)	1949—Bears, 17-0 (GB) Bears, 24-3 (C)
1977—Bears, 30-20 (C)	2017—Lions, 27-24 (Č)	1950—Packers, 31-21 (GB)
Bears, 31-14 (D) 1978—Bears, 19-0 (D)	Lions, 20-10 (D) 2018—Bears, 34-22 (C)	Bears, 28-14 (C) 1951—Bears, 31-20 (GB)
Lions, 21-17 (C)	Bears, 23-16 (D)	Bears, 24-13 (C)
1979—Bears, 35-7 (C) Lions, 20-0 (D)	2019—Bears, 20-13 (C) Bears, 24-20 (D)	1952—Bears, 24-14 (GB) Packers, 41-28 (C)
1980—Bears, 24-7 (C)	2020—Bears, 27-23 (D)	1953—Bears, 17-13 (GB)





Tie, 21-21 (C)	
1954—Bears, 10-3 (GB) Bears, 28-23 (C) 1955—Packers, 24-3 (GB)	
1955—Packers, 24-3 (GB)	
Bears, 52-31 (C) 1956—Bears, 37-21 (GB)	
Bears, 38-14 (C) 1957—Packers, 21-17 (GR)	
Bears, 21-14 (C)	
Bears, 24-10 (C)	
1959—Packers, 9-6 (ĠB) Bears, 28-17 (C)	
1960—Bears, 17-14 (GB)	
1960—Bears, 17-14 (GB) Packers, 41-13 (C) 1961—Packers, 24-0 (GB)	
Packers, 31-28 (C)	
1962—Packers, 49-0 (GB) Packers, 38-7 (C) 1963—Bears, 10-3 (GB)	
Bears, 26-7 (C)	
1964—Packers, 23-12 (GB) Packers, 17-3 (C)	
1965—Packers, 23-14 (GB) Bears, 31-10 (C)	
1966—Packers, 17-0 (C)	
Packers, 13-6 (GB) 1967—Packers, 13-10 (GB)	
Packers, 17-13 (C) 1968—Bears, 13-10 (GB)	
1968—Bears, 13-10 (GB) Packers, 28-27 (C) 1969—Packers, 17-0 (GB)	
Packers, 21-3 (C) 1970—Packers, 20-19 (GB)	
Bears, 35-17 (C)	
1971—Packers, 17-14 (C) Packers, 31-10 (GB) 1972—Packers, 20-17 (GB)	
1972—Packers, 20-17 (GB) Packers, 23-17 (C)	
1973—Bears, 31-17 (GB) Packers, 21-0 (C)	
1974—Bears, 10-9 (C)	
Packers, 20-3 (Mil) 1975—Bears, 27-14 (C)	
Packers, 28-7 (GB) 1976—Bears, 24-13 (C)	
Bears, 16-10 (GB) 1977—Bears, 26-10 (GB)	
Bears, 21-10 (C)	
1978—Packers, 24-14 (GB) Bears, 14-0 (C)	
1979—Bears, 6-3 (C) Bears, 15-14 (GB)	
1980—Packers, 12-6 (GB) OT Bears, 61-7 (C)	
1981—Packers, 16-9 (C)	
1981—Packers, 16-9 (C) Packers, 21-17 (GB) 1983—Packers, 31-28 (GB) Bears, 23-21 (C)	
Bears, 23-21 (C) 1984—Bears, 9-7 (GB)	
Packers, 20-14 (C) 1985—Bears, 23-7 (C)	
Bears, 16-10 (GB)	
Dears, 12-10 (C)	
1987—Bears, 26-24 (ĠĠ) Bears, 23-10 (C)	
1988—Bears, 24-6 (GB)	
Bears, 16-0 (C) 1989—Packers, 14-13 (GB)	
Packers, 40-28 (C) 1990—Bears, 31-13 (GB) Bears, 27-13 (C)	
1991—Bears, 10-0 (GB)	
Bears, 27-13 (C)	
Packers, 17-3 (C)	
1993—Packers, 17-3 (GB) Bears, 30-17 (C)	

	ALL-TIME T	
	1994—Packers, 33-6 (C)	
	Packers, 40-3 (GB) 1995—Packers, 27-24 (C)	
	Packers, 35-28 (GB) 1996—Packers, 37-6 (C)	
	Packers, 28-17 (GB) 1997—Packers, 38-24 (GB) Packers, 24-23 (C)	
	Packers, 24-23 (C) 1998—Packers, 26-20 (GB) Packers, 16-13 (C)	
	1999—Bears, 14-13 (GB)	
	Packers, 35-19 (C) 2000—Bears, 27-24 (GB)	
	Packers, 28-6 (C) 2001—Packers, 20-12 (C)	
	Packers, 17-7 (GB) 2002—Packers, 34-21 (C)	
	Packers, 30-20 (GB) 2003—Packers, 38-23 (C) Packers, 34-21 (GB)	
	7004—Bears 71-10 (GB)	
	Packers, 31-14 (C) 2005—Bears, 19-7 (C) Bears, 24-17 (GB)	
	2006—Bears, 26-0 (GB)	
	Packers, 26-7 (C) 2007—Bears, 27-20 (GB)	
	Bears, 35-7 (C) 2008—Packers, 37-3 (GB)	
	Bears, 20-17 (C) OT 2009—Packers, 21-15 (GB)	
	Packers, 21-14 (C) 2010—Bears 20-17 (C)	
	Packers, 10-3 (GB) ***Packers, 21-14 (C)	
	2011—Packers, 27-17 (C) Packers, 35-21 (GB)	
	2012—Packers, 23-10 (GB) Packers, 21-13 (C)	
	2013—Bears, 27-20 (GB) Packers, 33-28 (C)	
	2014—Packers, 38-17 (C) Packers, 55-14 (GB)	
	2015—Packers, 31-23 (C) Bears, 17-13 (GB)	
	2016—Packers, 26-10 (GB) Packers, 30-27 (C)	
	2017—Packers, 35-14 (ĠB) Packers, 23-16 (C)	
	2018—Packers, 24-23 (ĠB) Bears, 24-17 (C)	
	2019—Packers, 10-3 (C) Packers, 21-13 (GB)	
	2020—Packers, 41-25 (GB) Packers, 35-16 (C)	
	2021—Packers, 24-14 (Č) Packers, 45-30 (GB)	
	2022—Packers, 27-10 (GB) Packers, 28-19 (C)	
	(RS Pts.—Packers 3,630, Bears 3,491 (PS Pts.—Bears 47, Packers 35)	
	*Bears known as Staleys prior to 1922 **Division Playoff	?
	***NFC Championship CHICAGO vs. HOUSTON	
	RS: Texans lead series, 4-2	
	2004—Texans, 24-5 (C) 2008—Texans, 31-24 (H) 2012—Texans, 13-6 (C)	
	2008—1exans, 31-24 (H) 2012—Texans, 13-6 (C) 2016—Texans, 23-14 (H) 2020—Bears, 36-7 (C) 2022—Bears, 23-20 (C)	
	2022—Bears, 23-20 (C) (RS Pts.—Texans 118, Bears 108)	
	CHICAGO vs. *INDIANAPOLIS RS: Colts lead series, 24-19;	
	PS: Colts lead series, 24-17, 1953—Colts, 13-9 (B)	
	Colts, 16-14 (C) 1954—Bears, 28-9 (C)	
_	1707—Dears, 20-7 (O)	_

B 00 10 (B)
Bears, 28-13 (B)
1955—Colts, 23-17 (B)
Bears, 38-10 (C)
1956—Colts, 28-21 (B)
Bears, 58-27 (C)
1957—Colts, 21-10 (B)
1737—Colls, 21-10 (b)
Colts, 29-14 (C)
1958—Colts, 51-38 (B)
Colte 17.0 (C)
CUILS, 17-0 (C)
Colts, 17-0 (C) 1959—Bears, 26-21 (B)
Colts, 21-7 (C)
1960—Colts, 42-7 (B)
Colts, 24-20 (C)
1961—Bears, 24-10 (C)
Bears, 21-20 (B) 1962—Bears, 35-15 (C)
1962—Bears, 35-15 (C)
Bears, 57-0 (B)
Bears, 57-0 (B) 1963—Bears, 10-3 (C)
Doors 17.7 (D)
Bears, 17-7 (B)
1964—Colts, 52-0 (B)
Colts, 40-24 (C)
1965—Colts, 26-21 (C)
Bears, 13-0 (B) 1966—Bears, 27-17 (C)
1966—Bears 27-17 (C)
Colte 21 14 (D)
COILS, 21 10 (D)
1967—Colts, 24-3 (C)
1 1968Colts 28.7 (R)
1040 Colte 24 21 (C)
1909—Colls, 24-21 (C)
1970—Colts, 21-20 (B)
1969—Colts, 24-21 (C) 1970—Colts, 21-20 (B) 1975—Colts, 35-7 (C) 1983—Colts, 22-19 (B) OT
1002 Colte 22 10 (P) OT
1705—C01(3, 22-17 (D) O1
1985—Bears, 17-10 (C)
1988—Bears, 17-13 (I)
1991—Bears 31-17 (I)
2000 Poore 27.24 (C)
1985—Bears, 17-10 (C) 1988—Bears, 17-13 (I) 1991—Bears, 31-17 (I) 2000—Bears, 27-24 (C)
2004—Colts, 41-10 (C)
2004—Colts, 41-10 (C) 2006—**Colts, 29-17 (South Florida)
2009 Poors 20 12 (I)
2000—Dears, 27-13 (I)
2012—Bears, 41-21 (C)
2016—Colts 29-13 (I)
2020—Colts 19-11 (C)
2020—Colts, 19-11 (C)
2008—Bears, 29-13 (l) 2012—Bears, 41-21 (C) 2016—Colts, 29-13 (l) 2020—Colts, 19-11 (C) (RS Pts.—Colts 917, Bears 883)
2020—Colts, 19-11 (C) (RS Pts.—Colts 917, Bears 883) (PS: Pts.—Colts 29, Bears 17)
(PS: Pts.—Colts 29, Bears 17)
(PS: Pts.—Colts 29, Bears 17)  *Franchise in Baltimore prior to 1984
(RS Pts.—Colls 917, Bears 883) (PS: Pts.—Colts 29, Bears 17) *Franchise in Baltimore prior to 1984 **Super Bowl XLI
(PS: Pts.—Colts 29, Bears 17)  *Franchise in Baltimore prior to 1984
(RS: Pts.—Colts 917, Bedis 883) (PS: Pts.—Colts 29, Bears 17) *Franchise in Baltimore prior to 1984 **Super Bowl XLI CHICAGO vs. JACKSONVILLE
(RS PIS.—Culls 917, Beals 863) (PS: PIS.—Cults 29, Bears 17) *Franchise in Baltimore prior to 1984 **Super Bowl XLI CHICAGO vs. JACKSONVILLE RS: Bears lead series, 5-3
(RS Pts.—Cults 917, Beats 863) (PS: Pts.—Cults 29, Bears 17) **Franchise in Baltimore prior to 1984 **Super Bowl XLI CHICAGO vs. JACKSONVILLE RS: Bears lead series, 5-3 1995—Bears, 30-77 (1)
(RS Pts.—Cults 917, Beats 863) (PS: Pts.—Cults 29, Bears 17) **Franchise in Baltimore prior to 1984 **Super Bowl XLI CHICAGO vs. JACKSONVILLE RS: Bears lead series, 5-3 1995—Bears, 30-77 (1)
(RS Pts.—Cults 917, Beats 863) (PS: Pts.—Cults 29, Bears 17) **Franchise in Baltimore prior to 1984 **Super Bowl XLI CHICAGO vs. JACKSONVILLE RS: Bears lead series, 5-3 1995—Bears, 30-77 (1)
(RS Pts.—Cults 917, Beats 863) (PS: Pts.—Cults 29, Bears 17) **Franchise in Baltimore prior to 1984 **Super Bowl XLI CHICAGO vs. JACKSONVILLE RS: Bears lead series, 5-3 1995—Bears, 30-77 (1)
(RS Pts.—Cults 917, Beats 863) (PS: Pts.—Cults 29, Bears 17) **Franchise in Baltimore prior to 1984 **Super Bowl XLI CHICAGO vs. JACKSONVILLE RS: Bears lead series, 5-3 1995—Bears, 30-77 (1)
(RS PIS.—Culls 917; Bears 8a5) (PS: PIS.—Culls 29; Bears 17) *Franchise in Baltimore prior to 1984 **Super Bowl XLI CHICAGO vs. JACKSONVILLE RS: Bears lead series, 5-3 1995—Bears, 30-27 (J) 1998—Jaguars, 24-23 (C) 2001—Bears, 33-13 (C) 2004—Jaguars, 22-3 (J) 2008—Bears, 23-10 (C)
(RS PIS.—Culls 917; Bears 8a5) (PS: PIS.—Culls 29; Bears 17) *Franchise in Baltimore prior to 1984 **Super Bowl XLI CHICAGO vs. JACKSONVILLE RS: Bears lead series, 5-3 1995—Bears, 30-27 (J) 1998—Jaguars, 24-23 (C) 2001—Bears, 33-13 (C) 2004—Jaguars, 22-3 (J) 2008—Bears, 23-10 (C)
(RS PIS.—Culls 917; Bears 8a5) (PS: PIS.—Culls 29; Bears 17) *Franchise in Baltimore prior to 1984 **Super Bowl XLI CHICAGO vs. JACKSONVILLE RS: Bears lead series, 5-3 1995—Bears, 30-27 (J) 1998—Jaguars, 24-23 (C) 2001—Bears, 33-13 (C) 2004—Jaguars, 22-3 (J) 2008—Bears, 23-10 (C)
(RS PIS.—Culls 917; Bears 8a5) (PS: PIS.—Culls 29; Bears 17) *Franchise in Baltimore prior to 1984 **Super Bowl XLI CHICAGO vs. JACKSONVILLE RS: Bears lead series, 5-3 1995—Bears, 30-27 (J) 1998—Jaguars, 24-23 (C) 2001—Bears, 33-13 (C) 2004—Jaguars, 22-3 (J) 2008—Bears, 23-10 (C)
(RS PIS.—Culis 917, Bears 885) (PS: PIS.—Culis 29, Bears 17) *Franchise in Baltimore prior to 1984 **Super Bowl XLI CHICAGO vs. JACKSONVILLE RS: Bears lead series, 5-3 1995—Bears, 30-27 (J) 1998—Jaguars, 24-23 (C) 2001—Bears, 33-13 (C) 2004—Jaguars, 22-3 (J) 2008—Bears, 41-3 (J) 2016—Jaguars, 17-16 (C) 2020—Bears, 41-17 (J)
(RS PIS.—Cults 917, Bears 8a5) (PS: PIS.—Cults 29, Bears 17) *Franchise in Baltimore prior to 1984 **Super Bowl XLI CHICAGO Vs. JACKSONVILLE RS: Bears lead series, 5-3 1995—Bears, 30-27 (J) 1998—Jaguars, 24-23 (C) 2001—Bears, 33-13 (C) 2004—Jaguars, 22-3 (J) 2008—Bears, 23-10 (C) 2012—Bears, 41-3 (J) 2016—Jaguars, 17-16 (C) 2020—Bears, 41-17 (J) (RS PIS.—Bears 210, Jaguars 133)
(RS PIS.—Culis 917, Bears 885) (PS: PIS.—Culis 29, Bears 17) *Franchise in Baltimore prior to 1984 **Super Bowl XLI CHICAGO vs. JACKSONVILLE RS: Bears lead series, 5-3 1995—Bears, 30-27 (J) 1998—Jaguars, 24-23 (C) 2001—Bears, 33-13 (C) 2004—Jaguars, 22-3 (J) 2008—Bears, 41-3 (J) 2016—Jaguars, 17-16 (C) 2020—Bears, 41-17 (J)
(RS PIS.—Cults 917, Bears 8a5) (PS: PIS.—Cults 29, Bears 17) *Franchise in Baltimore prior to 1984 **Super Bowl XLI CHICAGO vs. JACKSONVILLE RS: Bears lead series, 5-3 1995—Bears, 30-27 (J) 1998—Jaguars, 24-23 (C) 2001—Bears, 33-13 (C) 2004—Jaguars, 22-3 (J) 2008—Bears, 23-10 (C) 2012—Bears, 41-3 (J) 2016—Jaguars, 17-16 (C) 2020—Bears, 41-17 (J) (RS PIS.—Bears 210, Jaguars 133) CHICAGO vs. KANSAS CITY
(RS Pts.—Cults 917, Bears 8a5) (PS: Pts.—Cults 29, Bears 17)  *Franchise in Baltimore prior to 1984  **Super Bowl XLI  CHICAGO vs. JACKSONVILLE RS: Bears lead series, 5-3  1995—Bears, 30-27 (J)  1998—Jaguars, 24-23 (C)  2001—Bears, 33-13 (C)  2004—Jaguars, 22-3 (J)  2008—Bears, 23-10 (C)  2012—Bears, 41-3 (J)  2016—Jaguars, 17-16 (C)  2020—Bears, 41-17 (J) (RS Pts.—Bears 210, Jaguars 133)  CHICAGO vs. KANSAS CITY  RS: Bears lead series, 7-6
(RS Pts.—Cults 917, Bears 8a5) (PS: Pts.—Cults 29, Bears 17)  *Franchise in Baltimore prior to 1984  **Super Bowl XLI  CHICAGO vs. JACKSONVILLE RS: Bears lead series, 5-3  1995—Bears, 30-27 (J)  1998—Jaguars, 24-23 (C)  2001—Bears, 33-13 (C)  2004—Jaguars, 22-3 (J)  2008—Bears, 23-10 (C)  2012—Bears, 41-3 (J)  2016—Jaguars, 17-16 (C)  2020—Bears, 41-17 (J) (RS Pts.—Bears 210, Jaguars 133)  CHICAGO vs. KANSAS CITY  RS: Bears lead series, 7-6
(RS Pts.—Cults 917, Bears 8a5) (PS: Pts.—Cults 29, Bears 17)  *Franchise in Baltimore prior to 1984  **Super Bowl XLI  CHICAGO vs. JACKSONVILLE RS: Bears lead series, 5-3  1995—Bears, 30-27 (J)  1998—Jaguars, 24-23 (C)  2001—Bears, 33-13 (C)  2004—Jaguars, 22-3 (J)  2008—Bears, 23-10 (C)  2012—Bears, 41-3 (J)  2016—Jaguars, 17-16 (C)  2020—Bears, 41-17 (J) (RS Pts.—Bears 210, Jaguars 133)  CHICAGO vs. KANSAS CITY  RS: Bears lead series, 7-6
(RS PIS.—Cults 917, Bears 8a5) (PS: PIS.—Cults 29, Bears 17)  *Franchise in Baltimore prior to 1984  **Super Bowl XLI  CHICAGO vs. JACKSONVILLE  RS: Bears lead series, 5-3  1995—Bears, 30-27 (J)  1998—Jaguars, 24-23 (C)  2001—Bears, 33-13 (C)  2004—Jaguars, 22-3 (J)  2008—Bears, 23-10 (C)  2012—Bears, 41-3 (J)  2016—Jaguars, 17-16 (C)  2020—Bears, 41-17 (J)  (RS PIS.—Bears 210, Jaguars 133)  CHICAGO vs. KANSAS CITY  RS: Bears lead series, 7-6  1973—Chiefs, 19-7 (KC)
(RS PIS.—Cults 917, Bears 8a5) (PS: PIS.—Cults 29, Bears 17)  *Franchise in Baltimore prior to 1984  **Super Bowl XLI  CHICAGO vs. JACKSONVILLE  RS: Bears lead series, 5-3  1995—Bears, 30-27 (J)  1998—Jaguars, 24-23 (C)  2001—Bears, 33-13 (C)  2004—Jaguars, 22-3 (J)  2008—Bears, 23-10 (C)  2012—Bears, 41-3 (J)  2016—Jaguars, 17-16 (C)  2020—Bears, 41-17 (J)  (RS PIS.—Bears 210, Jaguars 133)  CHICAGO vs. KANSAS CITY  RS: Bears lead series, 7-6  1973—Chiefs, 19-7 (KC)  1981—Bears, 28-27 (C)
(RS PIS.—Cults 917, Bears 8a5) (PS: PIS.—Cults 29, Bears 17)  *Franchise in Baltimore prior to 1984  **Super Bowl XLI  CHICAGO vs. JACKSONVILLE  RS: Bears lead series, 5-3  1995—Bears, 30-27 (J)  1998—Jaguars, 24-23 (C)  2001—Bears, 33-13 (C)  2004—Jaguars, 22-3 (J)  2008—Bears, 23-10 (C)  2012—Bears, 41-3 (J)  2016—Jaguars, 17-16 (C)  2020—Bears, 41-17 (J)  (RS PIS.—Bears 210, Jaguars 133)  CHICAGO vs. KANSAS CITY  RS: Bears lead series, 7-6  1973—Chiefs, 19-7 (KC)  1981—Bears, 28-27 (C)
(RS PIS.—Cults 917, Bears 8a5) (PS: PIS.—Cults 29, Bears 17)  *Franchise in Baltimore prior to 1984  **Super Bowl XLI  CHICAGO vs. JACKSONVILLE  RS: Bears lead series, 5-3  1995—Bears, 30-27 (J)  1998—Jaguars, 24-23 (C)  2001—Bears, 33-13 (C)  2004—Jaguars, 22-3 (J)  2008—Bears, 23-10 (C)  2012—Bears, 41-3 (J)  2016—Jaguars, 17-16 (C)  2020—Bears, 41-17 (J)  (RS PIS.—Bears 210, Jaguars 133)  CHICAGO vs. KANSAS CITY  RS: Bears lead series, 7-6  1973—Chiefs, 19-7 (KC)  1981—Bears, 28-27 (C)
(RS PIS.—Cults 917, Bears 8a5) (PS: PIS.—Cults 29, Bears 17)  *Franchise in Baltimore prior to 1984  **Super Bowl XLI  CHICAGO vs. JACKSONVILLE  RS: Bears lead series, 5-3  1995—Bears, 30-27 (J)  1998—Jaguars, 24-23 (C)  2001—Bears, 33-13 (C)  2004—Jaguars, 22-3 (J)  2008—Bears, 23-10 (C)  2012—Bears, 41-3 (J)  2016—Jaguars, 17-16 (C)  2020—Bears, 41-17 (J)  (RS PIS.—Bears 210, Jaguars 133)  CHICAGO vs. KANSAS CITY  RS: Bears lead series, 7-6  1973—Chiefs, 19-7 (KC)  1981—Bears, 28-27 (C)
(RS PIS.—Cults 917, Bears 8a5) (PS: PIS.—Cults 29, Bears 17)  *Franchise in Baltimore prior to 1984  **Super Bowl XLI  CHICAGO vs. JACKSONVILLE  RS: Bears lead series, 5-3  1995—Bears, 30-27 (J)  1998—Jaguars, 24-23 (C)  2001—Bears, 33-13 (C)  2004—Jaguars, 22-3 (J)  2008—Bears, 23-10 (C)  2012—Bears, 41-3 (J)  2016—Jaguars, 17-16 (C)  2020—Bears, 41-17 (J)  (RS PIS.—Bears 210, Jaguars 133)  CHICAGO vs. KANSAS CITY  RS: Bears lead series, 7-6  1973—Chiefs, 19-7 (KC)  1981—Bears, 28-27 (C)
(RS PIS.—Cults 917, Bears 8a5) (PS: PIS.—Cults 29, Bears 17)  *Franchise in Baltimore prior to 1984  **Super Bowl XLI  CHICAGO vs. JACKSONVILLE  RS: Bears lead series, 5-3  1995—Bears, 30-27 (J)  1998—Jaguars, 24-23 (C)  2001—Bears, 33-13 (C)  2004—Jaguars, 22-3 (J)  2008—Bears, 23-10 (C)  2012—Bears, 41-3 (J)  2016—Jaguars, 17-16 (C)  2020—Bears, 41-17 (J)  (RS PIS.—Bears 210, Jaguars 133)  CHICAGO vs. KANSAS CITY  RS: Bears lead series, 7-6  1973—Chiefs, 19-7 (KC)  1981—Bears, 28-27 (C)
(RS PIS.—Cults 917, Bears 8a5) (PS: PIS.—Cults 29, Bears 17)  *Franchise in Baltimore prior to 1984  **Super Bowl XLI  CHICAGO vs. JACKSONVILLE  RS: Bears lead series, 5-3  1995—Bears, 30-27 (J)  1998—Jaguars, 24-23 (C)  2001—Bears, 33-13 (C)  2004—Jaguars, 22-3 (J)  2008—Bears, 23-10 (C)  2012—Bears, 41-3 (J)  2016—Jaguars, 17-16 (C)  2020—Bears, 41-17 (J)  (RS PIS.—Bears 210, Jaguars 133)  CHICAGO vs. KANSAS CITY  RS: Bears lead series, 7-6  1973—Chiefs, 19-7 (KC)  1981—Bears, 28-27 (C)
(RS PIS.—Cults 917, Bears 8a5) (PS: PIS.—Cults 29, Bears 17)  *Franchise in Baltimore prior to 1984  **Super Bowl XLI  CHICAGO vs. JACKSONVILLE  RS: Bears lead series, 5-3  1995—Bears, 30-27 (J)  1998—Jaguars, 24-23 (C)  2001—Bears, 33-13 (C)  2004—Jaguars, 22-3 (J)  2008—Bears, 23-10 (C)  2012—Bears, 41-3 (J)  2016—Jaguars, 17-16 (C)  2020—Bears, 41-17 (J)  (RS PIS.—Bears 210, Jaguars 133)  CHICAGO vs. KANSAS CITY  RS: Bears lead series, 7-6  1973—Chiefs, 19-7 (KC)  1981—Bears, 28-27 (C)
(RS PIS.—Cults 917, Bears 8a5) (PS: PIS.—Cults 29, Bears 17)  *Franchise in Baltimore prior to 1984  **Super Bowl XLI  CHICAGO vs. JACKSONVILLE  RS: Bears lead series, 5-3  1995—Bears, 30-27 (J)  1998—Jaguars, 24-23 (C)  2001—Bears, 33-13 (C)  2004—Jaguars, 22-3 (J)  2008—Bears, 23-10 (C)  2012—Bears, 41-3 (J)  2016—Jaguars, 17-16 (C)  2020—Bears, 41-17 (J)  (RS PIS.—Bears 210, Jaguars 133)  CHICAGO vs. KANSAS CITY  RS: Bears lead series, 7-6  1973—Chiefs, 19-7 (KC)  1981—Bears, 28-27 (C)
(RS PIS.—Cults 917, Bears 8a5) (PS: PIS.—Cults 29, Bears 17)  *Franchise in Baltimore prior to 1984  **Super Bowl XLI  CHICAGO vs. JACKSONVILLE  RS: Bears lead series, 5-3  1995—Bears, 30-27 (J)  1998—Jaguars, 24-23 (C)  2001—Bears, 33-13 (C)  2004—Jaguars, 22-3 (J)  2008—Bears, 23-10 (C)  2012—Bears, 41-3 (J)  2016—Jaguars, 17-16 (C)  2020—Bears, 41-17 (J)  (RS PIS.—Bears 210, Jaguars 133)  CHICAGO vs. KANSAS CITY  RS: Bears lead series, 7-6  1973—Chiefs, 19-7 (KC)  1981—Bears, 28-27 (C)
(RS PIS.—Cults 917, Bears 8a5) (PS: PIS.—Cults 29, Bears 17)  *Franchise in Baltimore prior to 1984  **Super Bowl XLI  CHICAGO vs. JACKSONVILLE  RS: Bears lead series, 5-3  1995—Bears, 30-27 (J)  1998—Jaguars, 24-23 (C)  2001—Bears, 33-13 (C)  2004—Jaguars, 22-3 (J)  2008—Bears, 23-10 (C)  2012—Bears, 41-3 (J)  2016—Jaguars, 17-16 (C)  2020—Bears, 41-17 (J)  (RS PIS.—Bears 210, Jaguars 133)  CHICAGO vs. KANSAS CITY  RS: Bears lead series, 7-6  1973—Chiefs, 19-7 (KC)  1981—Bears, 28-27 (C)
(RS PIS.—Cults 917, Bears 8a5) (PS: PIS.—Cults 29, Bears 17)  *Franchise in Baltimore prior to 1984  **Super Bowl XLI  CHICAGO vs. JACKSONVILLE  RS: Bears lead series, 5-3  1995—Bears, 30-27 (J)  1998—Jaguars, 24-23 (C)  2001—Bears, 33-13 (C)  2004—Jaguars, 22-3 (J)  2008—Bears, 23-10 (C)  2012—Bears, 41-3 (J)  2016—Jaguars, 17-16 (C)  2020—Bears, 41-17 (J)  (RS PIS.—Bears 210, Jaguars 133)  CHICAGO vs. KANSAS CITY  RS: Bears lead series, 7-6  1973—Chiefs, 19-7 (KC)  1981—Bears, 28-27 (C)
(RS PIS.—Cults 917, Bears 8a5) (PS: PIS.—Cults 29, Bears 17)  *Franchise in Baltimore prior to 1984  **Super Bowl XLI  CHICAGO vs. JACKSONVILLE RS: Bears lead series, 5-3  1995—Bears, 30-27 (J)  1998—Jaguars, 24-23 (C)  2001—Bears, 33-13 (C)  2004—Jaguars, 22-3 (J)  2008—Bears, 23-10 (C)  2012—Bears, 41-17 (J)  2016—Jaguars, 17-16 (C)  2020—Bears, 41-17 (J)  (RS PIS.—Bears 210, Jaguars 133)  CHICAGO vs. KANSAS CITY  RS: Bears lead series, 7-6  1973—Chiefs, 19-7 (KC)  1977—Bears, 28-27 (C)  1981—Bears, 16-13 (KC)  1999—Bears, 31-28 (C)  1990—Chiefs, 21-10 (C)  1993—Bears, 19-17 (KC)  1999—Bears, 20-17 (C)  2003—Chiefs, 14-10 (KC)  2007—Bears, 20-10 (C)  2011—Chiefs, 10-3 (C)  2015—Bears, 10-17 (KC)
(RS PIS.—Cults 917, Bears 8a5) (PS: PIS.—Cults 29, Bears 17)  *Franchise in Baltimore prior to 1984  **Super Bowl XLI  CHICAGO vs. JACKSONVILLE RS: Bears lead series, 5-3  1995—Bears, 30-27 (J)  1998—Jaguars, 24-23 (C)  2001—Bears, 33-13 (C)  2004—Jaguars, 22-3 (J)  2008—Bears, 23-10 (C)  2012—Bears, 41-17 (J)  2016—Jaguars, 17-16 (C)  2020—Bears, 41-17 (J)  (RS PIS.—Bears 210, Jaguars 133)  CHICAGO vs. KANSAS CITY  RS: Bears lead series, 7-6  1973—Chiefs, 19-7 (KC)  1977—Bears, 28-27 (C)  1981—Bears, 16-13 (KC)  1999—Bears, 31-28 (C)  1990—Chiefs, 21-10 (C)  1993—Bears, 19-17 (KC)  1999—Bears, 20-17 (C)  2003—Chiefs, 14-10 (KC)  2007—Bears, 20-10 (C)  2011—Chiefs, 10-3 (C)  2015—Bears, 10-17 (KC)
(RS PIS.—Culis 917, Bears 8a5) (PS: PIS.—Culis 29, Bears 17)  *Franchise in Baltimore prior to 1984  **Super Bowl XLI  CHICAGO vs. JACKSONVILLE  RS: Bears lead series, 5-3  1995—Bears, 30-27 (J)  1998—Jaguars, 24-23 (C)  2001—Bears, 33-13 (C)  2004—Jaguars, 22-3 (J)  2008—Bears, 23-10 (C)  2012—Bears, 41-3 (J)  2016—Jaguars, 17-16 (C)  2020—Bears, 41-17 (J)  (RS PIS.—Bears 210, Jaguars 133)  CHICAGO vs. KANSAS CITY  RS: Bears lead series, 7-6  1973—Chiefs, 19-7 (KC)  1977—Bears, 28-27 (C)  1981—Bears, 11-8 (C)  1990—Chiefs, 21-10 (C)  1993—Bears, 19-17 (KC)  1993—Bears, 20-17 (C)  2003—Chiefs, 14-10 (KC)  2003—Chiefs, 14-10 (C)  2011—Chiefs, 10-3 (C)  2015—Bears, 20-10 (C)  2015—Bears, 20-10 (C)  2015—Bears, 18-17 (KC)
(RS PIS.—Culis 917, Bears 8a5) (PS: PIS.—Culis 29, Bears 17)  *Franchise in Baltimore prior to 1984  **Super Bowl XLI  CHICAGO vs. JACKSONVILLE  RS: Bears lead series, 5-3  1995—Bears, 30-27 (J)  1998—Jaguars, 24-23 (C)  2001—Bears, 33-13 (C)  2004—Jaguars, 22-3 (J)  2008—Bears, 23-10 (C)  2012—Bears, 41-3 (J)  2016—Jaguars, 17-16 (C)  2020—Bears, 41-17 (J)  (RS PIS.—Bears 210, Jaguars 133)  CHICAGO vs. KANSAS CITY  RS: Bears lead series, 7-6  1973—Chiefs, 19-7 (KC)  1977—Bears, 28-27 (C)  1981—Bears, 11-8 (C)  1990—Chiefs, 21-10 (C)  1993—Bears, 19-17 (KC)  1993—Bears, 20-17 (C)  2003—Chiefs, 14-10 (KC)  2003—Chiefs, 14-10 (C)  2011—Chiefs, 10-3 (C)  2015—Bears, 20-10 (C)  2015—Bears, 20-10 (C)  2015—Bears, 18-17 (KC)
(RS PIS.—Cults 917, Bears 8a5) (PS: PIS.—Cults 29, Bears 17)  *Franchise in Baltimore prior to 1984  **Super Bowl XLI  CHICAGO vs. JACKSONVILLE RS: Bears lead series, 5-3  1995—Bears, 30-27 (J)  1998—Jaguars, 24-23 (C)  2001—Bears, 33-13 (C)  2004—Jaguars, 22-3 (J)  2008—Bears, 23-10 (C)  2012—Bears, 41-17 (J)  2016—Jaguars, 17-16 (C)  2020—Bears, 41-17 (J)  (RS PIS.—Bears 210, Jaguars 133)  CHICAGO vs. KANSAS CITY  RS: Bears lead series, 7-6  1973—Chiefs, 19-7 (KC)  1977—Bears, 28-27 (C)  1981—Bears, 16-13 (KC) OT  1987—Bears, 31-28 (C)  1990—Chiefs, 21-10 (C)  1993—Bears, 19-17 (KC)  1993—Bears, 20-17 (C)  2003—Chiefs, 14-10 (KC)  2015—Bears, 19-17 (KC)  2015—Bears, 20-10 (C)  2011—Chiefs, 10-3 (C)  2015—Bears, 20-10 (C)  2011—Chiefs, 26-3 (C)  (RS PIS.—Chiefs 250, Bears 188)  CHICAGO vs. 'LAS VEGAS  RS: Series liiel 8-8
(RS PIS.—Cults 917, Bears 8a5) (PS: PIS.—Cults 29, Bears 17)  *Franchise in Baltimore prior to 1984  **Super Bowl XLI  CHICAGO vs. JACKSONVILLE RS: Bears lead series, 5-3  1995—Bears, 30-27 (J)  1998—Jaguars, 24-23 (C)  2001—Bears, 33-13 (C)  2004—Jaguars, 22-3 (J)  2008—Bears, 23-10 (C)  2012—Bears, 41-17 (J)  2016—Jaguars, 17-16 (C)  2020—Bears, 41-17 (J)  (RS PIS.—Bears 210, Jaguars 133)  CHICAGO vs. KANSAS CITY  RS: Bears lead series, 7-6  1973—Chiefs, 19-7 (KC)  1977—Bears, 28-27 (C)  1981—Bears, 16-13 (KC) OT  1987—Bears, 31-28 (C)  1990—Chiefs, 21-10 (C)  1993—Bears, 19-17 (KC)  1993—Bears, 20-17 (C)  2003—Chiefs, 14-10 (KC)  2015—Bears, 19-17 (KC)  2015—Bears, 20-10 (C)  2011—Chiefs, 10-3 (C)  2015—Bears, 20-10 (C)  2011—Chiefs, 26-3 (C)  (RS PIS.—Chiefs 250, Bears 188)  CHICAGO vs. 'LAS VEGAS  RS: Series liiel 8-8
(RS PIS.—Cults 917, Bears 8a5) (PS: PIS.—Cults 29, Bears 17)  *Franchise in Baltimore prior to 1984  **Super Bowl XLI  CHICAGO vs. JACKSONVILLE RS: Bears lead series, 5-3  1995—Bears, 30-27 (J)  1998—Jaguars, 24-23 (C)  2001—Bears, 33-13 (C)  2004—Jaguars, 22-3 (J)  2008—Bears, 23-10 (C)  2012—Bears, 41-17 (J)  2016—Jaguars, 17-16 (C)  2020—Bears, 41-17 (J)  (RS PIS.—Bears 210, Jaguars 133)  CHICAGO vs. KANSAS CITY  RS: Bears lead series, 7-6  1973—Chiefs, 19-7 (KC)  1977—Bears, 28-27 (C)  1981—Bears, 16-13 (KC) OT  1987—Bears, 31-28 (C)  1990—Chiefs, 21-10 (C)  1993—Bears, 19-17 (KC)  1993—Bears, 20-17 (C)  2003—Chiefs, 14-10 (KC)  2015—Bears, 19-17 (KC)  2015—Bears, 20-10 (C)  2011—Chiefs, 10-3 (C)  2015—Bears, 20-10 (C)  2011—Chiefs, 26-3 (C)  (RS PIS.—Chiefs 250, Bears 188)  CHICAGO vs. 'LAS VEGAS  RS: Series liiel 8-8
(RS PIS.—Cults 917, Bears 8a5) (PS: PIS.—Cults 29, Bears 17)  *Franchise in Baltimore prior to 1984  **Super Bowl XLI  CHICAGO vs. JACKSONVILLE RS: Bears lead series, 5-3  1995—Bears, 30-27 (J)  1998—Jaguars, 24-23 (C)  2001—Bears, 33-13 (C)  2004—Jaguars, 22-3 (J)  2008—Bears, 23-10 (C)  2012—Bears, 41-17 (J)  2016—Jaguars, 17-16 (C)  2020—Bears, 41-17 (J)  (RS PIS.—Bears 210, Jaguars 133)  CHICAGO vs. KANSAS CITY  RS: Bears lead series, 7-6  1973—Chiefs, 19-7 (KC)  1977—Bears, 28-27 (C)  1981—Bears, 16-13 (KC) OT  1987—Bears, 31-28 (C)  1990—Chiefs, 21-10 (C)  1993—Bears, 19-17 (KC)  1993—Bears, 20-17 (C)  2003—Chiefs, 14-10 (KC)  2015—Bears, 19-17 (KC)  2015—Bears, 20-10 (C)  2011—Chiefs, 10-3 (C)  2015—Bears, 20-10 (C)  2011—Chiefs, 26-3 (C)  (RS PIS.—Chiefs 250, Bears 188)  CHICAGO vs. 'LAS VEGAS  RS: Series liiel 8-8
(RS PIS.—Cults 917, Bears 8a5) (PS: PIS.—Cults 29, Bears 17)  *Franchise in Baltimore prior to 1984  **Super Bowl XLI  CHICAGO vs. JACKSONVILLE RS: Bears lead series, 5-3  1995—Bears, 30-27 (J)  1998—Jaguars, 24-23 (C)  2001—Bears, 33-13 (C)  2004—Jaguars, 22-3 (J)  2008—Bears, 23-10 (C)  2012—Bears, 41-17 (J)  2016—Jaguars, 17-16 (C)  2020—Bears, 41-17 (J)  (RS PIS.—Bears 210, Jaguars 133)  CHICAGO vs. KANSAS CITY  RS: Bears lead series, 7-6  1973—Chiefs, 19-7 (KC)  1977—Bears, 28-27 (C)  1981—Bears, 16-13 (KC) OT  1987—Bears, 31-28 (C)  1990—Chiefs, 21-10 (C)  1993—Bears, 19-17 (KC)  1993—Bears, 20-17 (C)  2003—Chiefs, 14-10 (KC)  2015—Bears, 19-17 (KC)  2015—Bears, 20-10 (C)  2011—Chiefs, 10-3 (C)  2015—Bears, 20-10 (C)  2011—Chiefs, 26-3 (C)  (RS PIS.—Chiefs 250, Bears 188)  CHICAGO vs. 'LAS VEGAS  RS: Series liiel 8-8
(RS PIS.—Cults 917, Bears 8a5) (PS: PIS.—Cults 29, Bears 17)  *Franchise in Baltimore prior to 1984  **Super Bowl XLI  CHICAGO vs. JACKSONVILLE RS: Bears lead series, 5-3  1995—Bears, 30-27 (J)  1998—Jaguars, 24-23 (C)  2001—Bears, 33-13 (C)  2004—Jaguars, 22-3 (J)  2008—Bears, 23-10 (C)  2012—Bears, 41-17 (J)  2016—Jaguars, 17-16 (C)  2020—Bears, 41-17 (J)  (RS PIS.—Bears 210, Jaguars 133)  CHICAGO vs. KANSAS CITY  RS: Bears lead series, 7-6  1973—Chiefs, 19-7 (KC)  1977—Bears, 28-27 (C)  1981—Bears, 16-13 (KC) OT  1987—Bears, 31-28 (C)  1990—Chiefs, 21-10 (C)  1993—Bears, 19-17 (KC)  1993—Bears, 20-17 (C)  2003—Chiefs, 14-10 (KC)  2015—Bears, 19-17 (KC)  2015—Bears, 20-10 (C)  2011—Chiefs, 10-3 (C)  2015—Bears, 20-10 (C)  2011—Chiefs, 26-3 (C)  (RS PIS.—Chiefs 250, Bears 188)  CHICAGO vs. 'LAS VEGAS  RS: Series liiel 8-8
(RS PIS.—Culis 917, Bears 8a5) (PS: PIS.—Culis 29, Bears 17)  *Franchise in Baltimore prior to 1984  **Super Bowl XLI  CHICAGO vs. JACKSONVILLE  RS: Bears lead series, 5-3  1995—Bears, 30-27 (J)  1998—Jaguars, 24-23 (C)  2001—Bears, 33-13 (C)  2004—Jaguars, 22-3 (J)  2008—Bears, 23-10 (C)  2012—Bears, 41-3 (J)  2016—Jaguars, 17-16 (C)  2020—Bears, 41-17 (J)  (RS PIS.—Bears 210, Jaguars 133)  CHICAGO vs. KANSAS CITY  RS: Bears lead series, 7-6  1973—Chiefs, 19-7 (KC)  1977—Bears, 28-27 (C)  1981—Bears, 11-8 (C)  1990—Chiefs, 21-10 (C)  1993—Bears, 19-17 (KC)  1993—Bears, 20-17 (C)  2003—Chiefs, 14-10 (KC)  2003—Chiefs, 14-10 (C)  2011—Chiefs, 10-3 (C)  2015—Bears, 20-10 (C)  2015—Bears, 20-10 (C)  2015—Bears, 18-17 (KC)





ALL-TIME TEAM VS.	TEAM RESULTS	
1987—Bears, 6-3 (LA)	Tie, 24-24 (LA)	1962—Bears, 13-0 (M)
1990—Raiders, 24-10 (LA)	1961—Bears, 21-17 (LA)	Bears, 31-30 (C)
1993—Raiders, 16-14 (C)	Bears, 28-24 (C)	1963—Bears, 28-7 (M)
1996—Bears, 19-17 (C)	1962—Bears, 27-23 (LA)	Tie, 17-17 (C)
1999—Raiders, 24-17 (O)	Bears, 30-14 (C)	1964—Bears, 34-28 (M)
2003—Bears, 24-21 (C) 2007—Bears, 17-6 (O)	1963—Bears, 52-14 (LA) Bears, 6-0 (C)	Vikings, 41-14 (C) 1965—Bears, 45-37 (M)
2011—Raiders, 25-20 (O)	1964—Bears, 38-17 (C)	Vikings, 24-17 (C)
2015—Bears, 22-20 (C)	Bears, 34-24 (LA)	1966—Bears, 13-10 (M)
2019—Raiders, 24-21 (London)	1965—Rams, 30-28 (LA)	Bears, 41-28 (C)
2021—Bears, 20-9 (LV)	Bears, 31-6 (C)	1967—Bears, 17-7 (M)
(RS Pts.—Bears 297, Raiders 282) *Franchise in Los Angeles from 1982-94 and	1966—Rams, 31-17 (LA) Bears, 17-10 (C)	Tie, 10-10 (C) 1968—Bears, 27-17 (M)
in Oakland from 1960-81 and from 1995-2019	1967—Rams, 28-17 (C)	Bears, 26-24 (C)
CHICAGO vs. *L.A. CHARGERS	1968—Bears, 17-16 (LA)	1969—Vikings, 31-0 (C)
RS: Bears lead series, 7-6	1969—Rams, 9-7 (C)	Vikings, 31-14 (M)
1970—Chargers, 20-7 (C)	1971—Rams, 17-3 (LA)	1970—Vikings, 24-0 (C)
1974—Chargers, 28-21 (SD) 1978—Chargers, 40-7 (SD)	1972—Tie, 13-13 (C) 1973—Rams, 26-0 (C)	Vikings, 16-13 (M) 1971—Bears, 20-17 (M)
1981—Bears, 20-17 (C) OT	1975—Rams, 38-10 (LA)	Vikings, 27-10 (C)
1984—Chargers, 20-7 (SD)	1976—Rams, 20-12 (LA)	1972—Bears, 13-10 (C)
1993—Bears, 16-13 (SD)	1977—Bears, 24-23 (C)	Vikings, 23-10 (M)
1996—Bears, 27-14 (C)	1979—Bears, 27-23 (C)	1973—Vikings, 22-13 (C)
1999—Bears, 23-20 (SD) OT 2003—Bears, 20-7 (C)	1981—Rams, 24-7 (C)	Vikings, 31-13 (M) 1974—Vikings, 11-7 (M)
2003—Bears, 20-7 (C) 2007—Chargers, 14-3 (SD)	1982—Bears, 34-26 (LA) 1983—Rams, 21-14 (LA)	Vikings, 11-7 (W)
2011—Bears, 31-20 (C)	1984—Rams, 29-13 (LA)	1975—Vikings, 28-3 (M)
2015—Bears, 22-19 (SD)	1985—***Bears, 24-0 (C)	Vikings, 13-9 (Ć)
2019—Chargers, 17-16 (C)	1986—Rams, 20-17 (C)	1976—Vikings, 20-19 (M)
(RS Pts.—Chargers 249, Bears 220)	1988—Rams, 23-3 (LA)	Bears, 14-13 (C)
*Franchise in San Diego from 1961-2016 CHICAGO vs. *L.A. RAMS	1989—Bears, 20-10 (C) 1990—Bears, 38-9 (C)	1977—Vikings, 22-16 (M) OT Bears, 10-7 (C)
RS: Bears lead series, 53-38-3;	1993—Rams, 20-6 (LA)	1978—Vikings, 24-20 (C)
PS: Series tied, 1-1	1994—Bears, 27-13 (C)	Vikings, 17-14 (M)
1937—Bears, 20-2 (Cle)	1995—Rams, 34-28 (StL)	1979—Bears, 26-7 (C)
Bears, 15-7 (C)	1996—Bears, 35-9 (C)	Vikings, 30-27 (M)
1938—Rams, 14-7 (C) Rams, 23-21 (Cle)	1997—Bears, 13-10 (StL) 1998—Rams, 20-12 (C)	1980—Vikings, 34-14 (Č) Vikings, 13-7 (M)
1939—Bears, 30-21 (Cle)	1999—Rams, 34-12 (StL)	VIKINGS, 13-7 (IVI)
Bears, 35-21 (C)	2002—Rams, 21-16 (StL)	1981—Vikings, 24-21 (M)
1940—Bears, 21-14 (Čle)	2003—Rams, 23-21 (C)	Bears, 10-9 (C)
Bears, 47-25 (C)	2006—Bears, 42-27 (StL)	1982—Vikings, 35-7 (M)
1941—Bears, 48-21 (Cle)	2008—Bears, 27-3 (StL)	1983—Vikings, 23-14 (C)
Bears, 31-13 (C) 1942—Bears, 21-7 (Cle)	2009—Bears, 17-9 (C) 2012—Bears, 23-6 (C)	Bears, 19-13 (M) 1984—Bears, 16-7 (C)
Bears, 47-0 (C)	2013—Rams, 42-21 (StL)	Bears, 34-3 (M)
1944—Rams, 19-7 (Člé)	2015—Bears, 37-13 (StL)	1985—Bears, 33-24 (M)
Bears, 28-21 (C)	2018—Bears, 15-6 (C)	Bears, 27-9 (C)
1945—Rams, 17-0 (Cle)	2019—Rams, 17-7 (LA)	1986—Bears, 23-0 (C)
Rams, 41-21 (C) 1946—Tie, 28-28 (C)	2020—Rams, 24-10 (LA) 2021—Rams, 34-14 (LA)	Vikings, 23-7 (M) 1987—Bears, 27-7 (C)
Bears, 27-21 (LA)	(RS Pts.—Bears 2,147, Rams 1,904)	Bears, 30-24 (M)
1947—Bears, 41-21 (LA)	(PS Pts.—Bears 38, Rams 24)	1988—Vikings, 31-7 (Č)
Rams, 17-14 (C)	*Franchise in St. Louis from 1995-2015 and	Vikings, 28-27 (M)
1948—Bears, 42-21 (C)	in Cleveland prior to 1946	1989—Bears, 38-7 (C)
Bears, 21-6 (LA) 1949—Rams, 31-16 (C)	**Conference Playoff ***NFC Championship	Vikings, 27-16 (M) 1990—Bears, 19-16 (C)
Rams, 27-24 (LA)	CHICAGO vs. MIAMI	Vikings, 41-13 (M)
1950—Bears, 24-20 (LA)	RS: Dolphins lead series, 10-4	1991—Bears, 10-6 (C)
Bears, 24-14 (C)	1971—Dolphins, 34-3 (M)	Bears, 34-17 (M)
**Rams, 24-14 (LA)	1975—Dolphins, 46-13 (C)	1992—Vikings, 21-20 (M)
1951—Rams, 42-17 (C) 1952—Rams, 31-7 (LA)	1979—Dolphins, 31-16 (M) 1985—Dolphins, 38-24 (M)	Vikings, 38-10 (C) 1993—Vikings, 10-7 (M)
Rams, 40-24 (C)	1988—Bears, 34-7 (C)	Vikings, 10 7 (W)
1953—Rams, 38-24 (LA)	1991—Dolphins, 16-13 (C) OT	1994—Vikings, 42-14 (C)
Bears, 24-21 (C)	1994—Bears, 17-14 (M)	Vikings, 33-27 (M) OT
1954—Rams, 42-38 (LA)	1997—Bears, 36-33 (M) OT	*Bears, 35-18 (M)
Bears, 24-13 (C)	2002—Dolphins, 27-9 (M)	1995—Bears, 31-14 (C)
1955—Bears, 31-20 (LA) Bears, 24-3 (C)	2006—Dolphins, 31-13 (C) 2010—Bears, 16-0 (M)	Bears, 14-6 (M) 1996—Vikings, 20-14 (C)
1956—Bears, 35-24 (LA)	2014—Dolphins, 27-14 (C)	Bears, 15-13 (M)
Bears, 30-21 (C)	2018—Dolphins, 31-28 (M) OT	1997—Vikings, 27-24 (C)
1957—Bears, 34-26 (C)	2022—Dolphins, 35-32 (C)	Vikings, 29-22 (M)
Bears, 16-10 (LA)	(RS Pts.—Dolphins 370, Bears 268)	1998—Vikings, 31-28 (C)
1958—Bears, 31-10 (C) Rams, 41-35 (LA)	CHICAGO vs. MINNESOTA RS: Vikings lead series, 65-56-2;	Vikings, 48-22 (M) 1999—Bears, 24-22 (M)
1959—Rams 28-21 (C)	PS: Rears lead series 1-0	Vikings 27-24 (C) OT



-Rams, 28-21 (C) Bears, 26-21 (LA)

1960—Bears, 34-27 (C)

Vikings, 27-24 (C) OT 2000—Vikings, 30-27 (M)



PS: Bears lead series, 1-0 1961—Vikings, 37-13 (M) Bears, 52-35 (C)



2001—Bears, 17-10 (C)
Bears, 13-6 (M) 2002—Bears, 27-23 (C)
Vikings, 25-7 (M)
Vikings, 25-7 (M) 2003—Vikings, 24-13 (M) Bears, 13-10 (C)
2004—Vikings, 27-22 (M) Bears, 24-14 (C)
Bears, 24-14 (C) 2005—Bears, 28-3 (C)
Vikings, 34-10 (M)
2006—Bears, 19-16 (M) Bears, 23-13 (C)
2007—Vikings, 34-31 (C) Vikings, 20-13 (M)
2008—Bears, 48-41 (C)
Vikings, 34-14 (M) 2009—Vikings, 36-10 (M)
2009—Vikings, 36-10 (M) Bears, 36-30 (C) OT 2010—Bears, 27-13 (C)
2010—Bears, 27-13 (C) Bears, 40-14 (M) 2011—Bears, 39-10 (C)
2011—Bears, 39-10 (C) Bears, 17-13 (M)
2012—Bears, 28-10 (C)
Vikings, 21-14 (M) 2013—Bears, 31-30 (C)
Vikings, 23-20 (M) OT
2014—Bears, 21-13 (C) Vikings, 13-9 (M)
2015—Vikings, 23-20 (C) Vikings, 38-17 (M)
2016—Bears, 20-10 (C)
Vikings, 38-10 (M) 2017—Vikings, 20-17 (C)
Vikings, 23-10 (M)
2018—Bears, 25-20 (C) Bears, 24-10 (M) 2019—Bears, 16-6 (C)
2019—Bears, 16-6 (C) Bears, 21-19 (M)
2020—Vikings, 19-13 (C) Bears, 33-27 (M)
2021—VIKINGS, 17-9 (C)
Vikings, 31-17 (M) 2022—Vikings, 29-22 (M)
Vikings, 29-13 (C)
RS Pts.—Vikings 2,591, Bears 2,374) (PS Pts.—Bears 35, Vikings 18)
^NFC Wild Card Playoff
CHICAGO vs. NEW ENGLAND RS: Patriots lead series, 10-4;
PS: Bears lead series, 1-0 1973—Patriots, 13-10 (C) 1979—Patriots, 27-7 (C) 1982—Bears, 26-13 (C)
1973—Patriots, 13-10 (C) 1979—Patriots, 27-7 (C)
1982—Bears, 26-13 (C)
1985—Bears, 20-7 (C)
*Bears, 46-10 (New Orleans) 1988—Patriots, 30-7 (NE)
1994—Patriots, 13-3 (C)
1994—Patriots, 13-3 (C) 1997—Patriots, 31-3 (NE) 2000—Bears, 24-17 (C)
2000—Bears, 24-17 (C)
2002—Patriots, 33-30 (C) 2006—Patriots, 17-13 (NE)
2010—Patriots, 17-13 (NL) 2010—Patriots, 36-7 (C)
2014—Patriots, 51-23 (NE)
2010—Patriots, 36-7 (C) 2014—Patriots, 51-23 (NE) 2018—Patriots, 38-31 (C) 2022—Bears, 33-14 (NE)
2022—Bears, 33-14 (NE)
(RS Pts.—Patriots 340, Bears 237) (PS Pts.—Bears 46, Patriots 10)
*Super Bowl XX
CHICAGO vs. NEW ORLEANS
RS: Saints lead series, 17-13; PS: Bears lead series, 2-1
1 3. Dears lead series, 2-1 1968—Bears, 23-17 (NO)
1970—Bears, 24-3 (NO)
1971—Bears, 35-14 (C)
1973—Saints, 21-16 (NU) 1074—Roars 24-10 (C)
Ps: Bears lead series, 2-1 1968—Bears, 23-17 (NO) 1970—Bears, 24-3 (NO) 1971—Bears, 35-14 (C) 1973—Saints, 21-16 (NO) 1974—Bears, 24-10 (C) 1975—Bears, 42-17 (NO) 1977—Saints, 42-24 (C)
1977—Saints, 42-24 (C)
. ,

1080_Rears 22.3 (C)
1002_Saints 10.0 (C)
1983—Saints, 34-31 (NO) OT
1980—Bears, 22-3 (C) 1982—Saints, 10-0 (C) 1983—Saints, 34-31 (NO) OT 1984—Bears, 20-7 (C) 1997—Saints, 19-17 (C) 1990—'Bears, 16-6 (C) 1991—Bears, 20-17 (NO) 1992—Saints, 28-6 (NO) 1994—Bears, 17-7 (C) 1996—Saints, 27-24 (NO) 1997—Saints, 20-17 (C)
1987—Saints, 19-17 (C)
1990—*Bears, 16-6 (C)
1991—Bears, 20-17 (NO)
1992—Saints, 28-6 (NO)
1994—Bears, 17-7 (C)
1996—Saints, 27-24 (NO)
1997—Saints, 20-17 (C) 1999—Bears, 14-10 (C) 2000—Saints, 31-10 (C)
1999—Bears, 14-10 (C)
2000—Saints, 31-10 (C)
2002—3d  IIS. 29-23 (C)
2003—Saints, 20-13 (NO) 2005—Bears, 20-17 (Baton Rouge)
2005—Bears, 20-17 (Balon Rouge)
2006—**Bears, 39-14 (C) 2007—Bears, 39-25 (C) 2008—Bears, 27-24 (C) OT
2007—Dedis, 33-23 (C) 2009—Dears 27 24 (C) OT
2011—Saints, 30-13 (NO)
1 2012 Cainte 26 10 (C)
2014—Saints, 20-15 (C) 2014—Saints, 31-15 (C) 2017—Saints, 20-12 (NO)
2017—Saints, 20-12 (NO)
2019—Saints, 36-25 (C)
2019—Saints, 36-25 (C) 2020—Saints, 26-23 (C) OT
*Saints, 21-9 (NO)
(RS Pts.—Saints 621, Bears 608) (PS Pts.—Bears 64, Saints 41)
(PS Pts.—Bears 64, Saints 41)
*NFC Wild Card Playoff
**NFC Championship
CHICAGO vs. N.Y. GIANTS
RS: Bears lead series, 31-22-2; PS: Bears lead series, 5-3
1925—Bears, 19-7 (NY)
Giants, 9-0 (C)
1920—DedIS, 7-0 (C) 1027 Cianto 12.7 (NV)
1926—Bears, 7-0 (C) 1927—Giants, 13-7 (NY) 1928—Bears, 13-0 (C)
1929—Giants, 26-14 (C)
Giants 34-0 (NY)
Giants, 34-0 (NY) Giants, 14-9 (C) 1930—Giants, 12-0 (C) Bears, 12-0 (NY)
1930—Giants, 12-0 (C)
Bears, 12-0 (NY)
1931—Bears, 6-0 (C)
Bears, 12-6 (NY) Giants, 25-6 (C)
Giants, 25-6 (C)
1932—Bears, 28-8 (NY)
Bears, 6-0 (C) 1933—Bears, 14-10 (C)
Giants, 3-0 (NY)
*Bears, 23-21 (C)
1934—Bears, 27-7 (C)
Bears, 10-9 (NY) *Giants, 30-13 (NY)
1935—Bears, 20-3 (NY)
Giants 3-0 (C)
1936—Bears, 25-7 (NY) 1937—Tie, 3-3 (NY) 1939—Giants, 16-13 (NY) 1940—Bears, 37-21 (NY)
1937—Tie, 3-3 (NY)
1939—Giants, 16-13 (NY)
1940—Bears, 37-21 (NY)
1941— Beats, 37-9 (C)
1942—Bears, 26-7 (NY)
1942—Bears, 26-7 (NY) 1943—Bears, 56-7 (NY) 1946—Giants, 14-0 (NY)
1946—Giants, 14-0 (NY)
Deals, 24-14 (NY)
1948—Bears, 35-14 (C) 1949—Giants, 35-28 (NY) 1956—Tie, 17-17 (NY)
1949—Gidilis, 30-28 (NT) 1064—Tio 17 17 (NV)
^(-iants 4/-/(NIY)
1962—Giants 26-24 (C)
1963—*Bears 14-10 (C)
1965—Bears, 35-14 (NY)
1962—Glants, 26-24 (C) 1963—'Bears, 14-10 (C) 1965—Bears, 35-14 (NY) 1967—Bears, 34-7 (C) 1969—Glants, 28-24 (NY) 1970—Bears, 24-16 (NY)
1969—Giants, 28-24 (NY)
1970—Bears, 24-16 (NY)
1974—Bears, 16-13 (C)
1977—Bears, 12-9 (NY) OT
1970—Bears, 24-16 (NY) 1974—Bears, 16-13 (C) 1977—Bears, 12-9 (NY) OT 1985—**Bears, 21-0 (C)

v 3.	I EAW RESU
1097_	Bears, 34-19 (C) -**Giants, 31-3 (NY) -Bears, 20-17 (C) -Giants, 27-14 (C) -Giants, 26-20 (C) -Bears, 27-24 (NY) -Giants, 14-7 (C) -Bears, 38-20 (NY)
1990-	-**Giants 31-3 (NY)
1991—	-Bears, 20-17 (C)
1992-	-Giants, 27-14 (Ć)
1993—	-Giants, 26-20 (C)
2000	-Bears, 27-24 (NY)
2000-	-Giants, 14-7 (C) -Rears 28-21 (NY)
2006—	-Giants, 28-20 (NY) -Giants, 21-16 (C) -Giants, 17-3 (NY) -Bears, 27-21 (C)
2007-	-Giants, 21-16 (C)
2010-	Giants, 17-3 (NY)
2013—	-Bears, 27-21 (C)
2010-	-Bears, 27-21 (C) -Giants, 22-16 (NY) -Giants, 30-27 (NY) OT -Bears, 19-14 (C) -Bears, 17-13 (C) -Bears, 29-3 (C) -Giants, 20-12 (NY) s —Bears 973 Giants 772)
2019—	-Bears, 19-14 (C)
2020-	-Bears, 17-13 (C)
2021—	Bears, 29-3 (C)
2022-	-Giants, 20-12 (NY)
(RS Pt	s.—Bears 973, Giants 772) s.—Giants 162, Bears 142)
*NFI (	Championship
**NFC	Divisional Playoff
CHICA	iGO vs. N.Y. JETS
RS: Be	ears lead series, 9-4
1974—	-JelS, 23-21 (C) -Roars 23-13 (C)
1985—	pars lead series, 9-4 Jets, 23-21 (C) -Bears, 19-6 (NY) -Bears, 19-7 (NY) -Bears, 19-7 (NY) -Jets, 23-15 (C) -Jets, 17-10 (NY) -Bears, 20-13 (C) -Bears, 10-0 (NY) -Bears, 20-14 (C) -Bears, 27-19 (NY) -Bears, 24-10 (C) -Bears, 24-10 (C) -Jets, 31-10 (NY) -Bears 255, Jets 209)
1991—	-Bears, 19-13 (C) OT
1994-	-Bears, 19-7 (NY)
1997—	-Jets, 23-15 (C)
2000-	-Jets, 17-10 (NY)
2002-	-Dears, 20-13 (C) -Rears, 10-0 (NV)
2010—	-Bears, 38-34 (C)
2014-	-Bears, 27-19 (NY)
2018—	-Bears, 24-10 (C)
2022—	-Jets, 31-10 (NY)
CHICA	s.—Bears 255, Jets 209) IGO vs. PHILADELPHIA
	ears lead series, 28-14-1;
PS: Fa	igles lead series 3-1
1933—	-Bears, 17-0 (P)
1935—	-Bears, 39-0 (P)
1936—	-Bears, 17-0 (P) Roars 28-7 (D)
1938-	-Bears, 28-6 (P)
1939—	Bears, 28-7 (P) -Bears, 28-6 (P) -Bears, 27-14 (C)
1941-	Bears, 49-14 (P) -Bears, 45-14 (C) -Bears, 28-7 (P)
1942-	-Bears, 45-14 (C)
1944—	-Bears, 28-7 (P)
1940—	-Bears, 21-14 (C)
1948—	-Bears, 28-7 (P) -Bears, 40-7 (C) -Eagles, 12-7 (P) -Bears, 38-21 (C) -Bears, 17-10 (C) -Eagles, 16-14 (P) -Bears, 16-7 (C) -Bears, 29-16 (P) -Bears, 29-16 (C)
1949—	-Bears, 38-21 (C)
1955—	-Bears, 17-10 (C)
1961—	-Eagles, 16-14 (P) -Roars 16-7 (C)
1968—	-Bears 29-16 (P)
1970-	-Bears, 20-16 (C)
1972-	-Bears, 29-16 (C) -Bears, 20-16 (C) -Bears, 11-12 (P) -Bears, 15-13 (C) -*Eagles, 27-17 (P) -Eagles, 17-14 (P) -Bears, 7-6 (P)
1975—	-Bears, 15-13 (C)
1000	- Eagles, 27-17 (P)
1983_	-Eagles, 17-14 (P) -Bears 7-6 (P)
.,,,	Bears, 17-14 (C)
1986-	-Bears, 13-10 (C) OT
1987—	-Bears, 35-3 (P)
1988-	- Bears, 20-12 (C)
1993_	Bears, 7-6 (P) Bears, 17-14 (C) Bears, 17-10 (C) OT Bears, 35-3 (P) **Bears, 20-12 (C) Bears, 27-13 (C) Bears, 17-6 (P) Eagles, 30-22 (P)
1994—	-Bears, 17-6 (P) -Eagles, 30-22 (P) -Bears, 20-14 (C) -Eagles, 20-16 (C) -Eagles, 13-9 (P) -*Eagles, 33-19 (C) -Eagles, 19-13 (C) -Bears, 19-16 (P)
1995—	-Bears, 20-14 (C)
1999—	Eagles, 20-16 (C)
2000-	-Eagles, 13-9 (P)
2001-	- Lagies, 55-19 (C) -Fagles, 19-13 (C)
2004-	-Eagles, 19-9 (C)
2007—	-Bears, 19-16 (P)





	ALL-TI	M	EΤ	EAM	1
20	08—Bears, 24	1-20	(C)		
20	108—Bears, 24 109—Eagles, 2	4-20	(Ć)		
20	110—Bears, 3 111—Bears, 30	1-26	(C)		
20	III—Bears, 30	)-24 :7 11	(P)		
20	116—Eagles, 3 116—Fagles, 2	9-14	(C)		
20	17—Eagles, 3	1-3	(P)		
20	118—*Eägles,	16-1	5 (C)		
20	113—Eagles, 5 116—Eagles, 2 117—Eagles, 3 118—*Eagles, 1 119—Eagles, 2 122—Eagles, 2	2-14	(P)		
20 (R	S Pts —Rears	:0-2U : 007	Faules	5 664)	
(P	S Pts.—Bears S Pts.—Eagle	s 88	. Bears	71)	
*/\	IFC Wild Card	' Play	off (	,	
**/	NFC Divisiona	l Pla	yoff		
	HICAGO vs. *				
19	S: Bears lead : 134—Bears, 28	3-0 (F	3, 17-0- D)	1	
19	35—Bears, 23	3-7 (I	o)		
19	34—Bears, 28 35—Bears, 23 36—Bears, 2	7-9 (I	9)		
	Bears A	'h-/	( . )		
19	137—Bears, 7- 139—Bears, 32 141—Bears, 34 145—Bears, 28 147—Bears, 49	0 (P)	) )		
19	41—Bears, 34	1-7 ((	c)		
19	45—Bears, 28	3-7 ((	C)		
19	47—Bears, 49	9-7 ((	C)		
19	149—Bears, 30	)-27 24 1	(C)		
19	149—Bears, 30 158—Steelers, 159—Bears, 27 163—Tie, 17-1	24-1 7-21	(C)		
19	63—Tie, 17-1	7 (P)	(0)		
19	67—Steelers,	41-1	3 (P)		
19	69—Bears, 38	3-7 ((	C)		
19	77 I—Beats, 17 175—Steelers	7/L2	(C) ! (P)		
19	80—Steelers,	38-3	(P)		
19	86—Bears, 13	3-10	(Ċ) OT		
19	189—Bears, 20	)-0 (F	2)		
19	163—11e, 17-1 167—Steelers, 169—Bears, 38 171—Bears, 15 175—Steelers, 180—Steelers, 13 189—Bears, 20 192—Bears, 30	ין) ס-נ 27_3	7) 2)	T	
19	195—Steelers, 198—Steelers, 105—Steelers, 109—Bears, 17	17-1	2 (P)	' 1	
20	05—Steelers,	21-9	(P)		
20	09—Bears, 17	7-14	(C)		
20	113—Bears, 40 117 — Boars, 23	)-23	(P) (C) OT		
20	113—Bears, 40 117—Bears, 23 121—Steelers, 12 Pts.—Bears	29-2	(C) O1 7 (P)		
(R	S Pts.—Bears	637	, Steele	rs 436)	
*S	Steelers known HICAGO vs. S	as l	Pirates µ	prior to 194	10
Ch	HICAGO VS. S	AN I	FRANC	1500	
PS	S: Bears lead : S: 49ers lead s	series	s, 33-32 s. 3-0	-1,	
19	50—Bears, 32	2-20	(SF)		
	Bears, 1 51—Bears, 13 52—49ers, 40	7-0	(C)		
19	51—Bears, 13	3-/ (( ) 16	J)		
17	Bears, 2	0-10	(SF)		
19	53—49ers, 35	-28	(C)		
	49ers, 2 54—49ers, 31	4-14	(SF)		
19	54—49ers, 31	-24	(C)		
10	Bears, 3 55—49ers, 20				
17	Bears, 3				
19	56—Bears, 3°	1-7 ((	C)		
	Bears, 3	88-21	(SF)		
19	957—49ers, 21 49ers, 2	- / 1 17	(CE)		
19	47613, 2 958—Bears, 28	3-6 ((	(31)		
	Bears, 2	27-14	(SF)		
19	159—49ers. 20	)-17 (	(SF)		
10	Bears, 1	4-3	(C)		
19	60—Bears, 27 49ers, 2	1-10 5-7 (	(C) (SF)		
19	o I—Bears, 3	I-U ((	ار		
	49ers, 4	1-31	(SF)		
19	62—Bears, 30	)-14	(SF)		
10	49ers, 3 63—49ers, 20	4-27	(C)		
17	UU-47013, 20	114	(3) /		

```
Bears, 61-20 (C)
         -Tie, 30-30 (C)
           49ers, 41-14 (SF)
1967-Bears, 28-14 (SF)
1968-Bears, 27-19 (C)
1969-49ers, 42-21 (SF)
1970-49ers, 37-16 (C)
1971-49ers, 13-0 (SF)
1972-49ers, 34-21 (C)
1974-49ers, 34-0 (C)
1975-49ers, 31-3 (SF)
1976—Bears, 19-12 (SF)
1978-Bears, 16-13 (SF)
1979—Bears, 28-27 (SF)
1981-49ers, 28-17 (SF)
1983—Bears, 13-3 (C)
1984—*49ers, 23-0 (SF)
1985—Bears, 26-10 (SF)
1987—49ers, 41-0 (SF)
1988—Bears, 10-9 (C)
*49ers, 28-3 (C)
1989-49ers, 26-0 (SF)
1991—49ers, 52-14 (SF)
1994—**49ers, 44-15 (SF)
2000-49ers, 17-0 (SF)
2001-Bears, 37-31 (C) OT
2003-49ers, 49-7 (SF)
2004—Bears, 23-13 (C)
2005-Bears, 17-9 (C)
2006-Bears, 41-10 (C)
2009-49ers, 10-6 (SF)
2012-49ers, 32-7 (SF)
2014—Bears, 28-20 (SF)
2015-49ers, 26-20 (C) OT
2015—49ers, 26-6 (C)
2017—49ers, 15-14 (C)
2018—Bears, 14-9 (SF)
2021—49ers, 33-22 (C)
2022—Bears, 19-10 (C)
(RS Pts.—49ers 1,438, Bears 1,344)
(PS Pts.—49ers 95, Bears 18)
 *NFC Championship
**NFC Divisional Playoff
CHICAGO vs. SEATTLE
RS: Seahawks lead series, 11-6;
PS: Bears lead series, 2-0
1976—Bears, 34-7 (S)
1978—Seahawks, 31-29 (C)
1982-Seahawks, 20-14 (S)
1984—Seahawks, 38-9 (S)
1987—Seahawks, 34-21 (C)
1990-Bears, 17-0 (C)
1999—Seahawks, 14-13 (C)
2003—Seahawks, 24-17 (S)
2003—Seanawks, 24-17 (S)

2006—Bears, 37-6 (C) OT

2007—Seahawks, 30-23 (S)

2009—Bears, 25-19 (S)

2010—Seahawks, 23-20 (C)

"Bears, 35-24 (C)
2011—Seahawks, 38-14 (C)
2012—Seahawks, 23-17 (C) OT
2015—Seahawks, 26-0 (S)
2018—Bears, 24-17 (C)
2021—Bears, 25-24 (S)
(RS Pts.—Seahawks 374, Bears 339)
(PS Pts.—Bears 62, Seahawks 48)
 *NFC Divisional Playoff
CHICAGO vs. TAMPA BAY
RS: Bears lead series, 40-21
1977-Bears, 10-0 (TB)
1978-Buccaneers, 33-19 (TB)
           Bears, 14-3 (C)
         -Buccaneers, 17-13 (C)
Bears, 14-0 (TB)
1980—Bears, 23-0 (C)
         Bears, 14-13 (TB)
-Bears, 28-17 (C)
Buccaneers, 20-10 (TB)
```

1002 D 2/ 22 /TD) OT
1982—Buccaneers, 26-23 (TB) OT
1983—Bears, 17-10 (C)
Bears, 27-0 (TB)
1984—Bears, 34-14 (C)
Bears, 44-9 (TB)
1985—Bears, 38-28 (C)
1985—Bears, 38-28 (C)
Bears, 27-19 (TB) 1986—Bears, 23-3 (TB)
1986—Bears, 23-3 (TB)
Bears, 48-14 (C)
1987—Bears, 20-3 (C)
1987—Bears, 20-3 (C) Bears, 27-26 (TB)
Bears, 27-26 (TB)
1988—Bears, 28-10 (C)
Bears, 27-15 (TB)
1989—Buccaneers, 42-35 (TB)
Buccaneers, 32-31 (C)
1990—Bears, 26-6 (TB)
Bears, 27-14 (C) 1991—Bears, 21-20 (TB)
1991—Bears, 21-20 (TB)
Bears, 27-0 (C)
1992—Bears, 31-14 (C)
Durana 20 17 (TD)
Buccaneers, 20-17 (TB) 1993—Bears, 47-17 (C)
1993—Bears, 47-17 (C)
Buccaneers, 13-10 (TB)
1994—Bears, 21-9 (C)
Poors 20 4 (TP)
Bears, 20-6 (TB)
1995—Bears, 25-6 (TB)
Bears, 31-10 (C)
1996—Bears, 13-10 (C)
Buccaneers, 34-19 (TB)
1997—Bears, 13-7 (C)
Buccaneers, 31-15 (TB)
1998—Buccaneers, 27-15 (TB)
Buccaneers 31-17 (C)
1999—Buccaneers, 6-3 (TB)
Ducconcers, 0-3 (1D)
Buccaneers, 20-6 (C)
2000—Buccaneers, 41-0 (TB)
Bears, 13-10 (C)
2001—Bears, 27-24 (TB)
Dears, 27-3 (C) 2002—Buccaneers, 15-0 (C) 2004—Buccaneers, 19-7 (TB) 2005—Bears, 13-10 (TB) 2006—Bears, 34-31 (C) OT 2008—Buccaneers, 27-24 (C) OT 2011—Bears, 24-18 (London) 2014—Bears, 21-13 (C) 2015—Bears 26-21 (TB)
2002—Buccaneers, 15-0 (C)
2004—Buccaneers, 19-7 (TB)
2005—Bears, 13-10 (TB)
2006—Bears, 34-31 (C) OT
2008_Buccaneers 27-24 (C) OT
2000 Ducculiccis, 27 24 (0) 01
2011—Dedis, 24-10 (LUIIUUII)
2014—Bears, 21-13 (C)
2015—Bears, 26-21 (TB)
2016—Buccaneers, 36-10 (TB)
2017 Puccapoors 20.7 (TP)
2017—Duccaneers, 27-7 (1D)
2014—Bedrs, 26-21 (TB) 2015—Bears, 26-21 (TB) 2017—Buccaneers, 36-10 (TB) 2017—Buccaneers, 29-7 (TB) 2018—Bears, 48-10 (C) 2020—Bears, 20-19 (C)
2020—Bears, 20-19 (C)
2021—Buccaneers, 38-3 (TB) (RS Pts.—Bears 1,302, Buccaneers 1,019)
(RS Pts.—Bears 1.302, Buccaneers 1.019)
CHICAGO vs. *TENNESSEE
RS: Titans lead series, 7-6
1072 Deere 2F 14 (C)
1973—Bears, 35-14 (C)
1977—Oilers, 47-0 (H) 1980—Oilers, 10-6 (C) 1986—Bears, 20-7 (H)
1980—Oilers, 10-6 (C)
1986—Bears 20-7 (H)
1080_Oilors 33.28 (C)
1989—Oilers, 33-28 (Ć) 1992—Oilers, 24-7 (H)
1992—Ollers, 24-7 (H)
1995—Bears, 35-32 (C)
1998—Bears, 23-20 (T)
2004—Bears 19-17 (T) OT
2008_Titans 21-14 (C)
2000—Titalis, 21-14 (C)
2012—Bears, 51-20 (1)
2012—Bears, 51-20 (1) 2016—Titans, 27-21 (C)
2012—Bears, 51-20 (1) 2016—Titans, 27-21 (C) 2020—Titans, 24-17 (T)
1995—Bears, 35-32 (C) 1998—Bears, 23-20 (T) 2004—Bears, 19-17 (T) OT 2008—Titans, 21-14 (C) 2012—Bears, 51-20 (T) 2016—Titans, 27-21 (C) 2020—Titans, 24-17 (T) (RS Pts.—Titans 296, Bears 276)
*Franchise in Houston prior to 1997; known as Oilers prior to 1999
**Franchise in Houston prior to 1997; known as Oilers prior to 1999 CHICAGO vs. *WASHINGTON
**Franchise in Houston prior to 1997; known as Oilers prior to 1999 CHICAGO vs. **WASHINGTON RS: Commanders lead series, 23-21-1;
"Franchise in Houston prior to 1997; known as Oilers prior to 1999 CHICAGO vs. "WASHINGTON RS: Commanders lead series, 23-21-1; PS: Commanders lead series, 4-3
"Franchise in Houston prior to 1997; known as Oilers prior to 1999 CHICAGO vs. "WASHINGTON RS: Commanders lead series, 23-21-1; PS: Commanders lead series, 4-3 1932—Tie. 7-7 (B)
"Franchise in Houston prior to 1997; known as Oilers prior to 1999 CHICAGO vs. "WASHINGTON RS: Commanders lead series, 23-21-1; PS: Commanders lead series, 4-3 1932—Tie. 7-7 (B)
"Franchise in Houston prior to 1997; known as Oilers prior to 1999 CHICAGO vs. "WASHINGTON RS: Commanders lead series, 23-21-1; PS: Commanders lead series, 4-3 1932—Tie, 7-7 (B) 1933—Bears, 7-0 (C)
"Franchise in Houston prior to 1997; known as Ollers prior to 1999 CHICAGO vs. "WASHINGTON RS: Commanders lead series, 23-21-1; PS: Commanders lead series, 4-3 1932—Tie, 7-7 (B) 1933—Bears, 7-0 (C) Redskins, 10-0 (B)
"Franchise in Houston prior to 1997; known as Oilers prior to 1999 CHICAGO vs. "WASHINGTON RS: Commanders lead series, 23-21-1; PS: Commanders lead series, 4-3 1932—Tie, 7-7 (B) 1933—Bears, 7-0 (C)



Bears, 27-7 (C)

1964—49ers, 31-21 (SF) Bears, 23-21 (C) 1965—49ers, 52-24 (SF)



1936-Bears, 26-0 (B) 1937—\*\*Redskins, 28-21 (C) 1938—Bears, 31-7 (C) 1940—Redskins, 7-3 (W) \*\*Bears, 73-0 (W) 1941—Bears, 35-21 (C) 1942—\*\*Redskins, 14-6 (W) 1943—Redskins, 21-7 (W) \*\*Bears, 41-21 (C) 1945—Redskins, 28-21 (W) 1946—Bears, 24-20 (C) 1947—Bears, 56-20 (W) 1948—Bears, 48-13 (C) 1949—Bears, 31-21 (W) 1951-Bears, 27-0 (W) 1953—Bears, 27-24 (W) 1957-Redskins, 14-3 (C 1964—Redskins, 27-20 (W) 1968—Redskins, 38-28 (C) 1971-Bears, 16-15 (C) 1974—Redskins, 42-0 (W) 1976-Bears, 33-7 (C) 1978—Bears, 14-10 (W) 1980—Bears, 35-21 (C) 1981—Redskins, 24-7 (C 1984—\*\*\*Bears, 23-19 (W) 1985—Bears, 45-10 (C) 1986—\*\*\*Redskins, 27-13 (C 1986—\*\*\*Redskins, 21-13 (L) 1987—\*\*\*Redskins, 21-17 (C) 1988—Bears, 34-14 (W) 1989—Redskins, 38-14 (W) 1990—Redskins, 10-9 (W) 1991—Redskins, 20-7 (C) 1996—Redskins, 10-3 (W) 1997—Redskins, 31-8 (C 1999—Redskins, 48-22 (W) 2001—Bears, 20-15 (W) 2003—Bears, 27-24 (C) 2004—Redskins, 13-10 (C) 2005—Redskins, 9-7 (W) 2007—Redskins, 24-16 (W) 2010—Redskins, 17-14 (C) 2013—Redskins, 45-41 (W) 2015—Redskins, 24-21 (C) 2016—Redskins, 41-21 (C) 2019—Bears, 31-15 (W) 2002—Commanders, 12-7 (C) (RS Pts.—Bears 914, Commanders 831) (PS Pts.—Bears 194, Commanders 130) \*Franchise in Boston prior to 1937 and known as Braves prior to 1933; known as Redskins prior to 2020; known as Washington Football Team prior to 2022 \*NFL Čhampionship \*\*\*NFC Divisional Playoff

CINCINNATI vs. ARIZONA RS: Series tied, 6-6; See Arizona vs. Cincinnati CINCINNATI vs. ATLANTA RS: Bengals lead series, 10-5; See Atlanta vs. Cincinnati CINCINNATI vs. BALTIMORE RS: Ravens lead series, 28-26; PS: Bengals lead series, 1-0 See Baltimore vs. Cincinnati CINCINNATI vs. BUFFALO RS: Bills lead series, 17-13; PS: Bengals lead series, 3-0; See Buffalo vs. Cincinnati CINCINNATI vs. CAROLINA RS: Series tied, 3-3-1; See Carolina vs. Cincinnati
CINCINNATI vs. CHICAGO RS: Series tied, 6-6; See Chicago vs. Cincinnati CINCINNATI vs. CLEVELAND RS: Bengals lead series, 52-47 1970-Browns, 30-27 (Cle)

Bengals, 14-10 (Cin) Browns, 27-24 (Cin) Browns, 31-27 (Cle) -Browns, 27-6 (Cle) 1972—Browns, 27-6 (Cle)
Browns, 27-24 (Cin)
1973—Browns, 17-10 (Cle)
Bengals, 34-17 (Cin)
1974—Bengals, 33-7 (Cin)
1974—Bengals, 33-7 (Cin)
1975—Bengals, 24-17 (Cin)
Browns, 35-23 (Cle)
1976—Bengals, 45-24 (Cle)
Bengals, 21-6 (Cin)
1977—Browns, 13-3 (Cin) -Browns, 13-3 (Cin) Bengals, 10-7 (Cle) -Browns, 13-10 (Cle) OT Bengals, 48-16 (Cín) -Browns, 28-27 (Cle) Bengals, 16-12 (Cín) 1980—Browns, 31-7 (Cle) Browns, 27-24 (Cin) Browns, 20-17 (Cin) Bengals, 41-21 (Cle) Bengals, 41-21 (Cle)
1982—Bengals, 23-10 (Cin)
1983—Browns, 17-7 (Cle)
Bengals, 28-21 (Cin)
1984—Bengals, 29-20-17 (Cle) OT
1985—Bengals, 20-17 (Cle) OT
1985—Bengals, 27-10 (Cin)
Browns, 24-6 (Cle)
1986—Bengals, 30-13 (Cle)
Browns, 34-3 (Cin)
1987—Browns, 34-0 (Cin) -Browns, 34-0 (Čin) 1987-Browns, 38-24 (Cle) Bengals, 24-17 (Cin) Browns, 23-16 (Cle) -Bengals, 21-14 (Cin) Bengals, 21-0 (Cle) Bengals, 34-13 (Cle)-Bengals, 21-14 (Cin) -Browns, 14-13 (Cle) Bengals, 23-21 (Cin) Bengals, 30-10 (Cin) Browns, 37-21 (Cle) -Browns, 27-14 (Cle) Browns, 28-17 (Cin) -Browns, 28-20 (Cin) Browns, 27-13 (Cle) Browns, 29-26 (Cin) OT 1995—Browns, 29-26 (Cin) C Browns, 26-10 (Cle) 1999—Bengals, 18-17 (Cle) Bengals, 44-28 (Cin) 2000—Browns, 24-7 (Cin) Bengals, 12-3 (Cle) 2001—Bengals, 24-14 (Cin) Browns, 18-0 (Cla) Browns, 18-0 (Cle) -Browns, 20-7 (Cle) Browns, 27-20 (Cin) 2003--Bengals, 21-14 (Cle) Browns, 22-14 (Cin) -Browns, 34-17 (Čle) Bengals, 58-48 (Cin) -Bengals, 27-13 (Cle) Bengals, 23-20 (Cin) Bengals, 34-17 (Cin) Bengals, 30-0 (Cle) Bengals, 30-U (Cle)

Browns, 51-45 (Cle)

Bengals, 19-14 (Cin)

Browns, 20-12 (Cin)

Bengals, 14-0 (Cle)

Bengals, 23-20 (Cle)

Browns, 23-20 (Cle) 2007-2009--Browns, 23-20 (Cle)
Bengals, 19-17 (Cin)
-Bengals, 27-17 (Cle) 2010-

Bengals, 41-20 (Cin) -Browns, 24-3 (Cin) Bengals, 30-0 (Cle) 2015—Bengals, 31-10 (Cin) Bengals, 37-3 (Cle) 2016—Bengals, 31-17 (Cin) Bengals, 31-17 (Clir)
Bengals, 23-10 (Cle)
2017—Bengals, 31-7 (Cle)
Bengals, 30-16 (Cin) 2018—Browns, 35-20 (Cin) Browns, 26-18 (Cle) 2019—Browns, 27-19 (Čle) Bengals, 33-23 (Cin) 2020—Browns, 35-30 (Cle) Browns, 37-34 (Cin) 2021—Browns, 41-16 (Cin) Browns, 21-16 (Cle) 2022—Browns, 32-13 (Čle) Bengals, 23-10 (Cín) (RS Pts.—Bengals 2,170, Browns 2,032) CINCINNATI vs. DALLAS RS: Cowboys lead series, 10-4 1973—Cowboys, 38-10 (D) 1979—Cowboys, 38-13 (D) 1985—Bengals, 50-24 (C) 1988—Bengals, 38-24 (D) 1991—Cowboys, 35-23 (D) 1994—Cowboys, 23-20 (C) 1997—Bengals, 31-24 (C) 2000—Cowboys, 23-6 (D) 2004—Bengals, 26-3 (C) 2008—Cowboys, 31-22 (D) 2012—Cowboys, 20-19 (C) 2016—Cowboys, 28-14 (D) 2020—Cowboys, 30-7 (Č 2022—Cowboys, 20-17 (Ď) (RS Pts.—Cowboys 361, Bengals 296) CINCINNATI vs. DENVER RS: Broncos lead series, 22-11 1968—Bengals, 24-10 (C Broncos, 10-7 (D) 1969—Broncos, 30-23 (C) Broncos, 27-16 (D) 1971—Bengals, 24-10 (D) 1972—Bengals, 21-10 (C) 1973—Broncos, 28-10 (D) 1975—Bengals, 17-16 (D) 1975—Bengals, 17-16 (D) 1976—Bengals, 17-7 (C) 1977—Broncos, 24-13 (C) 1979—Broncos, 10-0 (D) 1981—Bengals, 38-21 (C) 1983—Broncos, 24-17 (D) 1984—Broncos, 20-17 (D) 1986—Broncos, 34-28 (D) 1991—Broncos, 45-14 (D) 1994—Broncos, 15-13 (D) 1996—Broncos, 14-10 (C) 1997—Broncos, 38-20 (D) 1997—Broncos, 30-26 (C) 1998—Broncos, 33-26 (C) 2000—Bengals, 31-21 (C) 2003—Broncos, 30-10 (C) 2004—Bengals, 23-10 (C) 2006—Broncos, 24-23 (D) 2009—Broncos, 12-7 (C) 2011—Broncos, 24-22 (D) 2012—Broncos, 31-23 (C) 2012—Broncos, 31-23 (C) 2014—Bengals, 37-28 (C) 2015—Broncos, 20-17 (D) OT 2016—Broncos, 29-17 (C) 2017—Bengals, 20-17 (D) 2018—Broncos, 24-10 (C) 2021—Bengals, 15-10 (D) (RS Pts.—Broncos 706, Bengals 610) CINCINNATI vs. DETROIT RS: Bengals lead series, 10-3 1970-Lions, 38-3 (D) 1974—Lions, 23-19 (C) 1983—Bengals, 17-9 (C



1986—Bengals, 24-17 (D)



Bengals, 23-20 (Cin)

Bengals, 34-27 (Cin)

Browns, 34-24 (Cle)

2013—Browns, 17-6 (Cle)



1989—Bengals, 42-7 (C)   2018—Bengals, 34-23 (I)   Raiders, 37-17 (O)   1992—Lions, 19-13 (C)   2020—Colts, 31-27 (I)   1970—Bengals, 31-21 (C)   1998—Bengals, 34-28 (D) OT   (RS Pts.—Colts 770, Bengals 682)   1971—Raiders, 31-27 (O)   2001—Bengals, 31-27 (D)   (PS Pts.—Colts 43, Bengals 10)   1972—Raiders, 20-14 (C)   2005—Bengals, 41-17 (D)   *Franchise in Baltimore prior to 1984   1974—Raiders, 30-27 (O)   2009—Bengals, 23-13 (C)   **AFC Divisional Playoff   1975—Bengals, 14-10 (C)   1975—Bengals, 14-1	
1992—Lions, 19-13 (Č)   2020—Colts, 31-27 (I)   1970—Bengals, 31-21 (Č)   1998—Bengals, 34-28 (D) OT   (RS Pts.—Colts 770, Bengals 682)   1971—Raiders, 31-27 (O)   2001—Bengals, 31-27 (D)   (PS Pts.—Colts 43, Bengals 10)   1972—Raiders, 20-14 (C)   2005—Bengals, 41-17 (D)   *Franchise in Baltimore prior to 1984   1974—Raiders, 30-27 (O)   2009—Bengals, 23-13 (C)   ***AFC Divisional Playoff   1975—Bengals, 14-10 (C)	
2001—Bengals, 31-27 (D)   (PS Pts.—Colts 43, Bengals 10)   1972—Raiders, 20-14 (C)   2005—Bengals, 41-17 (D)   *Franchise in Baltimore prior to 1984   1974—Raiders, 30-27 (O)   2009—Bengals, 23-13 (C)   **AFC Divisional Playoff   1975—Bengals, 14-10 (C)   **Tenchise in Baltimore prior to 1984   1975—Bengals, 14-10 (C)   **Tenchise in Baltimore prior to 1984   1975—Bengals, 14-10 (C)   **Tenchise in Baltimore prior to 1984   1975—Bengals, 14-10 (C)   1975	
2005—Bengals, 41-17 (D)	
2009—Bengals, 23-13 (C) **AFC Divisional Playoff 1975—Bengals, 14-10 (C)	
1 550 50000 50 10 10 10 10 10 10 10 10 10 10 10 10 10	
2013—Bengals, 27-24 (D)	
2017—Bengals, 26-17 (C)   CINCINNATI vs. JACKSONVILLE   1976—Raiders, 35-20 (O)	
2021—Bengals, 34-11 (D) RS: Jaguars lead series, 13-11 1978—Raiders, 34-21 (C) (RS Pts.—Bengals 334, Lions 250) 1995—Bengals, 24-17 (C) 1980—Raiders, 28-17 (O)	
(RS Pts.—Bengals 334, Lions 250)   1995—Bengals, 24-17 (C)   1980—Raiders, 28-17 (O)   CINCINNATI vs. GREEN BAY   Bengals, 17-13 (J)   1982—Bengals, 31-17 (C)	
RS: Series tied, 7-7 1996—Bengals, 28-21 (Č) 1983—Raiders, 20-10 (Č)	
1971—Packers, 20-17 (GB) Jaguars, 30-27 (J) 1985—Raiders, 13-6 (LA)	
1976—Bengals, 28-7 (C)   1997—Jaguars, 21-13 (J)   1988—Bengals, 45-21 (LA)   1977—Bengals, 17-7 (Mil)   Bengals, 31-26 (C)   1989—Raiders, 28-7 (LA)	
1980—Packers, 14-9 (GB) 1998—Jaguars, 24-11 (J) 1990—Raiders, 24-7 (LA)	
1983—Bengals, 34-14 (C) Jaguars, 34-17 (C) ***Raiders, 20-10 (LA)	
1986—Bengals, 34-28 (Mil) 1999—Jaguars, 41-10 (C) 1991—Raiders, 38-14 (C)	
1992—Packers, 24-23 (GB)   Jaguars, 24-7 (J)   1992—Bengals, 24-21 (C) OT   1995—Packers, 24-10 (GB)   2000—Jaguars, 13-0 (J)   1993—Bengals, 16-10 (C)	
1798—Packers, 13-6 (C) Bengals, 17-14 (C) 1995—Raiders, 20-17 (C)	
2005—Bengals, 21-14 (C)   2001—Jaguars, 30-13 (J)   1998—Raiders, 27-10 (O)	
2009—Bengals, 31-24 (GB) Jaguars, 14-10 (C) 2003—Raiders, 23-20 (O)	
2013—Bengals, 34-30 (C) 2002—Jaguars, 29-15 (C) 2006—Bengals, 27-10 (C) 2017—Packers, 27-24 (GB) OT 2005—Jaguars, 23-20 (J) 2009—Raiders, 20-17 (O)	
2017—Rackers, 27-24 (OD) OT 2003—Bengals, 21-19 (C) 2012—Bengals, 34-10 (C)	
(RS Pts.—Bengals 310, Packers 271)   2011—Bengals, 30-20 (J)   2015—Bengals, 33-13 (O)	
CINCINNATI vs. HOUSTON 2012—Bengals, 27-10 (J) 2018—Bengals, 30-16 (C) 2014—Bengals, 30-33 (C) 2019—Bengals, 30-16 (C) 2019—Be	
RS: Texans lead series, 6-5; 2014—Bengals, 33-23 (C) 2019—Raiders, 17-10 (O) PS: Texans lead series, 2-0 2017—Jaguars, 23-7 (J) 2021—Bengals, 32-13 (LV)	
2002—Bengals, 38-3 (H) 2019—Jaguars, 27-17 (C) **Bengals, 26-19 (C)	
2003—Bengals, 34-27 (C) 2020—Bengals, 33-25 (C) (RS Pts.—Raiders 689, Bengals 619)	
2005—Bengals, 16-10 (C) 2021—Bengals, 24-21 (C) (PS Pts.—Raiders 70, Bengals 64) 2008—Texans, 35-6 (H) (RS Pts.—Jaquars 542, Bengals 452) *Franchise in Los Angeles from 1982-9	1 and
2008—Texans, 35-6 (H) (RS Pts.—Jaguars 542, Bengals 452) *Franchise in Los Angeles from 1982-9 (INCINNATI vs. KANSAS CITY in Oakland from 1960-81 and from 1992-9 (INCINNATI vs. KANSAS CITY)	
2011—Texans, 20-19 (C) RS: Bengals lead series, 17-14; **AFC Wild Card Playoff	2011
*Texans, 31-10 (H) PS: Series tied, 1-1 ***AFC Divisional Playoff	
2012—*Texans, 19-13 (H)	
2015—Texans, 10-6 (C) 1969—Bengals, 24-19 (C) PS: Series tied, 1-1	
2016—Texans, 12-10 (H) Chiefs, 42-22 (KC) 1968—Chargers, 29-13 (SD)	
2017—Texans, 13-9 (C) 1970—Chiefs, 27-19 (C) Chargers, 31-10 (C)	
2020—Bengals, 37-31 (H) 1972—Bengals, 23-16 (KC) 1969—Bengals, 34-20 (C) (RS Pts.—Bengals 214, Texans 202) 1973—Bengals, 14-6 (C) Chargers, 21-14 (SD)	
(RS Pts.—Bengals 214, Texans 202) 19/3—Bengals, 14-6 (C) Chargers, 21-14 (SD) (PS Pts.—Texans 50, Bengals 23) 1974—Bengals, 33-6 (C) 1970—Bengals, 17-14 (SD)	
*AFC Wild Card Playoff 1976—Bengals, 27-24 (KC) 1971—Bengals, 31-0 (C)	
CINCINNATI vs. *INDIANAPOLIS 1977—Bengals, 27-7 (KC) 1973—Bengals, 20-13 (SD)	
RS: Colts lead series, 18-12; 1978—Chiefs, 24-23 (C) 1974—Chargers, 20-17 (C) PS: Colts lead series, 2-0 1979—Chiefs, 10-7 (C) 1975—Bengals, 47-17 (C)	
1970—**Colts, 17-0 (B) 1980—Bengals, 20-6 (KC) 1977—Chargers, 24-3 (SD)	
1972—Colts, 20-19 (C)   1983—Chiefs, 20-15 (KC)   1978—Chargers, 22-13 (SD)	
1974—Bengals, 24-14 (B)	
1976—Colts, 28-27 (B)	
1980—Bengals, 34-33' (C) 1988—Chiefs, 31-28 (KC) **Bengals, 27-7 (C)	
1981—Bengals, 41-19 (B) 1989—Bengals, 21-17 (KC) 1982—Chargers, 50-34 (SD)	
1982—Bengals, 20-17 (B)       1993—Chiefs, 17-15 (KC)       1985—Chargers, 44-41 (C)         1983—Colts, 34-31 (C)       2003—Bengals, 24-19 (C)       1987—Chargers, 10-9 (C)	
1987—Bengals, 23-21 (I) 2005—Chiefs, 37-3 (KC) 1988—Bengals, 27-10 (C)	
1989—Coltš, 23-12 (C) 2006—Bengals, 23-10 (KC) 1990—Bengals, 21-16 (SD)	
1990—Colts, 34-20 (C)   2007—Chiefs, 27-20 (KC)   1992—Chargers, 27-10 (SD)   1992—Colts, 21-17 (C)   2008—Bengals, 16-6 (C)   1994—Chargers, 27-10 (SD)	
1993—Colts, 9-6 (C) 2009—Bengals, 17-10 (C) 1996—Chargers, 27-14 (SD)	
1994—Colts, 17-13 (C)   2012—Bengals, 28-6 (KC)   1997—Bengals, 38-31 (C)	
1995—Bengals, 24-21 (I) OT 2015—Bengals, 36-21 (C) 1999—Chargers, 34-7 (C)	
1996—Bengals, 31-24 (C)   2018—Chiefs, 45-10 (KC)   2001—Chargers, 28-14 (SD)   1997—Bengals, 28-13 (I)   2021—Bengals, 34-31 (C)   2002—Chargers, 34-6 (C)	
1998—Colts, 39-26 (I)  *Bengals, 34-31 (C)  *Bengals, 27-24 (KC) OT  2003—Bengals, 34-27 (SD)	
1999—Colts, 31-10 (i) 2022—Bengals, 27-24 (C) 2006—Chargers, 49-41 (C)	
2002—Colts, 28-21 (l) *Chiefs, 23-20 (KC) 2009—Chargers, 27-24 (SD)	
2005—Colts, 45-37 (C) (RS Pts.—Bengals 634, Chiefs 615) 2010—Bengals, 34-20 (C) 2006—Colts, 34-16 (I) (PS Pts.—Bengals 47, Chiefs 47) 2012—Bengals, 20-13 (SD)	
2008—Colts, 35-3 (I) *AFC Championship 2013—Bengals, 17-10 (SD)	
2010—Colts, 23-17 (I)   CINCINNATI vs. *L'AS VEGAS   ***Čhargers, 27-10 (C)	
2011—Bengals, 27-17 (C) RS: Raiders lead series, 19-12; 2015—Bengals, 24-19 (C) 2013—Bengals, 42-28 (C) PS: Raiders lead series, 2-1 2018—Chargers, 26-21 (LA)	
2013—Bengals, 42-28 (C) PS: Raiders lead series, 2-1 2018—Chargers, 26-21 (LA) 2014—Colts, 27-0 (I) 1968—Raiders, 31-10 (O) 2020—Chargers, 16-13 (C)	
***Colts, 26-10 (I) Raiders, 34-0 (C) 2021—Chargers, 41-22 (C)	
2017—Bengals, 24-23 (C)   1969—Bengals, 31-17 (C)   (RS Pts.—Chargers 871, Bengals 778	)





(PS Pts.—Bengals 37, Chargers 34)
*Franchise in San Diego from 1961-2016
**AFC Championship ***AFC Wild Card Playoff
CINCINNATI vs. *L.A. RAMS
RS: Bengals lead series, 8-6; PS: Rams lead series, 1-0
1972—Rams, 15-12 (LA)
1976—Bengals, 20-12 (Ć)
19/8—Bengals, 20-19 (LA)
1984—Rams, 24-14 (C)
PS: Rams lead series, 1-0 1972—Rams, 15-12 (LA) 1976—Bengals, 20-12 (C) 1978—Bengals, 20-19 (LA) 1981—Bengals, 24-10 (C) 1998—Rams, 24-14 (C) 1999—Bengals, 34-31 (LA) OT 1993—Bengals, 15-3 (C) 1996—Rams, 26-16 (StL) 1999—Rams, 38-10 (C) 2003—Bengals, 19-10 (C) 2011—Bengals, 20-13 (StL) 2015—Bengals, 31-7 (C) 2019—Rams, 24-10 (London)
1993—Bengais, 15-3 (C) 1996—Rams 26-16 (Stl.)
1999—Rams, 38-10 (C)
2003—Rams, 27-10 (StL)
2007—Bengals, 19-10 (C) 2011—Bengals, 20-13 (Stl.)
2015—Bengals, 31-7 (C)
2019—Rams, 24-10 (London) 2021—**Rams, 23-20 (LA)
(RS Pts.—Rams 259, Bengals 255)
(RS Pts.—Rams 259, Bengals 255) (RS Pts.—Rams 23, Bengals 20)
^Franchise in St. Louis from 1995-2015
**Super Bowl LVI CINCINNATI vs. MIAMI
RS: Dolphins lead series, 17-8; PS: Dolphins lead series, 1-0
1040 Dolphine 24.22 (C)
1968—Dolphins, 24-22 (C) Bengals, 38-21 (M)
1969—Bengals, 27-21 (C)
1971—Dolphins, 23-13 (C)
1973— Dolphins, 34-16 (M) 1974—Dolphins, 24-3 (M)
1977—Bengals, 23-17 (C)
1978—Dolphins, 21-0 (M)
1980—Dolphins, 17-16 (M)
1987—Dolphins, 36-14 (N)
1989—Dolphins, 20-13 (C)
1991—Dolphins, 37-13 (M)
1995—Dolphins, 26-23 (C)
2000—Dolphins, 31-16 (C)
2004—Bengals, 16-13 (C)
2010—Berlyais, 36-25 (M) 2010—Dolphins, 22-14 (C)
2012—Dolphins, 17-13 (C)
2013—Dolphins, 22-20 (M) OT
2016—Bengals, 22-7 (C) 2018—Bengals, 27-17 (C)
2019—Dolphins, 38-35 (M) OT
Bengals, 38-21 (M) 1969—Bengals, 27-21 (C) 1971—Dolphins, 23-13 (C) 1973—'Dolphins, 23-13 (C) 1978—Dolphins, 24-3 (M) 1977—Bengals, 23-17 (C) 1978—Dolphins, 21-10 (M) 1980—Dolphins, 17-16 (M) 1980—Dolphins, 17-16 (M) 1983—Dolphins, 20-14 (C) 1989—Dolphins, 20-13 (C) 1991—Dolphins, 20-13 (C) 1999—Dolphins, 20-13 (C) 1999—Dolphins, 23-7 (C) 1995—Dolphins, 23-7 (C) 1995—Dolphins, 26-23 (C) 2000—Bengals, 16-13 (C) 2004—Bengals, 16-13 (C) 2007—Bengals, 38-25 (M) 2010—Dolphins, 22-20 (M) 2011—Dolphins, 17-13 (C) 2012—Dolphins, 17-13 (C) 2013—Dolphins, 22-20 (M) 2013—Dolphins, 22-20 (M) 2019—Dolphins, 29-20 (M) 2019—Dolphins, 39-7 (K) 2020—Dolphins, 19-7 (M) 2020—Dolphins, 19-7 (M)
(RS Pts —Dolphins 558 Bengals 461)
(RS Pts.—Dolphins 558, Bengals 461) (PS Pts.—Dolphins 34, Bengals 16)
^AFC Divisional Playoff
CINCINNATI vs. MINNESOTA RS: Series tied, 7-7
1973—Bengals, 27-0 (C)
1977—Vikings, 42-10 (M)
1980—Berigais, 14-0 (C) 1983—Vikinas 20-14 (M)
1986—Bengals, 24-20 (C)
1989—Vikings, 29-21 (M)
1992—VIKINGS, 42-7 (C) 1995—Bennals 27-24 (C)
RS: Series tied, 7-7 1973—Bengals, 27-0 (C) 1977—Vikings, 42-10 (M) 1980—Bengals, 14-0 (C) 1983—Vikings, 20-14 (M) 1986—Bengals, 24-20 (C) 1989—Vikings, 29-21 (M) 1992—Vikings, 29-21 (M) 1995—Bengals, 27-24 (C) 1998—Vikings, 24-3 (M) 2005—Bengals, 37-8 (C) 2009—Vikings, 30-10 (M) 2013—Bengals, 42-14 (C) 2017—Vikings, 34-7 (M) 2021—Bengals, 27-24 (C) OT (RS Pts.—Vikings 311, Bengals 270)
2005—Bengals, 37-8 (Ć)
2009—VIKINGS, 30-10 (M) 2013—Rengals 42-14 (C)
2017—Vikings, 34-7 (M)
2021—Bengals, 27-24 (C) OT
(RS Pts.—Vikings 311, Bengals 270) CINCINNATI vs. *NEW ENGLAND
RS: Patriots lead series, 17-10
1968—Patriots, 33-14 (B) 1969—Patriots, 25-14 (C)
1969—Patriots, 25-14 (C)

ALL TIME T
ALL-TIME T
1970—Bengals, 45-7 (C) 1972—Bengals, 31-7 (NE) 1975—Bengals, 27-10 (C) 1978—Patriots, 10-3 (C) 1979—Patriots, 20-14 (C)
1972—Bengals, 31-7 (NE)
1975—Berlgais, 27-10 (C) 1978—Patriots 10-3 (C)
1979—Patriots, 20-14 (C)
1984—Patriots, 20-14 (NÉ)
1984—Patriots, 20-14 (NE) 1985—Patriots, 34-23 (NE) 1986—Bengals, 31-7 (NE) 1988—Patriots, 27-21 (NE)
1980—Berryars, 31-7 (NE) 1988—Patriots 27-21 (NE)
1990—Bengals, 41-7 (C)
1988—Patriots, 27-21 (NE) 1990—Bengals, 41-7 (C) 1991—Bengals, 29-7 (C) 1992—Bengals, 20-10 (C) 1993—Patriots, 7-2 (NE) 1994—Patriots, 7-2 (NE) 2000—Patriots, 16-13 (NE) 2001—Bengals, 23-17 (C) 2004—Patriots, 35-28 (NE) 2006—Patriots, 38-13 (C) 2007—Patriots, 38-13 (C) 2010—Patriots, 38-24 (NE) 2013—Bengals, 13-6 (C) 2014—Patriots, 43-17 (NE)
1992—Bengals, 20-10 (C) 1002 Patriots 7.2 (NE)
1994—Patriots, 31-28 (C)
2000—Patriots, 16-13 (NE)
2001—Bengals, 23-17 (C)
2004—Patriots, 35-28 (NE) 2006—Patriots, 38-13 (C)
2007—Patriots, 34-13 (C)
2010—Patriots, 38-24 (NÉ)
2013—Bengals, 13-6 (C)
2014—Patriots, 43-17 (NE) 2016—Patriots, 35-17 (NE)
2019—Patriots, 34-13 (C)
2014—Patriots, 43-17 (NE) 2016—Patriots, 35-17 (NE) 2019—Patriots, 34-13 (C) 2022—Bengals, 22-18 (NE)
(RS PIS.—Pairiois 576, Berryais 553)
*Franchise in Boston prior to 1971 CINCINNATI vs. NEW ORLEANS
RS: Rennals lead series 8.7
1970—Bengals, 26-6 (C)
1975—Bengals, 21-0 (NO)
1981—Saints, 20-16 (C)
1970—Bengals, 26-6 (C) 1975—Bengals, 21-0 (NO) 1978—Saints, 20-18 (C) 1981—Saints, 17-7 (NO) 1984—Bengals, 24-21 (NO)
1987—Saints, 41-24 (C)
1984—Bengals, 24-21 (NO) 1987—Saints, 41-24 (C) 1990—Saints, 21-7 (C) 1993—Saints, 20-13 (NO) 1996—Bengals, 30-15 (C) 2002—Bengals, 20-13 (C) 2006—Bengals, 31-16 (NO) 2010—Saints, 34-30 (C) 2014—Bengals, 27-10 (NO) 2018—Saints, 51-14 (C)
1996—Bengals, 30-15 (C)
2002—Bengals, 20-13 (C)
2006—Bengals, 31-16 (NO)
2010—Sairis, 34-30 (C) 2014—Bengals 27-10 (NO)
2018—Saints, 51-14 (C) 2022—Bengals, 30-26 (NO)
2022—Bengals, 30-26 (NO)
(RS Pts.—Bengals 322, Saints 311) CINCINNATI vs. N.Y. GIANTS
DC. Dongolo lond parios / E
RS: Benglals (add Selles, 6-5) 1972—Bengals, 13-10 (C) 1977—Bengals, 30-13 (C) 1985—Bengals, 35-30 (C) 1991—Bengals, 27-24 (C) 1994—Giants, 27-20 (NY) 1997—Giants, 29-27 (NY)
1977—Bengals, 30-13 (C)
1985—Bengals, 35-30 (C) 1991—Bengals, 27-24 (C)
1994—Giants, 27-20 (NY)
1997—Giants, 29-27 (NY)
2004—Bengals, 23-22 (C)
2012—Bengals, 31-13 (C)
2004—Bengals, 23-22 (C) 2008—Giants, 26-23 (NY) OT 2012—Bengals, 31-13 (C) 2016—Giants, 21-20 (NY) 2020—Giants, 19-17 (C) (OS Ptr. Reports 266 (Ciants 224)
2020—Giants, 19-17 (C)
(RS Pts.—Bengals 266, Giants 234) CINCINNATI vs. N.Y. JETS
RS: Jets lead series, 16-11; PS: Jets lead series, 20
PS: Jets lead series, 2-0
1968—Jets, 27-14 (NY) 1969—Jets, 21-7 (C) Jets, 40-7 (NY)
lets 40-7 (NY)
1971—Jets, 35-21 (NY) 1973—Bengals, 20-14 (C)
1973—Bengals, 20-14 (C)
1970—Bergals, 42-3 (NY) 1981—Bengals, 31-30 (NY)
1982—*Jets, 44-17 (C)
1973—Berigals, 20-14 (C) 1976—Bengals, 42-3 (NY) 1981—Bengals, 31-30 (NY) 1982—"Jets, 44-17 (C) 1984—Jets, 43-23 (NY) 1985—Jets, 29-20 (C) 1986—Bengals, 52-21 (C) 1987—Jets, 27-20 (NY)
1985—Jets, 29-20 (C) 1986—Rengals, 52-21 (C)
1987—Jets, 27-20 (NY)
1988—Bengals, 36-19 (C)
1990—Bengals, 25-20 (C)
1988—Bengals, 36-19 (C) 1990—Bengals, 25-20 (C) 1992—Jets, 17-14 (NY) 1993—Jets, 17-12 (NY) 1997—Jets, 31-14 (C)
1997—Jets, 31-14 (C)

2001—Jets, 15-14 (NY)
2001—Jets, 15-14 (NY) 2004—Jets, 31-24 (NY) 2007—Bengals, 38-31 (C) 2008—Jets, 26-14 (NY) 2009—Jets, 37-0 (NY)
2007—Bengals, 38-31 (C)
2008—Jets, 20-14 (NY) 2009— Jets, 37-0 (NY)
*Jets, 24-14 (C)
2010—Jets, 26-10 (NY) 2013—Bengals, 49-9 (C)
2016—Bengals, 23-22 (NY)
2019—Berryars, 22-6 (C) 2021— Lets 34-31 (NV)
2016—Bengals, 23-22 (NY) 2019—Bengals, 22-6 (C) 2021—Jets, 34-31 (NY) 2022—Bengals, 27-12 (NY)
(RS Pts.—Jets 643, Bengals 610) (PS Pts.—Jets 68, Bengals 31)
(PS Pts.—Jets 68, Bengals 31)
*AFC First-Round/Wild Card Playoff CINCINNATI vs. PHILADELPHIA
DC Dongale load corine 0.2.2
1971—Bengals, 37-14 (C)
1975—Bengals, 31-0 (P)
1979—Bengals, 37-13 (C)
N3. Deligals Read Series, 79-22 1971—Bengals, 37-14 (C) 1975—Bengals, 31-0 (P) 1979—Bengals, 37-13 (C) 1982—Bengals, 18-14 (P) 1988—Bengals, 28-24 (P) 1991—Eagles, 17-10 (P) 1994—Bengals, 33-30 (C) 1997—Fagles 44-42 (P)
1991—Fagles, 17-10 (P)
1994—Bengals, 33-30 (C)
1997—Eagles, 44-42 (P)
1997—Eagles, 44-42 (P) 2000—Eagles, 16-7 (P) 2004—Bengals, 38-10 (P) 2008—Tie, 13-13 (C) OT
2004—Berryars, 38-10 (P) 2008—Tie 13-13 (C) OT
2012—Bengals, 34-13 (P)
2012—Bengals, 34-13 (P) 2016—Bengals, 32-14 (C) 2020—Tie, 23-23 (P) OT
2020—Tie, 23-23 (P) OT
(RS Pts.—Bengals 383, Eagles 245)
CINCINNATI vs. PITTSBURGH RS: Steelers lead series, 66-39;
PS: Steelers lead series, 2-0
1970—Steelers, 21-10 (P)
1970—Steelers, 21-10 (P) Bengals, 34-7 (C)
1971—Steelers, 21-10 (P)
Steelers, 21-13 (Ć) 1972—Bengals, 15-10 (Ć)
Steelers, 40-17 (P)
1973—Bengals, 19-7 (C) Steelers, 20-13 (P)
Steelers, 20-13 (P)
1974—Bengals, 17-10 (C) Steelers, 27-3 (P)
Steelers, 27-3 (P) 1975—Steelers, 30-24 (C)
Steelers, 35-14 (P)
1976—Steelers, 23-6 (P)
Steelers, 7-3 (C) 1977—Steelers, 20-14 (P)
Bengals 17-10 (C)
Bengals, 17-10 (C) 1978—Steelers, 28-3 (C) Steelers, 7-6 (P)
Steelers, 7-6 (P)
17/7—Deligais, 34-10 (C)
Steelers, 37-17 (P) 1980—Bengals, 30-28 (C)
Bengals, 17-16 (P)
Bengals, 17-16 (P) 1981—Bengals, 34-7 (C) Bengals, 17-10 (P) 1982—Steelers, 26-20 (P) OT 1983—Steelers, 24-14 (C)
Bengals, 17-10 (P)
1982—Steelers, 26-20 (P) OT
1983—Steelers, 24-14 (C) Bengals, 23-10 (P)
Bengals, 23-10 (P) 1984—Steelers, 38-17 (P)
Bengals, 22-20 (C)
1985—Bengals, 37-24 (P)
Bengals, 26-21 (Ć) 1986—Bengals, 24-22 (Ć)
Steelers, 30-9 (P)
1987—Steelers, 23-20 (P)
Steelers, 30-16 (C)
1988—Bengals, 17-12 (P) Bengals, 42-7 (C)
1989—Bengals, 41-10 (C)
Bengals, 26-16 (P)
1990—Bengals, 27-3 (C)
Bengals, 16-12 (P)
1991—Steelers, 33-27 (C) OT Steelers, 17-10 (P)
1992—Steelers, 20-0 (P)





Steelers, 21-9 (C)
Steelers, 21-9 (C) 1993—Steelers, 34-7 (P)
Steelers, 24-16 (C)
1994—Steelers, 14-10 (P)
Steelers, 38-15 (C)
1995—Bengals, 27-9 (P)
Steelers, 49-31 (C)
1996—Steelers, 20-10 (P)
Bengals, 34-24 (C)
1997—Steelers, 26-10 (C)
Steelers, 20-3 (P) 1998—Bengals, 25-20 (C)
1998—Bengals, 25-20 (Č)
Bengals, 25-24 (P) 1999—Steelers, 17-3 (C)
1999—Steelers, 17-3 (C)
Bengals, 27-20 (P) 2000—Steelers, 15-0 (P)
2000—Steelers, 15-0 (P)
Steelers, 48-28 (C) 2001—Steelers, 16-7 (P)
2001—Steelers, 16-7 (P)
Bengals, 26-23 (C) OT 2002—Steelers, 34-7 (C)
2002—Steelers, 34-7 (C)
Steelers, 29-21 (P)
2003—Steelers, 17-10 (C)
Bengals, 24-20 (P)
2004—Steelers, 28-17 (P)
Steelers, 19-14 (C) 2005—Steelers, 27-13 (C)
2005—Steelers, 27-13 (C)
Bengals, 38-31 (P) *Steelers, 31-17 (C)
*Steelers, 31-17 (C)
2006—Bengals, 28-20 (P)
Steelers, 23-17 (C) OT 2007—Steelers, 24-13 (C)
2007—Steelers, 24-13 (C)
Steelers, 24-10 (P)
2008—Steelers, 38-10 (C)
Steelers, 27-10 (P)
2009—Bengals, 23-20 (C)
Bengals, 18-12 (P)
2010—Steelers, 27-21 (C)
Steelers, 23-7 (P)
2011—Steelers, 24-17 (C)
Steelers, 35-7 (P) 2012—Steelers, 24-17 (C)
2012—Steelers, 24-17 (C)
Bengals, 13-10 (P)
2013—Bengals, 20-10 (C)
Steelers, 30-20 (P)
2014—Steelers, 42-21 (C)
Steelers, 27-17 (P) 2015—Bengals, 16-10 (P)
Steelers, 33-20 (C)
*Steelers, 18-16 (C)
2016—Steelers, 24-16 (P)
Steelers, 24-20 (C)
2017—Steelers, 29-14 (P)
Steelers, 23-20 (C)
2018—Steelers, 28-21 (C)
Steelers, 16-13 (P)
2019—Steelers, 27-3 (P)
Steelers, 16-10 (C)
2020—Steelers, 36-10 (P)
Bengals, 27-17 (C)
2021—Bengals, 24-10 (P)
Bengals, 41-10 (C)
2022—Steelers, 23-20 (C) OT Bengals, 37-30 (P)
Bengals, 37-30 (P)
(RS Pts.—Steelers 2,313, Bengals 1,879)
(PS Pts.—Steelers 49, Bengals 33)
*AFC Wild Card Playoff
CINCINNATI vs. SÅN FRANCISCO
RS: 49ers lead series, 11-4; PS: 49ers lead series, 2-0
PS: 49ers lead series, 2-0
1974—Bengals, 21-3 (SF)
1978—49ers, 28-12 (SF)
1974—Bengals, 21-3 (SF) 1978—49ers, 28-12 (SF) 1981—49ers, 21-3 (C)
1984—49ers, 23-17 (SF) 1987—49ers, 27-26 (C) 1988—**49ers, 20-16 (South Florida)
1987—49ers, 27-26 (C)
1988—**49ers, 20-16 (South Florida)

1999-Bengals, 44-30 (C) 2003-Bengals, 41-38 (C) 2007-49ers, 20-13 (SF) 2011-49ers, 13-8 (C) 2015—Bengals, 24-14 (SF) 2019—49ers, 41-17 (C) 2021—49ers, 26-23 (C) OT (RS Pts.—49ers 353, Bengals 295) (PS Pts.—49ers 46, Bengals 37) \*Super Bowl XVI \*\*Super Bowl XXIII CINCINNATI vs. SEATTLE RS: Series tied, 10-10; PS: Bengals lead series, 1-0 1977-Bengals, 42-20 (C) 1981—Bengals, 27-21 (C) 1982—Bengals, 24-10 (C) 1984—Seahawks, 26-6 (C) 1985—Seahawks, 28-24 (C) 1986—Bengals, 34-7 (C) 1987—Bengals, 17-10 (S) 1988-\*Bengals, 21-13 (C) 1989—Seahawks, 24-17 (C 1990—Seahawks, 31-16 (S) 1991—Seahawks, 13-7 (C) 1992—Bengals, 21-3 (S) 1993—Seahawks, 19-10 (C 1994—Bengals, 20-17 (S) OT 1995—Seahawks, 24-21 (S) 1999—Seahawks, 37-20 (S) 2003—Bengals, 27-24 (C) 2007—Seahawks, 24-21 (S) 2011—Bengals, 34-12 (S) 2015—Bengals, 27-24 (C) OT 2019—Seahawks, 21-20 (S) (RS Pts.—Bengals 435, Seahawks 395) (PS Pts.—Bengals 21, Seahawks 13) \*AFC Divisional Playoff CINCINNATI vs. TÁMPA BAY RS: Buccaneers lead series, 7-6 1976—Bengals, 21-0 (C) 1980—Buccaneers, 17-12 (C) 1983—Bengals, 23-17 (TB) 1989—Bengals, 56-23 (C) 1995—Buccaneers, 19-16 (TB) 1998—Buccaneers, 35-0 (C) 2001—Buccaneers, 16-13 (C) OT 2002—Buccaneers, 16-13 (c) 2002—Buccaneers, 35-7 (C) 2006—Buccaneers, 14-13 (TB) 2010—Buccaneers, 24-21 (C) 2014—Bengals, 14-13 (TB) 2018—Bengals, 37-34 (C) 2012—Bengals, 37-34 (C) 2022—Bengals, 34-23 (TB) (RS Pts.— Buccaneers 270, Bengals 267) CINCINNATI vs. \*TENNESSEE RS: Titans lead series, 40-35-1; PS: Bengals lead series, 2-0 1968—Oilers, 27-17 (C) 1969—Tie, 31-31 (H) 1970-Oilers, 20-13 (C) Bengals, 30-20 (H) Oilers, 10-6 (H) Bengals, 28-13 (C) 1972—Bengals, 30-7 (C) Bengals, 61-17 (H) -Bengals, 24-10 (C) Bengals, 27-24 (H)

-Oilers, 34-21 (C) Oilers, 20-3 (H) -Bengals, 21-19 (H) Bengals, 23-19 (Ć) 1976—Bengals, 27-7 (H) Bengals, 31-27 (C) -Bengals, 13-10 (C) OT Oilers, 21-16 (H)

1980-Oilers, 13-10 (C) Oilers, 23-3 (H) Oilers, 17-10 (H) Bengals, 34-21 (C) -Bengals, 27-6 (C) Bengals, 35-27 (H) -Bengals, 55-14 (H) Bengals, 38-10 (C) -Bengals, 13-3 (C) Bengals, 31-13 (H) -Oilers, 44-27 (H) Bengals, 45-27 (C)

-Bengals, 31-28 (C) 1986-Oilers, 32-28 (H) -Oilers, 31-29 (C) Oilers, 21-17 (H) 1988-Bengals, 44-21 (C) Oilers, 41-6 (H) -Oilers, 26-24 (H) Bengals, 61-7 (C) 1990-Oilers, 48-17 (H) Bengals, 40-20 (C)
\*\*Bengals, 41-14 (C) 1991-Oilers, 30-7 (C) Oilers, 35-3 (H) 1992—Oilers, 38-24 (C) Oilers, 26-10 (H) Oilers, 28-12 (H) 1993—Oilers, 28-12 (H)
Oilers, 38-3 (C)
1994—Oilers, 20-13 (H)
Bengals, 34-31 (C)
1995—Oilers, 38-28 (C)
Bengals, 32-25 (H)
1996—Oilers, 30-27 (C) OT Bengals, 21-13 (H) -Oilers, 30-7 (T) Bengals, 41-14 (C) 1998-Oilers, 23-14 (C) Oilers, 44-14 (T) 1999-Titans, 36-35 (T) Titans, 24-14 (C) 2000-Titans, 23-14 (C) Titans, 35-3 (T) 2001—Titans, 20-7 (C) Bengals, 23-21 (T) 2002—Titans, 30-24 (C) 2004—Titans, 27-20 (T) 2005—Bengals, 31-23 (T) 2007—Bengals, 35-6 (C) 2008—Titans, 24-7 (C) 2011—Bengals, 24-17 (T) 2014—Bengals, 33-7 (C) 2014—Berigais, 32-7 (c) 2017—Titans, 24-20 (T) 2020—Bengals, 31-20 (C) 2021—\*\*\*Bengals, 19-16 (T) 2022—Bengals, 20-16 (T) (RS Pts.—Bengals 1,764, Titans 1,747) (PS Pts.—Bengals 60, Titans 30) \*Franchise in Houston prior to 1997; known as Oilers prior to 1999 \*\*AFC Wild Card Playoff \*\*\*AFC Divisional Playoff CINCINNATI vs. \*WASHINGTON RS: Series tied, 5-5-1 1970-Redskins, 20-0 (W) 1974—Bengals, 28-17 (C) 1974—Bengals, 28-17 (C) 1979—Redskins, 28-14 (W) 1985—Redskins, 27-24 (W) 1988—Bengals, 20-17 (C) OT 1991—Redskins, 34-27 (C) 2004—Bengals, 17-10 (W) 2008—Bengals, 20-13 (C) 2012—Bengals, 38-31 (W) 2016—Tie, 27-27 (London) OT 2020—Washington 20,9 (W) 2020—Washington, 20-9 (W) (RS Pts.—Commanders 244, Bengals 224) \*Franchise known as Redskins prior to 2020;

Bengals, 28-13 (C)

Oilers, 17-10 (H) -Oilers, 30-27 (C) OT

Oilers, 42-21 (H)

Washington Football Team prior to 2022

1990—49ers, 20-17 (C) OT 1993—49ers, 21-8 (SF)

1996-49ers, 28-21 (SF)



CLEVELAND vs. ARIZONA
RS: Browns lead series, 33-16-3;
See Arizona vs. Cleveland
CLEVELAND vs. ATLANTA
RS: Browns lead series, 12-4;
See Atlanta vs. Cleveland
CLEVELAND vs. BALTIMORE
RS: Ravens lead series, 35-13;
See Baltimore vs. Cleveland
CLEVELAND vs. BUFFALO
RS: Browns lead series, 12-10; PS: Browns lead series, 1-0;
See Buffalo vs. Cleveland
CLEVELAND vs. CAROLINA
RS: Panthers lead series, 4-3;
See Carolina vs. Cleveland
CLEVELAND vs. CHICAGO
RS: Browns lead series, 10-7;
See Chicago vs. Cleveland
CLEVELAND vs. CINCINNATI
RS: Bengals lead series, 52-47;
See Cincinnati vs. Cleveland
CLEVELAND vs. DALLAS
RS: Browns lead series, 16-13; PS: Browns lead series, 2-1
PS: Browns lead series, 2-1
1960—Browns, 48-7 (D) 1961—Browns, 25-7 (C)
1961—Browns, 25-7 (C)
Browns, 38-17 (D)
1962—Browns, 19-10 (C)
Cowboys, 45-21 (D)
1963—Browns, 41-24 (D)
Browns, 27-17 (C) 1964—Browns, 27-6 (C)
1964—Browns, 27-6 (C)
Browns, 20-16 (D)
1965—Browns, 23-17 (Č)
Browns, 24-17 (D)
1966—Browns, 30-21 (C)
Cowboys, 26-14 (D) 1967—Cowboys, 21-14 (C)
1967—Cowboys, 21-14 (C)
*Cowboys, 52-14 (D)
1968—Cowboys, 28-7 (D)
*Browns, 31-20 (C) 1969—Browns, 42-10 (C)
1970—Cowboys, 6-2 (C) 1974—Cowboys, 41-17 (D) 1979—Browns, 26-7 (C) 1982—Cowboys, 31-14 (D) 1985—Cowboys, 20-7 (D) 1988—Browns, 24-21 (C)
1974—Cowboys, 0-2 (C)
1979—Rrowns 26-7 (C)
1982—Cowhovs 31-14 (D)
1985—Cowboys, 31 14 (b)
1988—Browns 24-21 (C)
1991—Cowboys, 26-14 (C) 1994—Browns, 19-14 (D) 2004—Cowboys, 19-12 (D) 2008—Cowboys, 28-10 (C) 2012—Cowboys, 23-20 (D) OT
1994—Browns, 19-14 (D)
2004—Cowbovs, 19-12 (D)
2008—Cowbovs, 28-10 (C)
2012—Cowbovs, 23-20 (D) OT
2016—Cowbovs, 35-10 (C)
2016—Cowboys, 35-10 (C) 2020—Browns, 49-38 (D)
(RS Pts.—Browns 644, Cowboys 598)
(RS Pts.—Browns 644, Cowboys 598) (PS Pts.—Cowboys 86, Browns 83)
*Conference Championship
CLEVELAND vs. ĎENVEŘ
RS: Broncos lead series, 21-7;
RS: Broncos lead series, 21-7; PS: Broncos lead series, 3-0
1970—Browns, 27-13 (D)
1971—Broncos, 27-0 (C)
PS: Broncos lead series, 3-0 1970—Browns, 27-13 (D) 1971—Broncos, 27-0 (C) 1972—Browns, 27-20 (D) 1974—Browns, 23-21 (C) 1975—Broncos, 16-15 (D) 1976—Broncos, 16-15 (D) 1976—Broncos, 19-7 (C) 1980—Broncos, 19-7 (C) 1980—Broncos, 23-20 (D) OT 1983—Broncos, 22-20 (D) 1984—Broncos, 23-20 (C) 1986—Broncos, 23-20 (C) 1986—Broncos, 23-20 (C) 1987—Broncos, 38-33 (D) 1988—Broncos, 30-7 (D)
1974—Browns, 23-21 (C)
1975—Broncos, 16-15 (D)
1976—Broncos, 44-13 (D)
1978—Broncos, 19-7 (C)
1980—Broncos, 19-16 (C)
1981—Broncos, 23-20 (D) OT
1983—Broncos, 27-6 (D)
1984—Broncos, 24-14 (C)
1986—*Broncos, 23-20 (C) OT
1987—*Broncos, 38-33 (D)
1988—Broncos, 30-7 (D)

```
*Broncos, 37-21 (D)
1990—Browns, 30-29 (D)
 1991—Broncos, 17-7 (C)
1992-Broncos, 12-0 (C)
1993—Broncos, 29-14 (Ć)
1994—Broncos, 26-14 (D)
2000—Broncos, 44-10 (D)
2003-Broncos, 23-20 (D) OT
2006-Broncos, 17-7 (C)
2008-Broncos, 34-30 (C)
2009-Broncos, 27-6 (D)
2012-Broncos, 34-12 (D)
2015-Broncos, 26-23 (C) OT
2018—Browns, 17-16 (D)
2019—Broncos, 24-19 (D)
2021—Browns, 17-14 (C)
(RS Pts.—Broncos 668, Browns 417)
(PS Pts.—Broncos 98, Browns 74)
 *AFC Championship
CLEVELAND vs. DETROIT
RS: Lions lead series, 16-5;
PS: Lions lead series, 3-1
1952-Lions, 17-6 (D)
*Lions, 17-7 (C)
1953—*Lions, 17-16 (D)
1954—Lions, 14-10 (C)
          *Browns, 56-10 (C)
1957-Lions, 20-7 (D)
           *Lions, 59-14 (D)
 1958-Lions, 30-10 (C)
 1963—Lions, 38-10 (D)
 1964—Browns, 37-21 (C)
1967—Lions, 31-14 (D)
1969—Lions, 28-21 (C)
1970—Lions, 41-24 (C)
1975—Lions, 21-10 (D)
1973—Lioris, 21-10 (D)
1983—Browns, 31-26 (D)
1986—Browns, 24-21 (C)
1989—Lions, 13-10 (D)
1992—Lions, 24-14 (D)
1995—Lions, 38-20 (D)
2001—Browns, 24-14 (C)
2005-Lions, 13-10 (C)
2009—Lions, 38-37 (D)
2013-Lions, 31-17 (C)
2017—Lions, 38-24 (D)
2021—Browns, 13-10 (C)
(RS Pts.—Lions 527, Browns 373)
(PS Pts.—Lions 103, Browns 93)
 *NFL Championship
CLEVELAND vs. GREEN BAY
RS: Packers lead series, 13-7;
PS: Packers lead series, 1-0
PS: Packers lead series, I-0
1953—Browns, 27-0 (Mil)
1955—Browns, 41-10 (C)
1956—Browns, 24-7 (Mil)
1961—Packers, 49-17 (C)
1964—Packers, 28-21 (Mil)
1965—"Packers, 23-12 (GB)
1966—Packers, 21-20 (C)
1967—Packers, 55-7 (Mil)
 1969—Browns, 20-7 (C)
1972-Packers, 26-10 (C)
 1980—Browns, 26-21 (C)
 1983—Packers, 35-21 (Mil)
1986—Packers, 17-14 (C)
1992—Browns, 17-6 (C)
1995-Packers, 31-20 (C)
2001—Packers, 30-7 (GB)
2005-Browns, 26-24 (GB)
2009—Packers, 31-3 (C)
2013—Packers, 31-13 (GB)
2017—Packers, 27-21 (C) OT
2021—Packers, 24-22 (GB)
(RS Pts.—Packers 480, Browns 377)
(PS Pts.—Packers 23, Browns 12)
 *NFL Championship
```

	V3. I LAW RESUL
	CLEVELAND vs. HOUSTON
	2002—Browns 34-17 (C)
	2004—Browns 22-14 (H)
	2004 Browns, 22 14 (11) 2005 Toyans 10 16 (H)
	RS: Texans lead series, 7-6 2002—Browns, 34-17 (C) 2004—Browns, 22-14 (H) 2005—Texans, 19-16 (H) 2006—Texans, 14-6 (H) 2007—Browns, 27-17 (C) 2008—Texans, 16-6 (C) 2011—Texans, 30-12 (H) 2014—Texans, 23-7 (C) 2017—Texans, 33-17 (H) 2018—Texans, 29-13 (H) 2020—Browns, 10-7 (C) 2021—Browns, 31-21 (C) 2022—Browns, 27-14 (H) (RS PIs.—Texans 254, Browns 228)
	2000—Texalis, 14-0 (11)
	2007—BIOWIS, 27-17 (C)
	2008—Texans, 16-6 (C)
	2011—Texans, 30-12 (H)
	2014—Texans, 23-7 (C)
	2017—Texans, 33-17 (H)
	2018—Texans, 29-13 (H)
	2020—Browns, 10-7 (C)
	2021—Browns, 31-21 (C)
	2022—Browns, 27-14 (H)
	(RS Pts.—Texans 254, Browns 228)
	CLEVELAND vs. *INDIANAPOLIS
	RS: Series tied, 15-15; PS: Series tied, 2-2
	10F/ Calta 21.7 (C)
	1956—Colts, 21-7 (C) 1959—Browns, 38-31 (B) 1962—Colts, 36-14 (C) 1964—"Browns, 27-0 (C) 1968—Browns, 30-20 (B)
	1959—Browns, 38-31 (B)
	1962—Colts, 36-14 (C)
	1964—**Browns, 27-0 (C)
	1968—Browns, 30-20 (B)
	**Colts, 34-0 (C)
	1968—Browns, 30-20 (B)  "Colls, 34-0 (C)  1971—Browns, 14-13 (B)  "Colls, 20-3 (C)  1973—Browns, 24-14 (C)  1975—Colls, 21-7 (B)  1978—Browns, 45-24 (B)  1979—Browns, 13-10 (C)  1980—Browns, 22-27 (B)  1981—Browns, 42-28 (C)  1983—Browns, 4-23 (C)
	***Colts, 20-3 (C)
	1973—Browns 24-14 (C)
	1975—Colts 21-7 (B)
	1078 Browns 45.24 (R)
	1070 Prounc 12 10 (C)
	1979—DIOWIIS, 13-10 (C)
	1980—BIOWIIS, 28-27 (B)
	1981—Browns, 42-28 (C)
	1983—Browns, 41-23 (C)
	1986—Browns, 24-9 (I)
	1986—Browns, 24-9 (I) 1987—Colts, 9-7 (C)
	***Browns, 38-21 (C)
	1988—Browns, 23-17 (C)
	1989—Colts, 23-17 (I) OT
	1991—Browns 31-0 (I)
	1992_Colts 14-3 (I)
	1772 Colls, 14 3 (I)
	1993—Cuits, 23-10 (I)
	1994—DIOWIIS, 21-14 (I)
	1999—Colls, 29-28 (C)
	2002—Coils, 28-23 (C)
	2003—Colts, 9-6 (C)
	2005—Colts, 13-6 (I)
	2008—Colts, 10-6 (C)
	2011—Browns, 27-19 (I)
	2012—Colts, 17-13 (I)
	2014—Colts, 25-24 (Ć)
	2017—Colts, 31-28 (I)
	2020—Browns, 32-23 (C)
	1988—Browns, 23-17 (C) 1989—Colts, 23-17 (I) OT 1991—Browns, 31-0 (I) 1992—Colts, 14-3 (I) 1993—Colts, 23-10 (I) 1994—Browns, 21-14 (I) 1999—Colts, 29-28 (C) 2002—Colts, 28-23 (C) 2003—Colts, 9-6 (C) 2005—Colts, 13-6 (I) 2008—Colts, 10-6 (C) 2011—Browns, 27-19 (I) 2012—Colts, 17-13 (I) 2014—Colts, 25-24 (C) 2017—Colts, 31-28 (I) 2020—Browns, 32-23 (C) (RS PIs.—Browns 632, Colts 581)
	(RS Pts.—Browns 632, Colts 581) (PS Pts.—Colts 75, Browns 68)
	*Franchise in Baltimore prior to 1984
	**NFL Championship
	***AFC Divisional Playoff
	CLEVELAND VE TVCKOVINTE
	CLEVELAND vs. JACKSONVILLE
	RS: Jaguars lead series, 12-6
	1995—Jaguars, 23-15 (C)
	Jaguars, 24-21 (J)
	1999—Jaguars, 24-7 (J)
	Jaguars, 24-14 (C)
	2000—Jaguars, 27-7 (C)
	Jäguars, 48-0 (J)
	2001—Browns, 23-14 (J)
	Jaguars, 15-10 (C)
	2002—Browns, 21-20 (1)
	2002—Browns, 21-20 (J) 2005—Jaguars, 20-14 (C)
	2005—Jaguars, 20-14 (Ć) 2008—Browns, 23-17 (J)
	2009—Browns, 23-17 (C)
	2010—Jayuai S, 24-20 (J)
	ZUTT—BIOWIIS, 14-10 (C)
	2013—Jaguars, 32-28 (C)
	2009—Browns, 23-17 (C) 2010—Jaguars, 24-20 (J) 2011—Browns, 14-10 (C) 2013—Jaguars, 32-28 (C) 2014—Jaguars, 24-6 (J) 2017—Jaguars, 19-7 (C)
1	2017laguars 19.7 (C)

2020—Browns, 27-25 (J)

(RS Pts.—Jaguars 407, Browns 280)

1989—Browns, 16-13 (C)





CLEVELAND vs. KANSAS CITY
RS: Chiefs lead series, 14-11-2;
RS: Chiefs lead series, 14-11-2; PS: Chiefs lead series, 1-0
PS: Chlefs lead series, 1-0 1971—Chiefs, 13-7 (KC) 1972—Chiefs, 31-7 (C) 1973—Tie, 20-20 (KC) 1975—Browns, 40-14 (KC) 1976—Chiefs, 39-14 (KC) 1977—Browns, 44-7 (C) 1978—Chiefs, 17-3 (KC) 1979—Browns, 27-24 (KC) 1980—Browns, 20-13 (C)
1972—Chiefs, 31-7 (C)
1973—Tie. 20-20 (KC)
1975—Browns, 40-14 (C)
1976—Chiefs 39-14 (KC)
1977—Browns 44-7 (C)
1978_Chiefs 17-3 (KC)
1070 Prowns 27.24 (KC)
1000 Prowns 20 12 (C)
1980—Browns, 20-13 (C) 1984—Chiefs, 10-6 (KC) 1986—Browns, 20-7 (C) 1988—Browns, 20-7 (C) 1988—Browns, 6-3 (KC) 1989—Tie, 10-10 (C) OT 1990—Chiefs, 34-0 (KC) 1991—Browns, 20-15 (C) 1994—Chiefs, 20-13 (KC) 1995—Browns, 35-17 (C) 2002—Chiefs, 40-39 (C) 2003—Chiefs, 41-20 (KC) 2006—Browns, 31-28 (C) OT 2009—Browns, 31-28 (C) OT 2009—Browns, 41-34 (KC) 2010—Chiefs, 16-14 (C) 2011—Chiefs, 23-17 (KC) 20113—Chiefs, 23-17 (KC) 20113—Chiefs, 37-21 (C) 2020—Chiefs, 22-17 (KC) 2021—Chiefs, 33-29 (KC) (RS Pts.—Chiefs, 570, Browns, 547)
1904—Cilicis, 10-0 (NC)
1980—BIOWIIS, 20-7 (C)
1988—Browns, 6-3 (KC)
1989—11e, 10-10 (C) O1
1990—Chiefs, 34-0 (KC)
1991—Browns, 20-15 (C)
1994—Chiefs, 20-13 (KC)
1995—Browns, 35-17 (C)
2002—Chiefs, 40-39 (C)
2003—Chiefs, 41-20 (KC)
2006—Browns, 31-28 (C) OT
2009—Browns, 41-34 (KC)
2010—Chiefs, 16-14 (C)
2012—Browns 30-7 (C)
2013—Chiefs 23-17 (KC)
2015—Chiefs 17-13 (KC)
2010 Chiefe 27 21 (C)
2010—Chiefe 22 17 (VC)
2020— Chiefo, 22-17 (NC)
(DC Dto Chiofo F70 Drowns F47)
(RS Pts.—Chiefs 570, Browns 547) (PS Pts.—Chiefs 22, Browns 17)
*AFC Divisional Playoff
CLEVELAND vs. *LAS VEGAS
RS: Raiders lead series, 15-10; PS: Raiders lead series, 2-0
PS: Raiders lead series, 2-0
PS: Raiders lead seles, 2-0 1970—Raiders, 23-20 (0) 1971—Raiders, 34-20 (C) 1973—Browns, 7-3 (O) 1974—Raiders, 40-24 (C) 1975—Raiders, 38-17 (0) 1977—Raiders, 26-10 (C) 1979—Raiders, 19-14 (O) 1980—**Exiders, 14-12 (C)
1971—Raiders, 34-20 (C)
1973—Browns, 7-3 (O)
1974—Raiders, 40-24 (C)
1975—Raiders, 38-17 (O)
1977—Raiders, 26-10 (C)
1979—Raiders, 19-14 (O)
1980—**Raiders 14-12 (C)
1982—***Raiders 27-10 (LA)
1985—Raiders 21-20 (C)
1006 Daidore 27 14 (LA)
1007 Prounc 24.17 (LA)
1907—DIUWIIS, 24-17 (LA)
1992—Browns, 28-16 (LA)
1993—Browns, 19-16 (LA)
2000—Raiders, 36-10 (O)
2003—Browns, 13-7 (C)
2005—Browns, 9-7 (O)
2006—Browns, 24-21 (O)
2007—Raiders, 26-24 (O)
2009—Browns, 23-9 (C)
2011—Raiders, 24-17 (O)
2012—Browns, 20-17 (O)
2014—Browns, 23-13 (C)
1979—Raiders, 19-14 (O) 1980—"Raiders, 14-12 (C) 1980—"Raiders, 14-12 (C) 1982—"Raiders, 27-10 (LA) 1985—Raiders, 27-10 (C) 1986—Raiders, 27-14 (LA) 1987—Browns, 24-17 (LA) 1992—Browns, 28-16 (LA) 1993—Browns, 19-16 (LA) 2000—Raiders, 36-10 (O) 2003—Browns, 13-7 (C) 2005—Browns, 24-21 (O) 2006—Browns, 24-21 (O) 2007—Raiders, 26-24 (O) 2009—Browns, 23-9 (C) 2011—Raiders, 24-17 (O) 2011—Browns, 23-13 (C) 2015—Raiders, 27-20 (C) 2011—Raiders, 27-20 (C) 2011—Raiders, 45-42 (O) CT 2020—Raiders, 16-6 (C)
2018—Raiders, 45-42 (O) OT
2020 Raiders, 45 42 (0) 01
2020—Raiders, 16-6 (C) 2021—Raiders, 16-14 (C)
(RS Pts.—Raiders 544, Browns 462)
(DC Dto Doidoro 41 Drowns 22)
(PS Pts.—Raiders 41, Browns 22)
*Franchise in Los Angeles from 1982-94 and
in Oakland from 1960-81 and from 1995-2019
**AFC Divisional Playoff
***AFC First-Round/Wild Card Playoff
CLEVELAND vs. *L.A. CHARGERS
RS: Charners lead series 10-0-1
1970—Chargers, 27-10 (C)
1972—Browns, 21-17 (SD)
1973—Tie, 16-16 (C)
1974—Chargers, 36-35 (SD)
1976—Browns, 21-17 (C)
1970—Chargers, 27-10 (C) 1972—Browns, 21-17 (SD) 1973—Tie, 16-16 (C) 1974—Chargers, 36-55 (SD) 1976—Browns, 21-17 (C) 1977—Chargers, 37-14 (SD)
3,

```
1981—Chargers, 44-14 (C)
1982—Chargers, 30-13 (C)
1983—Browns, 30-24 (SD) OT
1985—Browns, 21-7 (SD)
1986-Browns, 47-17 (C)
1987—Chargers, 27-24 (SD) OT
1990—Chargers, 24-14 (C)
1991—Browns, 30-24 (SD) OT
1991—Browns, 30-24 (SD) C
1992—Chargers, 14-13 (C)
1995—Chargers, 31-13 (SD)
1999—Chargers, 23-10 (SD)
2001—Browns, 20-16 (C)
2003—Chargers, 26-20 (C)
2004—Chargers, 21-0 (C)
2006—Chargers, 32-25 (SD)
2009—Chargers, 30-23 (C)
2012—Browns, 7-6 (C)
2015-Chargers, 30-27 (SD)
2016-Browns, 20-17 (C)
2017—Chargers, 19-10 (LA)
2018—Chargers, 38-14 (C)
2021—Chargers, 47-42 (LA)
2022—Chargers, 30-28 (C)
(RS Pts.—Chargers 727, Browns 582)
 *Franchise in San Diego from 1961-2016
CLEVELAND vs. *L.A. RAMS
RS: Rams lead series, 12-9;
PS: Browns lead series, 2-1
1950—**Browns, 30-28 (C)
1951—Browns, 38-23 (LA)
**Rams, 24-17 (LA)
1952—Browns, 37-7 (C)
1955—**Browns, 38-14 (LA)
1957—Browns, 45-31 (C)
1958—Browns, 30-27 (LA)
1963-Browns, 20-6 (C)
1965—Rams, 42-7 (LA)
1968-Rams, 24-6 (C)
1973-Rams, 30-17 (LA)
1977-Rams, 9-0 (C)
1978-Browns, 30-19 (C)
1981—Rams, 27-16 (LA)
1984-Rams, 20-17 (LA)
1987—Browns, 30-17 (C)
1990—Rams, 38-23 (C)
1993-Browns, 42-14 (LA)
1999-Rams, 34-3 (StL)
2003-Rams, 26-20 (C)
2007—Browns, 27-20 (StL)
2011—Rams, 13-12 (C)
2015—Rams, 24-6 (StL)
2019—Rams, 20-13 (C)
2019—Rams, 20-13 (C)
(RS Pts.—Rams 471, Browns 439)
(PS Pts.—Browns 85, Rams 66)
  Franchise in St. Louis from 1995-2015
 **NFL Championship
CLEVELAND vs. MIAMI
RS: Dolphins lead series, 10-9;
PS: Dolphins lead series, 2-0
1970—Browns, 28-0 (M)
1972-*Dolphins, 20-14 (M)
1973—Dolphins, 17-9 (C)
1976—Browns, 17-13 (C)
1979—Browns, 30-24 (C) OT
1985-*Dolphins, 24-21 (M)
1986-Browns, 26-16 (C)
1986—Browns, 26-16 (C)
1988—Dolphins, 38-31 (M)
1989—Dolphins, 13-10 (M) OT
1990—Dolphins, 30-13 (C)
1992—Dolphins, 27-23 (C)
1992—Dolphins, 27-23 (C)
1993—Dolphins, 24-14 (C)
2004—Dolphins, 10-7 (M)
2005—Browns, 22-0 (C)
2007—Browns, 41-31 (C)
2010—Browns, 13-10 (M)
2011—Browns, 17-16 (C)
2013—Dolphins, 23-10 (C)
2013—Dolphins, 23-10 (C)
```

2019—Browns, 41-24 (C) 2022—Dolphins, 39-17 (M) (RS Pts.—Browns 393, Dolphins 385) (PS Pts.—Dolphins 44, Browns 35)
2022—Dolphins, 39-17 (M)
(RS Pts.—Browns 393, Dolphins 385)
(PS Pts.—Dolphins 44, Browns 35)
*AFC Divisional Playoff
CLEVELAND vs. MINNESOTA
RS: Vikings lead series, 11-5; PS: Vikings lead series, 1-0
1065 Vikings 27 17 (C)
1965—Vikings, 27-17 (C) 1967—Browns, 14-10 (C) 1969—Vikings, 51-3 (M)
1907—DIUWIIS, 14-10 (C)
*Vikings, 27-7 (M)
"Vikings, 27-7 (M) 1973—Vikings, 26-3 (M) 1975—Vikings, 42-10 (C) 1980—Vikings, 28-23 (M) 1983—Vikings, 27-21 (C) 1986—Browns, 23-20 (M) 1989—Browns, 23-17 (C) OT 1992—Vikings, 17-13 (M) 1995—Vikings, 27-11 (M) 2005—Vikings, 24-12 (M) 2009—Vikings, 34-20 (C) 2013—Browns, 31-27 (M) 2017—Vikings, 33-16 (London) 2021—Browns, 14-7 (M) (RS Pts.—Vikings 417, Browns 254)
1975—Vikings, 20-5 (W)
1975—Vikings, 42-10 (C) 1080—Vikings, 28-23 (M)
1900—Vikings, 20-23 (VI) 1082—Vikings, 27-21 (C)
1986—Browns 23-20 (M)
1989—Browns 23-17 (C) OT
1992_Vikings 17-13 (M)
1995_Vikings 27-11 (M)
2005—Vikings 24-12 (M)
2009—Vikings 34-20 (C)
2013—Browns 31-27 (M)
2017—Vikings 33-16 (London)
2021—Browns 14-7 (M)
(RS Pts.—Vikings 417, Browns 254)
(RS Pts.—Vikings 417, Browns 254) (PS Pts.—Vikings 27, Browns 7)
*NFL Championship
CLEVELAND vs. NEW ENGLAND
RS: Patriots lead series, 14-12;
DC. Browne load carias 1.0
1971—Browns, 27-7 (C)
1974—Browns, 21-14 (NE)
1977—Browns, 30-27 (C) OT
1980—Patriots, 34-17 (NE)
1971—Browns, 27-7 (C) 1974—Browns, 21-14 (NE) 1977—Browns, 30-27 (C) OT 1980—Patriots, 34-17 (NE) 1982—Browns, 10-7 (C) 1983—Browns, 30-0 (NE)
1983—Browns, 30-0 (NE)
1984—Patriots, 17-16 (C) 1985—Browns, 24-20 (C) 1987—Browns, 20-0 (NE) 1991—Browns, 20-0 (NE)
1985—Browns, 24-20 (C)
1987—Browns, 20-10 (NE)
1991—Browns, 20-0 (NE)
1992—Browns, 19-17 (NE) 1993—Patriots, 20-17 (C) 1994—Browns, 13-6 (C)
1993—Patriots, 20-17 (C)
1994—Browns, 13-6 (C)
*Browns, 20-13 (C)
1995—Patriots, 17-14 (NE) 1995—Patriots, 19-7 (C) 2000—Browns, 19-11 (C) 2001—Patriots, 27-16 (NE) 2003—Patriots, 9-3 (NE) 2004—Patriots, 42-15 (C) 2007—Patriots, 34-17 (NE) 2010—Browns, 34-14 (C) 2013—Patriots, 27-26 (NE) 2016—Patriots, 33-13 (C)
1999—Patriots, 19-7 (C)
2000—Browns, 19-11 (C)
2001—Patriots, 27-16 (NE)
2003—Patrioto, 42.15 (C)
2004—PalliolS, 42-15 (C)
2007—Palliols, 34-17 (NE)
2010—DIUWIIS, 34-14 (C) 2012 Datriote 27-26 (NE)
2013—Falliols, 27-20 (NL) 2016 Datriote 22 12 (C)
2016—Patriots, 33-13 (C) 2019—Patriots, 27-13 (NE)
2017—Fathots, 27-13 (NE)
2021—Patriots, 45-7 (NE) 2022—Patriots, 38-15 (C)
(RS Pts.—Patriots 522, Browns 463)
(PS PtsBrowns 20 Patriots 13)
(PS Pts.—Browns 20, Patriots 13)
(PS Pts.—Browns 20, Patriots 13) *AFC Wild Card Playoff
(PS Pts.—Browns 20, Patriots 13) *AFC Wild Card Playoff CLEVELAND vs. NEW ORLEANS
(PS Pts.—Browns 20, Patriots 13) *AFC Wild Card Playoff CLEVELAND vs. NEW ORLEANS
(PS Pts.—Browns 20, Patriots 13)  *AFC Wild Card Playoff CLEVELAND vs. NEW ORLEANS RS: Browns lead series, 13-6 1967—Browns, 42-7 (NO) 1968—Browns 24-10 (ND)
(PS Pts.—Browns 20, Patriots 13)  *AFC Wild Card Playoff CLEVELAND vs. NEW ORLEANS RS: Browns lead series, 13-6 1967—Browns, 42-7 (NO) 1968—Browns 24-10 (ND)
(PS Pts.—Browns 20, Patriots 13)  *AFC Wild Card Playoff CLEVELAND vs. NEW ORLEANS RS: Browns lead series, 13-6 1967—Browns, 42-7 (NO) 1968—Browns 24-10 (ND)
(PS Pts.—Browns 20, Patriots 13)  *AFC Wild Card Playoff CLEVELAND vs. NEW ORLEANS RS: Browns lead series, 13-6 1967—Browns, 42-7 (NO) 1968—Browns 24-10 (ND)
(PS Pts.—Browns 20, Patriots 13)  *AFC Wild Card Playoff CLEVELAND vs. NEW ORLEANS RS: Browns lead series, 13-6 1967—Browns, 42-7 (NO) 1968—Browns 24-10 (ND)
(PS Pts.—Browns 20, Patriots 13)  *AFC Wild Card Playoff CLEVELAND vs. NEW ORLEANS RS: Browns lead series, 13-6 1967—Browns, 42-7 (NO) 1968—Browns, 24-10 (NO) Browns, 35-17 (C) 1969—Browns, 27-17 (NO) 1971—Browns, 21-17 (NO) 1975—Browns, 71-16 (C) 1978—Rrowns, 24-16 (NO)
(PS Pts.—Browns 20, Patriots 13)  *AFC Wild Card Playoff CLEVELAND vs. NEW ORLEANS RS: Browns lead series, 13-6 1967—Browns, 42-7 (NO) 1968—Browns, 24-10 (NO) Browns, 35-17 (C) 1969—Browns, 27-17 (NO) 1971—Browns, 21-17 (NO) 1975—Browns, 71-16 (C) 1978—Rrowns, 24-16 (NO)
(PS Pts.—Browns 20, Patriots 13)  *AFC Wild Card Playoff CLEVELAND vs. NEW ORLEANS RS: Browns lead series, 13-6 1967—Browns, 42-7 (NO) 1968—Browns, 24-10 (NO) Browns, 35-17 (C) 1969—Browns, 27-17 (NO) 1971—Browns, 21-17 (NO) 1975—Browns, 71-16 (C) 1978—Rrowns, 24-16 (NO)
(PS Pts.—Browns 20, Patriots 13)  *AFC Wild Card Playoff CLEVELAND vs. NEW ORLEANS RS: Browns lead series, 13-6 1967—Browns, 42-7 (NO) 1968—Browns, 24-10 (NO) Browns, 35-17 (C) 1969—Browns, 27-17 (NO) 1971—Browns, 21-17 (NO) 1975—Browns, 71-16 (C) 1978—Rrowns, 24-16 (NO)
(PS Pts.—Browns 20, Patriots 13)  *AFC Wild Card Playoff  CLEVELAND vs. NEW ORLEANS  RS: Browns lead series, 13-6  1967—Browns, 24-10 (NO)  Browns, 35-17 (C)  1969—Browns, 27-17 (NO)  1971—Browns, 21-17 (NO)  1975—Browns, 17-16 (C)  1978—Browns, 24-16 (NO)  1981—Browns, 20-17 (C)  1984—Saints, 16-14 (C)  1987—Saints, 28-21 (NO)  1990—Saints, 25-20 (NO)
(PS Pts.—Browns 20, Patriots 13)  *AFC Wild Card Playoff  CLEVELAND vs. NEW ORLEANS  RS: Browns lead series, 13-6  1967—Browns, 24-10 (NO)  Browns, 35-17 (C)  1969—Browns, 27-17 (NO)  1971—Browns, 21-17 (NO)  1975—Browns, 17-16 (C)  1978—Browns, 24-16 (NO)  1981—Browns, 20-17 (C)  1984—Saints, 16-14 (C)  1987—Saints, 28-21 (NO)  1990—Saints, 25-20 (NO)
(PS Pts.—Browns 20, Patriots 13)  *AFC Wild Card Playoff  CLEVELAND vs. NEW ORLEANS  RS: Browns lead series, 13-6  1967—Browns, 24-10 (NO)  Browns, 35-17 (C)  1969—Browns, 27-17 (NO)  1971—Browns, 21-17 (NO)  1975—Browns, 17-16 (C)  1978—Browns, 24-16 (NO)  1981—Browns, 20-17 (C)  1984—Saints, 16-14 (C)  1987—Saints, 28-21 (NO)  1990—Saints, 25-20 (NO)
(PS Pts.—Browns 20, Patriots 13)  *AFC Wild Card Playoff CLEVELAND vs. NEW ORLEANS RS: Browns lead series, 13-6 1967—Browns, 42-7 (NO) 1968—Browns, 24-10 (NO) Browns, 35-17 (C) 1969—Browns, 27-17 (NO) 1971—Browns, 21-17 (NO) 1975—Browns, 71-16 (C) 1978—Rrowns, 24-16 (NO)



2016-Dolphins, 30-24 (M) OT



2010—Browns 30-17 (NO)
2010—Browns, 30-17 (NO) 2014—Browns, 26-24 (C) 2018—Saints, 21-18 (NO) 2022—Saints, 17-10 (C)
2018—Saints, 21-18 (NO)
2022—Saints, 17-10 (C)
(RS Pts.—Browns 425, Saints 328)
CLEVELAND VS. N.Y. GIANTS
RS: Browns lead series, 27-21-2;
PS: Series tied, 1-1
1950—Giants, 6-0 (C)
Giants, 17-13 (NY) *Browns, 8-3 (C)
1951—Browns, 14-13 (C)
Browns, 10-0 (NY)
1952—Giants, 17-9 (C)
Giants, 37-34 (NY)
1953—Browns, 7-0 (NY)
Browns, 62-14 (C)
1954—Browns, 24-14 (C) Browns, 16-7 (NV)
1955—Browns, 24-14 (C)
Tie. 35-35 (NY)
1956—Giants, 21-9 (C)
Browns, 24-7 (NY)
1957—Browns, 6-3 (C) Browns, 34-28 (NY)
Browns, 34-28 (NY)
1958—Giants, 21-17 (C) Giants, 13-10 (NY)
*Giants, 10-10 (NY)
Giants, 48-7 (NY)
1960—Giants, 17-13 (C)
Browns, 48-34 (NY)
1961—Giants, 37-21 (C)
Tie, 7-7 (NY) 1962—Browns, 17-7 (C)
Giants 17-13 (NY)
1962—Browns, 17-7 (C) Giants, 17-13 (NY) 1963—Browns, 35-24 (NY)
Giants, 33-6 (C)
1964—Browns, 42-20 (C)
Browns, 52-20 (NY) 1965—Browns, 38-14 (NY)
1965—Browns, 38-14 (NY)
Browns, 34-21 (C) 1966—Browns, 28-7 (NY)
Browns 49-40 (C.)
1967—Giants, 38-34 (NY)
Browns, 24-14 (C)
1968—Browns, 45-10 (C) 1969—Browns, 28-17 (C) Giants, 27-14 (NY)
1969—Browns, 28-17 (C)
Giants, 27-14 (NY)
1973—DIOWIIS, 12-10 (C)
1985—Browns 35-33 (NY)
1991—Giants, 13-10 (NY)
1994—Giants, 16-13 (C)
2000—Giants, 24-3 (C)
197/—Browns, 21-7 (NY) 1985—Browns, 35-33 (NY) 1991—Giants, 13-10 (NY) 1994—Giants, 16-13 (C) 2000—Giants, 24-3 (C) 2004—Giants, 27-10 (NY) 2008—Browns, 35-14 (C) 2012—Giants, 41-27 (NY) 2016—Giants, 27-13 (C) 2020—Browns, 20-6 (NY) (RS Pts.—Browns, 108, Giants 947)
2008—Browns, 35-14 (C)
2012—Gidilis, 41-27 (NT) 2016—Giants 27-13 (C)
2010—Glaffs, 27-13 (C) 2020—Browns 20-6 (NY)
(RS Pts.—Browns 1,108, Giants 947)
(PS Pts.—Giants 13, Browns 8)
*Conference Playoff
CLEVELAND vs. N.Y. JETS
RS: Series tied, 14-14;
PS: Browns lead series, 1-0
1972—Browns, 26-10 (NY)
1976—Browns, 38-17 (C)
1978—Browns, 37-34 (C) OT
1979—Browns, 25-22 (NY) OT
1980—Browns, 17-14 (C)
1981—JelS, 14-13 (C) 1983—Browns 10-7 (C)
1703—BIOWIIS, 10-7 (C) 1984— lets 24-20 (C)
1985— lets 37-10 (NY)
1986—*Browns, 23-20 (C) 2OT
PS: Browns lead series, 1-0 1970—Browns, 31-21 (C) 1972—Browns, 26-10 (NY) 1976—Browns, 38-17 (C) 1978—Browns, 38-34 (C) OT 1979—Browns, 25-22 (NY) OT 1980—Browns, 17-14 (C) 1981—Jets, 14-13 (C) 1983—Browns, 10-7 (C) 1984—Jets, 24-20 (C) 1985—Jets, 37-10 (NY) 1986—"Browns, 23-20 (C) 20T 1988—Jets, 23-3 (C)

ALL-IIIVIE II
1000 P 20 24 (C)
1989—Browns, 38-24 (C)
1990—Jets, 24-21 (NT) 1001   lots 17 14 (C)
1990—Jets, 24-21 (NY) 1991—Jets, 17-14 (C) 1994—Browns, 27-7 (C)
2002—Browns, 24-21 (NY)
2004—Jets. 10-7 (C)
2004—Jets, 10-7 (C) 2006—Browns, 20-13 (C) 2007—Browns, 24-18 (NY) 2010—Jets, 26-20 (NY) OT
2007—Browns, 24-18 (NY)
2010—Jets, 26-20 (NY) OT
2010—Jets, 24-13 (NY) 2015—Jets, 31-10 (NY) 2016—Jets, 31-28 (C) 2017—Jets, 17-14 (C)
2015—Jets, 31-10 (NY)
2016—Jets, 31-28 (C)
2017—Jets, 17-14 (C)
2018—Browns, 21-17 (C)
2019—Browns, 23-3 (NY)
2018—Browns, 21-17 (C) 2019—Browns, 23-3 (NY) 2020—Jets, 23-16 (NY) 2022—Jets, 31-30 (C)
(DS Dtc - Prowns 500 Lote 560)
(RS Pts.—Browns 580, Jets 560) (PS Pts.—Browns 23, Jets 20)
*AFC Divisional Playoff
CLEVELAND vs. PHILADELPHIA
RS: Browns lead series, 32-17-1
1950—Browns, 35-10 (P)
Browns, 13-7 (C)
1951—Browns, 20-17 (C)
Browns, 24-9 (P)
1952—Browns, 49-7 (P)
Eagles, 28-20 (C)
1953—Browns, 37-13 (C)
Eagles, 42-27 (P) 1954—Eagles, 28-10 (P)
Browns, 6-0 (C)
1955—Browns, 21-17 (C)
Eagles, 33-17 (P)
Eagles, 33-17 (P) 1956—Browns, 16-0 (P)
Browns, 17-14 (C)
1957—Browns 24-7 (C)
Eagles, 17-7 (P)
1958—Browns, 28-14 (C)
Browns, 21-14 (P)
1959—Browns, 28-7 (C)
Browns, 28-21 (P) 1960—Browns, 41-24 (P)
1960—Browns, 41-24 (P) Eagles, 31-29 (C)
1961—Eagles, 27-20 (P)
Browns, 45-24 (C)
1962—Eagles, 35-7 (P)
Tie. 14-14 (C)
1963—Browns, 37-7 (C)
Browns, 23-17 (P)
1964—Browns, 28-20 (P)
Browns, 38-24 (C)
1965—Browns, 35-17 (P)
Browns, 38-34 (C) 1966—Browns, 27-7 (C)
1966—Browns, 27-7 (C) Fagles 33-21 (P)
Eagles, 33-21 (P) 1967—Eagles, 28-24 (P) 1968—Browns, 47-13 (C) 1969—Browns, 47-10 (P)
1968—Browns 47-13 (C)
1972—Browns, 27-17 (P) 1976—Browns, 24-3 (C) 1979—Browns, 24-19 (P) 1982—Eagles, 24-21 (C)
1976—Browns, 24-3 (Č)
1979—Browns, 24-19 (P)
1982—Eagles, 24-21 (C)
1988—Browns, 19-3 (C)
1991—Eagles, 32-30 (C)
1994—Browns, 26-7 (P)
1982—Eagles, 24-21 (C) 1988—Browns, 19-3 (C) 1991—Eagles, 32-30 (C) 1994—Browns, 26-7 (P) 2000—Eagles, 32-31 (C) OT
2004—Eagles, 34-31 (C) UT 2008—Eagles, 30,10 (D)
2004—Eagles, 34-31 (C) OT 2008—Eagles, 30-10 (P) 2012—Eagles, 17-16 (C) 2016—Eagles, 29-10 (P) 2020—Browns, 22-17 (C) (RS Pts.—Browns 1,233, Eagles 947)
2016—Fagles, 29-10 (P)
2020—Browns, 22-17 (C)
(RS Pts.—Browns 1,233, Eagles 947)
CLEVELAND VS. PITTSDUKUN
RS: Steelers lead series, 78-61-1; PS: Steelers lead series, 2-1
PS: Steelers lead series, 2-1
1950—Browns, 30-17 (P)
Browns, 45-7 (C)

И	VS.	TEAM RES
	1951—	-Browns, 17-0 (C)
	1952—	Browns, 28-0 (P) -Browns, 21-20 (P)
	1953—	Browns, 29-28 (C) -Browns, 34-16 (C)
	1954—	Browns, 20-16 (P) -Steelers, 55-27 (P) Browns, 42-7 (C)
	1955—	-Browns, 41-14 (C)
	1956—	Browns, 30-7 (P) -Browns, 14-10 (P)
	1957—	Steelers, 24-16 (C) -Browns, 23-12 (P)
	1958—	Browns, 24-0 (C) -Browns, 45-12 (P)
	1959-	Browns, 27-10 (C) -Steelers, 17-7 (P)
	1960-	Steelers, 21-20 (C) -Browns, 28-20 (C)
	1961–	Steelers, 14-10 (P) -Browns, 30-28 (P)
	1962—	Steelers, 17-13 (C) -Browns, 41-14 (P)
	1963—	Browns, 35-14 (Ć) -Browns, 35-23 (Č)
	1964—	Steelers, 9-7 (P) -Steelers, 23-7 (C)
	1965—	Browns, 30-17 (P) -Browns, 24-19 (C)
	1966-	Browns, 42-21 (P) -Browns, 41-10 (C)
	1967-	Steelers, 16-6 (P) -Browns, 21-10 (C)
	1968–	Browns, 34-14 (P) -Browns, 31-24 (C)
	1969-	Browns, 45-24 (C) Browns, 45-24 (P) -Browns, 42-31 (C)
		Browns, 42-31 (C) Browns, 24-3 (P) -Browns, 15-7 (C)
	1970-	Steelers, 28-9 (P)
	1971–	-Browns, 27-17 (C) Steelers, 26-9 (P)
	1972-	-Browns, 26-24 (C) Steelers, 30-0 (P)
	1973—	-Steelers, 33-6 (P) Browns, 21-16 (C) -Steelers, 20-16 (P)
	1974—	Steelers, 26-16 (C)
	1975—	-Steelers, 42-6 (C) Steelers, 31-17 (P)
	1976—	Steelers, 31-17 (P) -Steelers, 31-14 (P) Browns, 18-16 (C)
	1977—	Browns, 18-16 (C) -Steelers, 28-14 (C) Steelers, 35-31 (P)
	1978–	-Steelers, 15-9 (P) OT Steelers, 34-14 (C)
	1979–	-Steelers, 51-35 (C) Steelers, 33-30 (P) O
	1980—	-Browns, 27-26 (C) Steelers, 16-13 (P)
	1981—	-Steelers, 13-7 (P) Steelers, 32-10 (C)
	1982-	-Browns, 10-9 (C) Steelers, 37-21 (P)
	1983—	-Steelers, 44-17 (P) Browns, 30-17 (C)
	1984–	-Browns, 20-10 (C)
	1985—	Steelers, 23-20 (P) -Browns, 17-7 (C) Steelers, 10-9 (P)
	1986–	Browns, 27-24 (P) Browns, 37-31 (C) OT
	1987—	-Browns, 34-10 (C)
	1988–	Browns, 19-13 (P) -Browns, 23-9 (P) Browns, 27-7 (C)
	1989—	-Browns, 51-0 (P)
		Steelers, 17-7 (C)





1990—Browns, 13-3 (C)
Steelers, 35-0 (P)
1991—Browns, 17-14 (C)
Steelers, 17-10 (P)
1992—Browns, 17-9 (C)
Steelers, 23-13 (P)
1993—Browns, 28-23 (C)
Steelers, 16-9 (P)
1994—Steelers, 17-10 (C) Steelers, 17-7 (P)
Steelers, 17-7 (P)
*Steelers, 29-9 (P)
1995—Steelers, 20-3 (P)
Steelers, 20-17 (C)
1999—Steelers, 43-0 (C)
Prounc 16 15 (D)
Browns, 16-15 (P) 2000—Browns, 23-20 (C)
2000—Browns, 23-20 (C)
Steelers, 22-0 (P)
2001—Steelers, 15-12 (C) OT
Steelers, 28-7 (P)
2002—Steelers, 16-13 (P) OT
Steelers, 23-20 (C)
**Steelers, 36-33 (P) 2003—Browns, 33-13 (P)
Steelers, 13-6 (C)
2004—Steelers, 34-23 (P)
Stoolore 24 10 (C)
Steelers, 24-10 (C)
2005—Steelers, 34-21 (P)
Steelers, 41-0 (C)
2006—Steelers, 24-20 (C)
Steelers, 27-7 (P)
Steelers, 27-7 (P) 2007—Steelers, 34-7 (C)
Steelers, 31-28 (P)
2008—Steelers, 10-6 (C) Steelers, 31-0 (P)
Steelers 31-0 (P)
2009—Steelers, 27-14 (P)
Prowns 13.4 (C)
Browns, 13-6 (C) 2010—Steelers, 28-10 (P)
Steelers, 41-9 (C)
2011—Steelers, 14-3 (P)
Steelers, 13-9 (C)
2012—Browns, 20-14 (C)
Steelers, 24-10 (P)
2013—Steelers, 27-11 (C)
Steelers, 20-7 (P)
2014—Steelers, 30-27 (P)
Browns 31-10 (C)
2015 Stoolors 20.0 (D)
Browns, 31-10 (C) 2015—Steelers, 30-9 (P) Steelers, 38-13 (C)
Steelers, 28-12 (C)
Steelers, 28-12 (C) 2016—Steelers, 24-9 (C)
Steelers, 28-12 (C) 2016—Steelers, 24-9 (C) Steelers, 27-24 (P) OT
Steelers, 28-12 (C) 2016—Steelers, 24-9 (C) Steelers, 27-24 (P) OT 2017—Steelers, 21-18 (C)
Steelers, 28-12 (C) 2016—Steelers, 24-9 (C) Steelers, 27-24 (P) OT 2017—Steelers, 21-18 (C) Steelers, 28-24 (P)
Steelers, 24-12 (C) 2016—Steelers, 24-9 (C) Steelers, 27-24 (P) OT 2017—Steelers, 21-18 (C) Steelers, 28-24 (P) 2018—Tie, 21-21 (C) OT
Steelers, 28-12 (C) 2016—Steelers, 24-9 (C) Steelers, 27-24 (P) OT 2017—Steelers, 21-18 (C) Steelers, 28-24 (P) 2018—Tie, 21-21 (C) OT Steelers, 33-18 (P)
Steelers, 28-12 (C) 2016—Steelers, 24-9 (C) Steelers, 27-24 (P) OT 2017—Steelers, 21-18 (C) Steelers, 28-24 (P) 2018—Tie, 21-21 (C) OT Steelers, 33-18 (P)
Steelers, 24-9 (C) Steelers, 24-9 (C) Steelers, 27-24 (P) OT 2017—Steelers, 21-18 (C) Steelers, 21-18 (C) Steelers, 28-24 (P) 2018—Tie, 21-21 (C) OT Steelers, 33-18 (P) 2019—Browns, 21-7 (C) Steelers, 20-13 (P)
Steelers, 24-9 (C) Steelers, 24-9 (C) Steelers, 27-24 (P) OT 2017—Steelers, 21-18 (C) Steelers, 21-18 (C) Steelers, 28-24 (P) 2018—Tie, 21-21 (C) OT Steelers, 33-18 (P) 2019—Browns, 21-7 (C) Steelers, 20-13 (P)
Steelers, 28-12 (C) Steelers, 24-9 (C) Steelers, 27-24 (P) OT 2017—Steelers, 21-18 (C) Steelers, 22-4 (P) 2018—Tie, 21-21 (C) OT Steelers, 33-18 (P) 2019—Browns, 21-7 (C) Steelers, 20-13 (P) 2020—Steelers, 38-7 (P)
Steelers, 28-12 (C) Steelers, 24-9 (C) Steelers, 27-24 (P) OT 2017—Steelers, 21-18 (C) Steelers, 21-21 (C) OT Steelers, 33-18 (P) 2019—Browns, 21-7 (C) Steelers, 20-13 (P) 2020—Steelers, 38-7 (P) Browns, 24-22 (C)
Steelers, 24-12 (C) Steelers, 24-9 (C) Steelers, 27-24 (P) OT 2017—Steelers, 21-18 (C) Steelers, 28-24 (P) 2018—Tie, 21-21 (C) OT Steelers, 33-18 (P) 2019—Browns, 21-7 (C) Steelers, 20-13 (P) Browns, 24-22 (C) "Browns, 48-37 (P)
Steelers, 28-12 (C) Steelers, 24-9 (C) Steelers, 27-24 (P) OT 2017—Steelers, 27-18 (C) Steelers, 27-18 (C) Steelers, 28-24 (P) 2018—Tie, 21-21 (C) OT Steelers, 33-18 (P) 2019—Browns, 21-7 (C) Steelers, 20-13 (P) 2020—Steelers, 38-7 (P) Browns, 24-22 (C) **Browns, 48-37 (P) 2021—Steelers, 15-10 (C)
Steelers, 28-12 (C) Steelers, 24-9 (C) Steelers, 27-24 (P) OT 2017—Steelers, 21-18 (C) Steelers, 21-18 (C) Steelers, 28-24 (P) 2018—Tie, 21-21 (C) OT Steelers, 33-18 (P) 2019—Browns, 21-7 (C) Steelers, 20-13 (P) 2020—Steelers, 38-7 (P) Browns, 24-22 (C) **Browns, 48-37 (P) 2021—Steelers, 15-10 (C) Steelers, 26-14 (P)
Steelers, 28-12 (C) 2016—Steelers, 24-9 (C) Steelers, 27-24 (P) OT 2017—Steelers, 21-18 (C) Steelers, 28-24 (P) 2018—Tie, 21-21 (C) OT Steelers, 33-18 (P) 2019—Browns, 21-7 (C) Steelers, 20-13 (P) 2020—Steelers, 38-7 (P) Browns, 24-22 (C) "Browns, 48-37 (P) 2021—Steelers, 15-10 (C) Steelers, 26-14 (P) 2022—Browns, 29-17 (C)
Steelers, 28-12 (C) Steelers, 24-9 (C) Steelers, 27-24 (P) OT 2017—Steelers, 27-24 (P) OT 2017—Steelers, 27-18 (C) Steelers, 28-24 (P) 2018—Tie, 21-21 (C) OT Steelers, 33-18 (P) 2019—Browns, 21-7 (C) Steelers, 20-13 (P) 2020—Steelers, 38-7 (P) Browns, 24-22 (C) **Browns, 24-22 (C) **Browns, 24-25 (C) **Browns, 29-17 (C) Steelers, 26-14 (P) 2022—Browns, 29-17 (C) Steelers, 28-14 (P)
Steelers, 28-12 (C)  Steelers, 24-9 (C)  Steelers, 27-24 (P) OT  2017—Steelers, 27-24 (P) OT  2017—Steelers, 21-18 (C)  Steelers, 28-24 (P)  2018—Tie, 21-21 (C) OT  Steelers, 33-18 (P)  2019—Browns, 21-7 (C)  Steelers, 20-13 (P)  2020—Steelers, 38-7 (P)  Browns, 24-22 (C)  "Browns, 24-22 (C)  "Browns, 48-37 (P)  2021—Steelers, 15-10 (C)  Steelers, 26-14 (P)  2022—Browns, 29-17 (C)  Steelers, 28-14 (P)  (RS Pts.—Steelers, 2893, Browns 2,672)
Steelers, 28-12 (C) 2016—Steelers, 24-9 (C) Steelers, 27-24 (P) OT 2017—Steelers, 21-18 (C) Steelers, 21-18 (C) Steelers, 28-24 (P) 2018—Tile, 21-21 (C) OT Steelers, 33-18 (P) 2019—Browns, 21-7 (C) Steelers, 20-13 (P) 2020—Steelers, 38-7 (P) Browns, 24-22 (C) "Browns, 24-22 (C) "Browns, 24-27 (C) Steelers, 26-14 (P) 2021—Steelers, 15-10 (C) Steelers, 26-14 (P) 2022—Browns, 29-17 (C) Steelers, 28-14 (P) (RS Pts.—Steelers 2,893, Browns 2,672) (PS Pts.—Steelers 2,893, Browns 90)
Steelers, 28-12 (C)  Steelers, 24-9 (C)  Steelers, 27-24 (P) OT  2017—Steelers, 27-24 (P) OT  2017—Steelers, 27-18 (C)  Steelers, 28-24 (P)  2018—Tie, 21-21 (C) OT  Steelers, 33-18 (P)  2019—Browns, 21-7 (C)  Steelers, 20-13 (P)  2020—Steelers, 38-7 (P)  Browns, 24-22 (C)  "Browns, 48-37 (P)  2021—Steelers, 15-10 (C)  Steelers, 26-14 (P)  2022—Browns, 29-17 (C)  Steelers, 28-14 (P)  (RS Pts.—Steelers 2,893, Browns 2,672)  (PS Pts.—Steelers 102, Browns 90)  "AFC Divisional Playoff
Steelers, 28-12 (C) Steelers, 24-9 (C) Steelers, 27-24 (P) OT 2017—Steelers, 27-24 (P) OT 2017—Steelers, 27-18 (C) Steelers, 28-24 (P) 2018—Tie, 21-21 (C) OT Steelers, 33-18 (P) 2019—Browns, 21-7 (C) Steelers, 20-13 (P) 2020—Steelers, 38-7 (P) Browns, 24-22 (C) "Browns, 24-22 (C) "Browns, 24-27 (C) Steelers, 18-10 (C) Steelers, 26-14 (P) 2022—Browns, 29-17 (C) Steelers, 28-14 (P) (RS Pts.—Steelers, 28-3, Browns 2,672) (PS Pts.—Steelers 102, Browns 90) "AFC Divisional Playoff" "AFC Wild Card Playoff"
Steelers, 28-12 (C) Steelers, 24-9 (C) Steelers, 27-24 (P) OT 2017—Steelers, 27-24 (P) OT 2017—Steelers, 27-18 (C) Steelers, 28-24 (P) 2018—Tie, 21-21 (C) OT Steelers, 33-18 (P) 2019—Browns, 21-7 (C) Steelers, 20-13 (P) 2020—Steelers, 38-7 (P) Browns, 24-22 (C) "Browns, 24-22 (C) "Browns, 24-27 (C) Steelers, 18-10 (C) Steelers, 26-14 (P) 2022—Browns, 29-17 (C) Steelers, 28-14 (P) (RS Pts.—Steelers, 28-3, Browns 2,672) (PS Pts.—Steelers 102, Browns 90) "AFC Divisional Playoff" "AFC Wild Card Playoff"
Steelers, 28-12 (C)  2016—Steelers, 24-9 (C)  Steelers, 27-24 (P) OT  2017—Steelers, 27-24 (P) OT  2017—Steelers, 21-18 (C)  Steelers, 28-24 (P)  2018—Tie, 21-21 (C) OT  Steelers, 33-18 (P)  2019—Browns, 21-7 (C)  Steelers, 20-13 (P)  2020—Steelers, 38-7 (P)  Browns, 24-22 (C)  "Browns, 24-22 (C)  "Browns, 24-27 (C)  Steelers, 15-10 (C)  Steelers, 26-14 (P)  2022—Browns, 29-17 (C)  Steelers, 28-14 (P)  (RS Pts.—Steelers, 28-3, Browns 2,672)  (PS Pts.—Steelers 102, Browns 90)  "AFC Divisional Playoff  "AFC Wind Card Playoff  CLEVELAND vs. SAN FRANCISCO
Steelers, 28-12 (C)  2016—Steelers, 24-9 (C)  Steelers, 27-24 (P) OT  2017—Steelers, 27-24 (P) OT  2017—Steelers, 21-18 (C)  Steelers, 28-24 (P)  2018—Tie, 21-21 (C) OT  Steelers, 33-18 (P)  2019—Browns, 21-7 (C)  Steelers, 20-13 (P)  2020—Steelers, 38-7 (P)  Browns, 24-22 (C)  "Browns, 24-22 (C)  "Browns, 24-27 (C)  Steelers, 15-10 (C)  Steelers, 26-14 (P)  2022—Browns, 29-17 (C)  Steelers, 28-14 (P)  (RS Pts.—Steelers, 28-3, Browns 2,672)  (PS Pts.—Steelers 102, Browns 90)  "AFC Divisional Playoff  "AFC Wind Card Playoff  CLEVELAND vs. SAN FRANCISCO
Steelers, 28-12 (C)  2016—Steelers, 24-9 (C)  Steelers, 27-24 (P) OT  2017—Steelers, 27-24 (P) OT  2017—Steelers, 21-18 (C)  Steelers, 28-24 (P)  2018—Tie, 21-21 (C) OT  Steelers, 33-18 (P)  2019—Browns, 21-7 (C)  Steelers, 20-13 (P)  2020—Steelers, 38-7 (P)  Browns, 24-22 (C)  "Browns, 24-22 (C)  "Browns, 24-27 (C)  Steelers, 15-10 (C)  Steelers, 26-14 (P)  2022—Browns, 29-17 (C)  Steelers, 28-14 (P)  (RS Pts.—Steelers, 28-3, Browns 2,672)  (PS Pts.—Steelers 102, Browns 90)  "AFC Divisional Playoff  "AFC Wind Card Playoff  CLEVELAND vs. SAN FRANCISCO
Steelers, 28-12 (C)  2016—Steelers, 24-9 (C)  Steelers, 27-24 (P) OT  2017—Steelers, 27-24 (P) OT  2017—Steelers, 21-18 (C)  Steelers, 28-24 (P)  2018—Tie, 21-21 (C) OT  Steelers, 33-18 (P)  2019—Browns, 21-7 (C)  Steelers, 20-13 (P)  2020—Steelers, 38-7 (P)  Browns, 24-22 (C)  "Browns, 24-22 (C)  "Browns, 24-27 (C)  Steelers, 15-10 (C)  Steelers, 26-14 (P)  2022—Browns, 29-17 (C)  Steelers, 28-14 (P)  (RS Pts.—Steelers, 28-3, Browns 2,672)  (PS Pts.—Steelers 102, Browns 90)  "AFC Divisional Playoff  "AFC Wind Card Playoff  CLEVELAND vs. SAN FRANCISCO
Steelers, 28-12 (C)  2016—Steelers, 24-9 (C)  Steelers, 27-24 (P) OT  2017—Steelers, 27-24 (P) OT  2017—Steelers, 21-18 (C)  Steelers, 28-24 (P)  2018—Tie, 21-21 (C) OT  Steelers, 33-18 (P)  2019—Browns, 21-7 (C)  Steelers, 20-13 (P)  2020—Steelers, 38-7 (P)  Browns, 24-22 (C)  "Browns, 24-22 (C)  "Browns, 24-27 (C)  Steelers, 15-10 (C)  Steelers, 26-14 (P)  2022—Browns, 29-17 (C)  Steelers, 28-14 (P)  (RS Pts.—Steelers, 28-3, Browns 2,672)  (PS Pts.—Steelers 102, Browns 90)  "AFC Divisional Playoff  "AFC Wind Card Playoff  CLEVELAND vs. SAN FRANCISCO
Steelers, 28-12 (C)  2016—Steelers, 24-9 (C)  Steelers, 27-24 (P) OT  2017—Steelers, 27-24 (P) OT  2017—Steelers, 21-18 (C)  Steelers, 28-24 (P)  2018—Tie, 21-21 (C) OT  Steelers, 33-18 (P)  2019—Browns, 21-7 (C)  Steelers, 20-13 (P)  2020—Steelers, 38-7 (P)  Browns, 24-22 (C)  "Browns, 24-22 (C)  "Browns, 24-27 (C)  Steelers, 15-10 (C)  Steelers, 26-14 (P)  2022—Browns, 29-17 (C)  Steelers, 28-14 (P)  (RS Pts.—Steelers, 28-3, Browns 2,672)  (PS Pts.—Steelers 102, Browns 90)  "AFC Divisional Playoff  "AFC Wind Card Playoff  CLEVELAND vs. SAN FRANCISCO
Steelers, 28-12 (C)  2016—Steelers, 24-9 (C)  Steelers, 27-24 (P) OT  2017—Steelers, 27-24 (P) OT  2017—Steelers, 21-18 (C)  Steelers, 28-24 (P)  2018—Tie, 21-21 (C) OT  Steelers, 33-18 (P)  2019—Browns, 21-7 (C)  Steelers, 20-13 (P)  2020—Steelers, 38-7 (P)  Browns, 24-22 (C)  "Browns, 24-22 (C)  "Browns, 24-27 (C)  Steelers, 15-10 (C)  Steelers, 26-14 (P)  2022—Browns, 29-17 (C)  Steelers, 28-14 (P)  (RS Pts.—Steelers, 28-3, Browns 2,672)  (PS Pts.—Steelers 102, Browns 90)  "AFC Divisional Playoff  "AFC Wind Card Playoff  CLEVELAND vs. SAN FRANCISCO
Steelers, 28-12 (C)  2016—Steelers, 24-9 (C)  Steelers, 27-24 (P) OT  2017—Steelers, 27-24 (P) OT  2017—Steelers, 21-18 (C)  Steelers, 28-24 (P)  2018—Tie, 21-21 (C) OT  Steelers, 33-18 (P)  2019—Browns, 21-7 (C)  Steelers, 20-13 (P)  2020—Steelers, 38-7 (P)  Browns, 24-22 (C)  "Browns, 24-22 (C)  "Browns, 24-27 (C)  Steelers, 15-10 (C)  Steelers, 26-14 (P)  2022—Browns, 29-17 (C)  Steelers, 28-14 (P)  (RS Pts.—Steelers, 28-3, Browns 2,672)  (PS Pts.—Steelers 102, Browns 90)  "AFC Divisional Playoff  "AFC Wind Card Playoff  CLEVELAND vs. SAN FRANCISCO
Steelers, 28-12 (C)  2016—Steelers, 24-9 (C)  Steelers, 27-24 (P) OT  2017—Steelers, 27-24 (P) OT  2017—Steelers, 21-18 (C)  Steelers, 28-24 (P)  2018—Tie, 21-21 (C) OT  Steelers, 33-18 (P)  2019—Browns, 21-7 (C)  Steelers, 20-13 (P)  2020—Steelers, 38-7 (P)  Browns, 24-22 (C)  "Browns, 24-22 (C)  "Browns, 24-27 (C)  Steelers, 15-10 (C)  Steelers, 26-14 (P)  2022—Browns, 29-17 (C)  Steelers, 28-14 (P)  (RS Pts.—Steelers, 28-3, Browns 2,672)  (PS Pts.—Steelers 102, Browns 90)  "AFC Divisional Playoff  "AFC Wind Card Playoff  CLEVELAND vs. SAN FRANCISCO
Steelers, 28-12 (C)  2016—Steelers, 24-9 (C)  Steelers, 27-24 (P) OT  2017—Steelers, 27-24 (P) OT  2017—Steelers, 21-18 (C)  Steelers, 28-24 (P)  2018—Tie, 21-21 (C) OT  Steelers, 33-18 (P)  2019—Browns, 21-7 (C)  Steelers, 20-13 (P)  2020—Steelers, 38-7 (P)  Browns, 24-22 (C)  "Browns, 24-22 (C)  "Browns, 24-27 (C)  Steelers, 15-10 (C)  Steelers, 26-14 (P)  2022—Browns, 29-17 (C)  Steelers, 28-14 (P)  (RS Pts.—Steelers, 28-3, Browns 2,672)  (PS Pts.—Steelers 102, Browns 90)  "AFC Divisional Playoff  "AFC Wind Card Playoff  CLEVELAND vs. SAN FRANCISCO
Steelers, 28-12 (C) Steelers, 24-9 (C) Steelers, 27-24 (P) OT 2017—Steelers, 27-24 (P) OT 2017—Steelers, 27-18 (C) Steelers, 28-24 (P) 2018—Tie, 21-21 (C) OT Steelers, 33-18 (P) 2019—Browns, 21-7 (C) Steelers, 20-13 (P) 2020—Steelers, 38-7 (P) Browns, 24-22 (C) "Browns, 24-22 (C) "Browns, 24-27 (C) Steelers, 18-10 (C) Steelers, 26-14 (P) 2022—Browns, 29-17 (C) Steelers, 28-14 (P) (RS Pts.—Steelers, 28-3, Browns 2,672) (PS Pts.—Steelers 102, Browns 90) "AFC Divisional Playoff" "AFC Wild Card Playoff"

4070 D 047 (0)
1978—Browns, 24-7 (C) 1981—Browns, 15-12 (SF) 1984—49ers, 41-7 (C)
1981—Browns, 15-12 (SF)
1984—49ers 41-7 (C)
1987—49ers, 38-24 (SF) 1990—49ers, 20-17 (SF)
1000 40 20 17 (CF)
1990—49ers, 20-17 (SF)
1993—Browns, 23-13 (C) 2003—Browns, 13-12 (SF) 2007—Browns, 20-7 (C) 2011—49ers, 20-10 (SF)
2003—Browns, 13-12 (SF)
2007—Browns 20-7 (C)
2007 BIOWIIS, 20 7 (O)
2011—49615, 20-10 (3F)
2015—Browns, 24-10 (Ć) 2019—49ers, 31-3 (SF)
2019—49ers, 31-3 (SF)
(RS Pts.—Browns 389, 49ers 359)
CLEVELAND vs. SEATTLE
RS: Seahawks lead series, 13-6
1977—Seahawks, 20-19 (S)
1978—Seahawks, 47-24 (S)
1977—Seahawks, 20-19 (S) 1978—Seahawks, 47-24 (S) 1979—Seahawks, 29-24 (C) 1980—Browns, 27-3 (S)
1000 Proums 27.2 (C)
1980—BIOWIIS, 27-3 (S)
1981—Seallawks, 42-21 (S)
1982—Browns 21-7 (S)
1983—Seahawks 24-9 (C)
1084_Soahawks 33.0 (S)
1983—Seahawks, 24-9 (C) 1984—Seahawks, 33-0 (S) 1985—Seahawks, 31-13 (S) 1988—Seahawks, 16-10 (C)
1985—Seanawks, 31-13 (S)
1988—Seahawks, 16-10 (C)
1989—Browns, 17-7 (S) 1993—Seahawks, 22-5 (S)
1993—Seahawks, 22-5 (S)
1004 Prowns 25.0 (C)
1774—DIOWIIS, 33-7 (C)
2001—Seanawks, 9-6 (C)
2003—Seahawks, 34-7 (S)
2007—Browns, 33-30 (C) OT
1993—Seafladws, 22-5 (S) 1994—Browns, 35-9 (C) 2001—Seahawks, 9-6 (C) 2003—Seahawks, 34-7 (S) 2007—Browns, 33-30 (C) OT 2011—Browns, 6-3 (C) 2015—Seahawks, 30-13 (S) 2019—Seahawks, 32-28 (C)
2015 Soahawks 20 12 (S)
2010—3edilawks, 30-13 (3)
2019—Seanawks, 32-28 (C)
(RS Pts.—Seahawks 428, Browns 318)
CLEVELAND vs. TAMPA BAY
RS: Browns lead series, 7-4
1076 Prowns 24.7 (TP)
1000 D 24 27 (TD)
1980—Browns, 34-27 (1B)
1983—Browns, 20-0 (C)
1983—Browns, 20-0 (C) 1989—Browns, 42-31 (TB)
1976—Browns, 24-7 (TB) 1980—Browns, 34-27 (TB) 1983—Browns, 20-0 (C) 1989—Browns, 42-31 (TB) 1995—Browns, 22-6 (C)
1983—Browns, 20-0 (C) 1989—Browns, 42-31 (TB) 1995—Browns, 22-6 (C)
2002—Buccaneers 17-3 (TB)
2002—Buccaneers 17-3 (TB)
2002—Buccaneers 17-3 (TB) 2006—Buccaneers, 22-7 (C) 2010—Buccaneers, 17-14 (TB)
2002—Buccaneers 17-3 (TB) 2006—Buccaneers, 22-7 (C) 2010—Buccaneers, 17-14 (TB)
2002—Buccaneers 17-3 (TB) 2006—Buccaneers, 22-7 (C) 2010—Buccaneers, 17-14 (TB) 2014—Browns, 22-17 (C)
2002—Buccaneers 17-3 (TB) 2006—Buccaneers, 22-7 (C) 2010—Buccaneers, 17-14 (TB) 2014—Browns, 22-17 (C)
1993—Blowin, 22-0 (c) 2002—Buccaneers 17-3 (TB) 2006—Buccaneers, 22-7 (c) 2010—Buccaneers, 17-14 (TB) 2014—Browns, 22-17 (c) 2018—Buccaneers, 26-23 (TB) OT 2022—Browns, 23-17 (C) OT
1993—Blowin, 22-0 (c) 2002—Buccaneers 17-3 (TB) 2006—Buccaneers, 22-7 (c) 2010—Buccaneers, 17-14 (TB) 2014—Browns, 22-17 (c) 2018—Buccaneers, 26-23 (TB) OT 2022—Browns, 23-17 (C) OT
1993—Blowin, 22-0 (c) 2002—Buccaneers 17-3 (TB) 2006—Buccaneers, 22-7 (c) 2010—Buccaneers, 17-14 (TB) 2014—Browns, 22-17 (c) 2018—Buccaneers, 26-23 (TB) OT 2022—Browns, 23-17 (C) OT
1993—Blowin, 24-6 (c) 2002—Buccaneers 17-3 (TB) 2006—Buccaneers, 22-7 (c) 2010—Buccaneers, 17-14 (TB) 2014—Browns, 22-17 (c) 2018—Buccaneers, 26-23 (TB) OT 2022—Browns, 23-17 (C) OT (RS Pts.—Browns 234, Buccaneers 187) CLEVELAND vs. 'TENNESSEE
1993—Blowin, 24-0 (L) 2002—Buccaneers 17-3 (TB) 2006—Buccaneers, 22-7 (C) 2010—Buccaneers, 17-14 (TB) 2014—Browns, 22-17 (C) 2018—Buccaneers, 26-23 (TB) OT 2022—Browns, 23-17 (C) OT (RS Pts.—Browns 234, Buccaneers 187) CLEVELAND vs. *TENNESSEE RS: Browns lead series, 36-31;
1993—Blowin, 22-0 (L) 2002—Buccaneers 17-3 (TB) 2006—Buccaneers, 17-14 (TB) 2014—Browns, 22-17 (C) 2018—Buccaneers, 26-23 (TB) OT 2022—Browns, 23-17 (C) OT (RS Pts.—Browns 234, Buccaneers 187) CLEVELAND vs. "TENNESSEE RS: Browns lead series, 36-31; PS: Titans lead series, 1-0
1993—Blowin, 22-6 (c) 2002—Buccaneers 17-3 (TB) 2006—Buccaneers, 22-7 (c) 2010—Buccaneers, 17-14 (TB) 2014—Browns, 22-17 (C) 2018—Buccaneers, 26-23 (TB) OT 2022—Browns, 23-17 (C) OT (RS Pts.—Browns 234, Buccaneers 187) CLEVELAND vs. "TENNESSEE RS: Browns lead series, 36-31; PS: Titans lead series, 1-0 1970—Browns, 28-14 (C)
1993—Blowin, 22-6 (c) 2002—Buccaneers 17-3 (TB) 2006—Buccaneers, 22-7 (c) 2010—Buccaneers, 17-14 (TB) 2014—Browns, 22-17 (C) 2018—Buccaneers, 26-23 (TB) OT 2022—Browns, 23-17 (C) OT (RS Pts.—Browns 234, Buccaneers 187) CLEVELAND vs. "TENNESSEE RS: Browns lead series, 36-31; PS: Titans lead series, 1-0 1970—Browns, 28-14 (C)
1993—Blowin, 22-0 (L) 2002—Buccaneers 17-3 (TB) 2006—Buccaneers, 17-14 (TB) 2014—Browns, 22-17 (C) 2018—Buccaneers, 26-23 (TB) OT 2022—Browns, 23-17 (C) OT (RS PIS.—Browns 234, Buccaneers 187) CLEVELAND vs. *TENNESSEE RS: Browns lead series, 36-31; PS: Titans lead series, 1-0 1970—Browns, 28-14 (C) Browns, 21-10 (H) 1971—Browns, 31-0 (C)
1993—Blowin, 22-0 (L) 2002—Buccaneers 17-3 (TB) 2006—Buccaneers, 17-14 (TB) 2014—Browns, 22-17 (C) 2018—Buccaneers, 26-23 (TB) OT 2022—Browns, 23-17 (C) OT (RS PIS.—Browns 234, Buccaneers 187) CLEVELAND vs. *TENNESSEE RS: Browns lead series, 36-31; PS: Titans lead series, 1-0 1970—Browns, 28-14 (C) Browns, 21-10 (H) 1971—Browns, 31-0 (C)
1993—Blowin, 22-0 (L) 2002—Buccaneers 17-3 (TB) 2006—Buccaneers, 17-14 (TB) 2014—Browns, 22-17 (C) 2018—Buccaneers, 26-23 (TB) OT 2022—Browns, 23-17 (C) OT (RS PIS.—Browns 234, Buccaneers 187) CLEVELAND vs. *TENNESSEE RS: Browns lead series, 36-31; PS: Titans lead series, 1-0 1970—Browns, 28-14 (C) Browns, 21-10 (H) 1971—Browns, 31-0 (C)
1973—Blowin, 22-0 (c) 2002—Buccaneers 17-3 (TB) 2006—Buccaneers, 17-14 (TB) 2014—Browns, 22-17 (c) 2018—Buccaneers, 17-14 (TB) 2014—Browns, 22-17 (C) 2018—Buccaneers, 26-23 (TB) OT 2022—Browns, 23-17 (C) OT (RS Pts.—Browns 234, Buccaneers 187) CLEVELAND vs. "TENNESSEE RS: Browns lead series, 36-31; PS: Tilans lead series, 1-0 1970—Browns, 28-14 (C) Browns, 21-10 (H) 1971—Browns, 37-24 (H) 1972—Browns, 23-17 (H)
1973—Blowin, 2-2-0 (c) 2002—Buccaneers 17-3 (TB) 2006—Buccaneers, 22-7 (C) 2010—Buccaneers, 17-14 (TB) 2014—Browns, 22-17 (C) 2018—Buccaneers, 26-23 (TB) OT 2022—Browns, 23-17 (C) OT (RS PIS.—Browns, 28-14 (C) Browns, 21-10 (H) 1971—Browns, 21-10 (H) 1971—Browns, 23-17 (H) Browns, 20-10 (C)
1973—Blowin, 22-0 (c) 2002—Buccaneers 17-3 (TB) 2006—Buccaneers, 17-14 (TB) 2014—Browns, 22-17 (c) 2018—Buccaneers, 17-14 (TB) 2014—Browns, 22-17 (c) 2018—Buccaneers, 26-23 (TB) OT 2022—Browns, 23-17 (c) OT (RS Pts.—Browns 234, Buccaneers 187) CLEVELAND vs. "TENNESSEE RS: Browns lead series, 36-31; PS: Titans lead series, 1-0 1970—Browns, 28-14 (c) Browns, 21-10 (H) 1971—Browns, 37-24 (H) 1972—Browns, 23-17 (H) Browns, 20-0 (C)
1973—Blowin, 22-0 (c) 2002—Buccaneers 17-3 (TB) 2006—Buccaneers, 17-14 (TB) 2014—Browns, 22-17 (c) 2018—Buccaneers, 17-14 (TB) 2014—Browns, 22-17 (c) 2018—Buccaneers, 26-23 (TB) OT 2022—Browns, 23-17 (c) OT (RS Pts.—Browns 234, Buccaneers 187) CLEVELAND vs. "TENNESSEE RS: Browns lead series, 36-31; PS: Titans lead series, 1-0 1970—Browns, 28-14 (c) Browns, 21-10 (H) 1971—Browns, 37-24 (H) 1972—Browns, 23-17 (H) Browns, 20-0 (C)
1973—Blowin, 22-0 (c) 2002—Buccaneers 17-3 (TB) 2006—Buccaneers, 17-14 (TB) 2014—Browns, 22-17 (c) 2018—Buccaneers, 17-14 (TB) 2014—Browns, 22-17 (c) 2018—Buccaneers, 26-23 (TB) OT 2022—Browns, 23-17 (c) OT (RS Pts.—Browns 234, Buccaneers 187) CLEVELAND vs. "TENNESSEE RS: Browns lead series, 36-31; PS: Titans lead series, 1-0 1970—Browns, 28-14 (c) Browns, 21-10 (H) 1971—Browns, 37-24 (H) 1972—Browns, 23-17 (H) Browns, 20-0 (C)
1973—Blowin, 22-0 (c) 2002—Buccaneers 17-3 (TB) 2006—Buccaneers, 17-14 (TB) 2014—Browns, 22-17 (c) 2018—Buccaneers, 17-14 (TB) 2014—Browns, 22-17 (c) 2018—Buccaneers, 26-23 (TB) OT 2022—Browns, 23-17 (c) OT (RS Pts.—Browns 234, Buccaneers 187) CLEVELAND vs. "TENNESSEE RS: Browns lead series, 36-31; PS: Titans lead series, 1-0 1970—Browns, 28-14 (c) Browns, 21-10 (H) 1971—Browns, 37-24 (H) 1972—Browns, 23-17 (H) Browns, 20-0 (C)
1973—Blowin, 2-2-0 (c) 2002—Buccaneers 17-3 (TB) 2006—Buccaneers, 22-7 (C) 2010—Buccaneers, 17-14 (TB) 2014—Browns, 22-17 (C) 2018—Buccaneers, 26-23 (TB) OT 2022—Browns, 23-17 (C) OT (RS Pis.—Browns 234, Buccaneers 187) CLEVELAND vs. *TENNESSEE RS: Browns lead series, 36-31; PS: Titans lead series, 1-0 1970—Browns, 28-14 (C) Browns, 21-10 (H) 1971—Browns, 31-0 (C) Browns, 37-24 (H) 1972—Browns, 23-17 (H) Browns, 20-1 (C) 1973—Browns, 42-13 (C) Browns, 23-13 (H) 1974—Browns, 20-7 (C) Oilers, 28-24 (H)
1973—Blowin, 22-0 (c) 2002—Buccaneers 17-3 (TB) 2006—Buccaneers, 17-14 (TB) 2014—Browns, 22-17 (C) 2018—Buccaneers, 17-14 (TB) 2014—Browns, 22-17 (C) 2018—Buccaneers, 26-23 (TB) OT 2022—Browns, 23-17 (C) OT (RS Pts.—Browns 234, Buccaneers 187) CLEVELAND vs. 'TENNESSEE RS: Browns lead series, 36-31; PS: Titans lead series, 1-0 1970—Browns, 21-10 (H) 1971—Browns, 21-10 (H) 1971—Browns, 31-0 (C) Browns, 37-24 (H) 1972—Browns, 23-17 (H) Browns, 20-0 (C) 1973—Browns, 24-13 (C) Browns, 23-13 (H) 1974—Browns, 20-7 (C) Oilers, 28-24 (H) 1975—Oilers, 40-10 (C)
1973—Blowin, 22-6 (c) 2002—Buccaneers 17-3 (TB) 2006—Buccaneers, 17-14 (TB) 2014—Browns, 22-17 (C) 2018—Buccaneers, 17-14 (TB) 2014—Browns, 22-17 (C) 2018—Buccaneers, 26-23 (TB) OT 2022—Browns, 23-17 (C) OT (RS Pts.—Browns 234, Buccaneers 187) CLEVELAND vs. "TENNESSEE RS: Browns lead series, 36-31; PS: Tilans lead series, 1-0 1970—Browns, 28-14 (C) Browns, 21-10 (H) 1971—Browns, 23-17 (H) 1972—Browns, 23-17 (H) 1973—Browns, 23-17 (H) 1973—Browns, 23-13 (H) 1974—Browns, 20-7 (C) Ollers, 28-24 (H) 1975—Oilers, 40-10 (C) Ollers, 21-10 (H)
1973—Blowin, 22-0 (c) 2002—Buccaneers 17-3 (TB) 2006—Buccaneers, 17-14 (TB) 2014—Browns, 22-17 (C) 2018—Buccaneers, 17-14 (TB) 2014—Browns, 22-17 (C) 2018—Buccaneers, 26-23 (TB) OT 2022—Browns, 23-17 (C) OT (RS Pts.—Browns 234, Buccaneers 187) CLEVELAND vs. 'TENNESSEE RS: Browns lead series, 36-31; PS: Titans lead series, 1-0 1970—Browns, 21-10 (H) 1971—Browns, 21-10 (H) 1971—Browns, 31-0 (C) Browns, 37-24 (H) 1972—Browns, 23-17 (H) Browns, 20-0 (C) 1973—Browns, 24-13 (C) Browns, 23-13 (H) 1974—Browns, 20-7 (C) Oilers, 28-24 (H) 1975—Oilers, 40-10 (C)

1984—Browns, 27-10 (C)
Browns, 27-20 (H) 1985—Browns, 21-6 (H)
Browns, 28-21 (C) 1986—Browns, 23-20 (H) Browns, 13-10 (C) OT
1987—Oilers, 15-10 (C) '
Browns, 40-7 (H) 1988—Oilers, 24-17 (H) Browns, 28-23 (C)
**Oilers, 24-23 (C)
Browns, 24-20 (H)
1990—Oilers, 35-23 (C) Oilers, 58-14 (H)
1991—Oilers, 28-24 (H) Oilers, 17-14 (C)
1992—Browns, 24-14 (H) Oilers, 17-14 (C)
1993—Oilers, 27-20 (C) Oilers, 19-17 (H)
1994—Browns, 11-8 (H) Browns, 34-10 (C)
Browns, 34-10 (c) 1995—Browns, 14-7 (H) Oilers, 37-10 (C) 1999—Titans, 26-9 (T)
11(d115, 33-21 (G)
2000—Titans, 24-10 (T) Titans, 24-0 (C) 2001—Titans, 31-15 (C)
Browns, 41-38 (T)
2002—Browns, 31-28 (T) OT 2005—Browns, 20-14 (C)
2008—Titans, 28-9 (T) 2011—Titans, 31-13 (C)
2011—11lans, 31-13 (C) 2014—Browns 20-28 (T)
2015—Browns, 28-14 (C) 2016—Titans, 28-26 (T) 2017—Titans, 12-9 (C) OT 2019—Titans, 43-13 (C)
2016—11taris, 28-26 (1) 2017—Titans, 12-9 (C) OT
2019—Titans, 43-13 (Ć) 2020—Browns, 41-35 (T)
(RS Pts.—Titans 1,344, Browns 1,341)
(RS Pts.—Titans 1,344, Browns 1,341) (PS Pts.—Titans 24, Browns 23)
*Franchise in Houston prior to 1997; known as Oilers prior to 1999
**AFC Wild Card Playoff
CLEVELAND vs. *WASHINGTON RS: Browns lead series, 35-12-1
1950—Browns, 20-14 (C)
Browns, 45-21 (W) 1951—Browns, 45-0 (C)
1952_Rrowns 19-15 ((*)
Browns, 48-24 (W) 1953—Browns, 30-14 (W)
Browns, 27-3 (C) 1954—Browns, 62-3 (C)
Browns, 34-14 (W) 1955—Redskins, 27-17 (C)
Browns, 24-14 (W) 1956—Redskins, 20-9 (W)
Redskins, 20-17 (C) 1957—Browns, 21-17 (C)
1ie, 30-30 (W) 1958—Browns, 20-10 (W)
Browns, 21-14 (C) 1959—Browns, 34-7 (C)
Browns, 31-17 (W)
1960—Browns, 31-10 (W) Browns, 27-16 (C) 1961—Browns, 31-7 (C)
Browns, 17-6 (W) 1962—Redskins, 17-16 (C)
Redskins, 17-9 (W) 1963—Browns, 37-14 (C)
Browns, 27-20 (W) 1964—Browns, 27-13 (W)
Browns, 34-24 (Ć) 1965—Browns, 17-7 (W)



1976—Browns, 21-7 (H)
Browns, 21-7 (H)
Browns, 13-10 (C)
1977—Browns, 24-23 (H)
Oilers, 19-15 (C)
1978—Oilers, 16-13 (C)
Oilers, 14-10 (H)
1979—Oilers, 31-10 (H)
Browns, 14-7 (C)
1980—Oilers, 16-7 (C)
Browns, 17-14 (H)
1981—Oilers, 9-3 (C)
Oilers, 17-13 (H)
1982—Browns, 20-14 (H)
1983—Browns, 25-19 (C) OT
Oilers, 34-27 (H)



Browns, 24-16 (C) -Browns, 38-14 (W) Browns, 14-3 (C) 1967—Browns, 42-37 (C) 1968-Browns, 24-21 (W) 1969—Browns, 27-23 (C) 1971—Browns, 20-13 (W) 1975—Redskins, 23-7 (C) 1979—Redskins, 13-9 (C) 1985—Redskins, 14-7 (C) 1988—Browns, 17-13 (W) 1991—Redskins, 42-17 (W) 2004—Browns, 17-13 (C) 2008—Redskins, 14-11 (W) 2012—Redskins, 38-21 (C) 2016—Redskins, 31-20 (W) 2020—Browns, 34-20 (C) 2022—Browns, 24-10 (W) (RS Pts.—Browns 1,200, Commanders 793) \*Franchise known as Redskins prior to 2020; Washington Football Team prior to 2022 DALLAS vs. ARIZONA

RS: Cowboys lead series, 56-33-1; PS: Cardinals lead series, 1-0; See Arizona vs. Dallas

DALLAS vs. ATLANTA

RS: Cowboys lead series, 17-11; PS: Cowboys lead series, 2-0; See Atlanta vs. Dallas

DALLAS vs. BALTIMORE RS: Ravens lead series, 5-1; See Baltimore vs. Dallas

DALLAS vs. BUFFALO

RS: Cowboys lead series, 6-5; PS: Cowboys lead series, 2-0; See Buffalo vs. Dallas DALLAS vs. CAROLINA

RS: Cowboys lead series, 10-3; PS: Panthers lead series, 2-0; See Carolina vs. Dallas

DALLAS vs. CHICAGO RS: Cowboys lead series, 14-12; PS: Cowboys lead series, 2-0;

See Chicago vs. Dallas DALLAS vs. CINCINNATI

RS: Cowboys lead series, 10-4; See Cincinnati vs. Dallas

DALLAS vs. CLEVELAND

RS: Browns lead series, 16-13; PS: Browns lead series, 2-1; See Cleveland vs. Dallas

DALLAS vs. DENVER

RS: Broncos lead series, 9-4:

RS: Broncos lead series, 9-4; PS: Cowboys lead series, 1-0 1973—Cowboys, 22-10 (Den) 1977—Cowboys, 24-6 (Dal) \*Cowboys, 27-10 (New Orleans) 1980—Broncos, 41-20 (Den) 1986—Broncos, 29-14 (Den)

1992—Cowboys, 31-27 (Den) 1995—Cowboys, 31-21 (Dal) 1998—Broncos, 42-23 (Den) 2001—Broncos, 26-24 (Dal)

2005—Broncos, 24-21 (Dal) OT 2009—Broncos, 17-10 (Den)

2013—Broncos, 51-48 (Dal) 2017—Broncos, 42-17 (Den) 2021—Broncos, 30-16 (Dal)

(RS Pts.—Broncos 366, Cowboys 291) (PS Pts.—Cowboys 27, Broncos 10)

Super Bowl XII

DALLAS vs. DETROIT RS: Cowboys lead series, 16-11; PS: Cowboys lead series, 2-1 1960—Lions, 23-14 (Det)

1963—Cowboys, 17-14 (Dal) 1968—Cowboys, 59-13 (Dal)

1970<u>-\*Cowboys, 5-0 (Dal)</u>

1972—Cowboys, 28-24 (Dal) 1975—Cowboys, 36-10 (Det)

1977—Cowboys, 37-0 (Dal) 1981—Lions, 27-24 (Det)

1985-Lions, 26-21 (Det)

1986—Cowboys, 31-7 (Det) 1987—Lions, 27-17 (Det) 1991—Lions, 34-10 (Det)

\*Lions, 38-6 (Det) LIOTIS, 30-0 (DET) 1992—Cowboys, 37-3 (Det) 1994—Lions, 20-17 (Dal) OT 2001—Lions, 15-10 (Det) 2002—Lions, 9-7 (Det) 2003—Cowboys, 38-7 (Det)

2004—Cowboys, 31-21 (Dal) 2005—Cowboys, 20-7 (Dal) 2006—Lions, 39-31 (Dal)

2007—Cowboys, 28-27 (Det) 2010—Cowboys, 35-19 (Dal) 2011—Lions, 34-30 (Dal)

2013—Lions, 31-30 (Det)

2014—\*\*Cowboys, 24-20 (Dal) 2016—Cowboys, 42-21 (Dal) 2018—Cowboys, 26-24 (Dal) 2019—Cowboys, 35-27 (Det)

2022—Cowboys, 24-6 (Dal) (RS Pts.—Cowboys 735, Lions 515)

(PS Pts.—Lions 58, Cowboys 35) \*NFC Divisional Playoff

\*\*NFC Wild Card Playoff DALLAS vs. GREEN BAY

RS: Packers lead series, 17-13;

PS: Series field series, 1 PS: Series field, 4-4 1960—Packers, 41-7 (GB) 1964—Packers, 45-21 (D) 1965—Packers, 13-3 (Mil)

1966—\*Packers, 34-27 (D) 1967—\*Packers, 21-17 (GB) 1968—Packers, 28-17 (D)

1970—Cowboys, 16-3 (D) 1972—Packers, 16-13 (Mil) 1975—Packers, 19-17 (D)

1978—Cowboys, 42-14 (Mil)

1980—Cowboys, 28-7 (Mil) 1982—\*\*Cowboys, 37-26 (D) 1984—Cowboys, 20-6 (D) 1989—Packers, 31-13 (GB)

Packers, 20-10 (D)

Packers, 20-10 (D)
1991—Cowboys, 20-17 (Mil)
1993—Cowboys, 36-14 (D)
\*\*\*Cowboys, 27-17 (D)
1994—Cowboys, 24-31 (D)
\*\*\*Cowboys, 35-9 (D)
1995—Cowboys, 34-24 (D)
\*\*\*Cowboys, 38-27 (D)
1996—Cowboys, 21-6 (D)
1997—Packers, 45-17 (GB) 1997—Packers, 45-17 (GB)

1999—Cowboys, 27-13 (D) 2004—Packers, 41-20 (GB)

2007—Cowboys, 37-27 (D) 2008—Cowboys, 27-16 (GB)

2009—Packers, 17-7 (GB) 2010—Packers, 45-7 (GB) 2013—Packers, 37-36 (D) 2014-\*\*\*Packers, 26-21 (GB)

2015—Packers, 28-7 (GB) 2016—Cowboys, 30-16 (GB) \*\*\*Packers, 34-31 (D)

Packers, 34-31 (D) 2017—Packers, 35-31 (D) 2019—Packers, 34-24 (D) 2022—Packers, 31-28 (GB) OT (RS Pts.—Packers 720, Cowboys 658) (PS Pts.—Cowboys 233, Packers 194) \*NFL Championship

\*\*NFC Second-Round Playoff \*NFC Divisional Playoff \*\*\*\*NFC Championship

DALLAS vs. HOUSTON

RS: Cowboys lead series, 4-2 2002—Texáns, 19-10 (H)

2006—Cowboys, 34-6 (D) 2010—Cowboys, 27-13 (H) 2014—Cowboys, 20-17 (D) OT 2018—Texans, 19-16 (H) OT

2022—Cowboys, 27-23 (D)

(RS Pts.—Cowboys 134, Texans 97)
DALLAS vs. \*INDIANAPOLIS RS: Cowboys lead series, 11-6;

PS: Colts lead series. 1-0

PS: Colls lead series, 1-0 1960—Colts, 45-7 (D) 1967—Colts, 23-17 (B) 1969—Cowboys, 27-10 (D) 1970—\*\*Colts, 16-13 (Miami)

1970— Colls, 16-13 (Mar 1972—Cowboys, 21-0 (B) 1976—Cowboys, 30-27 (D) 1978—Cowboys, 38-0 (D) 1981—Cowboys, 37-13 (B)

1984—Cowboys, 22-3 (D)

1993—Cowboys, 22-3 (I) 1993—Cowboys, 27-3 (I) 1996—Colts, 25-24 (D) 1999—Colts, 34-24 (I) 2002—Colts, 20-3 (I)

2006—Cowboys, 21-14 (D) 2010—Cowboys, 38-35 (I) OT 2014—Cowboys, 42-7 (D) 2018—Colts, 23-0 (I)

2022—Cowboys, 54-19 (D)

(RS Pts.—Cowboys 432, Colts 301) (PS Pts.—Colts 16, Cowboys 13) Franchise in Baltimore prior to 1984

\*Super Bowl V

"Super Bowl V DALLAS vs. JACKSONVILLE RS: Series tied, 4-4 1997—Cowboys, 26-22 (D) 2000—Jaguars, 23-17 (D) OT 2002—Cowboys, 21-19 (D) 2006—Jaguars, 24-17 (J) 2010—Jaguars, 35-17 (D) 2014—Cowboys, 31-17 (D) 2014—Cowboys, 31-17 (D)

2010—2aguda; 35-17 (Undon) 2014—Cowboys, 31-17 (London) 2018—Cowboys, 40-7 (D) 2022—Jaguars, 40-34 (J) OT (RS Pts.—Cowboys 203, Jaguars 187) DALLAS vs. KANSAS CITY

RS: Cowboys lead series, 7-5 1970—Cowboys, 27-16 (KC) 1975—Chiefs, 34-31 (D)

1975—Chiefs, 34-31 (D)
1983—Cowboys, 41-21 (D)
1989—Chiefs, 36-28 (KC)
1992—Cowboys, 17-10 (D)
1995—Cowboys, 24-12 (D)
1995—Cowboys, 24-12 (D)
2005—Cowboys, 31-28 (D)
2009—Cowboys, 26-20 (KC) OT
2013—Chiefs, 17-16 (KC)
2017—Cowboys, 28-17 (D)
2021—Chiefs, 19-9 (KC)
(RS Pls.—Cowboys 295, Chiefs 2

(RS Pts.—Cowboys 295, Chiefs 250) DALLAS vs. \*LAS VEGAS

RS: Raiders lead series, 7-6 1974—Raiders, 27-23 (O) 1980—Cowboys, 19-13 (O) 1983—Raiders, 40-38 (D) 1986—Raiders, 17-13 (D)

1992—Cowboys, 28-13 (LA) 1992—Cowboys, 34-21 (O) 1998—Raiders, 13-12 (D) 2001—Raiders, 28-21 (O) 2005—Raiders, 19-13 (O)

2005—Raiders, 19-13 (U) 2009—Cowboys, 24-7 (D) 2013—Cowboys, 31-24 (D) 2017—Cowboys, 20-17 (O) 2021—Raiders, 36-33 (D) OT (RS Pts.—Cowboys 309, Raiders 275) "Franchise in Los Angeles from 1982-94, in Oakland from 1960-81 and from 1995-2019





ALL-TIME TEAM V
DALLAS vs. *L.A. CHARGERS
RS: Cowboys lead series, 7-5 1972—Cowboys, 34-28 (SD) 1980—Cowboys, 42-31 (D) 1983—Chargers, 24-23 (SD) 1986—Cowboys, 24-21 (SD) 1990—Cowboys, 27-21 (SD) 1995—Cowboys, 23-9 (SD) 2001—Chargers, 32-21 (D) 2005—Cowboys, 28-24 (SD) 2009—Chargers, 20-17 (D) 2013—Chargers, 30-21 (SD) 2017—Chargers, 28-6 (D) 2021—Cowboys, 20-17 (LA) (RS PIs.—Chargers 278, Cowboys 276)
1980—Cowboys, 34-28 (3D)
1983—Chargers, 24-23 (SD)
1986—Cowboys, 24-21 (SD)
1990—Cowboys, 17-14 (D) 1995—Cowboys, 23-9 (SD)
2001—Chargers, 32-21 (D)
2005—Cowboys, 28-24 (SD)
2009—Chargers, 20-17 (D) 2013—Chargers, 30-21 (SD)
2017—Chargers, 28-6 (D)
2021—Cowboys, 20-17 (LA)
(RS Pts.—Chargers 278, Cowboys 276) *Franchise in San Diego from 1961-2016
DALLAS vs. *L.A. RAMS
RS: Cowboys lead series, 15-13;
PS: Rams lead series, 5-4
1960—Rams, 38-13 (D) 1962—Cowboys, 27-17 (LA)
1967—Rams, 35-13 (D)
1967—Rams, 35-13 (D) 1969—Rams, 24-23 (LA) 1971—Cowboys, 28-21 (D) 1973—Rams, 37-31 (LA)
1971—Cowboys, 28-21 (D)
**Cowhovs 27-16 (D)
**Cowboys, 27-16 (D) 1975—Cowboys, 18-7 (D)
***Cowboys, 37-7 (LA)
1976—**Rams, 14-12 (D)
1978—Rams, 27-14 (LA) ***Cowboys, 28-0 (LA)
****Cowboys, 28-0 (LA) 1979—Cowboys, 30-6 (D) **Rams, 21-19 (D)
**Rams, 21-19 (D)
1980—Rams, 38-14 (LA)
****Cowboys, 34-13 (D) 1981—Cowboys, 29-17 (D)
1983—****Rams, 24-17 (D)
1984—Cowboys, 20-13 (LA)
****Cowboys, 34-13 (D) 1981—Cowboys, 29-17 (D) 1983—****Rams, 24-17 (D) 1984—Cowboys, 20-13 (LA) 1985—**Rams, 20-0 (LA) 1986—Rams, 29-10 (LA) 1989—Cowboys, 29-21 (LA) 1989—Rams, 35-31 (D) 1990—Cowboys, 24-21 (LA) 1992—Rams, 27-23 (D) 2002—Cowboys, 31-10 (StL) 2005—Rams, 20-10 (D) 2007—Cowboys, 35-7 (D) 2008—Rams, 34-14 (StL) 2011—Cowboys, 31-7 (D)
1987—Cowhovs 29-21 (LA)
1989—Rams, 35-31 (D)
1990—Cowboys, 24-21 (LA)
1992—Rams, 27-23 (D)
2002—Cowboys, 13-10 (SiL) 2005—Rams 20-10 (D)
2007—Cowboys, 35-7 (D)
2008—Rams, 34-14 (StL)
2011—Cowboys, 34-7 (D) 2013—Cowboys, 31-7 (D)
2014—Cowboys, 31-7 (D) 2014—Cowboys, 34-31 (StL)
2017—Rams, 35-30 (D)
2018—**Rams, 30-22 (LA)
2019—C0Wb0yS, 44-21 (D) 2020—Rams 20-17 (LΔ)
2011—Cowboys, 34-7 (D) 2013—Cowboys, 34-31 (StL) 2017—Rams, 35-30 (D) 2018—**Rams, 30-22 (LA) 2019—Cowboys, 44-21 (D) 2020—Rams, 20-17 (LA) 2022—Cowboys, 22-10 (LA)
(RS Pts.—Cowboys 661, Rams 615) (PS Pts.—Cowboys 196, Rams 145)
(PS Pts.—Cowboys 196, Rams 145)
*Franchise in St. Louis from 1995-2015 **NFC Divisional Playoff
***NFC Championship
****NFC Wild Card Playoff
DALLAS vs. MIAMI
RS: Series tied, 7-7; PS: Cowboys lead series, 1-0
1971—*Cowboys, 24-3 (New Orleans)
1971—"Cowboys, 24-3 (New Orleans) 1973—Dolphins, 14-7 (D) 1978—Dolphins, 23-16 (M) 1981—Cowboys, 28-27 (D) 1984—Dolphins, 28-21 (M) 1987—Dolphins, 20-14 (D) 1989—Dolphins, 17-14 (D) 1993—Dolphins, 16-14 (D) 1999—Cowboys, 29-10 (M) 1999—Cowboys, 20-0 (D) 2003—Dolphins, 40-21 (D) 2007—Cowboys, 37-20 (M)
1978—Dolphins, 23-16 (M)
1901—Cuwuuys, 28-27 (D) 1984—Dolphins 28-21 (M)
1987—Dolphins, 20-14 (D)
1989—Dolphins, 17-14 (D)
1993—Dolphins, 16-14 (D)
1770—COWDOYS, 27-10 (M) 1999—Cowboys 20-0 (D)
2003—Dolphins, 40-21 (D)
2007—Cowbovs, 37-20 (M)

```
2015—Cowboys, 24-14 (M)
2019—Cowboys, 31-6 (D)
(RS Pts.—Cowboys 296, Dolphins 254)
(PS Pts.—Cowboys 24, Dolphins 3)
  *Super Bowl VI
DALLAS vs. MINNESOTA
RS: Cowboys lead series, 15-12;
PS: Cowboys lead series, 4-3
1961—Cowboys, 21-7 (D)
              Cowboys, 28-0 (M)
 1966—Cowboys, 28-17 (D)
1968—Cowboys, 20-7 (M)
1970—Vikings, 54-13 (M)
 1971—*Cowboys, 20-12 (M)
1973—**Vikings, 27-10 (D)
1974—Vikings, 23-21 (D)
1975—*Cowboys, 17-14 (M)
1977—Cowboys, 16-10 (M) OT

**Cowboys, 23-6 (D)

1978—Vikings, 21-10 (D)
1979—Cowboys, 36-20 (M)
1982—Vikings, 31-27 (M)
1983—Cowboys, 37-24 (M)
1987—Vikings, 44-38 (D) ÓT
1988—Vikings, 43-3 (D)
1993—Cowboys, 37-20 (M)
1995—Cowboys, 23-17 (M) OT
1996—***Cowboys, 40-15 (D)
1998-Vikings, 46-36 (D)
1999—Vikings, 27-17 (M)
***Vikings, 27-10 (M)
2000—Vikings, 27-15 (D)
2004—Vikings, 35-17 (M)
2007—Cowboys, 24-14 (D)
2007—Cowboys, 24-14 (U)
2009—"Vikings, 34-3 (M)
2010—Vikings, 24-21 (M)
2013—Cowboys, 27-23 (D)
2016—Cowboys, 17-15 (M)
2019—Vikings, 28-24 (D)
2019—Vikings, 26-24 (D)
2020—Cowboys, 31-28 (M)
2021—Cowboys, 20-16 (M)
2022—Cowboys, 40-3 (M)
(RS Pts.—Vikings 647, Cowboys 624)
(PS Pts.—Vikings 135, Cowboys 123)
 *NFC Divisional Playoff
**NFC Championship
***NFC Wild Card Playoff
DALLAS vs. NEW ENGLAND
RS: Cowboys lead series, 8-6
1971—Cowboys, 44-21 (D)
1975—Cowboys, 34-31 (NE)
1978—Cowboys, 17-10 (D)
1981—Cowboys, 35-21 (NE)
1984—Cowboys, 20-17 (D)
1987—Cowboys, 23-17 (NE) OT
1906—Cowboys, 23-17 (NE)
1996—Cowboys, 12-6 (D)
1999—Patriots, 13-6 (NE)
2003—Patriots, 12-0 (NE)
2001—Patriots, 48-27 (D)
2011—Patriots, 20-16 (NE)
2015-Patriots, 30-6 (D)
2019—Patriots, 30-6 (D)
2019—Patriots, 13-9 (NE)
2021—Cowboys, 35-29 (NE) OT
(RS Pts.—Patriots 288, Cowboys 284)
DALLAS vs. NEW ORLEANS
RS: Cowboys lead series, 18-13
1967—Cowboys, 14-10 (D)
              Cowboys, 27-10 (NO)
1968—Cowboys, 17-3 (NO)
1969—Cowboys, 21-17 (NO)
Cowboys, 33-17 (D)
1971—Saints, 24-14 (NO)
1973—Cowboys, 40-3 (D)
1976—Cowboys, 24-6 (NO)
1978—Cowboys, 27-7 (D)
1982—Cowboys, 21-7 (D)
1983—Cowboys, 21-20 (D)
1984—Cowboys, 30-27 (D) OT
```

1988—Saints, 20-17 (NO) 1989—Saints, 28-0 (NO) 1990—Cowboys, 17-13 (D) 1991—Cowboys, 23-14 (D) 1994—Cowboys, 24-16 (NO) 1998—Saints, 22-3 (NO) 1999—Saints, 31-24 (NO) 2003—Saints, 13-7 (NO) 2004—Saints, 27-13 (D) 2006—Saints, 42-17 (D) 2009—Cowboys, 24-17 (NO) 2010—Saints, 30-27 (D) 2012-Saints, 34-31 (D) OT 2013—Saints, 49-17 (NO) 2014—Cowboys, 38-17 (D) 2015—Saints, 26-20 (NO) OT 2018—Cowboys, 13-10 (D) 2019—Saints, 12-10 (NO) 2021—Cowboys, 27-17 (NO) (RS Pts.—Cowboys 641, Saints 589) DALLAS vs. N.Y. GIANTS RS: Cowboys lead series, 73-46-2; PS: Giants lead series, 1-0 1960—Tie, 31-31 (NY) 1961—Giants, 31-10 (D) Cowboys, 17-16 (NY) 1962—Giants, 41-10 (D) Giants, 41-31 (NY) 1963-Giants, 37-21 (NY) Giants, 34-27 (D) -Tie, 13-13 (D) Cowboys, 31-21 (NY) 1965—Cowboys, 31-2 (D) Cowboys, 38-20 (NY) -Cowboys, 52-7 (D) Cowboys, 17-7 (NY) 1967—Cowboys, 38-24 (D) 1968—Giants, 27-21 (D) Cowboys, 28-10 (NY) 1969—Cowboys, 28-10 (NY) 1970—Cowboys, 28-10 (D) Giants, 23-20 (NY) -Cowboys, 20-13 (D) Cowboys, 42-14 (NY) 1972—Cowboys, 23-14 (NY) Giants, 23-3 (D) 1973—Cowboys, 45-28 (D) Cowboys, 23-10 (New Haven) -Giants, 14-6 (D) Cowboys, 21-7 (New Haven) -Cowboys, 13-7 (NY) Cowboys, 14-3 (D) -Cowboys, 24-14 (NY) 1976—Cowboys, 24-14 (NY) Cowboys, 9-3 (D) 1977—Cowboys, 41-21 (D) Cowboys, 24-10 (NY) 1978—Cowboys, 34-24 (NY) Cowboys, 24-3 (D) 1979—Cowboys, 16-14 (NY) Cowboys, 28-7 (D) -Cowboys, 24-3 (D) Giants, 38-35 (NY) -Cowboys, 18-10 (D) Giants, 13-10 (NY) OT Cowboys, 28-13 (D) Cowboys, 38-20 (NY) -Giants, 28-7 (NY) 1984-Giants, 19-7 (D) Cowboys, 30-29 (NY) Cowboys, 28-21 (D) -Cowboys, 31-28 (D) Giants, 17-14 (NY) Cowboys, 16-14 (NY) Cowboys, 33-24 (D) -Giants, 12-10 (D) Giants, 29-21 (NY) Giants, 30-13 (D) Giants, 15-0 (NY)



2007—Cowboys, 37-20 (M) 2011—Cowboys, 20-19 (D)



| 1994—Cowboys, 24-13 (D)

1990-	-Giants, 28-7 (D) Giants, 31-17 (NY)
1991–	-Cowboys, 21-16 (D) Giants, 22-9 (NY)
1992-	-Cowboys, 34-28 (NY) Cowboys, 30-3 (D)
1993-	-Cowboys, 31-9 (D)
1994–	Cowboys, 16-13 (NY) OT -Cowboys, 38-10 (D)
1995-	Giants, 15-10 (NY) -Cowboys, 35-0 (NY)
1996-	Cowboys, 21-20 (D) -Cowboys, 27-0 (D)
1997–	Giants, 20-6 (NY) -Giants, 20-17 (NY)
1998–	Giants, 20-7 (D) -Cowboys, 31-7 (NY)
1999-	Cowboys, 16-6 (D) -Giants, 13-10 (NY)
2000-	Cowboys, 26-18 (D) -Giants, 19-14 (NY)
2001-	Giants, 17-13 (D) -Giants, 27-24 (NY) OT
2002-	Cowboys, 20-13 (D) -Giants, 21-17 (D)
2003-	Giants, 37-7 (NÝ) -Cowboys, 35-32 (NY) OT
2004-	Cowboys, 19-3 (D) -Giants, 26-10 (D)
2005-	Giants, 28-24 (NY) –Cowboys, 16-13 (D) OT
2006-	Giants, 17-10 (NY) -Giants, 36-22 (D)
2007-	Cowboys, 23-20 (NY) –Cowboys, 45-35 (D)
2007-	Cowboys, 43-33 (b) Cowboys, 31-20 (NY) *Giants, 21-17 (D)
2008-	-Giants, 35-14 (NY)
2009-	Cowboys, 20-8 (D)  -Giants, 33-31 (D)  -Giants, 31-34 (N)
2010-	Giants, 31-24 (NY)  -Giants, 41-35 (D)
2011-	Cowboys, 33-20 (NY) -Giants, 37-34 (D)
2012-	Giants, 31-14 (NY) -Cowboys, 24-17 (NY)
2013-	Giants, 29-24 (D) –Cowboys, 36-31 (D) Cowboys, 24-21 (NY)
2014-	-Cowbovs 31-21 (I))
2015-	Cowboys, 31-28 (NY) -Cowboys, 27-26 (D)
2016-	Giants, 27-20 (NY) -Giants, 20-19 (D) Giants, 10-7 (NY)
2017-	-Cowboys, 19-3 (D)
2018-	Cowboys, 30-10 (NY) -Cowboys, 20-13 (D)
2019–	Cowboys, 36-35 (NY) -Cowboys, 35-17 (D)
2020-	Cowboys, 37-18 (NY) -Cowboys, 37-34 (D)
2021-	Giants, 23-19 (NY) –Cowboys, 44-20 (D)
	Cowbovs, 21-6 (NY)
(RS P	-Cowboys, 23-16 (NY) Cowboys, 28-20 (D) ts.—Cowboys 2.798 Giants 2.334)
(PS Pt	ts.—Cowboys 2,798 Giants 2,334) ts.—Giants 21, Cowboys 17) <i>Divisional Playoff</i>
DALL	AS vs. N.Y. JETS
1971– 1975–	-Cowboys, 52-10 (D) -Cowboys, 31-21 (NY)
1978- 1987-	-Cowboys, 30-7 (NY) -Cowboys, 38-24 (NY)
1990-	-Cowboys, 52-10 (D) -Cowboys, 31-21 (NY) -Cowboys, 30-7 (NY) -Cowboys, 38-24 (NY) -Jets, 24-9 (NY) -Cowboys, 28-7 (NY)
1773	00WDUYS, 20-1 (INT)

	ALL-TIME TE
1000	lote 22.21 (D)
1999-	-Jets, 22-21 (D) -Cowboys, 17-6 (NY) -Cowboys, 34-3 (D) -Jets, 27-24 (NY) -Jets, 19-16 (D) -Jets, 24-22 (NY) ts.—Cowboys 322, Jets 194)
2003-	Cowboys, 17-0 (NT)
2007-	-COWDUYS, 34-3 (D)
2011-	-JUIS, 27-24 (NT)
2010-	-Jets, 19-10 (D)
/DC D	—Jets, 24-22 (NY)
(K2 F	ts.—Cowboys 322, Jets 194) AS vs. PHILADELPHIA
DALL	AS VS. PHILADELPHIA
KS: C	lowboys lead series, 70-54;
1040	owboys lead series, 3-1
1900-	–Eagles, 27-25 (D) –Eagles, 43-7 (D)
1901-	=Edyles, 45-7 (D)
1042	Eagles, 35-13 (P)
1962-	-Cowboys, 41-19 (D)
1963-	Eagles, 28-14 (P)
1703-	
1964-	Cowboys, 27-20 (D) -Eagles, 17-14 (D)
1704-	Eagles, 24-14 (P)
1965-	Eagles, 35-24 (D)
1703-	Cowboys, 21-19 (P)
1966-	-Cowboys, 56-7 (D)
1700-	Eagles, 24-23 (P)
1967-	Eagles, 21-14 (P)
1707-	Cowboys, 38-17 (D)
1968-	-Cowboys, 45-13 (P)
1700-	Cowboys, 34-14 (D)
1969_	-Cowboys, 38-7 (P)
1707	Cowboys, 49-14 (D)
1970-	_Cowboys, 47 14 (b)
1770	–Cowboys, 17-7 (P) Cowboys, 21-17 (D)
1971-	-Cowboys, 42-7 (P)
1771	Cowboys, 12 7 (1)
1972-	Cowboys, 20-7 (D) Cowboys, 28-6 (D)
1772	Cowboys, 28-7 (P)
1973-	Eagles, 30-16 (P)
	Cowboys, 31-10 (D)
1974-	-Eagles, 13-10 (P)
	Cowboys, 31-24 (D)
1975-	Cowboys, 31-24 (D) –Cowboys, 20-17 (P)
	Cowboys, 27-17 (D)
1976-	–Cowboys, 27-7 (D)
	Cowboys, 26-7 (P)
1977-	Cowboys, 26-7 (P) –Cowboys, 16-10 (P)
	Cowboys, 24-14 (D)
1978-	-Cowboys, 14-7 (D) Cowboys, 31-13 (P)
	Cowboys, 31-13 (P)
1979-	–Eagles, 31-21 (D)
	Cowboys, 24-17 (P) -Eagles, 17-10 (P)
1980-	–Eagles, 17-10 (P)
	Cowbovs, 35-27 (D)
	*Eagles, 20-7 (P)
1981-	-Cowboys, 17-14 (P)
	Cowboys, 21-10 (D)
1982-	Eagles, 24-20 (D)
1983-	–Cowboys, 37-7 (D)
	Cowboys, 27-20 (P)
1984-	-Cowboys, 23-17 (D)
	Cowboys, 26-10 (P)  -Eagles, 16-14 (P)  Cowboys, 34-17 (D)
1985-	Lagles, 16-14 (P)
	Cowboys, 34-17 (D)
1986-	
1007	Eagles, 23-21 (D)
1987-	
1000	Eagles, 37-20 (P) -Eagles, 24-23 (P)
1988-	-Eagles, 24-23 (P)
1000	Eagles, 23-7 (D)
1989-	-Eagles, 27-0 (D)
1000	Fadies 70-10 (P)
1990-	Eagles, 21-20 (D)
1001	Eagles, 21-20 (b) Eagles, 17-3 (P) —Eagles, 24-0 (D)
1991-	-Eayles, 24-U (D)
1992-	Cowboys, 25-13 (P)
1772-	–Eagles, 31-7 (P) Cowboys, 20-10 (D)
	**Cowboys, 34-10 (D)
1002	-Cowboys, 23-10 (P)
1773	Cowboys, 23-17 (D)

Cowboys, 31-19 (P) 1995—Cowboys, 34-12 (D)
1995—Cowboys, 34-12 (D)
Eagles, 20-17 (P)
**Cowboys, 30-11 (D)
1996—Cowboys, 23-19 (P)
Eagles, 31-21 (D)
1997—Cowboys, 21-20 (D)
Eagles, 13-12 (P)
1998—Cowboys, 34-0 (P)
COWDOYS, 13-9 (D)
1999—Eagles, 13-10 (P)
Cowboys, 20-10 (D)
2000—Eagles, 41-14 (D)
Eagles, 16-13 (P) OT
2001—Eagles, 40-18 (P)
Eagles, 36-3 (D)
2002—Eagles, 44-13 (P)
Eagles, 27-3 (D)
2003—Cowboys, 23-21 (D)
2003—Cowboys, 23-21 (D) Eagles, 36-10 (P)
2004—Eagles, 49-21 (D)
Eagles, 12-7 (P)
2005—Cowboys, 33-10 (D)
Cowboys, 21-20 (P)
2006—Eagles, 38-24 (P)
Eagles, 23-7 (D)
2007—Cowboys, 38-17 (P) Eagles, 10-6 (D)
Eagles, 10-6 (D)
2008—Cowboys, 41-37 (D)
Eagles, 44-6 (P)
2009—Cowboys, 20-16 (P)
Cowboys, 24-0 (D)
***Cowbovs 34-14 (D)
2010—Eagles, 30-27 (D)
Cowboys, 14-13 (P)
2011—Eagles, 34-7 (P)
Eagles, 20-7 (D)
2012—Cowboys, 38-23 (P)
Cowboys, 38-33 (D) 2013—Cowboys, 17-3 (P)
2013—Cowboys, 17-3 (P)
Eagles, 24-22 (D) 2014—Eagles, 33-10 (D)
2014—Eagles, 33-10 (D)
Cowboys, 38-27 (P) 2015—Cowboys, 20-10 (P)
2015—Cowboys, 20-10 (P)
Eagles, 33-27 (D) OT
2016—Cowboys, 29-23 (D) OT
Fagles, 27-13 (P)
2017—Eagles, 37-9 (D)
Cowboys, 6-0 (P)
2018—Cowboys, 27-20 (P)
Cowboys, 29-23 (D) OT
Cowboys, 29-23 (D) OT 2019—Cowboys, 37-10 (D)
Eagles, 17-9 (P)
Eagles, 17-9 (P) 2020—Eagles, 23-9 (P)
Cowboys, 37-17 (D)
2021—Cowboys, 41-21 (D)
Cowboys, 51-26 (P)
2022—Eagles, 26-17 (P)
Cowhovs 40-34 (D)
(RS Pts.—Cowboys 2,740, Eagles 2,491)
(PS Pts.—Cowboys 105, Eagles 55)
*NFC Championship
**NFC Divisional Playoff
***NFC Wild Card Playoff
DALLAS vs. PITTSBÚRGH
RS: Cowboys lead series, 16-14;
PS: Steelers lead series, 2-1
1960—Steelers, 35-28 (D)
1961—Cowboys, 27-24 (D)
Steelers, 37-7 (P) 1962—Steelers, 30-28 (D)
Cowboys, 42-27 (P)
1963—Steelers, 27-21 (P)
Steelers, 24-19 (D)
1964—Steelers, 23-17 (P)
Cowboys, 17-14 (D)
1965—Steelers, 22-13 (P)





Cowboys, 24-17 (D)
Cowboys, 20-7 (P)
1966—Cowboys, 52-21 (U) Cowboys, 20-7 (P) 1967—Cowboys, 24-21 (P) 1968—Cowboys, 28-7 (D) 1969—Cowboys, 10-7 (P) 1972—Cowboys, 17-13 (D) 1975—"Steelers, 21-17 (Miami) 1977—Steelers, 28-13 (P) 1978—"Steelers, 35-31 (Miami) 1979—Steelers, 14-3 (P)
1968—Cowbovs, 28-7 (D)
1969—Cowbovs, 10-7 (P)
1972—Cowbovs, 17-13 (D)
1975—*Steelers, 21-17 (Miami)
1977—Steelers, 28-13 (P)
1978—**Steelers, 35-31 (Miami)
1979—Steelers, 14-3 (P)
1978—"Steelers, 35-31 (Mami) 1979—Steelers, 14-3 (P) 1982—Steelers, 36-28 (D) 1985—Cowboys, 27-13 (D) 1988—Steelers, 24-21 (P) 1991—Cowboys, 20-10 (D) 1994—Cowboys, 26-9 (P) 1995—***Cowboys, 27-17 (Tempe) 1997—Cowboys, 37-7 (P) 2004—Steelers, 24-20 (D) 2008—Steelers, 20-13 (P)
1985—Cowboys, 27-13 (D)
1988—Steelers, 24-21 (P)
1991—Cowboys, 20-10 (D)
1994—Cowboys 26-9 (P)
1995—***Cowboys 27-17 (Tempe)
1997—Cowboys 37-7 (P)
2004—Steelers 24-20 (D)
2008—Steelers, 20-13 (P)
2012—Cowboys, 27-24 (b) OT 2016—Cowboys, 35-30 (P) 2020—Steelers, 24-19 (D)
2010 Cowboys, 33 30 (r) 2020—Steelers 24-19 (D)
(RS PtsCowhovs 683 Steelers 619)
(RS Pts.—Cowboys 683, Steelers 619) (PS Pts.—Cowboys 75, Steelers 73)
*Super Roud Y
*Super Bowl X **Super Bowl XIII
***Super Bowl XXX
DALLAS vs. SAN FRANCISCO
DC: 40 ore lead corios 1E 14 1:
RS: 49ers lead series, 15-14-1;
PS: Cowboys lead series, 5-4
1900—49615, 20-14 (D)
1905—49615, 51-24 (SF)
1903—COWDOYS, 39-31 (D)
1907—496IS, 24-10 (SF)
1909—11e, 24-24 (D)
F3. Cowbodys adu Series, 3-4 1960—49ers, 26-14 (D) 1963—49ers, 31-24 (SF) 1965—Cowbodys, 39-31 (D) 1967—49ers, 24-16 (SF) 1969—Tie, 24-24 (D) 1970—*Cowbodys, 17-10 (SF) 1971—*Cowbodys, 14-3 (D) 1972—49ers, 31-10 (D)
1971— COWDOYS, 14-3 (D)
1972—4961S, 31-10 (D) **Combons, 20, 20 (CE)
1974—Cowboys, 20-14 (D) 1977—Cowboys, 42-35 (SF) 1979—Cowboys, 21-13 (SF) 1980—Cowboys, 59-14 (D) 1981—49ers, 45-14 (SF)
1977—COWDOYS, 42-35 (SF)
1979—COWDOYS, 21-13 (SF)
1980—C0WD0yS, 59-14 (D)
1981—49ers, 45-14 (SF)
1983—49ers, 42-17 (SF) 1985—49ers, 31-16 (SF) 1989—49ers, 31-14 (D) 1990—49ers, 24-6 (D) 1992—*Cowboys, 30-20 (SF) 1993—Cowboys, 26-17 (D) 1993—Cowboys, 26-17 (D)
1985—49ers, 31-16 (SF)
1989—49ers, 31-14 (D)
1990—49ers, 24-6 (D)
1992—"Cowboys, 30-20 (SF)
1993—COWDOYS, 26-17 (D)
COWDOYS, 30-21 (D)
1994—49ers, 21-14 (SF)
*49ers, 38-28 (SF)
1995—49ers, 38-20 (D)
1996—C0WD0yS, 20-17 (SF) U1
1997—49ers, 17-10 (SF)
2000—49ers, 41-24 (D)
2001—Cowboys, 27-21 (D)
2002—49ers, 31-27 (D)
2000—C0Wb0yS, 34-31 (SF)
2005—Cowboys, 35-22 (D)
2003—Cowboys, 34-31 (3F) 2008—Cowboys, 35-22 (D) 2011—Cowboys, 27-24 (SF) OT
2003—Cowboys, 34-31 (3F) 2008—Cowboys, 35-22 (D) 2011—Cowboys, 27-24 (SF) OT 2014—49ers, 28-17 (D)
2008—Cowboys, 34-31 (SF) 2008—Cowboys, 35-22 (D) 2011—Cowboys, 27-24 (SF) OT 2014—49ers, 28-17 (D) 2016—Cowboys, 24-17 (SF)
2008—Cowboys, 34-31 (SF) 2008—Cowboys, 35-22 (D) 2011—Cowboys, 27-24 (SF) OT 2014—49ers, 28-17 (D) 2016—Cowboys, 24-17 (SF) 2017—Cowboys, 40-10 (SF)
2003—Cowboys, 34-31 (SF) 2008—Cowboys, 35-22 (D) 2011—Cowboys, 27-24 (SF) OT 2014—49ers, 28-17 (D) 2016—Cowboys, 24-17 (SF) 2017—Cowboys, 40-10 (SF) 2020—Cowboys, 41-33 (D)
2003—Cowboys, 34-31 (SF) 2008—Cowboys, 27-24 (SF) OT 2014—49ers, 28-17 (D) 2016—Cowboys, 24-17 (SF) 2017—Cowboys, 40-10 (SF) 2020—Cowboys, 41-33 (D) 2021—***49ers, 23-17 (D)
2003—Cowboys, 34-31 (sr) 2008—Cowboys, 35-22 (D) 2011—Cowboys, 27-24 (SF) OT 2014—Cowboys, 24-17 (D) 2016—Cowboys, 40-10 (SF) 2027—Cowboys, 41-33 (D) 2021—"*49ers, 23-17 (D) 2022—**49ers, 19-12 (SF)
*49ers, 38-28 (SF) 1995—49ers, 38-20 (D) 1996—Cowboys, 20-17 (SF) OT 1997—49ers, 17-10 (SF) 2000—49ers, 41-24 (D) 2001—Cowboys, 27-21 (D) 2005—Cowboys, 31-27 (D) 2005—Cowboys, 34-31 (SF) 2008—Cowboys, 35-22 (D) 2011—Cowboys, 35-22 (D) 2011—Cowboys, 27-24 (SF) OT 2014—49ers, 28-17 (D) 2016—Cowboys, 40-10 (SF) 2020—Cowboys, 41-33 (D) 2021—**49ers, 23-17 (D) 2021—**49ers, 19-12 (SF) (RS PIs.—49ers 784, Cowboys 722)
(PS Pts.—Cowboys 213, 49ers 190)
(PS Pts.—Cowboys 213, 49ers 190) *NFC Championship
(PS Pts.—Cowboys 213, 49ers 190) *NFC Championship **NFC Divisional Playoff
(PS Pts.—Cowboys 213, 49ers 190) *NFC Championship

```
DALLAS vs. SEATTLE
RS: Cowboys lead series, 10-9;
PS: Series fied, 1-1
1976—Cowboys, 28-13 (S)
1980—Cowboys, 51-7 (D)
1983—Cowboys, 35-10 (S)
1986—Seahawks, 31-14 (D)
1992—Cowboys, 27-0 (D)
1998—Cowboys, 30-22 (D)
2001—Seahawks, 29-3 (S)
2002—Seahawks, 17-14 (D)
2004—Cowboys, 43-39 (S)
2005—Seahawks, 13-10 (S)
2006—*Seahawks, 21-20 (S)
2008-Cowboys, 34-9 (D)
2009—Cowboys, 38-17 (D)
2011—Cowboys, 23-13 (D)
2012-Seahawks, 27-7 (S)
2014—Cowboys, 30-23 (S)
2015—Seahawks, 13-12 (D)
2017—Seahawks, 21-12 (D)
2018—Seahawks, 24-13 (S)
          *Cowboys, 24-22 (D)
2020—Seahawks, 38-31 (S)
(RS Pts.—Cowboys 455, Seahawks 366)
(PS Pts.—Cowboys 44, Seahawks 43)
*NFC Wild Card Playoff
DALLAS vs. TAMPÁ BAY
RS: Cowboys lead series, 13-6;
PS: Cowboys lead series, 3-0
1977—Cowboys, 23-7 (D)
1980—Cowboys, 28-17 (D)
1981—*Cowboys, 38-0 (D)
1982—Cowboys, 14-9 (D)

**Cowboys, 30-17 (D)

1983—Cowboys, 27-24 (D) OT
1990—Cowboys, 14-10 (D)
          Cowboys, 17-13 (TB)
2000-Buccaneers, 27-7 (TB)
2001—Buccaneers, 10-6 (D)
2003—Buccaneers, 16-0 (TB)
2006—Cowboys, 38-10 (D)
2008—Cowboys, 13-9 (D)
2009—Cowboys, 34-21 (TB)
2011—Cowboys, 31-15 (TB)
2012—Cowboys, 16-10 (D)
2015—Buccaneers, 10-6 (TB)
2016—Cowboys, 26-20 (D)
2018—Cowboys, 27-20 (D)
2021—Buccaneers, 31-29 (TB)
2022—Buccaneers, 19-3 (D)
**Cowboys, 31-14 (TB)
(RS Pts.—Cowboys 359, Buccaneers 298)
(PS Pts.—Cowboys 99, Buccaneers 31)
 NFC Divisional Playoff
 **NFC First-Round/Wild Card Playoff
DALLAS vs. *TENNESSEE
RS: Cowboys lead series, 9-7
1970—Cowboys, 52-10 (D)
1974—Cowboys, 10-0 (H)
1979—Oilers, 30-24 (D)
1982-Cowboys, 37-7 (H)
1985—Cowboys, 17-10 (H)
1988—Oilers, 25-17 (D)
1991-Oilers, 26-23 (H) OT
1994—Cowboys, 20-17 (D)
1997—Oilers, 27-14 (D)
2000—Titans, 31-0 (T)
2002—Cowboys, 21-13 (D)
2006—Cowboys, 45-14 (T)
2010—Titans, 34-27 (D)
2014—Cowboys, 26-10 (T)
2018—Titans, 28-14 (D)
2022—Cowboys, 27-13 (T)
(RS Pts.—Cowboys 374, Titans 295)
 *Franchise in Houston prior to 1997; known
as Oilers prior to 1999
```

DALLAS vs. *WASHINGTON
RS: Cowboys lead series, 76-46-2 PS: Commanders lead series, 2-0
1960—Redskins, 26-14 (W) 1961—Tie, 28-28 (D)
Redskins, 34-24 (W)
1962—Tie, 35-35 (D) Cowboys, 38-10 (W)
1963—Redskins, 21-17 (W) Cowboys, 35-20 (D)
1964—Cowboys, 24-18 (D)
Redskins, 28-16 (W) 1965—Cowboys, 27-7 (D)
Redskins, 34-31 (W) 1966—Cowboys, 31-30 (W)
1966—Cowboys, 31-30 (W) Redskins, 34-31 (D) 1967—Cowboys, 17-14 (W)
Redskins, 27-20 (D) 1968—Cowboys, 44-24 (W)
Cowboys, 29-20 (D)
1969—Cowboys, 41-28 (W) Cowboys, 20-10 (D)
1970—Cowboys, 45-21 (W) Cowboys, 34-0 (D)
1971—Redskins, 20-16 (D) Cowboys, 13-0 (W)
1972—Redskins, 24-20 (W)
Cowboys, 34-24 (D) *Redskins, 26-3 (W)
1973—Redskins, 14-7 (W) Cowboys, 27-7 (D)
1974—Redskins, 28-21 (W)
Cowboys, 24-23 (D) 1975—Redskins, 30-24 (W) OT
Cowboys, 31-10 (D) 1976—Cowboys, 20-7 (W) Redskins, 27-14 (D)
1 1977—Cowbovs, 34-16 (D)
Cowboys, 14-7 (W) 1978—Redskins, 9-5 (W)
Cowboys, 37-10 (D) 1979—Redskins, 34-20 (W)
Cowboys, 35-34 (D) 1980—Cowboys, 17-3 (W)
Cowboys, 14-10 (D)
1981—Cowboys, 26-10 (W) Cowboys, 24-10 (D)
1982—Cowboys, 24-10 (W) **Redskins, 31-17 (W)
1983—Cowboys, 31-30 (W) Redskins 31-10 (D)
1984—Redskins, 34-14 (W)
Redskins, 30-28 (D) 1985—Cowboys, 44-14 (D)
Cowboys, 13-7 (W) 1986—Cowboys, 30-6 (D)
Reaskins, 41-14 (W) 1987—Redskins, 13-7 (D)
Redskins, 24-20 (W) 1988—Redskins, 35-17 (D) Cowboys, 24-17 (W)
Cowboys, 24-17 (W) 1989—Redskins, 30-7 (D)
Cowboys, 13-3 (W)
1990—Redskins, 19-15 (W) Cowboys, 27-17 (D) 1991—Redskins, 33-31 (D)
Cowbovs, 24-21 (W)
1992—Cowboys, 23-10 (D)
Redskins, 20-17 (W) 1993—Redskins, 35-16 (W)
Cowboys, 38-3 (D) 1994—Cowboys, 34-7 (W)
Cowboys, 31-7 (D) 1995—Redskins, 27-23 (W)
Redskins, 24-17 (D) 1996—Cowboys, 21-10 (D)
Redskins, 37-10 (W) 1997—Redskins, 21-16 (W)
1000011113, Z1 10 (VV)



Cowboys, 17-14 (D) Cowboys, 31-10 (W) Cowboys, 23-7 (D) Cowboys, 41-35 (W) OT Cowboys, 38-20 (D) -Cowboys, 27-21 (W) Cowboys, 32-13 (D) -Cowboys, 9-7 (D) Cowboys, 20-14 (W) -Cowboys, 27-20 (D) -Cowboys, 27-20 (D)
Redskins, 20-14 (W)
-Cowboys, 21-14 (D)
Cowboys, 27-0 (W)
-Cowboys, 21-18 (W) Cowboys, 13-10 (D) -Redskins, 14-13 (D) Redskins, 35-7 (W) -Cowboys, 27-10 (D) Redskins, 22-19 (W) -Cowboys, 28-23 (D) Redskins, 27-6 (W) -Redskins, 26-24 (D) Cowboys, 14-10 (W) -Cowboys, 7-6 (D) Cowboys, 17-0 (W) 2010—Redskins, 13-7 (W) Cowboys, 33-30 (D) -Cowboys, 18-16 (D) Cowboys, 10-10 (D) Cowboys, 27-24 (W) OT 2012—Redskins, 38-31 (D) 2012—Redskins, 38-31 (D)
Redskins, 28-18 (W)
2013—Cowboys, 24-23 (W)
2014—Redskins, 20-17 (D) OT
Cowboys, 44-17 (W)
2015—Cowboys, 19-16 (W)
Redskins, 24-23 (D) Redskins, 34-23 (D) -Cowboys, 27-23 (W) Cowboys, 31-26 (D) Cowboys, 33-19 (W) Cowboys, 38-14 (D) -Redskins, 20-17 (W) Cowboys, 31-23 (D) -Cowboys, 31-21 (W) Cowboys, 47-16 (D) 2020—Washington, 25-3 (W) Washington, 41-16 (D) -Cowboys, 27-20 (W) Cowboys, 56-14 (D) -Cowboys, 25-10 (D) 2022—Cowooys, 25-10 (D)
Commanders, 26-6 (W)
(RS Pts.—Cowboys 2,920, Commanders 2,411)
(PS Pts.—Commanders 57, Cowboys 20)
"Franchise known as Redskins prior to 2020; known as Washington Football Team prior to 2022
\*\*NFC Championship

DENVER vs. ARIZONA RS: Broncos lead series, 10-1-1; See Arizona vs. Denver DENVER vs. ATLANTA RS: Broncos lead series, 8-7; PS: Broncos lead series, 1-0; See Atlanta vs. Denver DENVER vs. BALTIMORE RS: Ravens lead series, 8-6; PS: Ravens lead series, 2-0; See Baltimore vs. Denver DENVER vs. BUFFALO RS: Bills lead series, 22-16-1; PS: Bills lead series, 1-0; See Buffalo vs. Denver DENVER vs. CAROLINA RS: Broncos lead series, 5-2: PS: Broncos lead series, 1-0; See Carolina vs. Denver DENVER vs. CHICAGO RS: Series tied, 8-8: See Chicago vs. Denver

DENVER vs. CINCINNATI RS: Broncos lead series, 22-11; See Cincinnati vs. Denver DENVER vs. CLEVELAND RS: Broncos lead series, 21-7; PS: Broncos lead series, 3-0; See Cleveland vs. Denver DENVER vs. DALLAS RS: Broncos lead series, 9-4; PS: Cowboys lead series, 1-0; See Dallas vs. Denver DENVER vs. DETROIT RS: Broncos lead series, 9-5 1971—Lions, 24-20 (Den) 1974—Broncos, 31-27 (Det) 1978—Lions, 17-14 (Det) 1981—Broncos, 27-21 (Den) 1984—Broncos, 28-7 (Det) 1987—Broncos, 34-0 (Den) 1990—Lions, 40-27 (Det) 1999—Broncos, 17-7 (Det) 2003-Broncos, 20-16 (Den) 2007—Lions, 44-7 (Det) 2011-Lions, 45-10 (Den) 2015-Broncos, 24-12 (Det) 2019—Broncos, 27-17 (Den) 2021—Broncos, 38-10 (Den) (RS Pts.—Broncos 324, Lions 287) DENVER vs. GREEN BAY RS: Packers lead series, 7-6-1; PS: Broncos lead series, 1-0 1971—Packers, 34-13 (Mil) 1975—Broncos, 23-13 (D) 1978—Broncos, 16-3 (D) 1984—Broncos, 17-14 (D) 1987—Tie, 17-17 (Mil) OT 1990—Broncos, 22-13 (D) 1993—Packers, 30-27 (GB) 1996—Packers, 41-6 (GB) 1997—\*Broncos, 31-24 (San Diego) 1999—Broncos, 31-10 (D) 2003—Packers, 31-3 (GB) 2007-Packers, 19-13 (D) OT 2011—Packers, 49-23 (GB) 2015—Broncos, 29-10 (D) 2019—Packers, 27-16 (GB) (RS Pts.—Packers 311, Broncos 256) (PS Pts.—Broncos 31, Packers 24) Super Bowl XXXII DENVER vs. HOUSTON RS: Broncos lead series, 6-3 2004—Broncos, 31-13 (D) 2007—Texans, 31-13 (H) 2010—Broncos, 24-23 (D) 2012—Texans, 31-25 (D) 2013—Broncos, 37-13 (H) 2016—Broncos, 27-9 (D) 2018-Texans, 19-17 (D) 2019—Broncos, 38-24 (H) 2022—Broncos, 16-9 (D) (RS Pts.—Broncos 228, Texans 172) DENVER vs. \*INDIANAPOLIS

RS: Broncos lead series, 14-12; PS: Colts lead series, 3-0 1974—Broncos, 17-6 (B) 1977—Broncos, 27-13 (D) 1978-Colts, 7-6 (B) 1981—Broncos, 28-10 (D) 1983—Broncos, 17-10 (B) Broncos, 21-19 (D) 1985—Broncos, 15-10 (I) 1988—Broncos, 15-10 (I) 1988—Colts, 55-23 (I) 1989—Broncos, 14-3 (D) 1990—Broncos, 27-17 (I) 1993—Broncos, 35-13 (D) 2001—Colts, 29-10 (I) 2002—Colts, 23-20 (D) OT 2003—Broncos, 31-17 (I)

\*\*Colts, 41-10 (I) 2004—Broncos, 33-14 (D) \*\*Colts, 49-24 (I) -Colts, 34-31 (D) 2007—Colts, 38-20 (I) 2009—Colts, 28-16 (Í) 2010—Colts, 27-13 (D) 2013—Colts, 39-33 (I) 2014—Broncos, 31-24 (D) \*\*\*Colts, 24-13 (D) 2015—Colts, 27-24 (I) 2016—Broncos, 34-20 (D) \*\*AFC Wild Card Playoff \*\*\*AFC Divisional Playoff DENVER vs. JACKSONVILLE RS: Broncos lead series, 7-6; PS: Series tied, 1-1 1995—Broncos, 31-23 (D) 1996—'Jaguars, 30-27 (D) 1997—'\*Broncos, 42-17 (D) 1998—Broncos, 37-24 (D) 1999—Jaguars, 27-24 (J) 2004—Jaguars, 7-6 (J) 2005—Broncos, 20-7 (J) 2007—Jaguars, 23-14 (D) 2008—Jaguars, 24-17 (D) 2010—Jaguars, 24-17 (D) 2010—Broncos, 20-10 (J) 2019—Jaguars, 24-17 (D) 2019—Broncos, 23-13 (J) 1995-Broncos, 31-23 (D) 2021—Broncos, 23-13 (J) 2022—Broncos, 21-17 (London) (RS Pts.—Broncos 289, Jaguars 244) (PS Pts.—Broncos 69, Jaguars 47) \*AFC Divisional Playoff \*\*AFC Wild Card Playoff DENVER vs. \*KANSAS CITY RS: Chiefs lead series, 71-54; PS: Broncos lead series, 1-0 1960-Texans, 17-14 (D) Texans, 34-7 (Dal) Texans, 19-12 (D) Texans, 49-21 (Dal) Texans, 24-3 (D) Texans, 17-10 (Dal) 1963—Chiefs, 59-7 (D) Chiefs, 52-21 (KC) -Broncos, 33-27 (D) Chiefs, 49-39 (KC) 1965—Chiefs, 31-23 (D) Chiefs, 45-35 (KC) -Chiefs, 37-10 (KC) Chiefs, 56-10 (D) 1967—Chiefs, 52-9 (KC) Chiefs, 38-24 (D) Chiefs, 34-2 (KC) Chiefs, 30-7 (D) 1969—Chiefs, 26-13 (D) Chiefs, 31-17 (KC) 1970—Broncos, 26-13 (D) Chiefs, 16-0 (KC) 1971—Chiefs, 16-3 (D) Chiefs, 28-10 (KC) 1972—Chiefs, 45-24 (D) Chiefs, 24-21 (KC) 1973—Chiefs, 16-14 (KC) Broncos, 14-10 (D) 1974—Broncos, 17-14 (KC) Chiefs, 42-34 (D)

1975—Broncos, 37-33 (D)

1976—Broncos, 35-26 (KC)

Chiefs, 26-13 (KC)



	Broncos, 17-16 (D)  -Broncos, 23-7 (D)  Broncos, 14-7 (KC)
1977-	_Broncos 23-7 (D)
	Propose 14.7 (VC)
1070	Propose 22 17 (VC) OT
1978-	-DIUIICUS, 23-17 (NC) UT
1070	BIOIICOS, 24-3 (D)
1979-	Broncos, 24-7 (KC)  -Broncos, 23-17 (KC) OT  Broncos, 24-3 (D)  -Broncos, 24-10 (KC)  Broncos, 20-3 (D)
	Broncos, 20-3 (D)
	Chiefs, 31-14 (KC) –Chiefs, 28-14 (KC)
1981-	-Chiefs, 28-14 (KC)
	Broncos, 16-13 (D)
1982-	–Chiefs 37-16 (D)
1983-	–Broncos, 27-24 (D)
	('hiote 10 1 / (V(')
1984-	-Broncos, 21-0 (D)
	-Broncos, 21-0 (D) Chiefs, 16-13 (KC)
1985-	
1700	Broncos 14-13 (D)
1986-	Broncos, 38-17 (D)  Broncos, 38-17 (D)  Chiefs, 37-10 (KC)  Broncos, 26-17 (KC)
1700	Chiefe 37-10 (KC)
1987-	Propose 24 17 (VC)
1907-	Dropose 20 17 (NC)
1000	DI UI ICUS, 20-17 (D)
1988-	-Chiefs, 20-13 (KC)
4000	Broncos, 17-11 (Ď) –Broncos, 34-20 (Ď)
1989-	-Broncos, 34-20 (D)
	Broncos, 16-13 (KC)
1990-	–Broncos, 24-23 (D)
	Chiefs, 31-20 (KC)
1991-	–Broncos, 19-16 (D)
	Broncos, 24-20 (KC)  -Broncos, 20-19 (D)
1992-	–Broncos, 20-19 (D)
	Chiefs, 42-20 (KC)
1993-	-Chiefs, 15-7 (KC)
	Chiefs, 42-20 (KĆ) -Chiefs, 15-7 (KC) Broncos, 27-21 (D)
1994-	-(Chiefs 31-28 (L))
	Broncos, 20-17 (KC) OT
1995-	-Chiefs, 21-7 (D) Chiefs, 20-17 (KC) -Chiefs, 17-14 (KC)
	Chiefs 20-17 (KC)
1996-	-Chiefs 17-14 (KC)
1770	Broncos, 34-7 (D)  Broncos, 19-3 (D)  Chiefs, 24-22 (KC)
1997-	Proncos 10.3 (D)
1777-	Chiofe 24.22 (VC)
	**Dropose 14 10 (VC)
1000	**Broncos, 14-10 (KC)
1998-	-Broncos, 30-7 (KC) Broncos, 35-31 (D) -Chiefs, 26-10 (KC)
4000	Broncos, 35-31 (D)
1999-	-Chiefs, 26-10 (KC)
	Chiers, 10-10 (D)
2000-	-Chiefs, 23-22 (D)
	Chiefs, 20-7 (KC)
2001-	-Broncos, 20-6 (D)
	CHEIS, 20-23 (NC) OT
2002-	–Broncos, 37-34 (KC) OT
	Broncos, 31-24 (D)
2003-	-Chiefs, 24-23 (KC)
	Broncos, 45-27 (D) –Broncos, 34-24 (D)
2004-	–Broncos, 34-24 (D)
	Chiefs, 45-17 (KC)
2005-	-Broncos, 30-10 (D)
	–Broncos, 30-10 (D) Chiefs, 31-27 (KC)
2006-	-Broncos 9-6 (D) OT
2000	Chiefs 19-10 (KC)
2007-	-Broncos, 9-6 (D) OT Chiefs, 19-10 (KC) -Broncos, 27-11 (KC)
2007-	Broncos, 41-7 (D)
2000	Chiefe 22.10 (VC)
2000-	-Chiefs, 33-19 (KC)
	—Crieis, 33-19 (KC) Broncos, 24-17 (D) —Broncos, 44-13 (KC)

-Broncos, 44-13 (KĆ) Chiefs, 44-24 (D)

Broncos, 49-29 (D)
 Chiefs, 10-6 (KC)

Chiefs, 7-3 (D)

-Broncos, 17-9 (KC)

-Broncos, 27-17 (D)

2014—Broncos, 24-17 (D)

Broncos, 38-3 (D)

Broncos, 35-28 (KC)

Broncos, 29-17 (D)
Broncos, 29-16 (KC)
–Broncos, 31-24 (KC)
Chiefs, 29-13 (D)

-Broncos, 17-10 (KC)

2016-Chiefs, 30-27 (D) OT Chiefs, 33-10 (KC) Chiefs, 29-19 (KC) Chiefs, 27-24 (D) -Chiefs, 27-23 (D) Chiefs, 30-23 (KC) -Chiefs, 30-6 (D) Chiefs, 23-3 (KC) -Chiefs, 43-16 (D) Chiefs, 22-16 (KC) -Chiefs, 22-9 (KC) Chiefs, 28-24 (D) -Chiefs, 34-28 (D) Chiefs, 27-24 (KC) (RS Pts.—Chiefs 2,949, Broncos 2,545) (PS Pts.—Broncos 14, Chiefs 10) Franchise in Dallas prior to 1963 and known as Texans \*\*AFC Divisional Playoff DENVER vs. \*LAS VEGAS RS: Raiders lead series, 70-53-2; PS: Series tied, 1-1 1960—Broncos, 31-14 (D) Raiders, 48-10 (O) 1961—Raiders, 33-19 (O) Broncos, 27-24 (D) -Broncos, 44-7 (D) Broncos, 23-6 (O) -Raiders, 26-10 (D) Raiders, 35-31 (Ó) 1964—Raiders, 40-7 (O) Tie, 20-20 (D) -Raiders, 28-20 (D) Raiders, 24-13 (Ó) 1966-Raiders, 17-3 (D) Raiders, 28-10 (O) 1967—Raiders, 51-0 (O) Raiders, 21-17 (D) 1968—Raiders, 43-7 (D) Raiders, 33-27 (O) 1969—Raiders, 24-14 (D) Raiders, 41-10 (Ó) 1970—Raiders, 35-23 (Ó) Raiders, 24-19 (D) -Raiders, 27-16 (D) Raiders, 21-13 (Ó) 1972—Broncos, 30-23 (O) Raiders, 37-20 (D) -Tie, 23-23 (D) Raiders, 21-17 (O) 1974-Raiders, 28-17 (D) Broncos, 20-17 (O) -Raiders, 42-17 (D) Raiders, 17-10 (Ó) 1976-Raiders, 17-10 (D) Raiders, 19-6 (O) 1977—Broncos, 30-7 (O) Raiders, 24-14 (D) "Broncos, 20-17 (D) 1978—Broncos, 14-6 (D) Broncos, 21-6 (Ó) -Raiders, 27-3 (O) Raiders, 14-10 (D) 1980—Raiders, 9-3 (O) Raiders, 24-21 (D) -Broncos, 9-7 (D) Broncos, 17-0 (O) 1982—Raiders, 27-10 (LÁ) 1983—Raiders, 22-7 (D) Raiders, 22-20 (LA) -Broncos, 16-13 (D) Broncos, 22-19 (LA) OT -Raiders, 31-28 (LA) OT Raiders, 17-14 (D) OT -Broncos, 38-36 (D) Broncos, 21-10 (LA) Broncos, 30-14 (D) Broncos, 23-17 (LA)

Raiders, 21-20 (LA) -Broncos, 31-21 (D) Raiders, 16-13 (LA) OT Raiders, 14-9 (LA) Raiders, 23-20 (D) Raiders, 16-13 (LA) Raiders, 17-16 (D) –Broncos, 17-13 (D) Raiders, 24-0 (LA) Raiders, 23-20 (D) Raiders, 33-30 (LA) OT \*\*\*Raiders, 42-24 (LA) 1994-Raiders, 48-16 (D) Raiders, 23-13 (LA) Broncos, 27-0 (D) Broncos, 31-28 (O) Broncos, 22-21 (O) Broncos, 24-19 (D) -Raiders, 28-25 (O) Broncos, 31-3 (D)
1998—Broncos, 34-17 (O)
Broncos, 40-14 (D)
1999—Broncos, 41-40 (C) -Broncos, 16-13 (Ò) Broncos, 27-21 (D) OT -Broncos, 33-24 (Ò) Broncos, 27-24 (D) Raiders, 38-28 (O) Broncos, 23-17 (D) Raiders, 34-10 (D) Raiders, 28-16 (Ó) 2003--Broncos, 31-10 (D) Broncos, 22-8 (O) -Broncos, 31-3 (O) Raiders, 25-24 (D) -Broncos, 31-17 (O) Broncos, 22-3 (D) -Broncos, 13-3 (D) Broncos, 17-13 (O) 2007—Broncos, 23-20 (D) OT Raiders, 34-20 (O) -Broncos, 41-14 (O) Raiders, 31-10 (D) 2009—Broncos, 23-3 (O) Raiders, 20-19 (D) 2010-Raiders, 59-14 (D) Raiders, 39-23 (Ó) 2011—Raiders, 23-20 (D) Broncos, 38-24 (O) -Broncos, 37-6 (D) Broncos, 26-13 (O) 2013-Broncos, 37-21 (D) Broncos, 34-14 (O) 2014—Broncos, 41-17 (O) Broncos, 47-14 (D) 2015-Broncos, 16-10 (O) Raiders, 15-12 (D) 2016—Raiders, 30-20 (O) Broncos, 24-6 (D) 2017—Broncos, 16-10 (D) Raiders, 21-14 (O) 2018—Broncos, 20-19 (D) Raiders, 27-14 (O) 2019—Raiders, 24-16 (O) Broncos, 16-15 (D) 2020-Raiders, 37-12 (LV) Raiders, 32-31 (D) 2021-Raiders, 34-24 (D) Raiders, 17-13 (ĹV) -Raiders, 32-23 (LV) Raiders, 22-16 (D) OT (RS Pts.—Raiders 2,702, Broncos 2,545) (PS Pts.—Raiders 59, Broncos 44) \*Franchise in Los Angeles from 1982-94 and in Oakland from 1960-81 and from 1995-2019 \*\*AFC Championship \*\*\*AFC Wild Card Playoff DENVER vs. \*L.A. CHARGERS RS: Broncos lead series, 70-55-1: PS: Broncos lead series, 1-0

1988—Raiders, 30-27 (D) OT

2010-



1960—Chargers, 23-19 (D)
Chargers, 41-33 (LA) 1961—Chargers, 37-0 (SD) Chargers, 19-16 (D)
1962—Broncos, 30-21 (D)
Broncos, 23-20 (SD) 1963—Broncos, 50-34 (D)
Chargers, 58-20 (SD) 1964—Chargers, 42-14 (SD)
Chargers, 31-20 (D) 1965—Chargers, 34-31 (SD)
Chargers, 33-21 (D) 1966—Chargers, 24-17 (SD) Broncos, 20-17 (D)
1967—Chargers, 38-21 (D)
Chargers, 24-20 (SD) 1968—Chargers, 55-24 (SD)
Chargers, 47-23 (D) 1969—Broncos, 13-0 (D)
Chargers, 45-24 (SD) 1970—Chargers, 24-21 (SD) Tie, 17-17 (D)
1971—Broncos, 20-16 (D)
Chargers, 45-17 (SD) 1972—Chargers, 37-14 (SD)
1972—Chargers, 3-7-14 (SD)  Broncos, 38-13 (D)  1973—Broncos, 30-19 (D)
Broncos, 42-28 (SD) 1974—Broncos, 27-7 (D)
Chargers, 17-0 (SD) 1975—Broncos, 27-17 (SD)
Broncos, 13-10 (D) OT 1976—Broncos, 26-0 (D)
Broncos, 17-0 (SD)
1977—Broncos, 17-14 (SD) Broncos, 17-9 (D) 1978—Broncos, 27-14 (D)
Chargers, 23-0 (SD) 1979—Broncos, 7-0 (D)
Chargers, 17-7 (SD) 1980—Chargers, 30-13 (D) Broncos, 20-13 (SD)
Broncos, 20-13 (SD) 1981—Broncos, 42-24 (D)
1981—Broncos, 42-24 (D) Chargers, 34-17 (SD) 1982—Chargers, 23-3 (D)
Chargers, 30-20 (SD) 1983—Broncos, 14-6 (D)
Chargers, 31-7 (SD) 1984—Broncos, 16-13 (SD)
Broncos 16-13 (D)
1985—Chargers, 30-10 (SD) Broncos, 30-24 (D) OT 1986—Broncos, 31-14 (SD)
Chargers, 9-3 (D) 1987—Broncos, 31-17 (SD)
Broncos, 24-0 (D) 1988—Broncos, 34-3 (D)
Broncos, 12-0 (SD) 1989—Broncos, 16-10 (D)
Chargers 19-16 (SD)
1990—Chargers, 19-7 (SD) Broncos, 20-10 (D) 1991—Broncos, 27-19 (D)
Broncos, 17-14 (SD) 1992—Broncos, 21-13 (D)
Chargers, 24-21 (SD) 1993—Broncos, 34-17 (D)
Chargers, 13-10 (SD)
Broncos, 20-15 (SD)
1995—Chargers, 17-6 (SD) Broncos, 30-27 (D) 1996—Broncos, 28-17 (D)
Chargers, 16-10 (SD)
Broncos, 38-3 (D)
Broncos, 31-16 (SD)
1999—Broncos, 33-17 (SD)

ALL-TIME TE
Chargers, 12-6 (D)
2000—Broncos, 21-7 (SD)
Broncos, 38-37 (D) 2001—Chargers, 27-10 (SD)
2001—Chargers, 27-10 (SD) Broncos, 26-16 (D) 2002—Broncos, 26-9 (D)
Chargers, 30-27 (SD) OT
2003—Broncos, 37-13 (SD) Broncos, 37-8 (D)
2004—Broncos, 23-13 (D)
Chargers, 20-17 (SD) 2005—Broncos, 20-17 (D)
Broncos, 23-7 (SD)
2006—Chargers, 35-27 (D) Chargers, 48-20 (SD)
2007—Chargers, 41-3 (D) Chargers, 23-3 (SD)
2008—Broncos, 39-38 (D)
Chargers, 52-21 (SD) 2009—Broncos, 34-23 (SD)
Chargers, 32-3 (D)
2010—Chargers, 35-14 (SD) Chargers, 33-28 (D)
2011—Chargers, 29-24 (D)
Broncos, 16-13 (SD) OT 2012—Broncos, 35-24 (SD)
Broncos, 30-23 (D) 2013—Broncos, 28-20 (SD)
Chargers, 27-20 (D)
**Broncos, 24-17 (D) 2014—Broncos, 35-21 (D)
Broncos, 22-10 (SD)
2015—Broncos, 17-3 (SD) Broncos, 27-20 (D)
2016—Chargers, 21-13 (SD) Broncos, 27-19 (D)
2017—Broncos, 24-21 (D)
Chargers, 21-0 (LA) 2018—Broncos, 23-22 (LA)
Chargers, 23-9 (D)
2019—Broncos, 20-13 (LA) Broncos, 23-20 (D)
2020—Broncos, 31-30 (D) Chargers, 19-16 (LA)
2021—Broncos, 28-13 (D)
Chargers, 34-13 (LA) 2022—Chargers, 19-16 (LA) OT
2022—Chargers, 19-16 (LA) OT Broncos, 31-28 (D)
(RS Pts.—Chargers 2,716, Broncos 2,681) (PS Pts.—Broncos 24, Chargers 17)
*Franchise in San Diego from 1961-2016 **AFC Divisional Playoff
DENVER vs. *L.A. ŘAMS
RS: Rams lead series, 10-5 1972—Broncos, 16-10 (LA)
1972—Broncos, 16-10 (LA) 1974—Rams, 17-10 (D) 1979—Rams, 13-9 (D)
l 1982—Broncos, 27-24 (LA)
1985—Rams, 20-16 (LA) 1988—Broncos, 35-24 (D) 1994—Rams, 27-21 (LA) 1997—Broncos, 35-14 (D)
1994—Rams, 27-21 (LA)
1997—Broncos, 35-14 (D) 2000—Rams, 41-36 (Stl.)
2000—Rams, 41-36 (Sit.) 2002—Broncos, 23-16 (D) 2006—Rams, 18-10 (Sit.) 2010—Rams, 36-33 (D)
2006—Rams, 18-10 (StL) 2010—Rams, 36-33 (D)
2014—Rams, 22-7 (StL) 2018—Rams, 23-20 (D) 2022—Rams, 51-14 (LA)
2010—Railis, 23-20 (D) 2022—Rams, 51-14 (LA)
(RS Pts.—Rams 356, Broncos 312) *Franchise in St. Louis from 1995-2015
DENVER vs. MIAMI
RS: Dolphins lead series, 12-6-1; PS: Broncos lead series, 1-0
1966—Dolphins 24-7 (M)
Broncos, 17-7 (D) 1967—Dolphins, 35-21 (M) 1968—Broncos, 21-14 (D)
1968—Broncos, 21-14 (D) 1969—Dolphins, 27-24 (M)
1707 Dolphinis, 27:24 (W)

V3. ILAW RESUL	ł
1071_Tip 10.10 (D)	
1971—Tie, 10-10 (D) 1975—Dolphins, 14-13 (M) 1985—Dolphins, 30-26 (D) 1998—Dolphins, 31-21 (M)	
1985—Dolphins, 30-26 (D)	
1998—Dolphins, 31-21 (M)	
*Broncos, 38-3 (D)	
Broncos, 38-3 (D) 1999—Dolphins, 38-21 (D) 2001—Dolphins, 21-10 (M) 2002—Dolphins, 24-22 (D) 2004—Broncos, 20-17 (D) 2005—Dolphins, 34-10 (M) 2008—Dolphins, 34-10 (M) 2011—Broncos, 18-15 (M) OT 2014—Broncos, 39-36 (D) 2017—Dolphins, 35-9 (M) 2020—Broncos, 20-13 (D) (RS Pts.—Dolphins 451 Broncos, 346	
2001—Dolphins, 21-10 (M)	
2002—Dolphins, 24-22 (D)	
2004—Broncos, 20-17 (D)	
2003—Dolphins, 34-10 (M) 2008—Dolphins, 26-17 (D)	
2011—Broncos 18-15 (M) OT	
2014—Broncos, 39-36 (D)	
2017—Dolphins, 35-9 (M)	
2020—Broncos, 20-13 (D)	
	ı)
(PS Pts.—Broncos 38, Dolphins 3)	
*AFC Divisional Playoff	
DENVER vs. MINNESOTA	
RS: Vikings lead series, 8-7	
1972—Vikings, 23-20 (D) 1978—Vikings, 12-9 (M) OT 1981—Broncos, 19-17 (D) 1984—Broncos, 42-21 (D) 1987—Vikings, 34-27 (M) 1990—Vikings, 27-22 (M) 1991—Broncos, 13-6 (M) 1993—Vikings, 26-23 (D) 1996—Broncos, 21-17 (M) 1999—Vikings, 28-20 (M) 2007—Broncos, 22-19 (D) 2007—Broncos, 22-19 (D) 2011—Broncos, 35-32 (M) 2015—Broncos, 32-320 (D) 2019—Vikings, 27-23 (M) (RS Pts.—Broncos 339, Vikings 332)	
1981—Broncos 19-17 (D)	
1984—Broncos, 42-21 (D)	
1987—Vikings, 34-27 (M)	
1990—Vikings, 27-22 (M)	
1991—Broncos, 13-6 (M)	
1993—Vikings, 26-23 (D)	
1996—Broncos, 21-17 (M)	
1999—Vikings, 23-20 (D)	
2003—VIKINGS, 28-20 (IVI) 2007 Propose 22 10 (D) OT	
2007—BIORCOS, 22-19 (D) OT 2011 Propose 25-22 (M)	
2011—Broncos, 33-32 (N) 2015—Broncos, 23-20 (D)	
2019—Vikings 27-23 (M)	
(RS Pts.—Broncos 339, Vikings 332)	
DENVER vs. *NEW ENGLAND	
RS: Broncos lead series, 27-22;	
PS: Broncos lead series, 4-1	
1960—Broncos, 13-10 (B) Broncos, 31-24 (D)	
Broncos, 31-24 (D)	
1961—Patriots, 45-17 (B)	
Patriots, 28-24 (D) 1962—Patriots, 41-16 (B)	
Patriots, 41-10 (D)	
Patriots, 33-29 (D) 1963—Broncos, 14-10 (D) Patriots, 40-21 (B)	
Patriots, 40-21 (B)	
1964—Patriots, 39-10 (D)	
1964—Patriots, 39-10 (D) Patriots, 12-7 (B)	
1965—Broncos, 27-10 (B)	
Patriots, 28-20 (D) 1966—Patriots, 24-10 (D)	
1966—Patriots, 24-10 (D)	
Broncos, 17-10 (B) 1967—Broncos, 26-21 (D) 1968—Patriots, 20-17 (D)	
1967—Broncos, 26-21 (D)	
1908—PalliolS, 20-17 (D) Propose 25 14 (D)	
Broncos, 35-14 (B) 1969—Broncos, 35-7 (D) 1972—Broncos, 45-21 (D) 1976—Patriots, 38-14 (NE)	
1972—Broncos, 45-21 (D)	
1976—Patriots, 38-14 (NE)	
1979—Broncos, 45-10 (D)	
1976—Patriots, 38-14 (NE) 1979—Broncos, 45-10 (D) 1980—Patriots, 23-14 (NE) 1984—Broncos, 26-19 (D) 1986—Broncos, 27-20 (D)	
1984—Broncos, 26-19 (D)	
1986—Broncos, 27-20 (D)	
**Broncos, 22-17 (D) 1987—Broncos, 31-20 (D) 1988—Broncos, 21-10 (D) 1991—Broncos, 9-6 (NE)	
1987—Broncos, 31-20 (D)	
1988—BIUIICUS, 21-10 (D)	
1995—Broncos, 34-8 (NE) 1996—Broncos, 34-13 (D) 1998—Broncos, 27-21 (D) 1999—Patriots, 24-23 (NE) 2000—Patriots, 24-19 (D)	
1997—Broncos, 34-13 (D)	
1998—Broncos, 27-21 (D)	
1999—Patriots, 24-23 (NÉ)	
2000—Patriots, 28-19 (D)	
2001—Broncos, 31-20 (D)	
2002—BIORCOS, 24-16 (NE)	
2003—Palliols, 30-20 (D) 2005—Rrongos 28-20 (D)	
2001—Broncos, 31-20 (D) 2002—Broncos, 24-16 (NE) 2003—Patriots, 30-26 (D) 2005—Broncos, 28-20 (D) **Broncos, 27-13 (D)	
2.0.000, 21 10 (0)	_





2006-Broncos, 17-7 (NE) 2008—Patriots, 41-7 (NE) 2009—Broncos, 20-17 (D) OT 2011—Patriots, 41-23 (D) \*\*Patriots, 45-10 (NE) 2012—Patriots, 31-21 (NE) 2013—Patriots, 34-31 (NE) OT \*\*\*Broncos, 26-16 (D) 2014—Patriots, 43-21 (NE) 2015—Broncos, 30-24 (D) OT \*\*\*Broncos, 20-18 (D) 2016-Patriots, 16-3 (D) 2017—Patriots, 41-16 (D) 2020-Broncos, 18-12 (NE) (RS Pts.—Broncos 1,111, Patriots 1,076) (PS Pts.—Patriots 109, Broncos 105) Franchise in Boston prior to 1971 \*\*AFC Divisional Playoff \*\*\*AFC Championship DENVER vs. NEW ORLEANS DENVER vs. NEW ORLLAN; RS: Broncos lead series, 9-3 1970—Broncos, 31-6 (NO) 1974—Broncos, 33-17 (D) 1979—Broncos, 10-3 (D) 1985—Broncos, 34-23 (D) 1988—Saints, 42-0 (NO) 1994—Saints, 30-28 (D) 2000-Broncos, 38-23 (NO) 2004—Broncos, 34-13 (NO) 2008—Broncos, 34-32 (D) 2012—Broncos, 34-14 (D) 2016—Broncos, 25-23 (NO) 2020-Saints, 31-3 (D) (RS Pts.—Broncos 304, Saints 257) DENVER vs. N.Y. GIANTS RS: Broncos lead series, 7-6; PS: Giants lead series, 1-0 1972—Giants, 29-17 (NY) 1976—Broncos, 14-13 (D) 1980—Broncos, 14-9 (NY) 1986—Giants, 19-16 (NY) "Giants, 19-16 (NT)
"Giants, 39-20 (Pasadena)
1989—Giants, 14-7 (D)
1992—Broncos, 27-13 (D)
1998—Giants, 20-16 (NY) 2001—Broncos, 31-20 (D) 2005—Giants, 24-23 (NY) 2009—Broncos, 26-6 (D) 2013—Broncos, 41-23 (NY) 2017—Giants, 23-10 (D) 2021-Broncos, 27-13 (NY) (RS Pts.—Broncos 269, Giants 226) (PS Pts.—Giants 39, Broncos 20) \*Super Bowl XXI
DENVER vs. \*N.Y. JETS RS: Broncos lead series, 21-17-1; PS: Broncos lead series, 1-0 1960—Titans, 28-24 (NY) 1960—Titans, 28-24 (NY)
Titans, 30-27 (D)
1961—Titans, 35-28 (NY)
Broncos, 27-10 (D)
1962—Broncos, 32-10 (NY)
Titans, 46-45 (D)
1963—Tie, 35-35 (NY)
Jets, 14-9 (D)
1964—Jets, 30-6 (NY)
Broncos 20-16 (D) Broncos, 20-16 (D) 1965—Broncos, 16-13 (D) Jets, 45-10 (NY) 1966—Jets, 16-7 (D) 1967—Jets, 38-24 (D) Broncos, 33-24 (NY) 1968—Broncos, 21-13 (NY)

1992—Broncos, 27-16 (D) 1993—Broncos, 26-20 (NY) 1994—Jets, 25-22 (NY) OT 1996—Broncos, 31-6 (D) 1998—\*\*Broncos, 23-10 (D) 1999-Jets, 21-13 (D) 2000-Broncos, 30-23 (NY) 2002-Jets, 19-13 (NY) 2005-Broncos, 27-0 (D) 2008—Broncos, 34-17 (NY) 2010-Jets, 24-20 (D) 2011-Broncos, 17-13 (D) 2014—Broncos, 31-17 (NY) 2017—Broncos, 23-0 (D) 2018-Jets, 34-16 (NY) 2020—Broncos, 37-28 (NY) 2021—Broncos, 26-0 (D) 2022—Jets. 16-9 (D) (RS Pts.—Broncos 942, Jets 809) (PS Pts.—Broncos 23, Jets 10) Uets known as Titans prior to 1963 \*\*Jets known as Iiians privi io i \*\*AFC Championship DENVER vs. PHILADELPHIA RS: Eagles lead series, 9-5 1971—Eagles, 17-16 (P) 1975—Broncos, 25-10 (D) 1980—Eagles, 27-6 (P) 1983—Eagles, 13-10 (D) 1986—Broncos, 33-7 (P) 1989—Eagles, 28-24 (D) 1992—Eagles, 30-0 (P) 1995-Eagles, 31-13 (P) 1998—Broncos, 41-16 (D) 2005-Broncos, 49-21 (D) 2009-Eagles, 30-27 (P) 2013—Broncos, 52-20 (D) 2017—Eagles, 51-23 (P) 2021—Eagles, 30-13 (D) (RS Pts.—Broncos 332, Eagles 331) DENVER vs. PITTSBURGH RS: Broncos lead series, 15-10-1; PS: Broncos lead series, 5-3 1970—Broncos, 16-13 (D) 1971—Broncos, 22-10 (P) 1973—Broncos, 23-13 (P) 1974—Tie, 35-35 (D) OT 1975—Steelers, 20-9 (P) 1977-Broncos, 21-7 (D) \*Broncos, 34-21 (D) 1978-Steelers, 21-17 (D) \*Steelers, 33-10 (P) 1979-Steelers, 42-7 (P) 1983—Broncos, 14-10 (P) 1984—\*Steelers, 24-17 (D) 1985—Broncos, 31-23 (P) 1986-Broncos, 21-10 (P) 1988—Steelers, 39-21 (P) 1989—Broncos, 34-7 (D) \*Broncos, 24-23 (D) 1990—Steelers, 34-17 (D) 1991—Broncos, 20-13 (D) 1993—Broncos, 37-13 (D) 1997—Steelers, 35-24 (P) "Broncos, 24-21 (P) 2003—Broncos, 17-14 (D) 2005—\*\*Steelers, 34-17 (D) 2006—Broncos, 31-20 (P) 2006—Broncos, 31-20 (P) 2007—Broncos, 31-28 (D) 2009—Steelers, 28-10 (D) 2011—\*\*\*Broncos, 29-23 (D) OT 2012—Broncos, 31-19 (D) 2015-Steelers, 34-27 (P) \*Broncos, 23-16 (D) 2018—Broncos, 24-17 (D) 2020-Steelers, 26-21 (P) 2021—Steelers, 27-19 (P) (RS Pts.—Broncos 580, Steelers 558) (PS Pts.—Steelers 195, Broncos 178)
\*AFC Divisional Playoff

\*\*AFC Championship \*\*AFC Wild Card Playoff DENVER vs. SAN FRANCISCO RS: Broncos lead series, 8-7; PS: 49ers lead series, 1-0 1970—49ers, 19-14 (SF) 1973—49ers, 36-34 (D) 1979—Broncos, 38-28 (SF) 1982—Broncos, 24-21 (D) 1985-Broncos, 17-16 (D) 1988—Broncos, 16-13 (SF) OT 1989—\*49ers, 55-10 (New Orleans) 1994—49ers, 42-19 (SF) 1997—49ers, 34-17 (SF) 2000—Broncos, 38-9 (D) 2002—Broncos, 24-14 (SF 2006—49ers, 26-23 (D) OT 2010—49ers, 24-16 (London) 2014—Broncos, 42-17 (D) 2018-49ers, 20-14 (SF) 2022—Broncos, 11-10 (D) (RS Pts.—Broncos 347, 49ers 329) (PS Pts.—49ers 55, Broncos 10) \*Super Bowl XXIV
DENVER vs. SEATTLE RS: Broncos lead series, 35-20; PS: Seahawks lead series, 2-0 1977—Broncos, 24-13 (S) 1978-Broncos, 28-7 (D) Broncos, 20-17 (S) OT -Broncos, 37-34 (D) Seahawks, 28-23 (S) Broncos, 36-20 (D) Broncos, 25-17 (Ś) Seahawks, 13-10 (S) Broncos, 23-13 (D) Seahawks, 17-10 (D) Seahawks, 13-11 (S) Sednawks, 13-11 (s)
1983—Seahawks, 27-19 (S)
Broncos, 38-27 (D)
"Seahawks, 31-7 (S)
1984—Seahawks, 27-24 (D)
Broncos, 31-14 (S) -Broncos, 13-10 (D) OT Broncos, 27-24 (S) -Broncos, 20-13 (Ď) Seahawks, 41-16 (S) -Broncos, 40-17 (D) Seahawks, 28-21 (S) Seahawks, 21-14 (D) Seahawks, 42-14 (Ś) -Broncos, 24-21 (S) OT Broncos, 41-14 (D) -Broncos, 34-31 (D) OT Seahawks, 17-12 (S) Broncos, 16-10 (D) 1991—Broncos, 16-10 (D)
Seahawks, 13-10 (S)
1992—Seahawks, 16-13 (S) OT
Broncos, 10-6 (D)
1993—Broncos, 28-17 (D)
Broncos, 17-9 (S)
1994—Broncos, 16-9 (S)
Broncos, 17-10 (D)
1995—Seahawks, 27-10 (S)
Seahawks, 31-27 (D) Seahawks, 31-27 (Ď) -Broncos, 30-20 (S) Broncos, 34-7 (D)

—Broncos, 35-14 (S)

Broncos, 30-27 (D)

—Broncos, 21-16 (S) Broncos, 28-21 (D) -Seahawks, 20-17 (Ś) Broncos, 36-30 (D) OT Broncos, 38-31 (S) Broncos, 31-24 (D) Seahawks, 34-21 (S) Broncos, 20-7 (D) 2002-Broncos, 31-9 (\$)



2006—Seahawks, 23-20 (D)

1969-Broncos, 21-19 (D)

1973—Broncos, 40-28 (NY) 1976—Broncos, 46-3 (D)

1980—Broncos, 31-24 (D) 1986—Jets, 22-10 (NY)

1978-Jets, 31-28 (D)



2010—Broncos 31-14 (D)
2010—Broncos, 31-14 (D) 2013—**Seahawks, 43-8 (New Jersey)
2014—Seahawks, 26-20 (S) OT
2018—Broncos, 27-24 (D) 2022—Seahawks, 17-16 (S)
2022—Seahawks, 17-16 (S)
(RS Pts.—Broncos 1,285, Seahawks 1,078) (PS Pts.—Seahawks 74, Broncos 15)
*AFC Wild Card Playoff
**Super Bowl XLVIII
DENVER vs. TAMPA BAY
RS: Broncos lead series, 7-3
RS: Broncos lead series, 7-3 1976—Broncos, 48-13 (D) 1981—Broncos, 24-7 (TB) 1993—Buccaneers, 17-10 (D) 1996—Broncos, 27-23 (D) 1999—Buccaneers, 13-10 (TB) 2004—Broncos, 16-13 (TB) 2004—Broncos, 16-13 (D) 2012—Broncos, 31-23 (D) 2016—Broncos, 27-7 (TB) 2020—Buccaneers, 28-10 (D) (RS Pts.—Broncos 219, Buccaneers 157) DENVER vs. "TENNESSEE
1981—Broncos, 24-7 (1B) 1002 Puccapoors 17.10 (D)
1995—Buccarieers, 17-10 (D) 1996—Broncos 27-23 (D)
1999—Buccaneers, 13-10 (TB)
2004—Broncos, 16-13 (TB)
2008—Broncos, 16-13 (D)
2012—Broncos, 31-23 (D)
2016—Broncos, 27-7 (TB) 2020 Puccapoors 29.10 (D)
(RS Pts —Broncos 219 Buccaneers 157)
DENVER vs. *TENNESSEE
RS: Titans lead series, 24-16-1;
PS: Broncos lead series, 2-1
1960—Oilers, 45-25 (D)
Oilers, 20-10 (H)
1961—Oilers, 55-14 (D) Oilers, 45-14 (H)
1962—Broncos 20-10 (D)
Oilers, 34-17 (H)
Oilers, 34-17 (H) 1963—Oilers, 20-14 (H)
Ollers, 33-24 (D)
1964—Oilers, 38-17 (D) Oilers, 34-15 (H)
1965—Broncos, 28-17 (D)
Broncos, 31-21 (H)
1966—Oilers, 45-7 (H)
Broncos, 40-38 (D) 1967—Oilers, 10-6 (H)
Oilers, 20-18 (D)
1968—Oilers, 38-17 (H)
1968—Oilers, 38-17 (H) 1969—Oilers, 24-21 (H)
Tie, 20-20 (D)
1970—Oilers, 31-21 (H) 1972—Broncos, 30-17 (D) 1973—Broncos, 48-20 (H) 1974—Broncos, 37-14 (D)
1972—Biolicos, 30-17 (D) 1973—Broncos 48-20 (H)
1974—Broncos, 37-14 (D)
1976—Oilers, 17-3 (H)
1976—Oilers, 17-3 (H) 1977—Broncos, 24-14 (H) 1979—**Oilers, 13-7 (H) 1980—Oilers, 20-16 (D)
19/9—^^Ullers, 13-7 (H)
1983—Rroncos 26-14 (H)
1985—Broncos, 31-20 (D)
1983—Broncos, 26-14 (H) 1985—Broncos, 31-20 (D) 1987—Oilers, 40-10 (D)
***Broncos, 34-10 (D) 1991—Oilers, 42-14 (H)
1991—Oilers, 42-14 (H)
***Broncos, 26-24 (D) 1992—Broncos, 27-21 (D) 1995—Oilers, 42-33 (H)
1995—Oilers 42-33 (H)
2004—Broncos, 37-16 (T)
2007—Broncos, 34-20 (D)
2007—Broncos, 34-20 (D) 2010—Broncos, 26-20 (T) 2011—Titans, 17-14 (T)
2011—Titans, 17-14 (1)
2013—Broncos, 51-28 (D) 2016—Titans 13-10 (T)
2019—Broncos 16-0 (D)
2020—Titans, 16-14 (D)
2022—Titans, 17-10 (T)
(RS Pts.—Titans 1,026, Broncos 890)
2011—Ittalis, 17-14 (1) 2013—Broncos, 51-28 (D) 2016—Titans, 13-10 (T) 2019—Broncos, 16-0 (D) 2020—Titans, 16-14 (D) 2022—Titans, 17-10 (T) (RS Pts.—Titans 1,026, Broncos 890) (PS Pts.—Broncos 67, Titans 47) *Franchise in Houston prior to 1997; known as the Olders prior to 1999
**AFC Wild Card Playoff
***AFC Divisional Playoff
DENVER vs. *WASHINGTON
RS: Broncos lead series, 8-6; PS: Commanders lead series, 1-0

ALL-TIME TEAM
1970—Redskins, 19-3 (D) 1974—Redskins, 30-3 (W) 1980—Broncos, 20-17 (D) 1986—Broncos, 31-30 (D) 1987—"Redskins, 42-10 (San Diego) 1989—Broncos, 14-10 (W) 1992—Redskins, 34-3 (W) 1995—Broncos, 38-31 (D) 1998—Broncos, 38-31 (D) 1998—Broncos, 38-31 (D) 1998—Broncos, 38-16 (W) 2001—Redskins, 17-10 (D) 2005—Broncos, 21-19 (D) 2005—Broncos, 21-19 (D) 2013—Broncos, 45-21 (D) 2017—Redskins, 27-11 (W) 2013—Broncos, 17-10 (D) (RS Pts.—Commanders 308, Broncos 271) (RS Pts.—Commanders 42, Broncos 10) **Franchise known as Redskins prior to 2020* **Super Bowl XXII
DETROIT vs. ARIZONA RS: Lions lead series, 35-28-6; See Arizona vs. Detroit DETROIT vs. ATLANTA RS: Lions lead series, 25-14; See Atlanta vs. Detroit DETROIT vs. BALTIMORE RS: Ravens lead series, 5-1; See Baltimore vs. Detroit DETROIT vs. BUFFALO RS: Bills lead series, 7-4-1; See Buffalo vs. Detroit DETROIT vs. CAROLINA RS: Panthers lead series, 8-3; See Carolina vs. Detroit DETROIT vs. CHICAGO RS: Bears lead series, 104-77-5; See Chicago vs. Detroit DETROIT vs. CINCINNATI RS: Bengals lead series, 10-3; See Cincinnati vs. Detroit DETROIT vs. CLEVELAND RS: Lions lead series, 16-5; PS: Lions lead series, 16-5; PS: Lions lead series, 16-1; PS: Cowboys lead series, 16-11; PS: Cowboys lead series, 2-1; See Dallas vs. Detroit DETROIT vs. DELVER RS: Broncos lead series, 9-5; See Denver vs. Detroit DETROIT vs. GREEN BAY RS: Packers lead series, 2-0 1930—Packers, 47-13 (GB) Tie, 6-6 (P) 1932—Packers, 15-10 (CB) Spartans, 19-0 (P)
1933—Packers, 17-0 (GB) Spartans, 7-0 (P) 1934—Lions, 3-0 (GB) Packers, 3-0 (D)
1935—Packers, 13-9 (Mil) Packers, 31-7 (GB) Lions, 20-10 (D) 1936—Packers, 20-18 (GB) Packers, 26-17 (D) 1937—Packers, 26-6 (GB) Packers, 14-13 (D)
1938—Lions, 17-7 (GB)
Packers, 28-7 (D) 1939—Packers, 26-7 (GB)
Packers, 12-7 (D) 1940—Lions, 23-14 (GB) Packers, 50-7 (D) 1941—Packers, 23-0 (GB)

1942-Packers, 38-7 (Mil) Packers, 28-7 (D) 1943—Packers, 35-14 (GB) Packers, 27-6 (D) 1944—Packers, 27-6 (Mil) Packers, 14-0 (D) 1945—Packers, 57-21 (Mil) Lions, 14-3 (D) 1946-Packers, 10-7 (Mil) Packers, 9-0 (D) 1947—Packers, 34-17 (GB) Packers, 35-14 (D) 1948—Packers, 33-21 (GB) Lions, 24-20 (D) 1949—Packers, 16-14 (Mil) Lions, 21-7 (D) 1950-Lions, 45-7 (GB) Lions, 24-21 (D) 1951—Lions, 24-17 (GB) Lions, 52-35 (D) 1952—Lions, 52-17 (GB) Lions, 48-24 (D) 1953-Lions, 14-7 (GB) Lions, 34-15 (D) 1954-Lions, 21-17 (GB) Lions, 28-24 (D) 1955—Packers, 20-17 (GB) Lions, 24-10 (D) 1956-Lions, 20-16 (GB) Packers, 24-20 (D) 1957-Lions, 24-14 (GB) Lions, 18-6 (D) 1958—Tie, 13-13 (GB) Lions, 24-14 (D) 1959—Packers, 28-10 (GB) Packers, 24-17 (D) 1960—Packers, 28-9 (GB) Lions, 23-10 (D) 1961—Lions, 17-13 (Mil) Packers, 17-9 (D) 1962—Packers, 9-7 (GB) Lions, 26-14 (D) 1963—Packers, 31-10 (Mil) Tie, 13-13 (D) 1964—Packers, 14-10 (D) Packers, 30-7 (GB) 1965—Packers, 31-21 (D) Lions, 12-7 (GB) 1966-Packers, 23-14 (GB) Packers, 31-7 (D) 1967-Tie, 17-17 (GB) Packers, 27-17 (D) 1968-Lions, 23-17 (GB) Tie, 14-14 (D) 1969—Packers, 28-17 (D) Lions, 16-10 (GB) 1970-Lions, 40-0 (GB) Lions, 20-0 (D) 1971—Lions, 31-28 (D) Tie, 14-14 (Mil) 1972—Packers, 24-23 (D) Packers, 33-7 (GB) 1973-Tie, 13-13 (GB) Lions, 34-0 (D) 1974—Packers, 21-19 (Mil) Lions, 19-17 (D) 1975-Lions, 30-16 (Mil) Lions, 13-10 (D) 1976-Packers, 24-14 (GB) Lions, 27-6 (D) 1977-Lions, 10-6 (D) Packers, 10-9 (GB) 1978-Packers, 13-7 (D) Packers, 35-14 (Mil) 1979-Packers, 24-16 (Mil) Packers, 18-13 (D) 1980—Lions, 29-7 (Mil)

Lions, 24-3 (D)



1941-Packers, 23-0 (GB)

Packers, 24-7 (D)



AL	_L-IIIVIE IEA
1981—	-Lions, 31-27 (D)
1982—	Packers, 31-17 (GB) -Lions, 30-10 (GB)
1983—	Lions, 27-24 (D) -Lions, 38-14 (D)
1984—	Lions, 23-20 (Mil) OT -Packers, 41-9 (GB)
1985—	Lions, 31-28 (D) -Packers, 43-10 (GB)
	Packers, 26-23 (D) -Lions, 21-14 (GB)
1987—	Packers, 44-40 (D) -Lions, 19-16 (GB) OT
1988—	Packers, 34-33 (D) -Lions, 19-9 (Mil)
1989—	Lions, 30-14 (D) -Packers, 23-20 (Mil) OT
	Lions, 31-22 (D)
1990—	-Packers, 24-21 (D) Lions, 24-17 (GB)
1991—	-Lions, 23-14 (D) Lions, 21-17 (GB)
1992—	-Packers, 27-13 (D)
1993—	Packers, 38-10 (Mil) -Packers, 26-17 (Mil)
	Lions, 30-20 (D) **Packers, 28-24 (D)
1994—	-Packers, 38-30 (Mil) Lions, 34-31 (D)
1995—	**Packers, 16-12 (GB) -Packers, 30-21 (GB)
1996—	Lions, 24-16 (D) -Packers, 28-18 (GB)
	Packers, 31-3 (D) -Lions, 26-15 (D)
1998–	Packers, 20-10 (GB) -Packers, 38-19 (GB)
	Lions, 27-20 (D)
1999—	-Lions, 23-15 (D) Packers, 26-17 (GB)
2000—	-Lions, 31-24 (D) Packers, 26-13 (GB)
2001—	-Packers, 28-6 (GB) Packers, 29-27 (D)
2002—	-Packers, 37-31 (D)
2003—	Packers, 40-14 (GB) -Packers, 31-6 (GB) Lions, 22-14 (D)
2004—	-Packers, 38-10 (D) Packers, 16-13 (GB)
2005—	-Lions 17-3 (D)
2006—	Packers, 16-13 (GB) OT -Packers, 31-24 (D) Packers, 17-9 (GB)
2007—	-Packers, 37-26 (D) Packers, 34-13 (GB)
2008—	-Packers, 48-25 (D)
2009—	Packers, 31-21 (GB) -Packers, 26-0 (GB)
2010-	Packers, 34-12 (D) -Packers, 28-26 (GB)
2011—	Lions, 7-3 (D) -Packers, 27-15 (D)
2012—	Packers, 45-41 (GB) -Packers, 24-20 (D) Packers, 27-20 (GB)
1 2013—	-Packers, 22-9 (GB)
2014—	Lions, 40-10 (D) -Lions, 19-7 (D)
2015—	Packers, 30-20 (GB) -Lions, 18-16 (GB)
	Packers, 27-23 (D)

```
Packers, 23-20 (D)
         -Packers, 42-21 (GB)
          Packers, 31-24 (D)
2021—Packers, 35-17 (GB)
Lions, 37-30 (D)
2022—Lions, 15-9 (D)
Lions, 20-16 (GB)
(RS Pts.—Packers 3,946, Lions 3,468)
(PS Pts.—Packers 44, Lions 36)
 *Franchise in Portsmouth prior to 1934
and known as the Spartans
 *NFC Wild Card Playoff
DETROIT vs. HOUSTON
RS: Texans lead series, 4-1
2004-Lions, 28-16 (D)
2008—Texans, 28-21 (H)
2012—Texans, 34-31 (D) OT
2016—Texans, 20-13 (H)
2020—Texans, 41-25 (D)
(RS Pts.—Texans 139, Lions 118)
DETROIT vs. *INDIANAPOLIS
RS: Colts lead series, 22-19-2
1953-Lions, 27-17 (B)
Lions, 17-7 (D)
1954—Lions, 35-0 (D)
Lions, 27-3 (B)
1955—Colts, 28-13 (B)
Lions, 24-14 (D)
1956—Lions, 31-14 (B)
Lions, 27-3 (D)
1957—Colts, 34-14 (B)
          Lions, 31-27 (D)
1958—Colts, 28-15 (B)
          Colts, 40-14 (D)
1959-Colts, 21-9 (B)
          Colts, 31-24 (D)
1960-Lions, 30-17 (D)
          Lions, 20-15 (B)
1961-Lions, 16-15 (B)
          Colts, 17-14 (D)
1962-Lions, 29-20 (B)
          Lions, 21-14 (D)
1963-Colts, 25-21 (D)
        Colts, 24-21 (B)
-Colts, 34-0 (D)
Lions, 31-14 (B)
1965—Colts, 31-7 (B)
Tie, 24-24 (D)
1966—Colts, 45-14 (B)
Lions, 20-14 (D)
1967—Colts, 41-7 (B)
1968—Colts, 27-10 (D)
1969—Tie, 17-17 (B)
1973—Colts, 29-27 (D)
1977-Lions, 13-10 (B)
1980—Colts, 10-9 (D)
1985-Colts, 14-6 (I)
1991-Lions, 33-24 (I)
1997—Lions, 32-10 (D)
2000-Colts, 30-18 (i)
2004—Colts, 41-9 (D)
2008-Colts, 31-21 (Í)
2012—Colts, 35-33 (D)
2016—Lions, 39-35 (I)
2020—Colts, 41-21 (D)
(RS Pts.—Colts 971, Lions 871)
*Franchise in Baltimore prior to 1984
DETROIT vs. JACKSONVILLE
RS: Lions lead series, 5-3
RS: Lions lead series, 3-3
1995—Lions, 44-0 (D)
1998—Jaguars, 37-22 (J)
2004—Jaguars, 23-17 (J) OT
2008—Jaguars, 38-14 (D)
2012-Lions, 31-14 (J)
2016-Lions, 26-19 (D)
2020-Lions, 34-16 (J)
2022-Lions, 40-14 (D)
(RS Pts.-Lions 228, Jaguars 161)
```

DETROIT vs. KANSAS CITY
RS: Chiefs lead series, 9-5
1971—Lions, 32-21 (D) 1975—Chiefs, 24-21 (KC) OT 1980—Chiefs, 20-17 (KC) 1981—Lions, 27-10 (D)
1980—Chiefs, 20-17 (KC)
1981—Lions, 27-10 (D)
1987—Chiefs, 27-20 (D) 1988—Lions, 7-6 (KC) 1990—Chiefs, 43-24 (KC) 1996—Chiefs, 28-24 (D)
1988—Lions, /-6 (KC)
1990—Chiefs, 43-24 (KC) 1996—Chiefs, 29-24 (D)
1999—Chiefs, 20-24 (D)
2003—Chiefs, 45-17 (KC)
1999—Chiefs, 31-21 (KC) 2003—Chiefs, 45-17 (KC) 2007—Lions, 25-20 (D) 2011—Lions, 48-3 (D)
2011—Lions, 48-3 (D)
2015—Chiefs, 45-10 (London) 2019—Chiefs, 34-30 (D)
(RS Pts.—Chiefs 357, Lions 323)
DETROIT vs. *LAS VEGAS
RS: Raiders lead. 7-6
1970—Lions, 28-14 (D) 1974—Raiders, 35-13 (O) 1978—Raiders, 29-17 (O)
1974—Raiders, 35-13 (O)
1978—Raiders, 29-17 (U) 1001 Lions 16.0 (D)
1981—Lions, 16-0 (D) 1984—Raiders, 24-3 (D) 1987—Raiders, 27-7 (LA) 1990—Raiders, 38-31 (D)
1987—Raiders, 27-7 (LA)
1990—Raiders, 38-31 (D)
1996—Raiders, 37-21 (O) 2003—Lions, 23-13 (D) 2007—Lions, 36-21 (O) 2011—Lions, 26-27 (O)
2003—Lions, 23-13 (D)
2007—LIONS, 30-21 (U) 2011—Lions 28-27 (O)
2011—Lions, 20-27 (O) 2015—Lions, 18-13 (D)
2015—Lions, 18-13 (D) 2019—Raiders, 31-24 (O)
(RS Pts.—Raiders 309, Lions 265)
*Franchise in Los Angeles from 1982-94 and
in Oakland from 1960-81 and from 1995-2019
DETROIT vs. *L.A. CHARGERS RS: Chargers lead series, 7-5
1972—Lions. 34-20 (D)
1972—Lions, 34-20 (D) 1977—Lions, 20-0 (D) 1978—Lions, 31-14 (D) 1981—Chargers, 28-23 (SD) 1984—Chargers, 27-21 (SD) 1996—Chargers, 27-21 (SD)
1978—Lions, 31-14 (D)
1981—Chargers, 28-23 (SD)
1984—Chargers, 27-24 (SD)
1999—Chargers, 27-21 (3D)
2003—Chargers, 14-7 (D)
2007—Chargers, 51-14 (SD)
1770—Chargers, 20-10 (D) 1799—Chargers, 14-7 (D) 2007—Chargers, 14-7 (D) 2007—Chargers, 51-14 (SD) 2011—Lions, 38-10 (D)
2015—Chargers, 33-28 (SD) 2019—Lions, 13-10 (D)
(RS Pts.—Lions 263, Chargers 254)
*Franchise in San Diego from 1961-2016
DETROIT vs. *L.A. RAMS
RS: Rams lead series, 45-40-1;
PS: Lions lead series, 1-0
1937—Lions, 28-0 (C)
Lions, 27-7 (Ď) 1938—Rams, 21-17 (Č)
Lions, 6-0 (D)
Lions, 6-0 (D) 1939—Lions, 15-7 (D)
Rams, 14-3 (C)
1940—Lions, 6-0 (D)
Rams, 24-0 (C) 1941—Lions, 17-7 (D)
lions, 14-0 (C)
Lions, 14-0 (C) 1942—Rams, 14-0 (D) Rams, 27-7 (C)
Rams, 27-7 (C)
1944—Rams, 20-17 (D)
Lions, 26-14 (C) 1945—Rams, 28-21 (D)
1945—Rams, 28-21 (D) 1946—Rams, 35-14 (LA)
1946—Rams, 35-14 (LA) Rams, 41-20 (D)
1947—Rams, 27-13 (D)
Rams, 28-17 (LA)
1948—Rams, 44-7 (LA)
Rams, 34-27 (D)
1949—Rams, 27-24 (LA) Rams, 21-10 (D)
1950—Rams, 30-28 (D) Rams, 65-24 (LA)
Pams 65-24 (I A)



2016—Packers, 34-27 (GB)

Lions, 35-11 (D) 2018—Lions, 31-23 (D)

Packers, 31-24 (D) 2017—Lions, 30-17 (GB)

Lions, 31-0 (GB)

2019-Packers, 23-22 (GB)



#### ALL-TIME TEAM VS. TEAM RESULTS -Rams, 27-21 (D) 2014—Lions, 20-16 (D) 2018—Lions, 32-21 (M) 1998—Vikings, 29-6 (M) Vikings, 24-0 (W) Vikings, 34-13 (D) 1999—Lions, 25-23 (D) Vikings, 24-17 (M) 2000—Vikings, 31-24 (D) Vikings, 24-17 (M) 2001—Vikings, 24-17 (M) Lions, 24-22 (LA) 1952—Lions, 17-14 (LA) Lions, 24-16 (D) 2022—Dolphins, 31-27 (D) (RS Pts.—Dolphins 350, Lions 267) \*\*Lions, 31-21 (D) 1953—Rams, 31-19 (D) DETROIT vs. MINNESOTA RS: Vikings lead series, 80-41-2 1961—Lions, 37-10 (M) Lions, 13-7 (D) 2001—Vikings, 31-26 (M) Lions, 27-24 (D) Rams, 37-24 (LA) 1954—Lions, 21-3 (D) Lions, 27-24 (LA) 1962—Lions, 17-6 (M) Lions, 37-23 (D) 2002—Vikings, 31-24 (M) -Rams, 17-10 (D) Vikings, 38-36 (D) Rams, 24-13 (LA) –Lions, 28-10 (Ď) 2003—Vikings, 23-13 (D) Vikings, 34-31 (M) -Lions, 24-20 (M) 1956-Lions, 24-21 (D) Vikings, 24-14 (M) 2004—Vikings, 22-19 (M) Lions, 16-7 (LA) -Lions, 10-7 (D) Tie, 23-23 (D) Vikings, 28-27 (D) Rams, 35-17 (LA) -Lions, 31-29 (M) 2005—Vikings, 27-14 (M) Vikings, 29-7 (D) -Lions, 32-31 (M) 1958-Rams, 42-28 (D) Vikings, 21-16 (D) Lions, 41-24 (LA) -Vikings, 26-17 (M) Vikings, 28-16 (D) 1967—Tie, 10-10 (M) Vikings, 30-20 (D) 2007—Lions, 20-17 (D) OT -Lions, 17-7 (LÀ) Lions, 23-17 (D) Vikings, 42-10 (M) -Vikings, 12-10 (M) 1960-Rams, 48-35 (LÁ) Lions, 14-3 (D) Lions, 12-10 (D) -Vikings, 24-10 (M) -Lions, 14-13 (D) Vikings, 13-6 (D) 1969—Vikings, 24-10 (M) Vikings, 20-16 (D) 2009—Vikings, 27-13 (D) Lions, 28-10 (LA) Vikings, 27-13 (IV) Vikings, 27-10 (M) 2010—Vikings, 24-10 (M) Lions, 20-13 (D) 2011—Lions, 26-23 (M) OT Vikings, 27-0 (M) Vikings, 27-0 (D) 1970—Vikings, 30-17 (D) 1962—Lions, 13-10 (D) Lions, 12-3 (LA) Vikings, 30-17 (D) Vikings, 24-20 (M) -Vikings, 16-13 (D) 1963—Lions, 23-2 (LA) Rams, 28-21 (D) 1964—Tie, 17-17 (LA) Lions, 37-17 (D) Vikings, 29-10 (M) 1972—Vikings, 34-10 (D) Lions, 34-28 (D) 2012—Vikings, 20-13 (D) -Lions, 20-0 (D) Vikings, 16-14 (M) -Vikings, 23-9 (D) Vikings, 34-24 (M) 2013—Lions, 34-24 (D) Lions, 31-7 (LA) -Rams, 14-7 (D) Vikings, 28-7 (M) -Vikings, 7-6 (D) Lions, 20-16 (M) Vikings, 14-13 (M) 2014—Lions, 17-3 (M) Rams, 23-3 (LA) 1967—Rams, 31-7 (D) 1968—Rams, 10-7 (LA) Lions, 16-14 (D) -Vikings, 25-19 (M) 2015—Vikings, 26-16 (M) 1969-Lions, 28-0 (D) Lions, 17-10 (D) Vikings, 28-19 (D) 2016—Lions, 22-16 (M) OT 1970-Lions, 28-23 (LA) -Vikings, 10-9 (D) 1971—Rams, 21-13 (D) Vikings, 31-23 (M) Lions, 16-13 (D) 1972—Lions, 34-17 (ĽÁ) -Vikings, 14-7 (M) 2017-Lions, 14-7 (M) Vikings, 30-23 (D) 2018—Vikings, 24-9 (M) 1974—Rams, 16-13 (LA) Vikings, 30-21 (D) 1975—Rams, 20-0 (D) –Vikings, 17-7 (M) Lions, 45-14 (D) Vikings, 27-9 (D) 2019—Vikings, 42-30 (D) 1976—Rams, 20-17 (D) 1980-Lions, 41-20 (LA) -Vikings, 13-10 (D) 1981—Rams, 20-13 (LA) 1982—Lions, 19-14 (LA) 1983—Rams, 21-10 (LA) Vikings, 20-7 (M) 2020—Vikings, 34-20 (M) Vikings, 34-20 (D) Vikings, 14-7 (M) 1980—Lions, 27-7 (D) Vikings, 34-0 (M) Vikings, 34-0 (M) 1981—Vikings, 26-24 (M) Lions, 45-7 (D) 1982—Vikings, 34-31 (D) 1983—Vikings, 20-17 (M) 2021—Vikings, 19-17 (M) Lions, 29-27 (D) 1986—Rams, 14-10 (LA) 1987—Rams, 37-16 (D) 1988—Rams, 17-10 (LA) 2022—Vikings, 28-24 (M) Lions, 34-23 (D) 1991—Lions, 21-10 (D) (RS Pts.—Vikings 2,713, Lions 2,313) 1993—Lions, 16-13 (LA) Lions, 13-2 (D) 1999-Lions, 31-27 (D) -Vikings, 29-28 (D) Lions, 16-14 (M) DETROIT vs. NEW ENGLAND 2001—Rams, 35-0 (D) RS: Patriots lead series, 8-5 2003-Lions, 30-20 (D) -Vikings, 16-13 (M) Lions, 41-21 (D) 1985 1971-Lions, 34-7 (NE) 1976—Lions, 30-10 (D) 1979—Patriots, 24-17 (NE) 2006-Rams, 41-34 (StL) 2009-Rams, 17-10 (D) Lions, 13-10 (M) Vikings, 24-10 (D) –Vikings, 34-19 (M) 2010-Lions, 44-6 (D) 1985—Patriots, 23-6 (NE) 2012—Lions, 27-23 (D) 1987-1993-Lions, 19-16 (NE) OT 2015—Rams, 21-14 (StL) 1994-Patriots, 23-17 (D) Vikings, 17-14 (D) 2016-Lions, 31-28 (D) -Vikings, 44-17 (M) 2000-Lions, 34-9 (D) 2018—Rams, 30-16 (D) Vikings, 23-0 (D) 2002—Patriots, 20-12 (D) 2021—Rams, 28-19 (LA) -Vikings, 24-17 (M) 2006—Patriots, 28-21 (NE) (RS Pts.—Rams 1,712, Lions 1,596) Vikings, 20-7 (D) -Lions, 34-27 (M) 2010—Patriots, 45-24 (D) (PS Pts.—Lions 31, Rams 21) 2014—Patriots, 34-9 (NE) Vikings, 17-7 (D) 1991—Lions, 24-20 (D) \*Franchise in St. Louis from 1995-2015 and 2018—Lions, 26-10 (D) 2022—Patriots, 29-0 (NE) in Cleveland prior to 1946 Lions, 34-14 (M) 1992—Lions, 31-17 (D) \*\*Conference Playoff (RS Pts.—Patriots 278, Lions 249) DETROIT vs. MIÁMI DETROIT vs. NEW ORLEANS Vikings, 31-17 (D) Vikings, 31-14 (M) 1993—Lions, 30-27 (M) Vikings, 13-0 (D) 1994—Vikings, 10-3 (M) Lions, 41-19 (D) RS: Dolphins lead series, 8-5 RS: Saints lead series, 13-12-1; 1973—Dolphins, 34-7 (M) 1979—Dolphins, 28-10 (D) 1985—Lions, 31-21 (D) 1991—Lions, 17-13 (D) PS: Saints lead series, 1-0 1968-Tie, 20-20 (D) 1970—Saints, 19-17 (NO) 1972—Lions, 27-14 (D) -Vikings, 20-10 (M) Lions, 44-38 (D) 1973—Saints, 20-13 (NO) 1994-Dolphins, 27-20 (M) 1974—Lions, 19-14 (D) 1997—Dolphins, 33-30 (M) 2000—Dolphins, 23-8 (D) -Vikings, 17-13 (M) 1976—Saints, 17-16 (NO) 1977—Lions, 23-19 (D) 2002-Dolphins, 49-21 (M) Vikings, 24-22 (Ď) –Lions, 38-15 (Ď) 2006—Dolphins, 27-10 (D) 1979—Saints, 17-7 (NO) 1980—Lions, 24-13 (D) 2010-Lions, 34-27 (M) Lions, 14-13 (M)







ALL-IIIVIE IEAIVI VS.
1988—Saints, 22-14 (D) 1989—Llons, 21-14 (D) 1999—Lions, 27-10 (NO) 1992—Saints, 13-7 (D) 1993—Saints, 14-3 (NO) 1997—Saints, 35-17 (NO) 2000—Lions, 14-10 (NO) 2002—Lions, 26-21 (D) 2005—Lions, 13-12 (San Antonio) 2008—Saints, 42-7 (D) 2019—Saints, 45-27 (NO) 2011—Saints, 31-17 (NO) "Saints, 45-28 (NO)
1989—Lions, 21-14 (Ď)
1990—Lions, 27-10 (NO)
1992—Saints, 13-7 (D)
1997—Saints, 14-3 (NO)
2000—Lions, 14-10 (NO)
2002—Lions, 26-21 (D)
2005—Lions, 13-12 (San Antonio)
2008—Saints, 42-7 (D)
2009—3dills, 45-27 (NO) 2011—Saints 31-17 (NO)
*Saints, 45-28 (NO)
2014—Lions, 24-23 (D) 2015—Lions, 35-27 (NO) 2016—Lions, 28-13 (NO) 2017—Saints, 52-38 (NO) 2020—Saints, 35-29 (D)
2015—Lions, 35-27 (NO)
2016—Lions, 28-13 (NO) 2017 - Sainte E2 29 (NO)
2017—3dilis, 52-36 (NO) 2020—Saints 35-29 (D)
(RS Pts.—Saints 572, Lions 513)
(RS Pts.—Saints 572, Lions 513) (PS Pts.—Saints 45, Lions 28)
*NFC Wild Card Playoff
*DETROIT vs. N.Y. GIANTS
RS: Lions lead series, 24-21-1; PS: Lions lead series, 1-0
1930—Giants, 19-6 (P) 1931—Spartans, 14-6 (P)
Giants, 14-0 (NY)
1932—Spartans, 7-0 (P)
Spartans, 6-0 (NY) 1933—Spartans, 17-7 (P)
Giants, 13-10 (NY)
1935—**Lions, 26-7 (D)
1936—Giants, 14-7 (NY)
LIONS, 38-U (D)
1939—Lions 18-14 (D)
1941—Giants, 20-13 (NY)
1934—Lions, 9-0 (D) 1935—"Lions, 26-7 (D) 1936—Giants, 14-7 (NY) Lions, 38-0 (D) 1937—Lions, 17-0 (NY) 1939—Lions, 18-14 (D) 1941—Giants, 20-13 (NY) 1943—Tie, 0-0 (D) 1945—Giants, 35-14 (NY) 1947—Lions, 35-7 (D) 1949—Lions, 45-21 (NY) 1955—Giants, 22-16 (NY)
1945—Giants, 35-14 (NY)
1947—Lions, 35-7 (D)
1949—LIUTS, 43-21 (NT) 1953—Lions 27-16 (NY)
1955—Giants, 24-19 (D)
1958—Giants, 19-17 (D)
1962—Giants, 17-14 (NY)
1953—Lions, 27-16 (NY) 1955—Giants, 24-19 (D) 1958—Giants, 19-17 (D) 1962—Giants, 17-14 (NY) 1964—Lions, 26-3 (D) 1967—Lions, 30-7 (NY) 1969—Lions, 24-0 (D) 1972—Lions, 30-16 (D) 1974—Lions, 20-19 (D) 1976—Giants, 24-10 (NY) 1982—Giants, 13-6 (D)
1969—Lions 24-0 (D)
1972—Lions, 30-16 (D)
1974—Lions, 20-19 (D)
1976—Giants, 24-10 (NY)
1982—Giants, 13-6 (D) 1983—Lions, 15-9 (D) 1988—Giants, 30-10 (NY)
1988—Giants 30-10 (NY)
Giants, 13-10 (D) OT
Giants, 30-10 (NY) Giants, 13-10 (D) OT 1989—Giants, 24-14 (NY) 1990—Giants, 20-0 (NY) 1994—Lions, 28-25 (NY) OT 1996—Giants, 35-7 (D) 1997—Giants, 26-20 (D) OT 2000—Lions, 31-21 (NY)
1990—Giants, 20-0 (NY)
1994—Lions, 28-25 (NY) UT
1997—Giants, 33-7 (D) 1997—Giants, 26-20 (D) OT
2000—Lions, 31-21 (NY)
2004—Lions, 28-13 (NY)
2007—Giants, 16-10 (D)
2010—Giants, 28-20 (NY)
2013—Glafits, 23-20 (D) O1 2014—Lions 35-14 (D)
1997—Giants, 26-20 (D) OT 2000—Lions, 31-21 (NY) 2004—Lions, 28-13 (NY) 2007—Giants, 16-10 (D) 2010—Giants, 28-20 (NY) 2013—Giants, 23-20 (D) OT 2014—Lions, 35-14 (D) 2016—Giants, 17-6 (NY) 2017—Lions, 24-10 (NY) 2019—Lions, 31-26 (D)
2017—Lions, 24-10 (NY)
2019—Lions, 31-26 (D) 2022—Lions, 31-18 (NY)
ZUZZ—LIONS, 31-18 (NY)
(RS Pts.—Lions 819, Giants 696) (PS Pts.—Lions 26, Giants 7)
*Franchise in Portsmouth prior to 1934
and known as the Spartans
**NFL Championship
DETROIT vs. N.Y. JETS RS: Lions lead series 8-7

1979-Jets, 31-10 (NY) 1982-Jets, 28-13 (D) 1985-Lions, 31-20 (D) 1988—Jets, 17-10 (D) 1991—Lions, 34-20 (D) 1994—Lions, 18-7 (NY) 1997—Lions, 13-10 (D) 2000—Lions, 10-7 (NY) 2002—Jets, 31-14 (D) 2006—Jets, 31-24 (NY) 2010—Jets, 23-20 (D) OT 2014-Lions, 24-17 (NY) 2018—Jets, 48-17 (D) 2022—Lions, 20-17 (NY) (RS Pts.—Jets 327, Lions 295) DETROIT vs. PHILADELPHIA RS: Eagles lead series, 17-16-2; PS: Eagles lead series, 1-0 1933—Spartans, 25-0 (P) 1934-Lions, 10-0 (P) 1935-Lions, 35-0 (D) 1936-Lions, 23-0 (P) 1938—Eagles, 21-7 (D) 1940-Lions, 21-0 (P) 1941—Lions, 21-17 (D) 1945—Lions, 28-24 (D) 1948-Eagles, 45-21 (P 1949—Eagles, 22-14 (D) 1951—Lions, 28-10 (P) 1954—Tie, 13-13 (D) 1957-Lions, 27-16 (P) 1960—Eagles, 28-10 (P) 1961—Eagles, 27-24 (D) 1965-Lions, 35-28 (P) 1968-Eagles, 12-0 (D) 1971-Eagles, 23-20 (D) 1974-Eagles, 28-17 (P) 1977-Lions, 17-13 (D) 1979—Eagles, 44-7 (P) 1984-Tie, 23-23 (D) OT 1986—Lions, 13-11 (P) 1995—\*\*Eagles, 58-37 (P) 1996—Eagles, 24-17 (P) 1998—Eagles, 10-9 (P) 1998—Eagles, 10-9 (P) 2004—Eagles, 30-13 (D) 2007—Eagles, 56-21 (P) 2010—Eagles, 35-32 (D) 2012—Lions, 26-23 (P) OT 2013—Eagles, 34-20 (P) 2015—Lions, 45-14 (D) 2016—Lions, 24-23 (D) 2019—Lions, 27-24 (P) 2021—Eagles, 44-6 (D) 2022—Eagles, 38-35 (D) (RS Pts.—Eagles 760, Lions 714) (PS Pts.—Eagles 58, Lions 37) Franchise in Portsmouth prior to 1934 and known as the Spartans \*NFC Wild Card Playoff DETROIT vs. \*PITTŚBURGH RS: Steelers lead series, 17-14-2 1934-Lions, 40-7 (D) 1936—Lions, 28-3 (D) 1937—Lions, 7-3 (D) 1938—Lions, 16-7 (D) 1940-Steelers, 10-7 (D) 1942—Steelers, 35-7 (D) 1946—Lions, 17-7 (D) 1947—Steelers, 17-10 (P) 1948—Lions, 17-14 (D) 1949-Steelers, 14-7 (P) 1950—Lions, 10-7 (D) 1952—Lions, 31-6 (P) 1953-Lions, 38-21 (D) 1955-Lions, 31-28 (P) 1956-Lions, 45-7 (D) 1959—Tie, 10-10 (P)

1962-Lions, 45-7 (D)

1966-Steelers, 17-3 (P)

1967-Steelers, 24-14 (D) 1969-Steelers, 16-13 (P) 1973—Steelers, 24-10 (P) 1983-Lions, 45-3 (D) 1986—Steelers, 27-17 (P) 1989—Steelers, 23-3 (D) 1992—Steelers, 17-14 (P) 1995—Steelers, 23-20 (P) 1998—Lions, 19-16 (D) OT 2001—Steelers, 47-14 (P) 2005—Steelers, 35-21 (P) 2009—Steelers, 28-20 (D) 2013—Steelers, 37-27 (P) 2017-Steelers, 20-15 (D) 2011—Steelers, 20-10 (P) OT 2021—Tie, 16-16 (P) OT (RS Pts.—Lions 637, Steelers 576) \*Steelers known as Pirates prior to 1940 DETROIT vs. SAN FRANCÍSCO RS: 49ers lead series, 38-27-1; PS: Series tied, 1-1 1950-Lions, 24-7 (D) 49ers, 28-27 (SF) -49ers, 20-10 (D) 49ers, 21-17 (SF) 1952-49ers, 17-3 (SF) 49ers, 28-0 (D) 1953—Lions, 24-21 (D) Lions, 14-10 (SF) 1954—49ers, 37-31 (SF) Lions, 48-7 (D) 1955—49ers, 27-24 (D) 49ers, 38-21 (SF) 1956—Lions, 20-17 (D) Lions, 17-13 (SF) 1957-49ers, 35-31 (SF) Lions, 31-10 (D) \*Lions, 31-27 (SF) 1958-49ers, 24-21 (SF) Lions, 35-21 (D) -49ers, 34-13 (D) 49ers, 33-7 (SF) 1960-49ers, 14-10 (D) Lions, 24-0 (SF) -49ers, 49-0 (D) Tie, 20-20 (SF) 1962-Lions, 45-24 (D) Lions, 38-24 (SF) 1963—Lions, 26-3 (D) Lions, 45-7 (SF) 1964—Lions, 26-17 (SF) Lions, 24-7 (D) 1965—49ers, 27-21 (D) 49ers, 17-14 (SF) 1966-49ers, 27-24 (SF) 49ers, 41-14 (D) 1967—Lions, 45-3 (SF) 1968—49ers, 14-7 (D) 1969—Lions, 26-14 (SF) 1970—Lions, 28-7 (D) 1971-49ers, 31-27 (SF) 1973-Lions, 30-20 (D) 1974-Lions, 17-13 (D) 1975—Lions, 28-17 (SF) 1977—49ers, 28-7 (SF) 1978-Lions, 33-14 (D) 1980—Lions, 17-13 (D) 1981—Lions, 24-17 (D) 1981—Libris, 24-17 (D) 1983—\*\*49ers, 24-23 (SF) 1984—49ers, 30-27 (D) 1985—Libris, 23-21 (D) 1988—49ers, 20-13 (SF) 1991-49ers, 35-3 (SF) 1992-49ers, 24-6 (SF) 1993—49ers, 55-17 (D) 1994-49ers, 27-21 (D) 1995—Lions, 27-24 (D) 1996—49ers, 24-14 (SF) 1998—49ers, 35-13 (SF) 2001-49ers, 21-13 (SF)

2023 NFL Record & Fact Book

RS: Lions lead series, 8-7

1972-Lions, 37-20 (D)



2003—49ers 24-17 (SE)
2006—49ers 19-13 (D)
2008—49ers, 31-13 (SF)
2009—49ers, 20-6 (SF)
2011—49ers, 25-19 (D)
2003—49ers, 24-17 (SF) 2006—49ers, 19-13 (D) 2008—49ers, 31-13 (SF) 2009—49ers, 20-6 (SF) 2011—49ers, 25-19 (D) 2015—Lions, 32-17 (D) 2018—49ers, 47-17 (D) 2018—49ers, 41-33 (D) (RS PIS—40ers, 14-66 Lions 1, 394)
2015—Lions, 32-17 (D)
2018—49ers, 30-27 (SF)
2021—49ers, 41-33 (D)
(RS Pts.—49ers 1,466, Lions 1,394) (PS Pts.—Lions 54, 49ers 51)
(PS PIS.—LIONS 54, 49erS 51)
*Conference Playoff  **NEC Divisional Playoff
**NFC Divisional Playoff DETROIT vs. SEATTLE
RS: Seahawks lead series 11.5:
RS: Seahawks lead series, 11-5; PS: Seahwaks lead series, 1-0
1976—Lions, 41-14 (S)
PS: Seahwaks lead series, 1-0 1976—Lions, 41-14 (S) 1978—Seahawks, 28-16 (S) 1984—Seahawks, 38-17 (S) 1987—Seahawks, 37-14 (D) 1990—Seahawks, 30-10 (S) 1993—Lions, 30-10 (D) 1996—Lions, 17-16 (D) 1999—Lions, 28-20 (S) 2003—Seahawks, 35-14 (S) 2006—Seahawks, 35-14 (S) 2009—Seahawks, 32-20 (S) 2012—Lions, 28-24 (D)
1984—Seahawks, 38-17 (S)
1987—Seahawks, 37-14 (D)
1990—Seahawks, 30-10 (S)
1993—Lions, 30-10 (D)
1996—Lions, 17-16 (D)
1999—Lions, 28-20 (S)
2003—Seanawks, 35-14 (S)
2000—Seallawks, 9-0 (D)
2007—36d1dWkS, 32-20 (3) 2012—Lions 28-24 (D)
2015—Seahawks 13-10 (S)
2016—*Seahawks 26. Lions 6 (S)
2019—Seahawks, 32-20 (S) 2012—Lions, 28-24 (D) 2015—Seahawks, 13-10 (S) 2016—"Seahawks 26, Lions 6 (S) 2018—Seahawks, 28-14 (D) 2021—Seahawks, 51-29 (S) 2022—Seahawks, 48-45 (D)
2021—Seahawks, 51-29 (S)
2022—Seahawks, 48-45 (D)
(RS Pts.—Seahawks 433, Lions 339) (PS Pts.—Seahawks 26, Lions 6)
(PS Pts.—Seahawks 26, Lions 6)
*NFC Wild-Card Playoff
DETROIT vs. TAMPA BAY
RS: Lions lead series, 31-28; PS: Buccaneers lead series, 1-0
1977_Lions 16.7 (D)
1977—Lions, 16-7 (D) 1978—Lions, 15-7 (TB)
Lions. 34-23 (D)
1979—Buccaneers, 31-16 (TB)
Buccaneers, 16-14 (D)
1980—Lions, 24-10 (TB)
Lions, 27-14 (D)
1981—Buccaneers, 28-10 (TB) Buccaneers, 20-17 (D) 1982—Buccaneers, 23-21 (TB) 1983—Lions, 11-0 (TB)
1002Ruccanoors 22-21 (TR)
1983_Lions 11_0 (TR)
1 Inns 73-70 (11)
1984—Buccaneers, 21-17 (TB)
Lions, 13-7 (D) OT
1984—Buccaneers, 21-17 (TB) Lions, 13-7 (D) OT 1985—Lions, 30-9 (D)
Buccaneers, 19-16 (TB) OT 1986—Buccaneers, 24-20 (D) Lions, 38-17 (TB)
1986—Buccaneers, 24-20 (D)
Lions, 38-1/ (TB)
1987—Buccaneers, 31-27 (D)
Lions, 20-10 (TB)
1988—Buccaneers, 23-20 (D)
Buccaneers, 21-10 (TB)
Buccaneers, 21-10 (TB) 1989—Lions, 17-16 (TB)
Buccaneers, 21-10 (TB) 1989—Lions, 17-16 (TB) Lions, 33-7 (D)
Buccaneers, 21-10 (TB) 1989—Lions, 17-16 (TB) Lions, 33-7 (D) 1990—Buccaneers, 38-21 (D)
Buccaneers, 21-10 (TB) 1989—Lions, 17-16 (TB) Lions, 33-7 (D) 1990—Buccaneers, 38-21 (D) Buccaneers, 23-20 (TB) 1991—Lions, 31-3 (D)
Buccaneers, 21-10 (TB) 1989—Lions, 17-16 (TB) Lions, 33-7 (D) 1990—Buccaneers, 38-21 (D) Buccaneers, 23-20 (TB) 1991—Lions, 31-3 (D) Buccaneers 30-21 (TB)
Buccaneers, 21-10 (TB) 1989—Lions, 17-16 (TB) Lions, 33-7 (D) 1990—Buccaneers, 38-21 (D) Buccaneers, 23-20 (TB) 1991—Lions, 31-3 (D) Buccaneers, 30-21 (TB) 1992—Buccaneers, 27-23 (D)
Buccaneers, 21-10 (TB) 1989—Lions, 17-16 (TB) Lions, 33-7 (D) 1990—Buccaneers, 38-21 (D) Buccaneers, 23-20 (TB) 1991—Lions, 31-3 (D) Buccaneers, 30-21 (TB) 1992—Buccaneers, 27-23 (D)
Buccaneers, 21-10 (TB) 1989—Lions, 17-16 (TB) Lions, 33-7 (D) 1990—Buccaneers, 38-21 (D) Buccaneers, 23-20 (TB) 1991—Lions, 31-3 (D) Buccaneers, 20-21 (TB) 1992—Buccaneers, 27-23 (D) Lions, 38-7 (TB) 1993—Buccaneers, 27-10 (TB)
Buccaneers, 21-10 (TB) 1989—Lions, 17-16 (TB) Lions, 33-7 (D) 1990—Buccaneers, 38-21 (D) Buccaneers, 23-20 (TB) 1991—Lions, 31-3 (D) Buccaneers, 30-21 (TB) 1992—Buccaneers, 27-23 (D) Lions, 38-7 (TB) 1993—Buccaneers, 27-10 (TB) Lions, 23-0 (D)
Buccaneers, 21-10 (TB) 1989—Lions, 17-16 (TB) Lions, 33-7 (D) 1990—Buccaneers, 38-21 (D) Buccaneers, 23-20 (TB) 1991—Lions, 31-3 (D) Buccaneers, 30-21 (TB) 1992—Buccaneers, 27-23 (D) Lions, 38-7 (TB) 1993—Buccaneers, 27-10 (TB) Lions, 23-0 (D)
Buccaneers, 21-10 (TB) 1989—Lions, 17-16 (TB) Lions, 33-7 (D) 1990—Buccaneers, 38-21 (D) Buccaneers, 23-20 (TB) 1991—Lions, 31-3 (D) Buccaneers, 30-21 (TB) 1992—Buccaneers, 27-23 (D) Lions, 38-7 (TB) 1993—Buccaneers, 27-10 (TB) Lions, 23-0 (D) 1994—Buccaneers, 24-14 (TB) Lions, 14-9 (D)
Buccaneers, 21-10 (TB) 1989—Lions, 17-16 (TB) Lions, 33-7 (D) 1990—Buccaneers, 38-21 (D) Buccaneers, 23-20 (TB) 1991—Lions, 31-3 (D) Buccaneers, 30-21 (TB) 1992—Buccaneers, 27-23 (D) Lions, 38-7 (TB) 1993—Buccaneers, 27-10 (TB) Lions, 23-0 (D) 1994—Buccaneers, 24-14 (TB) Lions, 14-9 (D)
Buccaneers, 21-10 (TB) 1989—Lions, 17-16 (TB) Lions, 33-7 (D) 1990—Buccaneers, 38-21 (D) Buccaneers, 23-20 (TB) 1991—Lions, 31-3 (D) Buccaneers, 30-21 (TB) 1992—Buccaneers, 27-23 (D) Lions, 38-7 (TB) 1993—Buccaneers, 27-10 (TB) Lions, 23-0 (D) 1994—Buccaneers, 24-14 (TB) Lions, 14-9 (D)
Buccaneers, 21-10 (TB) 1989—Lions, 17-16 (TB) Lions, 33-7 (D) 1990—Buccaneers, 38-21 (D) Buccaneers, 23-20 (TB) 1991—Lions, 31-3 (D) Buccaneers, 20-21 (TB) 1992—Buccaneers, 27-23 (D) Lions, 38-7 (TB) 1993—Buccaneers, 27-10 (TB) Lions, 23-0 (D) 1994—Buccaneers, 24-14 (TB) Lions, 14-9 (D) 1995—Lions, 27-24 (D) Lions, 37-10 (TB) 1996—Lions, 21-6 (D) Lions, 21-6 (D) Lions, 21-6 (D) Lions, 27-0 (TB)
Buccaneers, 21-10 (TB) 1989—Lions, 17-16 (TB) Lions, 33-7 (D) 1990—Buccaneers, 38-21 (D) Buccaneers, 23-20 (TB) 1991—Lions, 31-3 (D) Buccaneers, 30-21 (TB) 1992—Buccaneers, 27-23 (D) Lions, 38-7 (TB) 1993—Buccaneers, 27-10 (TB) Lions, 23-0 (D) 1994—Buccaneers, 24-14 (TB) Lions, 14-9 (D) 1995—Lions, 27-24 (D) Lions, 37-10 (TB)

```
Lions, 27-9 (TB)
          *Buccaneers, 20-10 (TB)
1998-Lions, 27-6 (D)
          Lions, 28-25 (TB)
1999_
        -Lions, 20-3 (D)
          Buccaneers, 23-16 (TB)
        -Buccaneers, 31-10 (D)
          Lions, 28-14 (TB)
        -Buccaneers, 20-17 (D)
          Buccaneers, 15-12 (TB)
2002—Buccaneers, 23-20 (D)
2005—Buccaneers, 17-13 (TB)
2007—Lions, 23-16 (D)
2008—Buccaneers, 38-20 (D)
2010—Lions, 23-20 (TB) OT
2011—Lions, 27-20 (TB)
2013—Buccaneers, 24-21 (D)
2014—Lions, 34-17 (D)
2017-Lions, 24-21 (TB)
2019—Buccaneers, 38-17 (D)
2020—Buccaneers, 47-7 (D)
(RS Pts.—Lions 1,247, Buccaneers 1,083) (PS Pts.—Buccaneers 20, Lions 10)
 *NFC Wild Card Playoff
DETROIT vs. *TENNESSEE
RS: Titans lead series, 10-3
1971—Lions, 31-7 (H)
1975—Oilers, 24-8 (H)
1983—Oilers, 27-17 (H)
1986—Lions, 24-13 (D)
1989—Oilers, 35-31 (H)
1992—Oilers, 24-21 (D)
1995—Lions, 24-17 (H)
2001—Titans, 27-24 (D)
2004—Titans, 24-19 (T)
2008—Titans, 47-10 (D)
2012-Titans, 44-41 (T) OT
2016—Titans, 16-15 (D)
2020—Titans, 46-25 (T)
(RS Pts.-Titans 351, Lions 290)
 *Franchise in Houston prior to 1997; known
as Oilers prior to 1999
*DETROIT vs. **WASHINGTON
RS: Commanders lead series, 28-16;
PS: Commanders lead series, 3-0
1932—Spartans, 10-0 (P)
1933—Spartans, 13-0 (B)
1934-Lions, 24-0 (D)
1935—Lions, 17-7 (B)
         Lions, 14-0 (D)
1938—Redskins, 7-5 (D)
1939—Redskins, 31-7 (W)
1940—Redskins, 20-14 (D)
1942—Redskins, 15-3 (D)
1943—Redskins, 42-20 (W)
1946—Redskins, 17-16 (W)
1947—Lions, 38-21 (D)
1948—Redskins, 46-21 (W)
1951—Lions, 35-17 (D)
1956—Redskins, 18-17 (W)
1965-Lions, 14-10 (D)
1968—Redskins, 14-3 (W)
1970—Redskins, 31-10 (W)
1973—Redskins, 20-0 (D)
1976—Redskins, 20-7 (W)
1978—Redskins, 21-19 (D)
1979—Redskins, 27-24 (D)
1981—Redskins, 33-31 (W)
1982—***Redskins, 31-7 (W)
1983—Redskins, 38-17 (W)
1984—Redskins, 28-14 (W)
1985—Redskins, 24-3 (W)
1987—Redskins, 20-13 (W)
1990—Redskins, 41-38 (D) OT
1991—Redskins, 45-0 (W)
*****Redskins, 41-10 (W)
1992—Redskins, 13-10 (W)
```

1997—Redskins, 30-7 (W) 1999—Lions, 33-17 (D) \*\*\*Redskins, 27-13 (W) 2000-Lions, 15-10 (D) 2004—Redskins, 17-10 (D) 2007—Redskins, 34-3 (W) 2008—Redskins, 25-17 (D) 2009—Lions, 19-14 (D) 2010—Lions, 37-25 (D) 2013—Lions, 27-20 (W) 2016—Lions, 20-17 (D) 2019—Redskins, 19-16 (W) 2020—Lions, 30-27 (D) 2022—Lions, 36-27 (D) (RS Pts.—Commanders 944, Lions 757) (PS Pts.—Commanders 99, Lions 30) \*Franchise in Portsmouth prior to 1934 and known as the Spartans. \*\*Franchise in Boston prior to 1937; known as Redskins prior to 2020; known as Washington Football Team prior to 2022 \*\*\*NFC First-Round/Wild Card Playoff \*\*\*\*NFC Championship

GREEN BAY vs. ARIZONA RS: Packers lead series, 45-24-4; PS: Cardinals lead series, 2-1; See Arizona vs. Green Bay GREEN BAY vs. ATLANTA RS: Packers lead series, 17-14; PS: Series tied, 2-2; See Atlanta vs. Green Bay GREEN BAY vs. BALTIMORE RS: Packers lead series, 5-2; See Baltimore vs. Green Bay GREEN BAY vs. BUFFALO RS: Bills lead series, 9-5; See Buffalo vs. Green Bay GREEN BAY vs. CAROLINA RS: Packers lead series, 10-6; PS: Packers lead series, 1-0; See Carolina vs. Green Bay GREEN BAY vs. CHICAGÓ RS: Packers lead series, 104-94-6; PS: Series tied, 1-1; See Chicago vs. Green Bay GREEN BAY vs. CINCINNATI RS: Series tied, 7-7; See Cincinnati vs. Green Bay GREEN BAY vs. CLEVELAND RS: Packers lead series, 13-7; PS: Packers lead series, 1-0; See Cleveland vs. Green Bay GREEN BAY vs. DALLAS RS: Packers lead series, 17-13; PS: Series tied, 4-4; See Dallas vs. Green Bay GREEN BAY vs. DENVER RS: Packers lead series, 7-6-1; PS: Broncos lead series, 1-0; See Denver vs. Green Bay GREEN BAY vs. DETROIT RS: Packers lead series, 103-75-7; PS: Packers lead series, 2-0; See Detroit vs. Green Bay GREEN BAY vs. HOUSTON RS: Packers lead series, 4-1 2004—Packers, 16-13 (H) 2008—Texans, 24-21 (GB) 2012—Packers, 42-24 (H) 2012—Packers, 42-zq (n) 2016—Packers, 21-13 (GB) 2020—Packers, 35-20 (H) (RS Pts.—Packers 135, Texans 94) GREEN BAY vs. "INDIANAPOLIS RS: Colls lead series, 23-20-1; PS: Packers lead series, 1-0

1953—Packers, 37-14 (GB)

Packers, 35-24 (B)



2023 NFL Record & Fact Book



1995—Redskins, 36-30 (W) OT



1954—Packers, 7-6 (B) Packers, 24-13 (Mil) -Colts, 24-20 (Mil) Colts, 14-10 (B) -Packers, 38-33 (Mil) Colts, 28-21 (B) 1957—Colts, 45-17 (Mil) Packers, 24-21 (B) 1958-Colts, 24-17 (Mil) Colts, 56-0 (B) 1959-Colts, 38-21 (B) Colts, 28-24 (Mil) 1960—Packers, 35-21 (GB) Colts, 38-24 (B) -Packers, 45-7 (GB) Colts, 45-21 (B) 1962—Packers, 17-6 (B) Packers, 17-13 (GB) –Packers, 31-20 (GB) Packers, 34-20 (B) 1964—Colts, 21-20 (GB) Colts, 24-21 (B) 1965-Packers, 20-17 (Mil) Packers, 42-27 (B) \*\*Packers, 13-10 (GB) OT -Packers, 24-3 (Mil) Packers, 14-10 (B) 1967—Colts, 13-10 (B) 1968—Colts, 16-3 (GB) 1969—Colts, 14-6 (B) 1970-Colts, 13-10 (Mil) 1974—Packers, 20-13 (B) 1982-Tie, 20-20 (B) OT 1985—Colts, 37-10 (I) 1988—Colts, 20-13 (GB) 1991—Packers, 14-10 (Mil) 1997—Colts, 41-38 (I) 2000—Packers, 26-24 (GB) 2000—Packers, 26-24 (GB) 2004—Colts, 45-31 (J) 2008—Packers, 34-14 (GB) 2012—Colts, 30-27 (J) 2016—Colts, 31-26 (GB) 2020—Colts, 34-31 (J) OT (RS Pts.—Colts 1,015, Packers 979) (PS Pts.—Packers 13, Colts 10, Franchise in Baltimore prior to 1984 \*Franchise in Baltimore prior to 1984 \*Conference Playoff GREEN BAY vs. JACKSONVILLE RS: Packers lead series, 5-2 1995—Packers, 24-14 (J) 2001—Packers, 28-21 (J) 2004—Jaguars, 28-25 (GB) 2008—Jaguars, 20-16 (J) 2012—Packers, 24-15 (GB) 2016—Packers, 27-23 (J) 2020—Packers, 24-20 (GB) (RS Pts.—Packers 168, Jaguars 141) GREEN BAY vs. KANSAS CITY RS: Chiefs lead series, 8-4-1; PS: Packers lead series, 1-0 1966—\*Packers, 35-10 (Los Angeles) 1973—Tie, 10-10 (Mil) 1977—Chiefs, 20-10 (KC) 1987—Packers, 23-3 (KC) 1989—Chiefs, 21-3 (GB) 1990—Chiefs, 17-3 (GB) 1993—Chiefs, 23-16 (KC) 1996—Chiefs, 27-20 (KC) 2003—Chiefs, 40-34 (GB) OT 2007—Packers, 33-22 (KC) 2011—Chiefs, 19-14 (KC) 2015—Packers, 38-28 (GB) 2019—Packers, 31-24 (KC) 2021—Chiefs, 13-7 (KC) (RS Pts.—Chiefs 267, Packers 242) (PS Pts.—Packers 35, Chiefs 10)

GREEN BAY vs. \*LAS VEGAS RS: Packers lead series, 8-5; PS: Packers lead series, 1-0 1967—\*\*Packers, 33-14 (Miami) 1972—Raiders, 20-14 (GB) 1976—Raiders, 18-14 (O) 1978—Raiders, 28-3 (GB) 1984-Raiders, 28-7 (LA) 1987—Raiders, 20-0 (GB) 1990-Packers, 29-16 (LÁ) 1993-Packers, 28-0 (GB) 1999—Packers, 28-24 (GB) 2003-Packers, 41-7 (O) 2007—Packers, 38-7 (GB) 2011—Packers, 46-16 (GB) 2015—Packers, 30-20 (O) 2019—Packers, 42-24 (GB) (RS Pts.—Packers 320, Raiders 228) (PS Pts.—Packers 33, Raiders 14) \*Franchise in Los Angeles from 1982-94, in Oakland from 1960-81 and from 1995-2019 \*Super Bowl II GREEN BAY vs. \*L.A. CHARGERS RS: Packers lead series, 10-2 1970—Packers, 22-20 (SD) 1974—Packers, 34-0 (GB) 1978—Packers, 24-3 (SD) 1984—Chargers, 34-28 (GB) 1993—Packers, 20-13 (SD) 1996—Packers, 42-10 (GB) 1999—Packers, 31-3 (SD) 2003—Packers, 38-21 (SD) 2007—Packers, 31-24 (GB) 2011—Packers, 45-38 (SD) 2015—Packers, 27-20 (GB) 2019—Chargers, 26-11 (LA) (RS Pts.—Packers 353, Chargers 212) \*\*Tranchise in San Diego from 1961-2016

GREEN BAY vs. \*\*L.A. RAMS

RS: Packers lead series, 47-46-2;

PS: Packers lead series, 2-1 1937—Packers, 35-10 (C) Packers, 35-7 (GB) –Packers, 26-17 (GB) Packers, 28-7 (C) 1939—Rams, 27-24 (GB) Packers, 7-6 (C) 1940—Packers, 31-14 (GB) Tie, 13-13 (C) 1941—Packers, 24-7 (Mil) Packers, 17-14 (Ć -Packers, 45-28 (GB) Packers, 30-12 (C) 1944—Packers, 30-21 (GB) Packers, 42-7 (C) 1945—Rams, 27-14 (GB) Rams, 20-7 (C) 1946—Rams, 21-17 (Mil) Rams, 38-17 (LA) 1947—Packers, 17-14 (Mil) Packers, 30-10 (LA) 1948—Packers, 16-0 (GB) Rams, 24-10 (LA)

1949-Rams, 48-7 (GB)

1950—Rams, 45-14 (Mil) Rams, 51-14 (LA)

1951—Rams, 28-0 (Mil)

1952—Rams, 30-28 (Mil)

Rams, 35-7 (LA)

Rams, 42-14 (LA)

Rams, 45-27 (LÁ)

Rams, 33-17 (LÁ)

-Packers, 35-17 (Mil)

Rams, 35-27 (LA) -Packers, 30-28 (Mil)

Rams, 31-17 (LA)

1956—Packers, 42-17 (Mil)

-Rams, 38-20 (Mil)

Rams, 49-21 (LA) -Rams, 31-27 (Mil) Rams, 42-17 (LÁ) -Rams, 20-7 (GB) 1958-Rams, 34-20 (LA) Rams, 45-6 (Mil) Packers, 38-20 (LA) 1960--Rams, 33-31 (Mil) Packers, 35-21 (LA) -Packers, 35-17 (GB) Packers, 24-17 (LA) 1962-Packers, 41-10 (Mil) Packers, 20-17 (LÁ) -Packers, 42-10 (GB) Packers, 31-14 (LA) 1964—Rams, 27-17 (Mil) Tie, 24-24 (LA) 1965—Packers, 6-3 (Mil) Rams, 21-10 (LA) 1966—Packers, 24-13 (GB) Packers, 27-23 (LA) -Rams, 27-24 (LA) \*\*Packers, 28-7 (Mil) 1968-Rams, 16-14 (Mil) 1969-Rams, 34-21 (LA) 1970—Rams, 31-21 (GB) 1971—Rams, 30-13 (LA) 1973—Rams, 24-7 (LA) 1974—Packers, 17-6 (Mil) 1975—Rams, 22-5 (LÀ) 1977—Rams, 24-6 (Mil) 1978—Rams, 31-14 (LÁ) 1980—Rams, 51-21 (LA) 1981—Rams, 35-23 (LA) 1982—Packers, 35-23 (Mil) 1983—Packers, 27-24 (Mil) 1984—Packers, 31-6 (Mil) 1985—Rams, 34-17 (LA) 1988—Rams, 34-7 (GB) 1989—Rams, 41-38 (LA) 1990—Packers, 36-24 (GB) 1991—Rams, 23-21 (LA) 1992—Packers, 28-13 (GB) 1993—Packers, 36-6 (Mil) 1994—Packers, 24-17 (GB) 1995—Rams, 17-14 (GB) 1996-Packers, 24-9 (StL) 1997—Packers, 17-7 (GB) 2001—\*\*\*Rams, 45-17 (StL) 2003—Rams, 34-24 (StL) 2004-Packers, 45-17 (GB) 2006—Rams, 23-20 (GB) 2006—Rams, 23-20 (GB) 2007—Packers, 33-14 (StL) 2009—Packers, 36-17 (StL) 2011—Packers, 24-3 (GB) 2012—Packers, 30-20 (StL) 2015—Packers, 32-4-10 (GB) 2018—Rams, 29-27 (LA) 2020—\*\*\*Packers, 32-18 (GB) 2021—Packers, 36-28 (GB) 2022—Packers, 24-12 (GB) (RS PIS—Packers, 2181 Ram (RS Pts.—Packers 2,181, Rams 2,174) (PS Pts.—Packers 77, Rams 70) \*Franchise in St. Louis from 1995-2015 and in Cleveland prior to 1946 \*\*Conference Championship \*\*\*NFC Divisional Playoff GREEN BAY vs. MIAMI RS: Dolphins lead series, 10-6 1971—Dolphins, 27-6 (Mia) 1975—Dolphins, 31-7 (GB) 1979—Dolphins, 27-7 (Mia) 1985-Dolphins, 34-24 (GB) 1988—Dolphins, 24-17 (Mia)



1989—Dolphins, 23-20 (Mia) 1991—Dolphins, 16-13 (Mia)

1994—Dolphins, 24-14 (Mil) 1997—Packers, 23-18 (GB)

Super Bowl I



2000—Dolphins, 28-20 (Mia) 2002—Packers, 24-10 (GB) 2006—Packers, 34-24 (Mia) 2010—Dolphins, 23-20 (GB) OT 2014—Packers, 27-24 (Mia) 2018—Packers, 31-12 (GB) 2022—Packers, 26-20 (M)
2002—Packers, 24-10 (GB)
2006—Packers, 34-24 (Mia)
2010—Dolphins, 23-20 (GB) OT
2014—Packers, 27-24 (Mia) 2019 — Packers 21 12 (CP)
2010—Fackers, 31-12 (GB) 2022—Packers, 26-20 (M)
(RS Pts.—Dolphins 365, Packers 313)
GREEN BAY vs. MINNESOTA
RS: Packers lead series, 64-56-3;
PS: Series tied, 1-1
1961—Packers, 33-7 (Minn) Packers, 28-10 (Mil)
1962—Packers, 34-7 (GB)
Packers, 48-21 (Minn)
Packers, 48-21 (Minn) 1963—Packers, 37-28 (Minn)
Packers, 28-7 (GB)
1964—Vikings, 24-23 (GB)
Packers, 42-13 (Minn) 1965—Packers, 38-13 (Minn)
1965—Packers, 38-13 (Minn) Packers, 24-19 (GB)
1966—Vikings, 20-17 (GB)
Packers, 28-16 (Minn)
1967—Vikings, 10-7 (Mil)
Packers 30-27 (Minn)
1968—Vikings, 26-13 (Mil) Vikings, 14-10 (Minn) 1969—Vikings, 19-7 (Minn)
Vikings, 14-10 (Minn)
1969—Vikings, 19-7 (Minn)
Vikings, 9-7 (Mil) 1970—Packers, 13-10 (Mil) Vikings, 10-3 (Minn) 1971—Vikings, 24-13 (GB)
Vikings, 10-3 (Minn)
1971—Vikings, 24-13 (GB)
Vikings, 3-0 (Minn) 1972—Vikings, 27-13 (GB)
1972—Vikings, 27-13 (GB)
Packers, 23-7 (Minn)
1973—Vikings, 11-3 (Minn)
Vikings, 31-7 (GB) 1974—Vikings, 32-17 (GB)
Packers, 19-7 (Minn)
1975—Vikings, 28-17 (GB) Vikings, 24-3 (Minn)
Vikings, 24-3 (Minn)
1976—Vikings, 17-10 (Mil)
Vikings, 20-9 (Minn) 1977—Vikings, 19-7 (Minn)
1977—Vikings, 19-7 (Minn) Vikings, 13-6 (GB)
1978—Vikings, 21-7 (Minn)
Tie, 10-10 (GB) OT
1979—Vikings, 27-21 (Minn) OT
1979—Vikings, 27-21 (Minn) OT Packers, 19-7 (Mil)
1980—Packers, 16-3 (GB) Packers, 25-13 (Minn)
Packers, 25-13 (Minn) 1981—Vikings, 30-13 (Mil)
1981—Vikings, 30-13 (Mil)
1982—Packers, 26-7 (Mil)
Packers, 35-23 (Minn) 1982—Packers, 26-7 (Mil) 1983—Vikings, 20-17 (GB) OT
Packers, 29-21 (Minn)
1984—Packers, 45-17 (Mil)
Packers, 38-14 (Minn)
1985—Packers, 20-17 (Mil)
Packers, 27-17 (Minn) 1986—Vikings, 42-7 (Minn)
Vikings, 42 7 (Vilini)
Vikings, 32-6 (GB) 1987—Packers, 23-16 (Minn) Packers, 16-10 (Mil) 1988—Packers, 34-14 (Minn) Packers, 18-6 (GB)
Packers, 16-10 (Mil)
1988—Packers, 34-14 (Minn)
Packers, 18-6 (GB)
Packers, 20-19 (Mil) 1990—Packers, 24-10 (Mil)
Vikings, 23-7 (Minn)
1991—VIKITUS, 30-21 (GB)
Packers, 27-7 (Minn)
1992—Vikinas, 23-20 (GB) OT
Vikings, 27-7 (Minn)
1993—Vikings, 15-13 (Minn) Vikings, 21-17 (Mil)
Vikings, 21-17 (Mil) 1994—Packers, 16-10 (GB) Vikings, 13-10 (Minn) OT
Vikings, 13-10 (Minn) OT
• • • •

1995—Packers, 38-21 (GB) Vikings, 27-24 (Minn) -Vikings, 30-21 (Minn) Packers, 38-10 (GB) -Packers, 38-32 (GB) Packers, 27-11 (Minn) -Vikings, 37-24 (GB) Vikings, 28-14 (Minn)
1999—Packers, 23-20 (GB)
Vikings, 24-20 (Minn)
2000—Packers, 26-20 (GB) OT
Packers, 33-28 (Minn) 2001—Vikings, 35-13 (Minn) Packers, 24-13 (GB) 2002-Vikings, 31-21 (Minn) Packers, 26-22 (GB) 2003-Vikings, 30-25 (GB) Packers, 30-27 (Minn) -Packers, 34-31 (GB) Packers, 34-31 (Minn) \*Vikings, 31-17 (GB) 2005—Vikings, 23-20 (Minn) Vikings, 20-17 (GB) -Packers, 23-17 (Minn) Packers, 9-7 (GB) 2007—Packers, 23-16 (Minn) Packers, 34-0 (GB)
-Packers, 24-19 (GB)
-Vikings, 28-27 (Minn) VIKINGS, 28-27 (Willin) 2009—Vikings, 30-23 (Minn) Vikings, 38-26 (GB) 2010—Packers, 28-24 (GB) Packers, 31-3 (Minn) 2011—Packers, 33-27 (Minn) Packers, 45-7 (GB) 2012—Packers, 23-14 (GB) Vikings, 37-34 (Minn) \*Packers, 24-10 (GB) 2013-Packers, 44-31 (Minn) Tie, 26-26 (GB) OT 2014—Packers, 42-10 (GB) Packers, 24-21 (Minn) 2015 -Packers, 30-13 (Minn) Vikings, 20-13 (GB) 2016-Vikings, 17-14 (Minn) Packers, 38-25 (GB) 2017—Vikings, 23-10 (Minn) Vikings, 16-0 (GB) 2018—Tie, 29-29 (GB) OT Vikings, 24-17 (Minn) 2019—Packers, 21-16 (GB) Packers, 23-10 (Minn) 2020—Packers, 43-34 (Minn) Vikings, 28-22 (GB) 2021—Vikings, 34-31 (Minn) Packers, 37-10 (GB) -Vikings, 23-7 (Minn) Packers, 41-17 (GB) (RS Pts.—Packers 2,730, Vikings 2,414) (PS Pts.—Packers 41, Vikings 41) \*NFC Wild Card Playoff GREEN BAY vs. NÉW ENGLAND RS: Series tied, 6-6; PS: Packers lead series, 1-0 1973-Patriots, 33-24 (NE) 1979—Packers, 27-14 (GB) 1985—Patriots, 26-20 (NE) 1988—Packers, 45-3 (Mil) 1994—Patriots, 17-16 (NÉ) 1994—Patitols, 17-10 (NE) 1996—"Packers, 35-21 (New Orleans) 1997—Packers, 28-10 (NE) 2002—Packers, 28-10 (NE) 2006—Patriots, 35-0 (GB) 2010—Patriots, 31-27 (NE) 2014—Packers, 26-21 (GB) 2018—Patriots, 31-17 (NE) 2022—Packers, 27-24 (GB) OT (RS Pts.—Packers 285, Patriots 255)

(PS Pts.—Packers 35, Patriots 21) Super Bowl XXXI GRÉEN BAY vs. NEW ORLEANS RS: Packers lead series, 17-10 1968-Packers, 29-7 (Mil) 1971—Saints, 29-21 (Mil) 1972—Packers, 30-20 (NO) 1973—Packers, 30-10 (Mil) 1975—Saints, 20-19 (NO) 1976—Packers, 22-27 (Mil) 1976—Packers, 22-27 (Mil) 1977—Packers, 24-20 (NO) 1978—Packers, 28-17 (Mil) 1979—Packers, 28-19 (Mil) 1981—Packers, 35-7 (NO) 1984—Packers, 23-13 (NO) 1985—Packers, 38-14 (Mil) 1986—Saints, 24-10 (NO) 1987—Saints, 33-24 (NO) 1989—Packers, 35-34 (GB) 1993—Packers, 19-17 (NO) 1995-Packers, 34-23 (NO) 2002—Saints, 35-20 (NO) 2005—Packers, 52-3 (GB) 2006—Saints, 34-27 (GB) 2008—Saints, 51-29 (NO) 2011—Packers, 42-34 (GB) 2012—Packers, 28-27 (GB) 2014—Saints, 44-23 (NO) 2017—Saints, 26-17 (GB) 2020—Packers, 37-30 (NO) 2021—Saints, 38-3 (Jacksonville) (RS Pts.—Packers 737, Saints 656) GREEN BAY vs. N.Y. GIANTS RS: Packers lead series, 29-24-2; PS: Packers lead series, 5-3 1928—Giants, 6-0 (GB) Packers, 7-0 (NY) 1929—Packers, 20-6 (NY) 1930—Packers, 14-7 (GB) Giants, 13-6 (NY) 1931—Packers, 27-7 (GB) Packers, 14-10 (NY) 1932—Packers, 13-0 (GB) Giants, 6-0 (NY) 1933—Giants, 10-7 (Mil) Giants, 17-6 (NY) 1934—Packers, 20-6 (Mil) Giants, 17-3 (NY) 1935—Packers, 16-7 (GB) 1936—Packers, 26-14 (NY) 1937—Giants, 10-0 (NY) 1938—Giants, 15-3 (NY) \*Giants, 23-17 (NY) 1939—\*Packers, 27-0 (Mil) 1940—Giants, 7-3 (NY) 1942—Tie, 21-21 (NY) 1943—Packers, 35-21 (NY) 1944—Giants, 24-0 (NÝ) \*Packers, 14-7 (NY) 1945—Packers, 23-14 (NY) 1947-Tie, 24-24 (NY) 1948-Giants, 49-3 (Mil) 1949—Giants, 30-10 (GB) 1952—Packers, 17-3 (NY) 1957—Giants, 31-17 (GB) 1959—Giants, 20-3 (NY) 1961—Packers, 20-17 (Mil) \*Packers, 37-0 (GB) 1962—\*Packers, 16-7 (NY) 1967—Packers, 48-21 (NY) 1969—Packers, 20-10 (Mil) 1971—Giants, 42-40 (GB) 1971—Glaffis, 42-40 (GB) 1973—Packers, 16-14 (New Haven) 1975—Packers, 40-14 (Mil) 1980—Giants, 27-21 (NY) 1981—Packers, 27-14 (NY) Packers, 26-24 (Mil)

1982-Packers, 27-19 (NY)





ALL-I IIVIE I EAIVI
1983—Giants, 27-3 (NY)
1985—Packers, 23-20 (GB) 1986—Giants, 55-24 (NY) 1987—Giants, 20-10 (NY) 1992—Giants, 27-7 (NY)
1986—Giants, 55-24 (NY)
1987—Giants, 20-10 (NY)
1992—Giants, 27-7 (NY)
1995—Packers, 14-6 (GB)
1998—Packers, 37-3 (NY)
2001—Packers, 34-25 (NY)
1995—Packers, 14-6 (GB) 1998—Packers, 37-3 (NY) 2001—Packers, 34-25 (NY) 2004—Glants, 14-7 (GB) 2007—Packers, 35-13 (NY)
2007—Packers, 35-13 (NY)
Giarits, 23-20 (GD) OT
2010—Packers, 45-17 (GB) 2011—Packers, 38-35 (NY)
2011—Packers, 38-35 (NY)
***Giants, 38-10 (MY) 2012—Giants, 38-10 (NY) 2013—Giants, 27-13 (NY) 2016—Packers, 23-16 (GB)
2012—GidillS, 30-10 (NT) 2012—Ciante 27 12 (NV)
2013—Gidnis, 27-13 (NT) 2016—Dackers 22-16 (CR)
****Packers, 38-13 (GB)
2019—Packers 31-13 (NY)
2019—Packers, 31-13 (NY) 2022—Giants, 27-22 (London)
(RS Pts.—Packers 999, Giants 980)
(RS Pts.—Packers 999, Giants 980) (PS Pts.—Packers 189, Giants 110)
*NFL Championship
**NFC Championship Game
***NFC Divisional Playoff  ***NFC Wild Card Playoff
IVI C VVIIU CAIU FIAVOII
GREEN BAY vs. N.Y. JETS
RS: Jets lead series, 9-5
1973—Packers, 23-7 (IVIII)
1979—Jets, 27-22 (GB) 1001 Lots 20 2 (NV)
1982 lets 15_13 (NIV)
1985— Jets 24-3 (Mil)
R3. Jets lead series, 9-3 1973—Packers, 23-7 (Mil) 1979—Jets, 27-22 (GB) 1981—Jets, 28-3 (NY) 1982—Jets, 15-13 (NY) 1985—Jets, 24-3 (Mil) 1991—Jets, 19-16 (NY) OT
1994—Packers, 17-10 (GB)
2000—Jets, 20-16 (GB)
2002—Jets, 42-17 (NY)
1791—368, 17-10 (M) 1994—Packers, 17-10 (GB) 2000—Jets, 20-16 (GB) 2002—Jets, 42-17 (NY) 2006—Jets, 38-10 (GB)
2010—Packers, 9-0 (NY) 2014—Packers, 31-24 (GB) 2018—Packers, 44-38 (NY) OT 2022—Jets, 27-10 (GB)
2014—Packers, 31-24 (GB)
2010—Packers, 44-30 (NT) OT 2022 Lote 27 10 (CP)
(RS Pts.—Jets 319, Packers 234)
GREEN BAY vs. PHILADELPHIA
RS: Packers lead series, 27-16
PS: Eagles lead series, 2-1
1933—Packers, 35-9 (GB) Packers, 10-0 (P) 1934—Packers, 19-6 (GB) 1935—Packers, 13-6 (P) 1937—Packers, 37-7 (Mil) 1939—Packers, 23-16 (P) 1940—Packers, 27-20 (GB) 1942—Packers, 70-0 (P) 1946—Packers, 79-7 (P) 1947—Eagles, 28-14 (P) 1951—Packers, 37-24 (GB) 1952—Packers, 12-10 (MII) 1954—Packers, 37-14 (P) 1958—Packers, 33-35 (GB)
1934—Packers, 19-6 (GB)
1935—Packers, 13-6 (P)
1937—Packers, 37-7 (IVIII)
1939—Packers, 23-10 (P) 1040 — Packers, 27-20 (CP)
1940—Packers, 27-20 (GB) 1942—Packers, 7-0 (P)
1946—Packers 19-7 (P)
1947—Eagles, 28-14 (P)
1951—Packers, 37-24 (GB)
1952—Packers, 12-10 (Mil)
1954—Packers, 37-14 (P)
1958—Packers, 38-35 (GB) 1960—*Eagles, 17-13 (P)
1960—*Eagles, 17-13 (P)
1962—Packers, 49-0 (P)
1968—Packers, 30-13 (GB)
1970—Packers, 30-17 (MIII) 1074 Eagles 26.14 (D)
1974—Lagies, 30-14 (F) 1976—Packers 28-13 (GR)
1978—Fagles 10-3 (P)
1979—Eagles, 21-10 (GB)
1900— Edgies, 17-13 (P) 1962—Packers, 49-0 (P) 1968—Packers, 30-13 (GB) 1970—Packers, 30-17 (Mil) 1974—Eagles, 36-14 (P) 1976—Packers, 28-13 (GB) 1978—Eagles, 10-3 (P) 1979—Eagles, 21-10 (GB) 1987—Packers, 16-10 (GB) OT 1990—Eagles, 31-0 (P) 1991—Eagles, 20-3 (GB) 1992—Packers, 27-24 (Mil)
1990—Eagles, 31-0 (P)
1991—Eagles, 20-3 (GB)
1992—Packers, 27-24 (Mil)
1993—Eagles, 20-1 / (GB)
1994—Eagles, 13-7 (P) 1006—Packers 20 12 (CP)
1770—Faukeis, 37-13 (GB) 1997—Faules 10-9 (D)
1991—Eagles, 20-14 (Mil) 1992—Packers, 27-24 (Mil) 1993—Eagles, 20-17 (GB) 1994—Eagles, 13-7 (P) 1996—Packers, 39-13 (GB) 1997—Eagles, 10-9 (P) 1998—Packers, 24-16 (GB)

```
2003—Eagles, 17-14 (GB)
_**Eagles, 20-17 (P) OT
2004—Eagles, 47-17 (P)
2005—Eagles, 19-14 (P)
2006—Eagles, 31-9 (P)
2007—Packers, 16-13 (GB)
2010—Packers, 27-20 (P)
***Packers, 21-16 (P)
2013-Eagles, 27-13 (GB)
2014—Packers, 53-20 (GB)
2016-Packers, 27-13 (P)
2019—Eagles, 34-27 (GB)
2020-Packers, 30-16 (GB)
2022—Eagles, 40-33 (P)
(RS Pts.—Packers 920, Eagles 749)
(PS Pts.—Eagles 53, Packers 51)
(PS Mts.—Edgies 30, 1 decors 31,

*NFL Championship

**NFC Divisional Playoff

***NFC Wild Card Playoff

GREEN BAY vs. *PITTSBURGH

Decorporations load carries 19.16:
RS: Packers lead series, 19-16;
PS: Packers lead series, 1-0
1933-Packers, 47-0 (GB)
1935-Packers, 27-0 (GB)
           Packers, 34-14 (P)
1936-Packers, 42-10 (Mil)
1938—Packers, 20-0 (GB)
1940—Packers, 24-3 (Mil)
1941—Packers, 54-7 (P)
1942-Packers, 24-21 (Mil)
1946-Packers, 17-7 (GB)
1947-Steelers, 18-17 (Mil)
1948-Steelers, 38-7 (P)
1949—Steelers, 30-7 (Mil)
1951—Packers, 35-33 (Mil)
Steelers, 28-7 (P)
1953—Steelers, 31-14 (P)
1954—Steelers, 21-20 (GB)
1957—Packers, 27-10 (P)
1960—Packers, 19-13 (P)
1963—Packers, 33-14 (Mil)
1965-Packers, 41-9 (P)
1967—Steelers, 24-17 (GB)
1969—Packers, 38-34 (P)
1970—Packers, 20-12 (P)
1975—Steelers, 16-13 (Mil)
1980-Steelers, 22-20 (P)
1983-Steelers, 25-21 (GB)
1986-Steelers, 27-3 (P)
1992—Packers, 17-3 (GB)
1995—Packers, 24-19 (GB)
1998-Steelers, 27-20 (P)
2005—Steelers, 20-10 (GB)
2009—Steelers, 37-36 (P)
2009—Steelers, 37-36 (P)
2010—"Packers, 31-25 (North Texas)
2013—Steelers, 38-31 (GB)
2017—Steelers, 31-28 (P)
2021—Packers, 27-17 (GB)
(RS Pts.—Packers 31, Steelers 25)
"Steelers frown as Prises wice to 104
  Steelers known as Pirates prior to 1940
  *Super Bowl XIV
GRÉEN BAY vs. SAN FRANCISCO
RS: Packers lead series, 34-28-1;
PS: 49ers lead series, 5-4
1950-Packers, 25-21 (GB)
           49ers, 30-14 (SF)
1951-49ers, 31-19 (SF)
1952-49ers, 24-14 (SF)
1953-49ers, 37-7 (Mil)
           49ers, 48-14 (SF)
1954-49ers, 23-17 (Mil)
           49ers, 35-0 (SF)
         -Packers, 27-21 (Mil)
Packers, 28-7 (SF)
1956—49ers, 17-16 (GB)
49ers, 38-20 (SF)
1957—49ers, 24-14 (Mil)
```

49ers, 27-20 (SF) 1958—49ers, 33-12 (Mil)
1958—49ers, 33-12 (Mil)
1930—49615, 33-12 (IVIII)
49ers, 48-21 (SF)
1959—Packers, 21-20 (GB)
Packers, 36-14 (SF)
1960—Packers, 41-14 (Mil)
Packers, 13-0 (SF) 1961—Packers, 30-10 (GB)
1961—Packers, 30-10 (GB)
49ers, 22-21 (SF)
10/2 D1 21 12 (MII)
1962—Packers, 31-13 (Mil)
Packers, 31-21 (SF)
1963—Packers, 28-10 (Mil)
Dackore 21 17 (SE)
Packers, 21-17 (SF) 1964—Packers, 24-14 (Mil)
1964—Packers, 24-14 (Mil)
49ers, 24-14 (SF)
1965—Packers 27-10 (GR)
1965—Packers, 27-10 (GB) Tie, 24-24 (SF)
11e, 24-24 (SF)
1966—49ers, 21-20 (SF)
Packers, 20-7 (Mil)
1067 Dackors 12.0 (CP)
1967—Packers, 13-0 (GB) 1968—49ers, 27-20 (SF)
1968—49ers, 27-20 (SF)
1969—Packers 14-7 (Mil)
107040ers_26_10 (SE)
1070—47613, 20°10 (31)
1972—Packers, 34-24 (IVIII)
1973—49ers, 20-6 (SF)
1974—49ers 7-6 (SF)
1970—49ers, 26-10 (SF) 1972—Packers, 34-24 (Mil) 1973—49ers, 20-6 (SF) 1974—49ers, 7-6 (SF) 1976—49ers, 26-14 (GB) 1977—Packers, 16-14 (Mil) 1980—Packers, 23-16 (Mil) 1981—49ers, 31-37 (Mil) 1986—49ers, 31-17 (Mil) 1987—49ers, 23-12 (GB) 1989—Packers, 21-17 (SF)
1770—47613, 20-14 (GD)
1977—Packers, 16-14 (Mil)
1980—Packers, 23-16 (Mil)
108140ers 13_3 (Mil)
100/ 40 oro 21 17 (Mil)
1980—49ers, 31-17 (IVIII)
1987—49ers, 23-12 (GB)
1989—Packers 21-17 (SF)
1000 40ors 24.20 (CP)
1990—49ers, 24-20 (GB) 1995—*Packers, 27-17 (SF) 1996—Packers, 23-20 (GB) OT
1995— Packers, 27-17 (SF)
1996—Packers, 23-20 (GB) OT
*Packers, 35-14 (GB)
1997—**Packers, 23-10 (SF)
1777— Fackers, 23-10 (31)
1998—Packers, 36-22 (GB)
1998—Packers, 36-22 (GB) ***49ers, 30-27 (SF)
1999_Packers 20.3 (SE)
2000—Packers, 31-28 (GB)
2000—Packers, 31-28 (GB)
2001—***Packers, 25-15 (GB)
2002—Packers 20-14 (SF)
2003 Packers 20.10 (CR)
2003—I dekers, 20-10 (OD)
2003—Packers, 20-10 (GB) 2006—Packers, 30-34 (CR)
2009—Packers, 30-24 (GB) 2010—Packers, 34-16 (GB) 2012—40ors, 30-22 (CP)
2010—Packers, 34-16 (GB)
2012—49ers, 30-22 (GB)
*49ers, 45-31 (SF)
2013—49ers, 34-28 (SF)
***49ers 23-20 (GR)
2015 Deckers 17.2 (CE)
***49ers, 23-20 (GB) 2015—Packers, 17-3 (SF) 2018—Packers, 33-30 (GB)
2018—Packers, 33-30 (GB)
7019—49ers 37-8 (SE)
**49ers, 37-20 (SF) 2020—Packers, 34-17 (SF) 2021—Packers, 30-28 (SF)
47613, 37-20 (31)
2020—Packers, 34-17 (SF)
2021—Packers, 30-28 (SF)
*49ers, 13-10 (SF)
(RS Pts.—Packers 1,334, 49ers 1,296
(RS Pts.—Packers 1,334, 49ers 1,296 (PS Pts.—Packers 218, 49ers 204)
(PS Pts.—Packers 218, 49ers 204)
*NFC Divisional Playoff **NFC Championship
**NFC Championship
***NEC Wild Cord Playoff
***NFC Wild Card Playoff
GREEN BAY vs. SEATTLE
RS: Packers lead series, 12-8;
PS: Packers lead series, 3-1
r 3. r dukers ledu series, 3-1
1976—Packers, 27-20 (Mil)
1978—Packers, 45-28 (Mil)
1976—Packers, 27-20 (Mil) 1978—Packers, 45-28 (Mil) 1981—Packers, 34-24 (GB)
1004 Cookeaste 20 24 (AS)
1984—Seanawks, 30-24 (MIII)
1987—Seahawks, 24-13 (S)
1990—Seahawks 20-14 (Mil)
1006 Dackore 21 10 (C)
1770—FdUNCIS, 31-10 (S)
1984—Seahawks, 30-24 (Mil) 1987—Seahawks, 24-13 (S) 1990—Seahawks, 20-14 (Mil) 1996—Packers, 31-10 (S) 1999—Seahawks, 27-7 (GB)
2003—Packers, 35-13 (GB)
2003—Packers, 35-13 (GB) *Packers, 33-27 (GB) OT
2005 Design 22 47 (CD) UT
2005—Packers, 23-17 (GB)



2000—Packers, 6-3 (GB)



HOUSTON vs. ATLANTA

2006—Seahawks, 34-24 (S)
2006—Seahawks, 34-24 (S) 2007—**Packers, 42-20 (GB)
2008—Packers, 27-17 (S) 2009—Packers, 48-10 (GB)
2009—Packers, 48-10 (GB) 2012—Soahawks 14-12 (S)
2012—Seahawks, 14-12 (S) 2014—Seahawks, 36-16 (S)
***Seahawks, 28-22 (S) OT
2015—Packers, 27-17 (GB)
2016—Packers, 38-10 (GB)
2017—Packers, 17-9 (GB)
2010—36didwks, 27-24 (3) 2010—**Parkers 28-23 (GR)
2014—Seallawks, 36-16 (S) ***Seahawks, 28-22 (S) OT 2015—Packers, 27-17 (GB) 2016—Packers, 38-10 (GB) 2017—Packers, 17-9 (GB) 2018—Seahawks, 27-24 (S) 2019—**Packers, 28-23 (GB) 2021—Packers, 17-0 (S) (PS Pts.—Packers, 303 Seahawks, 387)
(RS Pts.—Packers 503, Seahawks 387) (PS Pts.—Packers 125, Seahawks 98)
(PS Pts.—Packers 125, Seahawks 98)
*NFC Wild Card Playoff
**NFC Divisional Playoff ***NFC Championship
GREEN BAY vs. TAMPA BAY
RS: Packers lead series, 33-22-1;
PS: Series tied, 1-1
1977—Packers, 13-0 (TB) 1978—Packers, 9-7 (GB) Packers, 17-7 (TB)
1978—Packers, 9-7 (GB)  Packers 17-7 (TR)
1979—Buccaneers, 21-10 (GB)
Buccaneers, 21-3 (TB)
1980—Tie, 14-14 (TB) OT
Buccaneers, 20-17 (Mil)
1981—Buccaneers, 21-10 (GB)
Buccaneers, 37-3 (TB) 1983—Packers, 55-14 (GB)
Packers, 12-9 (TB) OT
1984—Buccaneers, 30-27 (TB) OT
Packers, 27-14 (GB)
1985—Packers, 21-0 (GB)
Packers, 20-17 (TB) 1986—Packers, 31-7 (Mil)
Packers, 21-7 (TB)
1987—Buccaneers, 23-17 (Mil)
1987—Buccaneers, 23-17 (Mil) 1988—Buccaneers, 13-10 (GB)
BUCCaneers 77-74 (TB)
1989—Buccaneers, 23-21 (GB) Packers, 17-16 (TB)
1990—Buccaneers, 26-14 (TB)
Packers, 20-10 (Mil)
Packers, 20-10 (Mil) 1991—Packers, 15-13 (GB)
Packers, 27-0 (TB)
1992—Buccaneers, 31-3 (TB)
Packers, 19-14 (Mil) 1993—Packers, 37-14 (TB) Packers, 13-10 (GB)
Packers, 13-10 (GB)
1994—Packers, 30-3 (GB)
Packers, 34-19 (TB) 1995—Packers, 35-13 (GB)
1995—Packers, 35-13 (GB)
Buccaneers, 13-10 (TB) OT 1996—Packers, 34-3 (TB)
Packers, 13-7 (GB)
Packers, 13-7 (GB) 1997—Packers, 21-16 (GB)
Packers, 17-6 (1B)
*Packers, 21-7 (GB)
1998—Packers, 23-15 (GB)
Buccaneers, 24-22 (TB) 1999—Packers, 26-23 (GB)
Buccaneers, 29-10 (TB)
2000—Buccaneers, 20-15 (TB)
Buccaneers, 29-10 (TB) 2000—Buccaneers, 20-15 (TB) 2001—Buccaneers, 20-15 (TB) Packers, 17-14 (GB) OT 2001—Buccaneers, 14-10 (TB) Packers, 17-17 (TB)
2001—Buccaneers, 14-10 (TB)
Packers, 21-20 (GB) 2002—Ruccappers, 21-7 (TD)
2002—Duccarreers, 21-7 (1D)
2005—Buccaneers, 17-16 (GB)
2008—Buccaneers, 30-21 (TB)
2009—Buccaneers, 38-28 (TB)
2011—Packers, 35-26 (GB)
2005—Buccaneers, 17-16 (GB) 2008—Buccaneers, 30-21 (TB) 2009—Buccaneers, 38-28 (TB) 2011—Packers, 35-26 (GB) 2014—Packers, 20-3 (TB) 2017—Packers, 26-20 (GB) OT
2020—Buccaneers, 38-10 (1B)
**Buccaneers, 31-26 (GB)
2022 Dackars 14-12 (TR)

(RS Pts.—Packers 1,082, Buccaneers 923) (PS Pts.—Packers 47, Buccaneers 38) NFC Divisional Playoff \*\*NFC Championship GREEN BAY vs. \*TENNESSEE RS: Titans lead series, 8-6 1972-Packers, 23-10 (H) 1977—Oilers, 16-10 (GB) 1980—Oilers, 22-3 (GB) 1983—Packers, 41-38 (H) OT 1986—Oilers, 31-3 (GB) 1992—Packers, 16-14 (H) 1998—Packers, 30-22 (GB) 2001—Titans, 26-20 (T) 2004—Titans, 48-27 (GB) 2008—Titans, 19-16 (T) OT 2012—Packers, 55-7 (GB) 2016-Titans, 47-25 (T) 2020—Packers, 40-14 (GB) 2022—Titans, 27-17 (GB) (RS Pts.—Titans 341, Packers 326) \*Franchise in Houston prior to 1997; known as Oilers prior to 1999 GREEN BAY vs. \*WASHINGTON RS: Packers lead series, 20-16-1; PS: Packers lead series, 2-1 1932-Packers, 21-0 (B) 1933-Tie, 7-7 (GB) Redskins, 20-7 (B) 1934—Packers, 10-0 (B) 1936—Packers, 31-2 (GB) Packers, 7-3 (B) \*\*Packers, 21-6 (New York) 1937—Redskins, 14-6 (W) 1939—Packers, 24-14 (Mil) 1941—Packers, 22-17 (W) 1943—Redskins, 33-7 (Mil) 1946—Packers, 20-7 (W) 1947—Packers, 27-10 (Mil) 1948—Redskins, 23-7 (Mil) 1949—Redskins, 30-0 (W) 1950—Packers, 35-21 (Mil) 1952—Packers, 35-20 (Mil) 1958—Redskins, 37-21 (W) 1959—Packers, 21-0 (GB) 1968—Packers, 27-7 (W) 1972—Redskins, 21-16 (W)
\*\*\*Redskins, 16-3 (W) 1974—Redskins, 17-6 (GB) 1977—Redskins, 10-9 (W) 1979—Redskins, 38-21 (W) 1983—Packers, 48-47 (GB) 1986—Redskins, 16-7 (GB) 1988—Redskins, 20-17 (Mil) 2001—Packers, 37-0 (GB) 2002—Packers, 30-9 (GB) 2004—Packers, 28-14 (W) 2004—Packers, 28-14 (W) 2007—Packers, 17-14 (GB) 2010—Redskins, 16-13 (W) OT 2013—Packers, 38-20 (GB) 2015—\*\*\*\*Packers, 35-18 (W) 2016—Redskins, 42-24 (W) 2018—Redskins, 31-17 (W) 2019—Packers, 20-15 (GB) 2021—Packers, 24-10 (GB) 2022—Commanders, 23-21 (W) (RS Pts.—Packers 728, Commanders 628) (PS Pts.—Packers 59, Commanders 40) \*Franchise in Boston prior to 1937 and known as Braves prior to 1933; known as Redskins prior to 2020; known as Washington Football Team prior to 2022 \*\*NFL Čhampionship \*\*\*NFC Divisional Playoff \*\*\*\*NFC Wild Card Playoff

RS: Texans lead series, 3-2; See Atlanta vs. Houston HOUSTON vs. BALTIMORE RS: Ravens lead series, 9-2; PS: Ravens lead series, 1-0; See Baltimore vs. Houston HOUSTON vs. BUFFALO RS: Series tied, 5-5; PS: Texans lead series, 1-0; See Buffalo vs. Houston HOUSTON vs. CAROLINA RS: Panthers lead series. 4-2: See Carolina vs. Houston HOUSTON vs. CHICAGO RS: Texans lead series, 4-2: See Chicago vs. Houston HOUSTON vs. CINCINNATI RS: Texans lead series, 6-5 PS: Texans lead series, 2-0; See Cincinnati vs. Houston HOUSTON vs. CLEVELAND RS: Texans lead series, 7-6; See Cleveland vs. Houston HOUSTON vs. DALLAS RS: Cowboys lead series, 4-2; See Dallas vs. Houston HOUSTON vs. DENVER RS: Broncos lead series, 6-3; See Denver vs. Houston HOUSTON vs. DETROIT RS: Texans lead series, 4-1; See Detroit vs. Houston HOUSTON vs. GREEN BAY RS: Packers lead series, 4-1; See Green Bay vs. Houston HOUSTON vs. INDIANAPOLIS RS: Colts lead series, 31-10-1; PS: Colts lead series, 1-0 2002-Colts, 23-3 (H) Colts, 19-3 (I) 2003—Colts, 30-21 (I) Colts, 20-17 (H) -Colts, 49-14 (I) Colts, 23-14 (H) 2005—Colts, 38-20 (H) Colts, 31-17 (I) 2006--Colts, 43-24 (I) Texans, 27-24 (H) 2007-Colts, 30-24 (H) Colts, 38-15 (I) 2008—Colts, 31-27 (H) Colts, 33-27 (I) 2009—Colts, 20-17 (I) Colts, 35-27 (H) 2010—Texans, 34-24 (H) Colts, 30-17 (I) 2011—Texans, 34-7 (H) Colts, 19-16 (I) 2012—Texans, 29-17 (H) Colts, 28-16 (I) 2013-Colts, 27-24 (H) Colts, 25-3 (I) 2014—Colts, 33-28 (H) Colts, 17-10 (I) 2015—Colts, 27-20 (H) Texans, 16-10 (I) 2016—Texans, 26-23 (H) OT Texans, 22-17 (I) 2017—Colts, 20-14 (H) Colts, 22-13 (I) 2018—Texans, 37-34 (I) OT Colts, 24-21 (H) \*Colts, 21-7 (H) 2019—Colts, 30-23 (I) Texans, 20-17 (H) -Colts, 26-20 (H) Colts, 27-20 (I)

2021-Colts, 31-3 (I)



2022-Packers, 14-12 (TB)



HOUSTON vs. ARIZONA

RS: Cardinals lead, 3-2:

See Arizona vs. Houston



Colts, 31-0 (H) 2022—Tie, 20-20 (H) OT Texans, 32-21 (I) (RS Pts.—Colts 1,104, Texans 815) (PS Pts.—Colts 21, Texans 7) \*AFC Wild Card Playoff HOUSTON vs. JACKSONVILLE RS: Texans lead series, 28-14 2002-Texans, 21-19 (J) 2002—lexans, 21-19 (J)
Jaguars, 24-21 (H)
2003—Texans, 24-20 (H)
Jaguars, 27-0 (J)
2004—Texans, 20-6 (H)
Texans, 21-10 (J)
2005—Jaguars, 21-14 (J)
Jaguars, 38-20 (H) 2006—Texans, 27-7 (H) Texans, 13-10 (J) 2007-Jaguars, 37-17 (J) Texans, 42-28 (H) 2008—Jaguars, 30-27 (J) OT Texans, 30-17 (H) 2009-Jaguars, 31-24 (H) Jaguars, 23-18 (J) —Jaguars, 31-24 (J) Texans, 34-17 (H) 2011—Texans, 24-14 (H) Texans, 20-13 (J) Texans, 27-7 (J) Texans, 43-37 (H) OT 2013—Jaguars, 13-6 (H) Jaguars, 27-20 (J) –Texans, 27-13 (J) Texans, 23-17 (H) 2015—Texans, 31-20 (J) Z015—16xans, 31-20 (J) Texans, 30-6 (H) 2016—Texans, 24-21 (J) Texans, 21-20 (H) 2017—Jaguars, 29-7 (H) Jaguars, 45-7 (J) —Texans, 20-7 (J) Texans, 20-3 (H) 2019-Texans, 13-12 (H) Texans, 26-3 (London) Texans, 30-14 (H) Texans, 27-25 (J) 2021—Texans, 37-21 (J) Texans, 30-16 (H) 2022—Texans, 13-6 (J) Jaguars, 31-3 (H) (RS Pts.—Texans 926, Jaguars 806) HOUSTON vs. KANSAS CITY RS: Chiefs lead series, 7-5 PS: Chiefs lead series, 2-0 2003—Chiefs, 42-14 (H) 2004—Texans, 24-21 (KC) 2005—Chiefs, 42-17 (H) 2007—Texans, 20-3 (H) 2010—Texans, 35-31 (H) 2013—Chiefs, 17-16 (KC) 2015—Chiefs, 27-20 (H) \*Chiefs, 30-0 (H) 2016—Texans, 19-12 (H) 2017—Chiefs, 42-34 (H) 2019-Texans, 31-24 (KC) \*\*Chiefs, 51-31 (KC) 2020—Chiefs, 34-20 (KC) 2022—Chiefs, 30-24 (H) OT (RS Pts.—Chiefs 328, Texans 274) (PS Pts.—Chiefs 81, Texans 31) \*AFC Wild Card Playoff \*\*AFC Wild Card Playoff

\*\*AFC Divisional Playoff

HOUSTON vs. \*\*LAS VEGAS

RS: Texans lead series, 7-5;

PS: Texans lead series, 1-0 2004—Texans, 30-17 (H) 2006—Texans, 23-14 (O)

2008—Raiders, 27-16 (O) 2009-Texans, 29-6 (H) 2010—Texans, 31-24 (O) 2011—Raiders, 25-20 (H) 2013-Raiders, 28-23 (H) 2014—Texans, 30-14 (O) 2016—Raiders, 27-20 (Mexico City) \*Texans, 27-14 (H) 2019—Texans, 27-24 (H) 2022—Raiders, 38-20 (LV) (RS Pts.—Texans 293, Raiders 261) (PS Pts.—Texans 27, Raiders 14) \*AFC Wild Card Playoff \*\*Franchise in Oakland from 1995-2019 HOUSTON vs. \*L.A. CHARGERS HOUSTON VS. "L.A. CHARGI RS: Chargers lead series, 6-3 2002—Chargers, 24-3 (SD) 2004—Chargers, 27-20 (H) 2007—Chargers, 35-10 (SD) 2010—Chargers, 29-23 (H) 2013—Texans, 31-28 (SD) 2016—Chargers, 21-13 (H) 2019—Texans, 27-20 (LA) 2021-Texans, 41-29 (H) 2022—Chargers, 34-24 (H) (RS Pts.—Chargers 247, Texans 192) Franchise in San Diego from 1961-2016 HOUSTON vs. \*L.A. ŘAMS RS: Rams lead series. 4-1 RS: Raffis lead series, 4-1 2005—Rams, 33-27 (H) OT 2009—Texans, 16-13 (StL) 2013—Rams, 38-13 (H) 2017—Rams, 33-7 (LA) 2021—Rams, 38-22 (H) (RS Pts.—Rams 155, Texans 85) \*Franchise in St. Louis from 2002 to 2015 HOUSTON vs. MIAMI RS: Texans lead series, 8-3 2003—Texans, 21-20 (M) 2006—Texans, 17-15 (H) 2007—Texans, 22-19 (H) 2008—Texans, 29-28 (H) 2009—Texans, 27-20 (M) 2011—Texans, 23-13 (M) 2012—Texans, 30-10 (H) 2015-Dolphins, 44-26 (M) 2018—Texans, 42-23 (H) 2021—Dolphins, 17-9 (M) 2022—Dolphins, 30-15 (M) (RS Pts.—Texans 261, Dolphins 239) HOUSTON vs. MINNESOTA RS: Vikings lead series, 5-0 RS: Vikings lead series, 5-0 2004—Vikings, 34-28 (H) OT 2008—Vikings, 28-21 (M) 2012—Vikings, 23-6 (H) 2016—Vikings, 31-13 (M) 2020—Vikings, 31-23 (H) (RS Pts.—Vikings 147, Texans 91) HOUSTON vs. NEW ENGLAND RS: Patriots lead series, 9-3; PS: Patriots lead series, 2-0 2003-Patriots, 23-20 (H) OT 2006—Patriots, 40-7 (NE) 2009—Texans, 34-27 (H) 2012-Patriots, 42-14 (NE) \*Patriots, 41-28 (NE) Patriots, 41-28 (NE) 2013—Patriots, 34-31 (H) 2015—Patriots, 27-6 (H) 2016—Patriots, 27-0 (NE) \*Patriots, 34-16 (NE) "Patriots, 34-16 (NE) 2017—Patriots, 36-33 (NE) 2018—Patriots, 27-20 (NE) 2019—Texans, 28-22 (H) 2020—Texans, 27-20 (H) 2021—Patriots, 25-22 (H) (RS Pts.—Patriots 350, Texans 242) (PS Pts.—Patriots 75, Texans 44) \*46C Dixional Plaunff

HOUSTON vs. NEW ORLEANS RS: Saints lead series, 3-2 2003—Saints, 31-10 (NO) 2007—Texans, 23-10 (H) 2011-Saints, 40-33 (NO) 2015—Texans, 24-6 (H) 2019-Saints, 30-28 (NO) (RS Pts.—Texans 118, Saints 117) HOUSTON vs. N.Y. GIANTS RS: Giants lead series, 5-1 RS: clants lead series, 5-2002—Texans, 16-14 (H) 2006—Giants, 14-10 (NY) 2010—Giants, 34-10 (H) 2014—Giants, 30-17 (NY) 2018—Giants, 24-16 (NY) (RS Pts.—Giants 143, Texans 91) HOUSTON vs. N.Y. JETS RS: Jets lead series, 6-3 2003—Jets, 19-14 (H) 2004—Jets, 29-7 (NY) 2006—Jets, 26-11 (NÝ) 2009—Jets, 24-7 (H) 2010-Jets, 30-27 (NY) 2012—Texans, 23-17 (NY) 2015—Texans, 24-17 (H) 2018—Texans, 29-22 (NY) 2021—Jets, 21-14 (H) (RS Pts.—Jets 205, Texans 156) HOUSTON vs. PHILADELPHIA RS: Eagles lead series, 6-0 RS: Eagles lead series, 6-0 2002—Eagles, 35-17 (P) 2006—Eagles, 24-10 (H) 2010—Eagles, 34-24 (P) 2014—Eagles, 31-21 (H) 2018—Eagles, 32-30 (P) 2022—Eagles, 29-17 (H) (RS Pts.—Eagles 185, Texans 119) HOUSTON vs. PITTSBURGH RS: Steelers lead series, 5-2 RS: Steelers lead series, 5-2 2002—Texans, 24-6 (P) 2005—Steelers, 27-7 (H) 2008—Steelers, 38-17 (P) 2011—Texans, 17-10 (H) 2014-Steelers, 30-23 (P) 2017—Steelers, 34-6 (H) 2020—Steelers, 28-21 (P) (RS Pts.—Steelers 173, Texans 115) HOUSTON vs. SAN FRANCISCO RS: 49ers lead series, 4-1 RS: 49ers lead series, 4-1 2005—49ers, 20-17 (SF) OT 2009—Texans, 24-21 (H) 2017—49ers, 34-3 (SF) 2017—49ers, 23-7 (SF) (RS Pts.—49ers 124, Texans 67) HOUSTON vs. SEATTLE PS: Seahauxic lead series 4.1 RS: Seahawks lead series, 4-1 2005—Seahawks, 42-10 (S) 2009—Texans, 34-7 (H) 2013—Seahawks, 23-20 (H) OT 2017—Seahawks, 41-38 (S) 2021—Seahawks, 33-13 (H) (RS Pts.—Seahawks 146, Texans 115) HOUSTON vs. TAMPA BAY RS: Texans lead series, 4-1 2003—Buccaneers, 16-3 (TB) 2007—Texans, 28-14 (H) 2011—Texans, 37-9 (TB) 2015—Texans, 19-9 (H) 2019—Texans, 23-20 (TB) (RS Pts.—Texans 110, Buccaneers 68) HOUSTON vs. TENNESSEE RS: Titans lead series, 23-19 2002—Titans, 17-10 (T) Titans, 13-3 (H) 2003—Titans, 38-17 (T) Titans, 27-24 (H)



AFC Divisional Playoff

2007—Texans, 24-17 (O)



INDIANAPOLIS vs. CLEVELAND

### ALL-TIME TEAM VS. TEAM RESULTS

2004-Texans, 20-10 (T) Texans, 31-21 (H) ·Titans, 34-20 (H) Titans, 13-10 (T) -Titans, 28-22 (Ť) Titans, 26-20 (H) OT -Titans, 38-36 (H) Titans, 28-20 (T) 2008—Titans, 31-12 (T) Texans, 13-12 (H) 2009—Texans, 34-31 (T)
Titans, 20-17 (H)
2010—Texans, 20-0 (H)
Titans, 31-17 (T) 2011—Texans, 41-7 (T) Titans, 23-22 (H) 2012-Texans, 38-14 (H) Texans, 24-10 (T) 2013-Texans, 30-24 (H) OT Titans, 16-10 (T) 2014—Texans, 30-16 (T) Texans, 45-21 (H) 2015-Texans, 20-6 (H) Texans, 34-6 (Ť) Texans, 27-20 (H) Titans, 24-17 (T) 2017—Texans, 57-14 (H) Titans, 24-13 (T) 2018—Titans, 20-17 (T) Texans, 34-17 (H) 2019—Texans, 24-21 (T) Titans, 35-14 (H) -Titans, 42-36 (T) OT Titans, 42-30 (1) C 2021—Texans, 22-13 (T) Titans, 28-25 (H)
-Titans, 17-10 (H) Texans, 19-14 (T) (RS Pts.—Texans 993, Titans 891) HOUSTON vs. \*WASHINGTON RS: Series tied, 3-3 2002—Redskins, 26-10 (W) 2006—Redskins, 31-15 (H) 2010—Texans, 30-27 (W) OT 2014—Texans, 17-6 (H) 2018—Texans, 23-21 (W) 2022—Commanders, 23-10 (H) (RS Pts.—Commanders 134, Texans 105) \*Franchise known as Redskins prior to 2020;

INDIANAPOLIS vs. ARIZONA RS: Colts lead series, 9-8: See Arizona vs. Indianapolis INDIANAPOLIS vs. ATLANTA RS: Colts lead series, 15-2; See Atlanta vs. Indianapolis
INDIANAPOLIS vs. BALTIMORE RS: Colts lead series, 8-6; PS: Colts lead series, 2-1; See Baltimore vs. Indianapolis INDIANAPOLIS vs. BUFFALO RS: Bills lead series, 37-33-1; PS: Bills lead series, 1-0; See Buffalo vs. Indianapolis INDIANAPOLIS vs. CAROLINA RS: Panthers lead series, 5-2; See Carolina vs. Indianapolis INDIANAPOLIS vs. CHICAGO RS: Colts lead series, 24-19; PS: Colts lead series, 1-0; See Chicago vs. Indianapolis INDIANAPOLIS vs. CINCINNATI RS: Colts lead series, 18-12; PS: Colts lead series, 2-0; See Cincinnati vs. Indianapolis

known as Washington Football Team prior to 2022

RS: Colts lead series, 15-15; PS: Series tied, 2-2: See Cleveland vs. Indianapolis INDIANAPOLIS vs. DALLAS RS: Cowboys lead series, 11-6 PS: Colts lead series, 1-0; See Dallas vs. Indianapolis INDIANAPOLIS vs. DENVER RS: Broncos lead series, 14-12 PS: Colts lead series, 3-0; See Denver vs. Indianapolis INDIANAPOLIS vs. DETROIT RS: Colts lead series, 22-19-2; See Detroit vs. Indianapolis INDIANAPOLIS vs. GREEN BAY RS: Colts lead series, 23-20-1; PS: Packers lead series, 1-0; See Green Bay vs. Indianapolis INDIANAPOLIS vs. HOUSTON RS: Colts lead series, 31-10-1; PS: Colts lead series, 1-0; See Houston vs. Indianapolis INDIANAPOLIS vs. JACKSONVILLE RS: Colts lead series, 27-17 1995—Colts, 41-31 (J) 2000—Colts, 43-14 (I) 2002—Colts, 28-25 (J) Colts, 20-13 (I) Colls, 20-13 (I) 2003—Colts, 23-13 (I) Jaguars, 28-23 (J) 2004—Colts, 24-17 (J) Jaguars, 27-24 (I) Jayuars, 2, 2, 2, Colts, 10-3 (I)
Colts, 26-18 (J)
Colts, 21-14 (I) Jaguars, 44-17 (J)
-Colts, 29-7 (J)
Colts, 28-25 (I) Jaguars, 23-21 (I) Colts, 31-24 (J) -Colts, 14-12 (l) Colts, 35-31 (J) Jaguars, 31-28 (J) Colts, 34-24 (I) Jaguars, 17-3 (Í) Jăguars, 19-13 (J) Jaguars, 22-17 (I) Colts, 27-10 (J) -Colts, 37-3 (J) Colts, 30-10 (I) -Colts, 44-17 (J) Colts, 44 . . (-) Colts, 23-3 (I) -Colts, 16-13 (I) OT Jaguars, 51-16 (J) -Jaguars, 30-27 (London) Colts, 24-20 (I) -Jaguars, 27-0 (I) Jaguars, 30-10 (J) -Colts, 29-26 (I) 2018 Jaguars, 6-0 (J) -Colts, 33-13 (I) Jaguars, 38-20 (J) -Jaguars, 27-20 (J) 2020-Colts, 28-14 (I) Colts, 23-17 (I) Jaguars, 26-11 (J) -Jaguars, 24-0 (J) Colts, 34-27 (I) (RS Pts.—Colts 1.005, Jaquars 914) \*INDIANAPOLIS vs. KANSAS CITY RS: Colts lead series, 14-9; PS: Colts lead series, 4-1 1970—Chiefs, 44-24 (B) 1972—Chiefs, 24-10 (KC) 1975—Colts, 28-14 (B) 1977—Colts, 17-6 (KC)

Chiefs, 10-7 (B) 1980-Colts, 31-24 (KC) Chiefs, 38-28 (B) -Chiefs, 20-7 (KC) 1990—Colts, 23-19 (I) 1995-\*\*Colts, 10-7 (KC) 1996-Colts, 24-19 (KC) 1999—Colts, 25-17 (I) 2000—Colts, 27-14 (KC) 2001—Colts, 35-28 (KC) 2003—\*\*Colts, 38-31 (KC) 2004—Chiefs, 45-35 (KC) 2004—Chiefs, 4b-3b (K.L.) 2006—\*\*\*Colts, 23-8 (I) 2007—Colts, 13-10 (I) 2010—Colts, 19-9 (I) 2011—Chiefs, 28-24 (I) 2012—Colts, 20-13 (KC) 2013—Colts, 23-7 (KC) \*\*\*Colts, 45-44 (I) 2016—Chiefs, 30-14 (I) 2018—\*\*Chiefs, 31-13 (KC) 2019—Colts, 19-13 (KC) 2022—Colts, 20-17 (I) (RS Pts.—Colts 473, Chiefs 463) (PS Pts.—Colts 129, Chiefs 121) \*Franchise in Baltimore prior to 1984 \*\*AFC Divisional Playoff \*\*\*AFC Wild Card Playoff
\*INDIANAPOLIS vs. \*\*LAS VEGAS RS: Raiders lead series, 10-9; RS: Raiders lead series, 10-9; PS: Series tied, 1-1 1970—""Colts, 27-17 (B) 1971—Colts, 37-14 (O) 1973—Raiders, 34-21 (B) 1977—""Raiders, 31-20 (B) 1977—""Raiders, 37-31 (B) OT 1984—Raiders, 21-7 (LA) 1986—Colts, 30-24 (LA) 1995—Raiders, 16-0 (LA) 1995—Raiders, 30-17 (O) 2000—Raiders, 38-31 (I) 2001—Raiders, 23-18 (I) 2004—Colts, 35-14 (I) 2007—Colts, 21-14 (Ó) 2010—Colts, 31-26 (O) 2013—Colts, 21-17 (I) 2016—Raiders, 33-25 (O) 2018—Colts, 42-28 (O) 2019—Raiders, 31-24 (I) 2020—Colts, 44-27 (LV) 2021—Raiders, 23-20 (I) 2021—Raiders, 23-20 (I)
2022—Colts, 25-20 (LV)
(RS Pts.—Colts 469, Raiders 464)
(PS Pts.—Colts 58, Raiders 54)
\*\*Franchise in Baltimore prior to 1984
\*\*Franchise in Los Angeles from 1982-94, in
Oakland from 1960-81 and from 1995-2019
\*\*\*AEC (Pagniageshis \*\*\*\*AFC Championship
\*\*\*\*AFC Divisional Playoff
\*INDIANAPOLIS vs. \*\*L.A. CHARGERS RS: Chargers lead series, 18-10; PS: Chargers lead series, 2-1 1970—Colts, 16-14 (SD) 1972—Chargers, 23-20 (B) 1976-Colts, 37-21 (SD) 1981—Chargers, 43-14 (B) 1982—Chargers, 44-26 (SD) 1984—Chargers, 38-10 (I) 1986—Chargers, 16-13 (I) 1987—Chargers, 16-13 (I) Colts, 20-7 (SD)

1988—Colts, 16-0 (SD)

1989—Colts, 10-6 (I)

1992—Chargers, 34-14 (I)

Chargers, 26-0 (SD) 1993—Chargers, 31-0 (I) 1995—Chargers, 27-24 (I) \*\*\*\*Colts, 35-20 (SD)



1979—Chiefs, 14-0 (KC)



1996-Chargers, 26-19 (I) 1997—Chargers, 35-19 (SD) 1998—Colts, 17-12 (I) 1999—Colts, 27-19 (SD) 2004-Colts, 34-31 (I) ÓT 2005—Chargers, 26-17 (I) 2007—Chargers, 23-21 (SD) \*\*\*\*Chargers, 28-24 (I) 2008—Colts, 23-20 (SD) 2008—Colts, 23-20 (SD)

""Chargers, 23-17 (SD) OT

2010—Chargers, 36-14 (I)

2013—Chargers, 19-9 (SD)

2016—Colts, 26-22 (I)

2019—Chargers, 30-24 (LA) OT

2022—Chargers, 20-3 (I)

CREDEs—Chargers, 464 (Colts 476) (RS Pts.—Chargers 666, Colts 476) (PS Pts.—Colts 76, Chargers 71) #Franchise in Baltimore prior to 1984

Franchise in San Diego from 1961-2016

\*\*\*AFC Wild Card Playoff

\*\*\*\*AFC Divisional Playoff

\*\*\*\*NDIANAPOLIS vs. \*\*\*L.A. RAMS

RS: Colts lead series, 23-20-2

1953—Rams 21.13 (P) 1953-Rams, 21-13 (B) Rams, 45-2 (LÁ) 1954-Rams, 48-0 (B) Colts, 22-21 (LA) Tie, 17-17 (B) Rams, 20-14 (LA) 1956—Colts, 56-21 (B) Rams, 31-7 (LA) 1957—Colts, 31-14 (B) Rams, 37-21 (LA) Rallis, 37-21 (LA) 1958—Colts, 34-7 (B) Rams, 30-28 (LA) 1959—Colts, 35-21 (B) Colts, 45-26 (LA) 1960—Colts, 31-17 (B) Rams, 10-3 (LA) -Colts, 27-24 (B) Rams, 34-17 (LA) 1962-Colts, 30-27 (B) Colts, 14-2 (LÁ) 1963-Rams, 17-16 (LA) Colts, 19-16 (B) -Colts, 35-20 (B) Colts, 24-7 (LÁ) -Colts, 35-20 (B) Colts, 20-17 (LA) -Colts, 17-3 (LÀ) Rams, 23-7 (B) 1967—Tie, 24-24 (B) Rams, 34-10 (LA) 1968—Colts, 27-10 (B) Colts, 28-24 (LA) 1969—Rams, 27-20 (B) Colts, 13-7 (LA) 1971—Colts, 24-17 (B) 1975—Rams, 24-13 (LA) 1986—Rams, 24-7 (I) 1989-Rams, 31-17 (LA) 1995-Colts, 21-18 (I) 2001—Rams, 42-17 (StL) 2005—Colts, 45-28 (I) 2009—Colts, 42-6 (StL) 2013—Rams, 38-8 (I) 2017—Rams, 46-9 (LA) 2021—Rams, 27-24 (I) (RS Pts.—Rams 1,023, Colts 969) Franchise in Baltimore prior to 1984 \*\*Franchise in St. Louis from 1995-2015 \*INDIANAPOLIS vs. MIAMI RS: Dolphins lead series, 46-28; PS: Dolphins lead series, 2-0 1970—Colts, 35-0 (B) Dolphins, 34-17 (M) 1971—Dolphins, 17-14 (M)

\*\*Dolphins, 21-0 (M) -Dolphins, 23-0 (B) Dolphins, 16-0 (M) -Dolphins, 44-0 (M) Colts, 16-3 (B) Dolphins, 17-7 (M) Dolphins, 17-16 (B) Colts, 33-17 (M) Colts, 10-7 (B) OT -Colts, 28-14 (B) Colts, 17-16 (M) -Colts, 45-28 (B) Dolphins, 17-6 (M) –Dolphins, 42-0 (B) Dolphins, 42-0 (B)
Dolphins, 26-8 (M)
Dolphins, 19-0 (M)
Dolphins, 28-24 (B) -Colts, 30-17 (M) Dolphins, 24-14 (B) -Dolphins, 31-28 (B) Dolphins, 27-10 (M) -Dolphins, 24-20 (M) Dolphins, 34-7 (B) -Dolphins, 21-7 (B) Dolphins, 37-0 (M) -Dolphins, 44-7 (M) Dolphins, 35-17 (I) -Dolphins, 30-13 (M) Dolphins, 34-20 (I) -Dolphins, 30-10 (M) Dolphins, 17-13 (I) Dolphins, 17-13 (I)

-Dolphins, 23-10 (I)

Colts, 40-21 (M)

-Colts, 15-13 (I)

Colts, 31-28 (M) -Dolphins, 19-13 (M) Colts, 42-13 (I) –Dolphins, 27-7 (I) Dolphins, 23-17 (M) -Dolphins, 17-6 (M) Dolphins, 10-6 (I) -Colts, 31-20 (M) Dolphins, 28-0 (1) -Dolphins, 24-20 (Í) Dolphins, 41-27 (M) -Dolphins, 22-21 (M) Colts, 10-6 (I) -Colts, 27-24 (M) OT Colts, 36-28 (I) -Colts, 10-6 (I) Dolphins, 37-13 (M) –Dolphins, 16-10 (M) Colts, 41-0 (I) -Dolphins, 24-15 (I) Dolphins, 24-13 (I)
Dolphins, 27-14 (M)
Dolphins, 34-31 (I)
Colts, 37-34 (M) -Dolphins, 17-14 (I) Colts, 20-13 (M) \*\*\*Dolphins 23-17 (M) OT -Dolphins, 27-24 (I) Dolphins, 41-6 (M) 2002—Dolphins, 21-13 (I) 2003—Colts, 23-17 (M) 2006—Colts, 27-22 (I) 2009—Colts, 27-23 (M) 2012—Colts, 23-20 (I) 2013—Dolphins, 24-20 (I) 2015—Colts, 18-12 (M) 2018—Colts, 27-14 (I) 2018—Colis, 27-14 (1) 2019—Dolphins, 16-12 (l) 2021—Colts, 27-17 (M) (RS Pts.—Dolphins 1,652, Colts 1,297) (PS Pts.—Dolphins 44, Colts 17) \*Franchise in Baltimore prior to 1984 \*\*AFC Championship \*\*\*AFC Wild Card Playoff

\*INDIANAPOLIS vs. MINNESOTA RS: Colts lead series, 17-8-1 PS: Colts lead series, 1-0 1961-Colts, 34-33 (B) Vikings, 28-20 (M) -Colts, 34-7 (M) Colts, 42-17 (B) Colts, 37-34 (M) Colts, 41-10 (B) -Vikings, 34-24 (M) Colts, 17-14 (B) -Colts, 35-16 (B) Colts, 41-21 (M) -Colts, 38-23 (M) Colts, 20-17 (B) 1967—Tie, 20-20 (M) 1968—Colts, 21-9 (B) \*\*Colts, 24-14 (B) 1969—Vikings, 52-14 (M) 1971—Vikings, 10-3 (M) 1971—Vikings, 10-3 (M) 1982—Vikings, 13-10 (M) 1988—Vikings, 12-3 (M) 1997—Vikings, 39-28 (M) 2000—Colts, 31-10 (I) 2004—Colts, 31-28 (I) 2008—Colts, 18-15 (M) 2012—Colts, 23-20 (I) 2016—Colts, 34-6 (M) 2020—Colts, 28-11 (I) 2020—Colts, 28-11 (I)
2022—Vikings, 39-36 (M) OT
(RS Pts.—Colts 683, Vikings 538)
(PS Pts.—Colts 24, Vikings 14)
\*Franchise in Ballimore prior to 1984
\*\*Conference Championship
\*\*NDIANAPOLIS vs. \*\*NEW ENGLAND
RS: Patriots lead series, 49-29;
PS: Patriots lead series, 4-1
1970—Colts 14.6 (Ros) 1970—Colts, 14-6 (Bos) Colts, 27-3 (Balt) Colts, 23-3 (NE) Patriots, 21-17 (Balt) ·Colts, 24-17 (NE) Colts, 31-0 (Balt) -Patriots, 24-16 (NE) Colts, 18-13 (Balt) -Patriots, 42-3 (NE) Patriots, 27-17 (Balt) -Patriots, 21-10 (NE) Colts, 34-21 (Balt) -Colts, 27-13 (NE) 1976—Colts, 27-13 (NE)
Patriots, 21-14 (Balt)
1977—Patriots, 17-3 (NE)
Colts, 30-24 (Balt)
1978—Colts, 34-27 (NE)
Patriots, 35-14 (Balt)
1979—Colts, 31-26 (Balt)
Patriots, 50-21 (NE) Patriots, 50-21 (NE) -Patriots, 37-21 (Balt) Patriots, 47-21 (NE) 1981—Colts, 29-28 (NE) Colts, 23-21 (Balt) 1982—Patriots, 24-13 (Balt) 1983—Colts, 29-23 (NÈ) OT Colts, 12-7 (Balt) Patriots, 50-17 (I) Patriots, 16-10 (NE) Patriots, 34-15 (NE) Patriots, 38-31 (I) 1986—Patriots, 33-3 (NE) Patriots, 30-21 (I)

Colts, 14-3 (B)

Colts, 30-16 (I)

Patriots, 24-0 (NE)

Patriots, 24-0 (NE)

1988—Patriots, 21-17 (NE)

Colts, 24-21 (I)

1989—Patriots, 23-20 (I) OT

Patriots, 22-16 (NE)

1990-Patriots, 16-14 (I)



1991—Patriots, 16-7 (I)
1991—Patriots, 16-7 (I) Patriots, 23-17 (NE) OT 1992—Patriots, 37-34 (I) OT
1993—Colts, 0-0 (NE)
Patriots, 38-0 (NE) 1994—Patriots, 12-10 (I)
Patriols, 28-13 (NE) 1995—Colts, 24-10 (NE) Colts, 10-7 (I)
Colts, 10-7 (I) 1996—Patriots, 27-9 (I)
Patriots 77-13 (NE)
1997—Patriots, 31-6 (I) Patriots, 20-17 (NE) 1998—Patriots, 29-6 (NE) Patriots, 21-16 (I)
Patriots, 21-16 (I) 1999—Patriots, 31-28 (NE)
Colts, 20-15 (I)
2000—Patriots, 24-16 (NE) Colts, 30-23 (I)
2001—Patriots, 44-13 (NE) Patriots, 38-17 (I) 2003—Patriots, 38-34 (I)
2003—Patriots, 38-34 (I) ***Patriots, 24-14 (NE)
***Patriots, 24-14 (NE) 2004—Patriots, 27-24 (NE) ****Patriots, 20-3 (NE)
****Patriots, 20-3 (NE) 2005—Colts, 40-21 (NE) 2006—Colts, 27-20 (NE)
***Colts, 38-34 (I)
Colts, 38-34 (I) 2007—Patriots, 24-20 (I) 2008—Colts, 18-15 (I) 2009—Colts, 35-34 (I) 2010—Patriots, 31-28 (NE) 2011—Patriots, 31-24 (NE) 2012—Patriots, 59-24 (NE) 2013—****Patriots, 43-22 (NE)
2009—Colts, 35-34 (I)
2010—Patriots, 31-28 (NE) 2011 — Patriots, 21-24 (NE)
2011—Fatriots, 51-24 (NE)
2013—****Patriots, 43-22 (NF)
2014—Patriots, 42-20 (I)
***Patriots, 44-20 (t)  ***Patriots, 44-7 (NE)  2015—Patriots, 34-27 (t)  2018—Patriots, 38-24 (NE)  2021—Colts, 27-17 (t)  2022—Patriots, 26-3 (NE)  (PS Pte.—Patriots, 2016 Colts 1 482)
2013—Patriots, 34-27 (I) 2018—Datriots, 38-24 (NE)
2010—Fatilots, 30-24 (NL) 2021—Colts 27-17 (N
2022—Patriots 26-3 (NF)
(RS Pts.—Patriots 1,916, Colts 1,483) (PS Pts.—Patriots 166, Colts 84)
(PS Pts.—Patriots 166, Colts 84)
*Franchise in Baltimore prior to 1984
**Franchise in Boston prior to 1971
***AFC Championship
****AFC Divisional Playoff *INDIANAPOLIS vs. NEW ORLEANS
RS: Saints lead series, 8-5;
PS: Saints lead series, 1-0
1967—Colts, 30-10 (B)
1969—Colts, 30-10 (NO)
1967—Colts, 30-10 (B) 1969—Colts, 30-10 (NO) 1973—Colts, 14-10 (B) 1986—Saints, 17-14 (I)
1980—Salnts, 17-14 (I) 1989—Saints, 41-6 (NO) 1995—Saints, 17-14 (NO) 1998—Saints, 19-13 (I) OT 2001—Saints, 34-20 (NO) 2003—Colts, 55-21 (NO) 2007—Colts, 41-10 (I)
1995—Saints, 17-14 (NO)
1998—Saints, 19-13 (I) OT
2001—Saints, 34-20 (NO)
2003—Colts, 55-21 (NO)
2007—Colts, 41-10 (I)
2009—""Saints 31-17 (South Fiorida)
2011—3dills, 02-7 (NO) 2015—Saints 27-21 (I)
2007—Colls, 41-10 (V) 2009—"Saints 31-17 (South Florida) 2011—Saints, 62-7 (NO) 2015—Saints, 27-21 (I) 2019—Saints, 34-7 (NO)
(RS Pts.—Saints 312, Colts 272) (PS Pts.—Saints 31, Colts 17)
(PS Pts.—Saints 31, Colts 17)
*Franchise in Baltimore prior to 1984 **Super Bowl XLIV
*INDIANAPOLIS vs. N.Y. GIANTS
RS: Colts lead series, 10-7:
RS: Colts lead series, 10-7; PS: Colts lead series, 2-0
1954—Colts, 20-14 (B)
1954—Colts, 20-14 (B) 1955—Giants, 17-7 (NY) 1958—Giants, 24-21 (NY)
1700—GIANUS, 24-21 (NY)
**Colts 23-17 (NY) OT
**Colts, 23-17 (NÝ) OT 1959—**Colts, 31-16 (B)
**Colts, 23-17 (NÝ) OT 1959—**Colts, 31-16 (B) 1963—Giants, 37-28 (B)
**Colfs, 23-17 (NY) OT 1959—**Colts, 31-16 (B) 1963—Giants, 37-28 (B) 1968—Colts, 26-0 (NY)

ALL-TIME T
1971—Colts, 31-7 (NY) 1975—Colts, 21-0 (NY)
1979—Coils, 31-7 (NY) 1990—Giants, 24-7 (I)
1993—GidiliS, 20-0 (NT) 1000 Colte 27 10 (NV)
2002—Giants, 44-27 (I)
2006—Colts, 26-21 (NY) 2010—Colts, 38-14 (I)
2014—Colts, 40-24 (NY)
1977—Solts, 24-17 (W1) 2002—Giants, 44-27 (I) 2006—Colts, 26-21 (NY) 2014—Colts, 38-14 (I) 2014—Colts, 40-24 (NY) 2018—Colts, 28-27 (I) 2022—Giants, 38-10 (NY)
(RS Pts.—Colts 394, Giants 337) (PS Pts.—Colts 54, Giants 33)
*Franchise in Baltimore prior to 1984 **NFL Championship
*INDIANAPOLIS vs. N.Y. JETS
RS: Colts lead series, 43-29; PS: Jets lead series, 3-1
1968—**Jets 16-7 (Miami)
Colts, 35-20 (B)
1971—Colts, 22-0 (B) Colts, 14-13 (NY)
1972—Jets. 44-34 (B)
Jets, 24-20 (NY) 1973—Jets, 34-10 (B)
Jets, 20-17 (NY) 1974—Colts, 35-20 (NY)
Jets, 45-38 (B) 1975—Colts, 45-28 (NY)
Colts, 52-19 (B) 1976—Colts, 20-0 (NY)
Colts. 33-16 (B)
1977—Colts, 20-12 (NY) Colts, 33-12 (B)
1978—Jets, 33-10 (B) Jets, 24-16 (NY)
1979—Colts, 10-8 (B) Jets, 30-17 (NY) 1980—Colts, 17-14 (NY)
1980—Colts, 17-14 (NY)
Colts, 35-21 (B) 1981—Jets, 41-14 (B)
Jets, 25-0 (NY) 1982—Jets, 37-0 (NY)
1983—Colts, 17-14 (NY)
1984—Jets, 23-14 (I)
Colts, 9-5 (NY) 1985—Jets, 25-20 (NY)
Jets, 35-17 (I) 1986—Jets, 26-7 (I)
Jets, 31-16 (NY)
Colts, 19-14 (NY)
1988—Colts, 38-14 (I) Jets, 34-16 (NY)
1989—Colts, 17-10 (NY) Colts, 27-10 (I)
Colts, 27-10 (I) 1990—Colts, 17-14 (I) Colts, 29-21 (NY)
1991—Jets. 17-6 (I)
Colts, 28-27 (NY) 1992—Colts, 6-3 (I) OT
Colts, 10-6 (NY)
1993—Jets, 31-17 (l) Colts, 9-6 (NY) 1994—Jets, 16-6 (NY)
Colts, 28-25 (I)
Colts, 17-10 (I)
1996—Colts, 21-7 (NY) Colts, 34-29 (I)
1997—Jets, 16-12 (I) Colts, 22-14 (NY)
1998—Jets, 44-6 (NY)
Colts, 24-23 (I) 1999—Colts, 16-13 (NY)
Colts, 13-6 (I)

2000—Colts, 23-15 (I)
Jets. 27-17 (NY)
Jets, 27-17 (NY) 2001—Colts, 45-24 (NY)
2002—*** lets 41-0 (NY)
2002—"5-lets, 41-0 (NY) 2003—Colts, 38-31 (I) 2006—Colts, 31-28 (NY) 2009—Jets, 29-15 (I)
2005 Colts, 30 31 (I) 2006 Colts 21 20 (NIV)
2000—C0IIS, 31-20 (NT)
2009—Jets, 29-15 (I)
2010—***Jets, 17-16 (I)
2010—***Jets, 17-16 (I) 2012—Jets, 35-9 (NY) 2015—Jets, 20-7 (I)
2015—Jets, 20-7 (I)
2016—Colts, 41-10 (NY) 2018—Jets, 42-34 (NY) 2020—Colts, 36-7 (I)
2018—Jets, 42-34 (NY)
2020—Colts, 36-7 (I)
2020—Colts, 36-7 (I) 2021—Colts, 45-30 (I)
(RS Pts —Colts 1 522 Jets 1 492)
(RS Pts.—Colts 1,522, Jets 1,492) (PS Pts.—Jets 91, Colts 53)
*Franchise in Baltimore prior to 1984
**Super Bowl III
***AFC Wild Card Playoff
****AFC Championabin
****AFC Championship
*INDIANAPOLIS vs. PHILADELPHIA
RS: Series tied, 10-10
1953—Eagles, 45-14 (P)
1965—Colts, 34-24 (B)
1967—Colts, 38-6 (P)
1969—Colts, 24-20 (B)
1970—Colts, 29-10 (B)
RS: Series fled, 10-10 1953—Eagles, 45-14 (P) 1965—Colts, 34-24 (B) 1967—Colts, 38-6 (P) 1969—Colts, 24-20 (B) 1970—Colts, 29-10 (B) 1974—Eagles, 30-10 (P) 1978—Eagles, 38-13 (P) 1983—Colts, 22-21 (P)
1978—Eagles, 17-14 (B)
1981—Fagles, 38-13 (P)
1983—Colts 22-21 (P)
1983—Colts, 22-21 (P) 1984—Eagles, 16-7 (P)
1000_Colts 24_23 (D)
1990—Colts, 24-23 (P) 1993—Eagles, 20-10 (I) 1996—Colts, 37-10 (I)
1006 Colte 27 10 (I)
1990—Colts, 37-10 (I)
1999—Colls, 44-17 (P) 2002—Colls, 35-13 (P) 2006—Colls, 45-21 (I) 2010—Eagles, 26-24 (P)
2002—Colls, 33-13 (P)
2006—Colls, 45-21 (I)
2010—Eagles, 26-24 (P)
2014—Eagles, 30-27 (I)
2018—Eagles, 20-16 (P)
2014—Eagles, 30-27 (I) 2018—Eagles, 20-16 (P) 2022—Eagles, 17-16 (I)
(RS Pts.—Colts 483, Eagles 424)
*Franchise in Baltimore prior to 1984
*INDIANAPOLIS vs. PITTSBURGH
RS: Steelers lead series, 21-6;
PS: Steelers lead series, 5-0
1957—Steelers, 19-13 (B)
1957—Steelers, 19-13 (B) 1968—Colts, 41-7 (P) 1971—Colts, 34-21 (B)
1971—Colts, 34-21 (B)
1975—**Steelers, 28-10 (P)
1975—"Steelers, 28-10 (P) 1975—"Steelers, 28-10 (P) 1976—"Steelers, 40-14 (B) 1977—Colts, 31-21 (B) 1978—Steelers, 35-13 (P)
1977—Colts 31-21 (B)
1978—Steelers, 35-13 (P)
1979—Steelers 17-13 (P)
1979—Steelers, 17-13 (P) 1980—Steelers, 20-17 (B) 1983—Steelers, 24-13 (B)
1983—Steelers 24-13 (R)
1984—Colts, 17-16 (I)
100E Ctaplace (E.2 (D)
1007_Steelers, 40-3 (F)
1707—3(CCICIS, 21-7 (F)
1771—3188815, 21-3 (I)
1772—3188815, 30-14 (P)
1774—Steelers, 31-21 (P)
1995— Steelers, 20-16 (P)
1990— Steelers, 42-14 (P)
1997—Steelers, 24-22 (P)
2002—Steelers, 28-10 (P)
1987—Steelers, 21-7 (P) 1997—Steelers, 21-3 (I) 1992—Steelers, 30-14 (P) 1994—Steelers, 30-14 (P) 1995—***Steelers, 20-16 (P) 1996—***Steelers, 20-16 (P) 1997—Steelers, 24-21 (P) 2002—Steelers, 28-10 (P) 2005—Colts, 26-7 (I)
Jiccici3, 21 10 (I)
2008—Colts, 24-20 (P)
2011_Staplars 23_20 (I)
2014—Steelers, 51-34 (P)
2015_Stoplars 45-10 (D)
2013—31661613, 43-10 (1 )
2016—Steelers, 28-7 (I)
2016—Steelers, 28-7 (I) 2017—Steelers, 20-17 (I)
2014—Steelers, 51-34 (P) 2015—Steelers, 45-10 (P) 2016—Steelers, 28-7 (I) 2017—Steelers, 20-17 (I) 2019—Steelers, 26-24 (P)







2020—Steelers, 28-24 (P) 2022—Steelers, 24-17 (I) (RS Pts.—Steelers 682, Colts 475) (PS Pts.—Steelers 151, Colts 72) \*Franchise in Baltimore prior to 1984 \*\*AFC Divisional Playoff \*\*\*AFC Chivisional Playoff

\*\*\*AFC Championship

\*\*\*\*AFC Wild Card Playoff

\*INDIANAPOLIS vs. SAN FRANCISCO
RS: Colts lead series, 27-18 1953-49ers, 38-21 (B) 49ers, 45-14 (SF) 1954—Colts, 17-13 (B) 49ers, 10-7 (SF) 1955-Colts, 26-14 (B) 49ers, 35-24 (SF) 49ers, 20-17 (B) 49ers, 30-17 (SF) 1957-Colts, 27-21 (B) 49ers, 17-13 (SF) 1958-Colts, 35-27 (B) 49ers, 21-12 (SF) 1959-Colts, 45-14 (B) Colts, 34-14 (SF) 1960—49ers, 30-22 (B) 49ers, 34-10 (SF) —Colts, 20-17 (B) Colts, 27-24 (SF) 1962—49ers, 21-13 (B) Colts, 22-3 (SF) 1963-Colts, 20-14 (SF) Colts, 20-3 (B) 1964—Colts, 37-7 (B) Colts, 14-3 (ŚF) -Colts, 27-24 (B) Colts, 34-28 (SF) 1966-Colts, 36-14 (B) Colts, 30-14 (SF) 1967—Colts, 41-7 (B) Colts, 26-9 (SF) 1968-Colts, 27-10 (B) Colts, 42-14 (SF) 1969-49ers, 24-21 (B) 49ers, 20-17 (SF) 49ers, 20-17 (SF) 1972—49ers, 24-21 (SF) 1986—49ers, 35-14 (SF) 1989—49ers, 30-24 (I) 1995—Colts, 18-17 (I) 1998—49ers, 34-31 (SF) 2001—49ers, 40-21 (I) 2005—Colts, 28-3 (SF) 2009—Colts, 18-14 (I) 2013-Colts, 27-7 (SF) 2017-Colts, 26-23 (I) OT 2021—Colts, 30-18 (SF) (RS Pts.—Colts 1,073, 49ers 884) \*Franchise in Baltimore prior to 1984 \*INDIANAPOLIS vs. SÉATTLE RS: Colts lead series, 7-6 1977—Colts, 29-14 (S) 1978—Colts, 17-14 (S) 1991—Seahawks, 31-3 (S) 1994-Colts, 17-15 (I) Colts, 31-19 (S) 1997—Seahawks, 31-3 (I) 1998—Seahawks, 27-23 (S) 2000—Colts, 37-24 (S) 2005—Seahawks, 28-13 (S) 2005—Seahawks, 28-13 (S) 2009—Colts, 34-17 (I) 2013—Colts, 34-28 (I) 2017—Seahawks, 28-16 (I) (RS Pts.—Seahawks 322, Colts 275) \*Franchise in Baltimore prior to 1984 \*INDIANAPOLIS vs. TAMPA BAY RS: Colts lead series, 8-7 1976-Colts, 42-17 (B) 1979—Buccaneers, 29-26 (B) OT

1987—Colts, 24-6 (I) 1988—Colts, 35-31 (I) 1991—Buccaneers, 17-3 (TB) 1992—Colts, 24-14 (TB) 1994—Buccaneers, 24-10 (TB) 1997—Buccaneers, 31-28 (I) 1997—Buccaneers, 31-28 (J) 2003—Colts, 38-35 (TB) OT 2007—Colts, 33-14 (J) 2011—Buccaneers, 24-17 (TB) 2015—Colts, 25-12 (J) 2019—Buccaneers, 38-35 (TB) 2021—Buccaneers, 38-31 (I) (RS Pts.—Colts 402, Buccaneers 353) \*Franchise in Baltimore prior to 1984 \*INDIANAPOLIS vs. \*\*TENNESSEE RS: Colts lead series, 35-21; PS: Titans lead series, 1-0 1970-Colts, 24-20 (H) 1973-Oilers, 31-27 (B) 1976-Colts, 38-14 (B) 1979-Oilers, 28-16 (B) 1980—Oilers, 21-16 (H) 1983—Coltes, 21-16 (H) 1983—Colts, 20-10 (B) 1984—Colts, 35-21 (H) 1985—Colts, 34-16 (I) 1986—Oilers, 31-17 (H) 1987—Colts, 51-27 (I) 1988—Oilers, 17-14 (I) OT 1990—Oilers, 24-10 (H) 1992—Oilers, 20-10 (I) 1994—Colts, 45-21 (I) 1999—\*\*\*Titans, 19-16 (I) 2002—Titans, 23-15 (I) Titans, 27-17 (T) -Colts, 33-7 (I) Colts, 29-27 (T) 2004-Colts, 31-17 (T) Colts, 51-24 (I) -Colts, 31-10 (Ť) Colts, 35-3 (I) -Colts, 14-13 (l) Titans, 20-17 (T) -Colts, 22-20 (T) Titans, 16-10 (I) litans, 16-10 (I)
2008—Titans, 31-21 (T)
Colts, 23-0 (I)
2009—Colts, 31-9 (T)
Colts, 27-17 (I)
2010—Colts, 30-28 (T)
Colts, 23-20 (I) 2011—Titans, 27-10 (T) Colts, 27-13 (I) 2012—Colts, 19-13 (T) OT Colts, 27-23 (I) -Colts, 30-27 (T) Colts, 22-14 (I) -Colts, 41-17 (I) Colts, 27-10 (T) -Colts, 35-33 (T) Colts, 30-24 (I) -Colts, 34-26 (T) Colts, 24-17 (I) 2017—Titans, 36-22 (T) Titans, 20-16 (Í) -Colts, 38-10 (I) Colts, 33-17 (T) -Colts, 19-17 (T) Titans, 31-17 (I) -Colts, 34-17 (T) Titans, 45-26 (I) 2021—Titans, 25-16 (T) Titans, 34-31 (I) 2022—Titans, 24-17 (T) Titans, 19-10 (I) (RS Pts.—Colts 1,152, Titans 1,422) (PS Pts.—Titans 19, Colts 16)

Franchise in Baltimore prior to 1984

as Oilers prior to 1999

\*\*Franchise in Houston prior to 1997; known

RS: Colts lead series, 21-11 1953—Colts, 27-17 (B) 1953—COIts, 27-17 (D) 1954—Redskins, 24-21 (W) 1955—Redskins, 14-13 (B) 1956—Colts, 19-17 (B) 1957—Colts, 21-17 (W) 1958—Colts, 35-10 (B) 1959—Redskins, 27-24 (W) 1960—Colts, 20-0 (B) 1961—Colts, 27-6 (W) 1962—Colts, 34-21 (B) 1963—Colts, 36-20 (W) 1964-Colts, 45-17 (B) 1965-Colts, 38-7 (W) 1966—Colts, 37-10 (B) 1967—Colts, 17-13 (W) 1969—Colts, 41-17 (B) 1973—Redskins, 22-14 (W) 1977—Colts, 10-3 (B) 1978—Colts, 21-17 (B) 1981—Redskins, 38-14 (W) 1984—Redskins, 35-7 (I) 1990—Colts, 35-28 (I) 1990—Colts, 35-28 (I) 1993—Redskins, 30-24 (W) 1994—Redskins, 41-27 (I) 1996—Redskins, 31-16 (W) 1999—Colts, 24-21 (I) 2002—Redskins, 26-21 (W) 2002—Redskins, 20-21 2006—Colts, 36-22 (I) 2010—Colts, 27-24 (W) 2014—Colts, 49-27 (I) 2018-Colts, 21-9 (W) 2018—Colls, 21-7 (w) 2022—Commanders, 17-16 (I) (RS Pts.—Colts 817, Commanders 628) \*Franchise in Baltimore prior to 1984 \*\*Franchise known as Redskins prior to 2020; Washington Football Team prior to 2022 JACKSONVILLE vs. ARIZONA

\*\*\*AFC Divisional Playoff
\*INDIANAPOLIS vs. \*\*WASHINGTON

RS: Cardinals lead series, 4-2; See Arizona vs. Jacksonville JACKSONVILLE vs. ATLANTA RS: Falcons lead series, 5-3; See Atlanta vs. Jacksonville JACKSONVILLE vs. BALTIMORE RS: Jaguars lead series, 13-10; See Baltimore vs. Jacksonville JACKSONVILLE vs. BUFFALO RS: Bills lead series, 9-7 PS: Jaguars lead series, 2-0 See Buffalo vs. Jacksonville JACKSONVILLE vs. CAROLINA RS: Panthers lead series, 4-3; See Carolina vs. Jacksonville JACKSONVILLE vs. CHICAGO RS: Bears lead series, 5-3; See Chicago vs. Jacksonville JACKSONVILLE vs. CINCINNATI RS: Jaguars lead series, 13-11; See Cincinnati vs. Jacksonville
JACKSONVILLE vs. CLEVELAND RS: Jaguars lead series, 12-6; See Cleveland vs. Jacksonville JACKSONVILLE vs. DALLAS RS: Series tied, 4-4; See Dallas vs. Jacksonville
JACKSONVILLE vs. DENVER RS: Broncos lead series, 7-6; PS: Series tied, 1-1; See Denver vs. Jacksonville JACKSONVILLE vs. DETROIT RS: Lions lead series, 5-3; See Detroit vs. Jacksonville JACKSONVILLE vs. GREEN BAY



1985-Colts, 31-23 (TB)

RS: Packers lead series, 5-2

See Green Bay vs. Jacksonville



JACKSONVILLE vs. HOUSTON
RS: Texans lead series, 28-14;
See Houston vs. Jacksonville  JACKSONVILLE vs. INDIANAPOLIS
JACKSONVILLE vs. INDIANAPOLIS
RS: Colts lead series, 27-17;
See Indianapolis vs. Jacksonville JACKSONVILLE vs. KANSAS CITY
JACKSONVILLE vs. KANSAS CITY
RS: Chiefs lead series, 8-6
PS: Chiefs lead series, 1-0 1997—Jaguars, 24-10 (J) 1998—Jaguars, 21-16 (J) 2001—Chiefs, 30-26 (J) 2002—Jaguars, 23-16 (KC) 2004—Jaguars, 22-16 (J) 2006—Chiefs, 35-30 (KC) 2007—Jaguars, 17-7 (KC) 2009—Jaguars, 24-21 (J) 2010—Chiefs, 42-20 (KC) 2013—Chiefs, 42-20 (KC) 2013—Chiefs, 19-14 (KC) 2018—Chiefs, 30-14 (KC) 2019—Chiefs, 27-17 (KC) "Chiefs, 27-20 (KC)
1997—Jaguars, 24-10 (J)
1998—Jaguars, 21-16 (J)
2001—Chiefs, 30-26 (J)
2002—Jaguars, 23-16 (KC)
2004—Jaguars, 22-16 (J)
2006—Chiefs, 35-30 (KC)
2007—Jaguars, 17-7 (KC)
2009—Jaguars, 24-21 (J)
2010—Chiefs, 42-20 (KC)
2013—Chiefs, 28-2 (J)
2016—Chiefs, 19-14 (KC)
2018—Chiefs, 30-14 (KC)
2019—Chiefs, 40-26 (J)
2022—Chiefs, 27-17 (KC)
*Chiefs, 27-20 (KC)
(RS Pts.—Chiefs 337, Jaguars 280) (PS Pts.—Chiefs 27, Jaguars 20)
(PS Pts —Chiefs 27 Jaquars 20)
*AFC Divisional Playoff
JACKSONVILLE vs. *LAS VEGAS
RS: Jaguars lead series, 6-4
100/ D-!-I 17.2 (0)
1007laguare 20.0 (0)
2004— Jaguars 13-6 (O)
2007 Saguars, 13 0 (0)
2007—3aguars, 47-11 (3) 2010— Januars, 38-31 (1)
2010—3aguars, 30-31 (3) 2012—Paidors, 26-23 (O) OT
2012—Raiders, 20-23 (O) O1 2013—Paiders 10-0 (O)
2013—Raiders, 17-7 (U) 2016 Paidors 22 16 (I)
2010—Naluers, 33-10 (J) 2010—Inquers, 20 14 (O)
2019—Jaguars, 20-10 (U) 2022— Jaguars, 27-20 (1)
2019—Jaguars, 20-10 (O) 2022—Jaguars, 27-20 (J) (DS Dts. Jaguars 210 Paidors 199)
1996—Raiders, 17-3 (U) 1997—Jaguars, 13-6 (O) 2004—Jaguars, 13-6 (O) 2010—Jaguars, 49-11 (J) 2010—Jaguars, 38-31 (J) 2012—Raiders, 26-23 (O) OT 2013—Raiders, 19-9 (O) 2016—Raiders, 33-16 (J) 2019—Jaguars, 20-16 (O) 2022—Jaguars, 27-20 (J) (RS PIs.—Jaguars 218, Raiders 188)
*Franchise in Oakland from 1995-2019
*Franchise in Oakland from 1995-2019 JACKSONVILLE vs. *L.A. CHARGERS
*Franchise in Oakland from 1995-2019 JACKSONVILLE vs. *L.A. CHARGERS RS: Chargers lead series, 9-4
*Franchise in Oakland from 1995-2019 JACKSONVILLE vs. *L.A. CHARGERS RS: Chargers lead series, 9-4 PS: Januars lead series, 1-0
*Franchise in Oakland from 1995-2019 JACKSONVILLE vs. *L.A. CHARGERS RS: Chargers lead series, 9-4 PS: Januars lead series, 1-0
*Franchise in Oakland from 1995-2019 JACKSONVILLE vs. *L.A. CHARGERS RS: Chargers lead series, 9-4 PS: Januars lead series, 1-0
*Franchise in Oakland from 1995-2019 JACKSONVILLE vs. *L.A. CHARGERS RS: Chargers lead series, 9-4 PS: Januars lead series, 1-0
*Franchise in Oakland from 1995-2019 JACKSONVILLE vs. *L.A. CHARGERS RS: Chargers lead series, 9-4 PS: Januars lead series, 1-0
*Franchise in Oakland from 1995-2019 JACKSONVILLE vs. *L.A. CHARGERS RS: Chargers lead series, 9-4 PS: Januars lead series, 1-0
*Franchise in Oakland from 1995-2019 JACKSONVILLE vs. *L.A. CHARGERS RS: Chargers lead series, 9-4 PS: Jaguars lead series, 1-0 2003—Jaguars, 27-21 (J) 2004—Chargers, 34-21 (SD) 2007—Jaguars, 24-17 (J) 2010—Chargers, 38-13 (SD) 2011—Chargers, 38-14 (J) 2012—Chargers, 38-14 (J)
*Franchise in Oakland from 1995-2019 JACKSONVILLE vs. *L.A. CHARGERS RS: Chargers lead series, 9-4 PS: Jaguars lead series, 1-0 2003—Jaguars, 27-21 (J) 2004—Chargers, 34-21 (SD) 2007—Jaguars, 24-17 (J) 2010—Chargers, 38-13 (SD) 2011—Chargers, 38-14 (J) 2012—Chargers, 38-14 (J)
*Franchise in Oakland from 1995-2019 JACKSONVILLE vs. *L.A. CHARGERS RS: Chargers lead series, 9-4 PS: Jaguars lead series, 1-0 2003—Jaguars, 27-21 (J) 2004—Chargers, 34-21 (SD) 2007—Jaguars, 24-17 (J) 2010—Chargers, 38-13 (SD) 2011—Chargers, 38-14 (J) 2012—Chargers, 38-14 (J)
*Franchise in Oakland from 1995-2019 JACKSONVILLE vs. *L.A. CHARGERS RS: Chargers lead series, 9-4 PS: Jaguars lead series, 1-0 2003—Jaguars, 27-21 (J) 2004—Chargers, 34-21 (SD) 2007—Jaguars, 24-17 (J) 2010—Chargers, 38-13 (SD) 2011—Chargers, 38-14 (J) 2012—Chargers, 38-14 (J)
*Franchise in Oakland from 1995-2019 JACKSONVILLE vs. *L.A. CHARGERS RS: Chargers lead series, 9-4 PS: Jaguars lead series, 1-0 2003—Jaguars, 27-21 (J) 2004—Chargers, 34-21 (SD) 2007—Jaguars, 24-17 (J) 2010—Chargers, 38-13 (SD) 2011—Chargers, 38-14 (J) 2012—Chargers, 38-14 (J)
*Franchise in Oakland from 1995-2019 JACKSONVILLE vs. *L.A. CHARGERS RS: Chargers lead series, 9-4 PS: Jaguars lead series, 1-0 2003—Jaguars, 27-21 (J) 2004—Chargers, 34-21 (SD) 2007—Jaguars, 24-17 (J) 2010—Chargers, 38-13 (SD) 2011—Chargers, 38-14 (J) 2012—Chargers, 38-14 (J)
*Franchise in Oakland from 1995-2019 JACKSONVILLE vs. *L.A. CHARGERS RS: Chargers lead series, 9-4 PS: Jaguars lead series, 1-0 2003—Jaguars, 27-21 (J) 2004—Chargers, 34-21 (SD) 2007—Jaguars, 24-17 (J) 2010—Chargers, 38-13 (SD) 2011—Chargers, 38-14 (J) 2012—Chargers, 38-14 (J)
*Franchise in Oakland from 1995-2019  JACKSONVILLE vs. *L.A. CHARGERS  RS: Chargers lead series, 9-4  PS: Jaguars lead series, 1-0  2003—Jaguars, 27-21 (J)  2004—Chargers, 34-21 (SD)  2007—Jaguars, 24-17 (J)  2010—Chargers, 38-14 (J)  2011—Chargers, 38-14 (J)  2014—Chargers, 33-14 (SD)  2015—Chargers, 31-25 (J)  2016—Chargers, 31-25 (J)  2016—Chargers, 38-14 (SD)  2017—Jaguars, 20-17 (J) OT  2019—Chargers, 45-10 (J)  2020—Chargers, 39-29 (LA)
*Franchise in Oakland from 1995-2019  JACKSONVILLE vs. *L.A. CHARGERS  RS: Chargers lead series, 9-4  PS: Jaguars lead series, 1-0  2003—Jaguars, 27-21 (J)  2004—Chargers, 34-21 (SD)  2007—Jaguars, 24-17 (J)  2010—Chargers, 38-13 (SD)  2011—Chargers, 38-14 (J)  2014—Chargers, 38-14 (SD)  2015—Chargers, 31-25 (J)  2016—Chargers, 31-25 (J)  2017—Jaguars, 20-17 (J)  2020—Chargers, 39-29 (LA)  2022—Jaguars, 39-10 (LA)  *Jaguars, 31-30 (J)
*Franchise in Oakland from 1995-2019  JACKSONVILLE vs. *L.A. CHARGERS  RS: Chargers lead series, 9-4  PS: Jaguars lead series, 1-0  2003—Jaguars, 27-21 (J)  2004—Chargers, 34-21 (SD)  2007—Jaguars, 24-17 (J)  2010—Chargers, 38-13 (SD)  2011—Chargers, 38-14 (J)  2014—Chargers, 38-14 (SD)  2015—Chargers, 31-25 (J)  2016—Chargers, 31-25 (J)  2017—Jaguars, 20-17 (J)  2020—Chargers, 39-29 (LA)  2022—Jaguars, 39-10 (LA)  *Jaguars, 31-30 (J)
*Franchise in Oakland from 1995-2019  JACKSONVILLE vs. *L.A. CHARGERS  RS: Chargers lead series, 9-4  PS: Jaguars lead series, 1-0  2003—Jaguars, 27-21 (J)  2004—Chargers, 34-21 (SD)  2010—Chargers, 38-13 (SD)  2011—Chargers, 38-14 (J)  2013—Chargers, 24-6 (J)  2014—Chargers, 38-14 (SD)  2015—Chargers, 31-25 (J)  2016—Chargers, 38-14 (SD)  2017—Jaguars, 20-17 (J) OT  2019—Chargers, 45-10 (J)  2020—Chargers, 39-29 (LA)  2022—Jaguars, 38-10 (LA)  **Jaguars, 31-30 (J)  (RS Pts.—Chargers 385, Jaguars 255)  (PS Pts.—Chargers 381. Chargers 30)
*Franchise in Oakland from 1995-2019  JACKSONVILLE vs. *L.A. CHARGERS  RS: Chargers lead series, 9-4  PS: Jaguars lead series, 1-0  2003—Jaguars, 27-21 (J)  2004—Chargers, 34-21 (SD)  2007—Jaguars, 24-17 (J)  2010—Chargers, 38-13 (SD)  2011—Chargers, 38-14 (J)  2013—Chargers, 24-6 (J)  2014—Chargers, 33-14 (SD)  2015—Chargers, 31-25 (J)  2016—Chargers, 38-14 (SD)  2017—Jaguars, 20-17 (J) OT  2019—Chargers, 38-10 (LA)  2022—Jaguars, 38-10 (LA)  "Jaguars, 31-30 (J)  (RS PIs.—Chargers 385, Jaguars 255)  (PS PIs.—Chargers 37, 20-2016  (PS PIs.—Chargers 31, 20-2016  "Franchise in San Diego from 1961-2016
*Franchise in Oakland from 1995-2019  JACKSONVILLE vs. *L.A. CHARGERS  RS: Chargers lead series, 9-4  PS: Jaguars lead series, 1-0  2003—Jaguars, 27-21 (J)  2004—Chargers, 34-21 (SD)  2007—Jaguars, 24-17 (J)  2010—Chargers, 38-13 (SD)  2011—Chargers, 38-14 (J)  2013—Chargers, 24-6 (J)  2014—Chargers, 33-14 (SD)  2015—Chargers, 31-25 (J)  2016—Chargers, 38-14 (SD)  2017—Jaguars, 20-17 (J) OT  2019—Chargers, 38-10 (LA)  2022—Jaguars, 38-10 (LA)  "Jaguars, 31-30 (J)  (RS PIs.—Chargers 385, Jaguars 255)  (PS PIs.—Chargers 37, 20-2016  (PS PIs.—Chargers 31, 20-2016  "Franchise in San Diego from 1961-2016
*Franchise in Oakland from 1995-2019 JACKSONVILLE vs. *L.A. CHARGERS RS: Chargers lead series, 9-4 PS: Jaguars lead series, 1-0 2003—Jaguars, 27-21 (J) 2004—Chargers, 34-21 (SD) 2007—Jaguars, 24-17 (J) 2010—Chargers, 38-13 (SD) 2011—Chargers, 38-14 (J) 2013—Chargers, 38-14 (J) 2014—Chargers, 38-14 (SD) 2015—Chargers, 31-25 (J) 2016—Chargers, 31-25 (J) 2016—Chargers, 38-14 (SD) 2017—Jaguars, 20-17 (J) OT 2019—Chargers, 45-10 (J) 2020—Jaguars, 39-29 (LA) 2022—Jaguars, 38-10 (LA) **Jaguars, 31-30 (J) (RS Pts.—Chargers 385, Jaguars 255) (PS Pts.—Jaguars 31, Chargers 30) **Franchise in San Diego from 1961-2016 **AFC Wild Card Playoff
*Franchise in Oakland from 1995-2019 JACKSONVILLE vs. *L.A. CHARGERS RS: Chargers lead series, 9-4 PS: Jaguars lead series, 1-0 2003—Jaguars, 27-21 (J) 2004—Chargers, 34-21 (SD) 2007—Jaguars, 24-17 (J) 2010—Chargers, 38-13 (SD) 2011—Chargers, 38-14 (J) 2013—Chargers, 38-14 (J) 2014—Chargers, 38-14 (SD) 2015—Chargers, 31-25 (J) 2016—Chargers, 31-25 (J) 2016—Chargers, 38-14 (SD) 2017—Jaguars, 20-17 (J) OT 2019—Chargers, 45-10 (J) 2020—Jaguars, 39-29 (LA) 2022—Jaguars, 38-10 (LA) **Jaguars, 31-30 (J) (RS Pts.—Chargers 385, Jaguars 255) (PS Pts.—Jaguars 31, Chargers 30) **Franchise in San Diego from 1961-2016 **AFC Wild Card Playoff
*Franchise in Oakland from 1995-2019 JACKSONVILLE vs. *L.A. CHARGERS RS: Chargers lead series, 9-4 PS: Jaguars lead series, 1-0 2003—Jaguars, 27-21 (J) 2004—Chargers, 34-21 (SD) 2007—Jaguars, 24-17 (J) 2010—Chargers, 38-13 (SD) 2011—Chargers, 38-14 (J) 2013—Chargers, 38-14 (J) 2014—Chargers, 38-14 (SD) 2015—Chargers, 31-25 (J) 2016—Chargers, 31-25 (J) 2016—Chargers, 38-14 (SD) 2017—Jaguars, 20-17 (J) OT 2019—Chargers, 45-10 (J) 2020—Jaguars, 39-29 (LA) 2022—Jaguars, 38-10 (LA) **Jaguars, 31-30 (J) (RS Pts.—Chargers 385, Jaguars 255) (PS Pts.—Jaguars 31, Chargers 30) **Franchise in San Diego from 1961-2016 **AFC Wild Card Playoff
*Franchise in Oakland from 1995-2019 JACKSONVILLE vs. *L.A. CHARGERS RS: Chargers lead series, 9-4 PS: Jaguars lead series, 1-0 2003—Jaguars, 27-21 (J) 2004—Chargers, 34-21 (SD) 2007—Jaguars, 24-17 (J) 2010—Chargers, 38-13 (SD) 2011—Chargers, 38-14 (J) 2013—Chargers, 38-14 (J) 2014—Chargers, 38-14 (SD) 2015—Chargers, 31-25 (J) 2016—Chargers, 31-25 (J) 2016—Chargers, 38-14 (SD) 2017—Jaguars, 20-17 (J) OT 2019—Chargers, 45-10 (J) 2020—Jaguars, 39-29 (LA) 2022—Jaguars, 38-10 (LA) **Jaguars, 31-30 (J) (RS Pts.—Chargers 385, Jaguars 255) (PS Pts.—Jaguars 31, Chargers 30) **Franchise in San Diego from 1961-2016 **AFC Wild Card Playoff
*Franchise in Oakland from 1995-2019 JACKSONVILLE vs. *L.A. CHARGERS RS: Chargers lead series, 9-4 PS: Jaguars lead series, 1-0 2003—Jaguars, 27-21 (J) 2004—Chargers, 34-21 (SD) 2007—Jaguars, 24-17 (J) 2010—Chargers, 38-13 (SD) 2011—Chargers, 38-14 (J) 2013—Chargers, 38-14 (J) 2014—Chargers, 38-14 (SD) 2015—Chargers, 31-25 (J) 2016—Chargers, 31-25 (J) 2016—Chargers, 38-14 (SD) 2017—Jaguars, 20-17 (J) OT 2019—Chargers, 45-10 (J) 2020—Jaguars, 39-29 (LA) 2022—Jaguars, 38-10 (LA) **Jaguars, 31-30 (J) (RS Pts.—Chargers 385, Jaguars 255) (PS Pts.—Jaguars 31, Chargers 30) **Franchise in San Diego from 1961-2016 **AFC Wild Card Playoff
*Franchise in Oakland from 1995-2019 JACKSONVILLE vs. *L.A. CHARGERS RS: Chargers lead series, 9-4 PS: Jaguars lead series, 1-0 2003—Jaguars, 27-21 (J) 2004—Chargers, 34-21 (SD) 2007—Jaguars, 24-17 (J) 2010—Chargers, 38-13 (SD) 2011—Chargers, 38-14 (J) 2013—Chargers, 38-14 (J) 2014—Chargers, 38-14 (SD) 2015—Chargers, 31-25 (J) 2016—Chargers, 31-25 (J) 2016—Chargers, 38-14 (SD) 2017—Jaguars, 20-17 (J) OT 2019—Chargers, 45-10 (J) 2020—Jaguars, 39-29 (LA) 2022—Jaguars, 38-10 (LA) **Jaguars, 31-30 (J) (RS Pts.—Chargers 385, Jaguars 255) (PS Pts.—Jaguars 31, Chargers 30) **Franchise in San Diego from 1961-2016 **AFC Wild Card Playoff
*Franchise in Oakland from 1995-2019 JACKSONVILLE vs. *L.A. CHARGERS RS: Chargers lead series, 9-4 PS: Jaguars lead series, 1-0 2003—Jaguars, 27-21 (J) 2004—Chargers, 34-21 (SD) 2007—Jaguars, 24-17 (J) 2010—Chargers, 38-13 (SD) 2011—Chargers, 38-14 (J) 2013—Chargers, 38-14 (J) 2014—Chargers, 38-14 (SD) 2015—Chargers, 31-25 (J) 2016—Chargers, 31-25 (J) 2016—Chargers, 38-14 (SD) 2017—Jaguars, 20-17 (J) OT 2019—Chargers, 45-10 (J) 2020—Jaguars, 39-29 (LA) 2022—Jaguars, 38-10 (LA) **Jaguars, 31-30 (J) (RS Pts.—Chargers 385, Jaguars 255) (PS Pts.—Jaguars 31, Chargers 30) **Franchise in San Diego from 1961-2016 **AFC Wild Card Playoff
*Franchise in Oakland from 1995-2019  JACKSONVILLE vs. *L.A. CHARGERS  RS: Chargers lead series, 9-4  PS: Jaguars lead series, 1-0  2003—Jaguars, 27-21 (J)  2004—Chargers, 34-21 (SD)  2001—Chargers, 38-13 (SD)  2011—Chargers, 38-14 (J)  2013—Chargers, 38-14 (J)  2013—Chargers, 38-14 (J)  2015—Chargers, 31-45 (J)  2016—Chargers, 31-45 (J)  2016—Chargers, 31-45 (J)  2017—Jaguars, 20-17 (J) OT  2019—Chargers, 45-10 (J)  2020—Chargers, 38-10 (LA)  **Jaguars, 31-30 (J)  (RS Pts.—Chargers 385, Jaguars 255)  (PS Pts.—Jaguars 31, Chargers 30)  **Franchise in San Diego from 1961-2016  **AFC Wild Card Playoff  JACKSONVILLE vs. *L.A. RAMS  RS: Rams lead series, 5-1  1996—Rams, 17-14 (StL)  2005—Rams, 24-21 (StL)  2005—Rams, 32-0 (J) OT  2013—Rams, 37-7 (LA)
*Franchise in Oakland from 1995-2019  JACKSONVILLE vs. *L.A. CHARGERS  RS: Chargers lead series, 9-4  PS: Jaguars lead series, 1-0  2003—Jaguars, 27-21 (J)  2004—Chargers, 34-21 (SD)  2007—Jaguars, 24-17 (J)  2010—Chargers, 38-14 (J)  2011—Chargers, 38-14 (J)  2014—Chargers, 38-14 (SD)  2015—Chargers, 31-25 (J)  2016—Chargers, 31-25 (J)  2016—Chargers, 38-14 (SD)  2017—Jaguars, 20-17 (J) OT  2019—Chargers, 38-10 (LA)  *Jaguars, 31-30 (J)  (RS Pts.—Chargers 385, Jaguars 255)  (PS Pts.—Jaguars, 31, Chargers 30)  *Franchise in San Diego from 1961-2016  **AFC Wild Card Playoff  JACKSONVILLE vs. *L.A. RAMS  RS: Rams lead series, 5-1  1996—Rams, 17-14 (StL)  2009—Jaguars, 32-20 (J) OT  2013—Rams, 34-20 (StL)  2021—Rams, 37-7 (LA)  (RS Pts.—Rams 159, Jaguars 102)
*Franchise in Oakland from 1995-2019  JACKSONVILLE vs. *L.A. CHARGERS  RS: Chargers lead series, 9-4  PS: Jaguars lead series, 1-0  2003—Jaguars, 27-21 (J)  2004—Chargers, 34-21 (SD)  2007—Jaguars, 24-17 (J)  2010—Chargers, 38-14 (J)  2011—Chargers, 38-14 (J)  2014—Chargers, 38-14 (SD)  2015—Chargers, 31-25 (J)  2016—Chargers, 31-25 (J)  2016—Chargers, 38-14 (SD)  2017—Jaguars, 20-17 (J) OT  2019—Chargers, 38-10 (LA)  *Jaguars, 31-30 (J)  (RS Pts.—Chargers 385, Jaguars 255)  (PS Pts.—Jaguars, 31, Chargers 30)  *Franchise in San Diego from 1961-2016  **AFC Wild Card Playoff  JACKSONVILLE vs. *L.A. RAMS  RS: Rams lead series, 5-1  1996—Rams, 17-14 (StL)  2009—Jaguars, 32-20 (J) OT  2013—Rams, 34-20 (StL)  2021—Rams, 37-7 (LA)  (RS Pts.—Rams 159, Jaguars 102)
*Franchise in Oakland from 1995-2019  JACKSONVILLE vs. "L.A. CHARGERS RS: Chargers lead series, 9-4 PS: Jaguars lead series, 1-0 2003—Jaguars, 27-21 (J) 2004—Chargers, 34-21 (SD) 2001—Jaguars, 24-17 (J) 2010—Chargers, 38-13 (SD) 2011—Chargers, 38-14 (J) 2013—Chargers, 38-14 (J) 2013—Chargers, 38-14 (J) 2015—Chargers, 31-45 (J) 2016—Chargers, 31-45 (J) 2016—Chargers, 31-25 (J) 2016—Chargers, 31-10 (J) 2017—Jaguars, 20-17 (J) OT 2019—Chargers, 45-10 (J) 2020—Chargers, 39-29 (LA) 2022—Jaguars, 38-10 (LA) **Jaguars, 31-30 (J) (RS Pts.—Chargers 385, Jaguars 255) (PS Pts.—Daguars 31, Chargers 30) *Franchise in San Diego from 1961-2016 **AFC Wild Card Playoff  JACKSONVILLE vs. "L.A. RAMS RS: Rams lead series, 5-1 1996—Rams, 17-14 (StL) 2005—Rams, 24-21 (StL) 2009—Jaguars, 23-20 (J) OT 2013—Rams, 34-20 (StL) 2017—Rams, 37-7 (LA) (RS Pts.—Rams 159, Jaguars 102) *Franchise in St. Louis from 1995-2015 JACKSONVILLE vs. MIAMI
*Franchise in Oakland from 1995-2019  JACKSONVILLE vs. "L.A. CHARGERS RS: Chargers lead series, 9-4 PS: Jaguars lead series, 1-0 2003—Jaguars, 27-21 (J) 2004—Chargers, 34-21 (SD) 2001—Jaguars, 24-17 (J) 2010—Chargers, 38-13 (SD) 2011—Chargers, 38-14 (J) 2013—Chargers, 38-14 (J) 2013—Chargers, 38-14 (J) 2015—Chargers, 31-45 (J) 2016—Chargers, 31-45 (J) 2016—Chargers, 31-25 (J) 2016—Chargers, 31-10 (J) 2017—Jaguars, 20-17 (J) OT 2019—Chargers, 45-10 (J) 2020—Chargers, 39-29 (LA) 2022—Jaguars, 38-10 (LA) **Jaguars, 31-30 (J) (RS Pts.—Chargers 385, Jaguars 255) (PS Pts.—Daguars 31, Chargers 30) *Franchise in San Diego from 1961-2016 **AFC Wild Card Playoff  JACKSONVILLE vs. "L.A. RAMS RS: Rams lead series, 5-1 1996—Rams, 17-14 (StL) 2005—Rams, 24-21 (StL) 2009—Jaguars, 23-20 (J) OT 2013—Rams, 34-20 (StL) 2017—Rams, 37-7 (LA) (RS Pts.—Rams 159, Jaguars 102) *Franchise in St. Louis from 1995-2015 JACKSONVILLE vs. MIAMI
*Franchise in Oakland from 1995-2019  JACKSONVILLE vs. *L.A. CHARGERS  RS: Chargers lead series, 9-4  PS: Jaguars lead series, 1-0  2003—Jaguars, 27-21 (J)  2004—Chargers, 34-21 (SD)  2007—Jaguars, 24-17 (J)  2010—Chargers, 38-13 (SD)  2011—Chargers, 38-14 (J)  2013—Chargers, 38-14 (SD)  2015—Chargers, 31-25 (J)  2016—Chargers, 31-25 (J)  2016—Chargers, 31-25 (J)  2016—Chargers, 31-14 (SD)  2017—Jaguars, 20-17 (J) OT  2019—Chargers, 38-10 (LA)  *"Jaguars, 31-30 (J)  2020—Chargers, 38-38 Jaguars 255)  (PS Pts.—Jaguars 31, Chargers 30)  *"Franchise in San Diego from 1961-2016  *"AFC Wild Card Playoff  JACKSONVILLE vs. *L.A. RAMS  RS: Rams lead series, 5-1  1996—Rams, 17-14 (StL)  2005—Rams, 24-21 (StL)  2009—Jaguars, 23-20 (J) OT  2013—Rams, 34-20 (StL)  2017—Rams, 27-17 (J)  2021—Rams, 37-7 (LA)  (RS Pts.—Rams 159, Jaguars 102)  **Franchise in St. Louis from 1995-2015  JACKSONVILLE vs. MIAMI  RS: Series tied, 5-5;  PS: Jaguars lead series, 1-0
*Franchise in Oakland from 1995-2019  JACKSONVILLE vs. *L.A. CHARGERS  RS: Chargers lead series, 9-4  PS: Jaguars lead series, 1-0  2003—Jaguars, 27-21 (J)  2004—Chargers, 34-21 (SD)  2007—Jaguars, 24-17 (J)  2010—Chargers, 38-13 (SD)  2011—Chargers, 38-14 (J)  2013—Chargers, 38-14 (SD)  2015—Chargers, 31-25 (J)  2016—Chargers, 31-25 (J)  2016—Chargers, 31-25 (J)  2016—Chargers, 31-14 (SD)  2017—Jaguars, 20-17 (J) OT  2019—Chargers, 38-10 (LA)  *"Jaguars, 31-30 (J)  2020—Chargers, 38-38 Jaguars 255)  (PS Pts.—Jaguars 31, Chargers 30)  *"Franchise in San Diego from 1961-2016  *"AFC Wild Card Playoff  JACKSONVILLE vs. *L.A. RAMS  RS: Rams lead series, 5-1  1996—Rams, 17-14 (StL)  2005—Rams, 24-21 (StL)  2009—Jaguars, 23-20 (J) OT  2013—Rams, 34-20 (StL)  2017—Rams, 27-17 (J)  2021—Rams, 37-7 (LA)  (RS Pts.—Rams 159, Jaguars 102)  **Franchise in St. Louis from 1995-2015  JACKSONVILLE vs. MIAMI  RS: Series tied, 5-5;  PS: Jaguars lead series, 1-0
*Franchise in Oakland from 1995-2019  JACKSONVILLE vs. "L.A. CHARGERS RS: Chargers lead series, 9-4 PS: Jaguars lead series, 1-0 2003—Jaguars, 27-21 (J) 2004—Chargers, 34-21 (SD) 2001—Jaguars, 24-17 (J) 2010—Chargers, 38-13 (SD) 2011—Chargers, 38-14 (J) 2013—Chargers, 38-14 (J) 2013—Chargers, 38-14 (J) 2015—Chargers, 31-45 (J) 2016—Chargers, 31-45 (J) 2016—Chargers, 31-25 (J) 2016—Chargers, 31-10 (J) 2017—Jaguars, 20-17 (J) OT 2019—Chargers, 45-10 (J) 2020—Chargers, 39-29 (LA) 2022—Jaguars, 38-10 (LA) **Jaguars, 31-30 (J) (RS Pts.—Chargers 385, Jaguars 255) (PS Pts.—Daguars 31, Chargers 30) *Franchise in San Diego from 1961-2016 **AFC Wild Card Playoff  JACKSONVILLE vs. "L.A. RAMS RS: Rams lead series, 5-1 1996—Rams, 17-14 (StL) 2005—Rams, 24-21 (StL) 2009—Jaguars, 23-20 (J) OT 2013—Rams, 34-20 (StL) 2017—Rams, 37-7 (LA) (RS Pts.—Rams 159, Jaguars 102) *Franchise in St. Louis from 1995-2015 JACKSONVILLE vs. MIAMI

```
2009-Dolphins, 14-10 (J)
2012-Dolphins, 24-3 (M)
2014—Dolphins, 27-13 (J)
2014—Duplillis, 27-13 (J)
2015—Jaguars, 23-20 (J)
2018—Jaguars, 17-7 (M)
2020—Dolphins, 31-13 (J)
2021—Jaguars, 23-20 (London)
(RS Pts.—Dolphins 198, Jaguars 164)
(PS Pts.—Jaguars 62, Dolphins 7)
 *AFC Divisional Playoff
JACKSONVILLE vs. MINNESOTA
RS: Vikings lead series, 6-1
1998—Vikings, 50-10 (M)
2001—Jaguars, 33-3 (M)
2004—Vikings, 27-16 (M)
2008—Vikings, 30-12 (J)
2012—Vikings, 26-23 (M) OT
2016-Vikings, 25-16 (J)
2020-Vikings, 27-24 (M) OT
(RS Pts.—Vikings 188, Jaguars 134)
JACKSONVILLE vs. NEW ENGLAND
RS: Patriots lead series, 8-1;
PS: Patriots lead series, 4-1
1996-Patriots, 28-25 (NE) OT
            *Patriots, 20-6 (NÉ)
 1997—Patriots, 26-20 (J)
1998—**Jaguars, 25-10 (J)
2003—Patriots, 27-13 (NE)
2005—**Patriots, 28-3 (NE)
2006—Patriots, 24-21 (J)
2007—***Patriots, 31-20 (NE)
2009-Patriots, 35-7 (NE)
2012—Patriots, 23-16 (J)
2015—Patriots, 51-17 (NE)
2017—*Patriots, 24-20 (NE)
2018-Jaguars, 31-20 (J)
2021—Patriots, 50-10 (NE)
(RS Pts.—Patriots 284, Jaguars 160)
(PS Pts.—Patriots 113, Jaguars 74)
 *AFC Championship
 **AFC Wild Card Playoff
***AFC Divisional Playoff
 JACKSONVILLE vs. NEW ORLEANS
RS: Saints lead series, 5-2
1996-Saints, 17-13 (NO)
1996—Saints, 17-13 (NO)
1999—Jaguars, 41-23 (J)
2003—Jaguars, 20-19 (J)
2007—Saints, 41-24 (NO)
2011—Saints, 23-10 (J)
2015—Saints, 13-6 (J)
(PS Pts —Saints 174 Jaguary
(RS Pts.—Saints 174, Jaguars 141)
JACKSONVILLE vs. N.Y. GIANTS
RS: Series tied, 4-4
1997—Jaguars, 40-13 (J)
2000—Giants, 28-25 (NY)
2002—Giants, 24-17 (NY)
2006—Jaguars, 26-10 (J)
2010-Giants, 24-20 (NY)
2014—Jaguars, 25-24 (J)
2018—Jaguars, 20-15 (NY)
2022—Giants, 23-17 (J)
(RS Pts.-Jaguars 190, Giants 161)
JACKSONVILLE vs. N.Y. JETS
RS: Jaguars lead series, 9-7;
PS: Jets lead series, 1-0
1995-Jets, 27-10 (NY)
1996—Jaguars, 21-17 (J)
1998—*Jets, 34-24 (NY)
1999—Jaguars, 16-6 (NY)
2002—Jaguars, 28-3 (J)
2003—Jets, 13-10 (NY)
2005—Jaguars, 26-20 (NY) OT
2006—Jaguars, 41-0 (J)
2009—Jaguars, 24-22 (NY)
2011—Jets, 32-3 (NY)
2012-Jets, 17-10 (J)
2015—Jets, 28-23 (NY)
2017—Jets, 23-20 (NY) OT
```

2018—Jaguars, 31-12 (J)
2019—Jaguars, 29-15 (J)
2018—Jaguars, 31-12 (J) 2019—Jaguars, 29-15 (J) 2021—Jets, 26-21 (NY) 2022—Jaguars, 19-3 (NY)
2022lanuars_10_3 (NIV)
(DC Dto Jaguaro 222 Joto 274)
(RS Pts.—Jaguars 332, Jets 264) (PS Pts.—Jets 34, Jaguars 24)
(PS Pts.—Jets 34, Jaguars 24)
*AFC Divisional Playoff
JACKSONVILLE vs. PHILADELPHIA
DC: English load corios 1/2
1007 January 20 21 (1)
1997—Jaguars, 38-21 (J)
2002—Jaguars, 28-25 (J)
2006—Jaguars, 13-6 (P)
1997—Jaguars, 38-21 (J) 2002—Jaguars, 28-25 (J) 2006—Jaguars, 13-6 (P) 2010—Eagles, 28-3 (J) 2014—Eagles, 34-17 (P) 2018—Fagles, 24-18 (London)
2010 Eagles, 20 3 (5)
2014—Lagies, 34-17 (F)
2018—Eagles, 24-18 (London)
2018—Eagles, 24-18 (London) 2022—Eagles, 29-21 (P)
(RS Pts.—Fagles 167. Jaguars 138)
JACKSONVILLE vs. PITTSBURGH
DC: Stoolore land carios 12 12:
RS: Steelers lead series, 13-12; PS: Jaguars lead series, 2-0
1995—Jaguars, 20-16 (J)
Steelers, 24-7 (P)
1996—Jaguars, 24-9 (J)
Ctooloro 20 2 (D)
Steelers, 28-3 (P)
1997—Jaguars, 30-21 (J) Steelers, 23-17 (P) OT
Steelers, 23-17 (P) OT
1998—Steelers, 30-15 (P)
laguage 21.2 (1)
Jaguars, 21-3 (J) 1999—Jaguars, 17-3 (P)
1999—Jaguars, 17-3 (P)
Jaguars, 20-6 (J)
2000—Steelers, 24-13 (J)
lanuars 34-24 (P)
Jaguars, 34-24 (P) 2001—Jaguars, 21-3 (J)
2001—Jaguars, 21-3 (J)
Steelers, 20-7 (P)
2002—Steelers, 25-23 (J)
2004—Steelers, 17-16 (J)
2005— Jaguars 23-17 (P) OT
Steelers, 27-7 (P) 2002—Steelers, 25-23 (J) 2004—Steelers, 25-23 (J) 2005—Jaguars, 23-17 (P) OT 2006—Jaguars, 29-0 (J) 2007—Jaguars, 29-0 (J)
2000—Jaguais, 9-0 (J)
2007—Jaguars, 29-22 (P)
2008—Steelers 26-21 (1)
2011_Stoolors 17-13 (D)
2011 Steelers, 17 13 (1)
2008—Steelers, 26-21 (J) 2011—Steelers, 17-13 (P) 2014—Steelers, 17-9 (J) 2017—Jaguars, 30-9 (P)
2017—Jaguars, 30-9 (P)
""Jaguars, 45-42 (P)
2018—Steelers, 20-16 (J)
2020—Steelers, 27-3 (J)
(DC Dto Loguero 441 Ctoologo 421)
(RS Pts.—Jaguars 441, Steelers 431) (PS Pts.—Jaguars 76, Steelers 71)
(PS Pts.—Jaguars 76, Steelers 71)
*AFC Wild Card Playoff
*AFC Wild Card Playoff
*AFC Wild Card Playoff **AFC Divisional Playoff
*AFC Wild Card Playoff **AFC Divisional Playoff JACKSONVILLE vs. SAN FRANCISCO
*AFC Wild Card Playoft  **AFC Divisional Playoff  JACKSONVILLE vs. SAN FRANCISCO RS: 49ers lead series. 4-2
*AFC Wild Card Playoft  **AFC Divisional Playoff  JACKSONVILLE vs. SAN FRANCISCO RS: 49ers lead series. 4-2
"AFC Wild Card Playoft "AFC Divisional Playoff JACKSONVILLE vs. SAN FRANCISCO RS: 49ers lead series, 4-2 1999—Jaguars, 41-3 (J) 2005—Jaguars, 10-9 (J)
"AFC Wild Card Playoft "AFC Divisional Playoff JACKSONVILLE vs. SAN FRANCISCO RS: 49ers lead series, 4-2 1999—Jaguars, 41-3 (J) 2005—Jaguars, 10-9 (J)
"AFC Wild Card Playoft "AFC Divisional Playoff JACKSONVILLE vs. SAN FRANCISCO RS: 49ers lead series, 4-2 1999—Jaguars, 41-3 (J) 2005—Jaguars, 10-9 (J)
"AFC Wild Card Playoft "AFC Divisional Playoff JACKSONVILLE vs. SAN FRANCISCO RS: 49ers lead series, 4-2 1999—Jaguars, 41-3 (J) 2005—Jaguars, 10-9 (J)
"AFC Wild Card Playoft "AFC Divisional Playoff JACKSONVILLE vs. SAN FRANCISCO RS: 49ers lead series, 4-2 1999—Jaguars, 41-3 (J) 2005—Jaguars, 10-9 (J)
"AFC Wild Card Playoft" "AFC Divisional Playoft" JACKSONVILLE vs. SAN FRANCISCO RS: 49ers lead series, 4-2 1999—Jaguars, 41-3 (J) 2005—Jaguars, 10-9 (J) 2009—49ers, 20-3 (SF) 2013—49ers, 42-31 (SF) 2021—49ers, 44-33 (SF) 2021—49ers, 30-10 (J)
"AFC Wild Card Playoft" "AFC Divisional Playoft" JACKSONVILLE vs. SAN FRANCISCO RS: 49ers lead series, 4-2 1999—Jaguars, 41-3 (J) 2005—Jaguars, 10-9 (J) 2009—49ers, 20-3 (SF) 2013—49ers, 42-31 (SF) 2021—49ers, 44-33 (SF) 2021—49ers, 30-10 (J)
"AFC Wild Card Playoft" "AFC Divisional Playoft" JACKSONVILLE vs. SAN FRANCISCO RS: 49ers lead series, 4-2 1999—Jaguars, 41-3 (J) 2005—Jaguars, 10-9 (J) 2009—49ers, 20-3 (SF) 2013—49ers, 42-10 (London) 2017—49ers, 44-33 (SF) 2021—49ers, 40-33 (SF) (Z021—49ers, 43-3 (SF) 49ers, 40-49ers, 40-33 (SF) (RS Pts.—49ers 148, Jaguars 107)
"AFC Wild Card Playoft" "AFC Divisional Playoft" JACKSONVILLE vs. SAN FRANCISCO RS: 49ers lead series, 4-2 1999—Jaguars, 41-3 (J) 2005—Jaguars, 10-9 (J) 2009—49ers, 20-3 (SF) 2013—49ers, 42-10 (London) 2017—49ers, 44-33 (SF) 2021—49ers, 30-10 (J) (RS Pts.—49ers 148, Jaguars 107) JACKSONVILLE vs. SEATTLE
"AFC Wild Card Playoft "AFC Divisional Playoff JACKSONVILLE vs. SAN FRANCISCO RS: 49ers lead series, 4-2 1999—Jaguars, 41-3 (J) 2005—Jaguars, 10-9 (J) 2009—49ers, 20-3 (SF) 2013—49ers, 42-10 (London) 2017—49ers, 44-33 (SF) 2021—49ers, 30-10 (J) (RS PIs.—49ers 148, Jaguars 107) JACKSONVILLE vs. SEATTLE RS: Seahawks lead series, 6-3
"AFC Wild Card Playoft "AFC Divisional Playoff JACKSONVILLE vs. SAN FRANCISCO RS: 49ers lead series, 4-2 1999—Jaguars, 41-3 (J) 2005—Jaguars, 10-9 (J) 2009—49ers, 20-3 (SF) 2013—49ers, 42-10 (London) 2017—49ers, 44-33 (SF) 2021—49ers, 30-10 (J) (RS PIs.—49ers 148, Jaguars 107) JACKSONVILLE vs. SEATTLE RS: Seahawks lead series, 6-3
"AFC Wild Card Playoft "AFC Divisional Playoff JACKSONVILLE vs. SAN FRANCISCO RS: 49ers lead series, 4-2 1999—Jaguars, 41-3 (J) 2005—Jaguars, 10-9 (J) 2009—49ers, 20-3 (SF) 2013—49ers, 42-10 (London) 2017—49ers, 44-33 (SF) 2021—49ers, 30-10 (J) (RS PIs.—49ers 148, Jaguars 107) JACKSONVILLE vs. SEATTLE RS: Seahawks lead series, 6-3 1995—Seahawks, 47-30 (J)
"AFC Wild Card Playoft "AFC Divisional Playoff JACKSONVILLE vs. SAN FRANCISCO RS: 49ers lead series, 4-2 1999—Jaguars, 41-3 (J) 2005—Jaguars, 10-9 (J) 2009—49ers, 20-3 (SF) 2013—49ers, 42-10 (London) 2017—49ers, 44-33 (SF) 2021—49ers, 30-10 (J) (RS PIs.—49ers 148, Jaguars 107) JACKSONVILLE vs. SEATTLE RS: Seahawks lead series, 6-3 1995—Seahawks, 47-30 (J)
"AFC Wild Card Playoft "AFC Divisional Playoff JACKSONVILLE vs. SAN FRANCISCO RS: 49ers lead series, 4-2 1999—Jaguars, 41-3 (J) 2005—Jaguars, 10-9 (J) 2009—49ers, 20-3 (SF) 2013—49ers, 42-10 (London) 2017—49ers, 44-33 (SF) 2021—49ers, 30-10 (J) (RS PIs.—49ers 148, Jaguars 107) JACKSONVILLE vs. SEATTLE RS: Seahawks lead series, 6-3 1995—Seahawks, 47-30 (J)
"AFC Wild Card Playoft "AFC Divisional Playoff JACKSONVILLE vs. SAN FRANCISCO RS: 49ers lead series, 4-2 1999—Jaguars, 41-3 (J) 2005—Jaguars, 10-9 (J) 2009—49ers, 20-3 (SF) 2013—49ers, 42-10 (London) 2017—49ers, 44-33 (SF) 2021—49ers, 30-10 (J) (RS PIs.—49ers 148, Jaguars 107) JACKSONVILLE vs. SEATTLE RS: Seahawks lead series, 6-3 1995—Seahawks, 47-30 (J)
"AFC Wild Card Playoft "AFC Divisional Playoff JACKSONVILLE vs. SAN FRANCISCO RS: 49ers lead series, 4-2 1999—Jaguars, 41-3 (J) 2005—Jaguars, 10-9 (J) 2009—49ers, 20-3 (SF) 2013—49ers, 42-10 (London) 2017—49ers, 44-33 (SF) 2021—49ers, 30-10 (J) (RS PIs.—49ers 148, Jaguars 107) JACKSONVILLE vs. SEATTLE RS: Seahawks lead series, 6-3 1995—Seahawks, 47-30 (J)
"AFC Wild Card Playoft "AFC Divisional Playoff JACKSONVILLE vs. SAN FRANCISCO RS: 49ers lead series, 4-2 1999—Jaguars, 41-3 (J) 2005—Jaguars, 10-9 (J) 2009—49ers, 20-3 (SF) 2013—49ers, 42-10 (London) 2017—49ers, 44-33 (SF) 2021—49ers, 30-10 (J) (RS PIs.—49ers 148, Jaguars 107) JACKSONVILLE vs. SEATTLE RS: Seahawks lead series, 6-3 1995—Seahawks, 47-30 (J)
"AFC Wild Card Playoft "AFC Divisional Playoff JACKSONVILLE vs. SAN FRANCISCO RS: 49ers lead series, 4-2 1999—Jaguars, 41-3 (J) 2005—Jaguars, 10-9 (J) 2009—49ers, 20-3 (SF) 2013—49ers, 42-10 (London) 2017—49ers, 44-33 (SF) 2021—49ers, 30-10 (J) (RS PIs.—49ers 148, Jaguars 107) JACKSONVILLE vs. SEATTLE RS: Seahawks lead series, 6-3 1995—Seahawks, 47-30 (J)
"AFC Wild Card Playoft "AFC Divisional Playoff JACKSONVILLE vs. SAN FRANCISCO RS: 49ers lead series, 4-2 1999—Jaguars, 41-3 (J) 2005—Jaguars, 10-9 (J) 2009—49ers, 20-3 (SF) 2013—49ers, 42-10 (London) 2017—49ers, 44-33 (SF) 2021—49ers, 30-10 (J) (RS PIs.—49ers 148, Jaguars 107) JACKSONVILLE vs. SEATTLE RS: Seahawks lead series, 6-3 1995—Seahawks, 47-30 (J)
"AFC Wild Card Playoft" "AFC Divisional Playoff JACKSONVILLE vs. SAN FRANCISCO Rs. 49ers lead series, 4-2 1999—Jaguars, 41-3 (J) 2005—Jaguars, 10-9 (J) 2009—49ers, 20-3 (SF) 2013—49ers, 42-10 (London) 2017—49ers, 44-33 (SF) 2021—49ers, 30-10 (J) (RS Pis.—49ers 148, Jaguars 107) JACKSONVILLE vs. SEATTLE RS: Seahawks lead series, 6-3 1995—Seahawks, 47-30 (J) 1996—Jaguars, 20-13 (J) 2000—Seahawks, 28-21 (J) 2001—Seahawks, 24-15 (S) 2005—Jaguars, 26-14 (J) 2009—Seahawks, 45-17 (S) 2017—Jaguars, 30-24 (J) 2021—Seahawks, 45-17 (S)
"AFC Wild Card Playoft" "AFC Divisional Playoff JACKSONVILLE vs. SAN FRANCISCO Rs. 49ers lead series, 4-2 1999—Jaguars, 41-3 (J) 2005—Jaguars, 10-9 (J) 2009—49ers, 20-3 (SF) 2013—49ers, 42-10 (London) 2017—49ers, 44-33 (SF) 2021—49ers, 30-10 (J) (RS Pis.—49ers 148, Jaguars 107) JACKSONVILLE vs. SEATTLE RS: Seahawks lead series, 6-3 1995—Seahawks, 47-30 (J) 1996—Jaguars, 20-13 (J) 2000—Seahawks, 28-21 (J) 2001—Seahawks, 24-15 (S) 2005—Jaguars, 26-14 (J) 2009—Seahawks, 45-17 (S) 2017—Jaguars, 30-24 (J) 2021—Seahawks, 45-17 (S)
"AFC Wild Card Playoft" "AFC Divisional Playoff" JACKSONVILLE vs. SAN FRANCISCO Rs: 49ers lead series, 4-2 1999—Jaguars, 41-3 (J) 2005—Jaguars, 10-9 (J) 2009—49ers, 20-3 (SF) 2013—49ers, 42-10 (London) 2017—49ers, 44-33 (SF) 2021—49ers, 30-10 (J) (RS Pts.—49ers 148, Jaguars 107) JACKSONVILLE vs. SEATTLE Rs: Seahawks lead series, 6-3 1995—Seahawks, 47-30 (J) 1996—Jaguars, 20-13 (J) 2000—Seahawks, 24-15 (S) 2005—Jaguars, 26-14 (J) 2009—Seahawks, 41-0 (S) 2013—Seahawks, 41-7 (S) 2017—Jaguars, 30-24 (J) 2021—Seahawks, 31-7 (S) (RS Pts.—Seahawks, 31-7 (S)
"AFC Wild Card Playoft "AFC Divisional Playoff JACKSONVILLE vs. SAN FRANCISCO Rs: 49ers lead series, 4-2 1999—Jaguars, 41-3 (J) 2005—Jaguars, 10-9 (J) 2009—49ers, 20-3 (SF) 2013—49ers, 42-10 (London) 2017—49ers, 44-33 (SF) 2021—49ers, 30-10 (J) (RS Pts.—49ers 148, Jaguars 107) JACKSONVILLE vs. SEATTLE Rs: Seahawks lead series, 6-3 1995—Seahawks, 47-30 (J) 1996—Jaguars, 20-13 (J) 2000—Seahawks, 24-15 (S) 2005—Jaguars, 26-14 (J) 2009—Seahawks, 41-0 (S) 2013—Seahawks, 45-17 (S) 2017—Jaguars, 30-24 (J) 2021—Seahawks, 31-7 (S) (RS Pts.—Seahawks, 267, Jaguars 166) JACKSONVILLE vs. TAMPA BAY
"AFC Wild Card Playoft "AFC Divisional Playoff JACKSONVILLE vs. SAN FRANCISCO Rs. 49ers lead series, 4-2 1999—Jaguars, 41-3 (J) 2005—Jaguars, 10-9 (J) 2009—49ers, 20-3 (SF) 2013—49ers, 42-10 (London) 2017—49ers, 44-33 (SF) 2021—49ers, 30-10 (J) (RS Pts.—49ers 148, Jaguars 107) JACKSONVILLE vs. SEATTLE RS: Seahawks, 14-33 (J) 1996—Jaguars, 20-13 (J) 2000—Seahawks, 24-15 (S) 2005—Jaguars, 26-14 (J) 2005—Jaguars, 26-14 (J) 2005—Seahawks, 45-17 (S) 2017—Jaguars, 30-24 (J) 2021—Seahawks, 45-17 (S) 2017—Jaguars, 30-24 (J) 2021—Seahawks, 31-7 (S) (RS Pts.—Seahawks 267, Jaguars 166) JACKSONVILLE vs. TAMPA BAY RS: Januars lead series, 4-3
"AFC Wild Card Playoft "AFC Divisional Playoff JACKSONVILLE vs. SAN FRANCISCO Rs. 49ers lead series, 4-2 1999—Jaguars, 41-3 (J) 2005—Jaguars, 10-9 (J) 2009—49ers, 20-3 (SF) 2013—49ers, 42-10 (London) 2017—49ers, 44-33 (SF) 2021—49ers, 30-10 (J) (RS Pts.—49ers 148, Jaguars 107) JACKSONVILLE vs. SEATTLE RS: Seahawks, 14-33 (J) 1996—Jaguars, 20-13 (J) 2000—Seahawks, 24-15 (S) 2005—Jaguars, 26-14 (J) 2005—Jaguars, 26-14 (J) 2005—Seahawks, 45-17 (S) 2017—Jaguars, 30-24 (J) 2021—Seahawks, 45-17 (S) 2017—Jaguars, 30-24 (J) 2021—Seahawks, 31-7 (S) (RS Pts.—Seahawks 267, Jaguars 166) JACKSONVILLE vs. TAMPA BAY RS: Januars lead series, 4-3
"AFC Wild Card Playoft "AFC Divisional Playoff JACKSONVILLE vs. SAN FRANCISCO Rs. 49ers lead series, 4-2 1999—Jaguars, 41-3 (J) 2005—Jaguars, 10-9 (J) 2009—49ers, 20-3 (SF) 2013—49ers, 42-10 (London) 2017—49ers, 44-33 (SF) 2021—49ers, 30-10 (J) (RS Pts.—49ers 148, Jaguars 107) JACKSONVILLE vs. SEATTLE RS: Seahawks, 14-33 (J) 1996—Jaguars, 20-13 (J) 2000—Seahawks, 24-15 (S) 2005—Jaguars, 26-14 (J) 2005—Jaguars, 26-14 (J) 2005—Seahawks, 45-17 (S) 2017—Jaguars, 30-24 (J) 2021—Seahawks, 45-17 (S) 2017—Jaguars, 30-24 (J) 2021—Seahawks, 31-7 (S) (RS Pts.—Seahawks 267, Jaguars 166) JACKSONVILLE vs. TAMPA BAY RS: Januars lead series, 4-3
"AFC Wild Card Playoft "AFC Divisional Playoff JACKSONVILLE vs. SAN FRANCISCO Rs. 49ers lead series, 4-2 1999—Jaguars, 41-3 (J) 2005—Jaguars, 10-9 (J) 2009—49ers, 20-3 (SF) 2013—49ers, 42-10 (London) 2017—49ers, 44-33 (SF) 2021—49ers, 30-10 (J) (RS Pts.—49ers 148, Jaguars 107) JACKSONVILLE vs. SEATTLE RS: Seahawks, 14-33 (J) 1996—Jaguars, 20-13 (J) 2000—Seahawks, 24-15 (S) 2005—Jaguars, 26-14 (J) 2005—Jaguars, 26-14 (J) 2005—Seahawks, 45-17 (S) 2017—Jaguars, 30-24 (J) 2021—Seahawks, 45-17 (S) 2017—Jaguars, 30-24 (J) 2021—Seahawks, 31-7 (S) (RS Pts.—Seahawks 267, Jaguars 166) JACKSONVILLE vs. TAMPA BAY RS: Januars lead series, 4-3
"AFC Wild Card Playoft "AFC Divisional Playoff JACKSONVILLE vs. SAN FRANCISCO Rs. 49ers lead series, 4-2 1999—Jaguars, 41-3 (J) 2005—Jaguars, 10-9 (J) 2009—49ers, 20-3 (SF) 2013—49ers, 42-10 (London) 2017—49ers, 44-33 (SF) 2021—49ers, 30-10 (J) (RS Pts.—49ers 148, Jaguars 107) JACKSONVILLE vs. SEATTLE RS: Seahawks, 14-33 (J) 1996—Jaguars, 20-13 (J) 2000—Seahawks, 24-15 (S) 2005—Jaguars, 26-14 (J) 2005—Jaguars, 26-14 (J) 2005—Seahawks, 45-17 (S) 2017—Jaguars, 30-24 (J) 2021—Seahawks, 45-17 (S) 2017—Jaguars, 30-24 (J) 2021—Seahawks, 31-7 (S) (RS Pts.—Seahawks 267, Jaguars 166) JACKSONVILLE vs. TAMPA BAY RS: Januars lead series, 4-3
"AFC Wild Card Playoft "AFC Divisional Playoff JACKSONVILLE vs. SAN FRANCISCO Rs: 49ers lead series, 4-2 1999—Jaguars, 41-3 (J) 2005—Jaguars, 10-9 (J) 2009—49ers, 20-3 (SF) 2013—49ers, 42-10 (London) 2017—49ers, 44-33 (SF) 2021—49ers, 30-10 (J) (RS Pts.—49ers 148, Jaguars 107) JACKSONVILLE vs. SEATTLE Rs: Seahawks lead series, 6-3 1995—Seahawks, 47-30 (J) 1996—Jaguars, 20-13 (J) 2000—Seahawks, 24-15 (S) 2005—Jaguars, 26-14 (J) 2009—Seahawks, 41-0 (S) 2013—Seahawks, 45-17 (S) 2017—Jaguars, 30-24 (J) 2021—Seahawks, 31-7 (S) (RS Pts.—Seahawks, 267, Jaguars 166) JACKSONVILLE vs. TAMPA BAY

2006—Jaguars, 24-10 (M)





2015-Buccaneers, 38-31 (TB) 2019—Buccaneers, 28-11 (J) (RS Pts.—Jaguars 169, Buccaneers 154) JACKSONVILLE vs. \*TENNESSEE RS: Titans lead series, 33-23; PS: Titans lead, 1-0 1995—Oilers, 10-3 (J) Jaguars, 17-16 (H) –Oilers, 34-27 (J) Jaguars, 23-17 (H)
1997—Jaguars, 30-24 (T)
Jaguars, 17-9 (J)
1998—Jaguars, 27-22 (T)
Oilare 14 10 (1) Oilers, 16-13 (J) 1999-Titans, 20-19 (J) Titans, 41-14 (T)
\*\*Titans, 33-14 (J) 2000-Titans, 27-13 (T) Jaguars, 16-13 (J) Jaguars, 13-6 (J) Titans, 28-24 (T) Titans, 23-14 (T) Titans, 28-10 (J) Titans, 30-17 (J) Titans, 10-3 (T) Jaguars, 15-12 (T) Titans, 18-15 (J) Jaguars, 31-28 (T) Jaguars, 40-13 (J) 2006—Jaguars, 37-7 (J) Titans, 24-17 (T) 2007—Titans, 13-10 (J) Jaguars, 28-13 (T) 2008—Titans, 17-10 (T) Titans, 24-14 (J) Jaguars, 37-17 (J) Titans, 30-13 (T) 2010-Titans, 30-3 (J) Jaguars, 17-6 (T) Jaguars, 16-14 (J) Titans, 23-17 (T) 2012—Jaguars, 24-19 (J) Titans, 38-20 (T) 2013-Jaguars, 29-27 (T) Titans, 20-16 (J) 2014—Titans, 16-14 (T) Jaguars, 21-13 (J) 2015—Jaguars, 19-13 (J) Titans, 42-39 (T) 2016—Titans, 36-22 (T) Jaguars, 38-17 (J) 2017—Titans, 37-16 (J) Titans, 15-10 (T) 2018—Titans, 9-6 (J) Titans, 30-9 (T) 2019—Jaguars, 20-7 (J) Titans, 42-20 (T) 2020-Titans, 33-30 (T) Titans, 31-10 (J) Titans, 37-19 (J) Titans, 20-0 (T) -Jaguars, 36-22 (T) Jaguars, 20-16 (J) (RS Pts.—Titans 1,203, Jaguars 1,058) (PS Pts.—Titans 33, Jaquars 14) \*Franchise in Houston prior to 1997; known as Oilers prior to 1999 \*\*AFC Championship JACKSONVILLE vs. \*WASHINGTON RS: Commanders lead series, 7-1 1997—Redskins, 24-12 (W) 2000—Redskins, 35-16 (J) 2002—Jaguars, 26-7 (J) 2006—Redskins, 36-30 (W) OT 2010—Redskins, 20-17 (J) OT 2014—Redskins, 41-10 (W)

(RS Pts.—Commanders 207, Jaguars 146) Franchise known as Redskins prior to 2020; Washington Football Team prior to 2022

KANSAS CITY vs. ARIZONA RS: Chiefs lead series, 10-3-1; See Arizona vs. Kansas City KANSAS CITY vs. ATLANTA RS: Chiefs lead series, 7-3; See Atlanta vs. Kansas City
KANSAS CITY vs. BALTIMORE RS: Chiefs lead series, 7-4; PS: Ravens lead series, 1-0; See Baltimore vs. Kansas City KANSAS CITY vs. BUFFALO RS: Bills lead series, 26-21-1 PS: Chiefs lead series, 3-2; See Buffalo vs. Kansas City KANSAS CITY vs. CAROLINA RS: Chiefs lead series, 5-2; See Carolina vs. Kansas City KANSAS CITY vs. CHICAGO RS: Bears lead series, 7-6; See Chicago vs. Kansas City KANSAS CITY vs. CINCINNATI RS: Bengals lead series, 17-14; PS: Series tied, 1-1; See Cincinnati vs. Kansas City KANSAS CITY vs. CLEVELAND RS: Chiefs lead series, 14-11-2; PS: Chiefs lead series, 1-0; See Cleveland vs. Kansas City KANSAS CITY vs. DALLAS RS: Cowboys lead series, 7-5; See Dallas vs. Kansas City KANSAS CITY vs. DENVER RS: Chiefs lead series, 71-54; PS: Broncos lead series, 1-0; See Denver vs. Kansas City KANSAS CITY vs. DETROIT RS: Chiefs lead series, 9-5; See Detroit vs. Kansas City KANSAS CITY vs. GREEN BAY RS: Chiefs lead series, 8-4-1; PS: Packers lead series, 1-0 See Green Bay vs. Kansas City KANSAS CITY vs. HOUSTON RS: Chiefs lead series, 7-5: PS: Chiefs lead series, 2-0; See Houston vs. Kansas City KANSAS CITY vs. INDIANAPOLIS RS: Colts lead series, 14-9; PS: Colts lead series, 4-1; See Indianapolis vs. Kansas City KANSAS CITY vs. JACKSONVILLE RS: Chiefs lead series, 8-6; PS: Chiefs lead series, 1-0; See Jacksonville vs. Kansas City \*KANSAS CITY vs. \*\*LAS VEGAS RS: Chiefs lead series, 70-53-2; PS: Chiefs lead series, 2-1 1960-Texans, 34-16 (O) Raiders, 20-19 (D)

-Texans, 42-35 (O) Texans, 43-11 (D)

Texans, 26-16 (O)

Raiders, 22-7 (KC) -Chiefs, 21-9 (O)

Chiefs, 42-7 (KC) -Raiders, 37-10 (O)

Chiefs, 14-7 (KC) Chiefs, 32-10 (O)

-Raiders, 23-21 (Ò)

-Chiefs, 24-10 (KC)

Raiders, 38-21 (Ó)

Raiders, 34-13 (KC)

Raiders, 44-22 (KC)

Texans, 35-7 (D) -Raiders, 10-7 (O)

\*\*\*Raiders, 41-6 (O) Raiders, 27-24 (KC) Raiders, 10-6 (O) \*\*\*Chiefs, 17-7 (O) 1970-Tie, 17-17 (KC) Raiders, 20-6 (O) Tie, 20-20 (O) Chiefs, 16-14 (KC) -Chiefs, 27-14 (KC) Raiders, 26-3 (O) Chiefs, 16-3 (KC) Raiders, 37-7 (Ó) -Raiders, 27-7 (Ó) Raiders, 7-6 (KC) Chiefs, 42-10 (KC) Raiders, 28-20 (O) Raiders, 24-21 (KC) Raiders, 21-10 (O) Raiders, 37-28 (KC) Raiders, 21-20 (O) 1978—Raiders, 28-6 (O) Raiders, 20-10 (KC) Chiefs, 35-7 (KC) Chiefs, 24-21 (Ó) -Raiders, 27-14 (KC) Chiefs, 31-17 (O) Chiefs, 27-0 (KC) Chiefs, 28-17 (O) 1982—Raiders, 21-16 (KC) 1983—Raiders, 21-20 (LA) Raiders, 28-20 (KC) Raiders, 22-20 (KC) Raiders, 17-7 (LA) -Chiefs, 36-20 (KC) Raiders, 19-10 (LA) Raiders, 24-17 (KC) Chiefs, 20-17 (LA) 1987--Raiders, 35-17 (LÁ) Chiefs, 16-10 (KC) Raiders, 27-17 (KC) Raiders, 17-10 (LA) 1989-Chiefs, 24-19 (KC) Raiders, 20-14 (LA) Chiefs, 9-7 (KC) Chiefs, 27-24 (LA) 1991—Chiefs, 24-21 (KC) Chiefs, 27-21 (LÁ) \*\*\*\*\*\*Chiefs, 10-6 (KC) 1992—Chiefs, 27-7 (KC) Raiders, 28-7 (LA) -Chiefs, 24-9 (KC) Chiefs, 31-20 (LA) Chiefs, 13-3 (KC) Chiefs, 19-9 (LA) -Chiefs, 23-17 (KC) OT Chiefs, 29-23 (O) Chiefs, 19-3 (KC) Raiders, 26-7 (O) -Chiefs, 28-27 (O) Chiefs, 30-0 (KC) Chiefs, 28-8 (KC) Chiefs, 31-24 (O) Chiefs, 37-34 (O) Raiders, 41-38 (KC) OT Raiders, 20-17 (KC) Raiders, 49-31 (O) -Raiders, 27-24 (KC)



Raiders, 28-26 (O) -Chiefs, 20-10 (KC)

Raiders, 24-0 (O)

2003-

2006-

Chiefs, 17-10 (O)
Chiefs, 27-24 (KC)
Chiefs, 34-27 (O)

Chiefs, 31-30 (KC)

Chiefs, 27-23 (KC)

Chiefs, 17-13 (KC)

Chiefs, 20-9 (O)

Chiefs, 23-17 (O)

2018—Redskins, 16-13 (J)

2022—Commanders, 28-22 (W)



2007—Chiefs, 12-10 (O)
Raiders, 20-17 (KC) 2008—Raiders, 23-8 (KC)
Chiefs, 20-13 (O) 2009—Raiders, 13-10 (KC)
2009—Raiders, 13-10 (KC) Chiefs, 16-10 (O) 2010—Raiders, 23-20 (O) OT
Raiders, 31-10 (KC) 2011—Chiefs, 28-0 (O)
Raiders, 16-13 (KC) OT
2012—Raiders, 26-16 (KC) Raiders, 15-0 (O)
2013—Chiefs, 24-7 (KC) Chiefs, 56-31 (O)
2014—Raiders, 24-20 (O) Chiefs, 31-13 (KC)
2015—Chiefs, 34-20 (O)
Chiefs, 23-17 (KC) 2016—Chiefs, 26-10 (O)
Chiefs, 21-13 (KC) 2017—Raiders, 31-30 (O) Chiefs, 26-15 (KC)
Chiefs, 26-15 (KC) 2018—Chiefs, 40-33 (O)
Chiefs, 35-3 (KĆ) 2019—Chiefs, 28-10 (O)
Chiefs, 40-9 (KC)
2020—Raiders, 40-32 (KĆ) Chiefs, 35-31 (LV)
2021—Chiefs, 41-14 (LV)
Chiefs, 48-9 (KC) 2022—Chiefs, 30-29 (KC)
Chiefs, 31-13 (LV)
(RS Pts.—Chiefs 2,781, Raiders 2,408) (PS Pts.—Raiders 54, Chiefs 33)
*Franchise in Dallas prior to 1963 and known
as Texans
**Franchise in Los Angeles from 1982-94, in Oakland from 1960-81 and from 1995-2019 ***Division Playoff
****AFL Championship
******AFC Wild Card Playoff *KANSAS CITY vs. **L.A. CHARGERS
RS: Chiefs lead series, 67-57-1;
PS: Chargers lead series, 1-0
1960—Chargers, 21-20 (LA) Texans, 17-0 (D)
1961—Chargers, 26-10 (D) Chargers, 24-14 (SD)
1962—Chargers, 32-28 (SD)
Texans, 26-17 (D) 1963—Chargers, 24-10 (SD)
Chargers, 38-17 (KC) 1964—Chargers, 28-14 (KC)
Chiefs, 49-6 (SD)
Chiefs, 31-7 (KC)
1966—Chiefs, 24-14 (KC) Chiefs, 27-17 (SD)
1967—Chargers, 45-31 (SD)
Chargers, 17-16 (KC) 1968—Chiefs, 27-20 (KC)
Chiefs, 40-3 (SD) 1969—Chiefs, 27-9 (SD)
Chiefs, 27-3 (KC) 1970—Chiefs, 26-14 (KC)
Chargers, 31-13 (SD) 1971—Chargers, 21-14 (SD)
Chiefs, 31-10 (KC) 1972—Chiefs, 26-14 (SD)
Chargers, 27-17 (KC)
Chiefs, 33-6 (KĆ)
1974—Chiefs, 24-14 (SD) Chargers, 14-7 (KC)
1975—Chiefs, 12-10 (SD)
Chargers, 28-20 (KC) 1976—Chargers, 30-16 (KC)
Chiefs, 23-20 (SD)

Chiefs, 21-16 (SD) -Chargers, 29-23 (SD) OT Chiefs, 23-0 (KC) Chargers, 20-14 (KC) Chargers, 28-7 (SD) -Chargers, 24-7 (KC) Chargers, 20-7 (SD) Chargers, 42-31 (KC) Chargers, 22-20 (SD) 1982—Chiefs, 19-12 (KC) 1983--Chargers, 17-14 (KC) Chargers, 41-38 (SD) Chiefs, 31-13 (KC)
1984—Chiefs, 31-13 (KC)
Chiefs, 42-21 (SD)
1985—Chargers, 31-20 (SD)
Chiefs, 38-34 (KC) 1986 -Chiefs, 42-41 (KC) Chiefs, 24-23 (SD) -Chiefs, 20-13 (KC) Chargers, 42-21 (SD) -Chargers, 24-23 (KC) Chargers, 24-13 (SD) Chargers, 21-6 (SD) Chargers, 20-13 (KC) -Chiefs, 27-10 (KC) Chiefs, 24-21 (SD) -Chiefs, 14-13 (SD) Chiefs, 20-17 (KĆ) OT -Chiefs, 24-10 (SD) Chiefs, 16-14 (KC) \*\*\*Chargers, 17-0 (SD)
-Chiefs, 17-14 (SD)
Chiefs, 28-24 (KC) Chiefs, 28-24 (KC)

-Chargers, 20-6 (SD)

Chargers, 14-13 (KC)

-Chiefs, 29-23 (KC) OT

Chiefs, 22-7 (SD) n -Chargers, 22-19 (SD) Chargers, 28-14 (KC) -Chiefs, 31-3 (KC) Chiefs, 29-7 (SD) -Chiefs, 23-7 (KC) Chargers, 38-37 (SD) -Chargers, 21-14 (SD) Chiefs, 34-0 (KC) -Chiefs, 42-10 (KC) Chargers, 17-16 (SD) -Chiefs, 25-20 (SD) Chiefs, 20-17 (KĆ) -Chargers, 35-34 (SD) -Chiefs, 24-22 (KC) -Chiefs, 27-14 (KC) 2003 Chiefs, 28-24 (SD) -Chargers, 34-31 (KC) Chargers, 24-17 (SD) -Chargers, 28-20 (SD) 2005 Chiefs, 20-7 (KC) -Chiefs, 30-27 (KC) Chargers, 20-9 (SD) -Chiefs, 30-16 (SD) 2007 Chargers, 24-10 (KC) -Chargers, 20-19 (SD) Chargers, 22-21 (KC) 2009 -Chargers, 37-7 (KC) Chargers, 43-14 (SD) -Chiefs, 21-14 (KC) Chargers, 31-0 (SD)
-Chargers, 20-17 (SD)
Chiefs, 23-20 (KC) OT -Chargers, 37-20 (KC) --Chargers, 37-20 (KC) Chargers, 31-13 (SD) --Chargers, 41-38 (KC) Chargers, 27-24 (SD) OT --Chiefs, 23-20 (SD) --Chiefs, 33-3 (SD) --Chiefs, 33-3 (SD) 2014 2015 Chiefs, 10-3 (KC) -Chiefs, 33-27 (KC) OT 2016-Chiefs, 37-27 (SD)

2017—Chiefs, 24-10 (LA) Chiefs, 30-13 (KC) -Chiefs, 38-28 (LA) Chargers, 29-28 (KC) 2019--Chiefs, 24-17 (Mexico City) Chiefs, 31-21 (KC) Chiefs, 23-20 (LA) OT Chargers, 38-21 (KC) 2021—Chargers, 30-24 (KC) Chiefs, 34-28 (LA) OT -Chiefs, 27-24 (KC) Chiefs, 30-27 (LA) (RS Pts.—Chiefs 2,800, Chargers 2,568) (PS Pts.—Chargers 17, Chiefs 0) \*Franchise in Dallas prior to 1963 and known as Texans \*\*Franchise in Los Angeles prior to 1961 \*\*\*AFC Wild Card Playoff
KANSAS CITY vs. \*L.A. RAMS RS: Chiefs lead series, 8-5 1973-Rams, 23-13 (KC) 1982—Rams, 20-14 (LA) 1985-Rams, 16-0 (KC) 1991—Chiefs, 27-20 (LA) 1994—Rams, 16-0 (KC) 1997—Chiefs, 28-20 (StL) 2000—Chiefs, 54-34 (KC) 2002—Chiefs, 49-10 (KC) 2006—Chiefs, 31-17 (StL) 2010—Chiefs, 27-13 (StL) 2014—Chiefs, 34-7 (KC) 2018—Rams, 54-51 (LA) 2022—Chiefs, 26-10 (KC) (RS Pts.—Chiefs 354, Rams 260) Franchise in St. Louis from 1995-2015 KANSAS CITY vs. MIAMI RS: Chiefs lead series, 15-13 PS: Dolphins lead series, 3-0 1966—Chiefs, 34-16 (KC) Chiefs, 19-18 (M) 1967—Chiefs, 24-0 (M) Chiefs, 41-0 (KC) 1968—Chiefs, 48-3 (M) 1969—Chiefs, 17-10 (KC) 1971-\*Dolphins, 27-24 (KC) 2 OT 1972-Dolphins, 20-10 (KC) 1974—Dolphins, 9-3 (M) 1976-Chiefs, 20-17 (M) OT 1981—Dolphins, 17-7 (KC) 1983—Dolphins, 14-6 (M) 1985—Dolphins, 31-0 (M) 1987—Dolphins, 42-0 (M) 1989—Chiefs, 26-21 (KC) Chiefs, 27-24 (M) 1990—\*\*Dolphins, 17-16 (M) 1991—Chiefs, 42-7 (KC) 1993—Dolphins, 30-10 (M) 1994—Dolphins, 45-28 (M) \*\*Dolphins, 27-17 (M) 1995—Dolphins, 13-6 (M) 1997—Dolphins, 17-14 (M) 2002—Chiefs, 48-30 (KC) 2005—Chiefs, 30-20 (M) 2006—Dolphins, 13-10 (M) 2008—Dolphins, 38-31 (KC) 2011—Dolphins, 31-3 (KC) 2014—Chiefs, 34-15 (M) 2017—Chiefs, 29-13 (KC) 2020—Chiefs, 33-27 (M) (RS Pts.—Chiefs 600, Dolphins 541) (PS Pts.—Dolphins 71, Chiefs 57) \*AFC Divisional Playoff \*\*AFC Wild Card Playoff KANSAS CITY vs. MINNESOTA RS: Chiefs lead series, 7-5; PS: Chiefs lead series, 1-0 1969—\*Chiefs, 23-7 (New Orleans) 1970—Vikings, 27-10 (M) 1974—Vikings, 35-15 (KC)



Chiefs, 23-20 (SD)

1977—Chargers, 23-7 (KĆ)





1981-Chiefs, 10-6 (M) 1990-Chiefs, 24-21 (KC) 1993-Vikings, 30-10 (M) 1996—Chiefs, 21-6 (M) 1999-Chiefs, 31-28 (KC) 2003—Vikings, 45-20 (M) 2007—Chiefs, 13-10 (KC) 2011—Chiefs, 22-17 (KC) 2015—Vikings, 16-10 (M) 2019—Chiefs, 26-23 (KC) (RS Pts.—Vikings 264, Chiefs 212) (PS Pts.—Chiefs 23, Vikings 7) Super Bowl IV \*KANSAS CITY vs. \*\*NEW ENGLAND RS: Chiefs lead series, 20-14-3; PS: Patriots lead series, 2-0 1960—Patriots, 42-14 (B) Texans, 34-0 (D) 1961—Patriots, 18-17 (D) Patriots, 28-21 (B) 1962—Texans, 42-28 (D) Texans, 27-7 (B) 1963-Tie, 24-24 (B) Chiefs, 35-3 (KC) 1964—Patriots, 24-7 (B) Patriots, 31-24 (KC) 1965—Chiefs, 27-17 (KC) Tie, 10-10 (B) -Chiefs, 43-24 (B) Tie, 27-27 (KC) 1967—Chiefs, 33-10 (B) 1968—Chiefs, 31-17 (KC) 1969—Chiefs, 31-0 (B) 1970—Chiefs, 23-10 (KC) 1973—Chiefs, 10-7 (NE) 1977—Patriots, 21-17 (NE) 1981—Patriots, 33-17 (NE) 1990—Chiefs, 37-7 (NE) 1992—Chiefs, 27-20 (KC) 1995—Chiefs, 31-26 (KC) 1998-Patriots, 40-10 (NE) 1999—Chiefs, 16-14 (KC) 2000-Patriots, 30-24 (NE) 2002—Patriots, 41-38 (NE) OT 2004—Patriots, 27-19 (KC) 2005—Chiefs, 26-16 (KC) 2008—Patriots, 17-10 (NE) 2011—Patriots, 34-3 (NE) 2014—Chiefs, 41-14 (KC) 2015—\*\*\*Patriots, 27-20 (NE) 2017—Chiefs, 42-27 (NE) 2018—Patriots, 43-40 (NE) \*\*\*\*Patriots, 37-31 (KC) OT 2019—Chiefs, 23-16 (NE) 2020—Chiefs, 26-10 (KC) (RS Pts.—Chiefs 927, Patriots 763) (PS Pts.—Patriots 64, Chiefs 51) \*Franchise located in Dallas prior to 1963 and known as Texans \*\*Franchise in Boston prior to 1971 \*\*\*AFC Divisional Playoff
\*\*\*\*AFC Championship KANSAS CITÝ vs. NÉW ORLEANS RS: Chiefs lead series, 7-5 1972-Chiefs, 20-17 (NO) 1976—Saints, 27-17 (KC) 1982—Saints, 27-17 (NO) 1985—Chiefs, 47-27 (NO) 1991—Saints, 17-10 (KC) 1994—Chiefs, 30-17 (NO) 1997—Chiefs, 25-13 (KC) 2004—Saints, 27-20 (NO) 2008-Saints, 30-20 (KC) 2012—Chiefs, 27-24 (NO) OT 2016—Chiefs, 27-21 (KC)

KANSAS CITY vs. N.Y. GIANTS RS: Giants lead series, 11-4 1974-Giants, 33-27 (KC) 1978—Giants, 26-10 (NY) 1979—Giants, 21-17 (KC) 1983—Chiefs, 38-17 (KC) 1984—Giants, 28-27 (NY) 1988—Giants, 28-12 (NY) 1992—Giants, 35-21 (NY) 1995—Chiefs, 20-17 (KC) OT 1998—Giants, 28-7 (NY) 2001—Giants, 13-3 (KC) 2005—Giants, 27-17 (NY) 2009—Giants, 27-16 (KC) 2013—Chiefs, 31-7 (KC) 2017-Giants, 12-9 (NY) OT 2021—Chiefs, 20-17 (KĆ) (RS Pts.—Giants 336, Chiefs 275) \*KANSAS CITY vs. \*\*N.Y. JETS RS: Chiefs lead series, 19-18-1; PS: Series tied, 1-1 1960-Titans, 37-35 (D) Titans, 41-35 (NY) 1961-Titans, 28-7 (NY) Texans, 35-24 (D) 1962—Texans, 20-17 (D) Texans, 52-31 (NY) 1963-Jets, 17-0 (NY) Chiefs, 48-0 (KC) 1964—Jets, 27-14 (NY) Chiefs, 24-7 (KC) 1965—Chiefs, 14-10 (NY) Jets, 13-10 (KC) 1966—Chiefs, 32-24 (NY) 1967—Chiefs, 42-18 (KC) Chiefs, 21-7 (NY) 1968-Jets, 20-19 (KC) 1969—Chiefs, 34-16 (NY) \*\*\*Chiefs, 13-6 (NY) 1971—Jets, 13-10 (NY) 1974—Chiefs, 24-16 (KC) 1975—Jets, 30-24 (KC) 1982—Chiefs, 37-13 (KC) 1984-Jets, 17-16 (KC) Jets, 28-7 (NY) —\*\*\*\*Jets, 35-15 (NY) 1987-Jets, 16-9 (KC) 1988-Tie, 17-17 (NY) OT Chiefs, 38-34 (KC) 1992-Chiefs, 23-7 (NY) 1992—Chiefs, 23-7 (NT) 1998—Jets, 20-17 (KC) 2001—Jets, 27-7 (NY) 2002—Chiefs, 29-25 (NY) 2005—Chiefs, 27-7 (KC) 2007—Jets, 13-10 (NY) OT 2008-Jets, 28-24 (NY) 2011—Jets, 37-10 (NY) 2014—Chiefs, 24-10 (KC) 2016-Chiefs, 24-3 (KC) 2017—Jets, 38-31 (NY) 2020—Chiefs, 35-9 (KC) (RS Pts.—Chiefs 885, Jets 745) (PS Pts.—Jets 41, Chiefs 28) Franchise in Dallas prior to 1963 and known as Texans \*Jets known as Titans prior to 1963 \*\*\*Inter-Divisional Playoff \*\*\*\*AFC Wild Card Playoff KANSAS CITY vs. PHILADELPHIA RS: Chiefs lead series, 5-4: PS: Chiefs lead series, 1-0 PS: Chiefs lead series, 1-0 1972—Eagles, 21-20 (KC) 1992—Chiefs, 24-17 (KC) 1998—Chiefs, 24-21 (P) 2001—Eagles, 23-10 (KC) 2005—Eagles, 37-31 (KC) 2009—Eagles, 34-14 (P) 2013—Chiefs, 26-16 (P)

2017—Chiefs, 27-20 (KC) 2021—Chiefs, 42-30 (P) 2022—\*Chiefs, 38-35 (Arizona) (RS Pts.—Eagles 219, Chiefs 218) (PS Pts.—Chiefs 38, Eagles 35) Super Bowl LVII KANSAS CITY vs. PITTSBURGH RS: Steelers lead series, 22-12; PS: Chiefs lead series, 2-1 1970—Chiefs, 31-14 (P) 1971—Chiefs, 31-16 (KC) 1972—Steelers, 16-7 (P) 1974—Steelers, 34-24 (KC) 1975—Steelers, 28-3 (P) 1976—Steelers, 45-0 (KC) 1978—Steelers, 27-24 (P) 1979—Steelers, 30-3 (KC) 1980—Steelers, 21-16 (P) 1981—Chiefs, 37-33 (P) 1982—Steelers, 35-14 (P) 1984—Chiefs, 37-27 (P) 1985—Steelers, 36-28 (KC) 1986—Chiefs, 24-19 (P) 1987—Steelers, 17-16 (KC) 1988—Steelers, 16-10 (P) 1989—Steelers, 23-17 (P) 1992—Steelers, 27-3 (KC) 1993-\*Chiefs, 27-24 (KC) OT 1996—Steelers, 17-7 (KC) 1997—Chiefs, 13-10 (KC) 1998—Steelers, 20-13 (KC) 1999—Chiefs, 35-19 (KC) 2001—Steelers, 20-17 (KC) 2003—Chiefs, 41-20 (KC) 2006-Steelers, 45-7 (P) 2009—Chiefs, 27-24 (KĆ) OT 2011—Steelers, 13-9 (KC) 2011—Steelers, 13-7 (RC) 2012—Steelers, 16-13 (P) OT 2014—Steelers, 20-12 (P) 2015-Chiefs, 23-13 (KC) 2016—Steelers, 43-14 (P) \*\*Steelers, 18-16 (KC) 2017-Steelers, 19-13 (KC) 2018—Chiefs, 42-37 (P) 2021—Chiefs, 36-10 (KC) \*Chiefs, 42-21 (KC) (RS Pts.—Steelers 810, Chiefs 654) (PS Pts.—Chiefs 85, Steelers 63) \*AFC Wild Card Playoff \*\*AFC Divisional Playoff KANSAS CITY vs. SAN FRANCISCO RS: Series tied, 7-7; PS: Chiefs lead series, 1-0 1971—Chiefs, 26-17 (SF) 1975—49ers, 20-17 (SF) 1975—49ers, 20-3 (KC) 1982—49ers, 26-13 (KC) 1985—49ers, 31-3 (SF) 1991—49ers, 28-14 (SF) 1994—Chiefs, 24-17 (KC) 1997—Chiefs, 44-9 (KC) 2000—49ers, 21-7 (SF) 2002—49ers, 17-13 (SF) 2006—Chiefs, 41-10 (KĆ) 2010—Chiefs, 31-10 (KC) 2014-49ers, 22-17 (SF) 2018—Chiefs, 38-27 (KĆ) 2019-\*Chiefs, 31-20 (Miami) 2022—Chiefs, 44-23 (SF) (RS Pts.—Chiefs 318, 49ers 268) (PS Pts.—Chiefs 31, 49ers 20) Super Bowl LIV KAŃSAS CITY vs. SEATTLE RS: Chiefs lead series, 34-19 1977—Seahawks, 34-31 (KC) 1978—Seahawks, 13-10 (KC) Seahawks, 23-19 (S) 1979-Chiefs, 24-6 (S)



Chiefs, 37-21 (KC)

2020—Chiefs, 32-29 (NO)

(RS Pts.—Chiefs 292, Saints 276)



1980—Seahawks, 17-16 (KC)
Chiefs, 31-30 (S) 1981—Chiefs, 20-14 (S)
Chiefs, 40-13 (KC) 1983—Chiefs, 17-13 (KC)
Seahawks, 51-48 (S) OT 1984—Seahawks, 45-0 (S)
Chiefs, 34-7 (KC) 1985—Chiefs, 28-7 (KC)
Seahawks, 24-6 (S) 1986—Seahawks, 23-17 (S)
Chiefs, 27-7 (KC) 1987—Seahawks, 43-14 (S)
Chiefs, 41-20 (KC) 1988—Seahawks, 31-10 (S) Chiefs, 27-24 (KC)
1989—Chiefs, 20-16 (S)
Chiefs, 20-10 (KC) 1990—Seahawks, 19-7 (S)
Seahawks, 17-16 (KC) 1991—Chiefs, 20-13 (KC)
Chiefs, 19-6 (S) 1992—Chiefs, 26-7 (KC)
Chiefs, 24-14 (S) 1993—Chiefs, 31-16 (S)
Chiefs, 34-24 (KC) 1994—Chiefs, 38-23 (KC)
Seahawks, 10-9 (S) 1995—Chiefs, 34-10 (S)
Chiefs, 26-3 (KĆ) 1996—Chiefs, 35-17 (S) Chiefs, 34-16 (KC) 1997—Chiefs, 20-17 (KC) OT
Chiefs, 34-16 (KC) 1997—Chiefs, 20-17 (KC) OT
Cniers, 19-14 (S) 1998—Chiefs, 17-6 (KC)
Seahawks, 24-12 (S) 1999—Seahawks, 31-19 (KC) Seahawks, 23-14 (S)
Seahawks, 23-14 (S) 2000—Chiefs, 24-17 (KC)
2000—Chiefs, 24-17 (KC) Chiefs, 24-19 (S) 2001—Chiefs, 19-7 (KC) Seahawks, 21-18 (S) 2002—Seahawks, 39-32 (S) 2006—Chiefs, 35-28 (KC) 2010—Chiefs, 42-24 (S) 2014—Chiefs, 24-20 (KC) 2018—Seahawks, 38-31 (S) 2022—Chiefs, 24-10 (KC) (RS Pts.—Chiefs, 24-10 (KC)
Seahawks, 21-18 (S)
2002—Seanawks, 39-32 (S)
2000—Chiefs, 33-20 (RC) 2010—Chiefs, 42-24 (S)
2010—Chiefs, 42-24 (3)
2014—Chiers, 24-20 (KC)
2018—Seanawks, 38-31 (S)
2022—Chiefs, 24-10 (KC)
(RS Pts.—Chiefs 1,264, Seahawks 1,025)
KANSAS CITY vs. TAMPA BAY
RS: Series tied, 7-7;
PS: Buccaneers lead series, 1-0
1976—Chiefs, 28-19 (TB)
1978—Buccaneers, 30-13 (KC)
1979—Buccaneers, 3-0 (TB)
1981—Chiefs, 19-10 (KC)
1978—Buccaneers, 30-13 (KC) 1979—Buccaneers, 3-0 (TB) 1981—Chiefs, 19-10 (KC) 1984—Chiefs, 24-20 (KC)
1986—Chiefs, 27-20 (KC) 1993—Chiefs, 27-20 (KC) 1999—Buccaneers, 17-10 (TB) 2004—Buccaneers, 34-31 (TB) 2008—Buccaneers, 30-27 (KC) OT 2012—Buccaneers, 38-10 (TB) 2016—Buccaneers, 19-17 (KC) 2020—Chiefs, 27-24 (TB)
1993—Chiefs 27-3 (TB)
1999—Buccaneers 17-10 (TR)
2004—Buccaneers 34-31 (TB)
2004 Buccaneers 30-27 (KC) OT
2012 Ruccaneers 38-10 (TR)
2012—Duccaneers, 30-10 (1D)
2010—Buccalleers, 19-17 (NC)
*Duccapacra 21.0 /T
Duccancers, 51-7 (rampa)
2022—Chiefs, 41-31 (TB)
(RS Pts.—Chiefs 301, Buccaneers 298) (PS Pts.—Buccaneers 31, Chiefs 9)
(PS Pts.—Buccaneers 31, Chiefs 9)
*Super Bowl LV
*KANSAS CITY vs. **TENNESSEE
RS: Chiefs lead series, 28-24; PS: Chiefs lead series, 3-1
PS: Chiefs lead series, 3-1
1960—Oilers, 20-10 (H) Texans 24-0 (D)
1961—Texans, 26-21 (D) Oilers, 38-7 (H)
1962—Texans, 31-7 (H)
1962—Texans, 31-7 (H) Oilers, 14-6 (D)

\*\*\*Texans, 20-17 (H) OT 1963—Chiefs, 28-7 (KC) Oilers, 28-7 (H) 1964 -Chiefs, 28-7 (KĆ) Chiefs, 28-19 (H) -Chiefs, 52-21 (KC) Oilers, 38-36 (H) -Chiefs, 48-23 (KĆ) 1967—Chiefs, 25-20 (H) Oilers, 24-19 (KC) -Chiefs, 26-21 (H) Chiefs, 24-10 (KC) 1969—Chiefs, 24-0 (KC) 1970—Chiefs, 24-9 (KC) 1971—Chiefs, 20-16 (H) 1973—Chiefs, 38-14 (KC) 1974—Chiefs, 17-7 (H) 1975—Oilers, 17-13 (KC) 1977—Oilers, 34-20 (H) 1978—Oilers, 20-17 (KC) 1979—Oilers, 20-6 (H) 1980—Chiefs, 21-20 (KC) 1981—Chiefs, 23-10 (KC) 1983—Chiefs, 13-10 (H) OT 1984—Oilers, 17-16 (KC) 1985—Oilers, 23-20 (H) 1986—Chiefs, 27-13 (KC) 1988-Oilers, 7-6 (H) 1989—Chiefs, 34-0 (KC) 1990—Oilers, 27-10 (KC) 1991—Oilers, 17-7 (H) 1992—Oilers, 23-20 (H) OT 1993—Oilers, 30-0 (H) \*\*\*\*Chiefs, 28-20 (H) Chiefs, 28-20 (H 1994—Chiefs, 31-9 (KC) 1995—Chiefs, 20-13 (KC) 1996—Chiefs, 20-19 (H) 2000—Titans, 17-14 (T) OT 2004—Chiefs, 49-38 (T) 2007—Titans, 26-17 (KC) 2008—Titans, 34-10 (KC) 2010-Chiefs, 34-14 (KC) 2013—Chiefs, 26-17 (T) 2014—Titans, 26-10 (KC) 2016—Titans, 19-17 (KC) 2017—\*\*\*\*Titans, 22-21 (KC) 2019—Titans, 35-32 (T)
\*\*\*Chiefs, 35-24 (KC) 2021-Titans, 27-3 (T) 2022—Chiefs, 20-17 (KC) OT (RS Pts.—Chiefs 1,104, Titans 963) (PS Pts.—Chiefs 104, Titans 83) \*Franchise in Dallas prior to 1963 and known \*\*Franchise in Houston prior to 1997; known as Oilers prior to 1999
\*\*\*AFL/AFC Championship \*\*\*\*AFC Divisional Playoff \*\*\*\*\*AFC Wild Card Playoff KANSAS CITY vs. \*WASHINGTON RS: Chiefs lead series, 10-1 1971—Chiefs, 27-20 (KC) 1976—Chiefs, 33-30 (W) 1983—Redskins, 27-12 (W) 1992—Chiefs, 35-16 (KC) 1995—Chiefs, 24-3 (KC) 2001—Chiefs, 45-13 (W) 2005—Chiefs, 28-21, (KC) 2009—Chiefs, 14-6 (W) 2013—Chiefs, 45-10 (W) 2017—Chiefs, 29-20 (KĆ) 2021—Chiefs, 31-13 (W) (RS Pts.—Chiefs 323, Commanders 179) \*Franchise known as Redskins prior to 2020; known as Washington Football Team prior to 2022 LAS VEGAS vs. ARIZONA RS: Raiders lead series. 6-5:

Raiders, 34-27 (SD) 1969—Raiders, 24-12 (SD)

LAS VEGAS vs. ATLANTA RS: Falcons lead series. 8-7 See Atlanta vs. Las Vegas LAS VEGAS vs. BALTIMORE RS: Ravens lead series, 8-4; PS: Ravens lead series, 1-0; See Baltimore vs. Las Vegas LAS VEGAS vs. BUFFALO RS: Raiders lead series, 21-19; PS: Bills lead series, 2-0; See Buffalo vs. Las Vegas LAS VEGAS vs. CARŎLINA RS: Raiders lead series. 4-3: See Carolina vs. Las Vegas LAS VEGAS vs. CHICAGO RS: Series tied, 8-8; See Chicago vs. Las Vegas LAS VEGAS vs. CINCINNATI RS: Raiders lead series, 19-12; PS: Raiders lead series, 2-1; See Cincinnati vs. Las Vegas LAS VEGAS vs. CLEVELAND RS: Raiders lead series, 15-10; PS: Raiders lead series, 2-0; See Cleveland vs. Las Vegas LAS VEGAS vs. DALLAS RS: Raiders lead series, 7-6; See Dallas vs. Las Vegas LAS VEGAS vs. DENVER RS: Raiders lead series, 70-53-2; PS: Series tied, 1-1; See Denver vs. Las Vegas LAS VEGAS vs. DETROIT RS: Raiders lead series, 7-6; See Detroit vs. Las Vegas LAS VEGAS vs. GREEN BAY RS: Packers lead series, 8-5 PS: Packers lead series, 1-0; See Green Bay vs. Las Vegas LAS VEGAS vs. HOUSTON RS: Texans lead series, 7-5; PS: Texans lead series, 1-0; See Houston vs. Las Vegas LAS VEGAS vs. INDIAÑAPOLIS RS: Raiders lead series, 10-9; PS: Series tied, 1-1; See Indianapolis vs. Las Vegas LAS VEGAS vs. JACKSONVILLE RS: Jaguars lead series, 6-4; See Jacksonville vs. Las Veg LAS VEGAS vs. KANSAS ČITY RS: Chiefs lead series, 70-53-2; PS: Chiefs lead series, 2-1; See Kansas City vs. Las Vegas
\*LAS VEGAS vs. \*\*L.A. CHARGERS RS: Raiders lead series, 67-57-2: PS: Raiders lead series, 1-0 1960—Chargers, 52-28 (LA) Chargers, 41-17 (O) 1961—Chargers, 44-0 (SD) Chargers, 41-10 (O) 1962—Chargers, 42-33 (Ò) Chargers, 31-21 (SD) 1963—Raiders, 34-33 (SD) Raiders, 41-27 (O) 1964—Chargers, 31-17 (SD) Raiders, 21-20 (O) 1965—Chargers, 17-6 (O) Chargers, 24-14 (SD) -Chargers, 29-20 (Ò) Raiders, 41-19 (SD) 1967—Raiders, 51-10 (O) Raiders, 41-21 (SD) -Chargers, 23-14 (O)

Raiders, 21-16 (O)

Raiders, 20-17 (O)

-Tie. 27-27 (SD)



See Arizona vs. Las Vegas



Raiders, 34-33 (O)
1972—Tie, 17-17 (O) Raiders, 21-19 (SD)
Raiders, 21-19 (SD)
1973—Raiders, 27-17 (SD)
Raiders 31-3 (O)
1974—Raiders 14-10 (SD)
1974—Raiders, 14-10 (SD) Raiders, 17-10 (O)
1975—Raiders, 6-0 (SD)
Raiders, 25-0 (O)
1976—Raiders, 27-17 (SD)
Paidore 24.0 (O)
Raiders, 24-0 (0) 1977—Raiders, 24-0 (0)
(Chargara 12.7 (CD)
Chargers, 12-7 (SD)
1978—Raiders, 21-20 (SD)
Chargers, 27-23 (Ó) 1979—Chargers, 30-10 (SD) Raiders, 45-22 (O)
1979—Chargers, 30-10 (SD)
Raiders, 45-22 (U)
1980—Chargers, 30-24 (SD) OT Raiders, 38-24 (O)
Raiders, 38-24 (O)
***Raiders, 34-27 (SD)
1981—Chargers, 55-21 (O)
Chargers, 23-10 (SD)
1982—Raiders, 28-24 (LA)
Raiders, 41-34 (SD)
1983—Raiders, 42-10 (SD)
Raiders, 30-14 (LÁ)
1984—Raiders, 33-30 (LA)
1984—Raiders, 33-30 (LA) Raiders, 44-37 (SD)
l 1985—Raiders, 34-21 (LA)
Chargers, 40-34 (SD) OT
1986—Raiders, 17-13 (LA)
Raiders, 37-31 (SD) OT
1987—Chargers, 23-17 (LA)
Chargers, 16-14 (SD)
1988—Raiders, 24-13 (LA)
Raiders, 13-3 (SD)
1989—Raiders, 40-14 (LA)
Chargers, 14-12 (SD)
1990—Raiders, 24-9 (SD)
Raiders, 17-12 (LA)
1991—Chargers, 21-13 (LA)
Raiders, 9-7 (SD)
1992—Chargers, 27-3 (SD)
Chargers, 36-14 (LA)
1993—Chargers, 30-23 (LA) Raiders, 12-7 (SD)
Raiders, 12-7 (SD)
1994—Chargers, 26-24 (LA)
1994—Chargers, 26-24 (LA) Raiders, 24-17 (SD) 1995—Raiders, 17-7 (O)
1995—Raiders, 17-7 (U)
Chargers, 12-6 (SD)
1996—Chargers, 40-34 (O)
Raiders, 23-14 (SD) 1997—Chargers, 25-10 (O) Raiders, 38-13 (SD) 1998—Raiders, 7-6 (O)
Daidore 20 12 (CD)
1000 Daidors 7.4 (O)
Raiders, 17-10 (SD)
1000 Paidore 20 0 (O)
1999—Raiders, 28-9 (O) Chargers, 23-20 (SD)
Chargers, 23-20 (SD)

2000-Raiders, 9-6 (O)

Raiders, 15-13 (SD)

-Raiders, 34-24 (Ò)

Raiders, 13-6 (SD)

Raiders, 27-7 (SD)

Chargers, 23-17 (O) -Chargers, 27-14 (O)

Chargers, 27-14 (O)
Chargers, 34-10 (SD)
-Chargers, 27-0 (O)
Chargers, 21-14 (SD)

2003—Raiders, 34-31 (O) OT Chargers, 21-14 (SD) 2004—Chargers, 42-14 (SD)

2007—Chargers, 28-14 (SD) 2007—Chargers, 28-14 ((SD) Chargers, 30-17 (O) 2008—Chargers, 28-18 (O) Chargers, 34-7 (SD)

2009-Chargers, 24-20 (O)

-Chargers, 27-21 (O) OT

1971-Raiders, 34-0 (SD)

Raiders, 34-33 (Ó)

```
Chargers, 24-16 (SD)
2010-
        -Raiders, 35-27 (O)
          Raiders, 28-13 (SD)
        -Raiders, 24-17 (SD)
        Chargers, 38-26 (Ó)
-Chargers, 22-14 (O)
        Chargers, 24-21 (SD)
-Raiders, 27-17 (O)
        Chargers, 26-17 (O)
Chargers, 26-13 (SD)
Chargers, 31-28 (O)
Chargers, 13-6 (SD)
Raiders, 37-29 (SD)
Raiders, 37-27 (3D)
Raiders, 23-20 (O) OT
2016—Raiders, 34-31 (O)
Raiders, 19-16 (SD)
        -Chargers, 17-16 (O)
          Chargers, 30-10 (LA)
2018—Chargers, 26-10 (LA)
          Chargers, 20-6 (O)
2019—Raiders, 26-24 (O)
          Raiders, 24-17 (LA)
        –Raiders, 31-26 (LA)
          Chargers, 30-27 (LV) OT
         -Chargers, 28-14 (LA)
Raiders, 35-32 (LV) OT
2022—Chargers, 24-19 (LA)
Raiders, 27-20 (LV)
(RS Pts.—Raiders 2,766, Chargers 2,
(PS Pts.—Raiders 34, Chargers 27)
*Franchise in Los Angeles from 1982-94
Oakland from 1960-81 and from 1995-2
 *Franchise in San Diego from 1961-2
****AFC Championship
*LAS VEGAS vs. **L.A. RAMS
RS: Raiders lead series, 8-7
1972-Raiders, 45-17 (O)
1977—Rams, 20-14 (LA)
1979—Raiders, 24-17 (LA)
1982—Raiders, 37-31 (LA Raiders)
1985—Raiders, 16-6 (LA Rams)
1988—Rams, 22-17 (LA Raiders)
1991—Raiders, 20-17 (LA Raiders)
1994—Raiders, 20-17 (LA Rams)
1997—Raiders, 35-17 (O)
2002—Rams, 28-13 (StL)
2006-Rams, 20-0 (O)
2010-Raiders, 16-14 (O)
2014—Rams, 52-0 (StL)
2018—Rams, 33-13 (O)
2022-Rams, 17-16 (LA)
(RS Pts.-Rams 328, Raiders 286)
*Franchise in Los Angeles from 1982-94
Oakland from 1960-81 and from 1995-2
 *Franchise in St. Louis from 1995-20
*LAS VEGAS vs. MIAMI
RS: Series tied, 18-18-1;
PS: Raiders lead series, 3-1
1966-Raiders, 23-14 (M)
          Raiders, 21-10 (O)
1967—Raiders, 31-17 (O)
1968—Raiders, 47-21 (M)
1969-Raiders, 20-17 (O)
          Tie, 20-20 (M)
1970-Dolphins, 20-13 (M)
          **Raiders, 21-14 (O)
         -Raiders, 12-7 (O)
          ***Dolphins, 27-10 (M)
1974—**Raiders, 28-26 (O)
1975-Raiders, 31-21 (M)
1975—Raiders, 31-21 (M)
1978—Dolphins, 23-6 (M)
1979—Raiders, 13-3 (O)
1980—Raiders, 16-10 (O)
1981—Raiders, 33-17 (M)
1983—Raiders, 27-14 (LA)
1984—Raiders, 45-34 (M)
1986-Raiders, 30-28 (M)
1988—Dolphins, 24-14 (LA)
1990-Raiders, 13-10 (M)
```

	1992—Dolphins 20-7 (M)
	1994—Dolphins, 20-17 (M) OT
	1992—Dolphins, 20-7 (M) 1994—Dolphins, 20-17 (M) OT 1996—Raiders, 17-7 (O) 1997—Dolphins, 34-16 (O)
	1997—Dolphins, 34-16 (O)
	1999—Dolphins, 16-9 (O) 2000—**Raiders, 27-0 (O) 2001—Dolphins, 18-15 (M) 2002—Dolphins, 23-17 (M) 2005—Dolphins, 33-21 (O) 2007—Raiders, 35-17 (M)
	2001—Dolphins, 18-15 (M)
	2002—Dolphins, 23-17 (M)
	2005—Dolphins, 33-21 (O)
	2007—Raiders, 35-17 (M)
	2008—Dolphins, 17-15 (M) 2010—Dolphins, 33-17 (O) 2011—Dolphins, 33-17 (O) 2012—Dolphins, 34-14 (M) 2012—Dolphins, 35-13 (M) 2014—Dolphins, 38-14 (London)
	2010—Dolphilis, 33-17 (O) 2011—Dolphins 34-14 (M)
	2012—Dolphins, 35-13 (M)
	2014—Dolphins, 38-14 (London)
	2017—Raiders, 27-24 (M) 2018—Dolphins, 28-20 (M)
	2018—Dolphins, 28-20 (M)
	2020—Dolphins, 26-25 (LV) 2021—Raiders, 31-28 (LV) OT
	(RS Pts.—Dolphins 788, Raiders 762)
	(PS Pts.—Raiders 86, Dolphins 67)
	*Franchise in Los Angeles from 1982-94 and in
	Oakland from 1960-81 and from 1995-2019
	**AFC Divisional Playoff
	***AFC Championship *LAS VEGAS vs. MINNESOTA
756)	RS: Raiders lead series, 9-6;
, 00)	PS: Raiders lead series 1-0
4, in	1973—Vikings, 24-16 (M) 1976—**Raiders, 32-14 (Pasadena) 1977—Raiders, 35-13 (O) 1978—Raiders, 27-20 (O)
2019	1976—**Raiders, 32-14 (Pasadena)
016	1977—Raiders, 35-13 (U)
	1978—Raiders, 27-20 (U) 1981—Raiders, 36-10 (M)
	1981—Raiders, 36-10 (M) 1984—Raiders, 23-20 (LA) 1987—Vikings, 31-20 (M)
	1987—Vikings, 31-20 (M)
	1990—Raiders, 28-24 (IVI)
	1993—Raiders, 24-7 (LA) 1996—Vikings, 16-13 (O) OT 1999—Raiders, 22-17 (M)
	1996—Vikings, 16-13 (O) O1
	2003—Raiders 28-18 (O)
	2003—Raiders, 28-18 (O) 2007—Vikings, 29-22 (M)
	2011—Raiders, 27-21 (M)
	2011—Raiders, 27-21 (M) 2015—Vikings, 30-14 (O) 2019—Vikings, 34-14 (M)
	2019—Vikings, 34-14 (M)
	(RS Pts.—Raiders 349, Vikings 314) (PS Pts.—Raiders 32, Vikings 14)
	*Franchise in Los Angeles from 1982-94 and in
	Oakland from 1960-81 and from 1995-2019
	**Super Bowl XI
	*LAS VEGAS vs.**NEW ENGLAND
4, in	RS: Patriots lead series, 18-15-1;
2019 15	PS: Patriots lead series, 2-1
13	1960—Raiders, 27-14 (O) Patriots, 34-28 (B)
	1961—Patriots, 20-17 (B)
	Patriots, 35-21 (O)
	1962—Patriots, 26-16 (B)
	Raiders, 20-0 (0)
	1963—Patriots, 20-14 (O) Patriots, 20-14 (B)
	1964—Patriots, 17-14 (O)
	Tie, 43-43 (B)
	1965—Raiders, 24-10 (B)
	Raiders, 30-21 (O)
	1966—Patriots, 24-21 (B) 1967—Raiders, 35-7 (O)
	Raiders, 48-14 (B)
	1968—Raiders 41-10 (O)
	1969—Raiders, 38-23 (B) 1971—Patriots, 20-6 (NE) 1974—Raiders, 41-26 (O)
	19/1—Patriots, 20-6 (NE)
	1974—Raiders, 41-26 (O) 1976—Patriots, 48-17 (NE)
	1976—Patriots, 48-17 (NE) ***Raiders, 24-21 (O)
	1978—Patriots, 21-14 (O)
	1981—Raiders, 27-17 (O) 1985—Raiders, 35-20 (NE)
	1985—Raiders, 35-20 (NE)
	***Patriots, 27-20 (LA)





1987—Patriots, 26-23 (NE) 1989—Raiders, 24-21 (LA) 1994—Raiders, 21-17 (NE) 2001—***Patriots, 16-13 (NE) OT 2002—Raiders, 27-20 (O) 2005—Patriots, 30-20 (NE) 2008—Patriots, 49-26 (O) 2011—Patriots, 31-19 (O) 2014—Patriots, 16-9 (NE) 2017—Patriots, 33-8 (Mexico City) 2020—Patriots, 33-8 (Mexico City) 2022—Raiders, 30-24 (LV) (RS PIX—Raiders, 818 Patriots, 793)
1989—Raiders, 24-21 (LA)
1994—Raiders, 21-17 (NE)
2001—***Patriots, 16-13 (NE) OT
2002—RaidelS, 27-20 (O) 2005—Patriots 30-20 (NE)
2008—Patriots, 49-26 (O)
2011—Patriots, 31-19 (O)
2014—Patriots, 16-9 (NE)
2017—Patriots, 33-8 (Mexico City) 2020 — Patriots, 36-20 (MEX
2020—Fathots, 30-20 (NL) 2022—Raiders, 30-24 (LV)
(RS Pts.—Raiders 818, Patriots 793) (PS Pts.—Patriots 64, Raiders 57)
(PS Pts.—Patriots 64, Raiders 57)
*Franchise in Los Angeles from 1982-94, in
Oakland from 1960-81 and from 1995-2019 **Franchise in Boston prior to 1971
***AFC Divisional Playoff
*LAS VEGAS vs. NEW ORLEANS
RS: Series tied, 7-7-1
1971—11e, 21-21 (NO) 1975—Raiders 48-10 (O)
1979—Raiders, 42-35 (NO)
1985—Raiders, 23-13 (LA)
RS: Sefles lted, 1-7-1 1971—Tie, 21-21 (NO) 1975—Raiders, 48-10 (O) 1979—Raiders, 42-35 (NO) 1985—Raiders, 23-13 (LA) 1988—Saints, 20-6 (NO) 1991—Saints, 27-0 (NO) 1994—Raiders, 24-19 (LA) 1997—Saints, 13-10 (O) 2000—Raiders 31-22 (NO)
1991—Saints, 27-0 (NO) 1004—Paidore 24.10 (LA)
1997—Saints 13-10 (O)
2000—Raiders, 31-22 (NO)
2004—Saints, 31-26 (O)
2008—Saints, 34-3 (NO)
2012—3dills, 30-17 (O) 2016—Raiders 35-34 (NO)
2020—Raiders, 34-24 (LV)
2000—Raiders, 31-22 (NO) 2004—Saints, 31-26 (O) 2008—Saints, 34-3 (NO) 2012—Saints, 38-17 (O) 2016—Raiders, 38-34 (NO) 2020—Raiders, 34-24 (LV) 2022—Saints, 24-0 (NO)
(N.5 F IS.—Sairiis 300, Naiders 320)
*Franchise in Los Angeles from 1982-94, in Oakland from 1960-81 and from 1995-2019
*LAS VEGAS vs. N.Y. GIANTS
RS: Raiders lead series, 8-6
19/3—Raiders, 42-0 (U)
1983—Raiders, 33-17 (NT) 1983—Raiders, 27-12 (LA)
1986—Giants, 14-9 (LA)
1989—Giants, 34-17 (NY)
1992—Raiders, 13-10 (LA) 1005—Paiders, 17-12 (NV)
1998—Raiders, 17-13 (NT) 1998—Raiders, 20-17 (O)
2001—Raiders, 28-10 (NY)
RS: Raiders lead series, 8-6 1973—Raiders, 42-0 (0) 1980—Raiders, 33-17 (NY) 1983—Raiders, 27-12 (LA) 1986—Giants, 14-9 (LA) 1989—Giants, 34-17 (NY) 1992—Raiders, 13-10 (LA) 1995—Raiders, 17-13 (NY) 1998—Raiders, 20-17 (0) 2001—Raiders, 28-10 (NY) 2005—Giants, 34-7 (NY) 2013—Giants, 44-7 (NY) 2013—Giants, 24-20 (NY) 2017—Raiders, 24-17 (O)
2009—Giants, 44-7 (NY)
2013—Glaffs, 24-20 (NT) 2017—Raiders, 24-17 (O)
2017—Raiders, 24-17 (O) 2021—Giants, 23-16 (NY)
(RS Pts.—Raiders 294, Giants 265)
*Franchise in Los Angeles from 1982-94, in Oakland from 1960-81 and from 1995-2019
*LAS VEGAS vs.**N.Y. JETS
RS: Raiders lead series, 24-18-2;
PS: Series tied, 2-2;
1960—Raiders, 28-27 (NY) Titans, 31-28 (O)
1961—Titans, 14-6 (O)
Titans, 23-12 (NY)
1962—Titans, 28-17 (O)
Titans, 31-21 (NY)
1963—Jets, 10-7 (NY) Raiders, 49-26 (O)
1964—Jets, 35-13 (NY)
Raiders, 35-26 (O)
1965—Tie, 24-24 (NY)
Raiders, 24-14 (O) 1966—Raiders, 24-21 (NY)
1966—Raiders, 24-21 (NY) Tie, 28-28 (O)
1967—Jets, 27-14 (NY)
Raiders, 38-29 (O)
1968—Raiders, 43-32 (Ò) ***Jets, 27-23 (NY)
1969—Raiders, 27-14 (NY)

```
1970—Raiders, 14-13 (NY)
  1972—Raiders, 24-16 (O)
  1977—Raiders, 28-27 (NÝ)
1977—Raiders, 28-27 (NY)
1979—Jets, 28-19 (NY)
1982—***Jets, 17-14 (LA)
1985—Raiders, 31-0 (LA)
1993—Raiders, 24-20 (LA)
1995—Raiders, 24-20 (LA)
1995—Raiders, 47-10 (NY)
1996—Raiders, 34-13 (NY)
1999—Raiders 24-23 (NY)
1999—Raiders, 24-23 (O)
2000—Raiders, 31-7 (O)
2001—Jets, 24-22 (O)
******Raiders, 38-24 (O)
 2002—Raiders, 26-20 (O)
****Raiders, 30-10 (O)
 2003-Jets, 27-24 (O) OT
 2005-Jets, 26-10 (NY)
 2006—Jets, 23-3 (NY)
 2008-Raiders, 16-13 (O) OT
 2009-Jets, 38-0 (O)
 2011—Raiders, 34-24 (O)
 2013—Jets, 37-27 (NY)
2014—Jets, 19-14 (NY)
 2015—Raiders, 34-20 (O)
2017—Raiders, 45-20 (O)
 2019-Jets, 34-3 (NY)
 2020—Raiders, 31-28 (NY)
 (RS Pts.—Raiders 1,039, Jets 980)
 (PS Pts.—Raiders 105, Jets 78)
 *Franchise in Los Angeles from 1982-94, in
Oakland from 1960-81 and from 1995-2019
   **Jets known as Titans prior to 1963
 ***AFL Championship

***AFC Second-Round Playoff

*****AFC Wild Card Playoff
 *LAS VEGAS vs. PHILADELPHIA
 RS: Eagles lead series, 7-6;
 PS: Raiders lead series, 1-0
 1971-Raiders, 34-10 (O)
 1976-Raiders, 26-7 (P)
 1980—Eagles, 10-7 (P)

**Raiders, 27-10 (New Orleans)
"Raiders, 27-10 (New 1986—Eagles, 33-27 (LA) OT 1989—Eagles, 30-27 (LA) OT 1992—Eagles, 31-10 (P) 1995—Raiders, 48-17 (O) 2001—Raiders, 20-10 (P) 2005—Eagles, 23-20 (P) 2009—Raiders, 13-9 (O) 2013—Eagles, 49-20 (O) 2017—Eagles, 19-10 (P) 2021—Raiders, 33-22 (LV) (RS Pts.—Raiders 275, Eagles
 (RS Pts.—Raiders 275, Eagles 250)
(PS Pts.—Raiders 27, Eagles 10)
  *Franchise in Los Angeles from 1982-94 and in
  Oakland from 1960-81 and from 1995-2019
   *Super Bowl XV
 *LAŚ VEGAS vs. PITTSBURGH
 RS: Raiders lead series, 14-11;
 PS: Series tied, 3-3
 1970—Raiders, 31-14 (O)
 1972—Steelers, 34-28 (P)
 **Steelers, 13-7 (P)
1973—Steelers, 17-9 (O)
 **Raiders, 33-14 (O)
1974—Raiders, 17-0 (P)
 1974—Raiders, 17-0 (P)

***Steelers, 24-13 (O)

1975—***Steelers, 16-10 (P)

1976—Raiders, 31-28 (O)

***Raiders, 24-7 (D)
 1977—Raiders, 16-7 (P)
1980—Raiders, 45-34 (P)
 1981—Raiders, 30-27 (O)
1983—**Raiders, 38-10 (LA)
```

	1005 CtI 20 10 (0)
	1995—Steelers, 29-10 (O)
	2000—Steelers, 21-20 (P)
	2002—Raiders 30-17 (P)
	2000—Steelers, 21-20 (P) 2002—Raiders, 30-17 (P) 2003—Steelers, 27-7 (P)
	2003—Steelers, 27-7 (1)
	2003—Steelers, 24-7 (P) 2004—Steelers, 24-21 (P) 2006—Raiders, 20-13 (O) 2009—Raiders, 27-24 (P) 2010—Steelers, 35-3 (P) 2012—Raiders, 34-31 (O) 2013—Raiders, 21-18 (O) 2015—Steelers, 38-35 (P) 2018—Raiders, 24-21 (O) 2021—Raiders, 26-17 (P) 2022—Steelers, 13-10 (P) (RS PIs.—Steelers 526. Raiders 525)
	2006—Raiders, 20-13 (O)
	2009—Raiders, 27-24 (P)
	2010—Steelers 35-3 (P)
	2010 Steelers, 30 3 (1)
	2012—Raiucis, 34-31 (O)
	2013—Raiders, 21-18 (O)
	2015—Steelers, 38-35 (P)
	2018—Raiders, 24-21 (O)
	2021 Paidors 26.17 (D)
	2021—Raiders, 20-17 (1)
	2022—Steelers, 13-10 (P)
	(RS Pts.—Steelers 526, Raiders 525) (PS Pts.—Raiders 125, Steelers 84)
	(PS Pts.—Raiders 125, Steelers 84)
	*Franchise in Los Angeles from 1982-94, in
	Oakland from 1960-81 and from 1995-2019
	**AFC Divisional Playoff
	***AFC Championship
	*LAS VEGAS vs. SAN FRANCISCO
	RS: 49ers lead series, 8-7
	1970—49ers, 38-7 (O) 1974—Raiders, 35-24 (SF)
	1974—Raiders, 35-24 (SF)
	1979—Raiders 23-10 (O)
	1002 Daidore 22 17 (CE)
	1902—Raiueis, 23-17 (3F)
	1979—Raiders, 23-10 (O) 1982—Raiders, 23-17 (SF) 1985—49ers, 34-10 (LA)
	1988—Raiders, 9-3 (SF)
	1991—Raiders 12-6 (LΔ)
	1004 40ore 44.14 (CE)
	1988—Raiders, 9-3 (SF) 1991—Raiders, 12-6 (LA) 1994—49ers, 44-14 (SF) 2000—Raiders, 34-28 (SF) OT 2002—49ers, 23-20 (o) OT
	2000—Raiders, 34-28 (SF) 01
	2002—49ers, 23-20 (O) OT
	2006—49ers, 34-20 (SF)
	2000—47613, 34-20 (SI )
	2010—49eiS, 17-9 (SF)
	2010—49ers, 17-9 (SF) 2014—Raiders, 24-13 (O) 2018—49ers, 34-3 (SF) 2022—49ers, 37-34 (LV) OT
	2018—49ers, 34-3 (SF)
	2022—49ers 37-34 (LV) OT
	(RS Pts.—49ers 362, Raiders 277)
	*Franchise in Los Angeles from 1982-94, in
	Oakland from 1960-81 and from 1995-2019
	*LAS VEGAS vs. SEATTLE
	RS: Raiders lead series, 29-25;
	PS: Series tied, 1-1 1977—Raiders, 44-7 (O)
	1977—Raiders, 44-7 (O)
	1978—Seahawks, 27-7 (S)
	Seahawks 17-16 (O)
	Seahawks, 17-16 (O) 1979—Seahawks, 27-10 (S)
	1979—3EdildWKS, 27-10 (3)
	Seahawks, 29-24 (O)
	1980—Raiders, 33-14 (O)
	Raiders, 19-17 (S)
	1981—Raiders, 20-10 (O)
	Raiders, 32-31 (S)
	Raiders, 32-31 (Ś) 1982—Raiders, 28-23 (LA)
	1983—Seahawks, 38-36 (S)
	Seahawks, 34-21 (LA)
	**Doidoro 20 14 (LA)
	**Raiders, 30-14 (LA)
n	1984—Raiders, 28-14 (LA)
	Seahawks, 17-14 (S)
	***Seahawks, 13-7 (S)
	1985—Seahawks, 33-3 (S)
	1703—Sedilawks, 33-3 (3)
	Raiders, 13-3 (LA)
	1986—Raiders, 14-10 (LA) Seahawks, 37-0 (S)
	Seahawks, 37-0 (S)
	1987—Seahawks, 35-13 (LA)
	Doidoro 27.14 (C)
	Raiders, 37-14 (S)
	1988—Seahawks, 35-27 (S)
	Seahawks, 43-37 (LA)
	Seahawks, 43-37 (LA) 1989—Seahawks, 24-20 (LA)
	Cookewice 22 17 (C)
	Seahawks, 23-17 (S)
	1990—Raiders, 17-13 (S)
	Raiders, 24-17 (LA)
	1991—Raiders, 23-20 (S) OT
	Raiders 31.7 (LA)
	Raiders, 31-7 (LÅ) 1992—Raiders, 19-0 (S)
	1992—Raiders, 19-0 (S)
	Raiders, 20-3 (LA) 1993—Raiders, 17-13 (S)
	1993—Raiders, 17-13 (S)
	Raiders, 27-23 (LA)
	1994—Seahawks, 38-9 (LA)
	1774—Jednawks, J0-7 (LA)
	Raiders, 17-16 (S)



1984—Steelers, 13-7 (LA)

1990—Raiders, 20-3 (LA) 1994—Steelers, 21-3 (LA)



1995-Raiders, 34-14 (O) Seahawks, 44-10 (S) -Raiders, 27-21 (S) Seahawks, 28-21 (O) -Seahawks, 45-34 (S) Seahawks, 22-21 (Ó) 1998-Raiders, 31-18 (S) Raiders, 20-17 (O) 1999—Seahawks, 22-21 (S) Raiders, 30-21 (O) 2000—Raiders, 31-3 (O) Seahawks, 27-24 (S) 2001—Raiders, 38-14 (0) Seahawks, 34-27 (S) 2002—Raiders, 31-17 (0) 2006-Seahawks, 16-0 (S) 2010—Raiders, 33-3 (O) 2014-Seahawks, 30-24 (S) 2018—Seahawks, 27-3 (London) 2022—Raiders, 40-34 (S) OT (RS Pts.—Raiders 1,217, Seahawks 1,169) (PS Pts.—Raiders 37, Seahawks 27) Franchise in Los Angeles from 1982-94, in Oakland from 1960-81 and from 1995-2019 \*\*AFC Championship \*\*\*AFC Wild Card Playoff \*LAS VEGAS vs. TAMPA BAY RS: Raiders lead series, 7-3 PS: Buccaneers lead series, 1-0 1976—Raiders, 49-16 (O) 1981—Raiders, 18-16 (O) 1993—Raiders, 27-20 (LA) 1996—Buccaneers, 20-17 (TB) OT 1990—Buccarleers, 20-17 (18) 01 1999—Raiders, 45-0 (0) 2002—\*\*Buccaneers, 48-21 (San Diego) 2004—Raiders, 30-20 (0) 2008—Raiders, 31-24 (TB) 2012—Buccaneers, 42-32 (O) 2016—Raiders, 30-24 (TB) OT 2020—Buccaneers, 45-20 (LV) (RS Pts.—Raiders 299, Buccaneers 227) (PS Pts.—Buccaneers 48, Raiders 21) Franchise in Los Angeles from 1982-94, in Oakland from 1960-81 and from 1995-2019 \*Super Bowl XXXVII \*LAŚ VEGAS vs. \*\*TENNESSEE RS: Raiders lead series, 26-22 PS: Raiders lead series, 4-0 1960—Oilers, 37-22 (O) Raiders, 14-13 (H) 1961—Oilers, 55-0 (H) Oilers, 47-16 (O) 1962—Oilers, 28-20 (O) Oilers, 32-17 (H) 1963—Raiders, 24-13 (H) Raiders, 52-49 (O) 1964-Oilers, 42-28 (H) Raiders, 20-10 (O) 1965—Raiders, 21-17 (O) Raiders, 33-21 (H) 1966-Oilers, 31-0 (H) Raiders, 38-23 (O) 1967—Raiders, 19-7 (H) \*\*\*Raiders, 40-7 (O) 1968—Raiders, 24-15 (H) 1969—Raiders, 21-17 (O) \*\*\*\*Raiders, 56-7 (O) 1971—Raiders, 41-21 (O) 1972—Raiders, 34-0 (H) 1973—Raiders, 17-6 (H) 1975—Oilers, 27-26 (O)

1984—Raiders, 24-14 (H) 1986-Raiders, 28-17 (H) 1988—Oilers, 38-35 (H) 1989-Oilers, 23-7 (H) 1991-Oilers, 47-17 (H) 1994-Raiders, 17-14 (LA) 1997—Oilers, 24-21 (T) OT 1999—Titans, 21-14 (T) 2001—Titans, 13-10 (O) 2002—Raiders, 52-25 (O) \*\*\*\*\*\*\*Raiders, 41-24 (O) 2003—Titans, 25-20 (T) 2004—Raiders, 40-35 (O) 2005—Raiders, 34-25 (T) 2007-Titans, 13-9 (T) 2010—Titans, 38-13 (T) 2013—Titans, 23-19 (O) 2015-Raiders, 24-21 (T) 2016—Raiders, 17-10 (T) 2017—Raiders, 26-16 (T) 2019-Titans, 42-21 (O) 2022—Titans, 24-22 (T) (RS Pts.—Titans 1,132, Raiders 1,079) (PS Pts.—Raiders 164, Titans 45) Franchise in Los Angeles from 1982-94, in Oakland from 1960-81 and from 1995-2019 \*Franchise in Houston prior to 1997; known as Oilers prior to 1999
\*\*\*AFL Championship \*\*\*\*Inter-Divisional Playoff \*\*\*\*\*AFC Wild Card Playoff RS: Series lieu, 1-7, PS: Raiders lead series, 1-0 1970—Raiders, 34-20 (0) 1975—Raiders, 26-23 (W) OT 1980—Raiders, 24-21 (0) 1983-Redskins, 37-35 (W) \*\*Raiders, 38-9 (Tampa) 1986-Redskins, 10-6 (W) 1989—Raiders, 37-24 (LA) 1992—Raiders, 21-20 (W) 1995—Raiders, 20-8 (W) 1998-Redskins, 29-19 (O) 2005-Raiders, 16-13 (W) 2009—Redskins, 34-13 (Ó) 2013-Redskins, 24-14 (O) 2017—Redskins, 27-10 (W) 2021-Washington, 17-15 (LV) (RS Pts.—Commanders 307, Raiders 290) (PS Pts.—Raiders 38, Commanders 9)

\*Super Bowl XVIII L.A. CHARGERS vs. ARIZONA RS: Chargers lead series, 11-4; See Arizona vs. L.A. Chargers L.A. CHARGERS vs. ATLANTA RS: Falcons lead series, 8-4; See Atlanta vs. L.A. Chargers L.A. CHARGERS vs. BALTIMORE RS: Ravens lead series, 8-5 PS: Chargers lead series, 1-0; See Baltimore vs. L.A. Chargers L.A. CHARGERS vs. BUFFALO RS: Chargers lead series, 24-11-2: PS: Bills lead series, 2-1; See Buffalo vs. L.A. Chargers L.A. CHARGERS vs. CAROLINA RS: Panthers lead series, 6-1; See Carolina vs. L.A. Chargers L.A. CHARGERS vs. CHICAGO RS: Bears lead series, 7-6; See Chicago vs. L.A. Chargers

\*Franchise in Los Angeles from 1982-94, in Oakland from 1960-81 and from 1995-2019

\*\*Franchise known as Redskins prior to 2020; known as Washington Football Team prior to 2022

L.A. CHARGERS vs. CINCINNATI RS: Chargers lead series, 22-14; PS: Series tied, 1-1; See Cincinnati vs. L.A. Chargers L.A. CHARGERS vs. CLEVELAND RS: Chargers lead series, 19-9-1; See Cleveland vs. L.A. Chargers L.A. CHARGERS vs. DALLAS RS: Cowboys lead series, 7-5; See Dallas vs. L.A. Chargers L.A. CHARGERS vs. DENVER RS: Broncos lead series, 70-55-1; PS: Broncos lead series, 1-0; See Denver vs. L.A. Chargers L.A. CHARGERS vs. DETROIT RS: Chargers lead series, 7-5; See Detroit vs. L.A. Chargers L.A. CHARGERS vs. GREEN BAY RS: Packers lead series, 10-2; See Green Bay vs. L.A. Chargers L.A. CHARGERS vs. HOUSTON RS: Chargers lead series, 6-3; See Houston vs. L.A. Chargers L.A. CHARGERS vs. INDIANAPOLIS RS: Chargers lead series, 18-10; PS: Chargers lead series, 2-1; See Indianapolis vs. L.A. Chargers L.A. CHARGERS vs. JACKSONVILLE RS: Chargers lead series, 9-4: PS: Jaguars lead series, 1-0; See Jacksonville vs. L.A. Chargers L.A. CHARGERS vs. KANSAS CITY RS: Chiefs lead series, 67-57-1; PS: Chargers lead series, 1-0; See Kansas City vs. L.A. Chargers L.A. CHARGERS vs. LAS VEGAS RS: Raiders lead series, 67-57-2; PS: Raiders lead series, 1-0; See Las Vegas vs. L.A. Chargers \*L.A. CHARGERS vs. \*\*L.A. RAMS RS: Rams lead series, 7-6 1970—Rams, 37-10 (LAR) 1975—Rams, 13-10 (SD) OT 1979—Chargers, 40-16 (LAR) 1988—Chargers, 38-24 (LAR) 1991-Rams, 30-24 (LAR) 1994—Chargers, 31-17 (SD) 2000-Rams, 57-31 (StL) 2000—Rams, 57-31 (StL) 2002—Rams, 28-24 (StL) 2006—Chargers, 38-24 (SD) 2010—Rams, 20-17 (StL) 2014—Chargers, 27-24 (SD) 2018—Rams, 35-23 (LAR) 2022—Chargers, 31-10 (LAC) (RS PIs.—Chargers 344, Rams 335) Franchise in San Diegor from 1061. \*Franchise in San Diego from 1961-2016 \*\*Franchise in St. Louis from 1995-2015 \*L.A. CHARGERS vs. MIAMI RS: Dolphins lead series, 17-15; PS: Series tied, 2-2 1966—Chargers, 44-10 (SD) 1967—Chargers, 24-0 (SD) Dolphins, 41-24 (M) 1968—Chargers, 34-28 (SD) 1969—Chargers, 21-14 (M) 1972—Dolphins, 24-10 (M) 1974—Dolphins, 28-21 (SD) 1977—Chargers, 14-13 (M) 1978—Dolphins, 28-21 (SD) 1980—Chargers, 27-24 (M) OT 1980—Chargers, 27-24 (M) OT 1981—"Chargers, 41-38 (M) OT 1982—"Dolphins, 34-13 (M) 1984—Chargers, 34-28 (SD) OT 1986—Chargers, 50-28 (SD) 1988—Dolphins, 31-28 (M) 1991—Chargers, 38-30 (SD) 1992—"Dolphins, 31-0 (M) 1993—Chargers, 45-20 (SD)



1993—Chargers, 45-20 (SD)

1975—Ollers, 27-26 (U) 1976—Raiders, 14-13 (H) 1977—Raiders, 34-29 (O) 1978—Raiders, 21-17 (O) 1979—Oilers, 31-17 (H) 1980—\*\*\*\*\*Raiders, 27-7 (O)

1981—Oilers, 17-16 (H)

1983-Raiders, 20-6 (LA)



1994—**Chargers, 22-21 (SD) 1995—Dolphins, 24-14 (SD) 1999—Dolphins, 12-9 (M) 2000—Dolphins, 17-7 (SD) 2002—Dolphins, 30-3 (M)
1995—Dolphins, 24-14 (SD)
1999—Dolphins, 12-9 (M)
2000—Dolphins, 17-7 (SD) 2002—Dolphins, 30-3 (M)
2003—Dolphins, 36-3 (M) 2003—Dolphins, 26-10 (Arizona)
2005—Dolphins, 23-21 (SD)
2008—Dolphins, 17-10 (M)
2009—Chargers, 23-13 (SD)
2011—Chargers, 26-16 (SD) 2013—Dolphins 20-16 (M)
2002—Dolphins, 30-3 (M) 2002—Dolphins, 26-10 (Arizona) 2005—Dolphins, 23-21 (SD) 2008—Dolphins, 23-21 (SD) 2009—Chargers, 23-13 (SD) 2011—Chargers, 26-16 (SD) 2013—Dolphins, 20-16 (M) 2014—Dolphins, 37-0 (M) 2015—Chargers, 30-14 (SD)
2015—Chargers, 30-14 (SD) 2016—Dolphins, 31-24 (SD) 2017—Dolphins, 19-17 (LA) 2019—Chargers, 30-10 (M) 2020—Dolphins, 29-21 (M)
2016—Dolphins, 31-24 (SD)
2017—Dolphins, 19-17 (LA)
2019—Chargers, 30-10 (M) 2020 Dolphins 20 21 (M)
2022—Chargers, 23-17 (LA)
(RS Pts.—Chargers 719, Dolphins 702)
(RS Pts.—Chargers 719, Dolphins 702) (PS Pts.—Dolphins 124, Chargers 76)
*Franchise in San Diego from 1961-2016
**AFC Divisional Playoff ***AFC Second-Round Playoff
*L.A. CHARGERS vs. MINNESOTA
RS: Vikings lead series, 8-6
1971—Cňargers, 30-14 (SD) 1975—Vikings, 28-13 (M) 1978—Chargers, 13-7 (M)
1975—Vikings, 28-13 (M)
1978—Chargers, 13-7 (M) 1981—Vikings, 33-31 (SD)
1984—Charners 42-13 (M)
1984—Chargers, 42-13 (M) 1985—Vikings, 21-17 (M) 1993—Chargers, 30-17 (M) 1999—Vikings, 35-27 (M)
1993—Chargers, 30-17 (M)
1999—Vikings, 35-27 (M)
2003—Chargers, 42-28 (SD)
2007—Vikings, 35-17 (M) 2011—Chargers, 24-17 (SD) 2015—Vikings, 31-14 (M)
2015—Vikings, 31-14 (M)
2019—Vikings, 39-10 (LA)
0004 1/11 07 00 (1.4)
2019—Vikings, 39-10 (LÁ) 2021—Vikings, 27-20 (LA) (PS Pts. Vikings 245, Chargors, 220)
(RS Pts.—Vikings 345, Chargers, 330)
(RS Pts.—Vikings 345, Chargers, 330) *Franchise is San Diego from 1961-2016 *L.A. CHARGERS vs. **NEW ENGLAND
(RS Pts.—Vikings 345, Chargers, 330) *Franchise is San Diego from 1961-2016 *L.A. CHARGERS vs. **NEW ENGLAND
(RS Pts.—Vikings 345, Chargers, 330) *Franchise is San Diego from 1961-2016 *L.A. CHARGERS vs. **NEW ENGLAND RS: Patriots lead series, 24-14-2; PS: Patriots lead series, 3-1
(RS Pts.—Vikings 345, Chargers, 330) "Franchise is San Diego from 1961-2016 "L.A. CHARGERS vs. "*NEW ENGLAND RS: Patriots lead series, 24-14-2; PS: Patriots lead series, 3-1 1960—Patriots, 35-0 (LA)
(RS Pts.—Vikings 345, Chargers, 330)  *Franchise is San Diego from 1961-2016  *LA. CHARGERS vs. **NEW ENGLAND  RS: Patriots lead series, 24-14-2;  PS: Patriots lead series, 3-1  1960—Patriots, 35-0 (LA)  Chargers, 45-16 (B)  1961—Chargers, 38-27 (B)
(RS Pts.—Vikings 345, Chargers, 330)  *Franchise is San Diego from 1961-2016  *LA. CHARGERS vs. **NEW ENGLAND  RS: Patriots lead series, 24-14-2;  PS: Patriots lead series, 3-1  1960—Patriots, 35-0 (LA)  Chargers, 45-16 (B)  1961—Chargers, 38-27 (B)
(RS Pts.—Vikings 345, Chargers, 330)  *Franchise is San Diego from 1961-2016  *L.A. CHARGERS vs. **NEW ENGLAND RS: Patriots lead series, 24-14-2; PS: Patriots lead series, 24-160  Chargers, 35-0 (LA)  Chargers, 45-16 (B)  Patriots, 41-0 (SD)  1962—Patriots, 24-20 (B)
(RS Pts.—Vikings 345, Chargers, 330)  *Franchise is San Diego from 1961-2016  *L.A. CHARGERS vs. **NEW ENGLAND  RS: Patriots lead series, 24-14-2;  PS: Patriots lead series, 3-1  1960—Patriots, 35-0 (LA)  Chargers, 45-16 (B)  1961—Chargers, 38-27 (B)  Patriots, 41-0 (SD)  1962—Patriots, 24-20 (B)  Patriots, 20-14 (SD)
(RS Pts.—Vikings 345, Chargers, 330) **Franchise is San Diego from 1961-2016 **LA. CHARGERS vs. **NEW ENGLAND RS: Patriots lead series, 24-14-2; PS: Patriots lead series, 3-1 1960—Patriots, 35-0 (LA) Chargers, 45-16 (B) 1961—Chargers, 38-27 (B) Patriots, 41-0 (SD) 1962—Patriots, 24-20 (B) Patriots, 20-14 (SD) 1963—Chargers, 17-13 (SD)
(RS Pts.—Vikings 345, Chargers, 330)  *Franchise is San Diego from 1961-2016  *L.A. CHARGERS vs. **NEW ENGLAND RS: Patriots lead series, 24-14-2; PS: Patriots lead series, 24-14-2; PS: Patriots, 35-0 (LA) Chargers, 45-16 (B) 1961—Chargers, 38-27 (B) Patriots, 41-0 (SD) 1962—Patriots, 24-20 (B) Patriots, 20-14 (SD) 1963—Chargers, 17-13 (SD) Chargers, 7-6 (B)
(RS Pts.—Vikings 345, Chargers, 330)  *Franchise is San Diego from 1961-2016  *LA. CHARGERS vs. **NEW ENGLAND  RS: Patriots lead series, 24-14-2;  PS: Patriots lead series, 3-1  1960—Patriots, 35-0 (LA)  Chargers, 45-16 (B)  1961—Chargers, 38-27 (B)  Patriots, 41-0 (SD)  1962—Patriots, 24-20 (B)  Patriots, 20-14 (SD)  1963—Chargers, 17-13 (SD)  Chargers, 7-6 (B)  ***Chargers, 7-51-10 (SD)  1964—Patriots, 33-28 (SD)
(RS Pts.—Vikings 345, Chargers, 330) "Franchise is San Diego from 1961-2016" "L.A. CHARGERS vs. "NEW ENGLAND RS: Patriots lead series, 24-14-2; PS: Patriots lead series, 24-14-2; PS: Patriots, 35-0 (LA) Chargers, 45-16 (B) 1961—Chargers, 38-27 (B) Patriots, 41-0 (SD) 1962—Patriots, 24-20 (B) Patriots, 20-14 (SD) 1963—Chargers, 17-13 (SD) Chargers, 7-6 (B) "**Chargers, 51-10 (SD) 1964—Patriots, 33-28 (SD) Chargers, 26-17 (B)
(RS Pts.—Vikings 345, Chargers, 330)  *Fanchise is San Diego from 1961-2016  *L.A. CHARGERS vs. **NEW ENGLAND RS: Patriots lead series, 24-14-2; PS: Patriots lead series, 24-16  1960—Patriots, 35-0 (LA) Chargers, 45-16 (B) 1961—Chargers, 38-27 (B) Patriots, 41-0 (SD) 1962—Patriots, 24-20 (B) Patriots, 20-14 (SD) 1963—Chargers, 17-13 (SD) Chargers, 7-6 (B)  ****Chargers, 51-10 (SD) 1964—Patriots, 33-28 (SD) Chargers, 26-17 (B) 1965—Tie, 10-10 (B)
(RS Pts.—Vikings 345, Chargers, 330)  *Franchise is San Diego from 1961-2016  *L.A. CHARGERS vs. **NEW ENGLAND  RS: Patriots lead series, 24-14-2;  PS: Patriots lead series, 3-1  1960—Patriots, 35-0 (LA)  Chargers, 45-16 (B)  1961—Chargers, 38-27 (B)  Patriots, 41-0 (SD)  1962—Patriots, 24-20 (B)  Patriots, 20-14 (SD)  1963—Chargers, 17-13 (SD)  Chargers, 7-6 (B)  ***Chargers, 7-10 (SD)  1964—Patriots, 33-28 (SD)  Chargers, 26-17 (B)  1965—Tie, 10-10 (B)  Patriots, 22-6 (SD)
(RS Pts.—Vikings 345, Chargers, 330)  "Franchise is San Diego from 1961-2016"  "L.A. CHARGERS vs. "NEW ENGLAND RS: Patriots lead series, 24-14-2; PS: Patriots lead series, 24-14-2; PS: Patriots, 35-0 (LA) Chargers, 45-16 (B) 1961—Chargers, 38-27 (B) Patriots, 41-0 (SD) 1962—Patriots, 24-20 (B) Patriots, 20-14 (SD) 1963—Chargers, 17-13 (SD) Chargers, 7-6 (B)  ""Chargers, 7-6 (B)  ""Chargers, 51-10 (SD) 1964—Patriots, 33-28 (SD) Chargers, 26-17 (B) 1965—Tie, 10-10 (B) Patriots, 22-6 (SD) 1966—Chargers, 24-0 (SD)
(RS Pts.—Vikings 345, Chargers, 330)  *Fanchise is San Diego from 1961-2016  *L.A. CHARGERS vs. **NEW ENGLAND  RS: Patriots lead series, 24-14-2;  PS: Patriots lead series, 21  1960—Patriots, 35-0 (LA)  Chargers, 45-16 (B)  1961—Chargers, 38-27 (B)  Patriots, 41-0 (SD)  1962—Patriots, 24-20 (B)  Patriots, 20-14 (SD)  1963—Chargers, 17-13 (SD)  Chargers, 7-6 (B)  ***Chargers, 7-6 (B)  ***Chargers, 26-17 (B)  1964—Patriots, 33-28 (SD)  Chargers, 26-17 (B)  1965—Tie, 10-10 (B)  Patriots, 22-6 (SD)  1966—Chargers, 24-0 (SD)  Patriots, 35-17 (B)  1967—Chargers, 28-14 (SD)
(RS Pts.—Vikings 345, Chargers, 330)  "Franchise is San Diego from 1961-2016  "L.A. CHARGERS vs. "NEW ENGLAND RS: Patriots lead series, 24-14-2; PS: Patriots lead series, 3-1  1960—Patriots, 35-0 (LA) Chargers, 45-16 (B)  1961—Chargers, 38-27 (B) Patriots, 41-0 (SD)  1962—Patriots, 24-20 (B) Patriots, 20-14 (SD)  1963—Chargers, 17-13 (SD) Chargers, 7-6 (B)  "Chargers, 7-6 (B)  "Chargers, 51-10 (SD)  1964—Patriots, 33-28 (SD) Chargers, 26-17 (B)  1965—Tie, 10-10 (B) Patriots, 22-6 (SD)  1966—Chargers, 24-0 (SD) Patriots, 35-17 (B)  1967—Chargers, 28-14 (SD) Tie, 31-31 (SD)
(RS Pts.—Vikings 345, Chargers, 330)  "Franchise is San Diego from 1961-2016  "L.A. CHARGERS vs. "NEW ENGLAND RS: Patriots lead series, 24-14-2; PS: Patriots lead series, 3-1  1960—Patriots, 35-0 (LA) Chargers, 45-16 (B)  1961—Chargers, 38-27 (B) Patriots, 41-0 (SD)  1962—Patriots, 24-20 (B) Patriots, 20-14 (SD)  1963—Chargers, 17-13 (SD) Chargers, 7-6 (B)  "Chargers, 7-6 (B)  "Chargers, 51-10 (SD)  1964—Patriots, 33-28 (SD) Chargers, 26-17 (B)  1965—Tie, 10-10 (B) Patriots, 22-6 (SD)  1966—Chargers, 24-0 (SD) Patriots, 35-17 (B)  1967—Chargers, 28-14 (SD) Tie, 31-31 (SD)
(RS Pts.—Vikings 345, Chargers, 330)  *Fanchise is San Diego from 1961-2016  *L.A. CHARGERS vs. **NEW ENGLAND  RS: Patriots lead series, 24-14-2;  PS: Patriots lead series, 24-14-2;  PS: Patriots, 35-0 (LA)  Chargers, 45-16 (B)  1961—Chargers, 38-27 (B)  Patriots, 41-0 (SD)  1962—Patriots, 24-20 (B)  Patriots, 20-14 (SD)  1963—Chargers, 17-13 (SD)  Chargers, 7-6 (B)  ***Chargers, 7-6 (B)  ***Chargers, 26-17 (B)  1964—Patriots, 33-28 (SD)  Chargers, 26-17 (B)  1965—Tie, 10-10 (B)  Patriots, 32-13 (SD)  1966—Chargers, 24-0 (SD)  Patriots, 35-17 (B)  1968—Chargers, 27-17 (B)  1968—Chargers, 27-17 (B)
(RS Pts.—Vikings 345, Chargers, 330)  *Fanchise is San Diego from 1961-2016  *L.A. CHARGERS vs. **NEW ENGLAND  RS: Patriots lead series, 24-14-2;  PS: Patriots lead series, 24-14-2;  PS: Patriots lead series, 31-1  1960—Patriots, 35-0 (LA)  Chargers, 45-16 (B)  1961—Chargers, 38-27 (B)  Patriots, 20-14 (SD)  1962—Patriots, 20-14 (SD)  1963—Chargers, 17-13 (SD)  Chargers, 7-6 (B)  ****Chargers, 51-10 (SD)  1964—Patriots, 33-28 (SD)  Chargers, 26-17 (B)  1965—Tie, 10-10 (B)  Patriots, 32-6 (SD)  1966—Chargers, 24-0 (SD)  Patriots, 35-17 (B)  1967—Chargers, 28-14 (SD)  Tie, 31-31 (SD)  1968—Chargers, 27-17 (B)  1969—Chargers, 13-10 (B)  Chargers, 28-18 (SD)  1970—Chargers, 13-10 (B)
(RS Pts.—Vikings 345, Chargers, 330)  *Fanchise is San Diego from 1961-2016  *L.A. CHARGERS vs. **NEW ENGLAND  RS: Patriots lead series, 24-14-2;  PS: Patriots lead series, 24-14-2;  PS: Patriots lead series, 31-1  1960—Patriots, 35-0 (LA)  Chargers, 45-16 (B)  1961—Chargers, 38-27 (B)  Patriots, 20-14 (SD)  1962—Patriots, 20-14 (SD)  1963—Chargers, 17-13 (SD)  Chargers, 7-6 (B)  ****Chargers, 51-10 (SD)  1964—Patriots, 33-28 (SD)  Chargers, 26-17 (B)  1965—Tie, 10-10 (B)  Patriots, 32-6 (SD)  1966—Chargers, 24-0 (SD)  Patriots, 35-17 (B)  1967—Chargers, 28-14 (SD)  Tie, 31-31 (SD)  1968—Chargers, 27-17 (B)  1969—Chargers, 13-10 (B)  Chargers, 28-18 (SD)  1970—Chargers, 13-10 (B)
(RS Pts.—Vikings 345, Chargers, 330)  *Fanchise is San Diego from 1961-2016  *L.A. CHARGERS vs. **NEW ENGLAND  RS: Patriots lead series, 24-14-2;  PS: Patriots lead series, 24-14-2;  PS: Patriots lead series, 31-1  1960—Patriots, 35-0 (LA)  Chargers, 45-16 (B)  1961—Chargers, 38-27 (B)  Patriots, 20-14 (SD)  1962—Patriots, 20-14 (SD)  1963—Chargers, 17-13 (SD)  Chargers, 7-6 (B)  ****Chargers, 51-10 (SD)  1964—Patriots, 33-28 (SD)  Chargers, 26-17 (B)  1965—Tie, 10-10 (B)  Patriots, 32-6 (SD)  1966—Chargers, 24-0 (SD)  Patriots, 35-17 (B)  1967—Chargers, 28-14 (SD)  Tie, 31-31 (SD)  1968—Chargers, 27-17 (B)  1969—Chargers, 13-10 (B)  Chargers, 28-18 (SD)  1970—Chargers, 13-10 (B)
(RS Pts.—Vikings 345, Chargers, 330)  *Fanchise is San Diego from 1961-2016  *L.A. CHARGERS vs. **NEW ENGLAND  RS: Patriots lead series, 24-14-2;  PS: Patriots lead series, 24-14-2;  PS: Patriots lead series, 31-1  1960—Patriots, 35-0 (LA)  Chargers, 45-16 (B)  1961—Chargers, 38-27 (B)  Patriots, 20-14 (SD)  1962—Patriots, 20-14 (SD)  1963—Chargers, 17-13 (SD)  Chargers, 7-6 (B)  ****Chargers, 51-10 (SD)  1964—Patriots, 33-28 (SD)  Chargers, 26-17 (B)  1965—Tie, 10-10 (B)  Patriots, 32-6 (SD)  1966—Chargers, 24-0 (SD)  Patriots, 35-17 (B)  1967—Chargers, 28-14 (SD)  Tie, 31-31 (SD)  1968—Chargers, 27-17 (B)  1969—Chargers, 13-10 (B)  Chargers, 28-18 (SD)  1970—Chargers, 13-10 (B)
(RS Pts.—Vikings 345, Chargers, 330)  *Franchise is San Diego from 1961-2016  *L.A. CHARGERS vs. **NEW ENGLAND  RS: Patriots lead series, 24-14-2;  PS: Patriots lead series, 24-14-2;  PS: Patriots lead series, 3-1  1960—Patriots, 35-0 (LA)
(RS Pts.—Vikings 345, Chargers, 330)  *Franchise is San Diego from 1961-2016  *L.A. CHARGERS vs. **NEW ENGLAND  RS: Patriots lead series, 24-14-2;  PS: Patriots lead series, 24-14-2;  PS: Patriots lead series, 3-1  1960—Patriots, 35-0 (LA)
(RS Pts.—Vikings 345, Chargers, 330)  *Franchise is San Diego from 1961-2016  *L.A. CHARGERS vs. **NEW ENGLAND  RS: Patriots lead series, 24-14-2;  PS: Patriots lead series, 24-14-2;  PS: Patriots lead series, 3-1  1960—Patriots, 35-0 (LA)
(RS Pts.—Vikings 345, Chargers, 330)  *Franchise is San Diego from 1961-2016  *L.A. CHARGERS vs. **NEW ENGLAND  RS: Patriots lead series, 24-14-2;  PS: Patriots lead series, 24-14-2;  PS: Patriots lead series, 3-1  1960—Patriots, 35-0 (LA)  Chargers, 38-27 (B)  Patriots, 41-0 (SD)  1962—Patriots, 24-20 (B)  Patriots, 20-14 (SD)  1963—Chargers, 7-6 (B)  ****Chargers, 7-6 (B)  ****Chargers, 7-10 (SD)  1964—Patriots, 33-28 (SD)  Chargers, 26-17 (B)  1965—Tie, 10-10 (B)  Patriots, 32-26 (SD)  1966—Chargers, 24-0 (SD)  Patriots, 35-17 (B)  1967—Chargers, 28-14 (SD)  Tie, 31-31 (SD)  1968—Chargers, 13-10 (B)  Chargers, 13-10 (B)  Chargers, 13-10 (B)  1970—Chargers, 13-10 (B)  1970—Chargers, 13-10 (B)  1970—Chargers, 13-10 (B)  1971—Patriots, 30-14 (NE)  1975—Patriots, 31-19 (SD)  1978—Patriots, 24-20 (SD)  1978—Patriots, 28-23 (NE)  1979—Patriots, 28-21 (NE)  1994—Patriots, 23-17 (NE)
(RS Pts.—Vikings 345, Chargers, 330)  *Franchise is San Diego from 1961-2016  *L.A. CHARGERS vs. **NEW ENGLAND  RS: Patriots lead series, 24-14-2;  PS: Patriots lead series, 24-14-2;  PS: Patriots lead series, 3-1  1960—Patriots, 35-0 (LA)  Chargers, 38-27 (B)  Patriots, 41-0 (SD)  1962—Patriots, 24-20 (B)  Patriots, 20-14 (SD)  1963—Chargers, 7-6 (B)  ****Chargers, 7-6 (B)  ****Chargers, 7-10 (SD)  1964—Patriots, 33-28 (SD)  Chargers, 26-17 (B)  1965—Tie, 10-10 (B)  Patriots, 32-26 (SD)  1966—Chargers, 24-0 (SD)  Patriots, 35-17 (B)  1967—Chargers, 28-14 (SD)  Tie, 31-31 (SD)  1968—Chargers, 13-10 (B)  Chargers, 13-10 (B)  Chargers, 13-10 (B)  1970—Chargers, 13-10 (B)  1970—Chargers, 13-10 (B)  1970—Chargers, 13-10 (B)  1971—Patriots, 30-14 (NE)  1975—Patriots, 31-19 (SD)  1978—Patriots, 24-20 (SD)  1978—Patriots, 28-23 (NE)  1979—Patriots, 28-21 (NE)  1994—Patriots, 23-17 (NE)
(RS Pts.—Vikings 345, Chargers, 330)  *Franchise is San Diego from 1961-2016  *L.A. CHARGERS vs. **NEW ENGLAND  RS: Patriots lead series, 24-14-2;  PS: Patriots lead series, 24-14-2;  PS: Patriots lead series, 3-1  1960—Patriots, 35-0 (LA)  Chargers, 38-27 (B)  Patriots, 41-0 (SD)  1962—Patriots, 24-20 (B)  Patriots, 20-14 (SD)  1963—Chargers, 7-6 (B)  ****Chargers, 7-6 (B)  ****Chargers, 7-10 (SD)  1964—Patriots, 33-28 (SD)  Chargers, 26-17 (B)  1965—Tie, 10-10 (B)  Patriots, 32-26 (SD)  1966—Chargers, 24-0 (SD)  Patriots, 35-17 (B)  1967—Chargers, 28-14 (SD)  Tie, 31-31 (SD)  1968—Chargers, 13-10 (B)  Chargers, 13-10 (B)  Chargers, 13-10 (B)  1970—Chargers, 13-10 (B)  1970—Chargers, 13-10 (B)  1970—Chargers, 13-10 (B)  1971—Patriots, 30-14 (NE)  1975—Patriots, 31-19 (SD)  1978—Patriots, 24-20 (SD)  1978—Patriots, 28-23 (NE)  1979—Patriots, 28-21 (NE)  1994—Patriots, 23-17 (NE)
(RS Pts.—Vikings 345, Chargers, 330)  *Franchise is San Diego from 1961-2016  *L.A. CHARGERS vs. **NEW ENGLAND  RS: Patriots lead series, 24-14-2;  PS: Patriots lead series, 24-14-2;  PS: Patriots lead series, 3-1  1960—Patriots, 35-0 (LA)

```
2007—Patriots, 38-14 (NE)
******Patriots, 21-12 (NE)
2008—Chargers, 30-10 (SD)
2010—Patriots, 23-20 (SD)
2011—Patriots, 35-21 (NE)
2014—Patriots, 23-14 (SD)
2017—Patriots, 21-13 (NE)
2018—****Patriots, 41-28 (NE)
2020—Patriots, 45-0 (LA)
2021—Patriots, 27-24 (LA)
(RS Pts.—Patriots 976, Chargers 771)
 (PS Pts.—Chargers 112, Patriots 96)
 *Franchise in San Diego from 1961-2016
 **Franchise in Boston prior to 1971
 ***AFL Championship
*****AFC Divisional Playoff

*****AFC Championship

*L.A. CHARGERS vs. NEW ORLEANS
RS: Chargers lead series, 7-6
1973—Chargers, 17-14 (SD)
1977—Chargers, 14-0 (NO)
1979—Chargers, 35-0 (NO)
1988—Saints, 23-17 (SD)
1991—Chargers, 24-21 (SD)
1994—Chargers, 36-22 (NO)
 1997—Chargers, 20-6 (NO)
2000-Saints, 28-27 (SD)
2004—Chargers, 43-17 (SD)
2008—Saints, 37-32 (London)
2012—Saints, 31-24 (NO)
2016—Saints, 35-34 (SD)
2020—Saints, 30-27 (NO) OT
 (RS Pts.—Chargers 350, Saints 264)
*Franchise in San Diego from 1961-2016
*L.A. CHARGERS vs. N.Y. GIANTS
 RS: Chargers lead series, 8-5
1971—Giants, 35-17 (NY)
1975—Giants, 35-24 (NY)
1973—Glaffs, 35-24 (NY)
1980—Chargers, 44-7 (SD)
1983—Chargers, 41-34 (NY)
1986—Glants, 20-7 (NY)
1989—Glants, 20-13 (SD)
1995—Chargers, 27-17 (NY)
1998—Giants, 34-16 (SD)
2005—Chargers, 45-23 (SD)
2009—Chargers, 21-20 (NY)
2013—Chargers, 37-14 (SD)
2017—Chargers, 27-22 (NY)
2021—Chargers, 37-21 (LA)
(RS Pts.—Chargers 356, Giants 302)
*Franchise in San Diego from 1961-2016
*L.A. CHARGERS vs. **N.Y. JETS
RS: Chargers lead series, 23-12-1;
PS: Jets lead series. 2-0
1960—Chargers, 21-7 (NY)
Chargers, 50-43 (LA)
1961—Chargers, 25-10 (NY)
          Chargers, 48-13 (SD)
-Chargers, 40-14 (SD)
-Titans, 23-3 (NY)
         —Chargers, 24-20 (SD)
Chargers, 53-7 (NY)
—Tie, 17-17 (NY)
 1964
           Chargers, 38-3 (SD)
-Chargers, 34-9 (NY)
             Chargers, 38-7 (SD)
           -Jets, 17-16 (NY)
Chargers, 42-27 (SD)
1967—Jets, 42-31 (SD)
1968—Jets, 23-20 (NY)
             Jets, 37-15 (SD)
 1969—Chargers, 34-27 (SD)
1971—Chargers, 49-21 (SD)
1974—Jets, 27-14 (NY)
1975—Chargers, 24-16 (SD)
1983—Jets, 41-29 (SD)
1989—Jets, 20-17 (SD)
```

Chargers, 38-17 (SD) 1991—Jets, 24-3 (NY) 1994—Chargers, 24-5 (NT) 1994—Chargers, 21-6 (NY) 2002—Jets, 44-13 (SD) 2004—Jets, 34-28 (SD) \*\*\*\*Jets, 20-17 (SD) OT 2005—Chargers, 31-26 (NY) 2008—Chargers, 48-29 (SD) 2009—\*\*\*\*Jets, 17-14 (SD) 2011—Jets, 27-21 (NY) 2012—Chargers, 27-17 (NY) 2014—Chargers, 31-0 (SD) 2017—Chargers, 14-7 (NY) 2020—Chargers, 34-28 (LA) (RS Pts.—Chargers 1,030, Jets 733) (PS Pts.—Jets 37, Chargers 31) \*Franchise in San Diego from 1961-2016 ""Jets known as Titans prior to 1963
""AFC Wild Card Playoff
"""AFC Divisional Playoff
"L.A. CHARGERS vs. PHILADELPHIA
PS. Charges load rosins 2.5 RS: Chargers lead series, 8-5 1974—Eagles, 13-7 (SD) 1980—Chargers, 22-21 (SD) 1985—Chargers, 20-14 (SD) 1986—Eagles, 23-7 (P) 1989-Chargers, 20-17 1995—Chargers, 27-21 (P) 1998—Chargers, 13-10 (SD) 2001—Eagles, 24-14 (P) 2005—Eagles, 20-17 (P) 2009—Chargers, 31-23 (SD) 2013—Chargers, 33-30 (P) 2017—Eagles, 26-24 (LA) 2021—Chargers, 27-24 (P) (RS Pts.—Eagles 266, Chargers 262)
\*Franchise in San Diego from 1961-2016
\*L.A. CHARGERS vs. PITTSBURGH RS: Steelers lead series, 23-9; PS: Chargers lead series, 2-1 1971—Steelers, 21-17 (P) 1972—Steelers, 24-2 (SD) 1973—Steelers, 38-21 (P) 1975—Steelers, 37-0 (SD) 1976—Steelers, 23-0 (P) 1977—Steelers, 10-9 (SD) 1979—Chargers, 35-7 (SD) 1980—Chargers, 26-17 (SD) 1982—\*\*Chargers, 31-28 (P) 1983-Steelers, 26-3 (P) 1984—Steelers, 52-24 (P) 1985—Chargers, 54-44 (SD) 1987-Steelers, 20-16 (SD) 1988—Chargers, 20-16 (SD) 1988—Chargers, 20-17 (P) 1990—Steelers, 36-14 (P) 1991—Steelers, 26-20 (P) 1992—Steelers, 23-6 (SD) 1993—Steelers, 16-3 (P) 1994—Chargers, 37-34 (SD) \*\*\*Chargers, 17-13 (P) 1995—Steelers, 31-16 (P) 1996—Steelers, 16-3 (P) 2000—Steelers, 34-21 (SD) 2003—Steelers, 40-24 (P) 2005—Steelers, 24-22 (SD) 2006—Chargers, 23-13 (SD) 2008—Steelers, 11-10 (P) \*\*\*\*Steelers, 35-24 (P) 2009-Steelers, 38-28 (P) 2012—Chargers, 34-24 (P) 2015—Steelers, 24-20 (SD) 2018—Chargers, 33-30 (P) 2019—Steelers, 24-17 (LA) 2021—Chargers, 41-37 (LÁ) (RS Pts.—Steelers 834, Chargers 616) (PS Pts.—Steelers 76, Chargers 72) \*Franchise in San Diego from 1961-2016



1990—Chargers, 39-3 (NY)



\*AFC First-Round/Wild Card Playoff \*\*\*AFC Championship \*\*\*\*\*AFC Divisional Playoff

\*\*L.A. CHARGERS vs. SAN FRANCISCO RS: Chargers lead series, 8-7; PS: 49ers lead series, 1-0 1972—49ers, 34-3 (SF) 1976—Chargers, 13-7 (SD) OT 1979—Chargers, 31-9 (SD) 1982—Chargers, 41-37 (SF) 1988—49ers, 48-10 (SD) 1991—49ers, 34-14 (SF) 1994—49ers, 38-15 (SD) (PS Pts.—49ers 49, Chargers 26)

\*Franchise in San Diego from 1961-2016 \*Super Bowl XXIX \*L.a´. Chargers vs. Seattle RS: Seahawks lead series, 27-25

1977—Chargers, 30-28 (Sea) 1978—Chargers, 24-20 (Sea) Chargers, 37-10 (SD) -Chargers, 33-16 (Sea)

Chargers, 20-10 (SD) 1980—Chargers, 34-13 (Sea)

Chargers, 34-13 (Sea) Chargers, 21-14 (SD) -Chargers, 24-10 (SD)

Seahawks, 34-31 (Sea) Chargers, 28-21 (SD) Seahawks, 31-31 (Sea) Chargers, 28-21 (SD) Seahawks, 31-17 (Sea)

Seahawks, 31-17 (Sea, Seahawks, 24-0 (SD) -Seahawks, 49-35 (SD)

Seahawks, 26-21 (Sea)

-Seahawks, 33-7 (Sea) Seahawks, 34-24 (SD) 1987—Seahawks, 34-3 (Sea)

1988—Chargers, 17-6 (SD) Seahawks, 17-14 (Sea) 1989—Seahawks, 17-16 (SD)

Seahawks, 10-7 (Sea) -Chargers, 31-14 (Sea) Seahawks, 13-10 (SD) OT

-Seahawks, 20-9 (Sea)

Chargers, 17-14 (SD) —Chargers, 17-6 (SD) Chargers, 31-14 (Sea) 1993—Chargers, 18-12 (SD)

1993—Chargers, 18-12 (SU)
Seahawks, 31-14 (Sea)
1994—Chargers, 24-10 (Sea)
Chargers, 35-15 (SD)
1995—Chargers, 35-15 (SD)
Chargers, 35-25 (Sea)
1996—Chargers, 29-7 (SD)
Seahawks, 32-13 (Sea)

-Seahawks, 26-22 (Sea)

Seahawks, 37-31 (SD) 1998—Seahawks, 27-20 (SD)

Seahawks, 38-17 (Sea) -Chargers, 13-10 (SD) Chargers, 19-16 (Sea)

-Seahawks, 20-12 (SD) Seahawks, 17-15 (Séa) -Seahawks, 13-10 (Sea) OT

Seahawks, 25-22 (SD) 2002—Seahawks, 31-28 (SD) OT 2006—Chargers, 20-17 (Sea)

2010—Seahawks, 27-20 (Sea) 2014—Chargers, 30-21 (SD)

2018—Chargers, 25-17 (S)

2022—Seahawks, 37-23 (LA) (RS Pts.—Seahawks 1,103, Chargers 1,090)

\*Franchise in San Diego from 1961-2016 \*L.A. CHARGERS vs. TAMPA BAY

RS: Chargers lead series, 8-4 1976—Chargers, 23-0 (TB) 1981—Chargers, 24-23 (TB) 1987—Chargers, 17-13 (TB) 1990—Chargers, 41-10 (SD)

1992—Chargers, 29-14 (SD)

1993—Chargers, 32-17 (TB)

1993—Chargers, 32-17 (TB)
1996—Buccaneers, 25-17 (SD)
2004—Chargers, 31-24 (SD)
2008—Chargers, 41-24 (TB)
2012—Buccaneers, 38-24 (TB)
2016—Buccaneers, 38-21 (SD)
2020—Buccaneers, 38-31 (TB)
(RS PIs.—Chargers 331, Buccaneers 250)
\*\*Franchise in San Diego from 1961-2016\*\*
\*\*L.A. CHARGERS vs. \*\*TENNESSEE
RS: Chargers lead series, 28-15-1;
PS: Titans lead series, 3-1
1960—Oilers, 38-28 (H)

1960—Oilers, 38-28 (H)
Chargers, 24-21 (LA)
\*\*\*Oilers, 24-16 (H)
1961—Chargers, 34-24 (SD)

Oilers, 33-13 (H) \*\*Oilers, 10-3 (SD) 1962—Oilers, 42-17 (SD)

Oilers, 33-27 (H) -Chargers, 27-0 (SD)

Chargers 20-14 (H) 1964—Chargers, 27-21 (SD)

Chargers, 20-17 (H) -Chargers, 31-14 (SD)

1965—Chargers, 31-14 (SD) Chargers, 37-26 (H) 1966—Chargers, 28-22 (H) 1967—Chargers, 13-3 (SD) Oilers, 24-17 (H) 1968—Chargers, 30-14 (SD) 1969—Chargers, 21-17 (H) 1970—Tie, 31-31 (SD)

1970—11e, 31-31 (3D) 1971—Oilers, 49-33 (H) 1972—Chargers, 34-20 (SD)

1974—Oilers, 21-14 (H) 1975—Oilers, 33-17 (H)

1976—Chargers, 30-27 (SD) 1978—Chargers, 45-24 (H) 1979—\*\*\*\*Oilers, 17-14 (SD)

1984—Chargers, 31-14 (SD) 1985—Oilers, 37-35 (H)

1986—Chargers, 27-0 (SD)

1986—Chargers, 27-0 (Si 1987—Oilers, 33-18 (H) 1989—Oilers, 34-27 (SD) 1990—Oilers, 17-7 (SD) 1992—Oilers, 27-0 (H)

1993—Chargers, 18-17 (SD)

1993—Chargers, 18-17 (SD) 1998—Chargers, 13-7 (T) 2004—Chargers, 38-17 (SD) 2006—Chargers, 40-7 (SD) 2007—Chargers, 23-17 (T) OT \*\*\*\*\*Chargers, 17-6 (SD) 2009—Chargers, 42-17 (T)

2010—Chargers, 33-25 (SD) 2012—Chargers, 38-10 (SD) 2013—Titans, 20-17 (T)

2016—Chargers, 43-35 (SD) 2018—Chargers, 20-19 (London)

2019-Titans, 23-20 (T) 2022—Chargers, 17-14 (LA)

(RS Pts.—Chargers 1,125, Titans 958) (PS Pts.—Titans 57, Chargers 50) \*Franchise in San Diego from 1961-2016

\*\*Franchise in Houston prior to 1997; known as Oilers prior to 1999 \*\*\*AFL Championship

\*\*\*\*AFC Divisional Playoff \*\*\*\*\*AFC Wild Card Playoff \*L.A. CHARGERS vs. \*\*WASHINGTON RS: Commanders lead series, 7-5

1973—Redskins, 38-0 (W) 1980—Redskins, 40-17 (W) 1983—Redskins, 27-24 (SD) 1986—Redskins, 30-27 (SD)

1989—Redskins, 26-21 (W) 1998-Redskins, 24-20 (W)

2001—Chargers, 30-3 (SD) 2005—Chargers, 23-17 (W) OT 2009—Chargers, 23-20 (SD) 2013—Redskins, 30-24 (W) OT

2017—Chargers, 30-13 (LA) 2021—Chargers, 20-16 (W)

(RS Pts.—Commanders 268, Chargers 239) Franchise in San Diego from 1961-2016 \*\*Franchise known as Redskins prior to 2020; known as Washington Football Team prior to 2022

L.A. RAMS vs. ARIZONA RS: Rams lead series, 46-40-2; PS: Rams lead series, 2-0;

See Arizona vs. L.A. Rams L.A. RAMS vs. ATLANTA

RS: Rams lead series, 49-28-2; PS: Falcons lead series, 2-0;

See Atlanta vs. L.A. Rams L.A. RAMS vs. BALTIMORE RS: Ravens lead series, 5-3; See Baltimore vs. L.A. Rams

L.A. RAMS vs. BUFFALO RS: Bills lead series, 9-5;

See Buffalo vs. L.A. Rams L.A. RAMS vs. CAROLINA RS: Panthers lead series, 12-10;

PS: Panthers lead series, 1-0; See Carolina vs. L.A. Rams L.A. RAMS vs. CHICAGO

RS: Bears lead series, 53-38-3; PS: Series tied, 1-1; See Chicago vs. L.A. Rams L.A. RAMS vs. CINCINNATI

RS: Bengals lead series, 8-6; PS: Rams lead series, 1-0 See Cincinnati vs. L.A. Rams L.A. RAMS vs. CLEVELAND

RS: Rams lead series, 12-9; PS: Browns lead series, 2-1; See Cleveland vs. L.A. Rams L.A. RAMS vs. DALLAS

RS: Cowboys lead series, 15-13; PS: Rams lead series, 5-4; See Dallas vs. L.A. Rams L.A. RAMS vs. DENVER RS: Rams lead series, 10-5; See Denver vs. L.A. Rams

L.A. RAMS vs. DETROIT RS: Rams lead series, 45-40-1; PS: Lions lead series. 1-0: See Detroit vs. L.A. Rams L.A. RAMS vs. GREEN BAY

RS: Packers lead series, 47-46-2; PS: Packers lead series, 2-1; See Green Bay vs. L.A. Rams L.A. RAMS vs. HOUSTON RS: Rams lead series, 4-1

See Houston vs. L.A. Rams L.A. RAMS vs. INDIANAPOLIS RS: Colts lead series, 23-20-2; See Indianapolis vs. L.A. Rams

L.A. RAMS vs. JACKSONVILLE RS: Rams lead series, 5-1 See Jacksonville vs. L.A. Rams L.A. RAMS vs. KANSAS CITY

RS: Chiefs lead series; 8-5 See Kansas City vs. L.A. Rams L.A. RAMS vs. LAS VEGAS

RS: Raiders lead series, 8-7: See Las Vegas vs. L.A. Rams



1996-Rams, 26-10 (NO)

L.A. RAMS vs. L.A. CHARGERS
RS: Rams lead series, 7-6; See L.A. Chargers vs. L.A. Rams
*L.A. RAMS vs. MIAMI
RS: Dolphins lead series, 12-2 1971—Dolphins, 20-14 (LA)
1976—Rams, 31-28 (M)
1980—Dolphins, 35-14 (LA)   1983—Dolphins, 30-14 (M)
1986—Dolphins, 37-31 (LÁ) OT
1992—Dolphins, 20-10 (M) 1995—Dolphins, 41-22 (StL)
RS: Dolphins lead series, 12-2 1971—Dolphins, 20-14 (LA) 1976—Rams, 31-28 (M) 1980—Dolphins, 35-14 (LA) 1983—Dolphins, 35-14 (LA) 1986—Dolphins, 30-14 (M) 1992—Dolphins, 26-10 (M) 1995—Dolphins, 41-22 (StL) 1998—Dolphins, 14-0 (M) 2001—Rams, 42-310 (StL)
1996—Dulphins, 14-U (W) 2001—Rams, 42-10 (StL) 2004—Dolphins, 31-14 (M) 2018—Dolphins, 16-12 (StL) 2012—Dolphins, 16-14 (M) 2016—Dolphins, 14-10 (LA) 2020—Dolphins, 28-17 (M) (PS pts.—Dolphins, 24-7)
2008—Dolphins, 16-12 (StL) 2012—Dolphins, 17-14 (M)
2016—Dolphins, 14-10 (LA)
2020—Dolphins, 28-17 (M) (RS Pts.—Dolphins 347, Rams 245)
*Franchise in St. Louis from 1995-2015
*L.A. RAMS vs. MINNESOTA RS: Vikings lead series, 22-16-2:
RS: Vikings lead series, 22-16-2; PS: Vikings lead series, 5-2
1961—Rams, 31-17 (LA) Vikings, 42-21 (M)
Vikings, 42-21 (M) 1962—Vikings, 38-14 (LA)
Tie, 24-24 (M) 1963—Rams, 27-24 (LA)
Vikings, 21-13 (M) 1964—Rams, 22-13 (LA)
Vikings, 34-13 (M) 1965—Vikings, 38-35 (LA)
1965—Vikings, 38-35 (LA)   Vikings 24-13 (M)
1966—Vikings, 35-7 (M)
Rams, 21-6 (LA) 1967—Rams, 39-3 (LA)
Vikings, 24-13 (M) 1966—Vikings, 35-7 (M) Rams, 21-6 (LA) 1967—Rams, 39-3 (LA) 1968—Rams, 31-3 (M) 1969—Vikings, 20-13 (LA)
VIKITIQS, 23-20 (IVI)
1970—Vikings 13-3 (M)
1972—Vikings, 45-41 (LA) 1973—Vikings, 10-9 (M) 1974—Rams, 20-17 (LA)
1974—Rams, 20-17 (LA) ***Vikings, 14-10 (M)
1976—Tie, 10-10 (M) OT ***Vikings, 24-13 (M)
10//_Rams 35-3 (LΔ)
****Vikings, 14-7 (LA)
1978—Rams, 34-17 (M)  ****Rams, 34-10 (LA)
1979—Rams, 27-21 (LA) OT 1985—Rams, 13-10 (LA)
1987—Vikings, 21-16 (LA)
1987—Vikings, 21-16 (LA) 1988—****Vikings, 28-17 (M) 1989—Vikings, 23-21 (M) OT 1991—Vikings, 20-14 (M)
1991—Vikings, 20-14 (M)
1992—Vikings, 31-17 (LA) 1998—Vikings, 38-31 (StL) 1999—****Rams, 49-37 (StL) 2000—Rams, 40-29 (StL)
1999—****Rams, 49-37 (StL)
2000—Rams, 40-29 (StL)   2003—Rams, 48-17 (Stl.)
2005—Vikings, 27-13 (M)
2006—Rams, 41-21 (M) 2009—Vikings, 38-10 (StL)
2012—Vikings, 36-22 (StL)
2014—Vikings, 34-0 (3tL) 2015—Vikings, 21-18 (M) OT
2017—Vikings, 24-7 (M) 2018—Rams 38-31 (LA)
2000—Rams, 40-29 (StL) 2003—Rams, 48-17 (StL) 2005—Vikings, 27-13 (M) 2006—Rams, 41-21 (M) 2009—Vikings, 38-10 (StL) 2012—Vikings, 38-22 (StL) 2014—Vikings, 34-6 (StL) 2015—Vikings, 21-18 (M) OT 2017—Vikings, 24-7 (M) 2018—Rams, 38-31 (LA) 2021—Rams, 30-23 (M) (PS Pts.—Vikings, 292, Pams 888)
(RS Pts.—Vikings 922, Rams 888) (PS Pts.—Rams 150, Vikings 150) *Franchise in St. Louis from 1995-2015
*Franchise in St. Louis from 1995-2015
**Conference Championship ***NFC Championship
****NFC Divisional Playoff *****NFC Wild Card Playoff
IVI C VVIIU Caru Flayori

1	*L.A. RAMS vs. NEW ENGLAND
	RS: Patriots lead series, 7-6;
	PS: Patriots lead series, 7-0,
	1074Datriots_20_14 (NE)
	1000 Dame 17.14 (NE)
	1983—Patriots 21-7 (LA)1
	1006 Datriote 20.20 (LA)
	1989—Rams, 24-20 (NE)
	1989—Rams, 24-20 (NE) 1992—Rams, 14-0 (LA) 1998—Rams, 32-18 (StL) 2001—Rams, 24-17 (NE)
	1998—Rams, 32-18 (SIL)
	2004—Patriots, 40-22 (StL) 2008—Patriots, 40-22 (StL) 2008—Patriots, 23-16 (NE) 2012—Patriots, 45-7 (London) 2016—Patriots, 26-10 (NE)
	2008—Patriots, 23-16 (NE)
	2012—Patriots, 45-7 (London)
	2016—Patriots, 26-10 (NE)
	2018—***Patriots, 13-3 (Atlanta)
	2020—Rams, 24-3 (LA)
	(RS Pts.—Patriots 277, Rams 239) (PS Pts.—Patriots 33, Rams 20)
	(PS Pts.—Patriots 33, Rams 20)
	*Franchise in St. Louis from 1995-2015 **Super Bowl XXXVI
	***Super Bowl LIII
	*L.A. RAMS vs. NEW ORLEANS
	RS: Rams lead series, 42-34;
	PS: Series tied 1-1
	1967—Rams, 27-13 (NO)
	1967—Rams, 27-13 (NO) 1969—Rams, 36-17 (LA)
	1970—Rams, 30-17 (NO) Rams, 34-16 (LA)
	Rams, 34-16 (LA)
	1971—Saints, 24-20 (NO)
	Rams, 45-28 (LA) 1972—Rams, 34-14 (LA)
	Saints, 19-16 (NO)
	1973—Rams 29-7 (LA)
	Rams, 24-13 (NO)
	1974—Rams, 24-0 (LA)
	Saints, 20-7 (NO)
	1975—Rams, 38-14 (LA) Rams, 14-7 (NO)
	1976—Rams, 16-10 (NO)
	Rams 33-14 (I A)
	Rams, 33-14 (LA) 1977—Rams, 14-7 (LA)
	Saints, 27-26 (NO)
	1978—Rams, 26-20 (NO)
	Saints, 10-3 (LA)
	1979—Rams, 35-17 (NO)
	Saints, 29-14 (LA) 1980—Rams, 45-31 (LA)
	Rams, 27-7 (NO)
	1981—Saints, 23-17 (NO)
	Saints 21-13 (LA)
	1983—Rams, 30-27 (LA)
	Rams, 26-24 (NO)
	1984—Rams, 28-10 (NO)
	Rams, 34-21 (LA)
	1985—Rams, 28-10 (LA) Saints, 29-3 (NO)
	1986—Saints, 6-0 (NO)
	Rams, 26-13 (LA)
	1987—Saints, 37-10 (NO)
	Saints, 31-14 (LA)
	1988—Rams, 12-10 (NO)
	Saints, 14-10 (LA) 1989—Saints, 40-21 (LA)
	1989—Saints, 40-21 (LA)
	Rams, 20-17 (NO) OT 1990—Saints, 24-20 (LA)
	Saints, 20-17 (NO)
	Saints, 20-17 (NO) 1991—Saints, 24-7 (NO)
	Saints, 24-17 (LA)
	1992—Saints, 13-10 (NO) Saints, 37-14 (LA)
	Saints, 37-14 (LA)
	1993—Saints, 37-6 (LÀ)
	Rams, 23-20 (NO) 1994—Saints, 37-34 (NO)
	Saints, 31-15 (LA)
	1995—Rams, 17-13 (StL)
	Saints, 19-10 (NÓ)
- 1	

Rams, 14-13 (StL) 1997—Rams, 38-24 (StL) Rams, 34-27 (NO) 1998—Saints, 24-17 (StL) Saints, 24-3 (NO) 1999—Rams, 43-12 (StL) Rams, 30-14 (NO) 2000—Saints, 31-24 (StL) Rams, 26-21 (NO) "Saints, 31-28 (NO) 2001—Saints, 34-31 (StL) Rams, 34-21 (NO) 2004—Saints, 28-25 (StL) OT 2005—Rams, 28-17 (StL) 2007—Rams, 37-29 (NO) 2009—Saints, 28-23 (StL) 2010—Saints, 31-21 (StL) 2011—Rams, 31-21 (StL)
Rams, 34-27 (NO) 1998—Saints, 24-17 (StL) Saints, 24-3 (NO) 1999—Rams, 43-12 (StL) Rams, 30-14 (NO) 2000—Saints, 31-24 (StL) Rams, 26-21 (NO) **Saints, 31-28 (NO)
Saints, 24-3 (NO) 1999—Rams, 43-12 (StL) Rams, 30-14 (NO) 2000—Saints, 31-24 (StL) Rams, 26-21 (NO) **Saints, 31-28 (NO)
Saints, 24-3 (NO) 1999—Rams, 43-12 (StL) Rams, 30-14 (NO) 2000—Saints, 31-24 (StL) Rams, 26-21 (NO) **Saints, 31-28 (NO)
Rams, 30-14 (NO) 2000—Saints, 31-24 (StL) Rams, 26-21 (NO) **Saints, 31-28 (NO)
Rams, 30-14 (NO) 2000—Saints, 31-24 (StL) Rams, 26-21 (NO) **Saints, 31-28 (NO)
Rams, 30-14 (NO) 2000—Saints, 31-24 (StL) Rams, 26-21 (NO) **Saints, 31-28 (NO)
^^Saints, 31-28 (NO)
^^Saints, 31-28 (NO)
^^Saints, 31-28 (NO)
^^Saints, 31-28 (NO)
Rams, 34-21 (NO) 2004—Saints, 28-25 (StL) OT 2005—Rams, 28-17 (StL) 2007—Rams, 37-29 (NO) 2009—Saints, 28-23 (StL) 2010—Saints, 31-13 (NO)
Rams, 34-21 (NO) 2004—Saints, 28-25 (Stl.) OT 2005—Rams, 28-17 (Stl.) 2007—Rams, 37-29 (NO) 2009—Saints, 28-23 (Stl.) 2010—Saints, 31-13 (NO)
2004—Saints, 28-25 (St.) OT 2005—Rams, 28-17 (Stl.) 2007—Rams, 37-29 (NO) 2009—Saints, 28-23 (Stl.) 2010—Saints, 31-13 (NO)
2005—Rams, 28-17 (StL) 2007—Rams, 37-29 (NO) 2009—Saints, 28-23 (StL) 2010—Saints, 31-13 (NO)
2007—Rams, 37-29 (NO) 2009—Saints, 28-23 (StL) 2010—Saints, 31-13 (NO)
2009—Saints, 28-23 (StL) 2010—Saints, 21-13 (NO)
2010—Saints, 31-13 (NO)
2010—Saints, 31-13 (NO)
2011 Dame 21 21 (CII.)
ZULI—Rams, 31-21 (SfL)
2013—Rams, 27-16 (StL) 2016—Saints, 49-21 (NO) 2017—Rams, 26-20 (LA) 2018—Saints, 45-35 (NO) ***Rams, 26-23 (NO) OT
2013—Rdilis, 27-10 (StL)
2016—Saints, 49-21 (NO)
201 /—Rams, 26-20 (LA)
2018—Saints, 45-35 (NO)
***Pams 26-23 (NO) OT
2010 Dome 27.0 (LA)
2022—Saints, 27-20 (NO)
(RS Pts.—Rams 1,732, Saints 1,588) (PS Pts.—Rams 54, Saints 54)
(PS Pts —Rams 54 Saints 54)
*Franchica in Ct   Julia from 100E 201E
*Franchise in St. Louis from 1995-2015
**NFC Wild Card Playoff
***NFC Championship *L.A. RAMS vs. N.Y. GIANTS
*I A RAMS VS NIV GIANTS
RS: Rams lead series, 28-16;
PS: Series tied, 1-1
1938—Giants, 28-0 (NY)
1940—Rams 13-0 (NV)
1041 Cianto 40 14 (NIX)
1941—Glafits, 49-14 (NY)
1945—Rams, 21-17 (NY)
1946—Rams, 31-21 (NY)
1947—Rams 34-10 (LA)
1040 Domo F2 27 (NV)
1940—Railis, 32-37 (NT)
1953—Rams, 21-7 (LA)
1954—Rams, 17-16 (NY)
1959—Giants 23-21 (LA)
1041 Cianto 24.14 (NV)
1901—Giants, 24-14 (NY)
1966—Rams, 55-14 (LA)
1968—Rams, 24-21 (LA)
1970—Rams 31-3 (NIV)
1072 Dame 40.4 (LA)
1973—RdIIIS, 40-0 (LA)
1976—Rams, 24-10 (LA)
1978—Rams, 20-17 (NY)
1070 (!!- 20 14 (14)
1979—GIANTS 70-14 (LA)
PS: Series tied, 1-1 1938—Giants, 28-0 (NY) 1940—Rams, 13-0 (NY) 1941—Giants, 49-14 (NY) 1945—Rams, 21-17 (NY) 1946—Rams, 31-21 (NY) 1947—Rams, 34-10 (LA) 1948—Rams, 52-37 (NY) 1953—Rams, 21-7 (LA) 1954—Rams, 17-16 (NY) 1959—Giants, 23-21 (LA) 1961—Giants, 24-14 (NY) 1966—Rams, 55-14 (LA) 1970—Rams, 31-3 (NY) 1970—Rams, 31-3 (NY) 1976—Rams, 24-10 (LA) 1978—Rams, 20-17 (NY) 1979—Giants, 20-14 (LA)
1979—Glants, 20-14 (LA) 1980—Rams, 28-7 (NY)
1979—Giants, 20-14 (LA) 1980—Rams, 28-7 (NY) 1981—Giants, 10-7 (NY)
1979—GIANTS, 20-14 (LA) 1980—Rams, 28-7 (NY) 1981—Giants, 10-7 (NY) 1983—Rams, 16-6 (NY)
1979—Giants, 20-14 (LA) 1980—Rams, 28-7 (NY) 1981—Giants, 10-7 (NY) 1983—Rams, 16-6 (NY) 1984—Rams, 33-12 (LA)
1980—Rams, 28-7 (NY) 1981—Giants, 10-7 (NY) 1983—Rams, 16-6 (NY) 1984—Rams, 33-12 (LA)
1980—Rams, 28-7 (NY) 1981—Giants, 10-7 (NY) 1983—Rams, 16-6 (NY) 1984—Rams, 33-12 (LA) **Giants, 16-13 (LA)
1980—Rams, 28-7 (NY) 1981—Giants, 10-7 (NY) 1983—Rams, 16-6 (NY) 1984—Rams, 33-12 (LA) **Giants, 16-13 (LA)
1980—Rams, 28-7 (NY) 1981—Giants, 10-7 (NY) 1983—Rams, 16-6 (NY) 1984—Rams, 33-12 (LA) **Giants, 16-13 (LA)
1980—Rams, 28-7 (NY) 1981—Giants, 10-7 (NY) 1983—Rams, 16-6 (NY) 1984—Rams, 33-12 (LA) **Giants, 16-13 (LA) 1985—Giants, 24-19 (NY) 1988—Rams, 45-31 (NY) 1989—Rams, 31-10 (LA)
1980—Rams, 28-7 (NY) 1981—Giants, 10-7 (NY) 1983—Rams, 16-6 (NY) 1984—Rams, 33-12 (LA) ""Giants, 16-13 (LA) 1985—Giants, 24-19 (NY) 1988—Rams, 45-31 (NY) 1989—Rams, 31-10 (LA)
1980—Rams, 28-7 (NY) 1981—Giants, 10-7 (NY) 1983—Rams, 16-6 (NY) 1984—Rams, 33-12 (LA) ""Giants, 16-13 (LA) 1985—Giants, 24-19 (NY) 1988—Rams, 45-31 (NY) 1989—Rams, 31-10 (LA)
1980—Rams, 28-7 (NY) 1981—Giants, 10-7 (NY) 1983—Rams, 16-6 (NY) 1984—Rams, 33-12 (LA) ""Giants, 16-13 (LA) 1985—Giants, 24-19 (NY) 1988—Rams, 45-31 (NY) 1989—Rams, 31-10 (LA)
1980—Rams, 28-7 (NY) 1981—Giants, 10-7 (NY) 1983—Rams, 16-6 (NY) 1984—Rams, 33-12 (LA) ""Giants, 16-13 (LA) 1985—Giants, 24-19 (NY) 1988—Rams, 45-31 (NY) 1989—Rams, 31-10 (LA)
1980—Rams, 28-7 (NY) 1981—Giants, 10-7 (NY) 1983—Rams, 16-6 (NY) 1984—Rams, 33-12 (LA) ""Giants, 16-13 (LA) 1985—Giants, 24-19 (NY) 1988—Rams, 45-31 (NY) 1989—Rams, 31-10 (LA)
1980—Rams, 28-7 (NY) 1981—Giants, 10-7 (NY) 1983—Rams, 16-6 (NY) 1984—Rams, 33-12 (LA) ""Giants, 16-13 (LA) 1985—Giants, 24-19 (NY) 1988—Rams, 45-31 (NY) 1989—Rams, 31-10 (LA)
1980—Rams, 28-7 (NY) 1981—Giants, 10-7 (NY) 1983—Rams, 16-6 (NY) 1984—Rams, 33-12 (LA) ""Giants, 16-13 (LA) 1985—Giants, 24-19 (NY) 1988—Rams, 45-31 (NY) 1989—Rams, 31-10 (LA)
1980—Rams, 28-7 (NY) 1981—Giants, 10-7 (NY) 1983—Rams, 16-6 (NY) 1984—Rams, 33-12 (LA) ""Giants, 16-13 (LA) 1985—Giants, 24-19 (NY) 1988—Rams, 45-31 (NY) 1989—Rams, 31-10 (LA)
1980—Rams, 28-7 (NY) 1981—Giants, 10-7 (NY) 1983—Rams, 16-6 (NY) 1984—Rams, 33-12 (LA) ""Giants, 16-13 (LA) 1985—Giants, 24-19 (NY) 1988—Rams, 45-31 (NY) 1989—Rams, 31-10 (LA)
1980—Rams, 28-7 (NY) 1981—Giants, 10-7 (NY) 1983—Rams, 16-6 (NY) 1984—Rams, 33-12 (LA) ""Giants, 16-13 (LA) 1985—Giants, 24-19 (NY) 1988—Rams, 45-31 (NY) 1989—Rams, 31-10 (LA)
1980—Rams, 28-7 (NY) 1981—Giants, 10-7 (NY) 1983—Rams, 16-6 (NY) 1984—Rams, 33-12 (LA) ""Giants, 16-13 (LA) 1985—Giants, 24-19 (NY) 1988—Rams, 45-31 (NY) 1989—Rams, 31-10 (LA)
1980—Rams, 28-7 (NY) 1981—Giants, 10-7 (NY) 1983—Rams, 16-6 (NY) 1984—Rams, 33-12 (LA) ""Giants, 16-13 (LA) 1985—Giants, 24-19 (NY) 1988—Rams, 45-31 (NY) 1989—Rams, 31-10 (LA)
1980—Rams, 28-7 (NY) 1981—Giants, 10-7 (NY) 1983—Rams, 16-6 (NY) 1984—Rams, 33-12 (LA) ""Giants, 16-13 (LA) 1985—Giants, 24-19 (NY) 1988—Rams, 45-31 (NY) 1989—Rams, 31-10 (LA)
1980—Rams, 28-7 (NY) 1981—Giants, 10-7 (NY) 1983—Rams, 16-6 (NY) 1984—Rams, 33-12 (LA) **Giants, 16-13 (LA) 1985—Giants, 24-19 (NY) 1988—Rams, 45-31 (NY) 1989—Rams, 31-10 (LA) ***Rams, 19-13 (NY) 1990—Giants, 31-7 (LA) 1991—Rams, 19-13 (NY) 1992—Rams, 38-17 (LA) 1993—Giants, 20-10 (NY) 1994—Rams, 17-10 (LA) 1997—Rams, 13-3 (StL) 1999—Rams, 31-10 (StL) 2000—Rams, 38-24 (NY) 2001—Rams, 15-14 (StL) 2001—Rams, 15-14 (StL)
1980—Rams, 28-7 (NY) 1981—Giants, 10-7 (NY) 1983—Rams, 16-6 (NY) 1984—Rams, 33-12 (LA) "Giants, 16-13 (LA) 1985—Giants, 24-19 (NY) 1988—Rams, 45-31 (NY) 1989—Rams, 31-10 (LA) "**Rams, 19-13 (NY) OT 1990—Giants, 31-7 (LA) 1991—Rams, 19-13 (NY) 1992—Rams, 38-17 (LA) 1993—Giants, 20-10 (NY) 1994—Rams, 17-10 (LA) 1997—Rams, 13-3 (StL) 1999—Rams, 31-10 (StL) 2000—Rams, 38-24 (NY) 2001—Rams, 15-14 (StL) 2002—Giants, 26-21 (StL)
1980—Rams, 28-7 (NY) 1981—Giants, 10-7 (NY) 1983—Rams, 16-6 (NY) 1984—Rams, 33-12 (LA) "Giants, 16-13 (LA) 1985—Giants, 24-19 (NY) 1988—Rams, 45-31 (NY) 1989—Rams, 31-10 (LA) "**Rams, 19-13 (NY) OT 1990—Giants, 31-7 (LA) 1991—Rams, 19-13 (NY) 1992—Rams, 38-17 (LA) 1993—Giants, 20-10 (NY) 1994—Rams, 17-10 (LA) 1997—Rams, 13-3 (StL) 1999—Rams, 31-10 (StL) 2000—Rams, 38-24 (NY) 2001—Rams, 15-14 (StL) 2002—Giants, 26-21 (StL)
1980—Rams, 28-7 (NY) 1981—Giants, 10-7 (NY) 1983—Rams, 16-6 (NY) 1984—Rams, 33-12 (LA) "Giants, 16-13 (LA) 1985—Giants, 24-19 (NY) 1988—Rams, 45-31 (NY) 1989—Rams, 31-10 (LA) "**Rams, 19-13 (NY) OT 1990—Giants, 31-7 (LA) 1991—Rams, 19-13 (NY) 1992—Rams, 38-17 (LA) 1993—Giants, 20-10 (NY) 1994—Rams, 17-10 (LA) 1997—Rams, 13-3 (StL) 1999—Rams, 31-10 (StL) 2000—Rams, 38-24 (NY) 2001—Rams, 15-14 (StL) 2002—Giants, 26-21 (StL)
1980—Rams, 28-7 (NY) 1981—Giants, 10-7 (NY) 1983—Rams, 16-6 (NY) 1984—Rams, 33-12 (LA) "Giants, 16-13 (LA) 1985—Giants, 24-19 (NY) 1988—Rams, 45-31 (NY) 1989—Rams, 31-10 (LA) "**Rams, 19-13 (NY) OT 1990—Giants, 31-7 (LA) 1991—Rams, 19-13 (NY) 1992—Rams, 38-17 (LA) 1993—Giants, 20-10 (NY) 1994—Rams, 17-10 (LA) 1997—Rams, 13-3 (StL) 1999—Rams, 31-10 (StL) 2000—Rams, 38-24 (NY) 2001—Rams, 15-14 (StL) 2002—Giants, 26-21 (StL)
1980—Rams, 28-7 (NY) 1981—Giants, 10-7 (NY) 1983—Rams, 16-6 (NY) 1984—Rams, 33-12 (LA) "Giants, 16-13 (LA) 1985—Giants, 24-19 (NY) 1988—Rams, 45-31 (NY) 1989—Rams, 31-10 (LA) "**Rams, 19-13 (NY) OT 1990—Giants, 31-7 (LA) 1991—Rams, 19-13 (NY) 1992—Rams, 38-17 (LA) 1993—Giants, 20-10 (NY) 1994—Rams, 17-10 (LA) 1997—Rams, 13-3 (StL) 1999—Rams, 31-10 (StL) 2000—Rams, 38-24 (NY) 2001—Rams, 15-14 (StL) 2002—Giants, 26-21 (StL)
1980—Rams, 28-7 (NY) 1981—Giants, 10-7 (NY) 1983—Rams, 16-6 (NY) 1984—Rams, 33-12 (LA) "Giants, 16-13 (LA) 1985—Giants, 24-19 (NY) 1988—Rams, 45-31 (NY) 1989—Rams, 31-10 (LA) "**Rams, 19-13 (NY) OT 1990—Giants, 31-7 (LA) 1991—Rams, 19-13 (NY) 1992—Rams, 38-17 (LA) 1993—Giants, 20-10 (NY) 1994—Rams, 17-10 (LA) 1997—Rams, 13-3 (StL) 1999—Rams, 31-10 (StL) 2000—Rams, 38-24 (NY) 2001—Rams, 15-14 (StL) 2002—Giants, 26-21 (StL)
1980—Rams, 28-7 (NY) 1981—Giants, 10-7 (NY) 1983—Rams, 16-6 (NY) 1984—Rams, 33-12 (LA) **Giants, 16-13 (LA) 1985—Giants, 24-19 (NY) 1988—Rams, 45-31 (NY) 1989—Rams, 31-10 (LA) ***Rams, 19-13 (NY) 1990—Giants, 31-7 (LA) 1991—Rams, 19-13 (NY) 1992—Rams, 38-17 (LA) 1993—Giants, 20-10 (NY) 1994—Rams, 17-10 (LA) 1997—Rams, 13-3 (StL) 1999—Rams, 31-10 (StL) 2000—Rams, 38-24 (NY) 2001—Rams, 15-14 (StL) 2001—Rams, 15-14 (StL)



2020-Rams, 17-9 (LA) 2021—Rams, 38-11 (NY) (RS Pts.—Rams 1,043, Giants 818) (PS Pts.—Rams 32, Giants 29) \*Franchise in St. Louis from 1995-2015 and in Cleveland prior to 1946 \*\*NFC Wild Card Playoff \*\*\*NFC Divisional Playoff L.A. RAMS vs. N.Y. JETS RS: Rams lead series, 10-5 1970-Jets, 31-20 (LA) 1974—Rams, 20-13 (NY) 1980—Rams, 38-13 (LA) 1983—Jets, 27-24 (NY) OT 1986-Rams, 17-3 (NÝ) 1989—Rams, 38-14 (LA) 1992—Rams, 18-10 (LA) 1995-Rams, 23-20 (NY) 1998-Rams, 30-10 (StL) 2001—Rams, 34-14 (NY) 2004—Rams, 32-29 (StL) OT 2008—Jets, 47-3 (NY) 2012—Jets, 27-13 (StL) 2016-Rams, 9-6 (NY) 2020-Jets, 23-20 (LA) (RS Pts.—Rams 339, Jets 287) \*Franchise in St. Louis from 1995-2015 \*L.A. RAMS vs. PHILADELPHIA RS: Eagles lead series, 21-18-1; PS: Rams lead series, 2-1 1937—Rams, 21-3 (P) 1939—Rams, 35-13 (Colorado Springs) 1940—Rams, 21-13 (C) 1940—Rams, 21-13 (C) 1942—Rams, 24-14 (Akron) 1944—Eagles, 26-13 (P) 1945—Eagles, 28-14 (P) 1946—Eagles, 25-14 (LA) 1947—Eagles, 14-7 (P) 1948—Tie, 28-28 (LA) 1949—Eagles, 38-14 (P) \*\*Eagles, 14-0 (LA) 1950—Eagles, 56-20 (P) 1955—Rams, 23-21 (P) 1956-Rams, 27-7 (LA) 1957—Rams, 17-13 (LA) 1959-Eagles, 23-20 (P) 1964—Rams, 20-10 (LA) 1967—Rams, 33-17 (LA) 1969—Rams, 23-17 (P) 1972—Rams, 34-3 (P) 1975—Rams, 42-3 (P) 1977—Rams, 20-0 (LA) 1978—Rams, 16-14 (P 1983—Eagles, 13-9 (P) 1985—Rams, 17-6 (P) 1986—Eagles, 34-20 (P) 1988—Eagles, 30-24 (P) 1989—\*\*\*Rams, 21-7 (P) 1990—Eagles, 27-21 (LA) 1995—Eagles, 20-9 (P) 1998-Eagles, 17-14 (P) 1999—Eagles, 38-31 (P) 2001—Rams, 20-17 (P) OT \*\*\*\*Rams, 29-24 (StL) 2002-Eagles, 10-3 (P) 2004—Rams, 20-7 (StL) 2005—Eagles, 17-16 (StL) 2008—Eagles, 38-3 (P) 2011-Eagles, 31-13 (StL) 2014—Eagles, 31-13 (3tz) 2014—Eagles, 34-28 (P) 2017—Eagles, 43-35 (LA) 2018—Eagles, 30-23 (LA) 2020—Rams, 37-19 (P) (RS Pts.—Rams 829, Eagles 817) (PS Pts.—Rams 50, Eagles 45) \*Franchise in St. Louis from 1995-2015 and in Cleveland prior to 1946

\*\*\*NFC Wild Card Playoff \*\*\*\*NFC Championship
\*L.A. RAMS vs. \*\*PITTSBURGH RS: Rams lead series, 15-9-2; PS: Steelers lead series, 1-0 1938—Rams, 13-7 (New Orleans) 1939—Tie, 14-14 (C) 1941—Rams, 17-14 (Akron) 1947—Rams, 48-7 (P) 1948—Rams, 31-14 (LA) 1949-Tie, 7-7 (P) 1952—Rams, 28-14 (LA) 1955—Rams, 27-26 (LA) 1956—Steelers, 30-13 (P) 1961-Rams, 24-14 (LA) 1964—Rams, 26-14 (P) 1968—Rams, 45-10 (LA) 1971—Rams, 23-14 (P) 1975—Rams, 10-3 (LA) 1978—Rams, 10-7 (LA) 1979—\*\*\*Steelers, 31-19 (Pasadena) 1981—Steelers, 24-0 (P) 1984—Steelers, 24-14 (P) 1987-Rams, 31-21 (LA) 1990-Steelers, 41-10 (P) 1993—Rams, 27-0 (LA) 1996—Steelers, 42-6 (P) 2003-Rams, 33-21 (P 2007—Steelers, 41-24 (StL) 2011—Steelers, 27-0 (P) 2015—Steelers, 12-6 (StL) 2019—Steelers, 17-12 (P) (RS Pts.—Rams 499, Steelers 465) (PS Pts.—Steelers 31, Rams 19) \*Franchise in St. Louis from 1995-2015 and in Cleveland prior to 1946 \*\*Steelers known as Pirates prior to 1940 \*\*\*Super Bowl XIV
\*L.A. RAMS vs. SAN FRANCISCO RS: 49ers lead series, 76-67-3; PS: Series tied, 1-1 1950-Rams, 35-14 (SF Rams, 28-21 (LÁ) 1951-49ers, 44-17 (SF) Rams, 23-16 (LA) -Rams, 35-9 (LÀ) Rams, 34-21 (SF) -49ers, 31-30 (SF) 49ers, 31-27 (LÁ) -Tie, 24-24 (LA) Rams, 42-34 (SF) 1955—Rams, 23-14 (SF) Rams, 27-14 (LA) -49ers, 33-30 (SF) Rams, 30-6 (LA) 1957-49ers, 23-20 (SF) Rams, 37-24 (LA) –Rams, 33-3 (SF) Rams, 56-7 (LA) 1959-49ers, 34-0 (SF) 49ers, 24-16 (LA) –49ers, 13-9 (SF)

Tie, 20-20 (SF) 1969-Rams, 27-21 (SF) Rams, 41-30 (LA) 49ers, 20-6 (LA) Rams, 30-13 (SF) Rams, 20-13 (SF) Rams, 17-6 (LA) Rams, 31-7 (LA) Rams, 26-16 (SF) -Rams, 40-20 (SF) Rams, 31-13 (LÁ) -Rams, 37-14 (LA) Rams, 15-13 (SF) 1975—Rams, 23-14 (SF) 49ers, 24-23 (LÁ) -49ers, 16-0 (LA) Rams, 23-3 (SF) 1977-Rams, 34-14 (LA) Rams, 23-10 (SF) Rams, 27-10 (LA) Rams, 31-28 (SF) -Rams, 27-24 (LA) Rams, 26-20 (SF) Rams, 48-26 (LA) Rams, 31-17 (SF) 49ers, 20-17 (SF) 49ers, 33-31 (LA) 49ers, 30-24 (LA) Rams, 21-20 (SF) 1983—Rams, 10-7 (SF) 49ers, 45-35 (LA) -49ers, 33-0 (LA) 49ers, 19-16 (SF) 49ers, 28-14 (LA) Rams, 27-20 (SF) Rams, 16-13 (LA) 49ers, 24-14 (SF) -49ers, 31-10 (LA) 49ers, 48-0 (SF) -49ers, 24-21 (LA) Rams, 38-16 (SF) 1989-Rams, 13-12 (SF) 49ers, 30-27 (LA) \*\*49ers, 30-3 (SF) 1990—Rams, 28-17 (SF) 49ers, 26-10 (LA) 1991\_ -49ers, 27-10 (SF) 49ers, 33-10 (LA) 49ers, 27-24 (SF) 49ers, 27-10 (LA) 1993—49ers, 40-17 (SF) 49ers, 35-10 (LA) 49ers, 34-19 (LA) 49ers, 31-27 (SF) 49ers, 44-10 (StL) 49ers, 41-13 (SF) 49ers, 34-0 (SF) 49ers, 28-11 (StL) 49ers, 15-12 (StL) 49ers, 30-10 (SF) 49ers, 28-10 (StL) 49ers, 38-19 (SF) Rams, 42-20 (StL) Rams, 23-7 (SF) Rams, 41-24 (StL) Rams, 34-24 (SF) Rams, 30-26 (SF) Rams, 27-14 (StL) 49ers, 37-13 (SF) Rams, 31-20 (StL) Rams, 27-24 (StL) OT 49ers, 30-10 (SF) -Rams, 24-14 (SF) 2004-Rams, 16-6 (StL) 49ers, 28-25 (SF) 49ers, 24-20 (StL) 2006— -49ers, 20-13 (SF)

49ers, 23-7 (LÁ) 1961—49ers, 35-0 (SF)

Rams, 17-7 (LÁ)

49ers, 24-17 (LA)

Rams, 21-17 (SF)

49ers, 30-27 (SF)

-49ers, 27-24 (LA) Rams, 17-7 (SF)

-Rams, 28-14 (SF)

1963—Rams, 28-21 (LA)

1964—Rams, 42-14 (LA) 49ers, 28-7 (SF) 1965—49ers, 45-21 (LA)

1966—Rams, 34-3 (LA) 49ers, 21-13 (SF)

1968-Rams, 24-10 (LA)

Rams, 20-17 (StL)

\*\*NFL Championship



2007—49ers, 17-16 (StL)
Rams, 13-9 (SF) 2008—49ers, 35-16 (SF)
49ers, 17-16 (StL) 2009—49ers, 35-0 (SF) 49ers, 28-6 (StL)
2010—49ers, 23-20 (SF) OT
Rams, 25-17 (StL) 2011—49ers, 26-0 (SF)
49ers, 34-27 (StL) 2012—Tie, 24-24 (SF) OT
Rams, 16-13 (StL) OT 2013—49ers, 35-11 (StL)
49ers, 23-13 (SF) 2014—49ers, 31-17 (StL) Rams, 13-10 (SF) 2015—Rams, 27-6 (StL)
2015—Rams, 27-6 (StL) 49ers 19.16 (SF) OT
49ers, 19-16 (SF) OT 2016—49ers, 28-0 (SF) 49ers, 22-21 (LA)
2017—Rams, 41-39 (SF) 49ers, 34-13 (LA) 2018—Rams, 39-10 (SF)
2018—Rams, 39-10 (SF) Rams, 48-32 (LA)
2019—49ers, 20-7 (LA) 49ers, 34-31 (SF)
2020—49ers, 24-16 (SF)
49ers, 23-20 (LÁ) 2021—49ers, 31-10 (SF) 49ers, 27-24 (LÁ) OT
**Rams, 20-17 (LA) 2022—49ers, 24-9 (SF)
49ers, 31-14 (LA)
(RS Pts.—49ers 3,302, Rams 3,109) (PS Pts.—49ers 47, Rams 23) *Franchise in St. Louis from 1995-2015
**NFC Championship
*L.A. RAMS vs. SEATTLE
RS: Seahawks lead series, 27-22;
PS: Rams lead series, 2-0 1976—Rams, 45-6 (LA) 1979—Rams, 24-0 (Sea) 1985—Rams, 35-24 (Sea) 1988—Rams, 31-10 (LA) 1991—Seahawks, 23-9 (Sea) 1997—Seahawks, 71-9 (StL) 2000—Rams, 37-34 (Sea) 2002—Rams, 37-20 (StL)
1979—Rams 24-0 (Sea)
1985_Rams 35-24 (Sea)
1088 Dame 31-10 (LA)
1001 Cookswife 22.0 (Coo)
1991—SedildWKS, 25-9 (Sed)
1997—Seanawks, 17-9 (StL)
2000—Rams, 37-34 (Sea)
2002—Rams, 37-20 (StL)
Seahawks, 30-10 (Sea)
Seahawks, 30-10 (Sea) 2003—Seahawks, 24-23 (Sea) Rams, 27-22 (StL)
2004—Rams, 33-27 (Sea) OT Rams, 23-12 (StL) **Rams, 27-20 (Sea)
**Pams 27-20 (Sea)
2005—Seahawks, 37-31 (StL)
Soohawke 21 16 (Soo)
Seahawks, 31-16 (Sea) 2006—Seahawks, 30-28 (StL)
2006—Seahawks, 30-28 (StL)
Seahawks, 24-22 (Sea) 2007—Seahawks, 33-6 (Sea)
Seahawks, 24-19 (StL) 2008—Seahawks, 37-13 (Sea) Seahawks, 23-20 (StL)
Seanawks, 23-20 (StL) 2009—Seahawks, 28-0 (Sea) Seahawks, 27-17 (StL)
2010—Rams 20-3 (Stl.)
Seahawks, 16-6 (Sea) 2011—Seahawks, 24-7 (StL)
Seahawks, 30-13 (Sea) 2012—Rams 19-13 (Stl.)
Seahawks, 20-13 (Sea) 2013—Seahawks, 14-9 (StL)
2014—Rams, 28-26 (StL)
Seahawks, 20-6 (Sea) 2015—Rams, 34-31 (StL) OT
Rams, 23-17 (Sea) 2016—Rams, 9-3 (LA)
20.0 Numb, / 0 (L/1)

Rams, 42-7 (S) 2018—Rams, 33-31 (S) Rams, 36-31 (LA) 2019—Seahawks, 30-29 (S) Rams, 28-12 (LA) -Rams, 23-16 (S) Seahawks, 20-9 (LA) \*\*Rams, 30-20 (S) -Rams, 26-17 (S) Rams, 20-10 (LA) -Seahawks, 27-23 (LA) Seahawks, 19-16 (S) OT (RS Pts.—Seahawks 1,047, Rams 1,009) (PS Pts.—Rams 57, Seahawks 40) \*Franchise in St. Louis from 1995-2015 \*\*NFC Wild Card Playoff \*L.A. RAMS vs. TAMPA BAY RS: Rams lead series, 16-10; PS: Rams lead series, 3-0 1977—Rams, 31-0 (LA) 1978—Rams, 26-23 (LA) 1979—Buccaneers, 21-6 (TB) \*\*Rams, 9-0 (TB) 1980—Buccaneers, 10-9 (TB) 1984—Rams, 34-33 (TB) 1985—Rams, 31-27 (TB) 1986—Rams, 26-20 (LA) OT 1987—Rams, 35-3 (LA) 1990—Rams, 35-14 (TB) 1992—Rams, 31-27 (TB) 1994—Buccaneers, 24-14 (TB) 1999--\*\*Rams, 11-6 (StL) 2000—Buccaneers, 38-35 (TB) 2001-Buccaneers, 24-17 (StL) 2002—Buccaneers, 26-14 (TB) 2004—Rams, 28-21 (StL) 2007—Buccaneers, 24-3 (TB) 2010—Buccaneers, 18-17 (TB) 2012—Rams, 28-13 (TB) 2013—Rams, 23-13 (StL) 2014—Rams, 19-17 (TB) 2015—Rams, 31-23 (StL) 2016—Rams, 37-32 (TB) 2019—Buccaneers, 55-40 (LA) 2020-Rams, 27-24 (TB) 2021—Rams, 34-24 (LA) \*\*\*Rams, 30-27 (TB) 2022—Buccaneers, 16-13 (TB) (RS Pts.—Rams 644, Buccaneers 570) (PS Pts.—Rams 50, Buccaneers 33) \*Franchise in St. Louis from 1995-2015 \*\*NFC Championship \*\*\*NFC Divisional Playoff \*L.A. RAMS vs. \*\*TENNESSEE RS: Rams lead series, 7-6; PS: Rams lead series. 1-0 1973—Rams, 31-26 (H) 1978—Rams, 31-26 (H) 1978—Rams, 10-6 (H) 1981—Oilers, 27-20 (LA) 1984—Rams, 27-16 (LA) 1987—Oilers, 20-16 (H) 1990—Rams, 17-13 (LA) 1993—Rams, 28-13 (H) 1999—Titans, 24-21 (T) \*\*\*Rams, 23-16 (Atlanta) 2005—Rams, 31-27 (StL) 2009-Titans, 47-7 (T) 2013-Titans, 28-21 (StL) 2017—Rams, 27-23 (T) 2021—Titans, 28-16 (LA) (RS Pts.—Titans 298, Rams 272) (PS Pts.—Rams 23, Titans 16) \*Franchise in St. Louis from 1995-2015 \*\*Franchise in Houston prior to 1997; known as Oilers prior to 1999 \*\*\*Super Bowl XXXIV \*L.A. RAMS vs. \*\*WASHINGTON RS: Commanders lead series, 24-12-1: PS: Series tied, 2-2

1937—Redskins, 16-7 (C) 1938—Redskins, 37-13 (W) 1941—Redskins, 17-13 (W) 1942—Redskins, 33-14 (W) 1944—Redskins, 14-10 (W) 1945—\*\*\*Rams, 15-14 (C) 1948—Rams, 41-13 (W) 1949—Rams, 53-27 (LA) 1951—Redskins, 31-21 (W) 1962—Redskins, 20-14 (W) 1963—Redskins, 37-14 (LÁ) 1967-Tie, 28-28 (LA) 1969—Rams, 24-13 (W) 1971—Redskins, 38-24 (LA) 1971—REUSKIIS, 38-24 (LA) 1974—Redskins, 23-17 (LA) \*\*\*\*Rams, 19-10 (LA) 1977—Redskins, 17-14 (W) 1981—Redskins, 30-7 (LA) 1983—Redskins, 42-20 (LA) \*\*\*\*Redskins, 51-7 (W) 1986—\*\*\*\*\*Redskins, 19-7 (W) 1987—Rams, 30-26 (W) 1991—Redskins, 27-6 (LA) 1993-Rams, 10-6 (LA) 1994—Redskins, 24-21 (LA) 1995—Redskins, 35-23 (StL) 1996—Redskins, 17-10 (StL) 1997-Rams, 23-20 (W) 2000—Redskins, 33-20 (StL) 2002—Redskins, 20-17 (W) 2005—Redskins, 24-9 (StL) 2006—Rams, 37-31 (StL) ÓT 2008—Rams, 19-17 (W) 2009—Redskins, 9-7 (W) 2010—Rams, 30-16 (StL) 2011—Redskins, 17-10 (StL) 2012—Rams, 31-28 (StL) 2014—Rams, 24-0 (W) 2014—Rallis, 24-10 (W) 2015—Redskins, 24-10 (W) 2017—Redskins, 27-20 (LA) 2020—Rams, 30-10 (W) (RS Pts.—Commanders 94, Rams 48) \*Franchise in St. Louis from 1995-2015 and in Cleveland prior to 1946 \*\*Franchise known as Redskins prior to 2020; known as Washington Football Team prior to 2022 \*\*NFL Championship \*\*\*\*NFC Divisional Playoff \*\*\*\*NFC Wild Card Playoff MIAMI vs. ARIZONA RS: Dolphins lead series, 10-3;

See Arizona vs. Miami MIAMI vs. ATLANTA RS: Dolphins lead series, 9-5; See Atlanta vs. Miami MIAMI vs. BALTIMORE RS: Series tied, 8-8: PS: Ravens lead series, 2-0; See Baltimore vs. Miami MIAMI vs. BUFFALO RS: Dolphins lead series, 61-52-1; PS: Bills lead series, 4-1; See Buffalo vs. Miami MIAMI vs. CAROLINA RS: Dolphins lead series, 5-2; See Carolina vs. Miami MIAMI vs. CHICAGO RS: Dolphins lead series, 10-4; See Chicago vs. Miami MIAMI vs. CINCINNATI RS: Dolphins lead series, 17-8; PS: Dolphins lead series, 1-0; See Cincinnati vs. Miami MIAMI vs. CLEVELAND RS: Dolphins lead series, 10-9;

PS: Dolphins lead series, 2-0:

See Cleveland vs. Miami



Seahawks, 24-3 (S)

2017—Seahawks, 16-10 (LA)



# <del>-(\$)</del>-

# **ALL-TIME TEAM VS. TEAM RESULTS**

MIAMI vs. DALLAS
RS: Series tied, 7-7; PS: Cowboys lead series, 1-0;
See Dallas vs. Miami
MIAMI vs. DENVER RS: Dolphins lead series, 12-6-1;
PS: Broncos lead series, 1-0;
See Denver vs. Miami MIAMI vs. DETROIT
RS: Dolphins lead series, 8-5;
See Detroit vs. Miami
MIAMI vs. GREEN BAY RS: Dolphins lead series, 10-6;
See Green Bay vs. Miami
MIAMI vs. HOUSTON RS: Texans lead series, 8-3;
See Houston vs. Miami
MIAMI vs. INDIANAPOLIS
RS: Dolphins lead series, 46-28; PS: Dolphins lead series, 2-0;
See Indianapolis vs. Miami
MIAMI vs. JACKSONVILLE RS: Series tied, 5-5;
PS: Jaguars lead series, 1-0;
See Jacksonville vs. Miami
MIAMI vs. KANSAS CITY RS: Chiefs lead series, 15-13;
PS: Dolphins lead series, 3-0:
See Kansas City vs. Miami MIAMI vs. LAS VEGAS RS: Series tied, 18-18-1;
RS: Series tied, 18-18-1;
PS: Raiders lead series, 3-1;
See Las Vegas vs. Miami MIAMI vs. L.A. CHARGERS
RS: Dolphins lead series, 17-15;
PS: Series tied, 2-2; See L.A. Chargers vs. Miami
See L.A. Chargers vs. Miami MIAMI vs. L.A. RAMS
RS: Dolphins lead series, 12-2; See L.A. Rams vs. Miami
MIAMI vs. MINNESOTA
RS: Dolphins lead series, 7-6; PS: Dolphins lead series, 1-0
PS: Dolphins lead series, 1-0 1972—Dolphins, 16-14 (Minn) 1973—'Dolphins, 24-7 (Houston) 1976—Vikings, 29-7 (Mia) 1979—Dolphins, 27-12 (Minn) 1982—Dolphins, 22-14 (Mia) 1988—Dolphins, 24-7 (Mia) 1994—Vikings, 38-35 (Minn) 2002—Vikings, 13-7 (Minn) 2002—Vikings, 20-17 (Minn) 2006—Dolphins, 24-20 (Mia)
1973—*Dolphins, 24-7 (Houston)
1976—VIKINGS, 29-7 (IVIIA) 1979—Dolphins 27-12 (Minn)
1982—Dolphins, 22-14 (Mia)
1988—Dolphins, 24-7 (Mia)
2000—Vikings, 33-33 (Minn)
2002—Vikings, 20-17 (Minn)
2006—Dolphins, 24-20 (Mia) 2010—Dolphins, 14-10 (Minn)
2006—Dolphins, 24-20 (Mia) 2010—Dolphins, 14-10 (Minn) 2014—Dolphins, 37-35 (Mia) 2018—Vikings, 41-17 (Min) 2022—Vikings, 24-16 (Mia)
2018—Vikings, 41-17 (Min) 2022—Vikings, 24-16 (Mia)
(RS Pts.—Vikings 277, Dolphins 263)
(RS Pts.—Vikings 277, Dolphins 263) (PS Pts.—Dolphins 24, Vikings 7)
*Super Bowl VIII MIAMI vs. *NEW ENGLAND
RS: Dolphins lead series, 59-53;
PS: Patriots lead series, 2-1 1966—Patriots, 20-14 (M)
1967—Patriots, 41-10 (B)
Dolphins, 41-32 (M)
1968—Dolphins, 34-10 (B) Dolphins, 38-7 (M)
1969—Dolphins, 17-16 (B) Patriots, 38-23 (Tampa)
Patriots, 38-23 (Tampa) 1970—Patriots, 27-14 (B)
Dolphins, 37-20 (M)
1971—Dolphins, 41-3 (M) Patriots, 34-13 (NE)
Patriots, 34-13 (NE) 1972—Dolphins, 52-0 (M)
Dolphins, 37-21 (NE)
1973—Dolphins, 44-23 (M)
Dolphins, 30-14 (NE)

IE#	AIVI RESULTS
1974-	-Patriots, 34-24 (NE)
1975-	Dolphins, 34-27 (M) —Dolphins, 22-14 (NE)
1976-	–Dolphins, 22-14 (NE) Dolphins, 20-7 (M) –Patriots, 30-14 (NE)
1977-	
	Patriots, 14-10 (NE)
1978–	–Patriots, 33-24 (NE) Dolphins, 23-3 (M)
1979-	–Patriots, 28-13 (NE) Dolphins, 39-24 (M)
1980-	-Patriots, 34-0 (NE) Dolphins, 16-13 (M) OT
1981-	–Dolphins, 30-27 (NE) OT Dolphins, 24-14 (M)
1982-	-Patriots, 3-0 (NE)
1983-	**Dolphins, 28-13 (M) -Dolphins, 34-24 (M)
1984-	Patriots, 17-6 (NE) –Dolphins, 28-7 (M)
1985-	Dolphins, 44-24 (NE) -Patriots, 17-13 (NE)
1703	Dolphins, 30-27 (M)
1986-	***Patriots, 31-14 (M) -Patriots, 34-7 (NE)
1987-	Patriots, 34-27 (M) –Patriots, 28-21 (NE)
1988-	Patriots, 24-10 (M) –Patriots, 21-10 (NE)
1989-	Patriots, 6-3 (M) -Dolphins, 24-10 (NE)
1990-	Dolphins, 31-10 (M) –Dolphins, 27-24 (NE)
	Dolphins, 17-10 (M)
1991-	–Dolphins, 20-10 (NE) Dolphins, 30-20 (M) –Dolphins, 38-17 (M)
1992-	Dolphins, 16-13 (NE) OT
1993-	Dolphins, 16-13 (NE) OT  Dolphins, 17-13 (M)  Patriots, 33-27 (NE) OT
1994-	–Dolphins, 39-35 (M) Dolphins, 23-3 (NE)
1995-	–Doipnins, 20-3 (NE)
1996-	Patriots, 34-17 (M) –Dolphins, 24-10 (M)
1997-	Patriots, 42-23 (NÉ) –Patriots, 27-24 (NE)
	Patriots, 14-12 (M) **Patriots, 17-3 (NE)
1998-	–Dolphins, 12-9 (M) OT Patriots, 26-23 (NE)
1999–	-Doidnins, 31-30 (NE)
2000-	Dolphins, 27-17 (M) –Dolphins, 10-3 (M)
2001-	Dolphins, 27-24 (NE) -Dolphins, 30-10 (M)
2002-	Patriots, 20-13 (NÉ) –Dolphins, 26-13 (M) Patriots, 27-24 (NE) OT
2003-	Patriots, 27-24 (NE) OT -Patriots, 19-13 (M) OT
2004-	–Patriots, 19-13 (M) ÖT Patriots, 12-0 (NE) –Patriots, 24-10 (NE)
	Dolphins, 29-28 (M) –Patriots, 23-16 (M)
	Dolphins, 28-26 (NE)
2006-	Dolphins, 21-0 (M)
2007-	–Patriots, 49-28 (M) Patriots, 28-7 (NE)
2008-	–Dolphins, 38-13 (NE)
2009-	Patriots, 48-28 (M) -Patriots, 27-17 (NE) Dolphins, 22-21 (M)
2010-	Dolphins, 22-21 (M) –Patriots, 41-14 (M) Patriots, 38-7 (NE)
2011-	-Patriots, 38-24 (M)
1	Patriots, 27-24 (NE)

2012 Patriots 22.16 (M)	
2012—Patriots, 23-16 (M) Patriots, 28-0 (NE)	
Patriots, 28-0 (NE) 2013—Patriots, 27-17 (NE)	
Dolphins, 24-20 (M) 2014—Dolphins, 33-20 (M) Patriots 41-13 (NE)	
2014—Dolphins, 33-20 (M)	
Patriots, 41-13 (NÉ)	
Patriots, 41-13 (NÉ) 2015—Patriots, 36-7 (NE)	
Doiphins, 20-10 (IVI)	
2016—Patriots, 31-24 (NE)	
Patriots, 35-14 (M) 2017—Patriots, 35-17 (NE)	
2017—Patriots, 35-17 (NE)	
Dolphins, 27-20 (M) 2018—Patriots, 38-7 (NE)	
Dolphins 34-33 (M)	
Dolphins, 34-33 (M) 2019—Patriots, 43-0 (M)	
Dolphins, 27-24 (NE)	
2020—Patriots, 21-11 (NE)	
Dolphins, 22-12 (M) 2021—Dolphins, 17-16 (NE)	
2021—Dolphins, 17-16 (NÉ)	
Dolphins, 33-24 (M)  2022—Dolphins, 20-7 (M)  Patriots, 23-21 (NE)	
2022—Dolphins, 20-7 (M)	
Patriots, 23-21 (NE)	
(RS Pts.—Patriots 2,438, Dolphins 2,3 (PS Pts.—Patriots 61, Dolphins 45)	90)
(PS Pts.—Patriots 61, Dolphins 45)	
*Franchise in Boston prior to 1971	
**AFC First-Round/Wild Card Playoff	
***AFC Championship	
MIAMI vs. NEW ORLEANS RS: Dolphins lead series, 7-6	
1970	
1970—Dolphins, 21-10 (M) 1974—Dolphins, 21-0 (NO) 1980—Dolphins, 21-16 (M)	
1980—Dolphins, 21-16 (M)	
1983—Saints, 17-7 (NO)	
1986—Dolphins, 31-27 (NO)	
1992—Saints, 24-13 (NO)	
1995—Saints, 33-30 (NO)	
1980—Duphins, 21-16 (M) 1983—Saints, 17-7 (NO) 1986—Dolphins, 31-27 (NO) 1992—Saints, 24-13 (NO) 1995—Saints, 33-30 (NO) 1998—Dolphins, 30-10 (M) 2005—Dolphins, 21-6 (Baton Rouge) 2009—Saints, 46-34 (M) 2013—Saints, 38-17 (NO)	
2005—Dolphins, 21-6 (Baton Rouge)	
2009—Saints, 46-34 (M)	
2013—Saints, 38-17 (NO) 2017—Saints, 20-0 (London) 2021—Dolphins, 20-3 (NO)	
2017—Saints, 20-0 (London)	
2021—Dolphins, 20-3 (NO)	
(RS Pts.—Dolphins 266, Saints 250) MIAMI vs. N.Y. GIANTS	
DS: Ciante load series 7.2	
RS: Giants lead series, 7-3 1972—Dolphins, 23-13 (NY) 1990—Giants, 20-3 (NY) 1993—Giants, 19-14 (M) 1996—Giants, 17-7 (M) 2003—Dolphins, 23-10 (NY) 2007—Giants, 13-10 (London)	
1990—Giants 20-3 (NY)	
1993—Giants 19-14 (M)	
1996—Giants, 17-7 (M)	
2003—Dolphins, 23-10 (NY)	
2007—Giants, 13-10 (London)	
2011—Giants, 20-17 (NY)	
2015—Giants, 31-24 (M)	
2007—Giants, 13-10 (London) 2011—Giants, 20-17 (NY) 2015—Giants, 31-24 (M) 2019—Giants, 36-20 (NY) 2021—Dolphins, 20-9 (M)	
2021—Dolphins, 20-9 (M)	
(K3 F15.—Glatils 100. DOIDHHS 101)	
MIAMI vs. N.Y. JETS	
RS: Dolphins lead series, 57-56-1; PS: Dolphins lead series, 1-0	
1966—Jets, 19-14 (M)	
lets 30-13 (NV)	
Jets, 30-13 (NY) 1967—Jets, 29-7 (NY)	
Jets, 33-14 (M)	
Jets, 31-7 (M) 1969—Jets, 34-31 (NY)	
1969—Jets, 34-31 (NY)	
JCI3, Z1-7 (IVI)	
1970—Dolphins, 20-6 (NY)	
Dolphins, 16-10 (M)	
1971—Jets, 14-10 (M)	
Dolphins, 30-14 (NY)	
1972—Dolphins, 27-17 (NY)	
Dolphins, 28-24 (IVI)	
1973—Dolphins, 31-3 (M)	
Dolphins, 24-14 (NY) 1974—Dolphins, 21-17 (M)	
Dolphins, 24-14 (NY) 1974—Dolphins, 21-17 (M) Jets, 17-14 (NY)	
1975—Dolphins, 43-0 (NY)	





# ГЕАМ

	Dolphins, 27-7 (M)
1976-	Dolphins, 27-7 (M)  Dolphins, 16-0 (M)  Dolphins, 27-7 (NY)
1977-	–Dolphins, 21-17 (M) Dolphins, 14-10 (NY)
1978-	–Jets, 33-20 (NY) Jets, 24-13 (M)
1979-	–Jets, 33-27 (ÑÝ) Jets, 27-24 (M)
1980-	–Jets, 17-14 (NY) Jets, 24-17 (M)
1981-	–Tie, 28-28 (M) ÓT Jets, 16-15 (NY)
1982-	-Dolphins, 45-28 (NY) Dolphins, 20-19 (M) *Dolphins, 14-0 (M)
1983-	—Dolphins 32-14 (NY)
1984-	Dolphins, 34-14 (M)  –Dolphins, 31-17 (NY)  Dolphins, 28-17 (M)  –Jets, 23-7 (NY)
1985-	Jets, 23-7 (NY) Dolphins, 21-17 (M)
1986-	–Jets, 51-45 (NY) OT Dolphins, 45-3 (M)
1987-	–Jets, 37-31 (NY) OT Dolphins, 37-28 (M)
1988-	–Jets, 44-30 (M) Jets, 38-34 (NY)
1989-	–Jets, 40-33 (M) Dolphins, 31-23 (NY)
1990-	-Dolphins, 20-16 (M) Dolphins, 17-3 (NY)
1991-	–Jets, 41-23 (NY) Jets, 23-20 (M) OT
1992-	–Jets, 26-14 (NY) Dolphins, 19-17 (M)
1993-	–Jets, 24-14 (M) Jets, 27-10 (NY)
1994-	–Dolphins, 28-14 (M) Dolphins, 28-24 (NY)
1995-	-Dolphins, 52-14 (M) Jets, 17-16 (NY)
1996-	–Dolphins, 36-27 (M) Dolphins, 31-28 (NY) –Dolphins, 31-20 (NY)
1997- 1998-	—Dolphins, 31-20 (NY) —Dolphins, 24-17 (M) —Jets, 20-9 (NY)
1990-	Jets, 20-9 (NY) Jets, 21-16 (M) –Jets, 28-20 (NY)
2000-	Jets, 38-31 (M) –Jets, 40-37 (NY) OT
2001-	Jets, 20-3 (M) –Jets, 21-17 (NY)
2002-	Jets, 24-0 (M) Dolphins, 30-3 (M)
2003-	Jets, 13-10 (NY)  –Dolphins, 21-10 (NY)  Dolphins, 23-21 (M)
2004-	– Jets. 17-9 (M)
2005-	Jets, 41-14 (NY) -Jets, 17-7 (NY)
2006-	Dolphins, 24-20 (M) –Jets, 20-17 (NY)
2007-	Jets, 13-10 (M) –Jets, 31-28 (NY)
2008-	Jets, 40-13 (M) – lets, 20-14 (M)
2009-	Dolphins, 24-17 (NY)
2010-	-Dolphins, 31-27 (M) Dolphins, 30-25 (NY) -Jets, 31-23 (M) Dolphins, 10-6 (NY)
2011-	Joiphins, 10-6 (NY) –Jets, 24-6 (NY) Dolphins, 19-17 (M)
2012-	_ lots 22-20 (M) OT
2013-	Dolphins, 30-9 (NY)  Dolphins, 23-3 (NY)  Lets 20-7 (M)
2014-	Jets, 20-7 (M) -Dolphins, 16-13 (NY)

ALL-TIME TE
Jets, 37-24 (M)
2015—Jets, 27-14 (L0H00H)
Jets, 38-20 (NY) 2016—Dolphins, 27-23 (M)
Dolphins, 34-13 (NY)
2017—Jets, 20-6 (NY)
Dolphins, 31-28 (M) 2018—Dolphins, 20-12 (NY)
Dolphins, 13-6 (M) 2019—Dolphins, 26-18 (M) Jets, 22-21 (NY)
2019—Dolphins, 26-18 (M)
2020—Dolphins, 24-0 (M)
Dolphins, 20-3 (NY)
2021—Dolphins, 24-17 (NY)
Dolphins, 31-24 (M) 2022—Jets, 40-17 (NY)
Dolphins, 11-6 (M)
(RS Pts.—Dolphins 2,481, Jets 2,395) (PS Pts.—Dolphins 14, Jets 0)
*AFC Championship
MIAMI vs. PHILADELPHIA
RS: Dolphins lead series, 9-6 1970—Eagles, 24-17 (P)
1975—Dolphins, 24-16 (M)
1978—Eagles, 17-3 (P)
1975—Dolphins, 24-16 (M) 1978—Eagles, 17-3 (P) 1981—Dolphins, 13-10 (M) 1984—Dolphins, 24-23 (M)
1987—Dolphins, 28-10 (P)
1987—Dolphins, 28-10 (P) 1990—Dolphins, 23-20 (M) OT 1993—Dolphins, 19-14 (P) 1996—Eagles, 35-28 (P)
1993—Dolphins, 19-14 (P) 1996—Fagles 35-28 (P)
1999—Dolphins, 16-13 (M)
1999—Dolphins, 16-13 (M) 2003—Eagles, 34-27 (M) 2007—Eagles, 17-7 (P) 2011—Eagles, 26-10 (M)
2007—Eagles, 17-7 (P) 2011—Eagles, 26-10 (M)
2015—Dolphins, 20-19 (P) 2019—Dolphins, 37-31 (M)
2019—Dolphins, 37-31 (M) (RS Pts.—Eagles 309, Dolphins 296)
MIAMI vs. PITTSBURGH
RS: Steelers lead series, 13-12;
PS: Series tied, 2-2
1971—Dolphins, 24-21 (M) 1972—"Dolphins, 21-17 (P) 1973—Dolphins, 30-26 (M) 1976—Steelers, 14-3 (P) 1979—"Steelers, 34-14 (P)
1973—Dolphins, 30-26 (M)
1979—**Steelers, 34-14 (P)
1980—Steelers, 23-10 (P)
1981—Dolphins, 30-10 (M) 1984—Dolphins, 31-7 (P)
*Dolphins, 45-28 (M)
1985—Dolphins, 24-20 (M) 1987—Dolphins, 35-24 (M)
1987—Dolphins, 35-24 (M) 1988—Steelers 40-24 (P)
1988—Steelers, 40-24 (P) 1989—Steelers, 34-14 (M)
1990—Dolphins, 28-6 (P) 1993—Steelers, 21-20 (M)
1994—Steelers, 21-20 (W) 1994—Steelers, 16-13 (P) OT
1994—Steelers, 16-13 (P) OT 1995—Dolphins, 23-10 (M) 1996—Steelers, 24-17 (M)
1996—Steelers, 24-17 (M) 1998—Dolphins, 21-0 (M) 2004—Steelers, 13-3 (M) 2006—Steelers, 28-17 (P) 2007—Steelers, 30-(P) 2010—Steelers, 30-24 (M) 2010—Steelers, 30-22 (M)
2004—Steelers, 13-3 (M)
2006—Steelers, 28-17 (P)
2007—Steelers, 3-0 (P) 2009—Steelers, 30-24 (M)
2010—Steelers, 23-22 (M) 2013—Dolphins, 34-28 (P) 2016—Dolphins, 30-15 (M)
2013—Dolphins, 34-28 (P)
2016—Dolphins, 30-15 (M) ***Steelers, 30-12 (P)
***Steelers, 30-12 (P) 2019—Steelers, 27-14 (P) 2022—Dolphins, 16-10 (M)
2022—Dolphins, 16-10 (M) (PS Pts — Dolphins 507, Stoolors 472)
(RS Pts.—Dolphins 507, Steelers 473) (PS Pts.—Steelers 109, Dolphins 92)
"AFC Cnampionsnip
**AFC Divisional Playoff ***AFC Wild Card Playoff
MIAMI vs. SAN FRANCISCO
RS: Dolphins lead series, 8-6;
PS: 49ers lead series, 1-0 1973—Dolphins, 21-13 (M)

<b>VS. TEAM RESULT</b>
1980—Dolphins, 17-13 (M)
1983—Dolphins, 20-17 (SF)
1977—Dolphins, 19-15 (SF) 1980—Dolphins, 17-13 (M) 1983—Dolphins, 20-17 (SF) 1984—'49ers, 38-16 (Stanford) 1986—49ers, 31-16 (M) 1992—49ers, 27-3 (SF) 1995—49ers, 44-20 (M) 2001—49ers, 21-0 (SF)
1986—49ers, 31-16 (M)
1995—49ers 44-20 (M)
2001—49ers, 21-0 (SF)
2001—49ers, 21-0 (SF) 2004—Dolphins, 24-17 (SF)
2008—Dolphins, 14-9 (M)
2008—Dolphins, 14-9 (M) 2012—49ers, 27-13 (SF) 2016—Dolphins, 31-24 (M) 2020—Dolphins, 34-17 (SF) 2022—49ers, 33-17 (SF)
2020—Dolphins, 43-17 (SF)
2022—49ers, 33-17 (SF)
(RS Pts.—49ers 308, Dolphins 258) (PS Pts.—49ers 38, Dolphins 16)
*Super Bowl XIX
MIAMI vs. SEATTLE
RS: Dolphins lead series, 8-5;
PS: Dolphins lead series, 2-1
1977—Ďolphins, 31-13 (M) 1979—Dolphins, 19-10 (M) 1983—"Seahawks, 27-20 (M)
1979—Doiphins, 19-10 (M) 1983—*Seahawks 27-20 (M)
1984—*Dolphins, 31-10 (M)
1987—Seahawks, 24-20 (Ś)
1990—Dolphins, 24-17 (M)
1992—DOIPHINS, 19-17 (S) 1006—Soahawks 22-15 (M)
1999—**Dolphins, 20-17 (S)
2000—Dolphins, 23-0 (M)
2001—Dolphins, 24-20 (\$)
2004—Seanawks, 24-17 (S) 2009 Dolphins 21.10 (M)
1983—'Seahawks, 27-20 (M) 1984—'Dolphins, 31-10 (M) 1987—Seahawks, 24-20 (S) 1990—Dolphins, 24-17 (M) 1992—Dolphins, 19-17 (S) 1996—Seahawks, 22-15 (M) 1999—**Dolphins, 20-17 (S) 2000—Dolphins, 23-0 (M) 2001—Dolphins, 24-20 (S) 2004—Seahawks, 24-17 (S) 2008—Dolphins, 21-19 (M) 2012—Dolphins, 24-21 (M) 2016—Seahawks, 12-10 (S)
2016—Seahawks, 12-10 (S)
2016—Seahawks, 12-10 (S) 2020—Seahawks, 31-23 (M)
(RS Pts.—Dolphins 270, Seahawks 230) (PS Pts.—Dolphins 71, Seahawks 54)
*AFC Divisional Playoff
**AFC Wild Card Playoff
MIAMI vs. TAMPA BAY
RS: Buccaneers lead series, 7-5
1970—Doiphins, 23-20 (16) 1982—Buccaneers 23-17 (TB)
1985—Dolphins, 41-38 (M)
RS: Butcarliers lead series, 7-5 1976—Dolphins, 23-20 (TB) 1982—Buccaneers, 23-17 (TB) 1985—Dolphins, 41-38 (M) 1988—Dolphins, 17-14 (TB) 1991—Dolphins, 33-14 (M) 1997—Buccaneers, 31-21 (TB) 2000—Buccaneers, 16-13 (M) 2005—Buccaneers, 27-13 (TB) 2009—Dolphins, 25-23 (M) 2013—Buccaneers, 22-19 (TB)
1991—Dolphins, 33-14 (M)
2000—Buccaneers 16-13 (M)
2005—Buccaneers, 27-13 (TB)
2009—Dolphins, 25-23 (M)
2013—Buccaneers, 22-19 (TB)
2017—Buccaneers, 30-20 (M) 2021—Buccaneers, 45-17 (TR)
2013—Buccaneers, 22-19 (TB) 2017—Buccaneers, 30-20 (M) 2021—Buccaneers, 45-17 (TB) (RS Pts.—Buccaneers 303, Dolphins 259)
2017—Buccaneers, 30-20 (M) 2021—Buccaneers, 45-17 (TB) (RS Pts.—Buccaneers 303, Dolphins 259) MIAMI vs. *TENNESSEE
MIAMI vs. *TENNESSEE RS: Dolphins lead series, 21-17;
(RS Pts.—Buccaneers 303, Dolphins 259) MIAMI vs. *TENNESSEE RS: Dolphins lead series, 21-17; PS: Titans lead series, 1-0
(RS PTS.—Buccaneers 303, Dolphins 259) MIAMI vs. *TENNESSEE RS. Dolphins lead series, 21-17; PS: Titans lead series, 1-0 1966—Dolphins, 20-13 (H)
(RS MS.—Buccaneers 303, Dolpnins 259) MIAMI vs. "TENNESSEE RS: Dolphins lead series, 21-17; PS: Titans lead series, 1-0 1966—Dolphins, 20-13 (H) Dolphins, 29-28 (M) 1967—Oilers. 17-14 (H)
(RS MS.—Buccaneers 303, Dolpnins 259) MIAMI vs. "TENNESSEE RS: Dolphins lead series, 21-17; PS: Titans lead series, 1-0 1966—Dolphins, 20-13 (H) Dolphins, 29-28 (M) 1967—Oilers. 17-14 (H)
(RS MIS.—Buccaneers 303, Dolphins 259) MIAMI vs. "TENNESSE RS: Dolphins lead series, 21-17; PS: Titans lead series, 1-0 1966—Dolphins, 20-13 (H) Dolphins, 29-28 (M) 1967—Oilers, 17-14 (H) Oilers, 17-14 (H) 1968—Oilers, 24-10 (M)
(RS MIS.—Buccaneers 303, Dolphins 259) MIAMI vs. "TENNESSE RS: Dolphins lead series, 21-17; PS: Titans lead series, 1-0 1966—Dolphins, 20-13 (H) Dolphins, 29-28 (M) 1967—Oilers, 17-14 (H) Oilers, 17-14 (H) 1968—Oilers, 24-10 (M)
(RS MS.—Buccaneers 303, Dolphins 259) MIAMI vs. "TENNESSEE RS: Dolphins lead series, 21-17; PS: Titans lead series, 1-0 1966—Dolphins, 20-13 (H) Dolphins, 29-28 (M) 1967—Oilers, 17-14 (H) Oilers, 14-10 (M) 1968—Oilers, 24-10 (M) 1969—Oilers, 22-10 (H) Oilers, 22-10 (H)
(RS MS.—Buccaneers 303, Dolphins 259) MIAMI vs. "TENNESSEE RS: Dolphins lead series, 21-17; PS: Titans lead series, 1-0 1966—Dolphins, 20-13 (H) Dolphins, 29-28 (M) 1967—Oilers, 17-14 (H) Oilers, 14-10 (M) 1968—Oilers, 24-10 (M) 1969—Oilers, 22-10 (H) Oilers, 22-10 (H)
(RS MS.—Buccaneers 303, Dolphins 259) MIAMI vs. "TENNESSEE RS: Dolphins lead series, 21-17; PS: Titans lead series, 1-0 1966—Dolphins, 20-13 (H) Dolphins, 29-28 (M) 1967—Oilers, 17-14 (H) Oilers, 14-10 (M) 1968—Oilers, 24-10 (M) 1969—Oilers, 22-10 (H) Oilers, 22-10 (H)
(RS MS.—Buccaneers 303, Dolphins 259) MIAMI vs. "TENNESSEE RS: Dolphins lead series, 21-17; PS: Titans lead series, 1-0 1966—Dolphins, 20-13 (H) Dolphins, 29-28 (M) 1967—Oilers, 17-14 (H) Oilers, 14-10 (M) 1968—Oilers, 24-10 (M) 1969—Oilers, 22-10 (H) Oilers, 22-10 (H)
(RS MS.—Buccaneers 303, Dolphins 259) MIAMI vs. "TENNESSEE RS: Dolphins lead series, 21-17; PS: Titans lead series, 1-0 1966—Dolphins, 20-13 (H) Dolphins, 29-28 (M) 1967—Oilers, 17-14 (H) Oilers, 14-10 (M) 1968—Oilers, 24-10 (M) 1969—Oilers, 22-10 (H) Oilers, 22-10 (H)
(RS MS.—Buccaneers 303, Dolphins 259) MIAMI vs. "TENNESSEE RS: Dolphins lead series, 21-17; PS: Titans lead series, 1-0 1966—Dolphins, 20-13 (H) Dolphins, 29-28 (M) 1967—Oilers, 17-14 (H) Oilers, 17-14 (H) 0ilers, 14-10 (M) 1968—Oilers, 24-10 (M) Dolphins, 24-7 (H) 1969—Oilers, 22-10 (H) Oilers, 32-7 (M) 1970—Dolphins, 20-10 (H) 1972—Dolphins, 20-10 (H) 1975—Oilers, 20-19 (H) 1978—Oilers, 30-30 (H) 1979—Oilers, 35-30 (H) 1979—Oilers, 35-30 (H)
(RS MS.—Buccaneers 303, Dolphins 259) MIAMI vs. "TENNESSEE RS: Dolphins lead series, 21-17; PS: Titans lead series, 1-0 1966—Dolphins, 20-13 (H) Dolphins, 29-28 (M) 1967—Oilers, 17-14 (H) Oilers, 17-14 (H) 0ilers, 14-10 (M) 1968—Oilers, 24-10 (M) Dolphins, 24-7 (H) 1969—Oilers, 22-10 (H) Oilers, 32-7 (M) 1970—Dolphins, 20-10 (H) 1972—Dolphins, 20-10 (H) 1975—Oilers, 20-19 (H) 1978—Oilers, 30-30 (H) 1979—Oilers, 35-30 (H) 1979—Oilers, 35-30 (H)
(RS MS.—Buccaneers 303, Dolphins 259) MIAMI vs. "TENNESSEE RS: Dolphins lead series, 21-17; PS: Titans lead series, 1-0 1966—Dolphins, 20-13 (H) Dolphins, 29-28 (M) 1967—Oilers, 17-14 (H) Oilers, 17-14 (H) 0ilers, 14-10 (M) 1968—Oilers, 24-10 (M) Dolphins, 24-7 (H) 1969—Oilers, 22-10 (H) Oilers, 32-7 (M) 1970—Dolphins, 20-10 (H) 1972—Dolphins, 20-10 (H) 1975—Oilers, 20-19 (H) 1978—Oilers, 30-30 (H) 1979—Oilers, 35-30 (H) 1979—Oilers, 35-30 (H)
(RS MS.—Buccaneers 303, Dolphins 259) MIAMI vs. "TENNESSEE RS: Dolphins lead series, 21-17; PS: Titans lead series, 1-0 1966—Dolphins, 20-13 (H) Dolphins, 29-28 (M) 1967—Oilers, 17-14 (H) Oilers, 17-14 (H) 0ilers, 14-10 (M) 1968—Oilers, 24-10 (M) Dolphins, 24-7 (H) 1969—Oilers, 22-10 (H) Oilers, 32-7 (M) 1970—Dolphins, 20-10 (H) 1972—Dolphins, 20-10 (H) 1975—Oilers, 20-19 (H) 1978—Oilers, 30-30 (H) 1979—Oilers, 35-30 (H) 1979—Oilers, 35-30 (H)
(RS MS.—Buccaneers 303, Dolphins 259) MIAMI vs. "TENNESSEE RS: Dolphins lead series, 21-17; PS: Titans lead series, 1-0 1966—Dolphins, 20-13 (H) Dolphins, 29-28 (M) 1967—Oilers, 17-14 (H) Oilers, 17-14 (H) 0ilers, 14-10 (M) 1968—Oilers, 24-10 (M) Dolphins, 24-7 (H) 1969—Oilers, 22-10 (H) Oilers, 32-7 (M) 1970—Dolphins, 20-10 (H) 1972—Dolphins, 20-10 (H) 1975—Oilers, 20-19 (H) 1978—Oilers, 30-30 (H) 1979—Oilers, 35-30 (H) 1979—Oilers, 35-30 (H)
(RS MS.—Buccaners 303, Dolphins 259) MIAMI vs. "TENNESSEE RS: Dolphins lead series, 21-17; PS: Titans lead series, 1-0 1966—Dolphins, 20-13 (H) Dolphins, 29-28 (M) 1967—Oilers, 17-14 (H) Oilers, 41-10 (M) Dolphins, 24-10 (M) Dolphins, 24-7 (H) 1969—Oilers, 22-10 (H) Oilers, 32-7 (M) 1970—Dolphins, 20-10 (H) 1972—Dolphins, 34-13 (M) 1975—Oilers, 20-19 (H) 1977—Dolphins, 27-7 (M) 1978—Oilers, 35-30 (H)





1991-Oilers, 17-13 (M) 1992-Dolphins, 19-16 (M) 1996—Dolphins, 23-20 (H) 1997-Dolphins, 16-13 (M) OT 1999-Dolphins, 17-0 (M) 2001—Dolphins, 31-23 (Ť) 2003—Titans, 31-7 (T) 2004—Titans, 17-7 (M) 2005—Dolphins, 24-10 (M) 2006—Dolphins, 13-10 (M) 2009—Titans, 27-24 (T) OT 2010—Dolphins, 29-17 (M) 2012—Titans, 37-3 (M) 2015—Dolphins, 38-10 (T) 2016—Titans, 30-17 (M) 2017—Dolphins, 16-10 (M) 2018—Dolphins, 27-20 (M) 2021—Titans, 34-3 (T) (RS Pts.—Titans 729, Dolphins 713) (PS Pts.—Titans 17, Dolphins 9) \*Franchise in Houston prior to 1997; known as Oilers prior to 1999 \*\*AFC Wild Card Playoff MIAMI vs. \*WASHINGTON RS: Dolphins lead series, 8-5; PS: Series tied, 1-1 1972—\*Dolphins, 14-7 (Los Angeles) 1974—Redskins, 20-17 (W) 1978—Dolphins, 16-0 (W) 1981—Dolphins, 13-10 (M) 1982—\*\*\*Redskins, 27-17 (Pasadena) 1984—Dolphins, 35-17 (W) 1987—Dolphins, 23-21 (M) 1997—Dolphilis, 23-21 (M) 1990—Redskins, 42-20 (W) 1993—Dolphins, 17-10 (M) 1999—Redskins, 21-10 (W) 2003—Dolphins, 24-23 (M) 2007—Redskins, 16-13 (W) OT 2011—Dolphins, 20-9 (M) 2015—Dolphins, 17-10 (W) 2019—Redskins, 17-10 (W) 2019—Redskins, 17-16 (M) (RS Pts.—Dolphins 241, Commanders 216) (PS Pts.—Commanders 34, Dolphins 31) \*Franchise known as Redskins prior to 2020; Washington Football Team prior to 2022 \*\*Super Bowl VII \*\*\*Super Bowl XVII

MINNESOTA vs. ARIZONA

RS: Vikings lead series, 16-12; PS: Vikings lead series, 2-0; See Arizona vs. Minnesota MINNESOTA vs. ATLANTA RS: Vikings lead series, 19-11; PS: Series tied, 1-1; See Atlanta vs. Minnesota MINNESOTA vs. BALTIMORE RS: Ravens lead series, 4-3; See Baltimore vs. Minnesota MINNESOTA vs. BUFFALO RS: Vikings lead series, 9-6; See Buffalo vs. Minnesota MINNESOTA vs. CAROLINA RS: Vikings lead series, 10-6; See Carolina vs. Minnesota MINNESOTA vs. CHICAGO RS: Vikings lead series, 65-56-2; PS: Bears lead series, 1-0; See Chicago vs. Minnesota
MINNESOTA vs. CINCINNATI RS: Series tied, 7-7; See Cincinnati vs. Minnesota MINNESOTA vs. CLEVELAND RS: Vikings lead series, 11-5; PS: Vikings lead series, 1-0;

See Cleveland vs. Minnesota

MINNESOTA vs. DALLAS RS: Cowboys lead series, 15-12; PS: Cowboys lead series, 4-3; See Dallas vs. Minnesota MINNESOTA vs. DENVER RS: Vikings lead series, 8-7; See Denver vs. Minnesota MINNESOTA vs. DETROIT RS: Vikings lead series, 80-41-2; See Detroit vs. Minnesota MINNESOTA vs. GREEN BAY RS: Packers lead series, 64-56-3: PS: Series tied, 1-1; See Green Bay vs. Minnesota MINNESOTA vs. HOUSTON RS: Vikings lead series, 5-0; See Houston vs. Minnesota MINNESOTA vs. INDIANAPOLIS RS: Colts lead series, 17-8-1; PS: Colts lead series, 1-0; See Indianapolis vs. Minnesota MINNESOTA vs. JACKSONVILLE RS: Vikings lead series, 6-1; See Jacksonville vs. Minnesota MINNESOTA vs. KANSAS CITY RS: Chiefs lead series, 7-5 PS: Chiefs lead series, 1-0; See Kansas City vs. Minnesota
MINNESOTA vs. LAS VEGAS RS: Raiders lead series, 9-6; PS: Raiders lead series, 1-0; See Las Vegas vs. Minnesota MINNESOTA vs. L.A. CHARGERS RS: Vikings lead series, 8-6; See L.A. Chargers vs. Minnesota MINNESOTA vs. L.A. RAMS RS: Vikings lead series, 22-16-2; PS: Vikings lead series, 5-2; See L.A. Rams vs. Minnesota MINNESOTA vs. MIAMI RS: Dolphins lead series, 7-6; PS: Dolphins lead series, 1-0; See Miami vs. Minnesota MINNESOTA vs. \*NEW ENGLAND RS: Patriots lead series, 9-5 1970—Vikings, 35-14 (B) 1974—Patriots, 17-14 (M) 1974—Fatilots, 27-23 (NE) 1979—Patriots, 27-23 (NE) 1988—Vikings, 36-6 (M) 1991—Patriots, 26-23 (NE) OT 1994—Patriots, 26-20 (NE) OT 1997—Vikings, 23-18 (M) 2000—Vikings, 21-13 (NE) 2002—Patriots, 24-17 (NE) 2006—Patriots, 31-7 (M) 2010—Patriots, 28-18 (NE) 2014—Patriots, 30-7 (M) 2018—Patriots, 24-10 (NE) 2022-Vikings, 33-26 (M) (RS Pts.—Patriots 310, Vikings 287) Franchise in Boston prior to 1971 MINNESOTA vs. NEW ORLEANS RS: Vikings lead series, 20-12; PS: Vikings lead series, 4-1 1968—Saints, 20-17 (NO) 1970—Vikings, 26-0 (M) 1971—Vikings, 23-10 (NO) 1972—Vikings, 37-6 (M) 1974—Vikings, 29-9 (M) 1975—Vikings, 20-7 (NO) 1975—Vikings, 20-7 (NO) 1976—Vikings, 40-9 (NO) 1978—Saints, 31-24 (NO) 1980—Vikings, 23-20 (NO) 1981—Vikings, 20-10 (M) 1983—Saints, 17-16 (NO) 1985—Saints, 30-23 (M)

1990-Vikings, 32-3 (M) 1991—Saints, 26-0 (NO) 1993—Saints, 17-14 (M) 1994—Vikings, 21-20 (M) 1995—Vikings, 43-24 (M) 1998—Vikings, 31-24 (M) 2000—\*\*Vikings, 34-16 (M) 2001—Saints, 28-15 (NO) 2002—Vikings, 32-31 (NO) 2004—Vikings, 38-31 (NO) 2005—Vikings, 33-16 (M) 2008—Vikings, 33-16 (M) 2008—Vikings, 30-27 (NO) 2009—\*\*\*Saints, 31-28 (NO) OT 2010—Saints, 14-9 (NO) 2011—Saints, 42-20 (M) 2014—Saints, 20-9 (NO) 2017—Vikings, 29-19 (M) \*\*Vikings, 29-24 (M) 2018—Saints, 30-20 (M) 2019—\*Vikings, 26-20 (NO) OT 2020—Saints, 52-33 (NO) 2022—Vikings, 28-25 (London) (RS Pts.—Vikings 813, Saints 638) (PS Pts.—Vikings 161, Saints 101) \*NFC Wild Card Playoff \*\*NFC Divisional Playoff \*\*\*NFC Championship MINNESOTA vs. N.Y. GIANTS RS: Vikings lead series, 17-10; PS: Giants lead series, 3-1 PS: Glants lead series, 3-1 1964—Vikings, 30-21 (NY) 1965—Vikings, 40-14 (M) 1967—Vikings, 27-24 (M) 1969—Giants, 24-23 (NY) 1971—Vikings, 17-10 (NY) 1971—Vikings, 31-7 (New Haven) 1973—Vikings, 31-7 (New Haven) 1976—Vikings, 24-7 (M) 1986—Giants, 22-20 (M) 1989—Giants, 24-14 (NY) 1990—Giants, 23-15 (NY) 1993—\*Giants, 17-10 (NY) 1994—Vikings, 27-10 (NY) 1996—Giants, 15-10 (NY) 1997—\*Vikings, 23-22 (NY) 1999—Vikings, 34-17 (NY) 2000-\*\*Giants, 41-0 (NY) 2001—Vikings, 28-16 (M) 2002—Giants, 27-20 (M) 2003—Giants, 29-17 (M) 2004—Giants, 34-13 (M) 2005—Vikings, 24-21 (NY) 2007—Vikings, 41-17 (NY) 2008—Vikings, 20-19 (M) 2009—Vikings, 44-7 (M) 2009—Vikings, 44-7 (w) 2010—Giants, 21-3 (Detroit) 2013—Giants, 23-7 (NY) 2015—Vikings, 49-17 (M) 2016—Vikings, 24-10 (M) 2019—Vikings, 27-24 (M) "Ciante 31-24 (M) \*Giants, 31-24 (M) (RS Pts.—Vikings 657, Giants 493) (PS Pts.—Giants 111, Vikings 57) \*NFC Wild Card Playoff \*\*NFC Championship MINNESOTÁ vs. N.Ý. JETS RS: Jets lead series, 8-4 RS: Jets lead series, 8-4 1970—Jets, 20-10 (NY) 1975—Vikings, 29-21 (M) 1979—Jets, 14-7 (NY) 1982—Jets, 42-14 (M) 1994—Jets, 31-21 (M) 1997—Jets, 23-21 (NY) 2002—Jets, 20-7 (NY) 2006—Jets, 26-13 (M) 2010—Jets, 29-20 (NY) 2014—Vikings, 30-24 (M) OT 2018—Vikings, 37-17 (NÝ)



1986—Vikings, 33-17 (M) 1987—\*Vikings, 44-10 (NO) 1988—Vikings, 45-3 (M)



2022—Vikings 27-22 (M)
2022—Vikings, 27-22 (M) (RS Pts.—Jets 289, Vikings 236)
MINNESOTA vs. PHILADELPHÍA
RS: Vikings lead series, 15-11;
PS: Eagles lead series, 4-0
1962—Vikings, 31-21 (M)
1963—VIKINGS, 34-13 (P)
1906—VIKINGS, 24-17 (P) 1071 Vikings, 12 0 (D)
1971—VININGS, 13-0 (F) 1973—Vikings 28-21 (M)
1962—Vikings, 31-21 (M) 1963—Vikings, 34-13 (P) 1968—Vikings, 24-17 (P) 1971—Vikings, 13-0 (P) 1973—Vikings, 28-21 (M) 1976—Vikings, 28-21 (M) 1980—Fanles 42-7 (M)
1978—Vikings, 28-27 (M)
1980—Eagles, 42-7 (M)
*Eagles, 31-16 (P)
1981—Vikings, 35-23 (M) 1984—Eagles, 19-17 (P) 1985—Vikings, 28-23 (P)
1984—Eagles, 19-17 (P)
1985—VIKINGS, 28-23 (P)
Eagles, 37-35 (M)  1988—Vikings, 23-21 (M)  1989—Eagles, 10-9 (P)  1990—Eagles, 32-24 (P)  1992—Eagles, 28-17 (P)  1997—Vikings, 28-19 (M)  2001—Eagles, 48-17 (P)  2004—Eagles, 27-16 (P)  *Fagles, 27-14 (P)
1989—Fanles 10-9 (P)
1990—Fagles, 32-24 (P)
1992—Eagles, 28-17 (P)
1997—Vikings, 28-19 (M)
2001—Eagles, 48-17 (P)
2004—Eagles, 27-16 (P)
Lagies, 27-14 (1)
2007—Eagles, 23-16 (M) 2008—**Eagles, 26-14 (M)
2008—"Eagles, 26-14 (M)
2010—Vikings, 24-14 (P) 2013—Vikings, 24-14 (P) 2016—Eagles, 21-10 (P) 2017—***Eagles, 38-7 (P) 2018—Vikings, 23-21 (P) 2019—Vikings, 23-20 (M)
2015—Vikings, 40-30 (W) 2016—Fadles 21-10 (P)
2017—***Fagles 38-7 (P)
2018—Vikings, 23-21 (P)
2019—Vikings, 38-20 (M)
2019—Vikings, 38-20 (M) 2022—Eagles, 24-7 (P)
(RS Pts.—Vikings 611, Eagles 593) (PS Pts.—Eagles 122, Vikings 51)
(PS Pts.—Eagles 122, Vikings 51)
*NFC Divisional Playoff
**NFC Wild Card Playoff ***NFC Championship
MINNESOTA vs. PITTSBURGH
RS: Vikings lead series, 10-8;
PS: Steelers lead series 1-0
1962—Steelers, 39-31 (P)
1964—Vikings, 30-10 (M)
1964—Vikings, 30-10 (M) 1967—Vikings, 41-27 (P)
1964—Vikings, 30-10 (M) 1967—Vikings, 41-27 (P) 1969—Vikings, 52-14 (M)
1964—Vikings, 30-10 (M) 1967—Vikings, 41-27 (P) 1969—Vikings, 52-14 (M) 1972—Steelers, 23-10 (P)
1962—Steelers, 39-31 (P) 1964—Vikings, 30-10 (M) 1967—Vikings, 41-27 (P) 1969—Vikings, 52-14 (M) 1972—Steelers, 23-10 (P) 1974—'Steelers, 16-6 (New Orleans)
1964—Vikings, 30-10 (M) 1967—Vikings, 41-27 (P) 1969—Vikings, 52-14 (M) 1972—Steelers, 23-10 (P) 1974—"Steelers, 16-6 (New Orleans) 1976—Vikings, 17-6 (M)
1964—Vikings, 30-10 (M) 1967—Vikings, 41-27 (P) 1969—Vikings, 52-14 (M) 1972—Steelers, 23-10 (P) 1974—"Steelers, 16-6 (New Orleans) 1976—Vikings, 17-6 (M) 1980—Steelers, 23-17 (M) 1983—Vikings, 17-14 (P)
1964—Vikings, 30-10 (M) 1967—Vikings, 41-27 (P) 1969—Vikings, 52-14 (M) 1972—Steelers, 23-10 (P) 1974—'Steelers, 16-6 (New Orleans) 1976—Vikings, 17-6 (M) 1980—Steelers, 23-17 (M) 1983—Vikings, 17-14 (P) 1986—Vikings, 31-7 (M)
1964—Vikings, 30-10 (M) 1967—Vikings, 41-27 (P) 1969—Vikings, 52-14 (M) 1972—Steelers, 23-10 (P) 1974—'Steelers, 16-6 (New Orleans) 1976—Vikings, 17-6 (M) 1980—Steelers, 23-17 (M) 1983—Vikings, 17-14 (P) 1986—Vikings, 31-7 (M) 1989—Steelers, 27-14 (P)
1964—Vikings, 30-10 (M) 1967—Vikings, 41-27 (P) 1969—Vikings, 52-14 (M) 1972—Steelers, 23-10 (P) 1974—'Steelers, 16-6 (New Orleans) 1976—Vikings, 17-6 (M) 1980—Steelers, 23-17 (M) 1983—Vikings, 17-14 (P) 1986—Vikings, 31-7 (M) 1989—Steelers, 27-14 (P) 1992—Vikings, 6-3 (P)
1964—Vikings, 30-10 (M) 1967—Vikings, 41-27 (P) 1969—Vikings, 52-14 (M) 1972—Steelers, 23-10 (P) 1974—"Steelers, 16-6 (New Orleans) 1976—Vikings, 17-6 (M) 1980—Steelers, 23-17 (M) 1983—Vikings, 17-14 (P) 1986—Vikings, 31-7 (M) 1989—Steelers, 27-14 (P) 1992—Vikings, 6-3 (P) 1995—Vikings, 44-24 (P)
1770 - Vikings, 17-0 (W) 1980 - Steelers, 23-17 (M) 1983 - Vikings, 17-14 (P) 1986 - Vikings, 31-7 (M) 1989 - Steelers, 27-14 (P) 1992 - Vikings, 6-3 (P) 1995 - Vikings, 4-24 (P) 2001 - Steelers, 21-16 (P)
1770 - Vikings, 17-0 (W) 1980 - Steelers, 23-17 (M) 1983 - Vikings, 17-14 (P) 1986 - Vikings, 31-7 (M) 1989 - Steelers, 27-14 (P) 1992 - Vikings, 6-3 (P) 1995 - Vikings, 4-24 (P) 2001 - Steelers, 21-16 (P)
1770 - Vikings, 17-0 (W) 1980 - Steelers, 23-17 (M) 1983 - Vikings, 17-14 (P) 1986 - Vikings, 31-7 (M) 1989 - Steelers, 27-14 (P) 1992 - Vikings, 6-3 (P) 1995 - Vikings, 4-24 (P) 2001 - Steelers, 21-16 (P)
1770—Vikings, 17-0 (W) 1980—Steelers, 23-17 (M) 1983—Vikings, 17-14 (P) 1986—Vikings, 31-7 (M) 1989—Steelers, 27-14 (P) 1992—Vikings, 6-3 (P) 1995—Vikings, 4-24 (P) 2001—Steelers 21-16 (P)
1770—Vikings, 17-0 kW) 1980—Steelers, 23-17 (M) 1983—Vikings, 17-14 (P) 1986—Vikings, 31-7 (M) 1989—Steelers, 27-14 (P) 1992—Vikings, 6-3 (P) 1995—Vikings, 44-24 (P) 2001—Steelers, 21-16 (P) 2005—Steelers, 18-3 (M) 2009—Steelers, 27-17 (P) 2013—Vikings, 34-27 (London) 2017—Steelers, 26-9 (P)
1770-Vikings, 17-0 kW) 1980-Steelers, 23-17 (M) 1983-Vikings, 17-14 (P) 1986-Vikings, 31-7 (M) 1989-Steelers, 27-14 (P) 1992-Vikings, 6-3 (P) 1995-Vikings, 6-3 (P) 1995-Vikings, 44-24 (P) 2001-Steelers, 21-16 (P) 2005-Steelers, 18-3 (M) 2009-Steelers, 27-17 (P) 2013-Vikings, 34-27 (London) 2017-Steelers, 26-9 (P) 2021-Vikings, 36-28 (M)
1770-Vikings, 17-0 kW) 1980-Steelers, 23-17 (M) 1983-Vikings, 17-14 (P) 1986-Vikings, 31-7 (M) 1989-Steelers, 27-14 (P) 1992-Vikings, 6-3 (P) 1995-Vikings, 6-3 (P) 1995-Vikings, 44-24 (P) 2001-Steelers, 21-16 (P) 2005-Steelers, 18-3 (M) 2009-Steelers, 27-17 (P) 2013-Vikings, 34-27 (London) 2017-Steelers, 26-9 (P) 2021-Vikings, 36-28 (M)
1970—Vikings, 17-0 kW) 1980—Steelers, 23-17 (M) 1983—Vikings, 17-14 (P) 1986—Vikings, 31-7 (M) 1989—Steelers, 27-14 (P) 1992—Vikings, 6-3 (P) 1995—Vikings, 6-3 (P) 2001—Steelers, 21-16 (P) 2005—Steelers, 18-3 (M) 2009—Steelers, 27-17 (P) 2013—Vikings, 34-27 (London) 2017—Steelers, 26-9 (P) 2021—Vikings, 36-28 (M) (RS Pts.—Vikings 425, Steelers 364 (PS Pts.—Steelers 16, Vikings 6) *Super Bowl IX
1970—Vikings, 17-0 kW) 1980—Steelers, 23-17 (M) 1983—Vikings, 17-14 (P) 1986—Vikings, 31-7 (M) 1989—Steelers, 27-14 (P) 1992—Vikings, 6-3 (P) 1995—Vikings, 6-3 (P) 2001—Steelers, 21-16 (P) 2005—Steelers, 18-3 (M) 2009—Steelers, 18-3 (M) 2009—Steelers, 27-17 (P) 2013—Vikings, 34-27 (London) 2017—Steelers, 26-9 (P) 2021—Vikings, 36-28 (M) (RS Pts.—Vikings 425, Steelers 364 (PS Pts.—Steelers 16, Vikings 6) *Super Bowl IX* MINNESOTA vs. SAN FRANCISCO
1970—Vikings, 17-0 kW) 1980—Steelers, 23-17 (M) 1983—Vikings, 17-14 (P) 1986—Vikings, 31-7 (M) 1989—Steelers, 27-14 (P) 1992—Vikings, 6-3 (P) 1995—Vikings, 44-24 (P) 2001—Steelers, 21-16 (P) 2005—Steelers, 18-3 (M) 2009—Steelers, 27-17 (P) 2013—Vikings, 34-27 (London) 2017—Steelers, 26-9 (P) 2021—Vikings, 36-28 (M) (RS PIs.—Vikings 425, Steelers 364 (PS PIs.—Steelers 16, Vikings 6) *Super Bowl IX* MINNESOTA vs. SAN FRANCISCO RS: Vikings lead series, 22-20-1;
1980—Steelers, 23-17 (M) 1983—Vikings, 17-14 (P) 1986—Vikings, 31-7 (M) 1988—Vikings, 31-7 (M) 1989—Steelers, 27-14 (P) 1992—Vikings, 6-3 (P) 1995—Vikings, 44-24 (P) 2001—Steelers, 21-16 (P) 2005—Steelers, 18-3 (M) 2009—Steelers, 27-17 (P) 2013—Vikings, 34-27 (London) 2017—Steelers, 26-9 (P) 2021—Vikings, 36-28 (M) (RS Pts.—Vikings 425, Steelers 364 (PS Pts.—Steelers 16, Vikings 6) *Super Bowl IX MINNESOTA vs. SAN FRANCISCO RS: Vikings lead series, 22-20-1; PS: 49ers lead series, 5-1
1970—Vikings, 17-0 kW) 1980—Steelers, 23-17 (M) 1983—Vikings, 17-14 (P) 1986—Vikings, 31-7 (M) 1989—Steelers, 27-14 (P) 1992—Vikings, 6-3 (P) 1995—Vikings, 6-3 (P) 2001—Steelers, 21-16 (P) 2005—Steelers, 18-3 (M) 2009—Steelers, 28-17 (P) 2013—Vikings, 34-27 (London) 2017—Steelers, 26-9 (P) 2021—Vikings, 36-28 (M) (RS Pts.—Vikings 425, Steelers 364 (PS Pts.—Vikings 425, Steelers 364 (PS Pts.—Steelers 16, Vikings 6) *Super Bowl IX MINNESOTA vs. SAN FRANCISCO RS: Vikings lead series, 22-20-1; PS: 49ers lead series, 5-1 1961—49ers, 38-24 (M)
1980—Steelers, 23-17 (M) 1983—Vikings, 17-14 (P) 1986—Vikings, 31-7 (M) 1989—Steelers, 27-14 (P) 1992—Vikings, 6-3 (P) 1995—Vikings, 4-24 (P) 2001—Steelers, 27-16 (P) 2005—Steelers, 18-3 (M) 2009—Steelers, 27-17 (P) 2013—Vikings, 34-27 (London) 2017—Steelers, 26-9 (P) 2021—Vikings, 36-28 (M) 207—Vikings, 36-28 (M) 85 PIS.—Vikings 425, Steelers 364 (PS PIS.—Steelers 16, Vikings 6) *Super Bowl IX* MINNESOTA vs. SAN FRANCISCO RS: Vikings lead series, 5-1 1961—49ers, 38-24 (M) 49ers, 38-28 (SF)
1980—Steelers, 23-17 (M) 1983—Vikings, 17-14 (P) 1986—Vikings, 31-7 (M) 1989—Vikings, 31-7 (M) 1989—Steelers, 27-14 (P) 1992—Vikings, 6-3 (P) 1995—Vikings, 44-24 (P) 2001—Steelers, 21-16 (P) 2005—Steelers, 18-3 (M) 2009—Steelers, 27-17 (P) 2013—Vikings, 34-27 (London) 2017—Steelers, 26-9 (P) 2021—Vikings, 36-28 (M) (RS Pts.—Vikings, 36-28 (M) (RS Pts.—Vikings, 36-28 (M) (RS Pts.—Steelers 16, Vikings 6) "Super Bowl IX MINNESOTA vs. SAN FRANCISCO RS: Vikings lead series, 22-20-1; PS: 49ers lead series, 5-1 1961—49ers, 38-24 (M) 49ers, 38-24 (M) 49ers, 38-28 (SF) 1962—49ers, 21-7 (SF)
1970—Vikings, 17-0 kW) 1983—Vikings, 17-1 k(P) 1986—Vikings, 31-7 (M) 1988—Vikings, 31-7 (M) 1989—Steelers, 27-14 (P) 1992—Vikings, 6-3 (P) 1995—Vikings, 6-3 (P) 1995—Vikings, 44-24 (P) 2001—Steelers, 21-16 (P) 2005—Steelers, 18-3 (M) 2009—Steelers, 21-17 (P) 2013—Vikings, 34-27 (London) 2017—Steelers, 26-9 (P) 2021—Vikings, 36-28 (M) (RS Pts.—Vikings 425, Steelers 364 (PS Pts.—Steelers 16, Vikings 6) "Super Bowl IX MINNESOTA vs. SAN FRANCISCO RS: Vikings lead series, 22-20-1; PS: 49ers lead series, 5-1 1961—49ers, 38-24 (M) 49ers, 38-28 (SF) 1962—49ers, 21-7 (SF) 49ers, 35-12 (M)
1980—Steelers, 23-17 (M) 1983—Vikings, 17-14 (P) 1986—Vikings, 31-7 (M) 1989—Steelers, 27-14 (P) 1992—Vikings, 6-3 (P) 1995—Vikings, 6-3 (P) 1995—Vikings, 44-24 (P) 2001—Steelers, 27-16 (P) 2001—Steelers, 18-3 (M) 2009—Steelers, 18-3 (M) 2009—Steelers, 27-17 (P) 2013—Vikings, 34-27 (London) 2017—Steelers, 26-9 (P) 2021—Vikings, 36-28 (M) (RS PIs.—Vikings 425, Steelers 364 (PS PIs.—Steelers 16, Vikings 6) *Super Bowl IX MINNESOTA vs. SAN FRANCISCO RS: Vikings lead series, 5-1 1961—49ers, 38-24 (M) 49ers, 38-28 (SF) 1962—49ers, 21-7 (SF) 49ers, 35-12 (M) 1963—Vikings, 24-20 (SF)
1970—Vikings, 17-0 kW) 1980—Steelers, 23-17 (M) 1983—Vikings, 17-14 (P) 1986—Vikings, 31-7 (M) 1989—Steelers, 27-14 (P) 1992—Vikings, 6-3 (P) 1995—Vikings, 6-3 (P) 1995—Vikings, 44-24 (P) 2001—Steelers, 21-16 (P) 2005—Steelers, 18-3 (M) 2009—Steelers, 28-17 (P) 2013—Vikings, 34-27 (London) 2017—Steelers, 26-9 (P) 2021—Vikings, 36-28 (M) (RS Pts.—Vikings, 425, Steelers 364 (PS Pts.—Steelers 16, Vikings 6) "Super Bowl IX MINNESOTA vs. SAN FRANCISCO RS: Vikings lead series, 22-20-1; PS: 49ers lead series, 5-1 1961—49ers, 38-24 (M) 49ers, 38-24 (M) 49ers, 38-24 (M) 49ers, 38-24 (M) 1962—49ers, 21-7 (SF) 49ers, 35-12 (M) 1963—Vikings, 24-20 (SF) Vikings, 42-10 (SF) Vikings, 45-14 (M) 1964—Vikings, 27-22 (SF)
1980—Steelers, 23-17 (M) 1983—Vikings, 17-14 (P) 1986—Vikings, 31-7 (M) 1988—Vikings, 31-7 (M) 1998—Steelers, 27-14 (P) 1992—Vikings, 6-3 (P) 1995—Vikings, 6-3 (P) 1995—Vikings, 6-3 (P) 1995—Vikings, 48-24 (P) 2001—Steelers, 21-16 (P) 2001—Steelers, 21-16 (P) 2001—Vikings, 34-27 (London) 2013—Vikings, 34-27 (London) 2017—Steelers, 26-9 (P) 2021—Vikings, 36-28 (M) (RS PIs.—Vikings 425, Steelers 364 (PS PIs.—Steelers 16, Vikings 6) *Super Bowl IX MINNESOTA vs. SAN FRANCISCO RS: Vikings lead series, 5-1 1961—49ers, 38-24 (M) 49ers, 38-28 (F) 1962—49ers, 21-7 (SF) 49ers, 35-12 (M) 1963—Vikings, 24-20 (SF) Vikings, 45-14 (M) 1964—Vikings, 27-22 (SF) Vikings, 27-27 (M)
1980—Steelers, 23-17 (M) 1983—Vikings, 17-14 (P) 1986—Vikings, 31-7 (M) 1989—Vikings, 31-7 (M) 1999—Vikings, 6-3 (P) 1992—Vikings, 4-24 (P) 2001—Steelers, 27-14 (P) 2005—Steelers, 18-3 (M) 2009—Steelers, 21-16 (P) 2001—Vikings, 34-27 (London) 2017—Vikings, 34-27 (London) 2017—Vikings, 36-28 (M) (RS Pts.—Vikings, 36-28 (M) (RS Pts.—Vikings, 36-28 (M) (RS Pts.—Steelers 16, Vikings 6) "Super Bowl IX MINNESOTA vs. SAN FRANCISCO RS: Vikings lead series, 22-20-1; PS: 49ers lead series, 5-1 1961—49ers, 38-24 (M) 49ers, 38-24 (M) 49ers, 38-28 (SF) 1962—49ers, 21-7 (SF) 49ers, 35-12 (M) 1963—Vikings, 24-20 (SF) Vikings, 45-14 (M) 1964—Vikings, 27-22 (SF) Vikings, 27-27 (M)
1980—Steelers, 23-17 (M) 1983—Vikings, 17-14 (P) 1986—Vikings, 31-7 (M) 1988—Vikings, 31-7 (M) 1998—Steelers, 27-14 (P) 1992—Vikings, 6-3 (P) 1995—Vikings, 6-3 (P) 1995—Vikings, 6-3 (P) 1995—Vikings, 48-24 (P) 2001—Steelers, 21-16 (P) 2001—Steelers, 21-16 (P) 2001—Vikings, 34-27 (London) 2013—Vikings, 34-27 (London) 2017—Steelers, 26-9 (P) 2021—Vikings, 36-28 (M) (RS PIs.—Vikings 425, Steelers 364 (PS PIs.—Steelers 16, Vikings 6) *Super Bowl IX MINNESOTA vs. SAN FRANCISCO RS: Vikings lead series, 5-1 1961—49ers, 38-24 (M) 49ers, 38-28 (F) 1962—49ers, 21-7 (SF) 49ers, 35-12 (M) 1963—Vikings, 24-20 (SF) Vikings, 45-14 (M) 1964—Vikings, 27-22 (SF) Vikings, 27-27 (M)

Vikings, 28-3 (M) -49ers, 27-21 (M) 1968—Vikings, 30-20 (SF) 1969—Vikings, 30-20 (31 1969—Vikings, 10-7 (M) 1970—\*49ers, 17-14 (M) 1971—49ers, 13-9 (M) 1972—49ers, 20-17 (SF) 19/2—496rs, 20-1 / (SF) 1973—Vikings, 17-13 (SF) 1975—Vikings, 27-17 (M) 1976—49ers, 20-16 (SF) 1977—Vikings, 28-27 (M) 1979—Vikings, 28-22 (M) 1983—49ers, 48-17 (M) 1984—49ers, 51-7 (SF) 1985—Vikings, 28-21 (M) 1986—Vikings, 27-24 (SF) OT 1987—\*Vikings, 36-24 (SF) 1988—49ers, 24-21 (SF) \*49ers, 34-9 (SF) 1989-\*49ers, 41-13 (SF) 1990-49ers, 20-17 (M) 1991—Vikings, 17-14 (M) 1992—49ers, 20-17 (M) 1993-49ers, 38-19 (SF) 1994—Vikings, 21-14 (M) 1995—49ers, 37-30 (SF) 1997—49ers, 28-17 (SF) \*49ers, 38-22 (SF) 1999—Vikings, 40-16 (M) 2003—Vikings, 35-7 (M) 2006—49ers, 9-3 (SF) 2007—Vikings, 27-7 (SF) 2009—Vikings, 27-24 (M) 2012—Vikings, 24-13 (M) 2015-49ers, 20-3 (SF) 2018—Vikings, 24-16 (M) 2019—\*49ers, 27-10 (SF) 2021-49ers, 34-26 (SF) (RS Pts.—49ers 975, Vikings 955) (PS Pts.—49ers 181, Vikings 104) \*NFC Divisional Playoff MINNESOTA vs. SÉATTLE RS: Seahawks lead series, 12-6; PS: Seahawks lead series, 1-0 1976-Vikings, 27-21 (M) 1978—Seahawks, 29-28 (S) 1984—Seahawks, 20-12 (M) 1987—Seahawks, 28-17 (S) 1990—Vikings, 24-21 (S) 1996—Seahawks, 42-23 (S) 2002—Seahawks, 42-23 (S) 2003—Vikings, 34-7 (M) 2004—Seahawks, 27-23 (M) 2006—Vikings, 31-13 (S) 2009—Vikings, 35-9 (M) 2012—Seahawks, 30-20 (S) 2013—Seahawks, 41-20 (S) 2015—Seahawks, 38-7 (M) \*Seahawks, 10-9 (M) 2018-Seahawks, 21-7 (S) 2019—Seahawks, 37-30 (S) 2020—Seahawks, 27-26 (S) 2021—Vikings, 30-17 (M) (RS Pts.—Seahawks 476, Vikings 417) (PS Pts.—Seahawks 10, Vikings 9) \*NFC Wild Card Playoff MINNESOTA vs. TÁMPA BAY RS: Vikings lead series, 33-23 1977—Vikings, 9-3 (TB) 1978—Buccaneers, 16-10 (M) Vikings, 24-7 (TB) 1979—Buccaneers, 12-10 (M) Vikings, 23-22 (TB) -Vikings, 38-30 (M) Vikings, 21-10 (TB) -Buccaneers, 21-13 (TB) Vikings, 25-10 (M) 1982—Vikings, 17-10 (M) 1983—Vikings, 19-16 (TB) OT

Buccaneers, 17-12 (M) -Buccaneers, 35-31 (TB) Vikings, 27-24 (M) -Vikings, 31-16 (TB) Vikings, 31-10 (TB) Vikings, 26-7 (M) –Vikings, 23-10 (TB) Vikings, 45-13 (M) 1987—Buccaneers, 20-10 (TB) Vikings, 23-17 (M) 1988—Vikings, 14-13 (M) Vikings, 49-20 (TB) 1989—Vikings, 17-3 (M) Vikings, 24-10 (TB) 1990-Buccaneers, 23-20 (M) OT Buccaneers, 26-13 (TB) 1991—Vikings, 28-13 (M) Vikings, 26-24 (TB) 1992-Vikings, 26-20 (M) Vikings, 35-7 (TB) 1993—Vikings, 15-0 (M) Buccaneers, 23-10 (TB) 1994-Vikings, 36-13 (TB) Buccaneers, 20-17 (M) OT -Buccaneers, 20-17 (TB) OT Vikings, 31-17 (M) 1996—Buccaneers, 24-13 (TB) Vikings, 21-10 (M) 1997—Buccaneers, 28-14 (M) Vikings, 10-6 (TB) 1998—Vikings, 31-7 (M) Buccaneers, 27-24 (TB) 1999—Vikings, 21-14 (M) Buccaneers, 24-17 (TB) 2000-Vikings, 30-23 (M) Buccaneers, 41-13 (TB) 2001-Vikings, 20-16 (M) Buccaneers, 41-14 (TB) 2002—Buccaneers, 38-24 (TB) 2005—Buccaneers, 24-13 (M) 2008—Buccaneers, 19-13 (TB) 2011—Buccaneers, 24-20 (M) 2012—Buccaneers, 36-17 (M) 2014—Vikings, 19-13 (TB) OT 2017—Vikings, 34-17 (M) 2020—Buccaneers, 26-14 (TB) (RS Pts.—Vikings 1,197, Buccaneers 1,026) MINNESOTA vs. \*TENNESSEE RS: Vikings lead series, 9-5 1974—Vikings, 51-10 (M) 1980—Oilers, 20-16 (H) 1983—Vikings, 34-14 (M) 1986—Oilers, 23-10 (H) 1989—Vikings, 38-7 (M) 1992—Oilers, 17-13 (M) 1995—Vikings, 23-17 (M) OT 1998—Vikings, 26-16 (T) 2001—Vikings, 42-24 (M) 2004—Vikings, 20-3 (M) 2008—Titans, 30-17 (T) 2012—Vikings, 30-7 (M) 2016—Vikings, 25-16 (Ť) 2020—Titans, 31-30 (M) (RS Pts.—Vikings 375, Titans 235) \*Franchise in Houston prior to 1997; known as Oilers prior to 1999 MINNESÓTA vs. \*WASHINGTON RS: Vikings lead series, 13-10; PS: Commanders lead series, 3-2 1968—Vikings, 27-14 (M) 1970—Vikings, 19-10 (W) 1972—Redskins, 24-21 (M) 1972—Redskins, 24-21 (M) 1973—\*\*Vikings, 27-20 (M) 1975—Redskins, 31-30 (W) 1976—\*\*Vikings, 35-20 (M) 1980—Vikings, 39-14 (W) 1982—\*\*\*Redskins, 21-7 (W) 1984—Redskins, 31-17 (M) 1986-Redskins, 44-38 (W) OT

1966-Tie, 20-20 (SF)





1987—Redskins, 27-24 (M) OT \*\*Redskins, 17-10 (W) —Redskins, 15-13 (M) \*\*\*Redskins, 24-7 (M) 1993-Vikings, 14-9 (W) 1998—Vikings, 41-7 (M) 2004—Redskins, 21-18 (W) 2006—Vikings, 19-16 (W) 2006—Vikings, 19-16 (W) 2007—Redskins, 32-21 (M) 2010—Vikings, 17-13 (W) 2011—Vikings, 33-26 (W) 2012—Redskins, 38-26 (W) 2013—Vikings, 34-27 (M) 2014—Vikings, 29-26 (M) 2016—Redskins, 26-20 (W) 2017—Vikings, 38-30 (M) 2017—Vikings, 38-30 (W) 2019—Vikings, 19-9 (M) 2022—Vikings, 20-17 (W) (RS Pts.—Vikings 577, Commanders 507) (PS Pts.—Commanders 102, Vikings 86) \*Franchise known as Redskins prior to 2020; Washington Football Team prior to 2022 \*\*NFC Divisional Playoff \*\*\*NFC Second-Round Playoff \*\*\*\*NFC Championship \*\*\*\*\*NFC Wild Card Playoff

NEW ENGLAND vs. ARIZONA RS: Patriots lead series, 9-7; See Arizona vs. New England NEW ENGLAND vs. ATLANTA NEW ENGLAND VS. ATLANTA RS: Patriots lead series, 9-6; PS: Patriots lead series, 1-0; See Atlanta vs. New England NEW ENGLAND vs. BALTIMORE RS: Patriots lead series, 9-3; PS: Series tied, 2-2; See Baltimore vs. New England NEW ENGLAND vs. BUFFALO RS: Patriots lead series, 76-48-1; PS: Series tied, 1-1; See Buffalo vs. New England NEW ENGLAND vs. CĂROLINA RS: Panthers lead series, 4-3; PS: Patriots lead series, 1-0; See Carolina vs. New England NEW ENGLAND vs. CHIČAGO RS: Patriots lead series, 10-4; PS: Bears lead series, 1-0; See Chicago vs. New England NEW ENGLAND vs. CINCINNATI RS: Patriots lead series, 17-10; See Cincinnati vs. New England NEW ENGLAND vs. CLEVELAND RS: Patriots lead series, 14-12; PS: Browns lead series, 1-0; See Cleveland vs. New England NEW ENGLAND vs. DALLAS RS: Cowboys lead series, 8-6; See Dallas vs. New England NEW ENGLAND vs. DENVER RS: Broncos lead series, 27-22 PS: Broncos lead series, 4-1; See Denver vs. New England NEW ENGLAND vs. DETROIT RS: Patriots lead series, 8-5; See Detroit vs. New England NEW ENGLAND vs. GREEN BAY RS: Series tied, 6-6; PS: Packers lead series, 1-0: See Green Bay vs. New England NEW ENGLAND vs. HOUSTON RS: Patriots lead series, 9-3; PS: Patriots lead series, 2-0; PS: Patriois lead series, 2-5, See Houston vs. New England NEW ENGLAND vs. INDIANAPOLIS RS: Patriots lead series, 49-29;

NEW ENGLAND vs. JACKSONVILLE RS: Patriots lead series, 8-1; PS: Patriots lead series, 4-1 See Jacksonville vs. New England NEW ENGLAND vs. KANSAS CITY RS: Chiefs lead series, 20-14-3; PS: Patriots lead series, 2-0; See Kansas City vs. New England NEW ENGLAND vs. LAS VEGAS RS: Patriots lead series, 18-15-1; PS: Patriots lead series, 2-1 See Las Vegas vs. New England NEW ENGLAND vs. L.A. CHARGERS RS: Patriots lead series, 24-14-2; PS: Patriots lead series, 3-1 See L.A. Chargers vs. New England NEW ENGLAND vs. L.A. RAMS RS: Patriots lead series, 7-6; PS: Patriots lead series, 2-0; See L.A. Rams vs. New England NEW ENGLAND vs. MIAMÌ RS: Dolphins lead series, 59-53; PS: Patriots lead series, 2-1 See Miami vs. New England NEW ENGLAND vs. MINNESOTA RS: Patriots lead series, 9-5 See Minnesota vs. New England NEW ENGLAND vs. NEW ORLEANS RS: Patriots lead series, 10-5 RS: Patriots lead series, 10-1972—Patriots, 17-10 (NO) 1976—Patriots, 27-6 (NE) 1980—Patriots, 38-27 (NO) 1983—Patriots, 7-0 (NE) 1986—Patriots, 21-20 (NO) 1989—Saints, 28-24 (NE) 1992—Saints, 31-14 (NE) 1995—Saints, 31-17 (NE) 1998—Patriots, 30-27 (NO) 2001—Patriots, 34-17 (NE) 2005—Patriots, 24-17 (NE) 2009-Saints, 38-17 (NO) 2013-Patriots, 30-27 (NÉ) 2017—Patriots, 36-20 (NO) 2021—Saints, 28-13 (NE) (RS Pts.—Patriots 349, Saints 327) \*NEW ENGLAND vs. N.Y. GIANTS RS: Patriots lead series, 7-4; PS: Giants lead series, 2-0 1970—Giants, 16-0 (B) 1974—Patriots, 28-20 (New Haven) 1987—Giants, 17-10 (NY) 1990—Giants, 13-10 (NE) 1996—Patriots, 23-22 (NY) 1999—Patriots, 16-14 (NE) 2003—Patriots, 17-6 (NE) 2007—Patriots, 38-35 (NY) \*Giants, 17-14 (Arizona) -Giants, 24-20 (NE) \*\*\*Giants, 21-17 (Indianapolis) 2015—Patriots, 27-26 (NY) 2019—Patriots, 35-14 (NE) (RS Pts.—Patriots 224, Giants 207) (PS Pts.—Giants 38, Patriots 31) Franchise in Boston prior to 1971 \*\*Super Bowl XLII \*\*\*Super Bowl XLVI \*NEW ENGLAND vs. \*\*N.Y. JETS RS: Patriots lead series, 71-53-1; PS: Patriots lead series, 2-1 1960—Patriots, 28-24 (NY) Patriots, 38-21 (B) 1961—Titans, 21-20 (B) Titans, 37-30 (NY) 1962—Patriots, 43-14 (NY)

Jets, 35-14 (NY) 1965-Jets, 30-20 (B) Patriots, 27-23 (NY) Tie, 24-24 (B) Jets, 38-28 (NY) -Jets, 30-23 (NY) Jets, 29-24 (B) Jets, 47-31 (Birmingham) Jets, 48-14 (NY) -Jets, 23-14 (B) Jets, 23-17 (NY) -Jets, 31-21 (B) Jets, 17-3 (NY) 1971—Patriots, 20-0 (NE) Jets, 13-6 (NY) Jets, 41-13 (NE) Jets, 34-10 (NÝ) 1973—Jets, 9-7 (NE) Jets, 33-13 (NY) -Patriots, 24-0 (NY) Jets, 21-16 (NE) 1975—Jets, 36-7 (NY) Jets, 30-28 (NE) -Patriots, 41-7 (NÉ) Patriots, 38-24 (NY) 1977-Jets, 30-27 (NY) Patriots, 24-13 (NE) Patriots, 55-21 (NE) Patriots, 19-17 (NY) 1979—Patriots, 56-3 (NE) Jets, 27-26 (NY) -Patriots, 21-11 (NY) Patriots, 34-21 (NE) Patriots, 34-21 (NE, 1981—Jets, 28-24 (NY) Jets, 17-6 (NE) 1982—Jets, 31-7 (NE) 1983—Patriots, 23-13 (NE) Jets, 26-3 (NY) 1984—Patriots, 28-21 (NY) Patriots, 30-20 (NÉ) -Patriots, 20-13 (NE) Jets, 16-13 (NY) ÓT \*\*\*Patriots, 26-14 (NY) Patriots, 20-6 (NY) Jets, 31-24 (NE) Jets, 43-24 (NY) Patriots, 42-20 (NE) -Patriots, 28-3 (NE) Patriots, 14-13 (NY) Patriots, 27-24 (NY) Jets, 27-26 (NE) 1990-Jets, 37-13 (NE) Jets, 42-7 (NY) -Jets, 28-21 (NE) Patriots, 6-3 (NY) 1992—Jets, 30-21 (NY) Patriots, 24-3 (NE) 1993—Jets, 45-7 (NY) Jets, 6-0 (NE) 1994-Jets, 24-17 (NY) Patriots, 24-13 (NE) -Patriots, 20-7 (NY) Patriots, 31-28 (NE) 1996-Patriots, 31-27 (NY) Patriots, 34-10 (NÉ) -Patriots, 27-24 (NE) OT Jets, 24-19 (NY) 1998—Jets, 24-14 (NE) Jets, 31-10 (NY) -Patriots, 30-28 (NY) Jets, 24-17 (NE) 2000—Jets, 20-19 (NY) Jets, 34-17 (NY) Jets, 34-17 (NE) 2001—Jets, 10-3 (NE) Patriots, 17-16 (NY) 2002—Patriots, 44-7 (NY) Jets, 30-17 (NE) 2003-Patriots, 23-16 (NE)



Patriots, 24-17 (B) 1963—Patriots, 38-14 (B) Jets, 31-24 (NY)

1964-Patriots, 26-10 (B)

PS: Patriots lead series, 4-1;

See Indianapolis vs. New England



Patriots, 21-16 (NY) 2004—Patriots, 13-7 (NE)
Datriote 22.7 (NIV)
2005—Patriots, 16-3 (NE) Patriots, 31-21 (NY) 2006—Patriots, 24-17 (NY) Lets 17-14 (NF)
2006—Patriots, 24-17 (NY) Jets, 17-14 (NE)
***Patriots 37-16 (NF)
2007—Patriots, 38-14 (NY) Patriots, 20-10 (NE)
2008—Patriots, 19-10 (NY)
Jets, 34-31 (NE) OT 2009—Jets, 16-9 (NY)
Patriots, 31-14 (NE) 2010—Jets, 28-14 (NY)
Patriots, 45-3 (NE)
Patriots, 45-3 (NE) ****Jets, 28-21 (NE) 2011—Patriots, 30-21 (NE)
Patriots, 37-16 (NY) 2012—Patriots, 29-26 (NE) OT
Patriots, 49-19 (NÝ) 2013—Patriots, 13-10 (NE)
Jets, 30-27 (NY) OT
2014—Patriots, 27-25 (NE) Patriots, 17-16 (NY)
Patriots, 17-16 (NY) 2015—Patriots, 30-23 (NE)
Jets, 26-20 (NY) OT 2016—Patriots, 22-17 (NY)
Patriots, 41-3 (NE)
Patriots, 26-6 (NE)
2018—Patriots, 27-13 (NY) Patriots, 38-3 (NE) 2019—Patriots, 30-14 (NE)
2019—Patriots, 30-14 (NE) Patriots, 33-0 (NY)
2020—Patriots, 30-27 (NY)
2021—Patriots, 25-6 (NY)
Patriots, 54-13 (NE)
Patriots, 22-17 (NE)
(RS Pts.—Patriots 2,926, Jets 2,503) (PS Pts.—Patriots 84, Jets 58)
*Franchise in Boston prior to 1971 **Jets known as Titans prior to 1963
***AFC Wild Card Playoff
****AFC Divisional Playoff NEW ENGLAND vs. PHILADELPHIA
RS: Eagles lead series, 7-6; PS: Series tied, 1-1
1973—Eagles, 24-23 (P)
PS: Series lied, 1-1 1973—Eagles, 24-23 (P) 1977—Patriots, 14-6 (NE) 1978—Patriots, 24-14 (NE) 1981—Eagles, 13-3 (P) 1984—Eagles, 27-17 (P) 1987—Eagles, 34-31 (NE) OT 1990—Eagles, 48-20 (P) 1999—Eagles, 24-20 (P)
1981—Eagles, 13-3 (P)
1987—Eagles, 34-31 (NE) OT
1990—Eagles, 48-20 (P)   1999—Eagles, 24-9 (P)
1999—Eagles, 24-9 (P) 2003—Patriots, 31-10 (P) 2004—*Patriots, 24-21 (Jacksonville) 2007—Patriots, 31-28 (NE)
2004— Patriots, 24-21 (Jacksonville) 2007—Patriots, 31-28 (NE)
2011—Patriots, 38-20 (P)
2007—Patriots, 31-28 (NE) 2011—Patriots, 38-20 (P) 2015—Eagles, 35-28 (NE) 2017—"Eagles, 41-33 (Minnesota) 2019—Patriots, 17-10 (P) (PS Ptr. Engles, 24)
(RS Pts.—Eagles 293, Patriots 286)
(PS Pts.—Eagles 62, Patriots 57) *Super Bowl XXXIX
**Super Bowl LII
NEW ENGLAND vs. PITTSBURGH RS: Steelers lead series, 15-14;
1974—Steelers, 21-17 (NE)
1976—Patriots, 30-27 (P) 1979—Steelers, 16-13 (NE) OT
1981—Steelers, 27-21 (P) OT
PS: Patriots lead series, 4-1 1972—Steelers, 33-3 (P) 1974—Steelers, 21-17 (NE) 1976—Patriots, 30-27 (P) 1979—Steelers, 16-13 (NE) OT 1981—Steelers, 27-21 (P) OT 1982—Steelers, 37-14 (P) 1983—Patriots, 28-23 (P)

```
1986—Patriots, 34-0 (P)
1989—Steelers, 28-10 (P)
1990—Steelers, 24-3 (P)
1991—Steelers, 20-6 (P)
1993—Steelers, 17-14 (P)
1995—Steelers, 41-27 (P)
1996—*Patriots, 28-3 (NÉ)
1997—Steelers, 24-21 (NE) OT
        *Steelers, 7-6 (P)
1998—Patriots, 23-9 (P)
2001—**Patriots, 24-17 (P)
2002—Patriots, 30-14 (NE)
2004—Steelers, 34-20 (P)
        **Patriots, 41-27 (P)
2005-Patriots, 23-20 (P)
2007-Patriots, 34-13 (NE)
2008—Steelers, 33-10 (NE)
2010-Patriots, 39-26 (P)
2011—Steelers, 25-17 (P)
2013—Patriots, 55-31 (NE)
2015—Patriots, 28-21 (NE)
2016—Patriots, 27-16 (P)
        **Patriots, 36-17 (NE)
2017-Patriots, 27-24 (P)
2018-Steelers, 17-10 (P)
2019—Patriots, 33-3 (NE)
2022—Patriots, 17-14 (P)
(RS Pts.—Steelers 638, Patriots 634)
(PS Pts.—Patriots 135, Steelers 71)
*AFC Divisional Playoff
**AFC Championship
NEW ENGLAND vs. SAN FRANCISCO
RS: 49ers lead series, 9-5
1971-49ers, 27-10 (SF)
1975—Patriots, 24-16 (NE)
1980—49ers, 21-17 (SF)
1983—49ers, 33-13 (NE)
1986—49ers, 29-24 (NE)
1989—49ers, 37-20 (SF)
1992—49ers, 24-12 (NE)
1995-49ers, 28-3 (SF)
1998—Patriots, 24-21 (NE)
2004-Patriots, 21-7 (NE)
2008—Patriots, 30-21 (SF)
2012-49ers, 41-34 (NE)
2016-Patriots, 30-17 (SF)
2020—49ers, 33-6 (NE)
(RS Pts.-49ers 355, Patriots 268)
NEW ENGLAND vs. SEATTLE
RS: Seahawks lead series, 10-8;
PS: Patriots lead series. 1-0
1977-Patriots, 31-0 (NE)
1980—Patriots, 37-31 (S)
1982—Patriots, 16-0 (S)
1983—Seahawks, 24-6 (S)
1984—Patriots, 38-23 (NE)
1985—Patriots, 20-13 (S)
1986—Seahawks, 38-31 (NE)
1988-Patriots, 13-7 (NE)
1989—Seahawks, 24-3 (NE)
1990—Seahawks, 33-20 (NE)
1992—Seahawks, 10-6 (NE)
1993—Seahawks, 17-14 (NÉ)
        Seahawks, 10-9 (S)
2004—Patriots, 30-20 (NE)
2008—Patriots, 24-21 (S)
2012—Seahawks, 24-23 (S)
2014—*Patriots, 28-24 (Phoenix)
2016—Seahawks, 31-24 (NE)
2020—Seahawks, 35-30 (S)
(RS Pts.—Patriots 375, Seahawks 361)
(PS Pts:—Patriots 28, Seahawks 24)
Super Bowl XLIX
NEW ENGLAND vs. TAMPA BAY
RS: Patriots lead series, 7-3
1976—Patriots, 31-14 (TB)
1985—Patriots, 32-14 (TB)
1988—Patriots, 10-7 (NE) OT
1997—Buccaneers, 27-7 (TB)
```

2000—Buccaneers, 21-16 (NE) 2005—Patriots, 28-0 (NE) 2009—Patriots, 35-7 (London) 2013—Patriots, 23-3 (NE) 2017—Patriots, 19-14 (TB) 2021—Buccaneers, 19-17 (NE) (RS Pts.—Patriots 218, Buccaneers 126) \*NEW ENGLAND vs. \*\*TENNESSEE RS: Patriots lead series, 24-16-1; PS: Series tied, 2-2 1960-Oilers, 24-10 (B) Oilers, 37-21 (H) 1961—Tie, 31-31 (B) Oilers, 27-15 (H) 1962—Patriots, 34-21 (B) Oilers, 21-17 (H) 1963—Patriots, 45-3 (B) Patriots, 46-28 (H) 1964—Patriots, 25-24 (B) Patriots, 34-17 (H) 1965-Oilers, 31-10 (H) Patriots, 42-14 (B) 1966-Patriots, 27-21 (B) Patriots, 38-14 (H) 1967—Patriots, 18-7 (B) Oilers, 27-6 (H) 1968—Oilers, 16-0 (B) Oilers, 45-17 (H) 1969—Patriots, 24-0 (B) Oilers, 27-23 (H) 1971—Patriots, 28-20 (NE) 1973—Patriots, 32-0 (H) 1975—Oilers, 7-0 (NE) 1978—Oilers, 26-23 (NE) \*\*\*Oilers, 31-14 (NE) 1980—Oilers, 38-34 (H) 1981—Patriots, 38-10 (NE) 1982—Patriots, 29-21 (NE) 1987—Patriots, 21-7 (H) 1988—Oilers, 31-6 (H) 1989—Patriots, 23-13 (NE) 1991-Patriots, 24-20 (NE) 1993-Oilers, 28-14 (NE) 1998—Patriots, 27-16 (NE) 2002—Titans, 24-7 (T) 2003—Patriots, 38-30 (NE) \*\*\*Patriots, 17-14 (NE) 2006-Patriots, 40-23 (T) 2009—Patriots, 40-23 (1) 2009—Patriots, 59-0 (NE) 2012—Patriots, 34-13 (T) 2015—Patriots, 33-16 (NE) 2017—\*\*\*Patriots, 35-14 (NE) 2018—Titans, 34-10 (T) 2019—\*\*\*\*Titans, 20-13 (NE) 2021—Patriots, 36-13 (NE) (RS Pts.—Patriots 1,039, Titans 825) (PS Pts.—Patriots 79, Titans 79) \*Franchise in Boston prior to 1971 \*\*Franchise in Houston prior to 1997; known as Oilers prior to 1999 \*\*\*AFC Divisional Playoff

\*\*\*\*AFC Wild Card Playoff

NEW ENGLAND vs. \*WASHINGTON RS: Commanders lead series, 6-5 1972-Patriots, 24-23 (NE) 1978—Redskins, 16-14 (NE) 1981—Redskins, 24-22 (W) 1984—Redskins, 26-10 (NÉ) 1990—Redskins, 25-10 (NE) 1996—Redskins, 27-22 (NE) 2003—Redskins, 20-17 (W) 2007—Patriots, 52-7 (NE) 2011—Patriots, 34-27 (W) 2011—Patriots, 34-27 (W) 2015—Patriots, 27-10 (NE) 2019—Patriots, 33-7 (W) (RS Pts.—Patriots 265, Commanders 212) \*Franchise known as Redskins prior to 2020;

Washington Football Team prior to 2022





NEW ORLEANS vs. ARIZONA RS: Cardinals lead series, 16-15;
RS: Cardinals lead series, 16-15:
RS: Cardinals lead series, 16-15:
PS: Saints lead series, 1-0;
See Arizona vs. New Orleans
NEW ORLEANS vs. ATLANTA
RS: Falcons lead series 54-53:
RS: Falcons lead series, 54-53; PS: Falcons lead series, 1-0;
C All-stand Many Od-se-
See Atlanta vs. New Orleans
NEW ORLEANS vs. BALTIMORE
RS: Ravens lead series, 6-2;
See Baltimore vs. New Orleans
NEW ORLEANS vs. BUFFALO
RS: Saints lead series, 7-5;
Coo Duffala va New Orleans
See Buffalo vs. New Orleans NEW ORLEANS vs. CAROLINA
NEW ORLEANS vs. CAROLINA
RS: Series tied, 28-28;
PS: Saints lead series, 1-0:
See Carolina vs. New Orleans
NEW ORLEANS vs. CHICAGO
DC. Cointo lond porios 17 12.
RS: Saints lead series, 17-13; PS: Bears lead series, 2-1;
PS: Bears lead series, 2-1;
See Chicago vs. New Orleans NEW ORLEANS vs. CINCINNATI
NEW ORLEANS vs. CINCINNATI
RS: Bengals lead series, 8-7;
See Cincinnati vs. New Orleans
NEW ORLEANS vs. CLEVELAND
NEW ORLEANS VS. CLEVELAND
RS: Browns lead series, 13-6;
See Cleveland vs. New Orleans
NEW ORLEANS vs. DALLAS
RS: Cowboys lead series, 18-13;
See Dallas vs. New Orleans
NEW ORLEANS vs. DENVER
RS: Broncos lead series, 9-3;
See Denver vs. New Orleans
NEW ORLEANS vs. DETROIT
RS: Saints lead series, 13-12-1; PS: Saints lead series, 1-0;
PS: Saints lead series 1-0:
See Detroit vs. New Orleans
NEW ODLEANS VO CDEEN DAY
NEW ORLEANS vs. GREEN BAY
RS: Packers lead series, 17-10;
See Green Bay vs. New Orleans
NEW ORLEANS vs. HOUSTON
RS: Saints lead series, 3-2;
ntor our to roug correct of E
Saa Hauston ve Naw Orlaans
See Houston vs. New Orleans
NEW ORLEANS vs. INDIANAPOLIS
NEW ORLEANS vs. INDIANAPOLIS RS: Saints lead series, 8-5;
NEW ORLEANS vs. INDIANAPOLIS RS: Saints lead series, 8-5; PS: Saints lead series, 1-0;
NEW ORLEANS vs. INDIANAPOLIS RS: Saints lead series, 8-5;
NEW ORLEANS vs. INDIANAPOLIS RS: Saints lead series, 8-5; PS: Saints lead series, 1-0; See Indianapolis vs. New Orleans NEW ORLEANS vs. JACKSONVILLE
NEW ORLEANS vs. INDIANAPOLIS RS: Saints lead series, 8-5; PS: Saints lead series, 1-0; See Indianapolis vs. New Orleans NEW ORLEANS vs. JACKSONVILLE
NEW ORLEANS vs. INDIANAPOLIS RS: Saints lead series, 8-5; PS: Saints lead series, 1-0; see Indianapolis vs. New Orleans NEW ORLEANS vs. JACKSONVILLE RS: Saints lead series, 5-2;
NEW ORLEANS vs. INDIANAPOLIS RS: Saints lead series, 8-5; PS: Saints lead series, 1-0; See Indianapolis vs. New Orleans NEW ORLEANS vs. JACKSONVILLE RS: Saints lead series, 5-2; See Jacksonville vs. New Orleans
NEW ORLEANS vs. INDIANAPOLIS RS: Saints lead series, 8-5; PS: Saints lead series, 1-0; See Indianapolis vs. New Orleans NEW ORLEANS vs. JACKSONVILLE RS: Saints lead series, 5-2; See Jacksonville vs. New Orleans NEW ORLEANS vs. KANSAS CITY
NEW ORLEANS vs. INDIANAPOLIS RS: Saints lead series, 8-5; PS: Saints lead series, 1-0; See Indianapolis vs. New Orleans NEW ORLEANS vs. JACKSONVILLE RS: Saints lead series, 5-2; See Jacksonville vs. New Orleans NEW ORLEANS vs. KANSAS CITY RS: Chiefs lead series, 7-5;
NEW ORLEANS vs. INDIANAPOLIS RS: Saints lead series, 8-5; PS: Saints lead series, 1-0; See Indianapolis vs. New Orleans NEW ORLEANS vs. JACKSONVILLE RS: Saints lead series, 5-2; See Jacksonville vs. New Orleans NEW ORLEANS vs. KANSAS CITY RS: Chiefs lead series, 7-5;
NEW ORLEANS vs. INDIANAPOLIS RS: Saints lead series, 8-5; PS: Saints lead series, 1-0; See Indianapolis vs. New Orleans NEW ORLEANS vs. JACKSONVILLE RS: Saints lead series, 5-2; See Jacksonville vs. New Orleans NEW ORLEANS vs. KANSAS CITY RS: Chiefs lead series, 7-5;
NEW ORLEANS vs. INDIANAPOLIS RS: Saints lead series, 8-5; PS: Saints lead series, 1-0; See Indianapolis vs. New Orleans NEW ORLEANS vs. JACKSONVILLE RS: Saints lead series, 5-2; See Jacksonville vs. New Orleans NEW ORLEANS vs. KANSAS CITY RS: Chiefs lead series, 7-5; See Kansas City vs. New Orleans NEW ORLEANS vs. LAS VEGAS
NEW ORLEANS vs. INDIANAPOLIS RS: Saints lead series, 8-5; PS: Saints lead series, 1-0; See Indianapolis vs. New Orleans NEW ORLEANS vs. JACKSONVILLE RS: Saints lead series, 5-2; See Jacksonville vs. New Orleans NEW ORLEANS vs. KANSAS CITY RS: Chiefs lead series, 7-5; See Kansas City vs. New Orleans NEW ORLEANS vs. LAS VEGAS RS: Series tied, 7-7-1;
NEW ORLEANS vs. INDIANAPOLIS RS: Saints lead series, 8-5; PS: Saints lead series, 1-0; See Indianapolis vs. New Orleans NEW ORLEANS vs. JACKSONVILLE RS: Saints lead series, 5-2; See Jacksonville vs. New Orleans NEW ORLEANS vs. KANSAS CITY RS: Chiefs lead series, 7-5; See Kansas City vs. New Orleans NEW ORLEANS vs. LAS VEGAS RS: Series tied, 7-7-1; See Las Vegas vs. New Orleans
NEW ORLEANS vs. INDIANAPOLIS RS: Saints lead series, 8-5; PS: Saints lead series, 1-0; See Indianapolis vs. New Orleans NEW ORLEANS vs. JACKSONVILLE RS: Saints lead series, 5-2; See Jacksonville vs. New Orleans NEW ORLEANS vs. KANSAS CITY RS: Chiefs lead series, 7-5; See Kansas City vs. New Orleans NEW ORLEANS vs. LAS VEGAS RS: Series tied, 7-7-1; See Las Vegas vs. New Orleans NEW ORLEANS vs. LA. CHARGERS
NEW ORLEANS vs. INDIANAPOLIS RS: Saints lead series, 8-5; PS: Saints lead series, 1-0; See Indianapolis vs. New Orleans NEW ORLEANS vs. JACKSONVILLE RS: Saints lead series, 5-2; See Jacksonville vs. New Orleans NEW ORLEANS vs. KANSAS CITY RS: Chiefs lead series, 7-5; See Kansas City vs. New Orleans NEW ORLEANS vs. LAS VEGAS RS: Series tied, 7-7-1; See Las Vegas vs. New Orleans NEW ORLEANS vs. LA. CHARGERS RS: Chargers lead series, 7-6;
NEW ORLEANS vs. INDIANAPOLIS RS: Saints lead series, 8-5; PS: Saints lead series, 1-0; See Indianapolis vs. New Orleans NEW ORLEANS vs. JACKSONVILLE RS: Saints lead series, 5-2; See Jacksonville vs. New Orleans NEW ORLEANS vs. KANSAS CITY RS: Chiefs lead series, 7-5; See Kansas City vs. New Orleans NEW ORLEANS vs. LAS VEGAS RS: Series tied, 7-7-1; See Las Vegas vs. New Orleans NEW ORLEANS vs. LA. CHARGERS RS: Chargers lead series, 7-6; See L.A. Chargers vs. New Orleans
NEW ORLEANS vs. INDIANAPOLIS RS: Saints lead series, 8-5; PS: Saints lead series, 1-0; See Indianapolis vs. New Orleans NEW ORLEANS vs. JACKSONVILLE RS: Saints lead series, 5-2; See Jacksonville vs. New Orleans NEW ORLEANS vs. KANSAS CITY RS: Chiefs lead series, 7-5; See Kansas City vs. New Orleans NEW ORLEANS vs. LAS VEGAS RS: Series tied, 7-7-1; See Las Vegas vs. New Orleans NEW ORLEANS vs. L.A. CHARGERS RS: Chargers lead series, 7-6; See L.A. Chargers vs. New Orleans NEW ORLEANS vs. L.A. RAMS
NEW ORLEANS vs. INDIANAPOLIS RS: Saints lead series, 8-5; PS: Saints lead series, 1-0; See Indianapolis vs. New Orleans NEW ORLEANS vs. JACKSONVILLE RS: Saints lead series, 5-2; See Jacksonville vs. New Orleans NEW ORLEANS vs. KANSAS CITY RS: Chiefs lead series, 7-5; See Kansas City vs. New Orleans NEW ORLEANS vs. LAS VEGAS RS: Series tied, 7-7-1; See Las Vegas vs. New Orleans NEW ORLEANS vs. L.A. CHARGERS RS: Chargers lead series, 7-6; See L.A. Chargers vs. New Orleans NEW ORLEANS vs. L.A. RAMS
NEW ORLEANS vs. INDIANAPOLIS RS: Saints lead series, 8-5; PS: Saints lead series, 1-0; See Indianapolis vs. New Orleans NEW ORLEANS vs. JACKSONVILLE RS: Saints lead series, 5-2; See Jacksonville vs. New Orleans NEW ORLEANS vs. KANSAS CITY RS: Chiefs lead series, 7-5; See Kansas City vs. New Orleans NEW ORLEANS vs. LAS VEGAS RS: Series tied, 7-7-1; See Las Vegas vs. New Orleans NEW ORLEANS vs. L.A. CHARGERS RS: Chargers lead series, 7-6; See L.A. Chargers vs. New Orleans NEW ORLEANS vs. L.A. RAMS
NEW ORLEANS vs. INDIANAPOLIS RS: Saints lead series, 8-5; PS: Saints lead series, 1-0; See Indianapolis vs. New Orleans NEW ORLEANS vs. JACKSONVILLE RS: Saints lead series, 5-2; See Jacksonville vs. New Orleans NEW ORLEANS vs. KANSAS CITY RS: Chiefs lead series, 7-5; See Kansas City vs. New Orleans NEW ORLEANS vs. LAS VEGAS RS: Series tied, 7-7-1; See Las Vegas vs. New Orleans NEW ORLEANS vs. LA. CHARGERS RS: Chargers lead series, 7-6; See L.A. Chargers vs. New Orleans NEW ORLEANS vs. LA. CHARGERS RS: Chargers lead series, 7-6; See L.A. Chargers vs. New Orleans NEW ORLEANS vs. LA. RAMS RS: Rams lead series, 42-34; PS: Series tied, 1-1;
NEW ORLEANS vs. INDIANAPOLIS RS: Saints lead series, 8-5; PS: Saints lead series, 1-0; See Indianapolis vs. New Orleans NEW ORLEANS vs. JACKSONVILLE RS: Saints lead series, 5-2; See Jacksonville vs. New Orleans NEW ORLEANS vs. KANSAS CITY RS: Chiefs lead series, 7-5; See Kansas City vs. New Orleans NEW ORLEANS vs. LAS VEGAS RS: Series tied, 7-7-1; See Las Vegas vs. New Orleans NEW ORLEANS vs. LA. CHARGERS RS: Chargers lead series, 7-6; See LA. Chargers vs. New Orleans NEW ORLEANS vs. LA. RAMS RS: Rams lead series, 42-34; PS: Series tied, 1-1; See LA. Rams vs. New Orleans
NEW ORLEANS vs. INDIANAPOLIS RS: Saints lead series, 8-5; PS: Saints lead series, 1-0; See Indianapolis vs. New Orleans NEW ORLEANS vs. JACKSONVILLE RS: Saints lead series, 5-2; See Jacksonville vs. New Orleans NEW ORLEANS vs. KANSAS CITY RS: Chiefs lead series, 7-5; See Kansas City vs. New Orleans NEW ORLEANS vs. LAS VEGAS RS: Series tied, 7-7-1; See Las Vegas vs. New Orleans NEW ORLEANS vs. LA. CHARGERS RS: Chargers lead series, 7-6; See L.A. Chargers vs. New Orleans NEW ORLEANS vs. L.A. RAMS RS: Rams lead series, 42-34; PS: Series tied, 1-1; See L.A. Rams vs. New Orleans NEW ORLEANS vs. L.A. RAMS RS: Rams lead series, 42-34; PS: Series tied, 1-1; See L.A. Rams vs. New Orleans NEW ORLEANS vs. New Orleans NEW ORLEANS vs. L.S. New Orleans NEW ORLEANS vs. New Orleans NEW ORLEANS vs. New Orleans NEW ORLEANS vs. New Orleans
NEW ORLEANS vs. INDIANAPOLIS RS: Saints lead series, 8-5; PS: Saints lead series, 1-0; See Indianapolis vs. New Orleans NEW ORLEANS vs. JACKSONVILLE RS: Saints lead series, 5-2; See Jacksonville vs. New Orleans NEW ORLEANS vs. KANSAS CITY RS: Chiefs lead series, 7-5; See Kansas City vs. New Orleans NEW ORLEANS vs. LAS VEGAS RS: Series tied, 7-7-1; See Las Vegas vs. New Orleans NEW ORLEANS vs. LA. CHARGERS RS: Chargers lead series, 7-6; See L.A. Chargers vs. New Orleans NEW ORLEANS vs. L.A. RAMS RS: Rams lead series, 7-6; See L.A. Rams vs. New Orleans NEW ORLEANS vs. MIAMI RS: Dolphins lead series, 7-6;
NEW ORLEANS vs. INDIANAPOLIS RS: Saints lead series, 8-5; PS: Saints lead series, 1-0; See Indianapolis vs. New Orleans NEW ORLEANS vs. JACKSONVILLE RS: Saints lead series, 5-2; See Jacksonville vs. New Orleans NEW ORLEANS vs. KANSAS CITY RS: Chiefs lead series, 7-5; See Kansas City vs. New Orleans NEW ORLEANS vs. LAS VEGAS RS: Series tied, 7-7-1; See Las Vegas vs. New Orleans NEW ORLEANS vs. L.A. CHARGERS RS: Chargers lead series, 7-6; See L.A. Chargers vs. New Orleans NEW ORLEANS vs. L.A. RAMS RS: Rams lead series, 42-34; PS: Series tied, 1-1; See L.A. Rams vs. New Orleans NEW ORLEANS vs. MilaMI RS: Dolphins lead series, 7-6; See Milami vs. New Orleans
NEW ORLEANS vs. INDIANAPOLIS RS: Saints lead series, 8-5; PS: Saints lead series, 1-0; See Indianapolis vs. New Orleans NEW ORLEANS vs. JACKSONVILLE RS: Saints lead series, 5-2; See Jacksonville vs. New Orleans NEW ORLEANS vs. KANSAS CITY RS: Chiefs lead series, 7-5; See Kansas City vs. New Orleans NEW ORLEANS vs. LAS VEGAS RS: Series tied, 7-7-1; See Las Vegas vs. New Orleans NEW ORLEANS vs. LA. CHARGERS RS: Chargers lead series, 7-6; See L.A. Chargers vs. New Orleans NEW ORLEANS vs. LA. RAMS RS: Rams lead series, 42-34; PS: Series tied, 1-1; See L.A. Rams vs. New Orleans NEW ORLEANS vs. LA. See LA. Rams vs. New Orleans NEW ORLEANS vs. MIAMI RS: Dolphins lead series, 7-6; See Miami vs. New Orleans NEW ORLEANS vs. MIAMI RS: Dolphins lead series, 7-6; See Miami vs. New Orleans NEW ORLEANS vs. MININESOTA
NEW ORLEANS vs. INDIANAPOLIS RS: Saints lead series, 8-5; PS: Saints lead series, 1-0; See Indianapolis vs. New Orleans NEW ORLEANS vs. JACKSONVILLE RS: Saints lead series, 5-2; See Jacksonville vs. New Orleans NEW ORLEANS vs. KANSAS CITY RS: Chiefs lead series, 7-5; See Kansas City vs. New Orleans NEW ORLEANS vs. LAS VEGAS RS: Series tied, 7-7-1; See Las Vegas vs. New Orleans NEW ORLEANS vs. LA. CHARGERS RS: Chargers lead series, 7-6; See L.A. Chargers vs. New Orleans NEW ORLEANS vs. LA. RAMS RS: Rams lead series, 42-34; PS: Series tied, 1-1; See L.A. Rams vs. New Orleans NEW ORLEANS vs. LA. See LA. Rams vs. New Orleans NEW ORLEANS vs. MIAMI RS: Dolphins lead series, 7-6; See Miami vs. New Orleans NEW ORLEANS vs. MIAMI RS: Dolphins lead series, 7-6; See Miami vs. New Orleans NEW ORLEANS vs. MININESOTA
NEW ORLEANS vs. INDIANAPOLIS RS: Saints lead series, 8-5; PS: Saints lead series, 1-0; See Indianapolis vs. New Orleans NEW ORLEANS vs. JACKSONVILLE RS: Saints lead series, 5-2; See Jacksonville vs. New Orleans NEW ORLEANS vs. KANSAS CITY RS: Chiefs lead series, 7-5; See Kansas City vs. New Orleans NEW ORLEANS vs. LAS VEGAS RS: Series tied, 7-7-1; See Las Vegas vs. New Orleans NEW ORLEANS vs. LA. CHARGERS RS: Chargers lead series, 7-6; See LA. Chargers vs. New Orleans NEW ORLEANS vs. L.A. CHARGERS RS: Chargers lead series, 7-6; See LA. Chargers vs. New Orleans NEW ORLEANS vs. L.A. RAMS RS: Rams lead series, 42-34; PS: Series tied, 1-1; See L.A. Rams vs. New Orleans NEW ORLEANS vs. MIAMI RS: Dolphins lead series, 7-6; See Miami vs. New Orleans NEW ORLEANS vs. MINNESOTA RS: Vikings lead series, 20-12; PS: Vikings lead series, 4-1:
NEW ORLEANS vs. INDIANAPOLIS RS: Saints lead series, 8-5; PS: Saints lead series, 1-0; See Indianapolis vs. New Orleans NEW ORLEANS vs. JACKSONVILLE RS: Saints lead series, 5-2; See Jacksonville vs. New Orleans NEW ORLEANS vs. KANSAS CITY RS: Chiefs lead series, 7-5; See Kansas City vs. New Orleans NEW ORLEANS vs. LAS VEGAS RS: Series tied, 7-7-1; See Las Vegas vs. New Orleans NEW ORLEANS vs. LA. CHARGERS RS: Chargers lead series, 7-6; See LA. Chargers vs. New Orleans NEW ORLEANS vs. L.A. CHARGERS RS: Chargers lead series, 7-6; See LA. Chargers vs. New Orleans NEW ORLEANS vs. L.A. RAMS RS: Rams lead series, 42-34; PS: Series tied, 1-1; See L.A. Rams vs. New Orleans NEW ORLEANS vs. MIAMI RS: Dolphins lead series, 7-6; See Miami vs. New Orleans NEW ORLEANS vs. MINNESOTA RS: Vikings lead series, 20-12; PS: Vikings lead series, 4-1:
NEW ORLEANS vs. INDIANAPOLIS RS: Saints lead series, 8-5; PS: Saints lead series, 1-0; See Indianapolis vs. New Orleans NEW ORLEANS vs. JACKSONVILLE RS: Saints lead series, 5-2; See Jacksonville vs. New Orleans NEW ORLEANS vs. KANSAS CITY RS: Chiefs lead series, 7-5; See Kansas City vs. New Orleans NEW ORLEANS vs. LAS VEGAS RS: Series tied, 7-7-1; See Las Vegas vs. New Orleans NEW ORLEANS vs. LA. CHARGERS RS: Chargers lead series, 7-6; See L.A. Chargers vs. New Orleans NEW ORLEANS vs. L.A. RAMS RS: Rams lead series, 7-6; See L.A. Chargers vs. New Orleans NEW ORLEANS vs. L.A. RAMS RS: Series tied, 1-1; See LA. Rams vs. New Orleans NEW ORLEANS vs. MIAMI RS: Dolphins lead series, 7-6; See Miami vs. New Orleans NEW ORLEANS vs. MINNESOTA RS: Vikings lead series, 20-12; PS: Vikings lead series, 20-12; PS: Vikings lead series, 21-1; See Minnesola vs. New Orleans
NEW ORLEANS vs. INDIANAPOLIS RS: Saints lead series, 8-5; PS: Saints lead series, 1-0; See Indianapolis vs. New Orleans NEW ORLEANS vs. JACKSONVILLE RS: Saints lead series, 5-2; See Jacksonville vs. New Orleans NEW ORLEANS vs. KANSAS CITY RS: Chiefs lead series, 7-5; See Kansas City vs. New Orleans NEW ORLEANS vs. LAS VEGAS RS: Series tied, 7-7-1; See Las Vegas vs. New Orleans NEW ORLEANS vs. LA. CHARGERS RS: Chargers lead series, 7-6; See L.A. Chargers vs. New Orleans NEW ORLEANS vs. LA. RAMS RS: Rams lead series, 2-4; See LA. Rams vs. New Orleans NEW ORLEANS vs. MIAMI RS: Dolphins lead series, 7-6; See Miami vs. New Orleans NEW ORLEANS vs. MINNESOTA RS: Vikings lead series, 2-1; See Minnesota vs. New Orleans NEW ORLEANS vs. MINNESOTA RS: Vikings lead series, 2-1; See Minnesota vs. New Orleans NEW ORLEANS vs. New Orleans NEW ORLEANS vs. New Orleans NEW ORLEANS vs. New Orleans NEW ORLEANS vs. New Orleans NEW ORLEANS vs. New Orleans NEW ORLEANS vs. New Orleans NEW ORLEANS vs. New Orleans NEW ORLEANS vs. New Orleans NEW ORLEANS vs. New Orleans NEW ORLEANS vs. NEW ENGLAND
NEW ORLEANS vs. INDIANAPOLIS RS: Saints lead series, 8-5; PS: Saints lead series, 1-0; See Indianapolis vs. New Orleans NEW ORLEANS vs. JACKSONVILLE RS: Saints lead series, 5-2; See Jacksonville vs. New Orleans NEW ORLEANS vs. KANSAS CITY RS: Chiefs lead series, 7-5; See Kansas City vs. New Orleans NEW ORLEANS vs. LAS VEGAS RS: Series tied, 7-7-1; See Las Vegas vs. New Orleans NEW ORLEANS vs. LA. CHARGERS RS: Chargers lead series, 7-6; See LA. Chargers vs. New Orleans NEW ORLEANS vs. LA. RAMS RS: Rams lead series, 7-6; See LA. Rams vs. New Orleans NEW ORLEANS vs. MIAMI RS: Dolphins lead series, 7-6; See Miami vs. New Orleans NEW ORLEANS vs. MIMNIESOTA RS: Vikings lead series, 20-12; PS: Vikings lead series, 4-1; See Minnesota vs. New Orleans NEW ORLEANS vs. New Orleans NEW ORLEANS vs. MINNESOTA RS: Vikings lead series, 4-1; See Minnesota vs. New Orleans NEW ORLEANS vs. New Orleans NEW ORLEANS vs. New Orleans NEW ORLEANS vs. New Orleans NEW ORLEANS vs. New Orleans NEW ORLEANS vs. New Orleans NEW ORLEANS vs. New Orleans NEW ORLEANS vs. New Orleans NEW ORLEANS vs. New Orleans NEW ORLEANS vs. New Orleans NEW ORLEANS vs. New Orleans NEW ORLEANS vs. New Orleans NEW ORLEANS vs. New Orleans NEW ORLEANS vs. New Orleans NEW ORLEANS vs. New Orleans
NEW ORLEANS vs. INDIANAPOLIS RS: Saints lead series, 8-5; PS: Saints lead series, 1-0; See Indianapolis vs. New Orleans NEW ORLEANS vs. JACKSONVILLE RS: Saints lead series, 5-2; See Jacksonville vs. New Orleans NEW ORLEANS vs. KANSAS CITY RS: Chiefs lead series, 7-5; See Kansas City vs. New Orleans NEW ORLEANS vs. LAS VEGAS RS: Series tied, 7-7-1; See LaS Vegas vs. New Orleans NEW ORLEANS vs. LA. CHARGERS RS: Chargers lead series, 7-6; See LA. Chargers vs. New Orleans NEW ORLEANS vs. L.A. CHARGERS RS: Chargers lead series, 7-6; See LA. Chargers vs. New Orleans NEW ORLEANS vs. L.A. RAMS RS: Rams lead series, 42-34; PS: Series tied, 1-1; See L.A. Rams vs. New Orleans NEW ORLEANS vs. MIAMI RS: Dolphins lead series, 7-6; See Miami vs. New Orleans NEW ORLEANS vs. MINNESOTA RS: Vikings lead series, 20-12; PS: Vikings lead series, 4-1; See Minnesota vs. New Orleans NEW ORLEANS vs. NEW ENGLAND RS: Patriots lead series, 10-5; See New England vs. New Orleans
NEW ORLEANS vs. INDIANAPOLIS RS: Saints lead series, 8-5; PS: Saints lead series, 1-0; See Indianapolis vs. New Orleans NEW ORLEANS vs. JACKSONVILLE RS: Saints lead series, 5-2; See Jacksonville vs. New Orleans NEW ORLEANS vs. KANSAS CITY RS: Chiefs lead series, 7-5; See Kansas City vs. New Orleans NEW ORLEANS vs. LAS VEGAS RS: Series tied, 7-7-1; See Las Vegas vs. New Orleans NEW ORLEANS vs. LA. CHARGERS RS: Chargers lead series, 7-6; See L.A. Chargers vs. New Orleans NEW ORLEANS vs. L.A. RAMS RS: Rams lead series, 7-6; See L.A. Rams vs. New Orleans NEW ORLEANS vs. MIAMI RS: Dolphins lead series, 7-6; See Miami vs. New Orleans NEW ORLEANS vs. MINNESOTA RS: Vikings lead series, 2-1; See Minnesota vs. New Orleans NEW ORLEANS vs. New Orleans NEW ORLEANS vs. New Orleans NEW ORLEANS vs. New Orleans NEW ORLEANS vs. New Orleans NEW ORLEANS vs. New Orleans NEW ORLEANS vs. New Orleans NEW ORLEANS vs. New Orleans NEW ORLEANS vs. New Orleans NEW ORLEANS vs. New Orleans NEW ORLEANS vs. NEW ENGLAND RS: Patriots lead series, 10-5; See New England vs. New Orleans NEW ORLEANS vs. N.Y. GIANTS
NEW ORLEANS vs. INDIANAPOLIS RS: Saints lead series, 8-5; PS: Saints lead series, 1-0; See Indianapolis vs. New Orleans NEW ORLEANS vs. JACKSONVILLE RS: Saints lead series, 5-2; See Jacksonville vs. New Orleans NEW ORLEANS vs. KANSAS CITY RS: Chiefs lead series, 7-5; See Kansas City vs. New Orleans NEW ORLEANS vs. LAS VEGAS RS: Series tied, 7-7-1; See Las Vegas vs. New Orleans NEW ORLEANS vs. LA. CHARGERS RS: Chargers lead series, 7-6; See LA. Chargers vs. New Orleans NEW ORLEANS vs. L.A. CHARGERS RS: Chargers lead series, 7-6; See LA. Chargers vs. New Orleans NEW ORLEANS vs. L.A. RAMS RS: Rams lead series, 42-34; PS: Series tied, 1-1; See L.A. Rams vs. New Orleans NEW ORLEANS vs. MIAMI RS: Dolphins lead series, 7-6; See Miami vs. New Orleans NEW ORLEANS vs. MINNESOTA RS: Vikings lead series, 20-12; PS: Vikings lead series, 4-1; See Minnesota vs. New Orleans NEW ORLEANS vs. NEW ENGLAND RS: Patriots lead series, 10-5; See New England vs. New Orleans NEW ORLEANS vs. NEW Orleans NEW ORLEANS vs. NEW Orleans NEW ORLEANS vs. NEW Orleans NEW ORLEANS vs. NEW Orleans NEW ORLEANS vs. NEW Orleans NEW ORLEANS vs. NEW Orleans NEW ORLEANS vs. NEW Orleans NEW ORLEANS vs. N. NEW Orleans NEW ORLEANS vs. N. NEW Orleans NEW ORLEANS vs. N. N. GIANTS PS: Ciants lead series, 17-14
NEW ORLEANS vs. INDIANAPOLIS RS: Saints lead series, 8-5; PS: Saints lead series, 1-0; See Indianapolis vs. New Orleans NEW ORLEANS vs. JACKSONVILLE RS: Saints lead series, 5-2; See Jacksonville vs. New Orleans NEW ORLEANS vs. KANSAS CITY RS: Chiefs lead series, 7-5; See Kansas City vs. New Orleans NEW ORLEANS vs. LAS VEGAS RS: Series tied, 7-7-1; See Las Vegas vs. New Orleans NEW ORLEANS vs. LA. CHARGERS RS: Chargers lead series, 7-6; See LA. Chargers vs. New Orleans NEW ORLEANS vs. L.A. CHARGERS RS: Chargers lead series, 7-6; See LA. Chargers vs. New Orleans NEW ORLEANS vs. L.A. RAMS RS: Rams lead series, 42-34; PS: Series tied, 1-1; See L.A. Rams vs. New Orleans NEW ORLEANS vs. MIAMI RS: Dolphins lead series, 7-6; See Miami vs. New Orleans NEW ORLEANS vs. MINNESOTA RS: Vikings lead series, 20-12; PS: Vikings lead series, 4-1; See Minnesota vs. New Orleans NEW ORLEANS vs. NEW ENGLAND RS: Patriots lead series, 10-5; See New England vs. New Orleans NEW ORLEANS vs. NEW Orleans NEW ORLEANS vs. NEW Orleans NEW ORLEANS vs. NEW Orleans NEW ORLEANS vs. NEW Orleans NEW ORLEANS vs. NEW Orleans NEW ORLEANS vs. NEW Orleans NEW ORLEANS vs. NEW Orleans NEW ORLEANS vs. N. NEW Orleans NEW ORLEANS vs. N. NEW Orleans NEW ORLEANS vs. N. N. GIANTS PS: Ciants lead series, 17-14
NEW ORLEANS vs. INDIANAPOLIS RS: Saints lead series, 8-5; PS: Saints lead series, 1-0; See Indianapolis vs. New Orleans NEW ORLEANS vs. JACKSONVILLE RS: Saints lead series, 5-2; See Jacksonville vs. New Orleans NEW ORLEANS vs. KANSAS CITY RS: Chiefs lead series, 7-5; See Kansas City vs. New Orleans NEW ORLEANS vs. LAS VEGAS RS: Series tied, 7-7-1; See Las Vegas vs. New Orleans NEW ORLEANS vs. LA. CHARGERS RS: Chargers lead series, 7-6; See L.A. Chargers vs. New Orleans NEW ORLEANS vs. L.A. RAMS RS: Rams lead series, 7-6; See L.A. Rams vs. New Orleans NEW ORLEANS vs. MIAMI RS: Dolphins lead series, 7-6; See Miami vs. New Orleans NEW ORLEANS vs. MINNESOTA RS: Vikings lead series, 2-1; See Minnesota vs. New Orleans NEW ORLEANS vs. New Orleans NEW ORLEANS vs. New Orleans NEW ORLEANS vs. New Orleans NEW ORLEANS vs. New Orleans NEW ORLEANS vs. New Orleans NEW ORLEANS vs. New Orleans NEW ORLEANS vs. New Orleans NEW ORLEANS vs. New Orleans NEW ORLEANS vs. New Orleans NEW ORLEANS vs. NEW ENGLAND RS: Patriots lead series, 10-5; See New England vs. New Orleans NEW ORLEANS vs. N.Y. GIANTS

TEAM RESULTS
1969—Saints, 25-24 (NY) 1970—Saints, 14-10 (NO) 1972—Giants, 45-21 (NY)
1972—Giants, 45-21 (NY)
1975—Giants, 28-14 (NY)
1978—Saints, 28-17 (NO)
1979—Saliils, 24-14 (NO) 1981—Giants 20-7 (NY)
1984—Saints, 10-3 (NY)
1985—Giants, 21-13 (NO)
1986—Giants, 20-17 (NY) 1987—Saints, 23-14 (NO)
1972—Giants, 45-21 (NY) 1975—Giants, 28-14 (NY) 1978—Saints, 28-17 (NO) 1979—Saints, 24-14 (NO) 1981—Giants, 20-7 (NY) 1984—Saints, 20-17 (NY) 1985—Giants, 21-13 (NO) 1986—Giants, 20-17 (NY) 1987—Saints, 23-14 (NO) 1998—Giants, 23-14 (NO) 1998—Giants, 24-14 (NO) 1994—Saints, 24-14 (NO) 1994—Saints, 27-22 (NO) 1995—Giants, 45-29 (NY) 1996—Saints 17-3 (NY) 1997—Giants, 14-9 (NY)
1993—Giants, 24-14 (NO)
1994—Saints, 27-22 (NO)
1995—Giants, 45-29 (NY) 1996—Saints 17-3 (NY)
1997—Giants, 14-9 (NY)
1999—Giants, 31-3 (NY)
2001—Glants, 21-13 (NY) 2003—Saints, 45-7 (NO)
2005—Giants, 27-10 (NY*)
2006—Saints, 30-7 (NY)
2009—Saints, 48-27 (NO)
2011—3aints, 47-24 (NO) 2012—Giants, 52-27 (NY)
2015—Saints, 52-49 (NO)
2016—Giants, 16-13 (NY)
1997—Giants, 14-9 (NY) 1999—Giants, 31-3 (NY) 2001—Giants, 21-13 (NY) 2003—Saints, 45-7 (NO) 2005—Giants, 27-10 (NY*) 2006—Saints, 30-7 (NY) 2009—Saints, 48-27 (NO) 2011—Saints, 49-24 (NO) 2012—Giants, 52-27 (NY) 2015—Saints, 52-49 (NO) 2016—Giants, 16-13 (NY) 2018—Saints, 33-18 (NY) 2021—Giants, 27-21 (NO) OT (RS Pts.—Giants 702, Saints 696)
(RS Pts.—Giants 702, Saints 696)
*Saints home game (Hurricane Katrina)
NEW ORLEANS vs. N.Y. JETS RS: Saints lead series, 8-6
1972—Jets, 18-17 (NY)
RS: Salmis lead series, 8-6 1972—Jets, 18-17 (NY) 1977—Jets, 16-13 (NO) 1980—Saints, 21-20 (NY) 1983—Jets, 31-28 (NO) 1986—Jets, 28-23 (NY) 1989—Saints, 29-14 (NO) 1992—Saints, 12-0 (NY) 1995—Saints, 12-0 (NY)
1980—Saints, 21-20 (NY) 1983— Lets, 31-28 (NO)
1986—Jets, 28-23 (NY)
1989—Saints, 29-14 (NO)
1992—Saints, 20-0 (NY) 1005—Saints, 12-0 (NV)
2001—Jets, 16-9 (NO)
2001—Jets, 16-9 (NO) 2005—Saints, 21-19 (NY) 2009—Saints, 24-10 (NO) 2013—Jets, 26-20 (NY)
2009—Saints, 24-10 (NO) 2013— Jots 26-20 (NV)
2017—Seist, 20-20 (NT) 2017—Saints, 31-19 (NO)
2017—Saints, 31-19 (NO) 2021—Saints, 30-9 (NY)
(RS Pts.—Saints 298, Jets 226) NEW ORLEANS vs. PHILADELPHIA
RS: Fagles lead series, 18-13:
RS: Eagles lead series, 18-13; PS: Saints lead series, 3-1
1967—Saints, 31-24 (NO)
Eagles, 48-21 (P) 1968—Eagles, 29-17 (P) 1969—Eagles, 13-10 (P) Saints, 26-17 (NO) 1972—Saints, 21-3 (NO) 1974—Saints, 14-10 (NO) 1977—Eagles, 28-7 (P) 1978—Eagles, 24-17 (NO) 1979—Eagles, 26-14 (NO) 1980—Eagles, 34-21 (NO)
1969—Eagles, 13-10 (P)
Saints, 26-17 (NO)
1972—Saints, 21-3 (NO) 1974—Saints, 14-10 (NO)
1977—Eagles, 28-7 (P)
1978—Eagles, 24-17 (NO)
19/9—Eagles, 26-14 (NO)
1981—Eagles, 34-21 (NO) 1981—Fagles, 31-14 (NO)
1983—Saints, 20-17 (P) OT
19/9—Eagles, 26-14 (NO) 1980—Eagles, 34-21 (NO) 1981—Eagles, 31-14 (NO) 1983—Saints, 20-17 (P) OT 1985—Saints, 23-21 (NO) 1987—Eagles, 27-17 (P) 1989—Saints, 30-20 (NO)
1907—Eagles, 27-17 (P) 1989—Saints, 30-20 (NO)
1989—Saints, 30-20 (NO) 1991—Saints, 13-6 (P)
1992—Eagles, 15-13 (P)
*Faulos 36-30 (MC)
1995—Eagles, 37-20 (P) 1995—Eagles, 15-10 (NO)
2000—Eagles, 21-7 (NO)
2003—Eagles, 33-20 (P)
1993—Eagles, 37-26 (P) 1995—Eagles, 15-10 (NO) 2000—Eagles, 21-7 (NO) 2003—Eagles, 33-20 (P) 2006—Saints, 27-24 (NO) "Saints, 27-24 (NO)
2007—EagleS, 38-23 (NO)
2009—Saints, 48-22 (P)

2012—Saints, 28-13 (NO) 2013—\*Saints, 26-24 (P) 2015-Eagles, 39-17 (P) 2018—Saints, 48-7 (NO) \*\*Saints, 20-14 (NO) 2020—Eagles, 24-21 (P) 2021—Eagles, 40-29 (P) 2022—Saints, 20-10 (P) (RS Pts.—Eagles 716, Saints 653) (PS Pts.—Eagles 98, Saints 93) \*NFC Wild Card Playoff \*\*NFC Divisional Playoff NEW ORLEANS vs. PITTSBURGH RS: Saints lead series, 9-8 1967—Steelers, 14-10 (NO) 1968—Saints, 16-12 (P) Saints, 10 12 (1) Saints, 24-14 (NO) 1969—Saints, 27-24 (NO) 1974—Steelers, 28-7 (NO) 1978—Steelers, 20-14 (P) 1981-Steelers, 20-6 (NO) 1984—Saints, 27-24 (NO) 1987—Saints, 20-16 (P) 1990—Steelers, 9-6 (NO) 1993—Steelers, 37-14 (P) 2002-Saints, 32-29 (NO) 2006-Steelers, 38-31 (P 2010—Saints, 20-10 (NO) 2014—Saints, 35-32 (P) 2018—Saints, 31-28 (NO) 2022—Steelers, 20-10 (P) (RS Pts.—Steelers 375, Saints 330) NEW ORLEANS vs. SAN FRANCISCO RS: 49ers lead series, 49-27-2; PS: 49ers lead series, 1-0 1967-49ers, 27-13 (SF) 1969—Saints, 43-38 (NO) 1970-Tie, 20-20 (SF) 49ers, 38-27 (NO) 1971-49ers, 38-20 (NO) Saints, 26-20 (SF) 1972-49ers, 37-2 (NO) Tie, 20-20 (SF) -49ers, 40-0 (SF) Saints, 16-10 (NO) -49ers, 17-13 (NO) 49ers, 35-21 (SF) 1975-49ers, 35-21 (SF) 49ers, 16-6 (NO) 1976—49ers, 33-3 (SF) 49ers, 27-7 (NO) 1977—49ers, 10-7 (NO) OT 49ers, 20-17 (SF) 1978—Saints, 14-7 (SF) Saints, 24-13 (NO) 1979-Saints, 30-21 (SF) Saints, 31-20 (NO) 1980-49ers, 26-23 (NO) 49ers, 38-35 (SF) OT 1981-49ers, 21-14 (SF) 49ers, 21-17 (NO) 1982-Saints, 23-20 (SF) 1983-49ers, 32-13 (NO) 49ers, 27-0 (SF) 49ers, 30-20 (SF) 49ers, 35-3 (NO) Saints, 20-17 (SF) 49ers, 31-19 (NO) 49ers, 26-17 (SF) Saints, 23-10 (NO) -49ers, 24-22 (NO) Saints, 26-24 (SF) -49ers, 34-33 (NO) 1988-49ers, 30-17 (SF) -49ers, 24-20 (NO) 49ers, 31-13 (SF) 1990—49ers, 13-12 (NO) Saints, 13-10 (SF)





1991—Saints, 10-3 (NO)
49ers, 38-24 (SF)
49ers, 38-24 (SF) 1992—49ers, 16-10 (NO)
49ers, 21-20 (SF) 1993—Saints, 16-13 (NO)
1993—Saints, 16-13 (NO)
49ers, 42-7 (SF) 1994—49ers, 24-13 (SF)
49ers, 35-14 (NO)
1995—49ers, 24-22 (NO)
Saints, 11-7 (SF)
1996—49ers, 27-11 (SF)
49ers, 24-17 (NO)
1997—49ers, 33-7 (SF)
49ers, 23-0 (NO) 1998—49ers, 31-0 (NO)
49ers, 31-20 (SF)
1999—49ers, 28-21 (SF)
Saints, 24-6 (NO)
2000—Saints, 31-15 (NO)
Saints, 31-27 (SF)
2001—49ers, 28-27 (SF)
49ers, 38-0 (NO) 2002—Saints, 35-27 (NO) 2004—Saints, 30-27 (NO)
2004—Saints, 30-27 (NO)
2000—Sairis, 34-10 (NO)
2007—Saints, 31-10 (SF)
2008—Saints 31-17 (NO)
2010—Saints, 25-22 (SF)
2010—Saints, 25-22 (SF) 2011—*49ers, 36-32 (SF) 2012—49ers, 31-21 (NO)
2012—47615, 31-21 (NO) 2013—Saints 23-20 (NO)
2013—Saints, 23-20 (NO) 2014—49ers, 27-24 (NO) OT 2016—Saints, 41-23 (SE)
2016—Saints, 41-23 (SF)
2019—49ers, 48-46 (NO)
2020—Saints, 27-13 (NO) 2022—49ers, 13-0 (SF)
2022—49ers, 13-0 (SF)
(RS Pts.—49ers 1,888, Saints 1,468) (PS Pts.—49ers 36, Saints 32)
(1 3 1 ts. 47c13 30, 3dilits 32)
*NFC Divisional Playoff
*NFC Divisional Playoff NEW ORLEANS vs. SEATTLE
NEW ORLEANS vs. SEATTLE RS: Saints lead series, 10-6;
NEW ORLEANS vs. SEATTLE RS: Saints lead series, 10-6; PS: Seahawks lead series, 2-0
NEW ORLEANS vs. SEATTLE RS: Saints lead series, 10-6; PS: Seahawks lead series, 2-0 1976—Saints, 51-27 (S)
NEW ORLEANS vs. SEATTLE RS: Saints lead series, 10-6; PS: Seahawks lead series, 2-0 1976—Saints, 51-27 (S)
NEW ORLEANS vs. SEATTLE RS: Saints lead series, 10-6; PS: Seahawks lead series, 2-0 1976—Saints, 51-27 (S) 1979—Seahawks, 38-24 (S) 1985—Seahawks, 27-3 (NO) 1988—Saints, 20-10 (S)
NEW ORLEANS vs. SEATTLE RS: Saints lead series, 10-6; PS: Seahawks lead series, 2-0 1976—Saints, 51-27 (S) 1979—Seahawks, 38-24 (S) 1985—Seahawks, 27-3 (NO) 1988—Saints, 20-10 (S)
NEW ORLEANS vs. SEATTLE RS: Saints lead series, 10-6; PS: Seahawks lead series, 2-0 1976—Saints, 51-27 (S) 1979—Seahawks, 38-24 (S) 1985—Seahawks, 27-3 (NO) 1988—Saints, 20-10 (S)
NEW ORLEANS vs. SEATTLE RS: Saints lead series, 10-6; PS: Seahawks lead series, 2-0 1976—Saints, 51-27 (S) 1979—Seahawks, 38-24 (S) 1985—Seahawks, 27-3 (NO) 1988—Saints, 20-10 (S)
NEW ORLEANS vs. SEATTLE RS: Saints lead series, 10-6; PS: Seahawks lead series, 2-0 1976—Saints, 51-27 (S) 1979—Seahawks, 38-24 (S) 1985—Seahawks, 27-3 (NO) 1988—Saints, 20-19 (S) 1991—Saints, 20-19 (NO) 1997—Saints, 20-10 (NO) 2000—Seahawks, 20-10 (S) 2003—Seahawks, 27-10 (S)
NEW ORLEANS vs. SEATTLE RS: Saints lead series, 10-6; PS: Seahawks lead series, 2-0 1976—Saints, 51-27 (S) 1979—Seahawks, 38-24 (S) 1985—Seahawks, 27-3 (NO) 1988—Saints, 20-19 (S) 1991—Saints, 27-24 (NO) 1997—Saints, 20-17 (NO) OT 2000—Seahawks, 20-10 (S) 2003—Seahawks, 21-7 (NO)
NEW ORLEANS vs. SEATTLE RS: Saints lead series, 10-6; PS: Seahawks lead series, 2-0 1976—Saints, 51-27 (S) 1979—Seahawks, 38-24 (S) 1985—Seahawks, 27-3 (NO) 1988—Saints, 20-19 (S) 1991—Saints, 27-24 (NO) 1997—Saints, 20-17 (NO) OT 2000—Seahawks, 20-10 (S) 2003—Seahawks, 21-7 (NO)
NEW ORLEANS vs. SEATTLE RS: Saints lead series, 10-6; PS: Seahawks lead series, 2-0 1976—Saints, 51-27 (S) 1979—Seahawks, 38-24 (S) 1985—Seahawks, 27-3 (NO) 1988—Saints, 20-19 (S) 1991—Saints, 20-17 (NO) 1997—Saints, 20-17 (NO) 2000—Seahawks, 27-10 (S) 2003—Seahawks, 27-10 (S) 2004—Seahawks, 21-7 (NO) 2007—Saints, 28-17 (S) 2010—Saints, 28-17 (S)
NEW ORLEANS vs. SEATTLE RS: Saints lead series, 10-6; PS: Seahawks lead series, 2-0 1976—Saints, 51-27 (S) 1979—Seahawks, 38-24 (S) 1985—Seahawks, 27-3 (NO) 1988—Saints, 20-19 (S) 1991—Saints, 20-17 (NO) 1997—Saints, 20-17 (NO) 1997—Saints, 20-17 (NO) 2000—Seahawks, 27-10 (S) 2004—Seahawks, 27-10 (S) 2004—Seahawks, 27-10 (S) 2010—Saints, 28-17 (NO) 2007—Saints, 28-17 (S) 2010—Saints, 34-19 (NO) *Seahawks, 34-36 (S) 2013—Seahawks, 34-7 (S)
NEW ORLEANS vs. SEATTLE RS: Saints lead series, 10-6; PS: Seahawks lead series, 2-0 1976—Saints, 51-27 (S) 1979—Seahawks, 38-24 (S) 1985—Seahawks, 27-3 (NO) 1988—Saints, 20-19 (S) 1991—Saints, 20-17 (NO) 1997—Saints, 20-17 (NO) OT 2000—Seahawks, 20-10 (S) 2003—Seahawks, 21-7 (NO) 2004—Seahawks, 21-7 (NO) 2001—Saints, 28-17 (S) 2010—Saints, 34-19 (NO)
NEW ORLEANS vs. SEATTLE RS: Saints lead series, 10-6; PS: Seahawks lead series, 2-0 1976—Saints, 51-27 (S) 1979—Seahawks, 38-24 (S) 1985—Seahawks, 27-3 (NO) 1988—Saints, 20-19 (S) 1991—Saints, 20-17 (NO) OT 2000—Seahawks, 20-10 (S) 2003—Seahawks, 20-10 (S) 2003—Seahawks, 21-7 (NO) 2007—Saints, 28-17 (NO) 2010—Saints, 28-17 (S) 2010—Saints, 34-19 (NO)
NEW ORLEANS vs. SEATTLE RS: Saints lead series, 10-6; PS: Seahawks lead series, 2-0 1976—Saints, 51-27 (S) 1979—Seahawks, 38-24 (S) 1985—Seahawks, 27-3 (NO) 1988—Saints, 20-19 (S) 1991—Saints, 20-17 (NO) 1997—Saints, 20-17 (NO) 2000—Seahawks, 20-10 (S) 2003—Seahawks, 21-70 (S) 2004—Seahawks, 21-7 (NO) 2007—Saints, 28-17 (S) 2010—Saints, 34-19 (NO) "Seahawks, 41-36 (S) 2013—Seahawks, 34-15 (S) "*Seahawks, 23-15 (S) 2016—Saints, 28-20 (NO) 2019—Saints, 23-27 (S)
NEW ORLEANS vs. SEATTLE RS: Saints lead series, 10-6; PS: Seahawks lead series, 2-0 1976—Saints, 51-27 (S) 1979—Seahawks, 38-24 (S) 1985—Seahawks, 27-3 (NO) 1988—Saints, 20-19 (S) 1991—Saints, 20-17 (NO) 1997—Saints, 20-17 (NO) 2000—Seahawks, 20-10 (S) 2003—Seahawks, 21-70 (S) 2004—Seahawks, 21-7 (NO) 2007—Saints, 28-17 (S) 2010—Saints, 34-19 (NO) "Seahawks, 41-36 (S) 2013—Seahawks, 34-15 (S) "*Seahawks, 23-15 (S) 2016—Saints, 28-20 (NO) 2019—Saints, 23-27 (S)
NEW ORLEANS vs. SEATTLE RS: Saints lead series, 10-6; PS: Seahawks lead series, 2-0 1976—Saints, 51-27 (S) 1979—Seahawks, 38-24 (S) 1985—Seahawks, 27-3 (NO) 1988—Saints, 20-19 (S) 1991—Saints, 20-17 (NO) 1997—Saints, 20-17 (NO) 2000—Seahawks, 20-10 (S) 2003—Seahawks, 27-10 (S) 2004—Seahawks, 21-7 (NO) 2007—Saints, 28-17 (S) 2010—Saints, 34-19 (NO)
NEW ORLEANS vs. SEATTLE RS: Saints lead series, 10-6; PS: Seahawks lead series, 2-0 1976—Saints, 51-27 (S) 1979—Seahawks, 38-24 (S) 1985—Seahawks, 27-3 (NO) 1988—Saints, 20-19 (S) 1997—Saints, 20-17 (NO) 1997—Saints, 20-17 (NO) OT 2000—Seahawks, 20-10 (S) 2003—Seahawks, 27-10 (S) 2004—Seahawks, 27-10 (S) 2001—Saints, 28-17 (S) 2010—Saints, 28-17 (S) 2010—Saints, 28-17 (S) 2011—Saints, 28-17 (S) 2013—Seahawks, 41-36 (S) 2013—Seahawks, 34-7 (S) "Seahawks, 23-15 (S) 2016—Saints, 33-27 (S) 2019—Saints, 33-27 (S) 2021—Saints, 39-32 (NO) (RS Pts.—Seahawks, 37, Saints 351) (PS Pts.—Seahawks, 64 Saints, 51)
NEW ORLEANS vs. SEATTLE RS: Saints lead series, 10-6; PS: Seahawks lead series, 2-0 1976—Saints, 51-27 (S) 1979—Seahawks, 38-24 (S) 1985—Seahawks, 27-3 (NO) 1988—Saints, 20-19 (S) 1991—Saints, 20-17 (NO) 1997—Saints, 20-17 (NO) 2000—Seahawks, 20-10 (S) 2003—Seahawks, 27-10 (S) 2004—Seahawks, 27-10 (S) 2004—Seahawks, 21-7 (NO) 2007—Saints, 28-17 (S) 2010—Saints, 34-19 (NO)
NEW ORLEANS vs. SEATTLE RS: Saints lead series, 10-6; PS: Seahawks lead series, 2-0 1976—Saints, 51-27 (S) 1979—Seahawks, 38-24 (S) 1985—Seahawks, 27-3 (NO) 1988—Saints, 20-19 (S) 1991—Saints, 20-17 (NO) 1997—Saints, 27-24 (NO) 1997—Saints, 27-24 (NO) 1997—Saints, 27-17 (NO) 2000—Seahawks, 27-10 (S) 2003—Seahawks, 27-10 (S) 2004—Seahawks, 21-7 (NO) 2017—Saints, 28-17 (S) 2010—Saints, 34-19 (NO)
NEW ORLEANS vs. SEATTLE RS: Saints lead series, 10-6; PS: Seahawks lead series, 2-0 1976—Saints, 51-27 (S) 1979—Seahawks, 38-24 (S) 1985—Seahawks, 27-3 (NO) 1988—Saints, 20-19 (S) 1991—Saints, 20-17 (NO) 1997—Saints, 20-17 (NO) 2000—Seahawks, 20-10 (S) 2003—Seahawks, 21-7 (NO) 2004—Seahawks, 21-7 (NO) 2007—Saints, 34-19 (NO) "Seahawks, 41-36 (S) 2013—Seahawks, 41-36 (S) 2014—Saints, 33-27 (S) 2021—Saints, 33-27 (S) 2021—Saints, 33-27 (S) 2022—Saints, 33-32 (NO) (RS Pts.—Seahawks 379, Saints 351) (PS Pts.—Seahawks 44, Saints 51) "**VFC Wild Card Playoff "**VFC Divisional Playoff NEW ORLEANS vs. TAMPA BAY
NEW ORLEANS vs. SEATTLE RS: Saints lead series, 10-6; PS: Seahawks lead series, 2-0 1976—Saints, 51-27 (S) 1979—Seahawks, 38-24 (S) 1985—Seahawks, 27-3 (NO) 1988—Saints, 20-19 (S) 1991—Saints, 20-17 (NO) 1997—Saints, 20-17 (NO) OT 2000—Seahawks, 20-10 (S) 2003—Seahawks, 21-7 (NO) 2004—Seahawks, 21-7 (NO) 2007—Saints, 28-17 (S) 2010—Saints, 28-17 (S) 2010—Saints, 34-19 (NO)
NEW ORLEANS vs. SEATTLE RS: Saints lead series, 10-6; PS: Seahawks lead series, 2-0 1976—Saints, 51-27 (S) 1979—Seahawks, 38-24 (S) 1985—Seahawks, 27-3 (NO) 1988—Saints, 20-19 (S) 1991—Saints, 20-17 (NO) 1997—Saints, 20-17 (NO) OT 2000—Seahawks, 20-10 (S) 2003—Seahawks, 21-7 (NO) 2004—Seahawks, 21-7 (NO) 2007—Saints, 28-17 (S) 2010—Saints, 28-17 (S) 2010—Saints, 34-19 (NO)
NEW ORLEANS vs. SEATTLE RS: Saints lead series, 10-6; PS: Seahawks lead series, 2-0 1976—Saints, 51-27 (S) 1979—Seahawks, 38-24 (S) 1985—Seahawks, 27-3 (NO) 1988—Saints, 20-19 (S) 1991—Saints, 20-17 (NO) 1997—Saints, 20-17 (NO) OT 2000—Seahawks, 20-10 (S) 2003—Seahawks, 21-7 (NO) 2004—Seahawks, 21-7 (NO) 2007—Saints, 28-17 (S) 2010—Saints, 28-17 (S) 2010—Saints, 34-19 (NO)
NEW ORLEANS vs. SEATTLE RS: Saints lead series, 10-6; PS: Seahawks lead series, 2-0 1976—Saints, 51-27 (S) 1979—Seahawks, 38-24 (S) 1985—Seahawks, 27-3 (NO) 1988—Saints, 20-19 (S) 1991—Saints, 20-17 (NO) 1997—Saints, 20-17 (NO) OT 2000—Seahawks, 20-10 (S) 2003—Seahawks, 21-7 (NO) 2004—Seahawks, 21-7 (NO) 2007—Saints, 28-17 (S) 2010—Saints, 28-17 (S) 2010—Saints, 34-19 (NO)
NEW ORLEANS vs. SEATTLE RS: Saints lead series, 10-6; PS: Seahawks lead series, 2-0 1976—Saints, 51-27 (S) 1979—Seahawks, 38-24 (S) 1985—Seahawks, 27-3 (NO) 1988—Saints, 20-19 (S) 1991—Saints, 20-17 (NO) 1997—Saints, 20-17 (NO) OT 2000—Seahawks, 20-10 (S) 2003—Seahawks, 21-7 (NO) 2004—Seahawks, 21-7 (NO) 2007—Saints, 28-17 (S) 2010—Saints, 28-17 (S) 2010—Saints, 34-19 (NO)
NEW ORLEANS vs. SEATTLE RS: Saints lead series, 10-6; PS: Seahawks lead series, 2-0 1976—Saints, 51-27 (S) 1979—Seahawks, 38-24 (S) 1985—Seahawks, 27-3 (NO) 1988—Saints, 20-19 (S) 1991—Saints, 20-17 (NO) 1997—Saints, 20-17 (NO) OT 2000—Seahawks, 20-10 (S) 2003—Seahawks, 21-7 (NO) 2004—Seahawks, 21-7 (NO) 2007—Saints, 28-17 (S) 2010—Saints, 28-17 (S) 2010—Saints, 34-19 (NO)
NEW ORLEANS vs. SEATTLE RS: Saints lead series, 10-6; PS: Seahawks lead series, 2-0 1976—Saints, 51-27 (S) 1979—Seahawks, 38-24 (S) 1985—Seahawks, 27-3 (NO) 1988—Saints, 20-19 (S) 1991—Saints, 20-17 (NO) 1997—Saints, 20-17 (NO) OT 2000—Seahawks, 20-10 (S) 2003—Seahawks, 21-7 (NO) 2004—Seahawks, 21-7 (NO) 2007—Saints, 28-17 (S) 2010—Saints, 28-17 (S) 2010—Saints, 34-19 (NO)
NEW ORLEANS vs. SEATTLE RS: Saints lead series, 10-6; PS: Seahawks lead series, 2-0 1976—Saints, 51-27 (S) 1979—Seahawks, 38-24 (S) 1985—Seahawks, 27-3 (NO) 1988—Saints, 20-19 (S) 1991—Saints, 20-17 (NO) 1997—Saints, 20-17 (NO) OT 2000—Seahawks, 20-10 (S) 2003—Seahawks, 21-7 (NO) 2004—Seahawks, 21-7 (NO) 2007—Saints, 28-17 (S) 2010—Saints, 28-17 (S) 2010—Saints, 34-19 (NO)
NEW ORLEANS vs. SEATTLE RS: Saints lead series, 10-6; PS: Seahawks lead series, 2-0 1976—Saints, 51-27 (S) 1979—Seahawks, 38-24 (S) 1985—Seahawks, 27-3 (NO) 1988—Saints, 20-19 (S) 1991—Saints, 20-17 (NO) 1997—Saints, 20-17 (NO) OT 2000—Seahawks, 20-10 (S) 2003—Seahawks, 21-7 (NO) 2004—Seahawks, 21-7 (NO) 2007—Saints, 28-17 (S) 2010—Saints, 28-17 (S) 2010—Saints, 34-19 (NO)
NEW ORLEANS vs. SEATTLE RS: Saints lead series, 10-6; PS: Seahawks lead series, 2-0 1976—Saints, 51-27 (S) 1979—Seahawks, 38-24 (S) 1985—Seahawks, 27-3 (NO) 1988—Saints, 20-19 (S) 1991—Saints, 20-17 (NO) 1997—Saints, 20-17 (NO) OT 2000—Seahawks, 20-10 (S) 2003—Seahawks, 21-7 (NO) 2004—Seahawks, 21-7 (NO) 2007—Saints, 28-17 (S) 2010—Saints, 28-17 (S) 2010—Saints, 34-19 (NO)
NEW ORLEANS vs. SEATTLE RS: Saints lead series, 10-6; PS: Seahawks lead series, 2-0 1976—Saints, 51-27 (S) 1979—Seahawks, 38-24 (S) 1985—Seahawks, 27-3 (NO) 1988—Saints, 20-19 (S) 1991—Saints, 20-17 (NO) 1997—Saints, 20-17 (NO) 1997—Saints, 20-17 (NO) 2003—Seahawks, 27-10 (S) 2004—Seahawks, 27-10 (S) 2004—Seahawks, 21-7 (NO) 2007—Saints, 28-17 (S) 2010—Saints, 28-17 (S) 2011—Saints, 28-17 (S) 2013—Seahawks, 41-36 (S) 2013—Seahawks, 34-7 (S) "Seahawks, 34-7 (S) "Seahawks, 23-15 (S) 2016—Saints, 28-20 (NO) 2019—Saints, 33-27 (S) 2021—Saints, 33-32 (NO) (RS Pts.—Seahawks 379, Saints 351) (PS Pts.—Seahawks 379, Saints 51) "MFC Wild Card Playoff "MFC Divisional Playoff NEW ORLEANS vs. TAMPA BAY RS: Saints lead series, 39-23;

ALL-TIME TEA
1990—Saints, 35-7 (NO)
1991—Saints, 23-7 (NO)
1990—Saints, 33-7 (NO) 1991—Saints, 23-21 (NO) 1992—Saints, 23-21 (NO) 1994—Saints, 9-7 (TB)
1994—Saints, 9-7 (TB)
1996—Buccaneers, 13-7 (1B)
1996—Buccaneers, 13-7 (TB) 1998—Saints, 9-3 (NO) 1999—Buccaneers, 31-16 (NO) 2001—Buccaneers, 48-21 (TB)
2001—Buccaneers, 48-21 (TB)
2002—Saints, 26-20 (TB) OT
Saints, 23-20 (NO)
2003—Saints, 17-14 (TB)
Buccaneers, 14-7 (NO)
2004—Buccaneers, 20-17 (NO) Saints, 21-17 (TB)
2005—Buccaneers, 10-3 (Baton Rouge)
Buccaneers, 27-13 (TB)
2006—Saints, 24-21 (NO)
Saints, 31-14 (TB)
2007—Buccaneers, 31-14 (TB)
Buccaneers, 27-23 (NO) 2008—Saints, 24-20 (NO)
Buccaneers, 23-20 (TB)
2009—Saints, 38-7 (TB)
Buccaneers, 20-17 (NO) OT
2010—Saints, 31-6 (TB)
Buccaneers, 23-13 (NO)
2011—Buccaneers, 26-20 (TB)
Saints, 27-16 (NO) 2012—Saints, 35-28 (TB)
Saints, 41-0 (NO)
2013—Saints, 16-14 (TB) Saints, 42-17 (NO)
Saints, 42-17 (NO)
2014—Saints, 37-31 (NO) OT
Saints, 23-20 (TB) 2015—Buccaneers, 26-19 (NO)
Saints, 24-17 (TB)
2016—Buccaneers, 16-11 (TB)
Saints, 31-24 (NO)
2017—Saints, 30-10 (NO)
Buccaneers, 31-24 (TB) 2018—Buccaneers, 48-40 (NO)
Saints, 28-14 (TB)
2019—Saints, 31-24 (NO)
Saints, 34-17 (TB) 2020—Saints, 34-23 (NO)
2020—Saints, 34-23 (NO)
Saints, 38-3 (TB)
*Buccaneers, 30-20 (NO) 2021—Saints, 36-27 (NO)
Saints, 9-0 (TB)
2022—Buccaneers, 20-10 (NO)
Buccaneers, 17-16 (TB)
(RS Pts.—Saints 1,424, Buccaneers 1,158)
(PS Pts.—Buccaneers 30, Saints 20)  NEW ORLEANS vs. *TENNESSEE
RS: Titans lead series, 9-6-1
1971—Tie, 13-13 (H)
1978—Oilers, 17-12 (NO) 1981—Saints, 27-24 (H) 1984—Saints, 27-10 (H) 1987—Saints, 24-10 (NO)
1981—Saints, 27-24 (H)
1904—3diffs, 27-10 (F) 1987—Saints 24-10 (NO)
1 1990—Ollers, 23-10 (H)
1993—Saints, 33-21 (NO) 1996—Oilers, 31-14 (NO) 1999—Titans, 24-21 (NO) 2003—Titans, 27-12 (T)
1996—Oilers, 31-14 (NO)
1999—Titans, 24-21 (NO)
2003—IIIans, 27-12 (1)
2007—Titans, 31-14 (NO) 2011—Saints, 22-17 (T)
2015—Titans, 34-28 (NO) OT
2007—Irlans, 31-14 (NO) 2011—Saints, 22-17 (T) 2015—Titlans, 34-28 (NO) OT 2019—Saints, 38-28 (T) 2021—Titlans, 23-21 (T) (QS Dts. Titlans, 24.2)
2021—Titans, 23-21 (T)
(NOT IS.— Halls 304, Jaills 342)
*Franchise in Houston prior to 1997; known as Oilers prior to 1999
NEW ORLEANS vs. *WASHINGTON
RS: Commanders lead series, 17-11
1967—Redskins, 30-10 (NO)
Saints, 30-14 (W)
1968—Saints, 37-17 (NO)

VS. IEAW RESULTS
1969—Redskins, 26-20 (NO)
Redskins, 17-14 (W)
1971—Redskins, 24-14 (W)
1973—Saints, 19-3 (NO) 1975—Redskins, 41-3 (W)
1979—Saints, 14-10 (W) 1980—Redskins, 22-14 (W)
1982—Redskins, 27-10 (NO)
1986—Redskins, 14-6 (NO)
1988—Redskins, 27-24 (W)
1989—Redskins, 16-14 (NO)
1990—Redskins, 31-17 (W)
1992—Saints, 20-3 (NO)
1994—Redskins, 38-24 (NO)
2001—Redskins, 40-10 (NO)
2002—Saints, 43-27 (W)
2003—Saints, 24-20 (W)
2006—Redskins, 16-10 (NO)
2008—Redskins, 29-24 (W)
2009—Saints, 33-30 (W) OT
2012—Redskins, 40-32 (NO)
2015—Redskins, 47-14 (W)
2017—Saints, 34-31 (NO) OT
2018—Saints, 43-19 (NO)
2021—Saints, 33-22 (W)
(RS Pts.—Commanders 681, Saints 590)
*Franchise known as Redskins prior to 2020
Washington Football Team prior to 2022
N.Y. GIANTS vs. ARIZONA
RS: Giants lead series, 80-46-2;
See Arizona vs. N.Y. Giants
N.Y. GIANTS vs. ATLANTA
DC E   1444

RS: Falcons lead series, 14-11; PS: Giants lead series, 1-0: See Atlanta vs. N.Y. Giants N.Y. GIANTS vs. BALTIMORE RS: Ravens lead series, 4-3; RS: Ravens lead series, 4-3; PS: Ravens lead series, 1-0; See Baltimore vs. N.Y. Giants N.Y. GiANTS vs. BUFFALO RS: Bills lead series, 7-0; See Buffalo vs. N.Y. Giants N.Y. GiANTS vs. CAROLINA RS: Series lide 6-6; RS: Series tied, 6-6; PS: Panthers lead series, 1-0; See Carolina vs. N.Y. Giants N.Y. GIANTS vs. CHICAGO RS: Bears lead series, 31-22-2; PS: Bears lead series, 5-3; See Chicago vs. N.Y. Giants N.Y. GIANTS vs. CINCINNATI RS: Bengals lead series, 6-5; See Cincinnati vs. N.Y. Giants N.Y. GIANTS vs. CLEVELAND RS: Browns lead series, 27-21-2; PS: Series tied, 1-1; See Cleveland vs. N.Y. Giants
N.Y. GIANTS vs. DALLAS
RS: Cowboys lead series, 73-46-2;

RS: Cowboys tead series, 1-0; See Dallas vs. N.Y. Giants N.Y. GIANTS vs. DENVER RS: Broncos lead series, 7-6; Sea Denver vs. N.Y. Giants N.Y. GIANTS vs. DETROIT RS: Lions lead series, 24-21-1; PS: Lions lead series, 24-21-1; See Detroit vs. N.Y. Giants N.Y. GIANTS vs. CEREBRAY

N.Y. GIANTS vs. GREEN BAY RS: Packers lead series, 29-24-2; PS: Packers lead series, 5-3; See Green Bay vs. N.Y. Giants N.Y. GIANTS vs. HOUSTON RS: Giants lead series, 5-1; See Houston vs. N.Y. Giants



1989—Buccaneers, 20-10 (TB)



N.Y. GIANTS vs. INDIANAPOLIS
RS: Colts lead series 10-7:
RS: Colts lead series, 10-7; PS: Colts lead series, 2-0;
Coo Indiananolis ve M V Ciante
See Indianapolis vs. N.Y. Giants N.Y. GIANTS vs. JACKSONVILLE
DC. Corion find A A.
RS: Series tied, 4-4; See Jacksonville vs. N.Y. Giants N.Y. GIANTS vs. KANSAS CITY
See Jacksonville vs. N.Y. Glants
N.Y. GIANTS VS. KANSAS CITY
RS: Giants lead series, 11-4;
See Kansas City vs. N.Y. Giants
N.Y. GIANTS vs. LAS VEGAS
RS: Raiders lead series, 8-6;
See Las Venas vs. N.V. Giants
N.Y. GIANTS vs. L.A. CHARGERS RS: Chargers lead series, 8-5;
RS: Charners lead series 8.5:
Soo I A Chargore ve MV Ciante
NV CIANTS VS. N. I. GIAIRS
See L.A. Čhargers vs. N.Y. Giants N.Y. GIANTS vs. L.A. RAMS RS: Rams lead series, 28-16;
RS: Rallis lead selles, 28-10;
PS: Series tied, 1-1; See L.A. Rams vs. N.Y. Giants
See L.A. Rams vs. N.Y. Glants
N.Y. GIANTS vs. MIAMI
RS: Giants lead series, 7-3;
See Miami vs. N.Y. Giants
N.Y. GIANTS vs. MINNESOTA
RS: Vikings lead series, 17-10;
PS: Giants lead series, 3-1:
RS: Vikings lead series, 17-10; PS: Giants lead series, 3-1; See Minnesota vs. N.Y. Giants
N.Y. GIANTS vs. NEW ENGLAND
RS: Patriots lead series, 7-4
PS: Giants lead series, 7-1
PS: Giants lead series, 2-0; See New England vs. N.Y. Giants
N.Y. GIANTS vs. NEW ORLEANS
DS: Ciante load corios 17.14:
RS: Giants lead series, 17-14; See New Orleans vs. N.Y. Giants
NV CIANTS AS N.V. IETS
N.Y. GIANTS vs. N.Y. JETS
RS: Giants lead series, 8-6
1970—Giants, 22-10 (NYJ)
1974—Jets, 26-20 (New Haven) OT
1970—Giants, 22-10 (NYJ) 1974—Jets, 26-20 (New Haven) OT 1981—Jets, 26-7 (NYG) 1984—Giants, 20-10 (NYJ) 1987—Giants, 20-7 (NYG) 1988—Jets, 27-21 (NYJ) 1993—Jets, 10-6 (NYG) 1996—Giants, 13-6 (NYJ) 1999—Giants, 41-28 (NYG) 2003—Giants, 31-28 (NYJ) OT 2007—Giants, 35-24 (NYG) 2011—Giants, 29-14 (NYJ) 2015—Jets, 23-20 (NYG) OT 2019—Jets, 34-27 (NYJ) (RS Pts.—Giants 312, Jets 273) N.Y. GIANTS vs. PHILADELPHIA RS: Eagles lead series, 89-85-2:
1984—Giants, 20-10 (NYJ)
1987—Giants, 20-7 (NYG)
1988—Jets, 27-21 (NYJ)
1993—Jets, 10-6 (NYG)
1996—Giants, 13-6 (NYJ)
1999—Giants, 41-28 (NYG)
2003—Giants, 31-28 (NYJ) OT
2007—Giants, 35-24 (NYG)
2011—Giants, 29-14 (NY.I)
2015— Jets 23-20 (NYG) OT
2010 36(5, 20 20 (NY 6) 01 2019— lets 34-27 (NY I)
(RS PtsGiants 312 Lets 273)
N V CIANTS vs DHII ADEI DHIA
DC: Engles lend series 00 05 2:
1933—Giants, 56-0 (NY)
Giants, 20-14 (P) 1934—Giants, 17-0 (NY)
Eagles, 6-0 (P)
1935—Giants, 10-0 (NY)
1935—Giants, 10-0 (NY) Giants, 21-14 (P) 1936—Eagles, 10-7 (P) Giants, 21-17 (NY)
1936—Eagles, 10-7 (P)
Giants, 21-17 (NY)
Giants, 21-17 (NY) 1937—Giants, 16-7 (P)
Giants, 21-0 (NY)
Giants, 21-0 (NY) 1938—Eagles, 14-10 (P) Ciants, 17-7 (NY)
Giants 17-7 (NY)
Giants, 17-7 (NY) 1939—Giants, 13-3 (P) Giants, 27-10 (NX)
Giants, 27-10 (NY)
1940—Giants, 20-14 (P)
1940—Giants, 20-14 (P) Giants, 17-7 (NY)
1941—Giants, 24-0 (P)
Giants, 16-0 (NY) 1942—Giants, 35-17 (NY)
1942—Giants, 35-17 (NY)
Giants, 14-0 (P) 1944—Eagles, 24-17 (NY)
1944—Eagles, 24-17 (NY)
Tie, 21-21 (P)
1945—Eagles, 38-17 (P)
Giants, 28-21 (NY)

TE/	AM RESULTS
1946-	-Eagles, 24-14 (P)
1947-	Giants, 45-17 (NY) –Eagles, 23-0 (P)
1948-	Eagles, 41-24 (NY) -Eagles, 45-0 (P)
1949-	Eagles, 35-14 (NY) -Eagles, 24-3 (NY)
	Eagles, 17-3 (P)
1950-	-Giants, 7-3 (NY) Giants, 9-7 (P) -Giants, 26-24 (NY)
1951-	-Giants, 26-24 (NY) Giants, 23-7 (P) -Giants, 31-7 (P)
1952-	Fadles 14-10 (NY)
1953-	-Eagles, 30-7 (P)
1954-	Giants, 37-28 (NY)  -Giants, 27-14 (NY)  Eagles, 29-14 (P)
1955-	-Eagles, 27-17 (P)
1956-	Giants, 31-7 (NÝ) -Giants, 20-3 (NY) Giants, 21-7 (P)
1957-	Giants, 21-7 (P) -Giants, 24-20 (P)
1958-	Giants, 13-0 (NÝ) -Eagles, 27-24 (P)
1959-	Eagles, 49-21 (P)
1960-	Giants, 24-7 (NY) -Eagles, 17-10 (NY)
1961-	Eagles, 31-23 (P) -Giants, 38-21 (NY)
1962-	Giants, 28-24 (P) -Giants, 29-13 (P)
1963-	Giants, 19-14 (ŃY) -Giants, 37-14 (P)
1964-	Giants, 42-14 (NY) -Eagles, 38-7 (P)
1965-	Eagles, 23-17 (NY)
	-Giants, 16-14 (P) Giants, 35-27 (NY)
1966-	Giants, 35-27 (NY) -Eagles, 35-17 (P) Eagles, 31-3 (NY)
1967- 1968-	-Giants, 44-7 (NY) -Giants, 34-25 (P)
1969-	Giants, 7-6 (NY)
1909-	–Eagles, 23-20 (NY) –Giants, 30-23 (NY)
1971-	Eagles, 23-20 (P) -Eagles, 23-7 (P)
1972-	Eagles, 41-28 (NY) –Giants, 27-12 (P)
1772	Giants, 62-10 (NY)
1973-	-Tie, 23-23 (NY)
1974-	Eagles, 20-16 (P) -Eagles, 35-7 (P)
1975-	Eagles, 20-7 (New Haven) -Giants, 23-14 (P) Eagles, 13-10 (NY)
1976-	_Fanles 20.7 (P)
1977-	Eagles, 20-7 (17)  Eagles, 10-0 (NY)  -Eagles, 28-10 (NY)
1978-	Eagles, 17-14 (P) -Eagles, 19-17 (NY)
1979-	Eagles, 20-3 (P) -Fagles 23-17 (D)
1980-	Eagles, 23-17 (17) Eagles, 17-13 (NY) –Eagles, 35-3 (P)
1981-	EagleS, 31-16 (NY)
1701-	-Eagles, 24-10 (NY) Giants, 20-10 (P)
1982-	*Giants, 27-21 (P) -Giants, 23-7 (NY)
1983-	Giants, 26-24 (P) –Eagles, 17-13 (NY)
1984-	Giants, 23 7 (NT) Giants, 26-24 (P) –Eagles, 17-13 (NY) Giants, 23-0 (P) –Giants, 28-27 (NY)
1985-	Eagles, 24-10 (P) -Giants, 21-0 (NY)
. 30	- ··· · - · · · ·

1986-	Giants, 16-10 (P) OT -Giants, 35-3 (NY)
	Giants, 17-14 (P)
1987–	-Giants, 20-17 (P) Giants, 23-20 (NY) O
1988–	-Eagles, 24-13 (P) Fagles, 23-17 (NY) O
1989–	-Eagles, 21-19 (P) Eagles, 24-17 (NY)
1990–	-Giants 27-20 (NY)
1991–	-Eagles, 30-7 (P)
1992-	Eagles, 19-14 (NY) -Eagles, 47-34 (NY)
1993–	Eagles, 20-10 (P) -Giants, 21-10 (NY)
1994-	Giants, 7-3 (P) -Giants, 28-23 (NY)
1995–	Giants, 16-13 (P) -Eagles, 17-14 (NY)
1996-	Eagles, 28-19 (P) -Fagles, 19-10 (NY)
1997–	Eagles, 24-0 (P)
1998–	Giants, 31-17 (NY) Giants, 31-21 (P) -Giants, 20-0 (NY)
	Giants, 20-10 (P)
1999–	-Giants, 16-15 (NY) Giants, 23-17 (P) OT -Giants, 33-18 (P)
2000–	Giants, 24-7 (NY)
	**Giants, 20-10 (NY)
2001–	-Eagles, 10-9 (NY)
2002-	Eagles, 24-21 (P) -Eagles, 17-3 (P)
2003-	-Lagles, 17-3 (F) Giants, 10-7 (NY) OT -Eagles, 14-10 (NY) -Eagles, 28-10 (P)
2004-	-Eagles, 31-17 (P)
2005-	Eagles, 27-6 (NY) -Giants, 27-17 (NY)
2006-	Giants, 26-23 (P) OT -Giants, 30-24 (P) OT
	Eagles, 36-22 (NY)
2007–	*Eagles, 23-20 (P) -Giants, 16-3 (NY) Giants, 16-13 (P)
2008-	Giants, 16-13 (P) -Giants, 36-31 (P)
	Eagles, 20-14 (NY)
2009-	**Eagles, 23-11 (NY) -Eagles, 40-17 (P)
2010-	Eagles, 45-38 (NY) -Eagles, 27-17 (P)
2011–	Eagles, 38-31 (NY) -Giants 29-16 (P)
2012-	Eagles, 17-10 (NY)
2013-	-Eagles, 19-17 (P) Giants, 42-7 (NY) -Eagles, 36-21 (NY)
	Giants, 15-7 (P)  -Eagles, 27-0 (P)
2014-	Eagles, 34-26 (NY)
2015–	-Eagles, 27-7 (P) Fagles, 35-30 (NY)
2016–	-Giants, 28-23 (NY) Eagles, 24-19 (P)
2017–	-Eagles, 27-24 (P) Eagles, 34-29 (NY)
2018–	-Eagles, 34-13 (NY) Eagles, 25-22 (P)
2019–	Eagles, 23-17 (P) OT Eagles, 34-17 (NY)
2020-	_Fanles 22-21 (P)
2021-	Giants, 27-17 (NY)  -Giants, 13-7 (NY)
2022-	Eagles, 34-10 (P) -Eagles, 48-22 (NY)
	Eagles, 22-16 (P)





(RS Pts.—Eagles 3,416, Giants 3,384)
(RS Pts.—Eagles 3,416, Giants 3,384) (PS Pts.—Eagles 115, Giants 85) *NFC Wild Card Playoff
**NFC Divisional Playoff
N.Y. GIANTS vs. *PITTSBURGH RS: Giants lead series, 44-31-3
1933—Giants, 23-2 (P)
Giants, 27-3 (NY) 1934—Giants, 14-12 (P)
Giants, 17-7 (NY) 1935—Giants, 42-7 (P)
Cianto 13.0 (NIV)
1936—Pirates, 10-7 (P) 1937—Giants, 10-7 (P) Giants, 17-0 (NV)
1938—Giants, 27-14 (P)
Pirates, 13-10 (NY) 1939—Giants, 14-7 (P)
Giants, 23-7 (NY)
1940—Tie, 10-10 (P) Giants, 12-0 (NY)
Giants, 12-0 (NY) 1941—Giants, 37-10 (P) Giants, 28-7 (NY)
1942—Steelers, 13-10 (P) Steelers, 17-9 (NY)
1945—Giants, 34-6 (P)
Steelers, 21-7 (NY)
Giants. /-U (NY)
1947—Steelers, 38-21 (NY) Steelers, 24-7 (P)
1948—Giants, 34-27 (NY)
Steelers, 38-28 (P) 1949—Steelers, 28-7 (P) Steelers, 21-17 (NY)
Steelers, 21-17 (NY) 1950—Giants, 18-7 (P)
Steelers, 17-6 (NY)
1951—Tie, 13-13 (P) Giants, 14-0 (NY)
1952—Steelers, 63-7 (P) 1953—Steelers, 24-14 (P)
Steelers, 14-10 (NY)
1954—Giants, 30-6 (P) Giants, 24-3 (NY)
1955—Steelers, 30-23 (P) Steelers, 19-17 (NY)
1956—Giants, 38-10 (NY)
Giants, 17-14 (P) 1957—Giants, 35-0 (NY)
Steelers, 21-10 (P) 1958—Giants, 17-6 (NY)
Steelers, 31-10 (P)
1959—Giants, 21-16 (P) Steelers, 14-9 (NY)
1960—Giants, 19-17 (P)
Giants, 27-24 (NY) 1961—Giants, 17-14 (P)
Giants, 42-21 (NY) 1962—Giants, 31-27 (P)
Steelers, 20-17 (NY)
Giants, 33-17 (NY)
1964—Steelers, 27-24 (P) Steelers, 44-17 (NY)
1965—Giants, 23-13 (P)
Giants, 35-10 (NY) 1966—Tie, 34-34 (P)
Steelers, 47-28 (NY) 1967—Giants, 27-24 (P)
1967—Giants, 27-24 (P) Giants, 28-20 (NY) 1968—Giants, 34-20 (P) 1969—Giants, 10-7 (NY) Giants, 21-17 (P)
1969—Giants, 10-7 (NY)
1976—Steelers, 27-0 (NÝ)
1971—Steelers, 17-13 (P) 1976—Steelers, 27-0 (NV) 1985—Giants, 28-10 (NY) 1991—Giants, 23-20 (P) 1994—Steelers, 10-6 (NY)
1994—Steelers, 10-6 (NY)

2000—Giants, 30-10 (NY)   2004—Steelers, 33-30 (NY)   2008—Giants, 21-14 (P)   2012—Steelers, 24-10 (NY)   2016—Steelers, 24-14 (P)   2020—Steelers, 26-16 (NY) (RS Pts.—Giants 1,530, Steelers 1,320)   **Steelers known as Pirates prior to 1940   N.Y. GIANTS vs. SAN FRANCISCO   RS: Series lied, 17-17; PS: Series lied, 18-14 (NY)   1956—Giants, 23-14 (NY)   1960—Giants, 21-19 (SF)   1963—Giants, 24-19 (SF)   1975—Giants, 26-23 (SF)   1977—Giants, 20-17 (NY)   1978—Giants, 22-10 (NY)   1979—Giants, 20-17 (NY)   1979—Giants, 21-10 (SF)   1981—49ers, 17-10 (SF)   1984—49ers, 31-10 (NY)   1985—49ers, 31-10 (NY)   1986—Giants, 21-17 (SF)   1985—"Giants, 21-17 (SF)   1985—Giants, 21-17 (SF)   1985—Giants, 21-17 (NY)   1988—49ers, 20-17 (NY)   1988—49ers, 31-21 (NY)   1989—49ers, 31-3 (SF)   1991—Giants, 16-14 (NY)   1992—49ers, 31-3 (SF)   1991—Giants, 16-14 (NY)   1993—49ers, 31-3 (SF)   1995—49ers, 31-16 (NY)   1992—49ers, 31-16 (NY)   1993—49ers, 31-7 (SF)   2002—49ers, 16-13 (NY)   1994—49ers, 31-16 (NY)   1995—49ers, 20-6 (SF)   1996—49ers, 31-7 (SF)   2002—49ers, 16-10 (NY)   2011—49ers, 31-5 (NY)   2011—49ers, 31-2 (SF)   2014—49ers, 31-2 (SF)   2015—Giants, 20-7 (NY)   2017—49ers, 30-27 (NY)   2017—49ers, 31-21 (SF)   2018—Giants, 20-17 (SF) OT   2012—Giants, 20-27 (NY)   2015—Giants, 20-17 (SF)   2014—49ers, 31-2 (SF)   2015—Giants, 20-17 (SF)   2016—Giants, 20-17 (SF)   2017—6iants, 32-10 (NY)   2018—Giants, 27-21 (SF)   2018—Giants, 27-21 (SF)   2019—Giants, 28-16 (NY)   2019—Giants, 29-17 (NY)   2011—Giants, 32-29 (NY)   2011—Giants, 32-30 (NY)   2015—Giants, 29-17 (NY)   2017—Giants, 32-30 (NY)   2017—Seahawks, 30-28 (S)   20105—Seahawks, 30-28 (S)   2011—Seahawks, 30-29 (NY)   2011—Seahawks, 30-27 (NY)   2011—Seahawks, 30-27 (NY)   2011—Seahawks, 30-27 (NY)   2011—Seahawks, 30-27 (NY)   2011—Seahawks, 30-27 (NY)   2	ALL-TIME TE
2016—Steelers, 24-14 (IY) 2020—Steelers, 26-16 (INY) (RS Pts.—Giants 1,530, Steelers 1,320) 'Steelers known as Pirates prior to 1940 N.Y. GIANTS vs. SAN FRANCISCO RS: Series tied, 17-17; PS: Series tied, 4-4 1952—Giants, 23-14 (INY) 1956—Giants, 38-21 (SF) 1957—49ers, 27-17 (INY) 1960—Giants, 21-19 (SF) 1963—Giants, 48-14 (INY) 1968—49ers, 26-10 (INY) 1972—Giants, 22-37 (SF) 1975—Giants, 20-17 (INY) 1978—Giants, 20-17 (INY) 1979—Giants, 22-10 (INY) 1979—Giants, 22-10 (INY) 1979—Giants, 27-10 (INY) 1979—Giants, 27-10 (INY) 1980—49ers, 12-0 (SF) 1981—49ers, 17-10 (SF) 1985—**Giants, 17-3 (INY) 1985—**Giants, 17-3 (INY) 1986—Giants, 21-17 (SF) -**Giants, 49-3 (INY) 1987—49ers, 41-21 (INY) 1988—49ers, 20-17 (INY) 1989—49ers, 34-24 (SF) 1990—49ers, 7-3 (SF)	2000—Giants, 30-10 (NY)
2016—Steelers, 24-14 (IY) 2020—Steelers, 26-16 (INY) (RS Pts.—Giants 1,530, Steelers 1,320) 'Steelers known as Pirates prior to 1940 N.Y. GIANTS vs. SAN FRANCISCO RS: Series tied, 17-17; PS: Series tied, 4-4 1952—Giants, 23-14 (INY) 1956—Giants, 38-21 (SF) 1957—49ers, 27-17 (INY) 1960—Giants, 21-19 (SF) 1963—Giants, 48-14 (INY) 1968—49ers, 26-10 (INY) 1972—Giants, 22-37 (SF) 1975—Giants, 20-17 (INY) 1978—Giants, 20-17 (INY) 1979—Giants, 22-10 (INY) 1979—Giants, 22-10 (INY) 1979—Giants, 27-10 (INY) 1979—Giants, 27-10 (INY) 1980—49ers, 12-0 (SF) 1981—49ers, 17-10 (SF) 1985—**Giants, 17-3 (INY) 1985—**Giants, 17-3 (INY) 1986—Giants, 21-17 (SF) -**Giants, 49-3 (INY) 1987—49ers, 41-21 (INY) 1988—49ers, 20-17 (INY) 1989—49ers, 34-24 (SF) 1990—49ers, 7-3 (SF)	2004—Steelers, 33-30 (NY)
2016—Steelers, 24-14 (IY) 2020—Steelers, 26-16 (INY) (RS Pts.—Giants 1,530, Steelers 1,320) 'Steelers known as Pirates prior to 1940 N.Y. GIANTS vs. SAN FRANCISCO RS: Series tied, 17-17; PS: Series tied, 4-4 1952—Giants, 23-14 (INY) 1956—Giants, 38-21 (SF) 1957—49ers, 27-17 (INY) 1960—Giants, 21-19 (SF) 1963—Giants, 48-14 (INY) 1968—49ers, 26-10 (INY) 1972—Giants, 22-37 (SF) 1975—Giants, 20-17 (INY) 1978—Giants, 20-17 (INY) 1979—Giants, 22-10 (INY) 1979—Giants, 22-10 (INY) 1979—Giants, 27-10 (INY) 1979—Giants, 27-10 (INY) 1980—49ers, 12-0 (SF) 1981—49ers, 17-10 (SF) 1985—**Giants, 17-3 (INY) 1985—**Giants, 17-3 (INY) 1986—Giants, 21-17 (SF) -**Giants, 49-3 (INY) 1987—49ers, 41-21 (INY) 1988—49ers, 20-17 (INY) 1989—49ers, 34-24 (SF) 1990—49ers, 7-3 (SF)	2008—Giants, 21-14 (P) 2012—Steplers, 24-20 (NV)
(RS Pts.—Giants 1,530, Steelers 1,320)	2016—Steelers, 24-20 (NT)
"Steelers known as Pirates prior to 1940 N.Y. GIANTS vs. SAN FRANCISCO RS: Series tied, 17-17; PS: Series tied, 17-17; PS: Series tied, 4-4 1952—Giants, 23-14 (NY) 1956—Giants, 38-21 (SF) 1957—49ers, 27-17 (NY) 1960—Giants, 21-19 (SF) 1963—Giants, 48-14 (NY) 1968—49ers, 26-10 (NY) 1972—Giants, 22-3 (SF) 1977—Giants, 20-17 (NY) 1978—Giants, 20-17 (NY) 1978—Giants, 27-10 (NY) 1979—Giants, 27-10 (NY) 1979—Giants, 27-10 (NY) 1980—49ers, 12-0 (SF) 1981—49ers, 17-10 (SF) 1984—49ers, 31-10 (NY) 49ers, 21-10 (SF) 1985—**Giants, 17-3 (NY) 1986—Giants, 21-17 (SF) **Giants, 49-3 (NY) 1987—49ers, 41-21 (NY) 1988—49ers, 20-17 (NY) 1989—49ers, 34-24 (SF) 1990—49ers, 7-3 (SF) ***Giants, 15-13 (SF) 1991—Giants, 16-14 (NY) 1992—49ers, 31-14 (NY) 1993—*49ers, 20-6 (SF) 1998—49ers, 20-6 (SF) 1998—49ers, 20-6 (SF) 1998—49ers, 31-7 (SF) 2002—49ers, 16-13 (NY) ***49ers, 39-38 (SF) 2005—Giants, 24-6 (SF) 2007—Giants, 24-6 (SF) 2007—Giants, 27-20 (SF) ***Giants, 20-17 (SF) 0712—Giants, 26-3 (SF) 2014—49ers, 16-10 (NY) 2015—Giants, 27-20 (SF) ***Giants, 20-17 (SF) 0720—49ers, 31-21 (SF) 2014—49ers, 31-21 (SF) 2015—Giants, 27-20 (SF) ***Giants, 20-17 (SF) 0720—49ers, 31-21 (SF) 2014—49ers, 31-21 (SF) 2015—Giants, 27-20 (SF) ***Giants, 20-17 (SF) 0720—49ers, 31-21 (SF) 2018—Giants, 27-21 (SF) 2020—49ers, 31-21 (SF) 2018—Giants, 27-21 (S) 1983—Seahawks, 17-12 (S) 1989—Giants, 27-21 (S) 1989—Giants, 27-21 (S) 1989—Giants, 27-21 (S) 1989—Giants, 27-21 (S) 1989—Giants, 27-21 (S) 1989—Giants, 27-21 (S) 1989—Giants, 27-21 (S) 1989—Giants, 27-21 (S) 1989—Giants, 27-21 (S) 1989—Giants, 27-21 (S) 1989—Giants, 27-21 (S) 1989—Giants, 27-21 (S) 1989—Giants, 27-21 (S) 1989—Giants, 27-24 (NY) 2005—Seahawks, 17-12 (S) 1989—Giants, 27-24 (NY) 2006—Seahawks, 24-21 (S) OT 2006—Seahawks, 24-21 (S) OT 2006—Seahawks, 24-21 (S) OT 2006—Seahawks, 24-21 (S) OT 2006—Seahawks, 24-21 (S) OT 2006—Seahawks, 24-21 (S) OT 2006—Seahawks, 24-21 (S) OT 2006—Seahawks, 24-21 (S) OT 2006—Seahawks, 24-21 (S) OT	2020—Steelers, 26-16 (NY)
N.Y. GIANTS vs. SAN FRANCISCO RS: Series tied, 17-17; PS: Series tied, 17-17; PS: Series tied, 14-4 1952—Giants, 22-14 (NY) 1956—Giants, 38-21 (SF) 1957—49ers, 27-17 (NY) 1960—Giants, 21-19 (SF) 1963—Giants, 48-14 (NY) 1968—49ers, 26-10 (NY) 1972—Giants, 22-17 (NY) 1978—Giants, 22-17 (NY) 1978—Giants, 22-10 (NY) 1979—Giants, 22-10 (NY) 1979—Giants, 22-10 (NY) 1979—Giants, 22-10 (NY) 1980—49ers, 12-10 (SF) 1981—49ers, 31-10 (NY) 1986—Giants, 21-17 (SF) 1985—**Giants, 17-3 (NY) 1986—Giants, 21-17 (SF) 1988—49ers, 21-17 (NY) 1988—49ers, 31-12 (NY) 1988—49ers, 31-14 (NY) 1989—49ers, 31-24 (SF) 1990—49ers, 31-14 (NY) 1992—49ers, 31-14 (NY) 1993—'49ers, 44-3 (SF) 1995—49ers, 31-3 (NY) 1995—49ers, 31-3 (NY) 1995—49ers, 31-3 (NY) 1995—49ers, 31-3 (NY) 1995—49ers, 31-3 (NY) 1995—49ers, 31-3 (NY) 1995—49ers, 31-6 (SF) 1995—49ers, 31-7 (SF) 2005—Giants, 24-6 (SF) 2007—Giants, 24-6 (SF) 2007—Giants, 22-17 (NY) 2018—Giants, 22-17 (NY) 2011—49ers, 27-20 (SF) ***Giants, 20-17 (NY) 2011—49ers, 31-21 (SF) 2014—49ers, 16-10 (NY) 2015—Giants, 30-27 (NY) 2017—49ers, 31-21 (SF) 2014—49ers, 31-21 (SF) 2015—Giants, 30-27 (NY) 2017—49ers, 31-21 (SF) 2016—Giants, 30-27 (NY) 2017—49ers, 31-10 (NY) 1995—Seahawks, 17-12 (S) 1983—Seahawks, 17-12 (S) 1983—Giants, 27-24 (NY) 1995—Giants, 27-24 (NY) 2005—Giants, 27-24 (NY) 1995—Giants, 27-24 (NY) 2005—Giants, 27-24 (NY) 2006—Seahawks, 17-12 (S) 1983—Giants, 27-24 (NY) 2005—Giants, 27-24 (NY) 2005—Giants, 27-24 (NY) 2006—Seahawks, 17-12 (S) 1988—Giants, 27-24 (NY) 2006—Seahawks, 17-12 (S) 1989—Giants, 27-24 (NY) 2007—Giants, 28-10 (NY) 1999—Giants, 27-24 (NY) 2008—Giants, 27-24 (NY) 2009—Giants, (RS Pts.—Giants 1,530, Steelers 1,320) *Steelers known as Pirates prior to 1940	
RS: Series tied, 17-17; PS: Series tied, 17-17; PS: Series tied, 14-4 1952—Giants, 23-14 (NY) 1956—Giants, 38-21 (SF) 1957—49ers, 27-17 (NY) 1960—Giants, 21-19 (SF) 1963—Giants, 24-19 (SF) 1963—Giants, 24-10 (NY) 1972—Giants, 22-17 (SF) 1975—Giants, 26-23 (SF) 1977—Giants, 20-17 (NY) 1978—Giants, 22-10 (NY) 1979—Giants, 32-16 (NY) 1979—Giants, 32-16 (NY) 1980—49ers, 12-0 (SF) 1981—49ers, 31-10 (NY) 1985—49ers, 31-10 (NY) 1985—49ers, 31-10 (NY) 1985—49ers, 31-10 (NY) 1985—49ers, 31-10 (NY) 1988—49ers, 21-17 (SF) 1961—1973—1984—1985—1985—1985—1985—1985—1985—1985—1985	N.Y. GIANTS vs. SAN FRANCISCO
1952—Giants, 23-14 (NY) 1956—Giants, 38-21 (SF) 1957—49ers, 27-17 (NY) 1960—Giants, 21-19 (SF) 1963—Giants, 48-14 (NY) 1968—49ers, 26-10 (NY) 1972—Giants, 22-17 (SF) 1975—Giants, 22-17 (NY) 1978—Giants, 22-70 (NY) 1978—Giants, 22-70 (NY) 1978—Giants, 22-70 (NY) 1978—Giants, 22-70 (NY) 1979—Giants, 32-16 (NY) 1980—49ers, 12-10 (SF) 1981—49ers, 17-10 (SF) 1984—49ers, 31-10 (NY) 1986—49ers, 31-10 (NY) 1986—49ers, 31-10 (NY) 1986—Giants, 21-17 (SF) 1985—1961—1961—1970 1988—49ers, 20-17 (NY) 1988—49ers, 20-17 (NY) 1989—49ers, 34-24 (SF) 1990—49ers, 31-14 (NY) 1992—49ers, 31-14 (NY) 1992—49ers, 31-14 (NY) 1993—19ers, 34-32 (SF) 1991—Giants, 16-13 (NY) 1998—49ers, 31-7 (SF) 2002—49ers, 16-13 (NY) 1998—49ers, 31-7 (SF) 2005—Giants, 24-6 (SF) 2007—Giants, 33-15 (NY) 2008—Giants, 29-17 (NY) 2011—49ers, 27-20 (SF) 1991—Giants, 30-27 (NY) 2011—49ers, 31-21 (SF) 2014—49ers, 16-10 (NY) 2015—Giants, 30-27 (NY) 2017—49ers, 31-21 (SF) 2014—49ers, 31-21 (SF) 2015—Giants, 22-0 (SF) 1988—Giants, 22-17 (NY) 2017—49ers, 31-21 (SF) 2018—Giants, 30-27 (NY) 2017—49ers, 31-21 (SF) 2018—Giants, 22-17 (SF) 2020—49ers, 36-9 (NY) (RS Pts.—49ers 18, Giants 176) 1976—Giants, 22-0 (SF) 1983—Seahawks, 17-12 (S) 1983—Seahawks, 17-12 (S) 1989—Giants, 27-24 (NY) 2005—Seahawks, 42-30 (S) 2006—Seahawks, 42-30 (S) 2008—Giants, 27-24 (NY) 2001—Giants, 27-24 (NY) 2005—Seahawks, 42-30 (S) 2008—Giants, 27-24 (NY) 2005—Seahawks, 42-30 (S) 2008—Giants, 27-24 (NY) 2005—Seahawks, 42-30 (S) 2008—Giants, 44-6 (NY) 2010—Giants, 41-7 (SI)	RS: Series tied, 17-17:
1975—Giants, 26-23 (SF) 1977—Giants, 20-17 (NY) 1978—Giants, 22-10 (NY) 1978—Giants, 32-16 (NY) 1979—Giants, 32-16 (NY) 1980—49ers, 12-0 (SF) 1981—49ers, 17-10 (SF) 49ers, 38-24 (SF) 1984—49ers, 31-10 (NY) 49ers, 21-10 (SF) 1985—"Giants, 17-3 (NY) 1986—Giants, 21-17 (SF) "Giants, 49-3 (NY) 1987—49ers, 41-21 (NY) 1988—49ers, 20-17 (NY) 1989—49ers, 34-24 (SF) 1990—49ers, 7-3 (SF) "Giants, 15-13 (SF) 1991—Giants, 16-14 (NY) 1992—49ers, 31-14 (NY) 1993—49ers, 31-14 (NY) 1993—49ers, 31-16 (SF) 1995—49ers, 31-17 (SF) 2002—49ers, 31-13 (NY) "49ers, 39-38 (SF) 2005—Giants, 22-6 (SF) 2007—Giants, 33-15 (NY) 2010—Giants, 30-27 (NY) 2011—49ers, 27-20 (SF) ""Giants, 20-17 (SF) 2012—Giants, 30-27 (NY) 2011—59ers, 16-10 (NY) 2015—Giants, 20-17 (SF) 2014—49ers, 16-10 (NY) 2015—Giants, 20-17 (SF) 2020—49ers, 36-9 (NY) (RS Pts.—49ers 178, Giants 176) "NFC Wild Card Playoff "NFC Wild Card Playoff "NFC Wild Card Playoff "NFC Championship N.Y. GIANTS vs. SEATTLE RS: Series lied, 10-10 1976—Giants, 22-12 (S) 1981—Giants, 27-21 (S) 1983—Seahawks, 17-12 (NY) 1992—Giants, 27-24 (NY) 1992—Giants, 27-24 (NY) 1992—Giants, 27-24 (NY) 1992—Giants, 27-24 (NY) 2005—Seahawks, 17-12 (S) 1988—Giants, 27-24 (NY) 2005—Seahawks, 42-30 (S) 2008—Giants, 44-6 (NY) 2010—Giants, 41-7 (S)	1952—Giants, 23-14 (NY)
1975—Giants, 26-23 (SF) 1977—Giants, 20-17 (NY) 1978—Giants, 22-10 (NY) 1978—Giants, 32-16 (NY) 1979—Giants, 32-16 (NY) 1980—49ers, 12-0 (SF) 1981—49ers, 17-10 (SF) 49ers, 38-24 (SF) 1984—49ers, 31-10 (NY) 49ers, 21-10 (SF) 1985—"Giants, 17-3 (NY) 1986—Giants, 21-17 (SF) "Giants, 49-3 (NY) 1987—49ers, 41-21 (NY) 1988—49ers, 20-17 (NY) 1989—49ers, 34-24 (SF) 1990—49ers, 7-3 (SF) "Giants, 15-13 (SF) 1991—Giants, 16-14 (NY) 1992—49ers, 31-14 (NY) 1993—49ers, 31-14 (NY) 1993—49ers, 31-16 (SF) 1995—49ers, 31-17 (SF) 2002—49ers, 31-13 (NY) "49ers, 39-38 (SF) 2005—Giants, 22-6 (SF) 2007—Giants, 33-15 (NY) 2010—Giants, 30-27 (NY) 2011—49ers, 27-20 (SF) ""Giants, 20-17 (SF) 2012—Giants, 30-27 (NY) 2011—59ers, 16-10 (NY) 2015—Giants, 20-17 (SF) 2014—49ers, 16-10 (NY) 2015—Giants, 20-17 (SF) 2020—49ers, 36-9 (NY) (RS Pts.—49ers 178, Giants 176) "NFC Wild Card Playoff "NFC Wild Card Playoff "NFC Wild Card Playoff "NFC Championship N.Y. GIANTS vs. SEATTLE RS: Series lied, 10-10 1976—Giants, 22-12 (S) 1981—Giants, 27-21 (S) 1983—Seahawks, 17-12 (NY) 1992—Giants, 27-24 (NY) 1992—Giants, 27-24 (NY) 1992—Giants, 27-24 (NY) 1992—Giants, 27-24 (NY) 2005—Seahawks, 17-12 (S) 1988—Giants, 27-24 (NY) 2005—Seahawks, 42-30 (S) 2008—Giants, 44-6 (NY) 2010—Giants, 41-7 (S)	1956—Giants, 38-21 (SF)
1975—Giants, 26-23 (SF) 1977—Giants, 20-17 (NY) 1978—Giants, 22-10 (NY) 1978—Giants, 32-16 (NY) 1979—Giants, 32-16 (NY) 1980—49ers, 12-0 (SF) 1981—49ers, 17-10 (SF) 49ers, 38-24 (SF) 1984—49ers, 31-10 (NY) 49ers, 21-10 (SF) 1985—"Giants, 17-3 (NY) 1986—Giants, 21-17 (SF) "Giants, 49-3 (NY) 1987—49ers, 41-21 (NY) 1988—49ers, 20-17 (NY) 1989—49ers, 34-24 (SF) 1990—49ers, 7-3 (SF) "Giants, 15-13 (SF) 1991—Giants, 16-14 (NY) 1992—49ers, 31-14 (NY) 1993—49ers, 31-14 (NY) 1993—49ers, 31-16 (SF) 1995—49ers, 31-17 (SF) 2002—49ers, 31-13 (NY) "49ers, 39-38 (SF) 2005—Giants, 22-6 (SF) 2007—Giants, 33-15 (NY) 2010—Giants, 30-27 (NY) 2011—49ers, 27-20 (SF) ""Giants, 20-17 (SF) 2012—Giants, 30-27 (NY) 2011—59ers, 16-10 (NY) 2015—Giants, 20-17 (SF) 2014—49ers, 16-10 (NY) 2015—Giants, 20-17 (SF) 2020—49ers, 36-9 (NY) (RS Pts.—49ers 178, Giants 176) "NFC Wild Card Playoff "NFC Wild Card Playoff "NFC Wild Card Playoff "NFC Championship N.Y. GIANTS vs. SEATTLE RS: Series lied, 10-10 1976—Giants, 22-12 (S) 1981—Giants, 27-21 (S) 1983—Seahawks, 17-12 (NY) 1992—Giants, 27-24 (NY) 1992—Giants, 27-24 (NY) 1992—Giants, 27-24 (NY) 1992—Giants, 27-24 (NY) 2005—Seahawks, 17-12 (S) 1988—Giants, 27-24 (NY) 2005—Seahawks, 42-30 (S) 2008—Giants, 44-6 (NY) 2010—Giants, 41-7 (S)	195/—49ers, 27-17 (NY)
1975—Giants, 26-23 (SF) 1977—Giants, 20-17 (NY) 1978—Giants, 22-10 (NY) 1978—Giants, 32-16 (NY) 1979—Giants, 32-16 (NY) 1980—49ers, 12-0 (SF) 1981—49ers, 17-10 (SF) 49ers, 38-24 (SF) 1984—49ers, 31-10 (NY) 49ers, 21-10 (SF) 1985—"Giants, 17-3 (NY) 1986—Giants, 21-17 (SF) "Giants, 49-3 (NY) 1987—49ers, 41-21 (NY) 1988—49ers, 20-17 (NY) 1989—49ers, 34-24 (SF) 1990—49ers, 7-3 (SF) "Giants, 15-13 (SF) 1991—Giants, 16-14 (NY) 1992—49ers, 31-14 (NY) 1993—49ers, 31-14 (NY) 1993—49ers, 31-16 (SF) 1995—49ers, 31-17 (SF) 2002—49ers, 31-13 (NY) "49ers, 39-38 (SF) 2005—Giants, 22-6 (SF) 2007—Giants, 33-15 (NY) 2010—Giants, 30-27 (NY) 2011—49ers, 27-20 (SF) ""Giants, 20-17 (SF) 2012—Giants, 30-27 (NY) 2011—59ers, 16-10 (NY) 2015—Giants, 20-17 (SF) 2014—49ers, 16-10 (NY) 2015—Giants, 20-17 (SF) 2020—49ers, 36-9 (NY) (RS Pts.—49ers 178, Giants 176) "NFC Wild Card Playoff "NFC Wild Card Playoff "NFC Wild Card Playoff "NFC Championship N.Y. GIANTS vs. SEATTLE RS: Series lied, 10-10 1976—Giants, 22-12 (S) 1981—Giants, 27-21 (S) 1983—Seahawks, 17-12 (NY) 1992—Giants, 27-24 (NY) 1992—Giants, 27-24 (NY) 1992—Giants, 27-24 (NY) 1992—Giants, 27-24 (NY) 2005—Seahawks, 17-12 (S) 1988—Giants, 27-24 (NY) 2005—Seahawks, 42-30 (S) 2008—Giants, 44-6 (NY) 2010—Giants, 41-7 (S)	1963—Giants, 48-14 (NY)
1975—Giants, 26-23 (SF) 1977—Giants, 20-17 (NY) 1978—Giants, 22-10 (NY) 1978—Giants, 32-16 (NY) 1979—Giants, 32-16 (NY) 1980—49ers, 12-0 (SF) 1981—49ers, 17-10 (SF) 49ers, 38-24 (SF) 1984—49ers, 31-10 (NY) 49ers, 21-10 (SF) 1985—"Giants, 17-3 (NY) 1986—Giants, 21-17 (SF) "Giants, 49-3 (NY) 1987—49ers, 41-21 (NY) 1988—49ers, 20-17 (NY) 1989—49ers, 34-24 (SF) 1990—49ers, 7-3 (SF) "Giants, 15-13 (SF) 1991—Giants, 16-14 (NY) 1992—49ers, 31-14 (NY) 1993—49ers, 31-14 (NY) 1993—49ers, 31-16 (SF) 1995—49ers, 31-17 (SF) 2002—49ers, 31-13 (NY) "49ers, 39-38 (SF) 2005—Giants, 22-6 (SF) 2007—Giants, 33-15 (NY) 2010—Giants, 30-27 (NY) 2011—49ers, 27-20 (SF) ""Giants, 20-17 (SF) 2012—Giants, 30-27 (NY) 2011—59ers, 16-10 (NY) 2015—Giants, 20-17 (SF) 2014—49ers, 16-10 (NY) 2015—Giants, 20-17 (SF) 2020—49ers, 36-9 (NY) (RS Pts.—49ers 178, Giants 176) "NFC Wild Card Playoff "NFC Wild Card Playoff "NFC Wild Card Playoff "NFC Championship N.Y. GIANTS vs. SEATTLE RS: Series lied, 10-10 1976—Giants, 22-12 (S) 1981—Giants, 27-21 (S) 1983—Seahawks, 17-12 (NY) 1992—Giants, 27-24 (NY) 1992—Giants, 27-24 (NY) 1992—Giants, 27-24 (NY) 1992—Giants, 27-24 (NY) 2005—Seahawks, 17-12 (S) 1988—Giants, 27-24 (NY) 2005—Seahawks, 42-30 (S) 2008—Giants, 44-6 (NY) 2010—Giants, 41-7 (S)	1968—49ers, 26-10 (NY)
1980—49ers, 12-0 (SF) 1981—49ers, 17-10 (SF) 49ers, 38-24 (SF) 1984—49ers, 31-10 (NY) 49ers, 21-10 (SF) 1985—*Giants, 17-3 (NY) 1986—Giants, 21-17 (SF) *Giants, 49-3 (NY) 1987—49ers, 20-17 (NY) 1989—49ers, 20-17 (NY) 1989—49ers, 34-24 (SF) 1990—49ers, 7-3 (SF) **Giants, 15-13 (SF) 1991—Giants, 15-14 (NY) 1992—49ers, 31-14 (NY) 1992—49ers, 31-14 (NY) 1993—49ers, 31-17 (SF) 2005—Giants, 16-13 (NY) **49ers, 39-38 (SF) 2005—Giants, 24-6 (SF) 2007—Giants, 26-6 (SF) 2007—Giants, 26-7 (NY) 2011—49ers, 16-10 (NY) 2011—49ers, 31-21 (SF) 2014—49ers, 16-10 (NY) 2015—Giants, 20-7 (SF) ***Giants, 20-17 (SF) 2014—49ers, 16-10 (NY) 2015—Giants, 26-3 (SF) 2020—49ers, 36-9 (NY) (RS Pts.—49ers 696, Giants 676) (PS Pts.—49ers 696, Giants 176) **NFC Divisional Playoff **NFC Championship N.Y. GIANTS vs. SEATTLE RS: Series tied, 10-10 1976—Giants, 22-0 (S) 1983—Seahawks, 17-12 (S) 1983—Giants, 27-21 (S) 1983—Seahawks, 17-12 (S) 1989—Giants, 27-24 (NY) 1992—Giants, 27-24 (NY) 1992—Giants, 27-24 (NY) 2005—Seahawks, 17-12 (S) 1988—Giants, 27-24 (NY) 2005—Seahawks, 17-12 (S) 1989—Giants, 27-24 (NY) 2005—Seahawks, 17-12 (S) 1981—Giants, 27-24 (NY) 2005—Seahawks, 24-21 (S) OT 2006—Seahawks, 42-30 (S) 2008—Giants, 44-6 (NY) 2011—Giants, 41-7 (S)	1972—Glants, 23-17 (SF) 1975—Glants, 26-23 (SF)
1980—49ers, 12-0 (SF) 1981—49ers, 17-10 (SF) 49ers, 38-24 (SF) 1984—49ers, 31-10 (NY) 49ers, 21-10 (SF) 1985—*Giants, 17-3 (NY) 1986—Giants, 21-17 (SF) *Giants, 49-3 (NY) 1987—49ers, 20-17 (NY) 1989—49ers, 20-17 (NY) 1989—49ers, 34-24 (SF) 1990—49ers, 7-3 (SF) **Giants, 15-13 (SF) 1991—Giants, 15-14 (NY) 1992—49ers, 31-14 (NY) 1992—49ers, 31-14 (NY) 1993—49ers, 31-17 (SF) 2005—Giants, 16-13 (NY) **49ers, 39-38 (SF) 2005—Giants, 24-6 (SF) 2007—Giants, 26-6 (SF) 2007—Giants, 26-7 (NY) 2011—49ers, 16-10 (NY) 2011—49ers, 31-21 (SF) 2014—49ers, 16-10 (NY) 2015—Giants, 20-7 (SF) ***Giants, 20-17 (SF) 2014—49ers, 16-10 (NY) 2015—Giants, 26-3 (SF) 2020—49ers, 36-9 (NY) (RS Pts.—49ers 696, Giants 676) (PS Pts.—49ers 696, Giants 176) **NFC Divisional Playoff **NFC Championship N.Y. GIANTS vs. SEATTLE RS: Series tied, 10-10 1976—Giants, 22-0 (S) 1983—Seahawks, 17-12 (S) 1983—Giants, 27-21 (S) 1983—Seahawks, 17-12 (S) 1989—Giants, 27-24 (NY) 1992—Giants, 27-24 (NY) 1992—Giants, 27-24 (NY) 2005—Seahawks, 17-12 (S) 1988—Giants, 27-24 (NY) 2005—Seahawks, 17-12 (S) 1989—Giants, 27-24 (NY) 2005—Seahawks, 17-12 (S) 1981—Giants, 27-24 (NY) 2005—Seahawks, 24-21 (S) OT 2006—Seahawks, 42-30 (S) 2008—Giants, 44-6 (NY) 2011—Giants, 41-7 (S)	1977—Giants, 20-17 (NY)
1980—49ers, 12-0 (SF) 1981—49ers, 17-10 (SF) 49ers, 38-24 (SF) 1984—49ers, 31-10 (NY) 49ers, 21-10 (SF) 1985—*Giants, 17-3 (NY) 1986—Giants, 21-17 (SF) *Giants, 49-3 (NY) 1987—49ers, 20-17 (NY) 1989—49ers, 20-17 (NY) 1989—49ers, 34-24 (SF) 1990—49ers, 7-3 (SF) **Giants, 15-13 (SF) 1991—Giants, 15-14 (NY) 1992—49ers, 31-14 (NY) 1992—49ers, 31-14 (NY) 1993—49ers, 31-17 (SF) 2005—Giants, 16-13 (NY) **49ers, 39-38 (SF) 2005—Giants, 24-6 (SF) 2007—Giants, 26-6 (SF) 2007—Giants, 26-7 (NY) 2011—49ers, 16-10 (NY) 2011—49ers, 31-21 (SF) 2014—49ers, 16-10 (NY) 2015—Giants, 20-7 (SF) ***Giants, 20-17 (SF) 2014—49ers, 16-10 (NY) 2015—Giants, 26-3 (SF) 2020—49ers, 36-9 (NY) (RS Pts.—49ers 696, Giants 676) (PS Pts.—49ers 696, Giants 176) **NFC Divisional Playoff **NFC Championship N.Y. GIANTS vs. SEATTLE RS: Series tied, 10-10 1976—Giants, 22-0 (S) 1983—Seahawks, 17-12 (S) 1983—Giants, 27-21 (S) 1983—Seahawks, 17-12 (S) 1989—Giants, 27-24 (NY) 1992—Giants, 27-24 (NY) 1992—Giants, 27-24 (NY) 2005—Seahawks, 17-12 (S) 1988—Giants, 27-24 (NY) 2005—Seahawks, 17-12 (S) 1989—Giants, 27-24 (NY) 2005—Seahawks, 17-12 (S) 1981—Giants, 27-24 (NY) 2005—Seahawks, 24-21 (S) OT 2006—Seahawks, 42-30 (S) 2008—Giants, 44-6 (NY) 2011—Giants, 41-7 (S)	1978—Giants, 27-10 (NY)
"49ers, 38-24 (SF) 1984—49ers, 31-10 (NY) "49ers, 21-10 (SF) 1985—"Giants, 17-3 (NY) 1986—Giants, 21-17 (SF) "Giants, 49-3 (NY) 1987—49ers, 41-21 (NY) 1988—49ers, 20-17 (NY) 1988—49ers, 34-24 (SF) 1990—49ers, 7-3 (SF) ""Giants, 16-14 (NY) 1992—49ers, 31-14 (NY) 1992—49ers, 31-14 (NY) 1992—49ers, 31-16 (NY) 1993—"49ers, 44-3 (SF) 1995—49ers, 31-6 (SF) 1998—49ers, 31-7 (SF) 2002—49ers, 16-13 (NY) ""49ers, 33-38 (SF) 2005—Giants, 24-6 (SF) 2007—Giants, 33-15 (NY) 2018—Giants, 20-17 (NY) 2011—49ers, 27-20 (SF) ""Giants, 20-17 (NY) 2011—Giants, 30-27 (NY) 2015—Giants, 20-3 (SF) 2020—49ers, 16-10 (NY) 2015—Giants, 20-3 (SF) 2020—49ers, 36-9 (NY) (RS Pts.—49ers 696, Giants 676) (PS Pts.—49ers 178, Giants 176) ""NFC Divisional Playoff ""NFC Championship N.Y. GIANTS vs. SEATTLE RS: Series lied, 10-10 1976—Giants, 22-0 (S) 1983—Seahawks, 17-12 (S) 1983—Seahawks, 17-12 (S) 1983—Giants, 27-24 (NY) 1992—Giants, 27-24 (NY) 1992—Giants, 27-24 (NY) 2005—Seahawks, 17-12 (S) 1988—Giants, 27-24 (NY) 2005—Seahawks, 24-21 (S) OT 2006—Seahawks, 42-30 (S) 2008—Giants, 44-6 (NY) 2011—Giants, 21-(S) 1981—Giants, 27-24 (NY) 2005—Seahawks, 42-30 (S) 2008—Giants, 44-6 (NY) 2011—Giants, 41-7 (S)	1979—Glaffis, 32-10 (NT) 1980—49ers, 12-0 (SF)
1984—49ers, 31-10 (NY)	1981—49ers, 17-10 (SF)
*49ers, 21-10 (SF) 1985—**Glants, 17-3 (NY) 1986—Glants, 21-17 (SF) **Glants, 49-3 (NY) 1987—49ers, 41-21 (NY) 1989—49ers, 34-24 (SF) 1990—49ers, 7-3 (SF) **Glants, 15-13 (SF) 1991—Glants, 15-14 (NY) 1992—49ers, 31-14 (NY) 1992—49ers, 31-14 (NY) 1993—*49ers, 20-6 (SF) 1998—49ers, 31-1 (SF) 2005—Glants, 24-6 (SF) 2007—Glants, 23-15 (NY) **49ers, 39-38 (SF) 2005—Glants, 24-6 (SF) 2007—Glants, 23-15 (NY) 2011—49ers, 72-20 (SF) ***Glants, 20-17 (SF) OT 2012—Glants, 26-3 (SF) 2014—49ers, 16-10 (NY) 2015—Glants, 20-27 (NY) 2017—49ers, 31-21 (SF) 2018—Glants, 20-27 (NY) 2017—49ers, 31-21 (SF) 2020—49ers, 36-9 (NY) (RS Pts.—49ers 178, Glants 176) **NFC Championship N.Y. GlANTS vs. SEATTLE RS: Series tied, 10-10 1976—Glants, 27-21 (S) 1981—Glants, 27-21 (S) 1983—Seahawks, 17-12 (S) 1983—Seahawks, 17-12 (S) 1983—Glants, 53-20 (NY) 1992—Glants, 27-24 (NY) 1992—Glants, 27-24 (NY) 1992—Glants, 27-24 (NY) 2005—Seahawks, 17-12 (S) 1988—Glants, 27-24 (NY) 2005—Seahawks, 17-12 (S) 1989—Glants, 27-24 (NY) 2005—Seahawks, 24-21 (S) OT 2006—Seahawks, 42-30 (S) 2008—Glants, 44-6 (NY) 2011—Glants, 21-15 (S) 1981—Glants, 34-6 (NY)	*49ers, 38-24 (SF) 1984—49ers, 31-10 (NV)
1985—"Giants, 17-3 (NY) 1986—Giants, 49-3 (NY) 1987—49ers, 41-21 (NY) 1988—49ers, 20-17 (NY) 1988—49ers, 20-17 (NY) 1989—49ers, 34-24 (SF) 1990—49ers, 7-3 (SF) ""Giants, 15-13 (SF) 1991—Giants, 16-14 (NY) 1992—49ers, 31-14 (NY) 1993—"49ers, 44-3 (SF) 1995—49ers, 20-6 (SF) 1998—49ers, 31-7 (SF) 2002—49ers, 16-13 (NY) "49ers, 39-38 (SF) 2005—Giants, 24-6 (SF) 2007—Giants, 33-15 (NY) 2018—Giants, 29-17 (NY) 2011—49ers, 27-20 (SF) ""Giants, 20-17 (SF) OT 2012—Giants, 26-3 (SF) 2014—49ers, 16-10 (NY) 2015—Giants, 30-27 (NY) 2017—49ers, 31-21 (SF) 2018—Giants, 27-23 (SF) 2020—49ers, 36-9 (NY) (RS Pts.—49ers 696, Giants 676) (PS Pts.—49ers 696, Giants 176) "NFC Divisional Playoff "NFC Mid Card Playoff "NFC Championship NY. GIANTS vs. SEATTLE RS: Series tied, 10-10 1976—Giants, 22-0 (S) 1983—Seahawks, 17-12 (S) 1983—Seahawks, 17-12 (S) 1989—Giants, 27-24 (NY) 1992—Giants, 27-24 (NY) 2005—Seahawks, 17-12 (S) 1989—Giants, 27-24 (NY) 2005—Seahawks, 24-21 (S) OT 2006—Seahawks, 42-30 (S) 2008—Giants, 44-6 (NY) 2011—Giants, 41-6 (NY) 2010—Giants, 44-6 (NY) 2011—Giants, 41-7 (S)	*49ers, 21-10 (SF)
"Giants, 49-3 (NY) 1987—49ers, 41-21 (NY) 1988—49ers, 20-17 (NY) 1989—49ers, 34-24 (SF) 1990—49ers, 7-3 (SF) ""Giants, 15-13 (SF) 1991—Giants, 16-14 (NY) 1992—49ers, 31-14 (NY) 1993—49ers, 31-14 (NY) 1995—49ers, 20-6 (SF) 1998—49ers, 31-7 (SF) 2002—49ers, 16-13 (NY) "49ers, 39-38 (SF) 2005—Giants, 24-6 (SF) 2007—Giants, 33-15 (NY) 2008—Giants, 29-17 (NY) 2011—49ers, 27-20 (SF) ""Giants, 20-17 (SF) OT 2012—Giants, 30-27 (NY) 2015—Giants, 30-27 (NY) 2015—Giants, 30-27 (NY) 2015—Giants, 30-27 (NY) (RS Pts.—49ers 178, Giants 176) "FS — 49ers 49ers 696, Giants 676) (PS Pts.—49ers 178, Giants 176) "FC Wild Card Playoff ""NFC Wild Card Playoff ""NFC Wild Card Playoff ""NFC Championship N.Y. GIANTS vs. SEATTLE RS: Series lied, 10-10 1976—Giants, 28-16 (NY) 1980—Giants, 27-21 (S) 1981—Giants, 22-10 (NY) 1988—Seahawks, 17-12 (NY) 1998—Giants, 15-3 (NY) 1992—Giants, 27-24 (NY) 2005—Seahawks, 42-30 (S) 2001—Giants, 27-24 (NY) 2005—Seahawks, 42-30 (S) 2008—Giants, 44-6 (NY) 2011—Giants, 44-6 (NY) 2011—Giants, 41-7 (S)	1985—**Giants, 17-3 (NY)
198/—49ers, 41-21 (NY) 1988—49ers, 20-17 (NY) 1989—49ers, 34-24 (SF) 1990—49ers, 7-3 (SF) ****Giants, 15-13 (SF) 1991—Giants, 16-14 (NY) 1992—49ers, 31-14 (NY) 1993—49ers, 31-14 (NY) 1993—49ers, 31-17 (SF) 2002—49ers, 16-13 (NY) **49ers, 39-38 (SF) 2005—Giants, 24-6 (SF) 2007—Giants, 23-15 (NY) 2018—Giants, 29-17 (NY) 2011—49ers, 27-20 (SF) ****Giants, 20-17 (SF) OT 2012—Giants, 26-3 (SF) 2014—49ers, 16-10 (NY) 2015—Giants, 30-27 (NY) 2017—49ers, 31-21 (SF) 2018—Giants, 30-27 (NY) (RS Pts.—49ers 696, Giants 676) (PS Pts.—49ers 718, Giants 176) ***NFC Championship N.Y. GIANTS vs. SEATTLE RS: Series tied, 10-10 1976—Giants, 22-21 (S) 1981—Giants, 27-21 (S) 1981—Giants, 22-10 (NY) 1990—Giants, 22-10 (NY) 1990—Giants, 22-10 (NY) 1990—Giants, 22-10 (NY) 1991—Giants, 22-10 (NY) 1992—Giants, 23-10 (NY) 1992—Giants, 22-10 (NY) 1992—Giants, 22-10 (NY) 1992—Giants, 22-10 (NY) 1992—Giants, 22-10 (NY) 1995—Seahawks, 17-12 (S) 1983—Seahawks, 17-12 (S) 1983—Giants, 27-24 (NY) 2005—Seahawks, 24-21 (S) OT 2006—Seahawks, 24-21 (S) OT 2006—Seahawks, 24-21 (S) OT 2006—Seahawks, 24-21 (S) OT 2006—Seahawks, 44-6 (NY) 2011—Giants, 41-6 (NY) 2011—Giants, 41-6 (NY) 2011—Giants, 41-7 (S)	*Giants 49-3 (NY)
1990—49ers, 7-3 (SF)  ***Giants, 15-13 (SF)  1991—Giants, 16-14 (NY) 1992—49ers, 31-14 (NY) 1993—*49ers, 44-3 (SF) 1995—49ers, 31-14 (NY) 1998—49ers, 31-7 (SF) 2002—49ers, 16-13 (NY)  **49ers, 39-38 (SF) 2005—Giants, 24-6 (SF) 2007—Giants, 33-15 (NY) 2008—Giants, 29-17 (NY) 2011—49ers, 27-20 (SF)  ***Giants, 20-17 (SF) OT 2012—Giants, 26-3 (SF) 2014—49ers, 16-10 (NY) 2015—Giants, 20-27 (NY) 2015—Giants, 30-27 (NY) 2015—Giants, 30-27 (NY) 2017—49ers, 31-21 (SF) 2020—49ers, 36-9 (NY) (RS Pts.—49ers 966, Giants 676) (PS Pts.—49ers 966, Giants 676) (PS Pts.—49ers 178, Giants 176)  ***NFC Wild Card Playoff  ***NFC Championship  N.Y. GIANTS vs. SEATTLE RS: Series tied, 10-10 1976—Giants, 28-16 (NY) 1980—Giants, 27-21 (S) 1981—Giants, 32-0 (S) 1983—Seahawks, 17-12 (NY) 1998—Giants, 23-10 (NY) 1992—Giants, 27-24 (NY) 2005—Seahawks, 17-12 (S) 1989—Giants, 27-24 (NY) 2005—Seahawks, 24-21 (S) OT 2006—Seahawks, 24-21 (S) OT 2006—Seahawks, 24-21 (S) OT 2006—Seahawks, 24-21 (S) 1007—1007—1007—1007—1007—1007—1007—1007	1987—49ers, 41-21 (NY)
1990—49ers, 7-3 (SF)  "**Giants, 15-13 (SF)  1991—Giants, 16-14 (NY)  1992—49ers, 31-14 (NY)  1993—49ers, 31-14 (NY)  1998—49ers, 20-6 (SF)  1998—49ers, 31-7 (SF)  2005—49ers, 16-13 (NY)  "49ers, 39-38 (SF)  2005—Giants, 24-6 (SF)  2007—Giants, 33-15 (NY)  2018—Giants, 29-17 (NY)  2011—49ers, 27-20 (SF)  "**Giants, 20-17 (SF) OT  2012—Giants, 26-3 (SF)  2014—49ers, 16-10 (NY)  2015—Giants, 30-27 (NY)  2017—49ers, 31-21 (SF)  2018—Giants, 30-27 (NY)  (RS Pts.—49ers 178, Giants 176)  **NFC Divisional Playoff  "NFC Wild Card Playoff  "*NFC Championship  N.Y. GIANTS vs. SEATTLE  RS: Series lied, 10-10  1976—Giants, 22-1 (S)  1981—Giants, 27-21 (S)  1981—Giants, 22-10 (NY)  1992—Giants, 28-16 (NY)  1988—Giants, 15-3 (NY)  1992—Giants, 23-10 (NY)  1995—Seahawks, 17-12 (S)  1989—Giants, 15-3 (NY)  1995—Seahawks, 24-21 (S) OT  2006—Seahawks, 42-30 (S)  2008—Giants, 44-6 (NY)  2011—Giants, 41-(S)	1988—49ers, 20-17 (NY)
***Giants, 15-13 (SF)  1991—Giants, 16-14 (NY)  1992—49ers, 31-14 (NY)  1993—'49ers, 44-3 (SF)  1995—49ers, 20-6 (SF)  1998—49ers, 31-7 (SF)  2002—49ers, 16-13 (NY)  **49ers, 39-38 (SF)  2005—Giants, 24-6 (SF)  2007—Giants, 33-15 (NY)  2008—Giants, 29-17 (NY)  2011—49ers, 27-20 (SF)  ***Giants, 20-17 (SF) OT  2012—Giants, 26-3 (SF)  2014—49ers, 16-10 (NY)  2015—Giants, 30-27 (NY)  2017—49ers, 31-21 (SF)  2018—Giants, 27-23 (SF)  2020—49ers, 36-9 (NY)  (RS Pts.—49ers 696, Giants 676)  (PS Pts.—49ers 178, Giants 176)  **NFC Divisional Playoff  **NFC Wild Card Playoff  **NFC Championship  N.Y. GIANTS vs. SEATTLE  RS: Series tied, 10-10  1976—Giants, 27-21 (S)  1981—Giants, 32-0 (S)  1983—Seahawks, 17-12 (S)  1989—Giants, 15-3 (NY)  1995—Seahawks, 17-12 (S)  1989—Giants, 27-24 (NY)  2005—Seahawks, 24-21 (S) OT  2006—Seahawks, 24-21 (S) OT  2006—Seahawks, 44-6 (NY)  2011—Giants, 44-6 (NY)  2011—Giants, 44-6 (NY)  2011—Giants, 41-7 (S)	1990—49ers 7-3 (SF)
1993—49ers, 20-6 (SF) 1998—49ers, 20-6 (SF) 1998—49ers, 31-7 (SF) 2002—49ers, 16-13 (NY)	***Giants, 15-13 (SF)
1993—49ers, 20-6 (SF) 1998—49ers, 20-6 (SF) 1998—49ers, 31-7 (SF) 2002—49ers, 16-13 (NY)	1991—Giants, 16-14 (NY) 1992—49ers 31-14 (NY)
49ers, 39-38 (SF) 2005—Giants, 24-6 (SF) 2007—Giants, 33-15 (NY) 2008—Giants, 29-17 (NY) 2011—49ers, 27-20 (SF)  ***Giants, 20-17 (SF) OT 2012—Giants, 26-3 (SF) 2014—49ers, 16-10 (NY) 2015—Giants, 30-27 (NY) 2017—49ers, 31-21 (SF) 2018—Giants, 27-23 (SF) 2020—49ers, 36-9 (NY) (RS Pts.—49ers 696, Giants 676) (PS Pts.—49ers 178, Giants 176) **NFC Divisional Playoff  ***NFC Championship N.Y. GIANTS vs. SEATTLE RS: Series tied, 10-10 1976—Giants, 28-16 (NY) 1980—Giants, 27-21 (S) 1981—Giants, 32-0 (S) 1983—Seahawks, 17-12 (NY) 1995—Seahawks, 30-28 (S) 2001—Giants, 27-24 (NY) 2005—Seahawks, 24-21 (S) OT 2006—Seahawks, 42-30 (S) 2008—Giants, 44-6 (NY) 2011—Giants, 41-(S)	1993—*49ers, 44-3 (SF)
49ers, 39-38 (SF) 2005—Giants, 24-6 (SF) 2007—Giants, 33-15 (NY) 2008—Giants, 29-17 (NY) 2011—49ers, 27-20 (SF)  ***Giants, 20-17 (SF) OT 2012—Giants, 26-3 (SF) 2014—49ers, 16-10 (NY) 2015—Giants, 30-27 (NY) 2017—49ers, 31-21 (SF) 2018—Giants, 27-23 (SF) 2020—49ers, 36-9 (NY) (RS Pts.—49ers 696, Giants 676) (PS Pts.—49ers 178, Giants 176) **NFC Divisional Playoff  ***NFC Championship N.Y. GIANTS vs. SEATTLE RS: Series tied, 10-10 1976—Giants, 28-16 (NY) 1980—Giants, 27-21 (S) 1981—Giants, 32-0 (S) 1983—Seahawks, 17-12 (NY) 1995—Seahawks, 30-28 (S) 2001—Giants, 27-24 (NY) 2005—Seahawks, 24-21 (S) OT 2006—Seahawks, 42-30 (S) 2008—Giants, 44-6 (NY) 2011—Giants, 41-(S)	1995—49ers, 20-6 (SF)
49ers, 39-38 (SF) 2005—Giants, 24-6 (SF) 2007—Giants, 33-15 (NY) 2008—Giants, 29-17 (NY) 2011—49ers, 27-20 (SF)  ***Giants, 20-17 (SF) OT 2012—Giants, 26-3 (SF) 2014—49ers, 16-10 (NY) 2015—Giants, 30-27 (NY) 2017—49ers, 31-21 (SF) 2018—Giants, 27-23 (SF) 2020—49ers, 36-9 (NY) (RS Pts.—49ers 696, Giants 676) (PS Pts.—49ers 178, Giants 176) **NFC Divisional Playoff  ***NFC Championship N.Y. GIANTS vs. SEATTLE RS: Series tied, 10-10 1976—Giants, 28-16 (NY) 1980—Giants, 27-21 (S) 1981—Giants, 32-0 (S) 1983—Seahawks, 17-12 (NY) 1995—Seahawks, 30-28 (S) 2001—Giants, 27-24 (NY) 2005—Seahawks, 24-21 (S) OT 2006—Seahawks, 42-30 (S) 2008—Giants, 44-6 (NY) 2011—Giants, 41-(S)	2002—49ers, 16-13 (NY)
2011—49els, 21-20 (SF)  ""Giants, 20-17 (SF) OT  2012—Giants, 26-3 (SF)  2014—49ers, 16-10 (NY)  2015—Giants, 30-27 (NY)  2017—49ers, 31-21 (SF)  2018—Giants, 27-23 (SF)  2020—49ers, 36-9 (NY)  (RS Pts.—49ers 96-6, Giants 67-6)  (PS Pts.—49ers 178, Giants 17-6)  "NFC Divisional Playoff  "NFC Ohvisional Playoff  "NFC Ohvisional Playoff  "NFC Championship  N.Y. GIANTS vs. SEATTLE  RS: Series tied, 10-10  1976—Giants, 28-16 (NY)  1980—Giants, 22-12 (S)  1981—Giants, 32-0 (S)  1983—Seahawks, 17-12 (NY)  1995—Seahawks, 17-12 (S)  1989—Giants, 15-3 (NY)  1992—Giants, 27-24 (NY)  2005—Seahawks, 27-21 (S)  2001—Giants, 27-24 (NY)  2005—Seahawks, 24-21 (S) OT  2006—Seahawks, 24-21 (S) OT  2006—Seahawks, 44-6 (NY)  2011—Giants, 44-6 (NY)  2011—Giants, 44-6 (NY)	49ers. 39-38 (SE)
2011—49els, 21-20 (SF)  ""Giants, 20-17 (SF) OT  2012—Giants, 26-3 (SF)  2014—49ers, 16-10 (NY)  2015—Giants, 30-27 (NY)  2017—49ers, 31-21 (SF)  2018—Giants, 27-23 (SF)  2020—49ers, 36-9 (NY)  (RS Pts.—49ers 96-6, Giants 67-6)  (PS Pts.—49ers 178, Giants 17-6)  "NFC Divisional Playoff  "NFC Ohvisional Playoff  "NFC Ohvisional Playoff  "NFC Championship  N.Y. GIANTS vs. SEATTLE  RS: Series tied, 10-10  1976—Giants, 28-16 (NY)  1980—Giants, 22-12 (S)  1981—Giants, 32-0 (S)  1983—Seahawks, 17-12 (NY)  1995—Seahawks, 17-12 (S)  1989—Giants, 15-3 (NY)  1992—Giants, 27-24 (NY)  2005—Seahawks, 27-21 (S)  2001—Giants, 27-24 (NY)  2005—Seahawks, 24-21 (S) OT  2006—Seahawks, 24-21 (S) OT  2006—Seahawks, 44-6 (NY)  2011—Giants, 44-6 (NY)  2011—Giants, 44-6 (NY)	2005—Giants, 24-6 (SF) 2007—Giants, 33-15 (NY)
2011—49els, 21-20 (SF)  ""Giants, 20-17 (SF) OT  2012—Giants, 26-3 (SF)  2014—49ers, 16-10 (NY)  2015—Giants, 30-27 (NY)  2017—49ers, 31-21 (SF)  2018—Giants, 27-23 (SF)  2020—49ers, 36-9 (NY)  (RS Pts.—49ers 96-6, Giants 67-6)  (PS Pts.—49ers 178, Giants 17-6)  "NFC Divisional Playoff  "NFC Ohvisional Playoff  "NFC Ohvisional Playoff  "NFC Championship  N.Y. GIANTS vs. SEATTLE  RS: Series tied, 10-10  1976—Giants, 28-16 (NY)  1980—Giants, 22-12 (S)  1981—Giants, 32-0 (S)  1983—Seahawks, 17-12 (NY)  1995—Seahawks, 17-12 (S)  1989—Giants, 15-3 (NY)  1992—Giants, 27-24 (NY)  2005—Seahawks, 27-21 (S)  2001—Giants, 27-24 (NY)  2005—Seahawks, 24-21 (S) OT  2006—Seahawks, 24-21 (S) OT  2006—Seahawks, 44-6 (NY)  2011—Giants, 44-6 (NY)  2011—Giants, 44-6 (NY)	2008—Giants, 29-17 (NY)
2014—49ers, 16-10 (NY) 2015—Giants, 30-27 (NY) 2017—49ers, 31-21 (SF) 2018—Giants, 27-23 (SF) 2020—49ers, 36-9 (NY) (RS Pts.—49ers 96. Giants 676) (PS Pts.—49ers 178, Giants 176) "NFC Divisional Playoff "NFC Championship N.Y. GIANTS vs. SEATTLE RS: Series tied, 10-10 1976—Giants, 28-16 (NY) 1980—Giants, 27-21 (S) 1981—Giants, 32-0 (S) 1981—Giants, 32-0 (S) 1983—Seahawks, 17-12 (NY) 1996—Seahawks, 17-12 (S) 1989—Giants, 28-10 (NY) 1992—Giants, 28-10 (NY) 1992—Giants, 27-24 (NY) 2002—Giants, 27-24 (NY) 2005—Seahawks, 42-21 (S) 2008—Giants, 44-6 (NY) 2010—Giants, 44-6 (NY) 2011—Giants, 44-6 (NY) 2011—Giants, 47 (S)	/UTI—49ers. / /-/U (SE)
2014—49ers, 16-10 (NY) 2015—Giants, 30-27 (NY) 2017—49ers, 31-21 (SF) 2018—Giants, 27-23 (SF) 2020—49ers, 36-9 (NY) (RS Pts.—49ers 96. Giants 676) (PS Pts.—49ers 178, Giants 176) "NFC Divisional Playoff "NFC Championship N.Y. GIANTS vs. SEATTLE RS: Series tied, 10-10 1976—Giants, 28-16 (NY) 1980—Giants, 27-21 (S) 1981—Giants, 32-0 (S) 1981—Giants, 32-0 (S) 1983—Seahawks, 17-12 (NY) 1996—Seahawks, 17-12 (S) 1989—Giants, 28-10 (NY) 1992—Giants, 28-10 (NY) 1992—Giants, 27-24 (NY) 2002—Giants, 27-24 (NY) 2005—Seahawks, 42-21 (S) 2008—Giants, 44-6 (NY) 2010—Giants, 44-6 (NY) 2011—Giants, 44-6 (NY) 2011—Giants, 47 (S)	2012—Giants, 26-3 (SF)
(RS F1s.—49ers 178, Giants 176) "NFC Divisional Playoff "*NFC Wiid Card Playoff "*NFC Wiid Card Playoff "*NFC Championship  N.Y. GIANTS vs. SEATTLE  RS: Series tied, 10-10 1976—Giants, 28-16 (NY) 1980—Giants, 27-21 (S) 1981—Giants, 32-0 (S) 1983—Seahawks, 17-12 (NY) 1986—Seahawks, 17-12 (S) 1989—Giants, 15-3 (NY) 1992—Giants, 23-10 (NY) 1995—Seahawks, 30-28 (S) 2001—Giants, 27-24 (NY) 2002—Giants, 9-6 (NY) 2005—Seahawks, 24-21 (S) OT 2006—Seahawks, 24-21 (S) OT 2006—Seahawks, 44-30 (S) 2008—Giants, 44-6 (NY) 2011—Giants, 41-(S)	2014—49ers, 16-10 (NY)
(RS F1s.—49ers 178, Giants 176) "NFC Divisional Playoff "*NFC Wiid Card Playoff "*NFC Wiid Card Playoff "*NFC Championship  N.Y. GIANTS vs. SEATTLE  RS: Series tied, 10-10 1976—Giants, 28-16 (NY) 1980—Giants, 27-21 (S) 1981—Giants, 32-0 (S) 1983—Seahawks, 17-12 (NY) 1986—Seahawks, 17-12 (S) 1989—Giants, 15-3 (NY) 1992—Giants, 23-10 (NY) 1995—Seahawks, 30-28 (S) 2001—Giants, 27-24 (NY) 2002—Giants, 9-6 (NY) 2005—Seahawks, 24-21 (S) OT 2006—Seahawks, 24-21 (S) OT 2006—Seahawks, 44-30 (S) 2008—Giants, 44-6 (NY) 2011—Giants, 41-(S)	2015—Gianis, 30-27 (NY) 2017—49ers. 31-21 (SF)
(RS F1s.—49ers 178, Giants 176) "NFC Divisional Playoff "*NFC Wiid Card Playoff "*NFC Wiid Card Playoff "*NFC Championship  N.Y. GIANTS vs. SEATTLE  RS: Series tied, 10-10 1976—Giants, 28-16 (NY) 1980—Giants, 27-21 (S) 1981—Giants, 32-0 (S) 1983—Seahawks, 17-12 (NY) 1986—Seahawks, 17-12 (S) 1989—Giants, 15-3 (NY) 1992—Giants, 23-10 (NY) 1995—Seahawks, 30-28 (S) 2001—Giants, 27-24 (NY) 2002—Giants, 9-6 (NY) 2005—Seahawks, 24-21 (S) OT 2006—Seahawks, 24-21 (S) OT 2006—Seahawks, 44-30 (S) 2008—Giants, 44-6 (NY) 2011—Giants, 41-(S)	2018—Giants, 27-23 (SF)
"NFC Divisional Playoff ""NFC Wild Card Playoff ""NFC Wild Card Playoff ""NFC Championship N.Y. GIANTS vs. SEATTLE RS: Series tied, 10-10 1976—Giants, 28-16 (NY) 1980—Giants, 27-21 (S) 1981—Giants, 32-0 (S) 1983—Seahawks, 17-12 (NY) 1986—Seahawks, 17-12 (S) 1989—Giants, 15-3 (NY) 1992—Giants, 23-10 (NY) 1995—Seahawks, 30-28 (S) 2001—Giants, 27-24 (NY) 2002—Giants, 9-6 (NY) 2005—Seahawks, 24-21 (S) OT 2006—Seahawks, 24-21 (S) OT 2006—Seahawks, 44-30 (S) 2008—Giants, 44-6 (NY) 2011—Giants, 21-51 (S)	2020—49ers, 36-9 (NY) (DS Dts. 40ors 606 Ciants 676)
"NFC Divisional Playoff ""NFC Wild Card Playoff ""NFC Wild Card Playoff ""NFC Championship N.Y. GIANTS vs. SEATTLE RS: Series tied, 10-10 1976—Giants, 28-16 (NY) 1980—Giants, 27-21 (S) 1981—Giants, 32-0 (S) 1983—Seahawks, 17-12 (NY) 1986—Seahawks, 17-12 (S) 1989—Giants, 15-3 (NY) 1992—Giants, 23-10 (NY) 1995—Seahawks, 30-28 (S) 2001—Giants, 27-24 (NY) 2002—Giants, 9-6 (NY) 2005—Seahawks, 24-21 (S) OT 2006—Seahawks, 24-21 (S) OT 2006—Seahawks, 44-30 (S) 2008—Giants, 44-6 (NY) 2011—Giants, 21-51 (S)	(PS Pts.—49ers 178, Giants 176)
****WFC Championship  N.Y. GIANTS vs. SEATTLE  RS: Series tied, 10-10  1976—Giants, 28-16 (NY)  1980—Giants, 27-21 (S)  1981—Giants, 32-0 (S)  1983—Seahawks, 17-12 (NY)  1986—Seahawks, 17-12 (S)  1989—Giants, 15-3 (NY)  1992—Giants, 23-10 (NY)  1995—Seahawks, 30-28 (S)  2001—Giants, 27-24 (NY)  2002—Giants, 27-24 (NY)  2005—Seahawks, 24-21 (S) OT  2006—Seahawks, 24-21 (S) OT  2008—Giants, 44-6 (NY)  2011—Giants, 41-6 (NY)	*NFC Divisional Playoff
N.Y. GIANTS vs. SEATTLE RS: Series tied, 10-10 1976—Giants, 28-16 (NY) 1980—Giants, 27-21 (S) 1981—Giants, 32-0 (S) 1983—Seahawks, 17-12 (NY) 1986—Seahawks, 17-12 (S) 1989—Giants, 15-3 (NY) 1992—Giants, 15-3 (NY) 1995—Seahawks, 30-28 (S) 2001—Giants, 27-24 (NY) 2002—Giants, 9-6 (NY) 2005—Seahawks, 24-21 (S) OT 2006—Seahawks, 24-21 (S) OT 2006—Seahawks, 42-30 (S) 2008—Giants, 44-6 (NY) 2011—Giants, 9-6 (NY)	""NFC WIID CARD PIAYOTI ***NFC Championship
RS: Series lied, 10-10 1976—Giants, 28-16 (NY) 1980—Giants, 27-21 (S) 1981—Giants, 32-0 (S) 1983—Seahawks, 17-12 (NY) 1986—Seahawks, 17-12 (S) 1989—Giants, 15-3 (NY) 1992—Giants, 23-10 (NY) 1995—Seahawks, 30-28 (S) 2001—Giants, 27-24 (NY) 2002—Giants, 9-6 (NY) 2005—Seahawks, 24-21 (S) OT 2006—Seahawks, 24-21 (S) OT 2008—Giants, 44-6 (NY) 2011—Seahawks, 36-25 (NY) 2011—Seahawks, 36-25 (NY) 2013—Seahawks, 38-17 (S) 2017—Seahawks, 38-17 (S)	N.Y. GIANTS vs. SEATTLE
1980—Giants, 22-10 (NY) 1981—Giants, 32-0 (S) 1983—Seahawks, 17-12 (NY) 1986—Seahawks, 17-12 (S) 1989—Giants, 15-3 (NY) 1992—Giants, 23-10 (NY) 1995—Seahawks, 30-28 (S) 2001—Giants, 27-24 (NY) 2002—Giants, 9-6 (NY) 2005—Seahawks, 24-21 (S) OT 2006—Seahawks, 24-21 (S) OT 2006—Seahawks, 24-21 (S) 2008—Giants, 44-6 (NY) 2010—Giants, 41-7 (S) 2011—Seahawks, 36-25 (NY) 2013—Seahawks, 38-17 (S) 2017—Seahawks, 38-17 (S)	RS: Series tied, 10-10
1981—Giants, 32-0 (\$)' 1983—Seahawks, 17-12 (NY) 1986—Seahawks, 17-12 (S) 1989—Giants, 15-3 (NY) 1992—Giants, 23-10 (NY) 1995—Seahawks, 30-28 (S) 2001—Giants, 27-24 (NY) 2002—Giants, 9-6 (NY) 2005—Seahawks, 24-21 (\$) OT 2006—Seahawks, 24-21 (\$) OT 2006—Seahawks, 24-21 (\$) OT 2006—Giants, 44-6 (NY) 2010—Giants, 41-7 (\$) 2011—Seahawks, 36-25 (NY) 2013—Seahawks, 38-17 (\$) 2017—Seahawks, 38-17 (\$)	1980—Giants, 27-21 (S)
1983—Seahawks, 17-12 (NY) 1986—Seahawks, 17-12 (S) 1989—Giants, 15-3 (NY) 1992—Giants, 23-10 (NY) 1995—Seahawks, 30-28 (S) 2001—Giants, 27-24 (NY) 2002—Giants, 9-6 (NY) 2005—Seahawks, 24-21 (S) OT 2006—Seahawks, 24-21 (S) OT 2008—Giants, 44-6 (NY) 2010—Giants, 41-7 (S) 2011—Seahawks, 36-25 (NY) 2013—Seahawks, 36-25 (NY) 2014—Seahawks, 38-17 (S) 2017—Seahawks, 38-17 (S)	1981—Giants, 32-0 (S)
1989—Giants, 15-3 (NY) 1992—Giants, 23-10 (NY) 1995—Seahawks, 30-28 (S) 2001—Giants, 27-24 (NY) 2002—Giants, 9-6 (NY) 2005—Seahawks, 24-21 (S) OT 2006—Seahawks, 24-30 (S) 2008—Giants, 44-6 (NY) 2010—Giants, 44-6 (NY) 2011—Seahawks, 36-25 (NY) 2013—Seahawks, 36-25 (NY) 2014—Seahawks, 38-17 (S) 2017—Seahawks, 38-17 (S)	1983—Seanawks, 17-12 (NY) 1986—Seahawks, 17-12 (S)
1992—Giants, 23-10 (NY) 1995—Seahawks, 30-28 (S) 2001—Giants, 27-24 (NY) 2002—Giants, 9-6 (NY) 2005—Seahawks, 24-21 (S) OT 2006—Seahawks, 42-30 (S) 2008—Giants, 44-6 (NY) 2010—Giants, 41-7 (S) 2011—Seahawks, 36-25 (NY) 2013—Seahawks, 38-17 (S) 2017—Seahawks, 38-17 (S)	1989—Giants, 15-3 (NY)
1793—3eanawks, 30-26 (S) 2001—Giants, 27-24 (NY) 2002—Giants, 9-6 (NY) 2005—Seahawks, 24-21 (S) OT 2006—Seahawks, 42-30 (S) 2008—Giants, 44-6 (NY) 2010—Giants, 44-7 (S) 2011—Seahawks, 36-25 (NY) 2013—Seahawks, 38-17 (S) 2017—Seahawks, 38-17 (NY)	1992—Giants, 23-10 (NY)
2002—Giants, 9-6 (NY) 2005—Seahawks, 24-21 (S) OT 2006—Seahawks, 42-30 (S) 2008—Giants, 44-6 (NY) 2010—Giants, 41-7 (S) 2011—Seahawks, 36-25 (NY) 2013—Seahawks, 36-25 (NY) 2014—Seahawks, 38-17 (S) 2017—Seahawks, 23-0 (NY)	1990—Seanawks, 30-28 (S) 2001—Giants, 27-24 (NY)
2005—Seahawks, 24-21 (S) OT 2006—Seahawks, 42-30 (S) 2008—Giants, 44-6 (NY) 2010—Giants, 41-7 (S) 2011—Seahawks, 36-25 (NY) 2013—Seahawks, 23-0 (NY) 2014—Seahawks, 38-17 (S) 2017—Seahawks, 24-7 (NY)	2002—Giants, 9-6 (NY)
2008—Gantaws, 42-30 (3) 2008—Giants, 41-7 (N) 2010—Giants, 41-7 (S) 2011—Seahawks, 36-25 (NY) 2013—Seahawks, 23-0 (NY) 2014—Seahawks, 38-17 (S) 2017—Seahawks, 24-7 (NY)	2005—Seahawks, 24-21 (S) OT
2010—Giants, 41-7 (S) 2011—Seahawks, 36-25 (NY) 2013—Seahawks, 23-0 (NY) 2014—Seahawks, 38-17 (S) 2017—Seahawks, 24-7 (NY)	2008—Giants, 44-6 (NY)
2011—Seanawks, 36-25 (NY) 2013—Seahawks, 23-0 (NY) 2014—Seahawks, 38-17 (S) 2017—Seahawks, 24-7 (NY)	2010—Giants, 41-7 (S)
2014—Seahawks, 38-17 (S) 2017—Seahawks, 24-7 (NY)	zuii—Seanawks, 36-25 (NY) 2013—Seahawks, 23-0 (NY)
2017—Seahawks, 24-7 (NY)	2014—Seahawks, 38-17 (S)
	201/—Seahawks, 24-7 (NY)

2020 Ciante 17 12 (S)
2020—Giants, 17-12 (S) 2022—Seahawks, 27-13 (S)
(RS Pts.—Giants 428, Seahawks 383)
N.Y. GIANTS vs. TAMPA BAY
RS: Giants lead series 15-0:
RS: Giants lead series, 15-9; PS: Giants lead series, 1-0
1977—Giants, 10-0 (TB)
1978—Giants, 19-13 (TB)
Giants, 17-14 (NY)
1979—Giants, 17-14 (NY)
Buccaneers, 31-3 (TB)
1980—Buccaneers, 30-13 (TB)
Buccaneers, 31-3 (TB) 1980—Buccaneers, 30-13 (TB) 1984—Giants, 17-14 (NY)
Ruccaneers 20-17 (TR)
1985—Giants, 22-20 (NY)
1991—Giants, 21-14 (TB)
1985—Giants, 22-20 (NY) 1991—Giants, 21-14 (TB) 1993—Giants, 23-7 (NY) 1997—Buccaneers, 20-8 (NY)
1997—Buccaneers, 20-8 (NY)
1998—Buccaneers, 20-3 (TB) 1999—Giants, 17-13 (TB) 2003—Buccaneers, 19-13 (TB) 2006—Giants, 17-3 (NY)
1999—Giants, 17-13 (TB)
2003—Buccaneers, 19-13 (TB)
2006—Giants, 17-3 (NY)
2007—*Giants, 24-14 (TB)
2009—Giants, 24-0 (TB)
2012—Giants, 41-34 (NY)
2007—Giants, 24-14 (TB) 2009—Giants, 24-0 (TB) 2012—Giants, 41-34 (NY) 2015—Giants, 32-18 (TB)
2017—Buccaneers, 25-23 (TB) 2018—Giants, 38-35 (NY) 2019—Giants, 32-31 (TB)
2018—Glants, 38-35 (NY)
2019—Glants, 32-31 (1B)
2020—Buccaneers, 25-23 (NY) 2021—Buccaneers, 30-10 (TB)
/DC Dts Ciente 4/0 Duncons 4E0
(RS Pts.—Giants 460, Buccaneers 450) (PS Pts.—Giants 24, Buccaneers 14)
*NFC Wild Card Playoff
N.Y. GIANTS vs. *TENNESSEE
RS: Giants lead series, 7-6
1073_Giants 3/L-1/L (NV)
1973—Giants, 34-14 (NY) 1982—Giants, 17-14 (NY)
1985—Giants, 35-14 (H)
1985—Giants, 35-14 (H) 1991—Giants, 24-20 (NY) 1994—Giants, 13-10 (H) 1997—Oilers, 10-6 (T) 2000—Titans, 28-14 (T) 2002—Titans, 32-29 (NY) OT 2006—Titans, 24-21 (T)
1994—Giants, 13-10 (H)
1997—Oilers, 10-6 (T)
2000—Titans, 28-14 (T)
2002—Titans, 32-29 (NY) OT
2006—Titans, 24-21 (T)
2010—Titans, 29-10 (NY) 2014—Giants, 36-7 (T) 2018—Titans, 17-0 (NY)
2014—Giants, 36-7 (T)
2018—Titans, 17-0 (NY)
2022—Giants, 21-20 (T)
(RS Pts.—Giants 260, Titans 239)
*Franchise in Houston prior to 1997; known
as Oilers prior to 1999
N.Y. GIANTS vs. *WASHINGTON
RS: Giants lead series, 105-70-5;
PS: Series tied, 1-1
1932—Braves, 14-6 (B)
Tie, 0-0 (NY)
1933—Redskins, 21-20 (B)
Giants, 7-0 (NY) ´ 1934—Giants, 16-13 (B)
Giants, 3-0 (NY)
1935—Giants, 20-12 (B)
Giants, 17-6 (NY)
1936—Giants, 7-0 (B)
Redskins, 14-0 (NY)
1937—Redskins, 13-3 (W)
1937—Redskins, 13-3 (W) Redskins, 49-14 (NY)
1938—Giants, 10-7 (W)
Giants, 36-0 (NY)
1939—Tie, 0-0 (W)
Giants, 9-7 (NY)
1940—Redskins, 21-7 (W)
Giants, 21-7 (NY)
1941—Giants, 17-10 (W)
Giants, 20-13 (NY) 1942—Giants, 14-7 (W)
Redskins, 14-7 (NY)
1943—Giants, 14-10 (NY)





Giants, 31-7 (W) \*Redskins, 28-0 (NY) 1944-Giants, 16-13 (NY) Giants, 31-0 (W)

-Redskins, 24-14 (NY)

Redskins, 17-0 (W) Redskins, 24-14 (W)

Giants, 31-0 (NY) 1947—Redskins, 28-20 (W) Giants, 35-10 (NY)

1948-Redskins, 41-10 (W)

Redskins, 28-21 (NY)

1949—Giants, 45-35 (W) Giants, 23-7 (NY) 1950-Giants, 21-17 (W)

Giants, 24-21 (NY) 1951-Giants, 35-14 (W)

Giants, 28-14 (NY) 1952—Giants, 14-10 (W)

Redskins, 27-17 (NY)

1953—Redskins, 13-9 (W) Redskins, 24-21 (NY)

-Giants, 51-21 (W) Giants, 24-7 (NY)

-Giants, 35-7 (NY) Giants, 27-20 (W)

Redskins, 33-7 (W) Giants, 28-14 (NY) -Giants, 24-20 (W)

Redskins, 31-14 (NY) -Giants, 21-14 (W)

Giants, 30-0 (NY)
-Giants, 45-14 (NY)

Giants, 24-10 (W)

-Tie, 24-24 (NY)

Giants, 17-3 (W) Giants, 24-21 (W)

Giants, 53-0 (NY)

-Giants, 49-34 (NÝ) Giants, 42-24 (W)

-Giants, 24-14 (W) Giants, 44-14 (NY)

-Giants, 13-10 (NY) Redskins, 36-21 (W) -Redskins, 23-7 (NY)

Giants, 27-10 (W)

-Giants, 13-10 (NY) Redskins, 72-41 (W) 1967—Redskins, 38-34 (W)

1968—Giants, 48-21 (NY)

Giants, 13-10 (W) 1969—Redskins, 20-14 (W)

1970—Giants, 35-33 (NÝ)

Giants, 27-24 (W)
1971—Redskins, 30-3 (W)
Redskins, 23-7 (W)

1972—Redskins, 23-16 (NY) Redskins, 27-13 (W)

1973—Redskins, 21-3 (New Haven) Redskins, 27-24 (W) 1974—Redskins, 13-10 (New Haven)

Redskins, 24-3 (W) -Redskins, 49-13 (W)

Redskins, 21-13 (NY) Redskins, 19-17 (W)

Giants, 12-9 (NY) -Giants, 20-17 (NY)

Giants, 17-6 (W) -Giants, 17-6 (NY)

Redskins, 16-13 (W) OT -Redskins, 27-0 (W) Giants, 14-6 (NY)

-Redskins, 23-21 (NY)

Redskins, 16-13 (W) -Giants, 17-7 (W)

Redskins, 30-27 (NY) OT -Redskins, 27-17 (NY)

Redskins, 15-14 (W) -Redskins, 33-17 (NY)

Redskins, 31-22 (W) 1984--Redskins, 30-14 (W)

Giants, 37-13 (NY) Giants, 17-3 (NY)

Redskins, 23-21 (W) -Giants, 27-20 (NY) Giants, 24-14 (W) \*\*\*Giants, 17-0 (NY)

1987-Redskins, 38-12 (NY) Redskins, 23-19 (W)

-Giants, 27-20 (NY)

Giants, 27-20 (NT) Giants, 24-23 (W) 1989—Giants, 27-24 (W) Giants, 20-17 (NY)

1990-Giants, 24-20 (W) Giants, 21-10 (NY)

1991—Redskins, 17-13 (NY) Redskins, 34-17 (W)

-Giants, 24-7 (W) Redskins, 28-10 (NY)

-Giants, 41-7 (W) Giants, 20-6 (NY)

-Giants, 31-23 (NY) Giants, 21-19 (W)

-Giants, 24-15 (W) Giants, 20-13 (NY

-Redskins, 31-10 (NY) Redskins, 31-21 (W)

-Tie. 7-7 (W) OT Giants, 30-10 (NY) -Giants, 31-24 (NY)

Redskins, 21-14 (W)
-Redskins, 50-21 (NY)

1999—Reuskins, 30-21 (W), Redskins, 23-13 (W) 2000—Redskins, 16-6 (NY) Giants, 9-7 (W) 2001—Giants, 23-9 (NY)

Redskins, 35-21 (W) -Giants, 19-17 (NY)

Giants, 27-21 (W) -Giants, 24-21 (W) OT

Redskins, 20-7 (NY) -Giants, 20-14 (NÝ)

Redskins, 31-7 (W) Giants, 36-0 (NY)

Redskins, 35-20 (W) -Giants, 19-3 (NY) Giants, 34-28 (W)

-Giants, 24-17 (W) Redskins, 22-10 (NY)

2008—Giants, 16-7 (NY) Giants, 23-7 (W)

-Giants, 23-17 (NY) Giants, 45-12 (W)

2010—Giants, 31-7 (NY) Giants, 17-14 (W)

-Redskins, 28-14 (W) Redskins, 23-10 (NY)

-Giants, 27-23 (NY) Redskins, 17-16 (W)

-Giants, 24-17 (W) Giants, 20-6 (NÝ)

-Giants, 45-14 (W) Giants, 24-13 (NY) Giants, 32-21 (NY)

Redskins, 20-14 (W) -Redskins, 29-27 (NY)

Giants, 19-10 (W)

2017—Redskins, 20-10 (W) Giants, 18-10 (NY) Redskins, 20-13 (NY)

Ciants, 40-13 (NY)
Giants, 40-16 (NY)
Giants, 24-3 (NY)
Giants, 41-35 (W) OT
2020—Giants, 20-19 (NY)
Giants, 23-20 (W)

-Washington, 30-29 (W) Washington, 22-7 (NÝ) 2022—Tie, 20-20 (NY) OT Giants, 20-12 (W)

(RS Pts.—Giants 3,671, Commanders 3,242) (PS Pts.—Commanders 28, Giants 17)

Franchise in Boston prior to 1937 and known as Braves prior to 1933; known as Redskins prior to 2020; known as Washington Football Team prior to 2022 \*\*Division Playoff

\*\*\*NFC Championship

N.Y. JETS vs. ARIZONA

RS: Jets lead series, 6-4; See Arizona vs. N.Y. Jets

N.Y. JETS vs. ATLANTA

RS: Falcons lead series, 8-5; See Atlanta vs. N.Y. Jets

N.Y. JETS vs. BALTIMORE RS: Ravens lead series, 10-2;

See Baltimore vs. N.Y. Jets

N.Y. JETS vs. BUFFALO RS: Bills lead series, 67-57;

PS: Bills lead series, 1-0; See Buffalo vs. N.Y. Jets

N.Y. JETS vs. CAROLINA

RS: Panthers lead series, 5-3; See Carolina vs. N.Y. Jets

N.Y. JETS vs. CHICAGO RS: Bears lead series, 9-4;

See Chicago vs. N.Y. Jets N.Y. JETS vs. CINCINNATI

RS: Jets lead series, 16-11;

PS: Jets lead series, 2-0; See Cincinnati vs. N.Y. Jets

N.Y. JETS vs. CLEVELAND RS: Series tied, 14-14; PS: Browns lead series, 1-0;

See Cleveland vs. N.Y. Jets N.Y. JETS vs. DALLAS

RS: Cowboys lead series, 7-5; See Dallas vs. N.Y. Jets

N.Y. JETS vs. DENVER RS: Broncos lead series, 21-17-1;

PS: Broncos lead series, 1-0;

See Denver vs. N.Y. Jets N.Y. JETS vs. DETROIT RS: Lions lead series, 8-7;

See Detroit vs. N.Y. Jets N.Y. JETS vs. GREEN BAY RS: Jets lead series, 9-5;

See Green Bay vs. N.Y. Jets N.Y. JETS vs. HOUSTON RS: Jets lead series, 6-3; See Houston vs. N.Y. Jets

N.Y. JETS vs. INDIANAPOLIS RS: Colts lead series, 43-29;

PS: Jets lead series, 3-1 See Indianapolis vs. N.Y. Jets N.Y. JETS vs. JACKSONVILLE

RS: Jaguars lead series, 9-7; PS: Jets lead series, 1-0; See Jacksonville vs. N.Y. Jets

N.Y. JETS vs. KANSAS CITY RS: Chiefs lead series, 19-18-1; PS: Series tied, 1-1;

See Kansas City vs. N.Y. Jets N.Y. JETS vs. LAS VEGAS RS: Raiders lead series, 24-18-2;

PS: Series tied, 2-2; See Las Vegas vs. N.Y. Jets

N.Y. JETS vs. L.A. CHARGERS RS: Chargers lead series, 23-12-1; PS: Jets lead series, 2-0;

See L.A. Chargers vs. N.Y. Jets N.Y. JETS vs. L.A. RAMS

RS: Rams lead series, 10-5; See L.A. Rams vs. N.Y. Jets





N.Y. JETS vs. MIAMI
RS: Dolphins lead series, 57-56-1:
PS: Dolphins lead series, 1-0;
See Miami vs. N.Y. Jets
N.Y. JETS vs. MINNESOTA RS: Jets lead series, 8-4;
See Minnesota vs. N.Y. Jets
N Y JETS vs. NEW ENGLAND
RS: Patriots lead series, 71-53-1;
RS: Patriots lead series, 71-53-1; PS: Patriots lead series, 2-1; See New England vs. N.Y. Jets
N.Y. JETS vs. NEW ORLEANS
RS: Saints lead series, 8-6;
See New Orleans vs. N.Y. Jets
N.Y. JETS vs. N.Y. GIANTS
RS: Giants lead series, 8-6; See N.Y. Giants vs. N.Y. Jets
N.Y. JETS vs. PHII ADEI PHIA
N.Y. JETS vs. PHILADELPHIA RS: Eagles lead series, 12-0
1973—Ěagles, 24-23 (P) 1977—Eagles, 27-0 (P)
1977—Eagles, 27-0 (P)
1978—Eagles, 17-9 (P)
1993—Fagles, 35-27 (NY)
1996—Eagles, 21-20 (NY)
2003—Eagles, 24-17 (P)
1977—Eagles, 27-0 (P) 1978—Eagles, 17-9 (P) 1987—Eagles, 38-27 (NY) 1993—Eagles, 35-30 (NY) 1996—Eagles, 21-20 (NY) 2003—Eagles, 24-17 (P) 2007—Eagles, 16-9 (NY) 2011—Eagles, 45-19 (P) 2015—Eagles, 24-17 (NY) 2019—Eagles, 31-6 (P) 2021—Eagles, 33-18 (NY) (RS PIS.—Fagles 335, Jels 195)
2011—Eagles, 45-19 (P)
2015—Eagles, 24-17 (NT) 2019—Fagles, 31-6 (P)
2021—Eagles, 33-18 (NY)
N.Y. JETS vs. PITTSBURGH
RS: Steelers lead series, 18-7; PS: Steelers lead series, 2-0
1970—Steelers, 21-17 (P)
1970—Steelers, 21-17 (P) 1973—Steelers, 26-14 (P)
1975—Steelers, 20-7 (NY)
1973—Steelers, 26-14 (P) 1975—Steelers, 20-7 (NY) 1977—Steelers, 23-20 (NY) 1978—Steelers, 28-17 (NY) 1981—Steelers, 38-10 (P) 1983—Steelers, 34-7 (NY) 1984—Steelers, 23-17 (NY) 1986—Steelers, 45-24 (NY) 1988—Jets, 24-20 (NY) 1989—Steelers, 13-0 (NY)
1978—Steelers, 28-17 (NY) 1081—Steelers, 28-10 (D)
1983—Steelers, 34-7 (NY)
1984—Steelers, 23-17 (NY)
1986—Steelers, 45-24 (NY)
1988—Jets, 24-20 (NY)
1989—Steelers, 13-0 (NY) 1990—Steelers, 24-7 (NY) 1992—Steelers, 27-10 (P) 2000—Steelers, 20-3 (NY) 2001—Steelers, 18-7 (P)
1992—Steelers, 27-10 (P)
2000—Steelers, 20-3 (NY)
2001—Steelers, 18-7 (P) 2003—Jets, 6-0 (NY) 2004—Steelers, 17-6 (P)
2003—Jets, 6-0 (NY) 2004—Stoolors 17.6 (D)
*Steelers, 20-17 (P) OT
2007—Jets, 19-16 (NY) OT
2007—Jets, 19-16 (NY) OT 2010—Jets, 22-17 (P) **Steelers, 24-19 (P)
**Steelers, 24-19 (P)
2012—Steelers, 27-10 (P) 2013—Steelers, 19-6 (NV)
2012—Steelers, 27-10 (P) 2013—Steelers, 19-6 (NY) 2014—Jets, 20-13 (NY) 2016—Steelers, 31-13 (P) 2019—Jets, 16-10 (NY)
2016—Steelers, 31-13 (P)
2019—Jets, 16-10 (NY)
/U//—JEIS. /4-/U IF1
(RS Pts.—Steelers 550, Jets 326) (PS Pts.—Steelers 44, Jets 36)
*ΔΕ(`Divisional Playoff
**AFC Championship
N.Y. JETS vs. SAN FRANCISCO
RS: 49ers lead series, 11-3
1976—49ers 17-6 (SF)
1980—49ers, 37-27 (NY)
1983—Jets, 27-13 (SF)
1971—49ers, 24-21 (NY) 1976—49ers, 17-6 (SF) 1980—49ers, 37-27 (NY) 1983—Jets, 27-13 (SF) 1986—49ers, 24-10 (SF) 1989—40ers, 23-10 (NY)
1989—49ers, 23-10 (NY)
1998—49ers, 36-30 (SF) OT
1992—49ers, 31-14 (NY) 1998—49ers, 36-30 (SF) OT 2001—49ers, 19-17 (NY) 2004—Jets, 22-14 (NY)
2004—Jets, 22-14 (NY)

```
2008—49ers, 24-14 (SF)
2012—49ers, 34-0 (NY)
2016—Jets, 23-17 (SF) OT
2020—49ers, 31-13 (NY)
(RS Pts.-49ers 344, Jets 234)
N.Y. JETS vs. SEATTLE
RS: Seahawks lead series, 13-8
1977—Seahawks, 17-0 (NY)
1978—Seahawks, 24-17 (NÝ)
1979—Seahawks, 30-7 (S)
1980—Seahawks, 27-17 (NY)
1981—Seahawks, 19-3 (NY)
         Seahawks, 27-23 (S)
1983—Seahawks, 17-10 (NY)
1985—Jets, 17-14 (NY)
1986—Jets, 38-7 (S)
1987—Jets, 30-14 (NY)
1991—Seahawks, 20-13 (S)
1995—Jets, 16-10 (S)
1997—Jets, 10-10 (S)
1997—Jets, 41-3 (S)
1998—Jets, 32-31 (NY)
1999—Jets, 19-9 (NY)
2004-Jets, 37-14 (NY)
2008—Seahawks, 13-3 (S)
2012—Seahawks, 28-7 (S)
2016—Seahawks, 27-17 (NY)
2020-Seahawks, 40-3 (S)
2022—Seahawks, 23-6 (S)
(RS Pts.—Seahawks 414, Jets 356)
N.Y. JETS vs. TAMPA BAY
RS: Jets lead series, 10-3
1976—Jets, 34-0 (NY)
1982—Jets, 32-17 (NY)
1984—Buccaneers, 41-21 (TB)
1985—Jets, 62-28 (NY)
1990—Jets, 16-14 (TB)
1991—Jets, 16-13 (NY)
1997—Jets, 31-0 (NY)
2000—Jets, 21-17 (TB)
2005—Jets, 14-12 (NY)
2009—Jets, 26-3 (TB)
2013—Jets, 18-17 (NY)
2017—Buccaneers, 15-10 (TB)
2021—Buccaneers, 28-24 (NY)
(RS Pts.—Jets 325, Buccaneers 205)
*N.Y. JETS vs. **TENNESSEE
RS: Titans lead series, 24-20-1;
PS: Titans lead series, 1-0
1960—Oilers, 27-21 (H)
         Oilers, 42-28 (NY)
        -Oilers, 49-13 (H)
         Oilers, 48-21 (NY)
        Oilers, 56-17 (H)
          Oilers, 44-10 (NY)
         Jets, 24-17 (NY)
         Oilers. 31-27 (H)
         Jets, 24-21 (NY)
       Oilers, 33-17 (H)
-Oilers, 27-21 (H)
1965
         Jets, 41-14 (NY)
        -Jets, 52-13 (NY)
Oilers, 24-0 (H)
1967—Tie, 28-28 (NÝ)
1968—Jets, 20-14 (H)
         Jets, 26-7 (NY)
1969-Jets, 26-17 (NY)
          Jets, 34-26 (H)
1972—Oilers, 26-20 (H)
1974—Oilers, 27-22 (NY)
1977—Oilers, 20-0 (H)
1979—Oilers, 27-24 (H) OT
1980—Jets, 31-28 (NY) OT
1981—Jets, 33-17 (NY)
1984—Oilers, 31-20 (H)
1988—Jets, 45-3 (NÝ)
1990—Jets, 17-12 (H)
1991—Oilers, 23-20 (NY)
```

1993—Oilers, 24-0 (H) 1994—Oilers, 24-10 (H) 1995—Oilers, 23-6 (H) 1996—Oilers, 35-10 (NY) 1998-Jets, 24-3 (T) 2003—Jets, 24-17 (NY) 2006—Jets, 23-16 (T) 2007—Titans, 10-6 (T) 2008—Jets, 34-13 (T) 2009—Jets, 24-17 (NY) 2012—Titans, 14-10 (T) 2013—Titans, 38-13 (T) 2014-Jets, 16-11 (T) 2015—Jets, 30-8 (NY) 2018—Titans, 26-22 (T) 2021—Jets, 27-24 (NY) OT (RS Pts.—Titans 1,055, Jets 961) (PS Pts.—Titans 17, Jets 10) \*Jets known as Titans prior to 1963 \*\*Franchise in Houston prior to 1997; known as Oilers prior to 1999 \*\*\*AFC Wild Card Playoff N.Y. JETS vs. \*WASHINGTON RS: Commanders lead series, 8-4 1972—Redskins, 35-17 (NY) 1976—Redskins, 37-16 (NY) 1978-Redskins, 23-3 (W) 1987—Redskins, 17-16 (W) 1993-Jets, 3-0 (W) 1996—Redskins, 31-16 (W) 1999—Redskins, 27-20 (NY) 2003—Redskins, 16-13 (W) 2007—Redskins 23-20 (NY) OT 2011—Jets, 34-19 (W) 2015—Jets, 34-20 (NY) 2019—Jets, 34-17 (W) (RS Pts.—Commanders 265, Jets 226) \*Franchise known as Redskins prior to 2020; Washington Football Team prior to 2022 PHILADELPHIA vs. ARIZONA

RS: Cardinals lead series, 58-56-5; PS: Cardinals lead series, 2-1; See Arizona vs. Philadelphia PHILADELPHIA vs. ATLANTA RS: Eagles lead series, 18-14-1; PS: Eagles lead series, 3-1; See Atlanta vs. Philadelphia PHILADELPHIA vs. BALTIMORE RS: Baltimore leads series, 3-2-1 See Baltimore vs. Philadelphia PHILADELPHIA vs. BUFFALO RS: Eagles lead series, 8-6; See Buffalo vs. Philadelphia PHILADELPHIA vs. CAROLINA RS: Eagles lead series, 8-4; PS: Panthers lead series, 1-0; See Carolina vs. Philadelphia PHILADELPHIA vs. CHICAGO RS: Bears lead series, 28-14-1; PS: Eagles lead series, 3-1; See Chicago vs. Philadelphia PHILADELPHIA vs. CINCINNATI RS: Bengals lead series, 9-3-2; See Cincinnati vs. Philadelphia PHILADELPHIA vs. CLEVELAND RS: Browns lead series, 32-17-1 See Cleveland vs. Philadelphia PHILADELPHIA vs. DALL'AS RS: Cowboys lead series, 70-54; PS: Cowboys lead series, 3-1; See Dallas vs. Philadelphia PHILADELPHIA vs. DENVER RS: Eagles lead series, 9-5; See Denver vs. Philadelphia PHILADELPHIA vs. DETROIT RS: Eagles lead series, 17-16-2; PS: Eagles lead series, 1-0;

See Detroit vs. Philadelphia



\*\*\*Oilers, 17-10 (H)

**\*** 



PHILADELPHIA vs. GREEN BAY
RS: Packers lead series, 27-16;
PS: Eagles lead series, 2-1;
See Green Bay vs. Philadelphia
PHILADELPHÍA vs. HOUSTON
RS: Eagles lead series, 6-0;
See Houston vs. Philadelphia PHILADELPHIA vs. INDIANAPOLIS
PHILADELPHIA vs. INDÍANAPOLIS
RS: Series tied, 10-10;
Cooled lieu, 10-10,
See Indianapolis vs. Philadelphia
PHILADELPHIA vs. JACKSONVILLE
RS: Eagles lead series, 4-3;
See Jacksonville vs. Philadelphia
PHILADELPHIA vs. KANSAS CITY
RS: Chiefs lead series, 5-4;
DC. Chiefe lead series 1 0.
PS: Chiefs lead series, 1-0;
See Kansas City vs. Philadelphia PHILADELPHIA vs. LAS VEGAS
PHILADELPHIA VS. LAS VEGAS
DS: Englos load sorios 7.6:
RS: Eagles lead series, 7-6;
PS: Raiders lead series, 1-0;
See Las Vegas vs. Philadelphia
PHILADELPHIA vs. L.A. CHARGERS
RS: Chargers lead series, 8-5;
See L.A. Chargers vs. Philadelphia
PHILADELPHĬA vs. L.A. RAMS
DC: Engles lend series 21 10 1
RS: Eagles lead series, 21-18-1
PS: Rams lead series, 2-1;
See L.A. Rams vs. Philadelphia
PHILADELPHIA vs. MIAMI
RS: Dolphins lead series, 9-6;
See Miami vs. Philadelphia
PHILADELPHIA vs. MINNESOTA
RS: Vikings lead series, 15-11;
PS: Eagles lead series, 4-0;
See Minnesota vs. Philadelphia
PHILADELPHIA vs. NEW ENGLAND
RS: Eagles lead series, 7-6;
PS: Series tied, 1-1;
1 O. Ochos tica, 1 1,
Coo Now England us Dhiladalphia
See New England vs. Philadelphia
PHILADELPHIA vs. NEW ORLEANS
PHILADELPHIA vs. NEW ORLEANS
PHILADELPHIA vs. NEW ORLEANS
PHILADELPHIA vs. NEW ORLEANS RS: Eagles lead series, 18-13; PS: Saints lead series, 3-1;
PHILADELPHIA vs. NEW ORLEANS RS: Eagles lead series, 18-13; PS: Saints lead series, 3-1; See New Orleans vs. Philadelphia
PHILADELPHIA vs. NEW ORLEANS RS: Eagles lead series, 18-13; PS: Saints lead series, 3-1; See New Orleans vs. Philadelphia
PHILADELPHIA vs. NEW ORLEANS RS: Eagles lead series, 18-13; PS: Saints lead series, 3-1; See New Orleans vs. Philadelphia PHILADELPHIA vs. N.Y. GIANTS
PHILADELPHIA vs. NEW ORLEANS RS: Eagles lead series, 18-13; PS: Saints lead series, 3-1; See New Orleans vs. Philadelphia PHILADELPHIA vs. N.Y. GIANTS RS: Eagles lead series, 89-85-2;
PHILADELPHIA vs. NEW ORLEANS RS: Eagles lead series, 18-13; PS: Saints lead series, 3-1; See New Orleans vs. Philadelphia PHILADELPHIA vs. N.Y. GIANTS RS: Eagles lead series, 89-85-2; PS: Eagles lead series, 3-2;
PHILADELPHIA vs. NEW ORLEANS RS: Eagles lead series, 18-13; PS: Saints lead series, 3-1; See New Orleans vs. Philadelphia PHILADELPHIA vs. N.Y. GIANTS RS: Eagles lead series, 89-85-2; PS: Eagles lead series, 3-2;
PHILADELPHIA vs. NEW ORLEANS RS: Eagles lead series, 18-13; RS: Saints lead series, 3-1; See New Orleans vs. Philadelphia PHILADELPHIA vs. N.Y. GIANTS RS: Eagles lead series, 89-85-2; RS: Eagles lead series, 3-2; See N.Y. Giants vs. Philadelphia
PHILADELPHIA vs. NEW ORLEANS RS: Eagles lead series, 18-13; PS: Saints lead series, 3-1; See New Orleans vs. Philadelphia PHILADELPHIA vs. N.Y. GIANTS RS: Eagles lead series, 89-85-2; PS: Eagles lead series, 3-2; See N.Y. Giants vs. Philadelphia PHILADELPHIA vs. N.Y. JETS
PHILADELPHIA vs. NEW ORLEANS RS: Eagles lead series, 18-13; PS: Saints lead series, 3-1; See New Orleans vs. Philadelphia PHILADELPHIA vs. N.Y. GIANTS RS: Eagles lead series, 89-85-2; PS: Eagles lead series, 3-2; See N.Y. Giants vs. Philadelphia PHILADELPHIA vs. N.Y. JETS RS: Eagles lead series, 12-0;
PHILADELPHIA vs. NEW ORLEANS RS: Eagles lead series, 18-13; PS: Saints lead series, 3-1; See New Orleans vs. Philadelphia PHILADELPHIA vs. N.Y. GIANTS RS: Eagles lead series, 89-85-2; PS: Eagles lead series, 3-2; See N.Y. Giants vs. Philadelphia PHILADELPHIA vs. N.Y. JETS RS: Eagles lead series, 12-0;
PHILADELPHIA vs. NEW ORLEANS RS: Eagles lead series, 18-13; PS: Saints lead series, 3-1; See New Orleans vs. Philadelphia PHILADELPHIA vs. N.Y. GIANTS RS: Eagles lead series, 89-85-2; PS: Eagles lead series, 3-2; See N.Y. Giants vs. Philadelphia PHILADELPHIA vs. N.Y. JETS RS: Eagles lead series, 12-0; See N.Y. Jets vs. Philadelphia
PHILADELPHIA vs. NEW ORLEANS RS: Eagles lead series, 18-13; PS: Saints lead series, 3-1; See New Orleans vs. Philadelphia PHILADELPHIA vs. N.Y. GIANTS RS: Eagles lead series, 89-85-2; PS: Eagles lead series, 3-2; See N.Y. Giants vs. Philadelphia PHILADELPHIA vs. N.Y. JETS RS: Eagles lead series, 12-0; See N.Y. Jets vs. Philadelphia PHILADELPHIA vs. V: PITTSBURGH
PHILADELPHIA vs. NEW ORLEANS RS: Eagles lead series, 18-13; PS: Saints lead series, 3-1; See New Orleans vs. Philadelphia PHILADELPHIA vs. N.Y. GIANTS RS: Eagles lead series, 89-85-2; PS: Eagles lead series, 3-2; See N.Y. Giants vs. Philadelphia PHILADELPHIA vs. N.Y. JETS RS: Eagles lead series, 12-0; See N.Y. Jets vs. Philadelphia PHILADELPHIA vs. V: PITTSBURGH
PHILADELPHIA vs. NEW ORLEANS RS: Eagles lead series, 18-13; PS: Saints lead series, 3-1; See New Orleans vs. Philadelphia PHILADELPHIA vs. N.Y. GIANTS RS: Eagles lead series, 89-85-2; PS: Eagles lead series, 3-2; See N.Y. Giants vs. Philadelphia PHILADELPHIA vs. N.Y. JETS RS: Eagles lead series, 12-0; See N.Y. Jets vs. Philadelphia PHILADELPHIA vs. "PITTSBURGH RS: Eagles lead series, 48-29-3; PS: Eagles lead series, 48-29-3; PS: Eagles lead series, 1-0
PHILADELPHIA vs. NEW ORLEANS RS: Eagles lead series, 18-13; PS: Saints lead series, 3-1; See New Orleans vs. Philadelphia PHILADELPHIA vs. N.Y. GIANTS RS: Eagles lead series, 89-85-2; PS: Eagles lead series, 3-2; See N.Y. Giants vs. Philadelphia PHILADELPHIA vs. N.Y. JETS RS: Eagles lead series, 12-0; See N.Y. Jets vs. Philadelphia PHILADELPHIA vs. "PITTSBURGH RS: Eagles lead series, 1-0 1933—Eagles lead series, 1-0 1933—Fanles, 25-6 (Phila)
PHILADELPHIA vs. NEW ORLEANS RS: Eagles lead series, 18-13; PS: Saints lead series, 3-1; See New Orleans vs. Philadelphia PHILADELPHIA vs. N.Y. GIANTS RS: Eagles lead series, 89-85-2; PS: Eagles lead series, 3-2; See N.Y. Giants vs. Philadelphia PHILADELPHIA vs. N.Y. JETS RS: Eagles lead series, 12-0; See N.Y. Jets vs. Philadelphia PHILADELPHIA vs. "PITTSBURGH RS: Eagles lead series, 1-0 1933—Eagles lead series, 1-0 1933—Fanles, 25-6 (Phila)
PHILADELPHIA vs. NEW ORLEANS RS: Eagles lead series, 18-13; PS: Saints lead series, 3-1; See New Orleans vs. Philadelphia PHILADELPHIA vs. N.Y. GIANTS RS: Eagles lead series, 89-85-2; PS: Eagles lead series, 3-2; See N.Y. Giants vs. Philadelphia PHILADELPHIA vs. N.Y. JETS RS: Eagles lead series, 12-0; See N.Y. Jets vs. Philadelphia PHILADELPHIA vs. "PITTSBURGH RS: Eagles lead series, 1-0 1933—Eagles lead series, 1-0 1933—Fanles, 25-6 (Phila)
PHILADELPHIA vs. NEW ORLEANS RS: Eagles lead series, 18-13; PS: Saints lead series, 3-1; See New Orleans vs. Philadelphia PHILADELPHIA vs. N.Y. GIANTS RS: Eagles lead series, 89-85-2; PS: Eagles lead series, 3-2; See N.Y. Giants vs. Philadelphia PHILADELPHIA vs. N.Y. JETS RS: Eagles lead series, 12-0; See N.Y. Jets vs. Philadelphia PHILADELPHIA vs. "PITTSBURGH RS: Eagles lead series, 1-0 1933—Eagles lead series, 1-0 1933—Fanles, 25-6 (Phila)
PHILADELPHIA vs. NEW ORLEANS RS: Eagles lead series, 18-13; PS: Saints lead series, 3-1; See New Orleans vs. Philadelphia PHILADELPHIA vs. N.Y. GIANTS RS: Eagles lead series, 89-85-2; PS: Eagles lead series, 3-2; See N.Y. Giants vs. Philadelphia PHILADELPHIA vs. N.Y. JETS RS: Eagles lead series, 12-0; See N.Y. Jets vs. Philadelphia PHILADELPHIA vs. "PITTSBURGH RS: Eagles lead series, 12-0; See Roy.Y. Jets vs. Philadelphia PHILADELPHIA vs. "PITTSBURGH RS: Eagles lead series, 148-29-3; PS: Eagles lead series, 149-0; PS: Eagles lead series, 149-0; PS: Eagles lead series, 19-0; PS: PS: Eagles lead series, 19-0; PS: Eagles lead series, 19-0; PS: PS: Eagles lead series, 19-0; PS: PS: Eagles lead series, 19-0; PS: PS: Eagles lead series, 19-0; PS: PS: Eagles lead series, 19-0; PS: PS: Eagles lead series, 19-0; PS: PS: Eagles lead series, 19-0; PS: PS: PS: Eagles lead series, 19-0; PS: PS: PS: Eagles lead series, 19-0; PS: PS: PS: PS: PS: PS: PS: PS: PS: PS:
PHILADELPHIA vs. NEW ORLEANS RS: Eagles lead series, 18-13; PS: Saints lead series, 3-1; See New Orleans vs. Philadelphia PHILADELPHIA vs. N.Y. GIANTS RS: Eagles lead series, 89-85-2; PS: Eagles lead series, 3-2; See N.Y. Giants vs. Philadelphia PHILADELPHIA vs. N.Y. JETS RS: Eagles lead series, 12-0; See N.Y. Jets vs. Philadelphia PHILADELPHIA vs. "PITTSBURGH RS: Eagles lead series, 12-0; See Roy.Y. Jets vs. Philadelphia PHILADELPHIA vs. "PITTSBURGH RS: Eagles lead series, 148-29-3; PS: Eagles lead series, 149-0; PS: Eagles lead series, 149-0; PS: Eagles lead series, 19-0; PS: PS: Eagles lead series, 19-0; PS: Eagles lead series, 19-0; PS: PS: Eagles lead series, 19-0; PS: PS: Eagles lead series, 19-0; PS: PS: Eagles lead series, 19-0; PS: PS: Eagles lead series, 19-0; PS: PS: Eagles lead series, 19-0; PS: PS: Eagles lead series, 19-0; PS: PS: PS: Eagles lead series, 19-0; PS: PS: PS: Eagles lead series, 19-0; PS: PS: PS: PS: PS: PS: PS: PS: PS: PS:
PHILADELPHIA vs. NEW ORLEANS RS: Eagles lead series, 18-13; PS: Saints lead series, 3-1; See New Orleans vs. Philadelphia PHILADELPHIA vs. N.Y. GIANTS RS: Eagles lead series, 89-85-2; PS: Eagles lead series, 3-2; See N.Y. Giants vs. Philadelphia PHILADELPHIA vs. N.Y. JETS RS: Eagles lead series, 12-0; See N.Y. Jets vs. Philadelphia PHILADELPHIA vs. "PITTSBURGH RS: Eagles lead series, 12-0; See Roy.Y. Jets vs. Philadelphia PHILADELPHIA vs. "PITTSBURGH RS: Eagles lead series, 148-29-3; PS: Eagles lead series, 149-0; PS: Eagles lead series, 149-0; PS: Eagles lead series, 19-0; PS: PS: Eagles lead series, 19-0; PS: Eagles lead series, 19-0; PS: PS: Eagles lead series, 19-0; PS: PS: Eagles lead series, 19-0; PS: PS: Eagles lead series, 19-0; PS: PS: Eagles lead series, 19-0; PS: PS: Eagles lead series, 19-0; PS: PS: Eagles lead series, 19-0; PS: PS: PS: Eagles lead series, 19-0; PS: PS: PS: Eagles lead series, 19-0; PS: PS: PS: PS: PS: PS: PS: PS: PS: PS:
PHILADELPHIA vs. NEW ORLEANS RS: Eagles lead series, 18-13; PS: Saints lead series, 3-1; See New Orleans vs. Philadelphia PHILADELPHIA vs. N.Y. GIANTS RS: Eagles lead series, 89-85-2; PS: Eagles lead series, 89-85-2; See N.Y. Giants vs. Philadelphia PHILADELPHIA vs. N.Y. JETS RS: Eagles lead series, 12-0; See N.Y. Jets vs. Philadelphia PHILADELPHIA vs. "PHTSBURGH RS: Eagles lead series, 48-29-3; PS: Eagles lead series, 48-29-3; PS: Eagles lead series, 1-0 1933—Eagles, 17-0 (Pitt) Pirates, 9-7 (Phila) 1935—Pirates, 17-0 (Pitt) 1936—Pirates, 17-0 (Pitt)
PHILADELPHIA vs. NEW ORLEANS RS: Eagles lead series, 18-13; PS: Saints lead series, 3-1; See New Orleans vs. Philadelphia PHILADELPHIA vs. N.Y. GIANTS RS: Eagles lead series, 89-85-2; PS: Eagles lead series, 89-85-2; See N.Y. Giants vs. Philadelphia PHILADELPHIA vs. N.Y. JETS RS: Eagles lead series, 12-0; See N.Y. Jets vs. Philadelphia PHILADELPHIA vs. "PHTSBURGH RS: Eagles lead series, 48-29-3; PS: Eagles lead series, 48-29-3; PS: Eagles lead series, 1-0 1933—Eagles, 17-0 (Pitt) Pirates, 9-7 (Phila) 1935—Pirates, 17-0 (Pitt) 1936—Pirates, 17-0 (Pitt)
PHILADELPHIA vs. NEW ORLEANS RS: Eagles lead series, 18-13; PS: Saints lead series, 3-1; See New Orleans vs. Philadelphia PHILADELPHIA vs. N.Y. GIANTS RS: Eagles lead series, 89-85-2; PS: Eagles lead series, 89-85-2; See N.Y. Giants vs. Philadelphia PHILADELPHIA vs. N.Y. JETS RS: Eagles lead series, 12-0; See N.Y. Jets vs. Philadelphia PHILADELPHIA vs. "PHTSBURGH RS: Eagles lead series, 48-29-3; PS: Eagles lead series, 48-29-3; PS: Eagles lead series, 1-0 1933—Eagles, 17-0 (Pitt) Pirates, 9-7 (Phila) 1935—Pirates, 17-0 (Pitt) 1936—Pirates, 17-0 (Pitt)
PHILADELPHIA vs. NEW ORLEANS RS: Eagles lead series, 18-13; PS: Saints lead series, 3-1; See New Orleans vs. Philadelphia PHILADELPHIA vs. N.Y. GIANTS RS: Eagles lead series, 89-85-2; PS: Eagles lead series, 89-85-2; PS: Eagles lead series, 3-2; See N.Y. Giants vs. Philadelphia PHILADELPHIA vs. N.Y. JETS RS: Eagles lead series, 12-0; See N.Y. Jets vs. Philadelphia PHILADELPHIA vs. "PITTSBURGH RS: Eagles lead series, 12-0; See N.Y. Jets vs. Philadelphia PHILADELPHIA vs. "PITTSBURGH RS: Eagles lead series, 10-0; PS: Eagles lead series, 10-0;
PHILADELPHIA vs. NEW ORLEANS RS: Eagles lead series, 18-13; PS: Saints lead series, 3-1; See New Orleans vs. Philadelphia PHILADELPHIA vs. N.Y. GIANTS RS: Eagles lead series, 89-85-2; PS: Eagles lead series, 89-85-2; PS: Eagles lead series, 3-2; See N.Y. Giants vs. Philadelphia PHILADELPHIA vs. N.Y. JETS RS: Eagles lead series, 12-0; See N.Y. Jets vs. Philadelphia PHILADELPHIA vs. "PITTSBURGH RS: Eagles lead series, 12-0; See N.Y. Jets vs. Philadelphia PHILADELPHIA vs. "PITTSBURGH RS: Eagles lead series, 10-0; PS: Eagles lead series, 10-0;
PHILADELPHIA vs. NEW ORLEANS RS: Eagles lead series, 18-13; PS: Saints lead series, 3-1; See New Orleans vs. Philadelphia PHILADELPHIA vs. N.Y. GIANTS RS: Eagles lead series, 89-85-2; PS: Eagles lead series, 89-85-2; PS: Eagles lead series, 3-2: See N.Y. Giants vs. Philadelphia PHILADELPHIA vs. N.Y. JETS RS: Eagles lead series, 12-0; See N.Y. Jets vs. Philadelphia PHILADELPHIA vs. "PITTSBURGH RS: Eagles lead series, 14-0; PS: Eagles lead series, 48-29-3; PS: Eagles lead series, 10-1933—Eagles, 25-6 (Phila) 1934—Eagles, 17-0 (Pitt) Pirates, 17-7 (Phila) 1935—Pirates, 17-7 (Phila) 1936—Pirates, 17-10 (Pitt) Pirates, 6-0 (Johnstown, Pa.) 1937—Pirates, 27-14 (Pitt) 1938—Eagles, 27-7 (Buffala)
PHILADELPHIA vs. NEW ORLEANS RS: Eagles lead series, 18-13; PS: Saints lead series, 3-1; See New Orleans vs. Philadelphia PHILADELPHIA vs. N.Y. GIANTS RS: Eagles lead series, 89-85-2; PS: Eagles lead series, 89-85-2; PS: Eagles lead series, 3-2: See N.Y. Giants vs. Philadelphia PHILADELPHIA vs. N.Y. JETS RS: Eagles lead series, 12-0; See N.Y. Jets vs. Philadelphia PHILADELPHIA vs. "PITTSBURGH RS: Eagles lead series, 14-0; PS: Eagles lead series, 48-29-3; PS: Eagles lead series, 10-1933—Eagles, 25-6 (Phila) 1934—Eagles, 17-0 (Pitt) Pirates, 17-7 (Phila) 1935—Pirates, 17-7 (Phila) 1936—Pirates, 17-10 (Pitt) Pirates, 6-0 (Johnstown, Pa.) 1937—Pirates, 27-14 (Pitt) 1938—Eagles, 27-7 (Buffala)
PHILADELPHIA vs. NEW ORLEANS RS: Eagles lead series, 18-13; PS: Saints lead series, 3-1; See New Orleans vs. Philadelphia PHILADELPHIA vs. N.Y. GIANTS RS: Eagles lead series, 89-85-2; PS: Eagles lead series, 89-85-2; See N.Y. Giants vs. Philadelphia PHILADELPHIA vs. N.Y. JETS RS: Eagles lead series, 12-0; See N.Y. Jets vs. Philadelphia PHILADELPHIA vs. PITTSBURGH RS: Eagles lead series, 12-0; See N.Y. Jets vs. Philadelphia PHILADELPHIA vs. "PITTSBURGH RS: Eagles lead series, 10-0; PS: Eagles lead series, 10-0; PS: Eagles lead series, 10-0; PS: Eagles lead series, 10-10; PS: Eagles, 17-0 (Pitt) Pirates, 17-10 (Pitt) Pirates, 60-0 (Johnstown, Pa.) 1937—Pirates, 27-14 (Pitt) Pirates, 16-7 (Pitt) 1938—Eagles, 27-7 (Buffalo) Eagles, 14-7 (Charleston, W. Va.)
PHILADELPHIA vs. NEW ORLEANS RS: Eagles lead series, 18-13; PS: Saints lead series, 3-1; See New Orleans vs. Philadelphia PHILADELPHIA vs. N.Y. GIANTS RS: Eagles lead series, 89-85-2; PS: Eagles lead series, 89-85-2; See N.Y. Giants vs. Philadelphia PHILADELPHIA vs. N.Y. JETS RS: Eagles lead series, 12-0; See N.Y. Jets vs. Philadelphia PHILADELPHIA vs. PITTSBURGH RS: Eagles lead series, 12-0; See N.Y. Jets vs. Philadelphia PHILADELPHIA vs. "PITTSBURGH RS: Eagles lead series, 10-0; PS: Eagles lead series, 10-0; PS: Eagles lead series, 10-0; PS: Eagles lead series, 10-10; PS: Eagles, 17-0 (Pitt) Pirates, 17-10 (Pitt) Pirates, 60-0 (Johnstown, Pa.) 1937—Pirates, 27-14 (Pitt) Pirates, 16-7 (Pitt) 1938—Eagles, 27-7 (Buffalo) Eagles, 14-7 (Charleston, W. Va.)
PHILADELPHIA vs. NEW ORLEANS RS: Eagles lead series, 18-13; PS: Saints lead series, 3-1; See New Orleans vs. Philadelphia PHILADELPHIA vs. N.Y. GIANTS RS: Eagles lead series, 89-85-2; PS: Eagles lead series, 89-85-2; PS: Eagles lead series, 89-85-2; See N.Y. Giants vs. Philadelphia PHILADELPHIA vs. N.Y. JETS RS: Eagles lead series, 12-0; See N.Y. Jets vs. Philadelphia PHILADELPHIA vs. "PITTSBURGH RS: Eagles lead series, 48-29-3; PS: Eagles lead series, 48-29-3; PS: Eagles lead series, 41-0 1933—Eagles, 27-6 (Phila) 1934—Eagles, 17-0 (Pitt) Pirates, 9-7 (Phila) 1935—Pirates, 17-0 (Pitt) Pirates, 6-0 (Johnstown, Pa.) 1937—Pirates, 27-14 (Pitt) 1938—Eagles, 27-7 (Buffalo) Eagles, 14-7 (Charleston, W. Va.) 1939—Eagles, 17-14 (Phila) Pirates, 24-12 (Pitt)
PHILADELPHIA vs. NEW ORLEANS RS: Eagles lead series, 18-13; PS: Saints lead series, 3-1; See New Orleans vs. Philadelphia PHILADELPHIA vs. N.Y. GIANTS RS: Eagles lead series, 89-85-2; PS: Eagles lead series, 89-85-2; PS: Eagles lead series, 89-85-2; See N.Y. Giants vs. Philadelphia PHILADELPHIA vs. N.Y. JETS RS: Eagles lead series, 12-0; See N.Y. Jets vs. Philadelphia PHILADELPHIA vs. "PITTSBURGH RS: Eagles lead series, 48-29-3; PS: Eagles lead series, 48-29-3; PS: Eagles lead series, 41-0 1933—Eagles, 27-6 (Phila) 1934—Eagles, 17-0 (Pitt) Pirates, 9-7 (Phila) 1935—Pirates, 17-0 (Pitt) Pirates, 6-0 (Johnstown, Pa.) 1937—Pirates, 27-14 (Pitt) 1938—Eagles, 27-7 (Buffalo) Eagles, 14-7 (Charleston, W. Va.) 1939—Eagles, 17-14 (Phila) Pirates, 24-12 (Pitt)
PHILADELPHIA vs. NEW ORLEANS RS: Eagles lead series, 18-13; PS: Saints lead series, 3-1; See New Orleans vs. Philadelphia PHILADELPHIA vs. N.Y. GIANTS RS: Eagles lead series, 89-85-2; PS: Eagles lead series, 89-85-2; PS: Eagles lead series, 89-85-2; See N.Y. Giants vs. Philadelphia PHILADELPHIA vs. N.Y. JETS RS: Eagles lead series, 12-0; See N.Y. Jets vs. Philadelphia PHILADELPHIA vs. "PITTSBURGH RS: Eagles lead series, 48-29-3; PS: Eagles lead series, 48-29-3; PS: Eagles lead series, 41-0 1933—Eagles, 27-6 (Phila) 1934—Eagles, 17-0 (Pitt) Pirates, 9-7 (Phila) 1935—Pirates, 17-0 (Pitt) Pirates, 6-0 (Johnstown, Pa.) 1937—Pirates, 27-14 (Pitt) 1938—Eagles, 27-7 (Buffalo) Eagles, 14-7 (Charleston, W. Va.) 1939—Eagles, 17-14 (Phila) Pirates, 24-12 (Pitt)
PHILADELPHIA vs. NEW ORLEANS RS: Eagles lead series, 18-13; PS: Saints lead series, 3-1; See New Orleans vs. Philadelphia PHILADELPHIA vs. N.Y. GIANTS RS: Eagles lead series, 89-85-2; PS: Eagles lead series, 89-85-2; PS: Eagles lead series, 89-85-2; See N.Y. Giants vs. Philadelphia PHILADELPHIA vs. N.Y. JETS RS: Eagles lead series, 12-0; See N.Y. Jets vs. Philadelphia PHILADELPHIA vs. "PITTSBURGH RS: Eagles lead series, 48-29-3; PS: Eagles lead series, 48-29-3; PS: Eagles lead series, 41-0 1933—Eagles, 27-6 (Phila) 1934—Eagles, 17-0 (Pitt) Pirates, 9-7 (Phila) 1935—Pirates, 17-0 (Pitt) Pirates, 6-0 (Johnstown, Pa.) 1937—Pirates, 27-14 (Pitt) 1938—Eagles, 27-7 (Buffalo) Eagles, 14-7 (Charleston, W. Va.) 1939—Eagles, 17-14 (Phila) Pirates, 24-12 (Pitt)
PHILADELPHIA vs. NEW ORLEANS RS: Eagles lead series, 18-13; PS: Saints lead series, 3-1; See New Orleans vs. Philadelphia PHILADELPHIA vs. N.Y. GIANTS RS: Eagles lead series, 89-85-2; PS: Eagles lead series, 89-85-2; PS: Eagles lead series, 89-85-2; See N.Y. Giants vs. Philadelphia PHILADELPHIA vs. N.Y. JETS RS: Eagles lead series, 12-0; See N.Y. Jets vs. Philadelphia PHILADELPHIA vs. *PITTSBURGH RS: Eagles lead series, 48-29-3; PS: Eagles lead series, 10-0 1933—Eagles, 25-6 (Phila) 1934—Eagles, 17-0 (Pitt) Pirates, 9-7 (Phila) 1935—Pirates, 17-7 (Phila) 1936—Pirates, 17-6 (Pitt) 1936—Pirates, 17-6 (Pitt) 1937—Pirates, 6-0 (Johnstown, Pa.) 1937—Pirates, 27-14 (Pitt) 1938—Eagles, 27-7 (Buffalo) 1939—Eagles, 17-14 (Phila) 1939—Eagles, 17-14 (Phila) 1940—Steelers, 7-3 (Pitt) 1940—Steelers, 7-3 (Pitt) 1940—Steelers, 7-0 (Phila) 1941—Eagles, 10-7 (Pitt)
PHILADELPHIA vs. NEW ORLEANS RS: Eagles lead series, 18-13; PS: Saints lead series, 3-1; See New Orleans vs. Philadelphia PHILADELPHIA vs. N.Y. GIANTS RS: Eagles lead series, 89-85-2; PS: Eagles lead series, 89-85-2; PS: Eagles lead series, 3-2; See N.Y. Giants vs. Philadelphia PHILADELPHIA vs. N.Y. JETS RS: Eagles lead series, 12-0; See N.Y. Jets vs. Philadelphia PHILADELPHIA vs. "PITTSBURGH RS: Eagles lead series, 12-0; See N.Y. Jets vs. Philadelphia PHILADELPHIA vs. "PITTSBURGH RS: Eagles lead series, 10-0; P1933—Eagles, 25-6 (Phila) 1934—Eagles, 17-0 (Pitt) Pirates, 17-7 (Phila) Eagles, 17-6 (Pitt) Pirates, 17-7 (Pitt) Pirates, 6-0 (Johnstown, Pa.) 1937—Pirates, 17-7 (Pitt) Pirates, 16-7 (Pitt) 1938—Eagles, 27-7 (Buffalo) Eagles, 14-7 (Charleston, W. Va.) 1939—Eagles, 17-14 (Phila) Pirates, 24-12 (Pitt) 1940—Steelers, 7-3 (Pitt) Eagles, 7-0 (Phila) 1941—Eagles, 10-7 (Pitt) Tie, 7-7 (Phila)
PHILADELPHIA vs. NEW ORLEANS RS: Eagles lead series, 18-13; PS: Saints lead series, 3-1; See New Orleans vs. Philadelphia PHILADELPHIA vs. N.Y. GIANTS RS: Eagles lead series, 89-85-2; PS: Eagles lead series, 89-85-2; PS: Eagles lead series, 3-2; See N.Y. Giants vs. Philadelphia PHILADELPHIA vs. N.Y. JETS RS: Eagles lead series, 12-0; See N.Y. Jets vs. Philadelphia PHILADELPHIA vs. "PITTSBURGH RS: Eagles lead series, 12-0; See N.Y. Jets vs. Philadelphia PHILADELPHIA vs. "PITTSBURGH RS: Eagles lead series, 10-0; P1933—Eagles, 25-6 (Phila) 1934—Eagles, 17-0 (Pitt) Pirates, 17-7 (Phila) Eagles, 17-6 (Pitt) Pirates, 17-7 (Pitt) Pirates, 6-0 (Johnstown, Pa.) 1937—Pirates, 17-7 (Pitt) Pirates, 16-7 (Pitt) 1938—Eagles, 27-7 (Buffalo) Eagles, 14-7 (Charleston, W. Va.) 1939—Eagles, 17-14 (Phila) Pirates, 24-12 (Pitt) 1940—Steelers, 7-3 (Pitt) Eagles, 7-0 (Phila) 1941—Eagles, 10-7 (Pitt) Tie, 7-7 (Phila)
PHILADELPHIA vs. NEW ORLEANS RS: Eagles lead series, 18-13; PS: Saints lead series, 3-1; See New Orleans vs. Philadelphia PHILADELPHIA vs. N.Y. GIANTS RS: Eagles lead series, 89-85-2; PS: Eagles lead series, 89-85-2; PS: Eagles lead series, 89-85-2; See N.Y. Giants vs. Philadelphia PHILADELPHIA vs. N.Y. JETS RS: Eagles lead series, 12-0; See N.Y. Jets vs. Philadelphia PHILADELPHIA vs. PTITSBURGH RS: Eagles lead series, 18-29-3; PS: Eagles lead series, 48-29-3; PS: Eagles lead series, 10-1933—Eagles, 25-6 (Phila) 1933—Eagles, 25-6 (Phila) 1934—Eagles, 17-7 (Pitt) Pirates, 17-7 (Pitt) Pirates, 17-7 (Pitt) Pirates, 17-14 (Pitt) Pirates, 16-7 (Pitt) 1938—Eagles, 17-16 (Pitt) 1938—Eagles, 17-14 (Phila) Pirates, 24-12 (Pitt) 1940—Steelers, 7-3 (Pitt) Eagles, 7-0 (Phila) 1941—Eagles, 10-7 (Phila) 1941—Eagles, 10-7 (Phila) 1942—Eagles, 24-14 (Pitt) Tie, 7-7 (Phila)
PHILADELPHIA vs. NEW ORLEANS RS: Eagles lead series, 18-13; PS: Saints lead series, 3-1; See New Orleans vs. Philadelphia PHILADELPHIA vs. N.Y. GIANTS RS: Eagles lead series, 89-85-2; PS: Eagles lead series, 89-85-2; PS: Eagles lead series, 89-85-2; See N.Y. Giants vs. Philadelphia PHILADELPHIA vs. N.Y. JETS RS: Eagles lead series, 12-0; See N.Y. Jets vs. Philadelphia PHILADELPHIA vs. *PITTSBURGH RS: Eagles lead series, 48-29-3; PS: Eagles lead series, 48-29-3; PS: Eagles lead series, 1-0 1933—Eagles, 25-6 (Phila) 1934—Eagles, 17-0 (Pitt) Pirates, 9-7 (Phila) 1935—Pirates, 17-7 (Phila) Eagles, 17-6 (Pitt) 1936—Pirates, 17-0 (Pitt) Pirates, 6-0 (Johnstown, Pa.) 1937—Pirates, 16-7 (Pitt) 1938—Eagles, 27-7 (Buffalo) Eagles, 17-14 (Phila) Pirates, 24-12 (Pitt) 1940—Steelers, 7-3 (Pitt) Eagles, 70-7 (Phila) 1941—Eagles, 10-7 (Pitt) Tie, 7-7 (Phila) 1942—Eagles, 24-14 (Pitt) Steelers, 14-0 (Phila)
PHILADELPHIA vs. NEW ORLEANS RS: Eagles lead series, 18-13; PS: Saints lead series, 3-1; See New Orleans vs. Philadelphia PHILADELPHIA vs. N.Y. GIANTS RS: Eagles lead series, 89-85-2; PS: Eagles lead series, 89-85-2; PS: Eagles lead series, 89-85-2; See N.Y. Giants vs. Philadelphia PHILADELPHIA vs. N.Y. JETS RS: Eagles lead series, 12-0; See N.Y. Jets vs. Philadelphia PHILADELPHIA vs. *PITTSBURGH RS: Eagles lead series, 48-29-3; PS: Eagles lead series, 48-29-3; PS: Eagles lead series, 1-0 1933—Eagles, 25-6 (Phila) 1934—Eagles, 17-0 (Pitt) Pirates, 9-7 (Phila) 1935—Pirates, 17-7 (Phila) Eagles, 17-6 (Pitt) 1936—Pirates, 17-0 (Pitt) Pirates, 6-0 (Johnstown, Pa.) 1937—Pirates, 16-7 (Pitt) 1938—Eagles, 27-7 (Buffalo) Eagles, 17-14 (Phila) Pirates, 24-12 (Pitt) 1940—Steelers, 7-3 (Pitt) Eagles, 70-7 (Phila) 1941—Eagles, 10-7 (Pitt) Tie, 7-7 (Phila) 1942—Eagles, 24-14 (Pitt) Steelers, 14-0 (Phila)
PHILADELPHIA vs. NEW ORLEANS RS: Eagles lead series, 18-13; PS: Saints lead series, 3-1; See New Orleans vs. Philadelphia PHILADELPHIA vs. N.Y. GIANTS RS: Eagles lead series, 89-85-2; PS: Eagles lead series, 89-85-2; PS: Eagles lead series, 89-85-2; See N.Y. Giants vs. Philadelphia PHILADELPHIA vs. N.Y. JETS RS: Eagles lead series, 12-0; See N.Y. Jets vs. Philadelphia PHILADELPHIA vs. *PITTSBURGH RS: Eagles lead series, 48-29-3; PS: Eagles lead series, 48-29-3; PS: Eagles lead series, 1-0 1933—Eagles, 27-6 (Phila) 1934—Eagles, 17-0 (Pitt) Pirates, 9-7 (Phila) 1935—Pirates, 17-7 (Phila) Eagles, 17-10 (Pitt) Pirates, 6-0 (Johnstown, Pa.) 1937—Pirates, 17-7 (Pitt) 1938—Eagles, 27-7 (Buffalo) Eagles, 17-14 (Phila) Pirates, 24-12 (Pitt) 1940—Steelers, 7-3 (Pitt) Eagles, 10-7 (Phila) 1941—Eagles, 10-7 (Pitt) 1951—Eagles, 20-4 (Pitt) 1961—Eagles, 20-7 (Phila) 1942—Eagles, 20-4 (Pitt) 1945—Eagles, 20-4 (Pitt) 1945—Eagles, 20-4 (Pitt) 1945—Eagles, 20-4 (Pitt) 1945—Eagles, 45-3 (Pitt)
PHILADELPHIA vs. NEW ORLEANS RS: Eagles lead series, 18-13; PS: Saints lead series, 3-1; See New Orleans vs. Philadelphia PHILADELPHIA vs. N.Y. GIANTS RS: Eagles lead series, 89-85-2; PS: Eagles lead series, 89-85-2; PS: Eagles lead series, 3-2; See N.Y. Giants vs. Philadelphia PHILADELPHIA vs. N.Y. JETS RS: Eagles lead series, 12-0; See N.Y. Jets vs. Philadelphia PHILADELPHIA vs. "PITTSBURGH RS: Eagles lead series, 12-0; See N.Y. Jets vs. Philadelphia PHILADELPHIA vs. "PITTSBURGH RS: Eagles lead series, 48-29-3; PS: Eagles lead series, 48-29-3; PS: Eagles lead series, 48-29-3; PS: Eagles lead series, 49-30; PS: Eagles lead series, 49-8-30; PS: Eagles lead series, 49-8-8-20; PS: Eagles lead series, 49-8-9-3; PS: Eagles lead series, 49-8-9-3; PS: Eagles lead seri
PHILADELPHIA vs. NEW ORLEANS RS: Eagles lead series, 18-13; PS: Saints lead series, 3-1; See New Orleans vs. Philadelphia PHILADELPHIA vs. N.Y. GIANTS RS: Eagles lead series, 89-85-2; PS: Eagles lead series, 89-85-2; PS: Eagles lead series, 89-85-2; See N.Y. Giants vs. Philadelphia PHILADELPHIA vs. N.Y. JETS RS: Eagles lead series, 12-0; See N.Y. Jets vs. Philadelphia PHILADELPHIA vs. *PITTSBURGH RS: Eagles lead series, 48-29-3; PS: Eagles lead series, 48-29-3; PS: Eagles lead series, 1-0 1933—Eagles, 27-6 (Phila) 1934—Eagles, 17-0 (Pitt) Pirates, 9-7 (Phila) 1935—Pirates, 17-7 (Phila) Eagles, 17-10 (Pitt) Pirates, 6-0 (Johnstown, Pa.) 1937—Pirates, 17-7 (Pitt) 1938—Eagles, 27-7 (Buffalo) Eagles, 17-14 (Phila) Pirates, 24-12 (Pitt) 1940—Steelers, 7-3 (Pitt) Eagles, 10-7 (Phila) 1941—Eagles, 10-7 (Pitt) 1951—Eagles, 20-4 (Pitt) 1961—Eagles, 20-7 (Phila) 1942—Eagles, 20-4 (Pitt) 1945—Eagles, 20-4 (Pitt) 1945—Eagles, 20-4 (Pitt) 1945—Eagles, 20-4 (Pitt) 1945—Eagles, 45-3 (Pitt)

```
1948-Eagles, 34-7 (Pitt)
           Eagles, 17-0 (Phila)
1949-
         -Eagles, 38-7 (Pitt)
           Eagles, 34-17 (Phila)
1950-Eagles, 17-10 (Pitt)
           Steelers, 9-7 (Phila)
1951-Eagles, 34-13 (Pitt)
           Steelers, 17-13 (Phila)
1952—Eagles, 31-25 (Pitt)
Eagles, 31-22 (Phila)
Eagles, 26-21 (Phila)
1953—Eagles, 23-17 (Phila)
Eagles, 35-7 (Pitt)
1954—Eagles, 24-22 (Phila)
Steelers, 17-7 (Pitt)
1955—Steelers, 13-7 (Pitt)
1955—Steelers, 13-7 (Pitt)
Eagles, 24-0 (Phila)
1956—Eagles, 35-21 (Pitt)
Eagles, 14-7 (Phila)
1957-Steelers, 6-0 (Pitt)
           Eagles, 7-6 (Phila)
1958-Steelers, 24-3 (Pitt)
           Steelers, 31-24 (Phila)
1959-Eagles, 28-24 (Phila)
           Steelers, 31-0 (Pitt)
          -Eagles, 34-7 (Phila)
           Steelers, 27-21 (Pitt)
1961—Eagles, 21-16 (Phila)
           Eagles, 35-24 (Pitt)
         -Steelers, 13-7 (Pitt)
Steelers, 26-17 (Phila)
1963—Tie. 21-21 (Phila)
Tie, 20-20 (Pitt)

1964—Eagles, 21-7 (Phila)

Eagles, 34-10 (Pitt)

1965—Steelers, 20-14 (Phila)

Eagles, 7-13 (Pitt)
         Eagles, 47-13 (Pitt)

-Eagles, 31-14 (Pitt)

Eagles, 27-23 (Phila)
1967—Eagles, 34-24 (Phila)
1968-Steelers, 6-3 (Pitt)
1969-Eagles, 41-27 (Phila)
1970-Eagles, 30-20 (Phila)
1974—Steelers, 27-0 (Pitt)
1979—Eagles, 17-14 (Phila)
1988—Eagles, 27-26 (Pitt)
1991—Eagles, 23-14 (Phila)
1994—Steelers, 14-3 (Pitt)
1997—Eagles, 23-20 (Phila)
2000—Eagles, 26-23 (Pitt) OT
2004—Steelers, 27-3 (Pitt)
2008—Eagles, 15-6 (Phila)
2012—Steelers, 16-14 (Pitt)
2016—Eagles, 34-3 (Phila)
2010—Edgies, 34-2 (Fillia)
2020—Steelers, 38-29 (Pitt)
2022—Eagles, 35-13 (Phila)
(RS Pts.—Eagles 1,541, Steelers 1,167)
(PS Pts.—Eagles 21, Steelers 0)
**Clooker beauty as Direate, prior to 1040.
 *Steelers known as Pirates prior to 1940
 **Division Playoff
PHILADELPHIA vs. SAN FRANCISCO
RS: 49ers lead series, 19-14-1;
PS: Series tied, 1-1
1951-Eagles, 21-14 (P)
1953-49ers, 31-21 (SF)
1956-Tie, 10-10 (P)
1958-49ers, 30-24 (P)
1959-49ers, 24-14 (SF)
1964—49ers, 28-24 (P)
1966-Eagles, 35-34 (SF)
1967—49ers, 28-27 (P)
1969—49ers, 14-13 (SF)
1971—49ers, 31-3 (P)
1973—49ers, 38-28 (SF)
1975—Eagles, 27-17 (P)
1983—Eagles, 22-17 (SF)
1984—49ers, 21-9 (P)
```

1992—49ers, 20-14 (SF) 1993—Eagles, 37-34 (SF) OT 1994—Eagles, 40-8 (SF) 1996—'49ers, 14-0 (SF) 1997—49ers, 24-12 (P) 2001—49ers, 13-3 (SF) 2002—Eagles, 38-17 (SF) 2003—49ers, 31-28 (P) OT
1993—Eagles, 37-34 (SF) 01 1994—Fagles, 40-8 (SF)
1996—*49ers, 14-0 (SF)
1997—49ers, 24-12 (P)
2001—49615, 13-3 (SF) 2002—Eagles, 38-17 (SF)
2003—49ers, 31-28 (P) OT 2005—Eagles, 42-3 (P) 2006—Eagles, 38-24 (SE)
2005—Eagles, 42-3 (P) 2006—Eagles, 38-24 (SE)
2008—Eagles, 40-26 (SF)
2009—Eagles, 27-13 (P)
2010—Eagles, 27-24 (SF) 2011—49ers, 24-23 (P)
2005—Edgles, 42-5 (F) 2006—Eagles, 38-24 (SF) 2008—Eagles, 40-26 (SF) 2009—Eagles, 27-13 (P) 2010—Eagles, 27-24 (SF) 2011—49ers, 24-23 (P) 2014—49ers, 24-23 (P) 2017—Eagles, 33-10 (P)
2017—Eagles, 33-10 (P) 2020—Eagles, 25-20 (SF) 2021—49ers, 17-11 (P) 2022—**Eagles, 31-7 (P)
2021—49ers, 17-11 (P)
2022—**Eagles, 31-7 (P)
(PS Pts —Fagles 31 49ers 21)
*NFC Wild Card Playoff
**NFC Championship PHILADELPHIA vs. SEATTLE
RS: Seahawks lead series, 11-7;
PS: Seahawks lead series, 1-0
1976—Eagles, 27-10 (P) 1980—Eagles, 27-20 (S)
1986—Seahawks, 24-20 (S)
1960—Eagles, 27-20 (S) 1986—Seahawks, 24-20 (S) 1989—Eagles, 31-7 (P) 1992—Eagles, 20-17 (S) OT 1995—Seahawks, 26-14 (S) 1998—Seahawks, 38-0 (P) 2001—Eagles, 27-3 (S) 2002—Eagles, 27-20 (S) 2005—Seahawks, 42-0 (P) 2007—Seahawks, 42-0 (P)
1995—Seahawks, 26-14 (S)
1998—Seahawks, 38-0 (P)
2001—Eagles, 27-3 (S) 2002—Eagles, 27-20 (S)
2005—Seahawks, 42-0 (P)
2007—Seahawks, 28-24 (P)
2011—Seahawks, 31-14 (S)
2014—Seahawks, 24-14 (P)
2010—Sealiawks, 26-15 (5) 2017—Seahawks, 24-10 (S)
2005—Seanawks, 42-0 (P) 2007—Seahawks, 28-24 (P) 2008—Eagles, 26-7 (S) 2011—Seahawks, 31-14 (S) 2014—Seahawks, 24-14 (P) 2016—Seahawks, 24-10 (S) 2017—Seahawks, 24-10 (S) 2019—Seahawks, 17-9 (P) "Seahawks, 17-9 (P)
^Seahawks, 17-9 (P) 2020—Seahawks, 23-17 (P)
2020—Seahawks, 23-17 (P) (RS Pts.—Seahawks 387, Eagles 322) (PS Pts.—Seahawks 17, Eagles 9)
(PS Pts.—Seahawks 17, Eagles 9) *NFC Wild Card Playoff
PHILADELPHIA vs. TAMPA BAY
RS: Series tied, 8-8;
PS: Buccaneers lead series 3-2 1977—Fagles 13-3 (P)
1977—Eagles, 13-3 (P) 1979—*Buccaneers, 24-17 (TB)
1981—Eagles, 20-10 (P)
1991—Buccaneers, 14-13 (TB)
1995—Buccaneers, 21-6 (P)
1977— Buccaneers, 24-17 (1B) 1981—Eagles, 20-10 (P) 1988—Eagles, 41-14 (TB) 1991—Buccaneers, 14-13 (TB) 1995—Buccaneers, 21-6 (P) 1999—Buccaneers, 19-5 (P) 2000—"Eagles, 21-3 (P) 2001—Fagles, 17-13 (TB)
2001—Eagles, 17-13 (TB) **Eagles, 31-9 (P)
**Eagles, 31-9 (P) 2002—Eagles, 20-10 (P)
***Buccaneers 27-10 (P)
2003—Buccaneers, 17-0 (P) 2006—Buccaneers, 23-21 (TB)
2000—Buccarieers, 23-21 (1B) 2009—Eagles, 33-14 (P)
2009—Eagles, 33-14 (P) 2012—Eagles, 23-21 (TB) 2013—Eagles, 23-21 (TB) 2015—Buccaneers, 45-17 (P) 2018—Buccaneers, 27-21 (TB) 2021—Buccaneers, 28-22 (P)
2013—Eagles, 31-20 (TB) 2015—Buccaneers 45-17 (P)
2018—Buccaneers, 27-21 (TB)
2021—Buccaneers, 28-22 (P) **Buccaneers, 31-15 (TB)
(RS Pts.—Eagles 303, Buccaneers 299)
(RS Pts.—Eagles 303, Buccaneers 299) (PS Pts.—Eagles 94, Buccaneers 94)
*NFC Divisional Playoff **NFC Wild Card Playoff
***NFC Championship



1985—49ers, 24-13 (SF)

1989-49ers, 38-28 (P) 1991—49ers, 23-7 (P)

Eagles, 10-7 (Phila)

Eagles, 21-0 (Phila) \*\*Eagles, 21-0 (Pitt)

1947—Steelers, 35-24 (Pitt)



PHILADELPHIA vs. *TENNESSEE
RS: Eagles lead series, 8-5 1972—Eagles, 18-17 (H) 1979—Eagles, 26-20 (H) 1982—Eagles, 35-14 (P) 1988—Eagles, 32-23 (P) 1991—Eagles, 13-6 (H) 1994—Eagles, 21-6 (P) 2000—Titans, 15-13 (P) 2002—Titans, 27-24 (T) 2006—Titans, 31-13 (P) 2010—Titans, 37-19 (T) 2014—Eagles, 43-24 (P) 2018—Titans, 26-23 (T) OT 2022—Eagles, 35-10 (P)
1979—Eagles, 26-20 (H)
1982—Eagles, 35-14 (P)
1991—Eagles, 13-6 (H)
1994—Eagles, 21-6 (P)
2000—Titans, 15-13 (P) 2002—Titans, 27-24 (T)
2006—Titans, 31-13 (P)
2010—Titans, 37-19 (T) 2014—Fagles 43-24 (P)
2018—Titans, 26-23 (T) OT
(RS Pts.—Eagles 315, Titans 256) *Franchise in Houston prior to 1997; known
as Oilers prior to 1999
PHILADELPHIA vs. *WASHINGTON RS: Commanders lead series, 88-82-5;
PS: Commanders lead series, 1-0
1934—Redskins, 6-0 (B) Redskins, 14-7 (P)
1935—Eagles, 7-6 (B)
1936—Redskins, 26-3 (P)
Redskins, 17-7 (B) 1937—Eagles, 14-0 (W)
Redskins, 10-7 (P) 1938—Redskins, 26-23 (P)
1938—Redskins, 26-23 (P) Redskins, 20-14 (W)
1939—Reaskins, 7-0 (P)
Redskins, 7-6 (W) 1940—Redskins, 34-17 (P)
Reaskins, 13-6 (W)
1941—Redskins, 21-17 (P) Redskins, 20-14 (W)
1942—Redskins, 14-10 (P)
Redskins, 30-27 (W)
1944—Tie, 31-31 (P) Eagles, 37-7 (W)
1945—Redskins, 24-14 (W)
Eagles, 16-0 (P) 1946—Eagles, 28-24 (W)
Redskins, 27-10 (P)
1947—Eagles, 45-42 (P) Eagles, 38-14 (W)
1948—Eagles, 45-0 (W)
Eagles, 42-21 (P) 1949—Eagles, 49-14 (P)
Eagles, 44-21 (W)
1950—Eagles, 35-3 (P)
Eagles, 33-0 (W) 1951—Redskins, 27-23 (P)
Eagles, 35-21 (W)
1952—Eagles, 38-20 (P) Redskins, 27-21 (W)
1953—Tie, 21-21 (P)
Redskins, 10-0 (W) 1954—Eagles, 49-21 (W)
Eagles, 41-33 (P)
1955—Redskins, 31-30 (P) Redskins, 34-21 (W)
1956—Eagles, 13-9 (P)
Redskins, 19-17 (W)
1957—Eagles, 21-12 (P) Redskins, 42-7 (W)
1958—Redskins, 24-14 (P)
Redskins, 20-0 (W) 1959—Eagles, 30-23 (P)
Eagles, 34-14 (W)
1960—Eagles, 19-13 (P) Eagles, 38-28 (W)
1961—Eagles, 14-7 (P)
Eagles, 27-24 (W)
1962—Redškins, 27-21 (P) Eagles, 37-14 (W)
1062 Englos 27.24 (M)

	ALL-TIME
1964-	-Redskins, 35-20 (W)
.,	-Redskins, 35-20 (W) Redskins, 21-10 (P) -Redskins, 23-21 (W)
1965—	-Redskins, 23-21 (W)
1966-	Eagles, 21-14 (P) -Redskins, 27-13 (P)
1700	Eagles, 37-28 (W)
1967—	Eagles, 37-28 (W) -Eagles, 35-24 (P)
1968-	Tie, 35-35 (W) -Redskins, 17-14 (W)
1700	Redskins, 16-10 (P)
1969—	-1ie, 28-28 (W)
1970-	Redskins, 34-29 (P) -Redskins, 33-21 (P)
1770-	Redskins, 24-6 (W)
1971-	-Tie, 7-7 (W)
1972-	Redskins, 20-13 (P) -Redskins, 14-0 (W)
1772	Redskins, 23-7 (P)
1973-	-Reaskins, 28-7 (P)
1974-	Redskins, 38-20 (W)
1774	-Redskins, 27-20 (P) Redskins, 26-7 (W)
1975—	-Eagles, 26-10 (P)
1976—	Eagles, 26-3 (W) -Redskins, 20-17 (P) OT
1970—	Redskins, 24-0 (W)
1977—	-Redskins, 23-17 (W)
1070	Redskins, 17-14 (P) -Redskins, 35-30 (W)
1978—	Eagles, 17-10 (P)
1979-	-Eagles, 28-17 (P) Redskins, 17-7 (W)
1000	Redskins, 17-7 (W)
1980—	-Eagles, 24-14 (P) Fagles, 24-0 (W)
1981-	Eagles, 24-0 (W) -Eagles, 36-13 (P)
1000	Redskins, 15-13 (W) -Redskins, 37-34 (P) OT
1982—	Redskins 13-9 (W)
1983-	Redskins, 13-9 (W) -Redskins, 23-13 (P)
1004	Redskins, 28-24 (W)
1984—	-Redskins, 20-0 (W) Eagles, 16-10 (P)
1985—	-Eagles, 19-6 (W)
1004	Redskins, 17-12 (P)
1986—	-Redskins, 41-14 (W) Redskins, 21-14 (P)
1987—	-Redskins, 34-24 (W)
1000	Eagles, 31-27 (P)
1988—	-Redskins, 17-10 (W) Redskins, 20-19 (P)
1989—	-Eagles, 42-37 (W) Redskins, 10-3 (P) -Redskins, 13-7 (W)
1990—	Redskins, 10-3 (P)
1990—	Eagles, 28-14 (P)
	**Redskins, 20-6 (P)
1991—	-Redskins, 23-0 (W)
1992-	Eagles, 24-22 (P) -Redskins, 16-12 (W)
	Eagles, 17-13 (P) -Eagles, 34-31 (P)
1993—	-Eagles, 34-31 (P) Eagles, 17-14 (W)
1994-	-Eagles, 21-17 (P)
4005	-Eagles, 21-17 (P) Eagles, 31-29 (W)
1995—	Eagles, 37-34 (P) OT
1996-	Eagles, 14-7 (W) -Eagles, 17-14 (W)
	Padekine 26.21 (D)
1997—	-Eagles, 24-TU (P) Redskins 35-32 AAA
1998—	-Eagles, 24-10 (P) Redskins, 35-32 (W) -Eagles, 17-12 (P)
	Reaskins, 28-3 (W)
1999—	-Eagles, 35-28 (P) Redskins 20-17 (M) OT
2000-	Redskins, 20-17 (W) OT -Redskins, 17-14 (P)
2001	Eagles, 23-20 (W)
2001—	-reuskins, 13-3 (P) Fagles, 20-6 (W)
2002-	Eagles, 23-20 (W) -Redskins, 13-3 (P) Eagles, 20-6 (W) -Eagles, 37-7 (W)
i .	

Eagles, 34-21 (P) Eagles, 27-25 (P) Eagles, 31-7 (W) 2004—Eagles, 28-6 (P) Eagles, 17-14 (W) 2005—Redskins, 17-10 (W) Redskins, 31-20 (P) 2006-Eagles, 27-3 (P) Eagles, 27-3 (F) Eagles, 21-19 (W) 2007—Redskins, 20-12 (P) Eagles, 33-25 (W) 2008-Redskins, 23-17 (P) Redskins, 10-3 (W) 2009-Eagles, 27-17 (W) Eagles, 27-24 (P) 2010—Redskins, 17-12 (P) Eagles, 59-28 (W) 2011—Eagles, 20-13 (W) Eagles, 34-10 (P) 2012—Redskins, 31-6 (W) Redskins, 27-20 (P) 2013-Eagles, 33-27 (W) Eagles, 24-16 (P) 2014-Eagles, 37-34 (P) Rédskins, 27-24 (W) 2015-Redskins, 23-20 (W) Redskins, 38-24 (P) 2016-Redskins, 27-20 (W) Redskins, 27-22 (P) 2017—Eagles, 30-17 (W) Eagles, 34-24 (P) 2018—Eagles, 28-13 (P) Eagles, 24-0 (W) 2019-Eagles, 32-27 (P) Eagles, 37-27 (W) 2020—Washington, 27-17 (W) Washington, 20-14 (P) 2021—Eagles, 27-17 (P) Eagles, 20-16 (W) 2022—Eagles, 24-8 (W) Commanders, 32-21 (P) (RS Pts.—Eagles 3,710, Commanders 3,482) (PS Pts.—Commanders 20, Eagles 6) \*Franchise in Boston prior to 1937 and known as Redskins prior to 2020; known as Washington Football Team prior to 2022 \*\*NFC Wild Card Playoff PITTSBURGH vs. ARIZONA RS: Steelers lead series, 34-23-3; PS: Steelers lead series, 1-0; See Arizona vs. Pittsburgh PITTSBURGH vs. ATLANTA RS: Steelers lead series, 15-2-1; See Atlanta vs. Pittsburgh PITTSBURGH vs. BALTIMORE RS: Steelers lead series, 30-24; PS: Steelers lead series, 3-1; See Baltimore vs. Pittsburgh PITTSBURGH vs. BUFFALO RS: Steelers lead series, 15-11; PS: Steelers lead series, 2-1; See Buffalo vs. Pittsburgh PITTSBURGH vs. CAROLINA RS: Steelers lead series, 7-1; See Carolina vs. Pittsburgh PITTSBURGH vs. CHICĂGO RS: Bears lead series, 19-8-1; See Chicago vs. Pittsburgh PITTSBURGH vs. CINCINNATI RS: Steelers lead series, 66-39; PS: Steelers lead series, 2-0; See Cincinnati vs. Pittsburgh
PITTSBURGH vs. CLEVELAND

RS: Steelers lead series, 78-61-1; PS: Steelers lead series, 2-1;

See Cleveland vs. Pittsburgh



1963—Eagles, 37-24 (W)

Redskins, 13-10 (P)





1977—Steelers, 27-0 (P) 1978—Steelers, 24-7 (SF)

1981—49ers, 17-14 (P) 1984—Steelers, 20-17 (SF) 1987—Steelers, 30-17 (P)

## **ALL-TIME TEAM VS. TEAM RESULTS**

PITTSBURGH vs. DALLAS RS: Cowboys lead series, 16-14; PS: Steelers lead series, 2-1; See Dallas vs. Pittsburgh PITTSBURGH vs. DENVER RS: Broncos lead series, 15-10-1; PS: Broncos lead series, 5-3; See Denver vs. Pittsburgh PITTSBURGH vs. DETŘOIT RS: Steelers lead series, 17-14-2; See Detroit vs. Pittsburgh PITTSBURGH vs. GREEN BAY RS: Packers lead series, 19-16; PS: Packers lead series, 1-0; See Green Bay vs. Pittsburgh PITTSBURGH vs. HOUSTON RS: Steelers lead series, 5-2; See Houston vs. Pittsburgh PITTSBURGH vs. INDIANAPOLIS RS: Steelers lead series, 21-6; PS: Steelers lead series, 5-0; See Indiana polis vs. Pittsburgh
PITTSBURGH vs. JACKSONVILLE RS: Steelers lead series, 13-12; PS: Jaguars lead series, 2-0; See Jacksonville vs. Pittsburgh PITTSBURGH vs. KANSAS CITY RS: Steelers lead series, 22-12; PS: Chiefs lead series, 2-1; See Kansas City vs. Pittsburgh PITTSBURGH vs. LAS VEGAS RS: Raiders lead series, 14-11; PS: Series tied, 3-3; See Las Vegas vs. Pittsburgh
PITTSBURGH vs. L.A. CHARGERS RS: Steelers lead series, 23-9; PS: Chargers lead series, 2-1: See L.A. Chargers vs. Pittsburgh PITTSBURGH vs. L.A. RAMS RS: Rams lead series, 15-9-2; PS: Steelers lead series, 1-0; See Los Angeles vs. Pittsburgh PITTSBURGH vs. MIAMI RS: Steelers lead series, 13-12; PS: Series tied, 2-2; See Miami vs. Pittsburgh PITTSBURGH vs. MINNESOTA RS: Vikings lead series, 10-8; PS: Steelers lead series, 1-0; See Minnesota vs. Pittsburgh PITTSBURGH vs. NEW ENGLAND RS: Steelers lead series, 15-14; PS: Patriots lead series, 4-1; See New England vs. Pittsburgh PITTSBURGH vs. NEW ORLEANS RS: Saints lead series, 9-8; See New Orleans vs. Pittsburgh PITTSBURGH vs. N.Y. GIANTS RS: Giants lead series, 44-31-3; See N.Y. Giants vs. Pittsburgh PITTSBURGH vs. N.Y. JETS RS: Steelers lead series, 18-7; PS: Steelers lead series, 2-0; See N.Y. Jets vs. Pittsburgh PITTSBURGH vs. PHILADELPHIA RS: Eagles lead series, 48-29-3 PS: Eagles lead series, 1-0; See Philadelphia vs. Pittsburgh PITTSBURGH vs. SAN FRANCISCO RS: 49ers lead series, 12-10 1951-49ers, 28-24 (P) 1952—Steelers, 24-7 (SF) 1954—49ers, 31-3 (SF) 1958—49ers, 23-20 (SF) 1961-Steelers, 20-10 (P) 1965—49ers, 27-17 (SF) 1968—49ers, 45-28 (P)

1990-49ers, 27-7 (SF) 1993-49ers, 24-13 (P) 1996-49ers, 25-15 (P) 1999—Steelers, 27-6 (SF) 2003-49ers, 30-14 (SF) 2007-Steelers, 37-16 (P) 2011-49ers, 20-3 (SF) 2015-Steelers, 43-18 (P) 2019-49ers, 24-20 (SF) (RS Pts.—Steelers 467, 49ers 433) PITTSBURGH vs. SEATTLE RS: Seahawks lead series, 10-9; RS: Seanawks reau series, 1-0 PS: Steelers lead series, 1-0 1977—Steelers, 30-20 (P) 1978—Steelers, 21-10 (P) 1981—Seahawks, 24-21 (S) 1982—Seahawks, 16-0 (S) 1983-Steelers, 27-21 (S) 1986-Seahawks, 30-0 (Ś) 1987-Steelers, 13-9 (P) 1991—Seahawks, 27-7 (P) 1992-Steelers, 20-14 (P) 1993—Seahawks, 16-6 (Ś) 1994—Seahawks, 30-13 (Ś) 1998—Steelers, 13-10 (P) 1999—Seahawks, 29-10 (P) 2003-Seahawks, 23-16 (S) 2005—\*Steelers, 21-10 (Detroit) 2007—Steelers, 21-0 (P) 2011—Steelers, 24-0 (P) 2015—Seahawks, 39-30 (S) 2019—Seahawks, 28-26 (P) 2021—Steelers, 23-20 (P) OT (RS Pts.—Seahawks 366, Steelers 321) (PS Pts.—Steelers 21, Seahawks 10) \*Super Bowl XL PITTSBURGH vs. TAMPA BAY RS: Steelers lead series, 10-2 1976—Steelers, 42-0 (P) 1980—Steelers, 24-21 (TB) 1983—Steelers, 17-12 (P) 1989—Steelers, 31-22 (TB) 1998—Buccaneers, 16-3 (TB) 2001—Steelers, 17-10 (TB) 2002—Steelers, 17-7 (TB) 2006-Steelers, 20-3 (P) 2010-Steelers, 38-13 (TB) 2014—Buccaneers, 27-24 (P) 2018-Steelers, 30-27 (TB) 2022—Steelers, 20-18 (P) (RS Pts.—Steelers 283, Buccaneers 176) PITTSBURGH vs. \*TENNESSEE RS: Steelers lead series, 45-31; PS: Steelers lead series, 3-1 1970—Oilers, 19-7 (P) Steelers, 7-3 (H) 1971—Steelers, 23-16 (P) Oilers, 29-3 (H) 1972—Steelers, 24-7 (P) Steelers, 9-3 (H) 1973-Steelers, 36-7 (H) Steelers, 33-7 (P) 1974-Steelers, 13-7 (H) Oilers, 13-10 (P) 1975-Steelers, 24-17 (P) Steelers, 32-9 (H) 1976-Steelers, 32-16 (P) Steelers, 21-0 (H) -Oilers, 27-10 (H) Steelers, 27-10 (P) 1978-Oilers, 24-17 (P) Steelers, 13-3 (H)
\*\*Steelers, 34-5 (P)

1979—Steelers, 38-7 (P) Oilers, 20-17 (H) \*\*Steelers, 27-13 (P) 1980—Steelers, 31-17 (P) Oilers, 6-0 (H) Steelers, 26-13 (P) Oilers, 21-20 (H) 1982-Steelers, 24-10 (H) 1983-Steelers, 40-28 (H) Steelers, 17-10 (P) Steelers, 35-7 (P) Oilers, 23-20 (H) OT Steelers, 20-0 (P) Steelers, 30-7 (H) Steelers, 22-16 (H) OT Steelers, 21-10 (P) 1987-Oilers, 23-3 (P) 1987—Oilers, 23-3 (P)
Oilers, 24-16 (H)
1988—Oilers, 34-14 (P)
Steelers, 37-34 (H)
1989—Oilers, 27-0 (H)
Oilers, 23-16 (P)
\*\*\*Steelers, 26-23 (H) OT 1990—Steelers, 20-9 (P) Oilers, 34-14 (H) Steelers, 26-14 (P) Oilers, 31-6 (H) Steelers, 29-24 (H) Steelers, 21-20 (P) Oilers, 23-3 (H) Oilers, 26-17 (P) Steelers, 30-14 (P) Steelers, 12-9 (H) OT Steelers, 34-17 (H) Steelers, 34-17 (1) Steelers, 21-7 (P) -Steelers, 30-16 (P) Oilers, 23-13 (H) -Steelers, 37-24 (P) Oilers, 16-6 (T)
1998—Oilers, 41-31 (P)
Oilers, 23-14 (T)
1999—Titans, 16-10 (T) Titans, 47-36 (P) -Titans, 23-20 (P) Titans, 9-7 (T) 2001-Steelers, 34-7 (P Steelers, 34-24 (T) Titans, 31-23 (T) \*\*\*\*Titans, 34-31 (T) OT 2003-Titans, 30-13 (P) 2005-Steelers, 34-7 (P) 2008—Titans, 31-14 (T) 2009—Steelers, 13-10 (P) OT 2010—Steelers, 19-11 (T) 2011—Steelers, 38-17 (P) 2012—Titans, 26-23 (T) 2013—Titans, 16-9 (P) 2013—Illans, 16-9 (P) 2014—Steelers, 27-24 (T) 2017—Steelers, 40-17 (P) 2020—Steelers, 27-24 (T) 2021—Steelers, 19-13 (P) (PS Pt. Steelers 1 502 (RS Pts.—Steelers 1,592, Titans 1,331) (PS Pts.—Steelers 118, Titans 75) \*Franchise in Houston prior to 1997; known as Oilers prior to 1999 \*\*AFC Championship

\*\*\*AFC Wild Card Playoff

\*\*\*\*AFC Divisional Playoff

\*PITTSBURGH vs. \*\*WASHINGTON RS: Commanders lead series, 43-33-3 1933-Redskins, 21-6 (P) Pirates, 16-14 (B) -Redskins, 7-0 (P) Redskins, 39-0 (B) 1935—Pirates, 6-0 (P) Redskins, 13-3 (B)



Redskins, 30-0 (B)

1936-Pirates, 10-0 (P)

1973—Steelers, 37-14 (SF)



1937-Redskins, 34-20 (W) Pirates, 21-13 (P) Redskins, 7-0 (P) Redskins, 15-0 (W) -Redskins, 44-14 (W) Redskins, 21-14 (P) -Redskins, 40-10 (P) Redskins, 37-10 (W) 1941—Redskins, 24-20 (P) Redskins, 23-3 (W) -Redskins, 28-14 (W) Redskins, 14-0 (P) 1945—Redskins, 14-0 (P) Redskins, 24-0 (W) 1946-Tie, 14-14 (W) Steelers, 14-7 (P) 1947—Redskins, 27-26 (W) Steelers, 21-14 (P) 1948—Redskins, 17-14 (W) Steelers, 10-7 (P) 1949—Redskins, 27-14 (P) Redskins, 27-14 (W) -Steelers, 26-7 (W) Redskins, 24-7 (P) -Redskins, 22-7 (P) Steelers, 20-10 (W) -Redskins, 28-24 (P) Steelers, 24-23 (W) -Redskins, 17-9 (P) Steelers, 14-13 (W) -Steelers, 37-7 (P) Redskins, 17-14 (W) -Redskins, 23-14 (P) Redskins, 28-17 (W)
-Steelers, 30-13 (P) Steelers, 23-0 (W) -Steelers, 28-7 (P) Redskins, 10-3 (W) -Steelers, 24-16 (P) Tie, 14-14 (W) -Redskins, 23-17 (P) Steelers, 27-6 (W) 1960—Tie, 27-27 (W) Steelers, 22-10 (P) -Steelers, 20-0 (P) Steelers, 30-14 (W) 1962—Steelers, 23-21 (P) Steelers, 27-24 (W) -Steelers, 38-27 (P) Steelers, 34-28 (W) 1964—Redskins, 30-0 (P) Steelers, 14-7 (W) -Redskins, 31-3 (P) Redskins, 35-14 (W) 1966—Redskins, 33-27 (P) Redskins, 24-10 (W) 1967—Redskins, 15-10 (P) 1968—Redskins, 16-13 (W) 1969—Redskins, 14-7 (P) 1973—Steelers, 21-16 (P) 1979—Steelers, 38-7 (P) 1985-Redskins, 30-23 (P) 1988—Redskins, 30-29 (W) 1991—Redskins, 41-14 (P) 1997—Steelers, 14-13 (P) 2000—Steelers, 24-3 (P) 2004—Steelers, 16-7 (P) 2008—Steelers, 23-6 (W) 2012—Steelers, 27-12 (P) 2016—Steelers, 38-16 (W) 2020—Washington, 23-17 (P) (RS Pts.—Commanders 1,470, Steelers 1,276) \*Steelers known as Pirates prior to 1940 \*\*Franchise in Boston prior to 1937 and known as Redskins prior to 2020; known as Washington Football Team prior to 2022

SAN FRANCISCO vs. ARIZONA RS: 49ers lead series, 34-29; See Arizona vs. San Francisco SAN FRANCISCO vs. ATLANTA RS: 49ers lead series, 47-32-1; PS: Series tied, 1-1; See Atlanta vs. San Francisco SAN FRANCISCO vs. BALTIMORE RS: Ravens lead series, 4-2; PS: Ravens lead series, 1-0; See Baltimore vs. San Francisco SAN FRANCISCO vs. BUFFALO RS: Bills lead series, 7-6; See Buffalo vs. San Francisco SAN FRANCISCO vs. CAROLINA RS: Panthers lead series, 13-9; PS: 49ers lead series, 1-0; See Carolina vs. San Francisco SAN FRANCISCO vs. CHICAGO RS: Bears lead series, 33-32-1; PS: 49ers lead series, 3-0; See Chicago vs. San Francisco SAN FRANCISCO vs. CINCINNATI RS: 49ers lead series, 11-4; PS: 49ers lead series, 2-0; See Cincinnati vs. San Francisco SAN FRANCISCO vs. CLEVELAND RS: Browns lead series, 12-8; See Cleveland vs. San Francisco SAN FRANCISCO vs. DALLAS RS: 49ers lead series, 15-14-1; PS: Cowboys lead series, 5-4; See Dallas vs. San Francisco SAN FRANCISCO vs. DENVER RS: Broncos lead series, 8-7; PS: 49ers lead series, 1-0: See Denver vs. San Francisco SAN FRANCISCO vs. DETROIT RS: 49ers lead series, 38-27-1; PS: Series tied, 1-1; See Detroit vs. San Francisco SAN FRANCISCO vs. GREEN BAY RS: Packers lead series, 34-28-1; PS: 49ers lead series, 5-4; See Green Bay vs. San Francisco SAN FRANCISCO vs. HOUSTON RS: 49ers lead series, 4-1; See Houston vs. San Francisco SAN FRANCISCO vs. INDIANAPOLIS RS: Colts lead series, 27-18; See Indianapolis vs. San Francisco SAN FRANCISCO vs. JACKSONVILLE RS: 49ers lead series, 4-2: See Jacksonville vs. San Francisco SAN FRANCISCO vs. KANSAS CITY RS: Series tied, 7-7; PS: Chiefs lead series. 1-0: See Kansas City vs. San Francisco SAN FRANCISCO vs. LAS VEGAS RS: 49ers lead series, 8-7; See Las Vegas vs. San Francisco SAN FRANCISCO vs. L.A. CHARGERS RS: Chargers lead series, 8-7; PS: 49ers lead series, 1-0; See L.A. Chargers vs. San Francisco SAN FRANCISCO vs. L.A. RAMS RS: 49ers lead series, 76-67-3; PS: Series tied, 1-1; See L.A. Rams vs. San Francisco SAN FRANCISCO vs. MIAMI RS: Dolphins lead series, 8-6; PS: 49ers lead series, 1-0; See Miami vs. San Francisco SAN FRANCISCO vs. MINNESOTA RS: Vikings lead series, 22-20-1; PS: 49ers lead series, 5-1; See Minnesota vs. San Francisco

SAN FRANCISCO vs. NEW ENGLAND RS: 49ers lead series, 9-5; See New England vs. San Francisco SAN FRANCÍSCO vs. NEW ORLEANS RS: 49ers lead series, 49-27-2; PS: 49ers lead series, 1-0; See New Orleans vs. San Francisco SAN FRANCISCO vs. N.Y. GIANTS RS: Series tied, 17-17; PS: Series tied, 4-4; See N.Y. Giants vs. San Francisco SAN FRANCISCO vs. N.Y. JETS RS: 49ers lead series, 11-3; See N.Y. Jets vs. San Francisco SAN FRANCISCO vs. PHILADELPHIA RS: 49ers lead series, 19-14-1; PS: Series tied, 1-1; See Philadelphia vs. San Francisco SAN FRANCISCO vs. PITTSBURGH RS: 49ers lead series, 12-10; See Pittsburgh vs. San Francisco SAN FRANCISCO vs. SEATTLE RS: Seahawks lead series, 29-19; PS: Series tied, 1-1 1976-49ers, 37-21 (Sea) 1979—Seahawks, 35-24 (SF) 1985-49ers, 19-6 (SF) 1988—49ers, 38-7 (Sea) 1991—49ers, 24-22 (Sea) 1997—Seahawks, 38-9 (Sea) 2002—49ers, 28-21 (Sea) 49ers, 31-24 (SF) -Seahawks, 20-19 (Sea) Seahawks, 24-17 (SF) 2004—Seahawks, 34-0 (Sea) Seahawks, 42-27 (SF) –Seahawks, 27-25 (SF) Seahawks, 41-3 (Sea) 2006—49ers, 20-14 (SF) 49ers, 24-14 (Sea) -Seahawks, 23-3 (SF) Seahawks, 24-0 (Sea) 2008--49ers, 33-30 (Sea) OT Seahawks, 34-13 (SF) 49ers, 23-10 (SF) Seahawks, 20-17 (Sea) 2010—Seahawks, 31-6 (Sea) 49ers, 40-21 (SF) 2011—49ers, 33-17 (SF) 49ers, 19-17 (Sea) 2012-49ers, 13-6 (SF) Seahawks, 42-13 (Sea) 2013—Seahawks, 29-3 (Sea) 49ers, 19-17 (SF) \*Seahawks, 23-17 (Sea) 2014—Seahawks, 19-3 (SF) Seahawks, 17-7 (Sea) 2015—Seahawks, 20-3 (SF) Seahawks, 29-13 (Śea) 2016—Seahawks, 37-18 (Sea) Seahawks, 25-23 (SF) 2017—Seahawks, 12-9 (Sèa) Seahawks, 24-13 (SF) 2018—Seahawks, 43-16 (Sea) 49ers, 26-23 (SF) OT 2019—Seahawks, 27-24 (SF) OT 49ers, 26-21 (Sea) 2020—Seahawks, 37-27 (Sea) Seahawks, 26-23 (Arizona) 2021—Seahawks, 28-21 (SF) Seahawks, 30-23 (Sea) 2022—49ers, 27-7 (SF) 49ers, 21-13 (Sea) \*\*49ers, 41-23 (SF) (RS Pts.—Seahawks 1,149, 49ers 903) (PS Pts.—49ers 58, Seahawks 46)

\*NFC Championship

\*\*NFC Wild Card Playoff



SAN FRANCISCO vs. TAMPA BAY RS: 49ers lead series, 19-6; PS: Buccaneers lead series, 1-0 1977-49ers, 20-10 (SF) 1978—49ers, 6-3 (SF) 1979—49ers, 23-7 (SF) 1980—Buccaneers, 24-23 (SF) 1983—49ers, 35-21 (SF) 1984—49ers, 24-17 (SF) 1986—49ers, 31-7 (TB) 1987—49ers, 24-10 (TB) 1989—49ers, 20-16 (TB) 1990—49ers, 31-7 (SF) 1992—49ers, 21-14 (SF) 1993—49ers, 45-21 (TB) 1994-49ers, 41-16 (SF) 1997—Buccaneers, 13-6 (TB) 2002—\*Buccaneers, 31-6 (TB) 2003—49ers, 24-7 (SF) 2004—Buccaneers, 35-3 (TB) 2005-49ers, 15-10 (SF) 2007-49ers, 21-19 (SF) 2010—Buccaneers, 21-0 (SF) 2011-49ers, 48-3 (SF) 2013-49ers, 33-14 (TB) 2016—Buccaneers, 34-17 (SF) 2018—Buccaneers, 27-9 (TB) 2019-49ers, 31-17 (TB) 2022—49ers, 35-7 (SF) (RS Pts.—49ers 586, Buccaneers 380) (PS Pts.—Buccaneers 31, 49ers 6)
\*NFC Divisional Playoff SAN FRANCISCO vs. \*TENNESSEE RS: 49ers lead series, 9-6 1970—49ers, 30-20 (H) 1975—Oilers, 27-13 (SF) 1978—Oilers, 20-19 (H) 1981-49ers, 28-6 (SF) 1984-49ers, 34-21 (H) 1987-49ers, 27-20 (SF) 1990-49ers, 24-21 (H) 1993-Oilers, 10-7 (SF) 1996-49ers, 10-9 (H) 1999-49ers, 24-22 (SF) 2005—Titans, 33-22 (T) 2009—Titans, 34-27 (SF) 2013—49ers, 31-17 (T) 2017—49ers, 25-23 (SF) 2021—Titans, 20-17 (T) (RS Pts.—49ers 338, Titans 303) \*Franchise in Houston prior to 1997; known as Oilers prior to 1999 SAN FRANCISCO vs. \*WASHINGTON RS: 49ers lead series, 19-11-1; PS: 49ers lead series, 3-1 1952—49ers, 23-17 (W) 1954—49ers, 41-7 (SF) 1955—Redskins, 7-0 (W) 1961-49ers, 35-3 (SF) 1967-Redskins, 31-28 (W) 1969-Tie, 17-17 (SF) 1970—49ers, 26-17 (SF) 1971—\*\*49ers, 24-20 (SF 1973—Redskins, 33-9 (W) 1976—Redskins, 24-21 (SF) 1978—Redskins, 38-20 (W) 1981-49ers, 30-17 (W) 1983—\*\*\*Redskins, 24-21 (W) 1984—49ers, 37-31 (SF) 1985—49ers, 35-8 (W) 1986—Redskins, 14-6 (W) 1988—49ers, 37-21 (SF) 1990-49ers, 26-13 (SF) \*\*49ers, 28-10 (SF) 1992-\*\*49ers, 20-13 (SF) 1994-49ers, 37-22 (W) 1996-49ers, 19-16 (W) OT

1999-Redskins, 26-20 (SF) OT 2002-49ers, 20-10 (SF 2004-Redskins, 26-16 (SF) 2004—Redskins, 26-16 (Sr) (W) 2008—49ers, 27-24 (SF) 2011—49ers, 19-11 (W) 2013—49ers, 27-6 (W) 2014—49ers, 17-13 (SF) 2017—Redskins, 26-24 (W) 2019—49ers, 9-0 (W) 2019—4961S, 9-0 (W) 2020—Washington, 23-15 (Arizona) 2022—49ers, 37-20 (SF) (RS Pts.—49ers 740, Commanders 583) (PS Pts.—49ers 93, Commanders 67) Franchise known as Redskins prior to 2020; known as Washington Football Team prior to 2022 \*\*NFC Divisional Playoff \*\*\*NFC Championship

SEATTLE vs. ARIZONA RS: Seahawks lead series, 25-22-1; See Arizona vs. Seattle SEATTLE vs. ATLANTA RS: Seahawks lead series, 12-7; PS: Falcons lead series 2-0; See Atlanta vs. Seattle SEATTLE vs. BALTIMORE RS: Series tied, 3-3; See Baltimore vs. Seattle SEATTLE vs. BUFFALO RS: Seahawks lead series 8-6 See Buffalo vs. Seattle SEATTLE vs. CAROLINA RS: Seahawks lead series, 8-4; PS: Seahawks lead series, 2-1; See Carolina vs. Seattle SEATTLE vs. CHICAGO RS: Seahawks lead series, 11-6; PS: Bears lead series, 2-0; See Chicago vs. Seattle SEATTLE vs. CINCINNATI RS: Series tied, 10-10; PS: Bengals lead series, 1-0; See Cincinnati vs. Seattle SEATTLE vs. CLEVELAND RS: Seahawks lead series, 13-6; See Cleveland vs. Seattle SEATTLE vs. DALLAS RS: Cowboys lead series, 10-9; PS: Series tied, 1-1; See Dallas vs. Seattle SEATTLE vs. DENVER RS: Broncos lead series, 35-20; PS: Seahawks lead series, 2-0; See Denver vs. Seattle SEATTLE vs. DETROIT RS: Seahawks lead series, 11-5; PS: Seahawks lead series, 1-0; See Detroit vs. Seattle SEATTLE vs. GREEN BAY RS: Packers lead series, 12-8; PS: Packers lead series, 3-1; See Green Bay vs. Seattle SEATTLE vs. HOUSTON RS: Seahawks lead series, 4-1; See Houston vs. Seattle SEATTLE vs. INDIANAPOLIS RS: Colts lead series, 7-6; See Indianapolis vs. Seattle SEATTLE vs. JACKSONVILLE RS: Seahawks lead series, 6-3; See Jacksonville vs. Seattle SEATTLE vs. KANSAS CITY RS: Chiefs lead series, 34-19; See Kansas City vs. Seattle SEATTLE vs. LAS VEGAS

SEATTLE vs. L.A. CHARGERS RS: Seahawks lead series, 27-25; See L.A. Chargers vs. Seattle SEATTLE vs. L.A. RAMS RS: Seahawks lead series, 27-22; PS: Rams lead series, 2-0; See L.A. Rams vs. Seattle SEATTLE vs. MIAMI RS: Dolphins lead series, 8-5; PS: Dolphins lead series, 2-1; See Miami vs. Seattle
SEATTLE vs. MINNESOTA RS: Seahawks lead series, 12-6; PS: Seahawks lead series, 1-0; See Minnesota vs. Seattle SEATTLE vs. NEW ENGLAND RS: Seahawks lead series, 10-8; PS: Patriots lead series, 1-0; See New England vs. Seattle SEATTLE vs. NEW ORLEANS RS: Saints lead series, 10-6; PS: Seahawks lead series, 2-0; See New Orleans vs. Seattle SEATTLE vs. N.Y. GIANTS RS: Series tied, 10-10; See N.Y. Giants vs. Seattle SEATTLE vs. N.Y. JETS RS: Seahawks lead series, 13-8; See N.Y. Jets vs. Seattle SEATTLE vs. PHILADELPHIA RS: Seahawks lead series, 11-7; PS: Seahawks lead series, 1-0; See Philadelphia vs. Seattle SEATTLE vs. PITTSBURGH RS: Seahawks lead series, 10-9; PS: Steelers lead series, 1-0; See Pittsburgh vs. Seattle SEATTLE vs. SAN FRANCISCO RS: Seahawks lead series, 29-19; PS: Series tied, 1-1; See San Francisco vs. Seattle SEATTLE vs. TAMPA BAY RS: Seahawks lead series, 9-6 1976—Seahawks, 13-10 (TB) 1977—Seahawks, 30-23 (S) 1994—Seahawks, 22-21 (S) 1996—Seahawks, 17-13 (TB) 1999—Buccaneers, 16-3 (S) 2004—Seahawks, 10-6 (TB) 2006—Seahawks, 23-7 (TB) 2007—Seahawks, 20-6 (O) 2008—Buccaneers, 20-10 (TB) 2009—Buccaneers, 24-7 (S) 2010—Buccaneers, 38-15 (TB) 2013—Seahawks, 27-24 (S) OT 2016—Buccaneers, 14-5 (TB) 2019—Seahawks, 40-34 (S) OT 2022—Buccaneers, 21-16 (Munich) (RS Pts.—Buccaneers 277, Seahawks 258) SEATTLE vs. \*TENNESSEE RS: Seahawks lead series, 10-7; PS: Titans lead series, 1-0 1977-Oilers, 22-10 (S) 1979-Seahawks, 34-14 (S) 1980—Seahawks, 26-7 (H) 1981-Oilers, 35-17 (H) 1982—Oilers, 23-21 (H) 1987—\*\*Oilers, 23-20 (H) OT 1988—Seahawks, 27-24 (S) 1990—Seahawks, 13-10 (S) OT 1993—Oilers, 24-14 (H) 1994—Seahawks, 16-14 (H) 1996—Seahawks, 23-16 (S) 1997—Seahawks, 16-13 (S) 1998—Seahawks, 20-18 (S) 2005—Seahawks, 28-24 (T) 2009—Titans, 17-13 (S)



RS: Raiders lead series, 29-25;

See Las Vegas vs. Seattle

PS: Series tied, 1-1;

2013-Seahawks, 20-13 (S)

1998-49ers, 45-10 (W)



2017-Titans, 33-27 (T) 2021—Titans, 33-30 (S) OT (RS Pts.—Seahawks 355, Titans 340) (PS Pts.—Titans 23, Seahawks 20) \*Franchise in Houston prior to 1997; known as Oilers prior to 1999 \*\*AFC Wild Card Playoff SEATTLE vs. \*WASHINGTON RS: Commanders lead series, 13-6; PS: Seahawks lead series, 3-0 1976-Redskins, 31-7 (W) 1976—Redskins, 31-7 (W) 1980—Seahawks, 14-0 (W) 1983—Redskins, 27-17 (S) 1986—Redskins, 19-14 (W) 1989—Redskins, 29-0 (S) 1992—Redskins, 16-3 (S) 1994—Seahawks, 28-7 (W) 1995—Seahawks, 27-20 (W) 1998—Seahawks, 24-14 (S) 2001—Redskins, 27-14 (W) 2002—Redskins, 14-3 (S) 2003—Redskins, 27-20 (W) 2005—Redskins, 20-17 (W) OT \*\*Seahawks, 20-10 (S) 2007—\*\*\*Seahawks, 35-14 (S) 2008—Redskins, 20-17 (S) 2011—Redskins, 23-17 (S) 2012—\*\*\*Seahawks, 24-14 (W) 2014—Seahawks, 27-17 (W) 2017—Redskins, 17-14 (S) 2020—Seahawks, 20-15 (W) 2021—Washington, 17-15 (W) (RS Pts.—Commanders 360, Seahawks 298) (PS Pts.—Seahawks 79, Commanders 38)
\*Franchise known as Redskins prior to 2020; known as Washington Football Team prior to 2022 \*\*NFC Divisional Playoff \*\*\*NFC Wild Card Playoff

TAMPA BAY vs. ARIZONA RS: Series tied, 11-11; See Arizona vs. Tampa Bay TAMPA BAY vs. ATLANTÁ RS: Buccaneers lead series, 30-29; See Atlanta vs. Tampa Bay TAMPA BAY vs. BALTIMÓRE RS: Ravens lead series, 5-2; See Baltimore vs. Tampa Bay TAMPA BAY vs. BUFFALO RS: Buccaneers lead series, 8-4; See Buffalo vs. Tampa Bay TAMPA BAY vs. CAROLINA RS: Panthers lead series, 25-20: See Carolina vs. Tampa Bay TAMPA BAY vs. CHICAGO RS: Bears lead series, 40-21; See Chicago vs. Tampa Bay TAMPA BAY vs. CINCINNATI RS: Buccaneers lead series, 7-6; See Cincinnati vs. Tampa Bay TAMPA BAY vs. CLEVELAND RS: Browns lead series, 7-4 See Cleveland vs. Tampa Bay TAMPA BAY vs. DALLAS RS: Cowboys lead series, 13-6; PS: Cowboys lead series, 3-0; See Dallas vs. Tampa Bay TAMPA BAY vs. DENVER RS: Broncos lead series, 7-3; See Denver vs. Tampa Bay TAMPA BAY vs. DETROIT RS: Lions lead series, 31-28: PS: Buccaneers lead series, 1-0; See Detroit vs. Tampa Bay TAMPA BAY vs. GREEN BAY RS: Packers lead series, 33-22-1; PS: Series tied, 1-1; See Green Bay vs. Tampa Bay

Tampa bay vs. Houston RS: Texans lead series, 4-1; See Houston vs. Tampa Bay TAMPA BAY vs. INDÍANAPOLIS RS: Colts lead series, 8-7; See Indianapolis vs. Tampa Bay TAMPA BAY vs. JACKSONVILLE RS: Jaguars lead series, 4-3; See Jacksonville vs. Tampa Bay TAMPA BAY vs. KANSAS CITY RS: Series tied, 7-7; PS: Buccaneers lead series, 1-0: See Kansas City vs. Tampa Bay TAMPA BAY vs. LAS VEGAS RS: Raiders lead series, 7-3; PS: Buccaneers lead series, 1-0; See Las Vegas vs. Tampa Bay TAMPA BAY vs. L.A. CHARGERS RS: Chargers lead series, 8-4; See L.A. Chargers vs. Tampa Bay TAMPA BAY vs. L.A. RAMS RS: Rams lead series, 16-10; PS: Rams lead series, 3-0; See L.A. Rams vs. Tampa Bay tampa bay vs. Miami RS: Buccaneers lead series, 7-5; See Miami vs. Tampa Bay TAMPA BAY vs. MINNEŚOTA RS: Vikings lead series, 33-23; See Minnesota vs. Tampa Bay TAMPA BAY vs. NEW ENGLAND RS: Patriots lead series, 7-3; See New England vs. Tampa Bay TAMPA BAY vs. NEW ORLEANS RS: Saints lead series, 39-23; PS: Buccaneers lead series, 1-0; See New Orleans vs. Tampa Bay TAMPA BAY vs. N.Y. GIANTS RS: Giants lead series, 15-9; PS: Giants lead series, 1-0; See N.Y. Giants vs. Tampa Bay TAMPA BAY vs. N.Y. JETS RS: Jets lead series, 10-3; See N.Y. Jets vs. Tampa Bay tampa bay vs. Phiľadeľphia RS: Series tied, 8-8; PS: Buccaneers lead series, 3-2; See Philadelphia vs. Tampa Bay TAMPA BAY vs. PITTSBURGH RS: Steelers lead series, 10-2; See Pittsburgh vs. Tampa Bay TAMPA BAY vs. SAN FRANCISCO RS: 49ers lead series, 19-6; PS: Buccaneers lead series, 1-0; See San Francisco vs. Tampa Bay TAMPA BAY vs. SEATTLE RS: Seahawks lead series, 9-6; See Seattle vs. Tampa Bay
TAMPA BAY vs. \*TENNESSEE RS: Titans lead series, 10-2 1976-Oilers, 20-0 (H) 1980—Oilers, 20-14 (H) 1983—Buccaneers, 33-24 (TB) 1989—Oilers, 20-17 (H) 1995—Oilers, 19-7 (H) 1998—Oilers, 31-22 (TB) 2001—Titans, 31-28 (Tenn) OT 2003—Titans, 33-13 (Tenn) 2007—Buccaneers, 13-10 (TB) 2011—Titans, 23-17 (Tenn) 2015—Titans, 42-14 (TB) 2019—Titans, 27-23 (Tenn) (RS Pts.—Titans 300, Buccaneers 201) \*Franchise in Houston prior to 1997; known TAMPA BAY vs. "WASHINGTON RS: Commanders lead series, 12-10; PS: Buccaneers lead series, 2-1

1977—Redskins, 10-0 (TB) 1982—Redskins, 21-13 (TB) 1989—Redskins, 32-28 (W) 1993—Redskins, 23-17 (TB) 1994—Buccaneers, 26-21 (TB) Buccaneers, 17-14 (W) 1995—Buccaneers, 14-6 (TB) 1996—Buccaneers, 24-10 (TB) 1998—Redskins, 20-16 (W) 1999—\*\*Buccaneers, 14-13 (TB) 2000—Redskins, 20-17 (W) OT 2003—Buccaneers, 35-13 (W) 2004—Redskins, 16-10 (W) 2005—Buccaneers, 36-35 (TB) \*\*\*Redskins, 17-10 (TB) 2006—Buccaneers, 20-17 (TB) 2007—Buccaneers, 20-17 (TB) 2007—Buccaneers, 20-18 (12) (TB) 2007— 2007—Buccaneers, 19-13 (TB) 2009—Redskins, 16-13 (W) 2010—Buccaneers, 17-16 (W) 2012—Redskins, 24-22 (TB) 2014—Buccaneers, 27-7 (W) 2015—Redskins, 31-30 (W) 2018—Redskins, 16-3 (TB) 2020—\*\*\*Buccaneers, 31-23 (W) 2021—Washington, 29-19 (W) (RS Pts.—Buccaneers 423, Commanders 410) (PS Pts.—Buccaneers 55, Commanders 53) \*Franchise known as Redskins prior to 2020; known as Washington Football Team prior to 2022 \*\*NFC Divisional Playoff \*\*\*NFC Wild Card Playoff

TENNESSEE VS. ARIZONA RS: Cardinals lead series, 8-4; See Arizona vs. Tennessee TENNESSEE vs. ATLANTA RS: Titans lead series, 8-7; See Atlanta vs. Tennessee TENNESSEE vs. BALTIMORE RS: Titans lead series, 11-10; PS: Ravens lead series, 3-2; See Baltimore vs. Tennessee TENNESSEE vs. BUFFALO RS: Titans lead series, 29-18; PS: Bills lead series, 2-1; See Buffalo vs. Tennessee TENNESSEE vs. CAROLINA RS: Series tied, 3-3; See Carolina vs. Tennessee TENNESSEE vs. CHICAGO RS: Titans lead series, 7-6; See Chicago vs. Tennessee TENNESSEE vs. CINCINNATI RS: Titans lead series, 40-35-1; PS: Bengals lead series, 2-0; See Cincinnati vs. Tennessee
TENNESSEE vs. CLEVELAND RS: Browns lead series, 36-31; PS: Titans lead series, 1-0; See Cleveland vs. Tennessee TENNESSEE vs. DALLAS RS: Cowboys lead series, 9-7; See Dallas vs. Tennessee TENNESSEE vs. DENVER RS: Titans lead series, 24-16-1; PS: Broncos lead series, 2-1; See Denver vs. Tennessee TENNESSEE vs. DETROIT RS: Titans lead series, 10-3; See Detroit vs. Tennessee TENNESSEE vs. GREEN BAY RS: Titans lead series, 8-6: See Green Bay vs. Tennessee TENNESSEE vs. HOUSTON RS: Titans lead series, 23-19; See Houston vs. Tennessee





TENNESSEE vs. INDIANAPOLIS RS: Colts lead series, 35-21 PS: Titans lead series, 1-0; See Indianapolis vs. Tennessee TENNESSEE vs. JACKSONVILLE RS: Titans lead series, 33-23; PS: Titans lead series, 1-0; See Jacksonville vs. Tennessee TENNESSEE vs. KANSAS CITY RS: Chiefs lead series, 28-24; PS: Chiefs lead series, 3-1; See Kansas City vs. Tennessee TENNESSEE vs. LAS VEGAS RS: Raiders lead series, 26-22; PS: Raiders lead series, 4-0; See Las Vegas vs. Tennessee TENNESSEE vs. L.A. CHARGERS RS: Chargers lead series, 28-15-1; PS: Titans lead series, 3-1; See L.A. Chargers vs. Tennessee TENNESSEE vs. L.A. RAMS RS: Rams lead series, 7-6; PS: Rams lead series, 1-0; See L.A. Rams vs. Tennessee TENNESSEE vs. MIAMI RS: Dolphins lead series, 21-17; PS: Titans lead series, 1-0; See Miami vs. Tennessee
TENNESSEE vs. MINNESOTA RS: Vikings lead series, 9-5; See Minnesota vs. Tennessee TENNESSEE vs. NEW ENGLAND RS: Patriots lead series, 24-16-1; PS: Series tied, 2-2; See New England vs. Tennessee TENNESSEE vs. NEW ORLEANS RS: Titans lead series, 9-6-1; See New Orleans vs. Tennessee TENNESSEE vs. N.Y. GIANTS RS: Giants lead series, 7-6; See N.Y. Giants vs. Tennessee TENNESSEE vs. N.Y. JETS RS: Titans lead series, 24-20-1; PS: Titans lead series, 1-0; See N.Y. Jets vs. Tennessee TENNESSEE vs. PHILADELPHIA RS: Eagles lead series, 8-5; See Philadelphia vs. Tennessee TENNESSEE vs. PITTSBURGH RS: Steelers lead series, 45-31; PS: Steelers lead series, 3-1; See Pittsburgh vs. Tennessee
TENNESSEE vs. SAN FRANCISCO RS: 49ers lead series, 9-6; See San Francisco vs. Tennessee TENNESSEE vs. SEATTLE RS: Seahawks lead series, 10-7; PS: Titans lead series, 1-0; See Seattle vs. Tennessee TENNESSEE vs. TAMPA BAY RS: Titans lead series, 10-2; See Tampa Bay vs. Tennessee \*TENNESSEE vs. \*\*WASHINGTON RS: Titans lead series, 8-6 1971—Redskins, 22-13 (W) 1975—Oilers, 13-10 (H) 1979—Oilers, 29-27 (W) 1985—Redskins, 16-13 (W) 1988—Oilers, 41-17 (H) 1991—Redskins, 16-13 (W) OT 1997—Oilers, 28-14 (T) 2000—Titans, 27-21 (W) 2000— Irlans, 27-21 (W) 2002—Redskins, 31-14 (T) 2006—Titans, 25-22 (W) 2010—Redskins, 19-16 (T) OT 2014—Redskins, 19-17 (W) 2018—Titans, 25-16 (T) 2022—Titans, 21-17 (W)

(RS—Titans 295, Commanders 267)
\*Franchise in Houston prior to 1997; known as Ollers prior to 1999
\*\*Franchise known as Redskins prior to 2020; known as Washington Football Team prior to 2020;

known as Washington Football Team prior to 2022 WASHINGTON vs. ARIZONA RS: Commanders lead series, 76-47-2; See Arizona vs. Washington WASHINGTON vs. ATLANTA RS: Commanders lead series, 16-10-1; PS: Commanders lead series, 1-0; See Atlanta vs. Washington
WASHINGTON vs. BALTIMORE RS: Ravens lead series, 4-3; See Baltimore vs. Washington WASHINGTON vs. BUFFALO RS: Bills lead series, 10-5; PS: Commanders lead series, 1-0; See Buffalo vs. Washington WASHINGTON vs. CAROLINA RS: Commanders lead series, 10-7; See Carolina vs. Washington WASHINGTON vs. CHIČAGO RS: Commanders lead series, 23-21-1; PS: Commanders lead series, 4-3; See Chicago vs. Washington WASHINGTON vs. CINCINNATI RS: Series tied, 5-5-1: See Cincinnati vs. Washington WASHINGTON vs. CLEVELAND RS: Browns lead series, 35-12-1; See Cleveland vs. Washington WASHINGTON vs. DALLAS RS: Cowboys lead series, 76-46-2; PS: Commanders lead series, 2-0; See Dallas vs. Washington WASHINGTON vs. DENVER RS: Broncos lead series, 8-6; PS: Commanders lead series, 1-0; See Denver vs. Washington WASHINGTON vs. DETROIT RS: Commanders lead series, 28-16; PS: Commanders lead series, 3-0; See Detroit vs. Washington WASHINGTON vs. GREEN BAY RS: Packers lead series, 20-16-1; PS: Packers lead series, 2-1; See Green Bay vs. Washington WASHINGTON vs. HOUSTON RS: Series tied, 3-3; See Houston vs. Washington WASHINGTON vs. INDIANAPOLIS RS: Colts lead series, 21-11; See Indianapolis vs. Washington WASHINGTON vs. JACKSONVILLE RS: Commanders lead series, 7-1: See Jacksonville vs. Washington
WASHINGTON vs. KANSAS CITY RS: Chiefs lead series, 10-1; See Kansas City vs. Washington WASHINGTON vs. LAS VEĞAS RS: Series tied, 7-7; PS: Raiders lead series, 1-0; See Las Vegas vs. Washington WASHINGTON vs. L.A. CHARGERS RS: Commanders lead series, 7-5; See L.A. Chargers vs. Washington WASHINGTON vs. L.A. RAMS RS: Commanders lead series, 24-12-1: PS: Series tied, 2-2; See L.A. Rams vs. Washington WASHINGTON vs. MIAMI

RS: Dolphins lead series, 8-5; PS: Series tied, 1-1; See Miami vs. Washington WASHINGTON vs. MINNESOTA RS: Vikings lead series, 13-10; PS: Commanders lead series, 3-2; See Minnesota vs. Washington WASHINGTON vs. NEW ENGLAND RS: Commanders lead series, 6-5; See New England vs. Washington WASHINGTON vs. NEW ORLEANS RS: Commanders lead series, 17-11; See New Orleans vs. Washington WASHINGTON vs. N.Y. GIANTS RS: Giants lead series, 105-70-5; PS: Series tied, 1-1; See N.Y. Giants vs. Washington WASHINGTON vs. N.Y. JETS RS: Commanders lead series, 8-4; See N.Y. Jets vs. Washington WASHINGTON vs. PHILADELPHIA RS: Commanders lead series, 88-82-5; PS: Commanders lead series, 1-0; See Philadelphia vs. Washington WASHINGTÓN vs. PITTSBÜRGH RS: Commanders lead series, 43-33-3; See Pittsburgh vs. Washington WASHINGTON vs. SAN FRANCISCO RS: 49ers lead series, 19-11-1; PS: 49ers lead series, 3-1; See San Francisco vs. Washington WASHINGTON vs. SEATTLE RS: Commanders lead series, 13-6; PS: Seahawks lead series, 3-0; See Seattle vs. Washington
WASHINGTON vs. TAMPA BAY RS: Commanders lead series, 12-10; PS: Buccaneers lead series, 2-1; See Tampa Bay vs. Washington
WASHINGTON vs. TENNESSEE RS: Titans lead series, 8-6; See Tennessee vs. Washington





Super Bowl I

# SUPER BOWL STANDINGS/MVP PETE ROZELLE TROPHY/SUPER BOWL MVPs\*

QB Bart Starr, Green Bay

SUPER BOWL COMPOSITE STANDINGS					
	W	L	Pct.	Pts.	OP
Baltimore Ravens	2	0	1.000	68	38
Tampa Bay Buccaneers	2	0	1.000	79	30
New Orleans Saints	1	0	1.000	31	17
New York Jets	1	0	1.000	16	7
Green Bay Packers	4	1	.800	158	101
New York Giants	4	1	.800	104	104
Pittsburgh Steelers	6	2	.750	193	164
San Francisco 49ers	5	2	.714	239	154
Dallas Cowboys	5	3	.625	221	132
Kansas City Chiefs	3	2	.600	111	128
Las Vegas/Oakland/Los Angeles Raiders		2	.600	132	
Washington Commanders	3	2	.600	122	
New England Patriots	6	5	.545	246	282
Indianapolis/Baltimore Colts	2	2	.500	69	77
Chicago Bears	1	1	.500	63	39
Los Angeles/St. Louis Rams	2	3	.400	85	100
Miami Dolphins	2	3	.400	74	103
Denver Broncos	3	5	.375	147	259
Seattle Seahawks	1	2	.333	77	57
Philadelphia Eagles	1	3	.250	107	122
Arizona Cardinals	0	1	.000	23	27
Los Angeles/San Diego Chargers	0	1	.000	26	49
Tennessee Titans	0	1	.000	16	23
Atlanta Falcons	0	2	.000	47	68
Carolina Panthers	0	2	.000	39	56
Cincinnati Bengals	0	3	.000	57	69
Buffalo Bills	0	4	.000	73	139
Minnesota Vikings	0	4	.000	34	95

# SUPER BOWL HOST SITES\*

Miami/South Florida	11	(Orange Bowl 5, Hard Rock Stadium 6)
New Orleans	10	(Superdome 7, Tulane Stadium 3)
Los Angeles	8	(LA Coliseum 2, Rose Bowl 5, SoFi Stadium 1
Tampa Bay	5	(Tampa Stadium 2, Raymond James Stadium 3)
Arizona	4	(Sun Devil St. 1, U. of Phoenix/State Farm St. 3)
Atlanta	3	(Georgia Dome 2, Mercedes-Benz Stadium 1)
Houston	3	(Rice Stadium 1, NRG Stadium 2)
San Diego	3	(Jack Murphy/Qualcomm Stadium)
Detroit	2	(Silverdome 1, Ford Field 1)
Minneapolis	2	(Metrodome 1, U.S. Bank Stadium 1)
San Francisco-Bay Area	2	(Stanford Stadium 1, Levi's Stadium 1)
Indianapolis	1	(Lucas Oil Stadium)
Jacksonville	1	(Alltell Stadium)
Las Vegas*	1	(Allegiant Stadium)
New York-New Jersey	1	(MetLife Stadium)
North Texas	1	(AT&T Stadium)

\*Includes 2023 season

### ELITLIDE CLIDED DOWL CITES

FUTURE SUPER BOWL SITES	
Super Bowl LVIII Feb. 11, 2024 (awarded Dec. 15, 2021)	Allegiant Stadium Las Vegas
Super Bowl LIX Feb. 9, 2025* (awarded May 22, 2018; modifed Oct. 20, 2020)	Caesars Superdome New Orleans

Super Bowl LX Feb. 8, 2026\* Levi's Stadium (awarded May 22, 2023) San Francisco Bay Area

\*Tentative date

Super Bowl I	<ul> <li>— QB Bart Starr, Green Bay</li> </ul>
Super Bowl II	<ul> <li>— QB Bart Starr, Green Bay</li> </ul>
Super Bowl III	<ul> <li>— QB Joe Namath, N.Y. Jets</li> </ul>
Super Bowl IV	<ul> <li>— QB Len Dawson, Kansas City</li> </ul>
Super Bowl V	<ul> <li>LB Chuck Howley, Dallas</li> </ul>
Super Bowl VI	<ul> <li>— QB Roger Staubach, Dallas</li> </ul>
Super Bowl VII	<ul> <li>S Jake Scott, Miami</li> </ul>
Super Bowl VIII	<ul> <li>RB Larry Csonka, Miami</li> </ul>
Super Bowl IX	<ul> <li>RB Franco Harris, Pittsburgh</li> </ul>
Super Bowl X	<ul> <li>WR Lynn Swann, Pittsburgh</li> </ul>
Super Bowl XI	<ul> <li>WR Fred Biletnikoff, Oakland</li> </ul>
Super Bowl XII	<ul> <li>DT Randy White and</li> </ul>
·	DE Harvey Martin, Dallas
Super Bowl XIII	<ul> <li>— QB Terry Bradshaw, Pittsburgh</li> </ul>
Super Bowl XIV	<ul> <li>— QB Terry Bradshaw, Pittsburgh</li> </ul>
Super Bowl XV	<ul> <li>— QB Jim Plunkett, Oakland</li> </ul>
Super Bowl XVI	<ul> <li>— QB Joe Montana, San Francisco</li> </ul>
Super Bowl XVII	<ul> <li>RB John Riggins, Washington</li> </ul>
Super Bowl XVIII	<ul> <li>RB Marcus Allen, L.A. Raiders</li> </ul>
Super Bowl XIX	— QB Joe Montana, San Francisco
Super Bowl XX	DE Richard Dent, Chi. Bears
Super Bowl XXI	<ul> <li>— QB Phil Simms, N.Y. Giants</li> </ul>
Super Bowl XXII	<ul> <li>— QB Doug Williams, Washington</li> </ul>
Super Bowl XXIII	WR Jerry Rice, San Francisco
Super Bowl XXIV	<ul> <li>— QB Joe Montana, San Francisco</li> </ul>
Super Bowl XXV	<ul> <li>RB Ottis Anderson, N.Y. Giants</li> </ul>
Super Bowl XXVI	<ul> <li>QB Mark Rypien, Washington</li> </ul>
Super Bowl XXVII	— QB Troy Aikman, Dallas
Super Bowl XXVIII	RB Emmitt Smith, Dallas
Super Bowl XXIX	— QB Steve Young, San Francisco
Super Bowl XXX	CB Larry Brown, Dallas
Super Bowl XXXI	KR-PR Desmond Howard, Green Ba
Super Bowl XXXII	RB Terrell Davis, Denver
Super Bowl XXXIII	QB John Elway, Denver
Super Bowl XXXIV	QB Kurt Warner, St.L. Rams
Super Bowl XXXV	LB Ray Lewis, Bal. Ravens
Super Bowl XXXVI	QB Tom Brady, New England
Super Bowl XXXVII	S Dexter Jackson, Tampa Bay
Super Bowl XXXVIII	— QB Tom Brady, New England
Super Bowl XXXIX	WR Deion Branch, New England
Super Bowl XL	WR Hines Ward, Pittsburgh
Super Bowl XLI	<ul> <li>QB Peyton Manning, Indianapolis</li> </ul>
Super Bowl XLII	QB Eli Manning, N.Y. Giants
Super Bowl XLIII	WR Santonio Holmes, Pittsburgh
Super Bowl XLIV	— QB Drew Brees, New Orleans
Super Bowl XLV	<ul> <li>QB Aaron Rodgers, Green Bay</li> </ul>
Super Bowl XLVI	— QB Eli Manning, N.Y. Giants
Super Bowl XLVII	QB Joe Flacco, Bal. Ravens
Super Bowl XLVIII	LB Malcolm Smith, Seattle
Super Bowl XLIX	— QB Tom Brady, New England
Super Bowl 50	LB Von Miller, Denver
Super Bowl LI	QB Tom Brady, New England
Super Bowl LII	QB Nick Foles, Philadelphia
Super Bowl LIII	WR Julian Edelman, New England
Super Dowl LIV	OP Patrick Mahamas Vansas City

# SUPER BOWL MVP BY POSITION

Super Bowl LIV

Super Bowl LV Super Bowl LVI Super Bowl LVII

A defensive end and defensive tackle shared the Super Bowl XII MVP award.

\* Award named Pete Rozelle Trophy since Super Bowl XXV.

 — QB Patrick Mahomes, Kansas City — QB Tom Brady, Tampa Bay
 — WR Cooper Kupp, L.A. Rams

— QB Patrick Mahomes, Kansas City

Quarterback	32	Safety 2
Wide Receiver	8	Cornerback 1
Running Back	7	Defensive Tackle 1
Linebacker	4	Kick Returner-Punt Returner 1
Defensive End	2	





# **SUPER BOWL RESULTS**

RESULTS NFC leads, 29-2	20					
Super Bowl	Date	Winner (Share)	Loser (Share)	Score	Site	Attendance
LVII	2-12-23	Kansas City (\$157,000)	Philadelphia (\$82,000)	38-35	Arizona	67,827
LVI	2-13-22	L.A. Rams (\$150,000)	Cincinnati (\$75,000)	23-20	Los Angeles	70,048
LV	2-7-21	Tampa Bay (\$130,000)	Kansas City (\$65,000)	31-9	Tampa Bay	24,835
LIV	2-2-20	Kansas City (\$124,000)	San Francisco (\$62,000)	31-20	Miami	62,417
LIII	2-3-19	New England (\$118,000)	L.A. Rams (\$59,000)	13-3	Atlanta	70,081
LII	2-4-18	Philadelphia (\$112,000)	New England (\$56,000)	41-33	Minneapolis	67,612
LI	2-5-17	New England (\$107,000)	Atlanta (\$53,000)	34-28**	Houston	70,807
50	2-7-16	Denver (\$102,000)	Carolina (\$51,000)	24-10	Santa Clara	71,088
XLIX	2-1-15	New England (\$97,000)	Seattle (\$49,000)	28-24	Arizona	70,288
XLVIII	2-2-14	Seattle (\$92,000)	Denver (\$46,000)	43-8	New York-New Jers	ey 82,529
XLVII	2-3-13	Bal. Ravens (\$88,000)	San Francisco (\$44,000)	34-31	New Orleans	71,024
XLVI	2-5-12	N.Y. Giants (\$88,000)	New England (\$44,000)	21-17	Indianapolis	68,658
XLV	2-6-11	Green Bay (\$83,000)	Pittsburgh (\$42,000)	31-25	North Texas	91,060
XLIV	2-7-10	New Orleans (\$83,000)	Indianapolis (\$42,000)	31-17	South Florida	74,059
XLIII	2-1-09	Pittsburgh (\$78,000)	Arizona (\$40,000)	27-23	Tampa Bay	70,774
XLII	2-3-08	N.Y. Giants (\$78,000)	New England (\$40,000)	17-14	Arizona	71,101
XLI	2-4-07	Indianapolis (\$73,000)	Chi. Bears (\$38,000)	29-17	South Florida	74,512
XL	2-5-06	Pittsburgh (\$73,000)	Seattle (\$38,000)	21-10	Detroit	68,206
XXXIX	2-6-05	New England (\$68,000)	Philadelphia (\$36,500)	24-21	Jacksonville	78,125
XXXVIII	2-1-04	New England (\$68,000)	Carolina (\$36,500)	32-29	Houston	71,525
* XXXVII	1-26-03	Tampa Bay (\$63,000)	Oak. Raiders (\$35,000)	48-21	San Diego	67,603
* XXXVI	2-3-02	New England (\$63,000)	St.L. Rams (\$34,500)	20-17	New Orleans	72,922
XXXV	1-28-01	Bal. Ravens (\$58,000)	N.Y. Giants (\$34,500)	34-7	Tampa Bay	71,921
* XXXIV	1-30-00	St.L. Rams (\$58,000)	Tennessee (\$33,000)	23-16	Atlanta	72,625
XXXIII	1-31-99	Denver (\$53,000)	Atlanta (\$32,500)	34-19	South Florida	74,803
XXXII	1-25-98	Denver (\$48,000)	Green Bay (\$29,000)	31-24	San Diego	68,912
XXXI	1-26-97	Green Bay (\$48,000)	New England (\$29,000)	35-21	New Orleans	72,301
XXX	1-28-96	Dal. Cowboys (\$42,000)	Pittsburgh (\$27,000)	27-17	Arizona	76,347
XXIX	1-29-95	San Francisco (\$42,000)	S.D. Chargers (\$26,000)	49-26	South Florida	74,107
* XXVIII	1-30-94	Dal. Cowboys (\$38,000)	Buffalo (\$23,500)	30-13	Atlanta	72,817
XXVII	1-31-93	Dal. Cowboys (\$36,000)	Buffalo (\$18,000)	52-17	Pasadena	98,374
XXVI	1-26-92	Washington (\$36,000)	Buffalo (\$18,000)	37-24	Minneapolis	63,130
* XXV	1-27-91	N.Y. Giants (\$36,000)	Buffalo (\$18,000)	20-19	Tampa Bay	73,813
XXIV	1-28-90	San Francisco (\$36,000)	Denver (\$18,000)	55-10	New Orleans	72,919
XXIII	1-22-89	San Francisco (\$36,000)	Cincinnati (\$18,000)	20-16	South Florida	75,129
XXII	1-31-88	Washington (\$36,000)	Denver (\$18,000)	42-10	San Diego	73,302
XXI	1-25-87	N.Y. Giants (\$36,000)	Denver (\$18,000)	39-20	Pasadena New Orleans	101,063
XX XIX	1-26-86 1-20-85	Chi. Bears (\$36,000)	New England (\$18,000)	46-10 38-16	New Orleans	73,818
XIX	1-20-85	San Francisco (\$36,000)	Miami (\$18,000)	38-10	Stanford	84,059

Washington (\$18,000)

Miami (\$18,000)

Cincinnati (\$9,000)

Philadelphia (\$9,000)

Dal. Cowboys (\$9,000)

Dal. Cowboys (\$7,500)

L.A. Rams (\$9,000)

Denver (\$9,000)

Minnesota (\$7,500)

Minnesota (\$7,500)

Minnesota (\$7,500)

Miami (\$7,500)

Washington (\$7,500)

Dal. Cowboys (\$7,500)

Minnesota (\$7,500)

Bal. Colts (\$7,500)

Oak. Raiders (\$7,500)

Kansas City (\$7,500)

38-9

27-17

26-21

27-10

31-19

35-31

27-10

32-14

21-17

16-6

24-7

14-7

24-3

16-13

23-7

16-7

33-14

35-10

Tampa Bay

Pasadena

Pasadena

Pasadena

Houston

New Orleans

South Florida

New Orleans

South Florida

New Orleans

Los Angeles

New Orleans

South Florida

New Orleans

South Florida

South Florida

Los Angeles

Pontiac

72,920

103,667

81,270

76.135

103,985

79,484

75,583

103,438

80.187

80,997

71,882

90,182

81,023

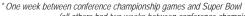
79,204

80,562

75.389

75,546

61,946



L.A. Raiders (\$36,000)

Washington (\$36,000)

San Francisco (\$18,000)

Oak. Raiders (\$18,000)

Dal. Cowboys (\$18,000)

Oak. Raiders (\$15,000)

Dal. Cowboys (\$15,000)

Pittsburgh (\$18,000)

Pittsburgh (\$18,000)

Pittsburgh (\$15,000)

Pittsburgh (\$15,000)

Bal. Colts (\$15,000)

N.Y. Jets (\$15,000)

Green Bay (\$15,000)

Green Bay (\$15,000)

Kansas City (\$15,000)

Miami (\$15,000)

Miami (\$15,000)

(all others had two weeks between conference championship games and Super Bowl)

XVIII

XVII

XVI

ΧV

XIV

XIII

XII

ΧI

Χ

IX

VIII

VII

VI

V

\* IV

Ш

Ш

1-22-84

1-30-83

1-24-82

1-25-81

1-20-80

1-21-79

1-15-78

1-9-77

1-18-76

1-12-75

1-13-74

1-14-73

1-16-72

1-17-71

1-11-70

1-12-69

1-14-68

1-15-67

For historical Super Bowl game recaps, box scores, and video highlights, please visit www.NFL.com/SuperBowl.



<sup>\*\*</sup> Overtime

### SUPER BOWL LVII SUMMARY

#### **SUPER BOWL LVII**

State Farm Stadium; Glendale, Ariz. Feb. 12, 2023; Attendance: 67,827

KANSAS CITY 38, PHILADELPHIA 35-Patrick Mahomes threw a pair of fourthquarter touchdown passes and, despite an injured ankle, ran 26 yards on a key play in the decisive drive, helping set up Harrison Butker's game-winning field goal with 8 seconds left. The Chiefs captured their second Super Bowl in four years and Mahomes followed his regular-season MVP honors with his second Super Bowl MVP award. And head coach Andy Reid defeated his former team to earn a second ring with the Chiefs. Butker's kick came after a defensive holding on third-and-8 gave Kansas City a first down, after which Jerick McKinnon wisely slid just short of the goal line, forcing the Eagles to burn their final timeout. Earlier in that fourth quarter, after Mahomes found a wide-open Kadarius Toney on a 5-yard TD to give the Chiefs their first lead, 28-27, Kansas City's defense got a critical stop. Toney returned the ensuing punt 65 yards a Super Bowl record - to the Philadelphia 5yard line and Skyy Moore's 4-yard touchdown reception improved the Kansas City lead to 35-27. But Jalen Hurts continued his spectacular evening, connecting with DeVonta Smith on a 45-yard pass to the Chiefs' 2, setting up the quarterback's third touchdown run of the game. One snap later, Hurts ran for the game-tying two-point conversion to knot the game at 35 with just over five minutes left. Hurts, whose three rushing touchdowns matched a Super Bowl record, threw for 304 yards and another TD. Philadelphia's 35 points were the most ever scored in a Super Bowl by a losing team. The first pair of brothers to compete against each other in a Super Bowl. Travis and Jason Kelce met in an emotional embrace on the field after the game.

#### Kansas City (38) Philadelphia (35)

Kalisas City (30	"	Filliaucipilia (33)
	Offense	9
Travis Kelce	TE/WR	A.J. Brown
Noah Gray	TE	Dallas Goedert
Orlando Brown	LT	Jordan Mailata
Joe Thuney	LG	Landon Dickerson
Creed Humphrey	y C	Jason Kelce
Trey Smith	RG	Isaac Seumalo
Andrew Wylie	RT	Lane Johnson
J.Smith-Schuste		Quez Watkins
M. Valdes-Scantli		DeVonta Smith
Patrick Mahome	s QB	Jalen Hurts
Isiah Pacheco	RB	Miles Sanders
	Defense	е
George Karlaftis	DE/DT	Linval Joseph
Derrick Nnadi	DT	Fletcher Cox
Chris Jones	DT	Javon Hargrave
Frank Clark	DE	Josh Sweat
Nick Bolton	LB/SAN	1 Haason Reddick
Willie Gay	LB/MIKE	E T.J. Edwards
Jaylen Watson	CB	Avonte Maddox
L'Jarius Sneed	CB	James Bradberry

#### SUBSTITUTIONS

KANSAS CITY—RB 1 J.McKinnon, P 5 T.Townsend, S 6 B.Cook, K 7 H.Butker, DE 8 C.Dunlap, S 13 N.Johnson, WR 19 K.Toney, DB 23 J.Williams, WR 24 S.Moore, DB 26 D.Bush, LS 41 J.Winchester, LB 43 J.Cochrane, FB 45 M.Burton, LB 47 D.Harris, DE 51 M.Danna, LB 54 L.Chenal, DT 66 B.Williams, OL 67 L.Niang, T 70 P.Wanogho, G 73 N.Allegretti, WR 84 Ju.Watson, WR 85 M.Kemp, WR 88 J.Fortson, DT 99 K.Saun-

PHILADELPHIA—WR 3 Z.Pascal, K 4 J.Elliott, P 8 A.Siposs, RB 14 K.Gainwell, LB 17 N.Dean, WR 18 B.Covey, CB 27 Z.McPhearson, CB 28 J.Jobe, S 32 R.Blankenship, RB 35 B.Scott, S 42 K.Wallace, LB 43 K.White, LS 45 R.Lovato, LB 48 P.Johnson, C/G 51 C.Jurgens, LB 53 C.Elliss, DE 55 B.Graham, T/G 63 J.Driscoll, DT 74 N.Suh, T 77 A.Dillard, TE 81 G.Calcaterra, TE 89 J.Stoll, DT 90 J.Davis, DT 93 M.Williams, DE 98 R.Quinn.

#### **OFFICIALS**

Referee-Carl Cheffers. Umpire-Roy Ellison. Down Judge-Jerod Phillips. Line Judge—Jeff Bergman. Field Judge—John Jenkins, Side Judge—Eugene Hall, Back Judge-Dino Paganelli. Replay Official-Mark Butterworth.

#### SCORING

Kansas City (AFC) 7 7 7 17 - 38 7 17 3 8 — 35 Philadelphia (NFC)

J.Hurts 1 run (J.Elliott kick) T.Kelce 18 pass from KC P.Mahomes (H.Butker kick)

A.Brown 45 pass from J.Hurts (J.Elliott kick)

KC N.Bolton 36 fumble return (H.Butker kick) Phi

J.Hurts 4 run (J.Elliott kick) J.Elliott 35 FG Phi

KC

 I.Pacheco 1 run (H.Butker kick) Phi

J.Elliott 33 FG K.Toney 5 pass from

KC P.Mahomes (H.Butker kick)

KC. S.Moore 4 pass from P.Mahomes (H.Butker kick)

Phi J.Hurts 2 run (J.Hurts run)

KC H.Butker 27 FG

TEAM STATISTICS	KC	PHI
Total first downs	21	25
By rushing	7	12
By passing	12	11
By penalty	2	2
Third down efficiency	4-8-50.0%	11-18-61.1%
Fourth down efficiency	0-0-0.0%	2-2-100.0%
Total net yards	340	417
Total offensive plays	53	72
Avg. gain per offensive	e play 6.4	5.8
Net yards rushing	158	115
Total rushing plays	26	32
Avg. gain per rushing	play 6.1	3.6
Tackles for loss	1-3	4-5
Net yards passing	182	302
Times thrown-yds. lost att	to pass 0-0	2-2
Gross yards passing	182	304
Pass attcomphad int.	27-21-0	38-27-0
Avg gain per pass play	y 6.7	7.6
Kickoffs-in EZ-touchback	s 7-6-6	6-6-6
Punts number and avg.	2-49.0	2-47.5
Had blocked	0	0
FGs - PATs had blocked	0-0	0-0
Net punting avg.	31.5	9.0
Total ret. yards (not incl. kid	ckoffs) 77	35
No. and yards punt re		2-35
No. and yards kickoff i		1-11
No. and yards int. retu		0-0
Penalties number and ya		6-33
Fumbles number and los		2-1
Touchdowns	5	4
Rushing	1	3
Passing	3	1
Fumbles	1	0
Extra points made-attem		4-4
Kicking made-attempt		3-3
Passing made-attemp		1-1
Field goals made-attemp		2-2
Red zone efficiency	4-5-80%	3-5-60%
Goal to go efficiency	2-2-100%	3-3-100%
Safeties	0	0
Final score	38	35
Time of possession	24:13	35:47

#### INDIVIDUAL STATISTICS

RUSHING: KC-I.Pacheco 15-76-1, P.Mahomes 6-44-0, J.McKinnon 4-34-0, S.Moore 1-4-0. Phi-J.Hurts 15-70-3, K.Gainwell 7-21-0, M.Sanders 7-16-0, B.Scott 3-8-0. PASSING: KC-P.Mahomes 27-21-182-3-0. Phi-J.Hurts 338-27-304-1-0. RECEIVING: KC-J.Smith-Schuster 7-53-0, T.Kelce 6-81-1, J.McKinnon 3-15-0, Ju. Watson 2-18-0, N. Gray 1-6-0, K. Toney 1-5-1, S.Moore 1-4-1. Phi-D.Smith 7-100-0, A.Brown 6-96-1, D.Goedert 6-60-0, K.Gainwell 4-20-0, Z.Pascal 2-11-0, B.Scott 1-9-0, Q.Watkins 1-8-0. KICKOFF RETURNS: KC-None. Phi-K.Gainwell 1-11-0. PUNT RETURNS: KC-K. Toney 2-77-0. Phi—B.Covey 2-35-0. PUNTING: KC-T.Townsend 2-98-49.0. Phi-A.Siposs 2-95-47.5. INTERCEPTIONS: KC-None. Phi-None.

SACKS: KC-L.Chenal 1-1, K.Saunders 1-

1. Phi-None.



Darius Slay

Marcus Epps

S C.J. Gardner-Johnson

СВ

S

Trent McDuffie

Juan Thornhill

Justin Reid





		ISHIP GAME RESUL				
		L Championship Games (196				
Season	Date	Winner (Share)	Loser (Share)	Score	Site	Attendance
2022	Jan. 29	Kansas City (\$69,000)	Cincinnati (\$69,000)	23-20	Kansas City	73,426
021	Jan. 30	Cincinnati (\$65,000)	Kansas City (\$65,000)	27-24*	Kansas City	73,377
020	Jan. 24	Kansas City (\$59,000)	Buffalo (\$59,000)	38-24	Kansas City	16,993
)19	Jan. 19	Kansas City (\$56,000)	Tennessee (\$56,000)	35-24	Kansas City	73,656
018	Jan. 20	New England (\$54,000)	Kansas City (\$54,000)	37-31*	Kansas City	77,034
017	Jan. 21	New England (\$51,000)	Jacksonville (\$51,000)	24-20	Foxborough	65,878
016	Jan. 22	New England (\$49,000)	Pittsburgh (\$49,000)	36-17	Foxborough	66,829
015	Jan. 24	Denver (\$46,000)	New England (\$46,000)	20-18	Denver	77,112
014	Jan. 18	New England (\$44,000)	Indianapolis (\$44,000)	45-7	Foxborough	68,756
013	Jan. 19	Denver (\$42,000)	New England (\$42,000)	26-16	Denver	77,110
012 011	Jan. 20 Jan. 22	Bal. Ravens (\$40,000) New England (\$40,000)	New England (\$40,000) Bal. Ravens (\$40,000)	28-13 23-20	Foxborough	68,75 <i>6</i> 68,75 <i>6</i>
010	Jan. 22 Jan. 23	Pittsburgh (\$38,000)	N.Y. Jets (\$38,000)	23-20	Foxborough Pittsburgh	66,662
009	Jan. 23 Jan. 24	Indianapolis (\$38,000)	N.Y. Jets (\$38,000)	30-17	Indianapolis	67,650
1009	Jan. 18	Pittsburgh (\$37,500)	Bal. Ravens (\$37,500)	23-14	Pittsburgh	65,350
2007	Jan. 20	New England (\$37,500)	S.D. Chargers (\$37,500)	21-12	Foxborough	68,756
006	Jan. 21	Indianapolis (\$37,000)	New England (\$37,000)	38-34	Indianapolis	57,433
005	Jan. 22	Pittsburgh (\$37,000)	Denver (\$37,000)	34-17	Denver	76,775
004	Jan. 23	New England (\$36,500)	Pittsburgh (\$36,500)	41-27	Pittsburgh	65,242
003	Jan. 18	New England (\$36,500)	Indianapolis (\$36,500)	24-14	Foxborough	68.430
002	Jan. 19	Oak. Raiders (\$35,000)	Tennessee (\$35,000)	41-24	Oakland	62,54
001	Jan. 27	New England (\$34,500)	Pittsburgh (\$34,500)	24-17	Pittsburgh	64,70
000	Jan. 14	Bal. Ravens (\$34,500)	Oak. Raiders (\$34,500)	16-3	Oakland	62,78
999	Jan. 23	Tennessee (\$33,000)	Jacksonville (\$33,000)	33-14	Jacksonville	75,20
998	Jan. 17	Denver (\$32,500)	N.Y. Jets (\$32,500)	23-10	Denver	75,482
997	Jan. 11	Denver (\$30,000)	Pittsburgh (\$30,000)	24-21	Pittsburgh	61,38
996	Jan. 12	New England (\$29,000)	Jacksonville (\$29,000)	20-6	Foxborough	60,190
995	Jan. 14	Pittsburgh (\$27,000)	Indianapolis (\$27,000)	20-16	Pittsburgh	61,062
994	Jan. 15	S.D. Chargers (\$26,000)	Pittsburgh (\$26,000)	17-13	Pittsburgh	61,54
993	Jan. 23	Buffalo (\$23,500)	Kansas City (\$23,500)	30-13	Buffalo	76,642
1992	Jan. 17	Buffalo (\$18,000)	Miami (\$18,000)	29-10	Miami	72,703
991	Jan. 12	Buffalo (\$18,000)	Denver (\$18,000)	10-7	Buffalo	80,272
1990	Jan. 20	Buffalo (\$18,000)	L.A. Raiders (\$18,000)	51-3	Buffalo	80,325
989	Jan. 14	Denver (\$18,000)	Cle. Browns (\$18,000)	37-21	Denver	76,046
1988	Jan. 8	Cincinnati (\$18,000)	Buffalo (\$18,000)	21-10	Cincinnati	59,74
987	Jan. 17	Denver (\$18,000)	Cle. Browns (\$18,000)	38-33	Denver	76,19
986	Jan. 11	Denver (\$18,000)	Cle. Browns (\$18,000)	23-20*	Cleveland	79,97
985	Jan. 12	New England (\$18,000)	Miami (\$18,000)	31-14	Miami	75,662
984	Jan. 6	Miami (\$18,000)	Pittsburgh (\$18,000)	45-28	Miami	76,029
983	Jan. 8	L.A. Raiders (\$18,000)	Seattle (\$18,000)	30-14	Los Angeles	91,44
982	Jan. 23	Miami (\$18,000)	N.Y. Jets (\$18,000)	14-0	Miami	67,39
981 980	Jan. 10	Cincinnati (\$9,000)	S.D. Chargers (\$9,000)	27-7 34-27	Cincinnati	46,30
	Jan. 11	Oak. Raiders (\$9,000)	S.D. Chargers (\$9,000)	27-13	San Diego	52,67
979 978	Jan. 6 Jan. 7	Pittsburgh (\$9,000) Pittsburgh (\$9,000)	Hou. Oilers (\$9,000) Hou. Oilers (\$9,000)	27-13 34-5	Pittsburgh	50,47 50,72
970 977	Jan. 1	Denver (\$9,000)	Oak. Raiders (\$9,000)	20-17	Pittsburgh Denver	75,04
976	Dec. 26		Pittsburgh (\$5,500)	24-7	Oakland	53,82
975 975	Jan. 4	Oak. Raiders (\$8,500) Pittsburgh (\$8,500)	Oak. Raiders (\$5,500)	16-10	Pittsburgh	50,60
974	Dec. 29	Pittsburgh (\$8,500)	Oak. Raiders (\$5,500)	24-13	Oakland	53,80
973	Dec. 27	Miami (\$8,500)	Oak. Raiders (\$5,500)	27-10	Miami	79,325
972	Dec. 31	Miami (\$8,500)	Pittsburgh (\$5,500)	21-17	Pittsburgh	50,84
971	Jan. 2	Miami (\$8,500)	Bal. Colts (\$5,500)	21-0	Miami	76.62
970	Jan. 3	Bal. Colts (\$8,500)	Oak. Raiders (\$5,500)	27-17	Baltimore	54,79
969	Jan. 4	Kansas City (\$7,755)	Oak. Raiders (\$6,252)	17-7	Oakland	53,56
968	Dec. 29	N.Y. Jets (\$7,007)	Oak. Raiders (\$5,349)	27-23	New York	62,62
1967	Dec. 31	Oak. Raiders (\$6,321)	Hou. Oilers (\$4,996)	40-7	Oakland	53,33
1966	Jan. 1	Kansas City (\$5,309)	Buffalo (\$3,799)	31-7	Buffalo	42,08
965	Dec. 26	Buffalo (\$5,189)	S.D. Chargers (\$3,447)	23-0	San Diego	30,36
1964	Dec. 26	Buffalo (\$2,668)	S.D. Chargers (\$1,738)	20-7	Buffalo	40,242
1963	Jan. 5	S.D. Chargers (\$2,498)	Bos. Patriots (\$1,596)	51-10	San Diego	30,12
1962	Dec. 23	Dall. Texans (\$2,206)	Hou. Oilers (\$1,471)	20-17*	Houston	37,981
1961	Dec. 24	Hou. Oilers (\$1,792)	S.D. Chargers (\$1,111)	10-3	San Diego	29,556
1960	Jan. 1	Hou. Oilers (\$1,025)	L.A. Chargers (\$718)	24-16	Houston	32,183

### AFC CHAMPIONSHIP GAME COMPOSITE STANDINGS

	W	L	Pct.	Pts.	OP		W	L	Pct.	Pts.	OP
Denver Broncos	8	2	.800	235	200	Las Vegas Raiders##	5	9	.357	272	304
Cincinnati Bengals	3	1	.750	95	64	Tennessee Titans#	3	6	.333	157	230
Miami Dolphins	5	2	.714	152	115	Los Angeles Chargers###	2	7	.222	140	182
New England Patriots**	11	5	.688	417	348	New York Jets	1	4	.200	73	114
Buffalo Bills	6	3	.667	204	130	Seattle Seahawks	0	1	.000	14	30
Kansas City Chiefs*	6	3	.667	232	193	Jacksonville Jaguars	0	3	.000	40	77
Pittsburgh Steelers	8	8	.500	349	339	Cleveland Browns	0	3	.000	74	98
Baltimore Ravens	2	2	.500	78	62	* One game played whe	en franchi	ise was	in Dallas a	and know	n as
Indianapolis Colts***	3	4	.429	132	178	Texans (Won 20-17)					





- One game played when franchise was in Boston (Lost 51-10) Two game's played when franchise was in Baltimore (Won 27-17, lŏst 21-Ò)
- Six games played when franchise was in Houston and known as Oilers (Won 2, lost 4)
- 12 games played when franchise was in Oakland (Won 4, lost 8); 2 games played when franchise was in Los Angeles (Won 1, lost 1)

###Eight games played when franchise was in San Diego (Won 2, lost 6)

#### 2022 AFC CHAMPIONSHIP GAME

GEHA Field at Arrowhead Stadium; Kansas City, Mo.

Jan. 29, 2023, Attendance: 73,426

KANSAS CITY 23, CINCINNATI 20—Patrick
Mahomes, down three of his key targets and hobbling on an injured ankle himself, snuck through the Cincinnati defense on a key firstdown run, setting up Harrison Butker's 45-yard field goal with 3 seconds remaining. The kick, helped by a 29-yard punt return from rookie Skyy Moore, propelled the Chiefs to their third Super Bowl in four years. The vindicating victory over the Chiefs' fledgling AFC rival, Cincinnati, snapped a three-game losing streak - each by three points - against Joe Burrow and the Bengals, who'd won on the same field in the AFC Championship Game a year earlier. Mahomes passed for 326 yards and two touchdowns, one to Marquez Valdes-Scantling, who led Chiefs receivers with 116 yards. All-Pro tight end Travis Kelce had seven catches for 78 yards and a Pro tight end Iravis Kelce had seven catches for 78 yards and a score. Kansas City got timely and significant plays from its defense, which sacked Burrow five times and intercepted him twice. The resilient Bengals, however, tied the game at 13 in the second half when Burrow ran for a key third-down conversion and then hit Tee Higgins on a 27-yard touchdown. After Mahomes answered with a touchdown drive, Cincinnatic apitalized on the quarterback's fumble and tied the name again 20.20 aided by a speciacular fourth-down and tied the game again, 20-20, aided by a spectacular fourth-down completion from Burrow to Ja'Marr Chase that set up Samaje Perine's touchdown run early in the fourth quarter.

Cincinnati (20) Tee Higgins Tyler Boyd Ja'Marr Chase Jackson Carman Cordell Volson Ted Karras Max Scharping Hakeem Adeniji	Offense WR WR/TE WR/TE LT LG C RG RT	Kansas City (23) Kadarius Toney Jody Fortson Noah Gray Orlando Brown Joe Thuney Creed Humphrey Trey Smith Andrew Wylie
Hayden Hurst Joe Burrow	TE QB	Travis Kelce Patrick Mahomes
Joe Mixon	HB	Isiah Pacheco
Sam Hubbard D.J. Reader	Defense LDE/DE NT/DT	George Karlaftis Derrick Nnadi
B.J. Hill Zachary Carter Troy Hondrickson	DT DT/DE RDF/I B	Chris Jones Frank Clark Nick Bolton
Trey Hendrickson Logan Wilson Germaine Pratt	LB LB/CB	Willie Gay Jaylen Watson
Eli Apple Cam Taylor-Britt	CB CB	L'Jarius Sneed Trent McDuffie
Vonn Bell Jessie Bates	S S	Juan Thornhill Justin Reid

CINCINNATI—K 2 E.McPherson, P 4 D.Chrisman, WR 11 T.Taylor, WR 16 T.Irwin, WR 17 S.Morgan, CB 21 M.Hilton, S 23 D.Hill, S 31 M.Thomas, HB 32 T.Williams, CB 33 T.Flowers, HB 34 S.Perine, CB 42 A.George, LB 44 C.Johnston, LS 48 C.Adomitis, LB 49 J.Bachie, LB 51 M.Bailey, DE 58 J.Ossai, LB 59 A.DavisGaither, C 63 T.Hill, DT 68 J.Tupou, OT 70 D.Smith, TE 84 M.Wilcox, TE 86 D.Asiasi, DE 96

KANSAS CITY—RB 1 J.McKinnon, RB 2 R.Jones, P 5 T.Townsend, S 6 B.Cook, K 7 H.Butker, DE 8 C.Dunlap, WR 9 J.Smith-Schuster, WR 11 M.Valdes-Scantling, S 13 N.Johnson, WR 17 M.Hardman, DB 23 J.Williams, WR 24 S.Moore, DB 26 D.Bush, LS 41 J.Winchester, LB 43 J.Cochrane, FB 45 M.Burton, LB 47 D.Harris, DE 51 M.Danna, LB 54 L.Chenal, DT 66 B.Williams, OL 67 L.Niang, T 70 P.Wanogho, G 73 N.Allegretti, WR 85 M.Kemp, DT 99 K.Saunders.

#### **OFFICIALS**

Referee—Ronald Torbert. Umpire—Ramon George. Down Judge—Kent Payne. Line Judge—Jeff Seeman. Field Judge—Tom Hill. Side Judge—Boris Cheek. Back Judge—Todd Prukop. Replay Official—Roddy Ames.

#### SCORING

Cincinnati	0	6	7	7	_	20
Kansas City	3	10	7	3	_	23
KC — H Butker 43 FG						

KC H.Butker 24 FG E.McPherson 30 FG Cin

KC T.Kelce 14 pass from P.Mahomes (H.Butker kick)

Cin E.McPherson 23 FG

Cin T.Higgins 27 pass from J.Burrow (E.McPherson kick) KC M. Valdes-Scantling 19 pass from P. Mahomes

(H.Butker kick)

S.Perine 2 run (E.McPherson kick) Cin

H.Butker 45 FG

TEAM STATISTICS	CIN	KC
Total First Downs	18	23
By Rushing	6	3
By Passing	11	17
By Penalty	1	3
Third-Down Efficiency	6-14	7-14
Fourth-Down Efficiency	1-1	1-1
Total Net Yards	309	357
Total Offensive Plays	63	66
Average Gain Per Offensive Play	4.9	5.4
Net Yards Rushing	71	42
Total Rushing Plays	17	20
Average Gain Per Rushing Play	4.2	2.1
Net Yards Passing	238	315
Times Thrown - Yards Lost Att. to Pass	5-32	3-11
Pass Att-Comp-Had Int.	41-262	43-29-0
Average Gain Per Pass Play	5.2	6.8
Punts Number and Average	4-49.0	4-37.8
Total Return Yardage (not incl. kickoffs)	5	47
Punt Returns	1-5	3-41
Kickoff Returns	3-56	3-63
Interception Returns	0-0	2-6
Penalties Number and Yards	9-71	4-55
Fumbles Number and Lost	0-0	2-1
Field Goals Made-Attempts	2-2	3-3
Time of Possession	27:09	32:51

### INDIVIDUAL STATISTICS

RUSHING: Cin-J.Burrow 4-30-0, S.Perine 5-22-1, J.Mixon 8-19-0. KC—I.Pacheco 10-26-0, P.Mahomes 3-8-0, M.Hardman 2-7-0, J.McKinnon 4-1-0, R.Jones 1-0-0.

PASSING: Cin—J.Burrow 41-26-270-1-2. KC—P.Mahomes 43-29-

RECEIVING: Cin-T.Higgins 6-83-1. J.Chase 6-75-0, H.Hurst 4-37-0, J.Mixon 3-15-0, S.Perine 3-4-0, T.Boyd 2-40-0, M.Wilcox 1-10-0, T.Irwin 1-6-0. KC—T.Kelce 7-78-1, M.Valdes-Scantling 6-116-1, I.Pacheco 5-59-0, S.Moore 3-13-0, J.McKinnon 2-17-0, M.Hardman 2-10-0, M.Kemp 1-13-0, K.Toney 1-9-0, J.Smith-Schuster 1-7-0,

KICKOFF RETURNS: Cin—T.Williams 2-46-0, T.Irwin 1-8-0, T.Taylor 0-2-0. KC—I.Pacheco 2-45-0, S.Moore 1-18-0.
PUNT RETURNS: Cin—T.Taylor 1-5-0. KC—S.Moore 2-29-0,

K.Toney 1-12-0

PUNTING: Cin—D.Chrisman 4-196-49.0. KC—T.Townsend 4-151-

INTERCEPTIONS: Cin-None, KC-Ja, Watson 1-10-0, J, Williams 1-(-

SACKS: Cin—S.Hubbard 1-2, C.Sample 1-0. KC—C.Jones 2-13, F.Clark 1.5-12, W.Gay 0.5-3.





<b>NFC CHAMPIONSHIP</b>	GAME	RESULTS
Includes NFI Championship Ga	mes (1933	3-69)

		onship Games (1933-69)				
Season	Date	Winner (Share)	Loser (Share)	Score	Site	Attendance
2022 2021	Jan. 29 Jan. 30	Philadelphia (\$69,000)	San Francisco (\$69,000)	31-7 20-17	Philadelphia	69,879 73,202
2021	Jan. 24	L.A. Rams (\$65,000) Tampa Bay (\$59,000)	San Francisco (\$65,000) Green Bay (\$59,000)	31-26	Los Angeles Green Bay	7,772
2019	Jan. 19	San Francisco (\$56,000)	Green Bay (\$56,000)	37-20	Santa Clara	72,211
2018	Jan. 20	L.A. Rams (\$54,000)	New Orleans (\$54,000)	26-23*	New Orleans	73,028
2017	Jan. 21	Philadelphia (\$51,000)	Minnesota (\$51,000)	38-7	Philadelphia	69,596
2016	Jan. 22	Atlanta (\$49,000)	Green Bay (\$49,000)	44-21	Atlanta <sup>*</sup>	71,127
2015	Jan. 24	Carolina (\$46,000)	Arizona (\$46,000)	49-15	Charlotte	74,294
2014	Jan. 18	Seattle (\$44,000)	Green Bay (\$44,000)	28-22*	Seattle	68,538
2013	Jan. 19	Seattle (\$42,000)	San Francisco (\$42,000)	23-17	Seattle	68,454
2012 2011	Jan. 20 Jan. 22	San Francisco (\$40,000)	Atlanta (\$40,000)	28-24 20-17*	Atlanta San Francisco	70,863
2011	Jan. 22 Jan. 23	N.Y. Giants (\$40,000 Green Bay (\$38,000)	San Francisco (\$40,000) Chi. Bears (\$38,000)	21-14	Chicago	69,732 62,377
2009	Jan. 24	New Orleans (\$38,000)	Minnesota (\$38,000)	31-28*	New Orleans	71.276
2008	Jan. 18	Arizona (\$37,500)	Philadelphia (\$37,500)	32-25	Glendale	70,650
2007	Jan. 20	N.Y. Giants (\$37,500)	Green Bay (\$37,500)	23-20*	Green Bay	72,740
2006	Jan. 21	Chi. Bears (\$37,000)	New Orleans (\$37,000)	39-14	Chicago	61,817
2005	Jan. 22	Seattle (\$37,000)	Carolina (\$37,000)	34-14	Seattle	67,837
2004	Jan. 23	Philadelphia (\$36,500)	Atlanta (\$36,500)	27-10	Philadelphia	67,717
2003	Jan. 18	Carolina (\$36,500)	Philadelphia (\$36,500)	14-3	Philadelphia Philadelphia	67,862
2002 2001	Jan. 19 Jan. 27	Tampa Bay (\$35,000) St.L. Rams (\$34,500)	Philadelphia (\$35,000) Philadelphia (\$34,500)	27-10 29-24	Philadelphia St. Louis	66,713 66,502
2000	Jan. 27 Jan. 14	N.Y. Giants (\$34,500)	Philadelphia (\$34,500) Minnesota (\$34,500)	29-24 41-0	East Rutherford	79,310
1999	Jan. 14 Jan. 23	St.L. Rams (\$33,000)	Tampa Bay (\$33,000)	11-6	St. Louis	66,396
1998	Jan. 17	Atlanta (\$32,500)	Minnesota (\$32,500)	30-27*	Minneapolis	64,060
1997	Jan. 11	Green Bay (\$30,000)	San Francisco (\$30,000)	23-10	San Francisco	68,987
1996	Jan. 12	Green Bay (\$29,000)	Carolina (\$29,000)	30-13	Green Bay	60,216
1995	Jan. 14	Dal. Cowboys (\$27,000)	Green Bay (\$27,000)	38-27	Dallas	65,135
1994	Jan. 15	San Francisco (\$26,000)	Dal. Cowboys (\$26,000)	38-28	San Francisco	69,125
1993	Jan. 23	Dal. Cowboys (\$23,500)	San Francisco (\$23,500)	38-21	Dallas San Francisco	64,902
1992 1991	Jan. 17 Jan. 12	Dal. Cowboys (\$18,000) Washington (\$18,000)	San Francisco (\$18,000) Detroit (\$18,000)	30-20 41-10	San Francisco Washington	64,920 55,585
1990	Jan. 20	N.Y. Giants (\$18,000)	San Francisco (\$18,000)	15-13	San Francisco	65,750
1989	Jan. 14	San Francisco (\$18,000)	L.A. Rams (\$18,000)	30-3	San Francisco	65,634
1988	Jan. 8	San Francisco (\$18,000)	Chi. Bears (\$18,000)	28-3	Chicago	66,946
1987	Jan. 17	Washington (\$18,000)	Minnesota (\$18,000)	17-10	Washington	55,212
1986	Jan. 11	N.Y. Giants (\$18,000)	Washington (\$18,000)	17-0	East Rutherford	76,891
1985	Jan. 12	Chi. Bears (\$18,000)	L.A. Rams (\$18,000)	24-0	Chicago	66,030
1984	Jan. 6	San Francisco (\$18,000)	Chi. Bears (\$18,000)	23-0	San Francisco	61,336
1983 1982	Jan. 8 Jan. 22	Washington (\$18,000) Washington (\$18,000)	San Francisco (\$18,000) Dal. Cowboys (\$18,000)	24-21 31-17	Washington Washington	55,363 55,045
1981	Jan. 10	San Francisco (\$9,000)	Dal. Cowboys (\$9,000)	28-27	San Francisco	60,525
1980	Jan. 11	Philadelphia (\$9,000)	Dal. Cowboys (\$9,000)	20-7	Philadelphia	71,522
1979	Jan. 6	L.A. Rams (\$9,000)	Tampa Bay (\$9,000)	9-0	Tampa	72,033
1978	Jan. 7	Dal. Cowboys (\$9,000)	L.A. Rams (\$9,000)	28-0	Los Angeles	71,086
1977	Jan. 1	Dal. Cowboys (\$9,000)	Minnesota (\$9,000)	23-6	Dallas	64,293
1976	Dec. 26	Minnesota (\$8,500)	L.A. Rams (\$5,500)	24-13	Minneapolis	48,379
1975	Jan. 4	Dal. Cowboys (\$8,500)	L.A. Rams (\$5,500)	37-7	Los Angeles	88,919
1974 1973	Dec. 29 Dec. 30	Minnesota (\$8,500) Minnesota (\$8,500)	L.A. Rams (\$5,500) Dal. Cowboys (\$5,500)	14-10 27-10	Minneapolis Dallas	48,444 64,422
1972	Dec. 31	Washington (\$8,500)	Dal. Cowboys (\$5,500)	26-3	Washington	53,129
1971	Jan. 2	Dal. Cowboys (\$8,500)	San Francisco (\$5,500)	14-3	Dallas	63,409
1970	Jan. 3	Dal. Cowboys (\$8,500)	San Francisco (\$5,500)	17-10	San Francisco	59,364
1969	Jan. 4	Minnesota (\$7,930)	Cle. Browns (\$5,118)	27-7	Minneapolis	46,503
1968	Dec. 29	Bal. Colts (\$9,306)	Cle. Browns (\$5,963)	34-0	Cleveland	78,410
1967	Dec. 31	Green Bay (\$7,950)	Dal. Cowboys (\$5,299)	21-17	Green Bay	50,861
1966	Jan. 1	Green Bay (\$9,813)	Dal. Cowboys (\$6,527)	34-27	Dallas Croop Pay	74,152
1965 1964	Jan. 2	Green Bay (\$7,819)	Cle. Browns (\$5,288)	23-12 27-0	Green Bay Cleveland	50,777 70,544
1963	Dec. 27 Dec. 29	Cle. Browns (\$8,052) Chi. Bears (\$5,899)	Bal. Colts (\$5,571) N.Y. Giants (\$4,218)	27-0 14-10	Chicago	79,544 45,801
1962	Dec. 27	Green Bay (\$5,888)	N.Y. Giants (\$4,166)	16-7	New York	64,892
1961	Dec. 31	Green Bay (\$5,195)	N.Y. Giants (\$3,339)	37-0	Green Bay	39,029
1960	Dec. 26	Philadelphia (\$5,116)	Green Bay (\$3,105)	17-13	Philadelphia	67,325
1959	Dec. 27	Bal. Colts (\$4,674)	N.Y. Giants (\$3,083)	31-16	Baltimore	57,545
1958	Dec. 28	Bal. Colts (\$4,718)	N.Y. Giants (\$3,111)	23-17*	New York	64,185
1957	Dec. 29	Detroit (\$4,295)	Cle. Browns (\$2,750)	59-14	Detroit New York	55,263
1956 1955	Dec. 30 Dec. 26	N.Y. Giants (\$3,779) Cle. Browns (\$3,508)	Chi. Bears (\$2,485) L.A. Rams (\$2,316)	47-7 38-14	New York Los Angeles	56,836 85,693
1955	Dec. 26 Dec. 26	Cle. Browns (\$2,478)	Detroit (\$1,585)	56-14 56-10	Cleveland	43,827
1953	Dec. 27	Detroit (\$2,424)	Cle. Browns (\$1,654)	17-16	Detroit	54,577
1952	Dec. 28	Detroit (\$2,274)	Cle. Browns (\$1,712)	17-7	Cleveland	50,934
1951	Dec. 23	L.A. Rams (\$2,108)	Cle. Browns (\$1,483)	24-17	Los Angeles	57,522
			. ,			





Season	Date	Winner (Share)	Loser (Share)	Score	Site	Attendance
1950	Dec. 24	Cle. Browns (\$1,113)	L.A. Rams (\$686)	30-28	Cleveland	29,751
1949	Dec. 18	Philadelphia (\$1,094)	L.A. Rams (\$739)	14-0	Los Angeles	27,980
1948	Dec. 19	Philadelphia (\$1,540)	Chi. Cardinals (\$874)	7-0	Philadeľphia	36,309
1947	Dec. 28	Chi. Cardinals (\$1,132)	Philadelphia (\$754)	28-21	Chicago	30,75
1946	Dec. 15	Chi. Bears (\$1,975)	N.Y. Giants (\$1,295)	24-14	New York	58,34
1945	Dec. 16	Cle. Rams (\$1,469)	Washington (\$902)	15-14	Cleveland	32,17
1944	Dec. 17	Green Bay (\$1,449)	N.Y. Giants (\$814)	14-7	New York	46,01
1943	Dec. 26	Chi. Bears (\$1,146)	Washington (\$765)	41-21	Chicago	34,32
1942	Dec. 13	Washington (\$965)	Chi. Bears (\$637)	14-6	Washington	36,00
1941	Dec. 21	Chi. Bears (\$430)	N.Y. Giants (\$288)	37-9	Chicago	13,34
1940	Dec. 8	Chi. Bears (\$873)	Washington (\$606)	73-0	Washington	36,03
1939	Dec. 10	Green Bay (\$703.97)	N.Y. Giants (\$455.57)	27-0	Milwaukee	32,27
1938	Dec. 11	N.Y. Giants (\$504.45)	Green Bay (\$368.81)	23-17	New York	48,12
1937	Dec. 12	Washington (\$225.90)	Chi. Bears (\$127.78)	28-21	Chicago	15,87
1936	Dec. 13	Green Bay (\$250)	Bos. Redskins (\$180)	21-6	New York	29,54
1935	Dec. 15	Detroit (\$313.35)	N.Y. Giants (\$200.20)	26-7	Detroit	15,00
1934	Dec. 9	N.Y. Giants (\$621)	Chi. Bears (\$414.02)	30-13	New York	35,05
1933	Dec. 17	Chi. Bears (\$210.34)	N.Y. Giants (\$140.22)	23-21	Chicago	26,00
*Overtime	,					

NFC/NFL CHAMPIONSHII	P GAIV	IE COI	/IPOSITE	STAND	INGS
	W	L	Pct.	Pts.	OP
Seattle Seahawks	3	0	1.000	85	53
Baltimore Colts	3	1	.750	88	60
Detroit Lions	4	2	.667	139	141
Green Bay Packers	11	7	.611	313	317
Philadelphia Eagles	7	5	.583	237	174
Washington Commanders*	7	5	.583	222	255
Chicago Bears	8	7	.533	339	280
Arizona Cardinals**	2	2	.500	75	102
Atlanta Falcons	2	2	.500	108	103
Carolina Panthers	2	2	.500	90	82
Dallas Cowboys	8	8	.500	361	319
Tampa Bay Buccaneers	2	2	.500	64	56
Los Angelés Rams***	7	9	.438	209	340
New York Giants	8	11	.421	324	359
Minnesota Vikings	4	6	.400	170	220
Cleveland Browns	4	7	.364	224	253
San Francisco 49ers	6	11	.353	331	340
New Orleans Saints	1	2	.333	68	93
*One game played when t	ranchis	e was ii	n Boston (	1 ost 21-	6).

<sup>\*\*</sup>Two game played when tranchise was in Boston (Lost 21-6).

\*\*Two games played when franchise was in Chicago (Won 28-21, lost 7-0).

### 2022 NFC CHAMPIONSHIP GAME

Lincoln Financial Field; Philadelphia Jan. 29, 2023, Attendance: 69,879

PHILADELPHIA 31, SAN FRANCISCO 7—Philadelphia ran for four touchdowns, two by Miles Sanders, and wreaked havoc in San Francisco's offensive backfield, earning a second Super Bowl berth in a five-year span. The Eagles rushed for 148 yards against the NFC's top rushing defense, which had allowed just 77.7 yards per game during a dominant regular season. Linebacker Haason Reddick forced a Brock Purdy fumble on a first-quarter sack, sidelining the 49ers' sensational rookie – the last pick in the draft who hadn't lost as an NFL starter – with an elbow injury. Purdy's replacement Josh Johnson left with a concussion, forcing Purdy back into the game in the third quarter. But Purdy's elbow prevented him from throwing farther than 10 yards and Philadelphia dominated. The Eagles pulled away in the final two minutes of the first half, when Reddick recovered a Johnson fumble. That play, sandwiched between a 13-yard scoring run by Sanders and Boston Scott's 10yard touchdown romp, gave the Eagles a 21-7 lead at intermission, snuffing out any hopes San Francisco harbored. Inspiring the 49ers against steep odds earlier in the second quarter, midseason pickup Christian McCaffrey broke several tackles to tie the game, 7-7, on a 23-yard run. But Philadelphia allowed only 47 yards and three first downs in the second half to secure a Super Bowl trip to Arizona against former coach Andy Reid.

San Francisco (7)	Offense	Philadelphia (31)
Brandon Aiyuk	WR/TE	Dallas Goedert
Deebo Samuel	WR	DeVonta Smith
Trent Williams	LT	Jordan Mailata
Aaron Banks	LG	Landon Dickerson
Jake Brendel	С	Jason Kelce
Spencer Burford	RG	Isaac Seumalo
Mike McGlinchey	RT	Lane Johnson
George Kittle	TE	Jack Stoll
Kyle Juszczyk	FB/WR	A.J. Brown
Brock Purdy	QB	Jalen Hurts
Christian McCaffrey	RB	Miles Sanders
, and the second second	Defense	
Samson Ebukam	DE/DT	Linval Joseph
Javon Kinlaw	DT	Fletcher Cox
Arik Armstead	DT	Javon Hargrave
Nick Bosa	DE	Josh Šweat
Azeez Al-Shaair	SAM	Haason Reddick
Fred Warner	MIKE	T.J. Edwards
Dre Greenlaw	LB/WILL	Kyzir White
Deommodore Lenoir	СВ	James Bradberry
Charvarius Ward	СВ	Darius Slay
Tashaun Gipson		Marcus Epps
Talanoa Hufanga	S S	C.J. Gardner-Johnson

### SUBSTITUTIONS

SAN FRANCISCO—DB 1 J.Ward, WR 3 R.McCloud, WR 6 D.Gray, K 9 R.Gould, WR 15 J.Jennings, OB 17 J.Johnson, P 18 M.Wishnowsky, CB 22 J.Jenkins, RB 24 J.Mason, CB 26 S.Womack, RB 28 T.Coleman, S 30 G.Odum, DB 33 T.Moore, LB 45 D.Flannigan-Fowles, LS 46 T.Pepper, LB 48 O.Burks, OL 60 D.Brunskill, OL 68 C.McKivitz, DL 75 J.Willis, OL 76 J.Moore, TE 81 T.Kroft, TE 89 C.Woerner, DL 90 K.Givens, DL 92 K.Hyder, DL 94 C.Omenihu, DT 96 T.McGill.

PHILADELPHIA—WR 3 Z.Pascal, K 4 J.Elliott, QB 10 G.Minshew, P 13 B.Kern, RB 14 K.Gainwell, WR 16 C.Walkins, LB 17 N.Dean, WR 18 B.Covey, CB 27 Z.McPhearson, CB 28 J.Jobe, CB 29 A.Maddox, S 32 R.Blankenship, RB 35 B.Scott, S 42 K.Wallace, LS 45 R.Lovato, LB 48 P.Johnson, C/G 51 C.Jurgens, LB 53 C.Elliss, DE 55 B.Graham, T/G 63 J.Driscoll, DT 74 N.Suh, T.77 A.Dillard, TE 81 G.Calcaterra, DT 90 J.Davis, DT 93 M.Williams, DE 98 R.Quinn.

### OFFICIALS

Referee—John Hussey. Umpire—Alan Eck. Down Judge—Dana McKenzie. Line Judge—Tim Podraza. Field Judge—Jabir Walker. Side Judge—Allen Baynes. Back Judge—Terrence Miles. Replay Official—James Nicholson.

#### **SCORING**

San Francisco			0	7	0	0	_	7
Philadelphia			7	14	7	3	_	31
Phi	·_	M.Sanders 6 run	(J.E	lliott ki	ck)			
SF	_	C.McCaffrey 23 r	un (I	R.Goul	d kick)			
Phi	_	M.Sanders 13 ru	n (J.	Elliott I	kick)			





<sup>\*\*\*</sup>One game played when franchise was in Cleveland (Won 15-14), and two games when franchise was in St. Louis (Won 11-6, won 29-24).



Phi	_	B.Scott 10 run (J.Elliott kick)
Phi	_	J.Hurts 1 run (J.Elliott kick)
Phi	_	J.Elliott 31 Field Goal

TEAM STATISTICS	SF	PHI
Total First Downs	11	25
By Rushing	7	12
By Passing	4	6
By Penalty	0	7
Third-Down Efficiency	2-8-25.0%	5-15-33.3%
Fourth-Down Efficiency	0-2-0.0%	3-3-100.0%
Total Net Yards	164	269
Total Offensive Plays	45	70
Average Gain Per Offensive Play	3.6	3.8
Net Yards Rushing	81	148
Total Rushing Plays	24	44
Average Gain Per Rushing Play	3.4	
Net Yards Passing	83	121
Times Thrown - Yards Lost Att. to Pass	3-14	
Pass Att-Comp-Had Int.	18-11-0	
Average Gain Per Pass Play	4	4.7
Punts Number and Average	4-42.0	4-45.0
Total Return Yardage (not incl. kickoffs)	17	0
Punt Returns	2-17	0-0
Kickoff Returns	3-107	1-29
Interception Returns	0-0	0-0
Penalties Number and Yards	11-81	4-34

Fumbles Number and Lost	3-3	0-0
Field Goals Made-Attempts	0-0	1-1
Time of Possession .	22:34	37:26

### INDIVIDUAL STATISTICS

INDIVIDUAL STATISTICS

RUSHING: SF—C.McCaffrey 15-84-1, G.Kittle 1-4-0, J.Johnson 2-2-0, D.Samuel 6-(-9)-0. Phi—K.Gainwell 14-48-0, Sanders 11-42-2, J.Hurts 11-39-1, B.Scott 6-21-1, G.Minshew 2-(-2)-0.

PASSING: SF—J.Johnson 13-7-74-0-0, B.Purdy 4-4-23-0-0, C.McCaffrey 1-0-0-0-0. Phi—J.Hurts 25-15-121-0-0.

RECEIVING: SF—C.McCaffrey 4-22-0, D.Samuel 3-33-0, G.Kittle 3-32-0, B.Aiyuk 1-10-0. Phi—D.Goedert 5-23-0, A.Brown 4-28-0, D.Smith 2-36-0, K.Gainwell 2-26-0, J.Stoll 1-5-0, M.Sanders 1-3-0. KICKOFF RETURNS: SF—D.Samuel 2-65-0, R.McCloud 1-42-0.

Phi-B.Scott 1-29-0.

PUNT RETURNS: SF—R.McCloud 2-17-0. Phi—B.Covey 0-0-0. PUNTIRG: UNION SF—R.McCloud 2-17-0. Phi—B.Kern 4-180-45.0. INTERCEPTIONS: SF—None. Phi—None SACKS: SF—A.Armstead 1-0. Phi—H.Reddick 2-9, J.Hargrave 1-

### AFC DIVISIONAL PLAYOFF GAMES RESULTS

Includes Second-Round Playoff Games (1982), AFC Inter-Divisional Games (1969), and special playoff games to break ties for AFL Division

	ships (1963,		Loose (Choro)	Coore	Cito	Attandanas
Season 2022	Date	Winner (Share)	Loser (Share)	<b>Score</b> 27-10	Site Buffalo	Attendance
2022	Jan. 22	Cincinnati (\$46,500)	Buffalo (\$46,500)			70,733
2021	Jan. 21	Kansas City (\$46,500)	Jacksonville (\$46,500)	27-20	Kansas City	73,220
2021	Jan. 23	Kansas City (\$42,500)	Buffalo (\$42,500)	42-36*	Kansas City	73,242
	Jan. 22	Cincinnati (\$42,500)	Tennessee (\$42,500)	19-16	Nashville	69,242
2020	Jan. 17	Kansas City (\$33,000)	Cle. Browns (\$33,000)	22-17	Kansas City	16,730
	Jan. 16	Buffalo (\$33,000)	Bal. Ravens (\$33,000)	17-3	Buffalo	6,772
2019	Jan. 12	Kansas City (\$31,000)	Hou. Texans (\$31,000)	51-31	Kansas City	73,503
	Jan. 11	Tennessee (\$31,000)	Bal. Ravens (\$31,000)	28-12	Baltimore	71,254
2018	Jan. 13	New England (\$29,000)	L.A. Chargers (\$29,000)	41-28	Foxborough	65,878
	Jan. 12	Kansas City (\$29,000)	Indianapolis (\$29,000)	31-13	Kansas City	76,765
2017	Jan. 14	Jacksonville (\$28,000)	Pittsburgh (\$28,000)	45-42	Pittsburgh	64,524
	Jan. 13	New England (\$28,000)	Tennessee (\$28,000)	35-14	Foxborough	65,878
2016	Jan. 15	Pittsburgh (\$27,000)	Kansas City (\$27,000)	18-16	Kansas City	75,678
	Jan. 14	New England (\$27,000)	Hou. Texans (\$27,000)	34-16	Foxborough	66,829
2015	Jan. 17	Denver (\$25,000)	Pittsburgh (\$25,000)	23-16	Denver	76,956
	Jan. 16	New England (\$25,000)	Kansas City (\$25,000)	27-20	Foxborough	66,829
2014	Jan. 11	Indianapolis (\$24,000)	Denver (\$24,000)	24-13	Denver	76,867
	Jan. 10	New England (\$24,000)	Bal. Ravens (\$24,000)	35-31	Foxborough	68,756
2013	Jan. 12	Denver (\$23,000)	S.D. Chargers (\$23,000)	24-17	Denver	76,969
20.0	Jan. 11	New England (\$23,000)	Indianapolis (\$23,000)	43-22	Foxborough	68,756
2012	Jan. 13	New England (\$22,000)	Hou. Texans (\$22,000)	41-28	Foxborough	68.756
20.2	Jan. 12	Bal. Ravens (\$22,000)	Denver (\$22,000)	38-35*	Denver	76,732
2011	Jan. 15	Bal. Ravens (\$22,000)	Hou. Texans (\$22,000)	20-13	Baltimore	71,547
2011	Jan. 14	New England (\$22,000)	Denver (\$22,000)	45-10	Foxborough	68,756
2010	Jan. 16	N.Y. Jets (\$21,000)	New England (\$21,000)	28-21	Foxborough	68,756
2010	Jan. 15	Pittsburgh (\$21,000)	Bal. Ravens (\$21,000)	31-24	Pittsburgh	64,879
2009	Jan. 17	N.Y. Jets (\$21,000)	S.D. Chargers (\$21,000)	17-14	San Diego	69,498
2007	Jan. 17	Indianapolis (\$21,000)	Bal. Ravens (\$21,000)	20-3	Indianapolis	67.535
2008	Jan. 11	Pittsburgh (\$20,000)	S.D. Chargers (\$20,000)	35-24	Pittsburgh	63,899
2000	Jan. 10	Bal. Ravens (\$20,000)	Tennessee (\$20,000)	13-10	Nashville	69.143
2007	Jan. 10 Jan. 13			28-24		56,950
2007		S.D. Chargers (\$20,000)	Indianapolis (\$20,000)	28-24 31-20	Indianapolis	
2004	Jan. 12	New England (\$20,000)	Jacksonville (\$20,000)	31-20 24-21	Foxborough	68,756
2006	Jan. 14	New England (\$19,000)	S.D. Chargers (\$19,000)		San Diego	68,810
2005	Jan. 13	Indianapolis (\$19,000)	Bal. Ravens (\$19,000)	15-6	Baltimore	71,162
2005	Jan. 15	Pittsburgh (\$19,000)	Indianapolis (\$19,000)	21-18	Indianapolis	57,449
2004	Jan. 14	Denver (\$19,000)	New England (\$19,000)	27-13	Denver	76,238
2004	Jan. 16	New England (\$18,000)	Indianapolis (\$18,000)	20-3	Foxborough	68,756
2002	Jan. 15	Pittsburgh (\$18,000)	N.Y. Jets (\$18,000)	20-17*	Pittsburgh	64,915
2003	Jan. 11	Indianapolis (\$18,000)	Kansas City (\$18,000)	38-31	Kansas City	79,159
	Jan. 10	New England (\$18,000)	Tennessee (\$18,000)	17-14	Foxborough	68,436
2002	Jan. 12	Oak. Raiders (\$17,000)	N.Y. Jets (\$17,000)	30-10	Oakland	62,207
	Jan. 11	Tennessee (\$17,000)	Pittsburgh (\$17,000)	34-31*	Nashville	68,809
2001	Jan. 20	Pittsburgh (\$17,000)	Bal. Ravens (\$17,000)	27-10	Pittsburgh .	63,976
	Jan. 19	New England (\$17,000)	Oak. Raiders (\$17,000)	16-13*	Foxborough	60,292





Season 2000	Date Jan. 7	Winner (Share)	Loser (Share)	Score 24-10	Site Nashville	Attendan 68.5
2000		Bal. Ravens (\$16,000)	Tennessee (\$16,000)	24-10 27-0		
1999	Jan. 6 Jan. 16	Oak. Raiders (\$16,000)	Miami (\$16,000)	27-0 19-16	Oakland	61,9
1999		Tennessee (\$16,000)	Indianapolis (\$16,000)		Indianapolis	57,0
1000	Jan. 15	Jacksonville (\$16,000)	Miami (\$16,000)	62-7	Jacksonville	75,1
1998	Jan. 10	N.Y. Jets (\$15,000)	Jacksonville (\$15,000)	34-24	East Rutherford	78,8
1007	Jan. 9	Denver (\$15,000)	Miami (\$15,000)	38-3	Denver	75,7
1997	Jan. 4	Denver (\$15,000)	Kansas City (\$15,000)	14-10	Kansas City	76,9
100/	Jan. 3	Pittsburgh (\$15,000)	New England (\$15,000)	7-6	Pittsburgh	61,2
1996	Jan. 5	New England (\$14,000)	Pittsburgh (\$14,000)	28-3	Foxborough	60,1
1005	Jan. 4	Jacksonville (\$14,000)	Denver (\$14,000)	30-27	Denver	75,6
1995	Jan. 7	Indianapolis (\$13,000)	Kansas City (\$13,000)	10-7	Kansas City	77,5
1004	Jan. 6	Pittsburgh (\$13,000)	Buffalo (\$13,000)	40-21	Pittsburgh	59,0
1994	Jan. 8	S.D. Chargers (\$12,000)	Miami (\$12,000)	22-21	San Diego	63,3
1000	Jan. 7	Pittsburgh (\$12,000)	Cle. Browns (\$12,000)	29-9	Pittsburgh	58,1
1993	Jan. 16	Kansas City (\$12,000)	Hou. Oilers (\$12,000)	28-20	Houston	64,0
	Jan. 15	Buffalo (\$12,000)	L.A. Raiders (\$12,000)	29-23	Buffalo	61,9
1992	Jan. 10	Miami (\$10,000)	S.D. Chargers (\$10,000)	31-0	Miami	71,2
	Jan. 9	Buffalo (\$10,000)	Pittsburgh (\$10,000)	24-3	Pittsburgh	60,4
1991	Jan. 5	Buffalo (\$10,000)	Kansas City (\$10,000)	37-14	Buffalo	80,1
	Jan. 4	Denver (\$10,000)	Hou. Oilers (\$10,000)	26-24	Denver	75,3
1990	Jan. 13	L.A. Raiders (\$10,000)	Cincinnati (\$10,000)	20-10	Los Angeles	92,0
	Jan. 12	Buffalo (\$10,000)	Miami (\$10,000)	44-34	Buffalo	77,0
1989	Jan. 7	Denver (\$10,000)	Pittsburgh (\$10,000)	24-23	Denver	75,4
	Jan. 6	Cle. Browns (\$10,000)	Buffalo (\$10,000)	34-30	Cleveland	78,9
1988	Jan. 1	Buffalo (\$10,000)	Hou. Oilers (\$10,000)	17-10	Buffalo	79,5
	Dec. 31	Cincinnati (\$10,000)	Seattle (\$10,000)	21-13	Cincinnati	58,5
1987	Jan. 10	Denver (\$10,000)	Hou. Oilers (\$10,000)	34-10	Denver	75,4
	Jan. 9	Cle. Browns (\$10,000)	Indianapolis (\$10,000)	38-21	Cleveland	79,3
1986	Jan. 4	Denver (\$10,000)	New England (\$10,000)	22-17	Denver	75,2
	Jan. 3	Cle. Browns (\$10,000)	N.Y. Jets (\$10,000)	23-20*	Cleveland	79,7
1985	Jan. 5	New England (\$10,000)	L.A. Raiders (\$10,000)	27-20	Los Angeles	87,1
	Jan. 4	Miami (\$10,000)	Cle. Browns (\$10,000)	24-21	Miami	74,6
1984	Dec. 30	Pittsburgh (\$10,000)	Denver (\$10,000)	24-17	Denver	74,9
	Dec. 29	Miami (\$10,000)	Seattle (\$10,000)	31-10	Miami	73,4
1983	Jan. 1	L.A. Raiders (\$10,000)	Pittsburgh (\$10,000)	38-10	Los Angeles	90,3
	Dec. 31	Seattle (\$10,000)	Miami (\$10,000)	27-20	Miami	74,1
1982	Jan. 16	Miami (\$10,000)	S.D. Chargers (\$10,000)	34-13	Miami	71,3
	Jan. 15	N.Y. Jets (\$10,000)	L.A. Raiders (\$10,000)	17-14	Los Angeles	90,0
1981	Jan. 3	Cincinnati (\$5,000)	Buffalo (\$5,000)	28-21	Cincinnati	55,4
	Jan. 2	S.D. Chargers (\$5,000)	Miami (\$5,000)	41-38*	Miami	73,7
1980	Jan. 4	Oak. Raiders (\$5,000)	Cle. Browns (\$5,000)	14-12	Cleveland	78,2
	Jan. 3	S.D. Chargers (\$5,000)	Buffalo (\$5,000)	20-14	San Diego	52,2
1979	Dec. 30	Pittsburgh (\$5,000)	Miami (\$5,000)	34-14	Pittsburgh	50,2
	Dec. 29	Hou. Oilers (\$5,000)	S.D. Chargers (\$5,000)	17-14	San Diego	51,
1978	Dec. 31	Hou. Oilers (\$5,000)	New England (\$5,000)	31-14	Foxborough	60,
.,,,	Dec. 30	Pittsburgh (\$5,000)	Denver (\$5,000)	33-10	Pittsburgh	50,2
1977	Dec. 24	Oak. Raiders (\$5,000)	Bal. Colts (\$5,000)	37-31*	Baltimore	59,9
	Dec. 24	Denver (\$5,000)	Pittsburgh (\$5,000)	34-21	Denver	75,0
1976	Dec. 19	Pittsburgh [\$]	Bal. Colts [\$]	40-14	Baltimore	59,2
1770	Dec. 18	Oak. Raiders [\$]	New England [\$]	24-21	Oakland	53,0
1975	Dec. 28	Oak. Raiders [\$]	Cincinnati [\$]	31-28	Oakland	53,0
1775	Dec. 27	Pittsburgh [\$]	Bal. Colts [\$]	28-10	Pittsburgh	49,
1974	Dec. 22	Pittsburgh [\$]	Buffalo [\$]	32-14	Pittsburgh	49.8
17/4	Dec. 22 Dec. 21	Oak. Raiders [\$]	Miami [\$]	28-26	Oakland	53,0
1973	Dec. 23	Miami [\$]	Cincinnati [\$]	34-16	Miami	78.9
17/3	Dec. 23 Dec. 22	Oak. Raiders [\$]	Pittsburgh [\$]	33-14	Oakland	52,0
1972	Dec. 22 Dec. 24	Miami [\$]	Cle. Browns [\$]	20-14	Miami	78,9
17/2	Dec. 24 Dec. 23	Pittsburgh [\$]	Oak. Raiders [\$]	13-7	Pittsburgh	70,5 50,3
1071	Dec. 26	Bal. Colts [\$]		20-3		70,7
1971	Dec. 25		Cle. Browns [\$]	20-3 27-24*	Cleveland	
1070		Miami [\$]	Kansas City [\$]		Kansas City	50,3
1970	Dec. 27	Oak. Raiders [\$]	Miami [\$]	21-14	Oakland	52,5
10/0	Dec. 26	Bal. Colts [\$]	Cincinnati [\$]	17-0	Baltimore	49,6
1969	Dec. 21	Oak. Raiders [\$]	Hou. Oilers [\$]	56-7	Oakland Now York	53,5
	Dec. 20 Dec. 22	Kansas City [\$]	N.Y. Jets [\$]	13-6	New York Oakland	62,9
		Oak. Raiders [\$]	Kansas City [\$]	41-6	LIAKIANO	516
1968 1963	Dec. 22 Dec. 28	Bos. Patriots [\$]	Buffalo [\$]	26-8	Buffalo	53,6 33.0

\*Overtime \$ Players received 1/14 of annual salary for playoff appearances.





#### 2022 AFC DIVISIONAL PLAYOFF GAMES

Highmark Stadium; Orchard Park, N.Y. Jan. 22, 2023, Attendance: 70,733

CINCINNATI 27, BUFFALO 10—Joe Burrow's two touchdown passes and a swarming Cincinnati defense on a snowcovered field helped the Bengals advance to their second consecutive AFC title game. Poised despite the adverse conditions, Burrow guided the Bengals to touchdowns on each of their first two possesguided the benigats to fudiculowis off each of their first two possessions, hitting Ja'Marr Chase on a 28-yard score and Hayden Hurst on a 15-yard strike to put the Bills in an early 14-0 hole. Buffalo quarterback Josh Allen, who finished 25 of 42 for 264 yards with a rushing touchdown, was held by Cincinnati to three combined points on a pair of red-zone drives in the second half and the Bengals limited the high-octane Bills to a season-low 10 points. Joe Mixon provided 105 rushing yards and a touchdown, preventing Buffalo's defense from getting consistent stops as Cincinnati improved its franchiserecord winning streak to 10 games.

Cincinnati Buffalo 3 0

J.Chase 28 pass from J.Burrow (E.McPherson kick) Cin H.Hurst 15 pass from J.Burrow (E.McPherson kick)

J.Allen 1 run (T.Bass kick) Buf Cin E.McPherson 28 FG

T.Bass 25 FG Buf J.Mixon 1 run (E.McPherson kick) Cin

Cin E.McPherson 20 FG

GEHA Field at Arrowhead Stadium; Kansas City, Mo.

Jan. 21, 2023, Attendance: 73,220

KANSAS CITY 27, JACKSONVILLE 20—Kansas City used timely takeaways, the precision second-half passing of a hobbled Patrick Mahomes and a marathon touchdown drive orchestrated by Chad Henne to outlast the upstart Jaguars and advance to the AFC Championship Game. Jacksonville walked off the cold, snowy field wondering what might have been, especially after Mahomes left with an ankle injury on a third-down incompletion early in the second guarter. But on the Chiefs' ensuing possession, Henne led Kansas City on a 12-play, 98-yard touchdown march, culminating in a 1-yard touchdown pass to Travis Kelce. The score gave the Chiefs a 17-7 lead but, afterward, both teams said the drive was the turning point in the game. Mahomes returned after halftime and went 10 of 15 for 111 yards and a touchdown in the second half, keeping the Jaguars guessing despite his immobility. With just over seven

minutes left in the fourth quarter, Mahomes hit Marquez Valdes-Scantling on a 6-yard touchdown to give Kansas City a 27-17 advantage. Then, a pair of young playmakers on the Chiefs defense made significant contributions on consecutive drives. After Trevor Lawrence methodically led the Jaguars deep into enemy territory, Nick Bolton recovered a Jamal Agnew fumble at the Chiefs' 3-yard line. When Jacksonville got the ball back, rookie Jaylen Watson picked off Lawrence, making a leaping, one-handed grab in front of the Jaguars' sideline to douse Jacksonville's dream of an upset. The Chiefs ended an amazing run by the Jaguars, who entered having won six straight - including the third-largest playoff comeback in NFL history.

Jacksonville 10 10 Kansas City KC T.Kelce 8 pass from P.Mahomes (H.Butker kick)

Jac C.Kirk 10 pass from T.Lawrence (R.Patterson kick) KC

H.Butker 50 FG

KC T.Kelce 1 pass from C.Henne (H.Butker kick)

R.Patterson 41 FG Jac KC - H.Butker 50 FG

T.Etienne 4 run (R.Patterson kick) Jac

 M.Valdes-Scantling 6 pass from P.Mahomes KC

(H.Butker kick) R.Patterson 48 FG Jac

## NFC DIVISIONAL PLAYOFF GAMES RESULTS

Includes Second-Round Playoff Games (1982), NFL Conference Championship Games (1967-69), and special playoff games to break ties for NFL Division or Conference Championships (1941-1943-1947-1950-1952-1958-1965)

Dreak II	es ioi ivel div	rision of Conference Champion		950, 1952, 19	157, 1958, 1965)		1
Season	Date	Winner (Share)	Loser (Share)	Score	Site	Attendance	ĺ
2022	Jan. 22	San Francisco (\$46,500)	Dallas (\$46,500)	19-12	Santa Clara	71,888	ĺ
	Jan. 21	Philadelphia (\$46,500)	N.Y. Giants (\$46,500)	38-7	Philadelphia	69,879	ĺ
2021	Jan. 23	L.A. Rams (\$42,500)	Tampa Bay (\$42,500)	30-27	Tampa	65,597	ĺ
	Jan. 22	San Francisco (\$42,500)	Green Bay (\$42,500)	13-10	Green Bay	79,132	ĺ
2020	Jan. 17	Tampa Bay (\$33,000)	New Orleans (\$33,000)	30-20	New Orleans	3,750	ĺ
	Jan. 16	Green Bay (\$33,000)	L.A. Rams (\$33,000)	32-18	Green Bay	7,439	ĺ
2019	Jan. 12	Green Bay (\$31,000)	Seattle (\$31,000)	28-23	Green Bay	78,998	ĺ
	Jan. 11	San Francisco (\$31,000)	Minnesota (\$31,000)	27-10	Santa Clara	71,649	ĺ
2018	Jan. 13	New Orleans (\$29,000)	Philadelphia (\$29,000)	20-14	New Orleans	73,027	ĺ
	Jan. 12	L.A. Rams (\$29,000)	Dal. Cowboys (\$29,000)	30-22	Los Angeles	77,187	ĺ
2017	Jan. 14	Minnesota (\$28,000)	New Orleans (\$28,000)	29-24	Minneapolis	66,612	ĺ
	Jan. 13	Philadelphia (\$28,000)	Atlanta (\$28,000)	15-10	Philadelphia	69,596	ĺ
2016	Jan. 15	Green Bay (\$27,000)	Dal. Cowboys (\$27,000)	34-31	Dallas	93,396	ĺ
	Jan. 14	Atlanta (\$27,000)	Seattle (\$27,000)	36-20	Seattle	71,155	ĺ
2015	Jan. 17	Carolina (\$25,000)	Seattle (\$25,000)	31-24	Charlotte	74,287	ĺ
	Jan. 16	Arizona (\$25,000)	Green Bay (\$25,000)	26-20*	Glendale	65,089	ĺ
2014	Jan. 11	Green Bay (\$24,000)	Dal. Cowboys (\$24,000)	26-21	Green Bay	79,704	ĺ
	Jan. 10	Seattle (\$24,000)	Carolina (\$24,000)	31-17	Seattle	68,524	ĺ
2013	Jan. 12	San Francisco (\$23,000)	Carolina (\$23,000)	23-10	Charlotte	73,784	ĺ
	Jan. 11	Seattle (\$23,000)	New Orleans (\$23,000)	23-15	Seattle	68,388	ĺ
2012	Jan. 13	Atlanta (\$22,000)	Seattle (\$22,000)	30-28	Atlanta	70,366	ĺ
	Jan. 12	San Francisco (\$22,000)	Green Bay (\$22,000)	45-31	San Francisco	69,732	ĺ
2011	Jan. 15	N.Y. Giants (\$22,000)	Green Bay (\$22,000)	37-20	Green Bay	72,080	ĺ
	Jan. 14	San Francisco (\$22,000)	New Orleans (\$22,000)	36-32	San Francisco	69,732	ĺ
2010	Jan. 16	Chi. Bears (\$21,000)	Seattle (\$21,000)	35-24	Chicago	62,265	ĺ
	Jan. 15	Green Bay (\$21,000)	Atlanta (\$21,000)	48-21	Atlanta	69,210	ĺ
							Ĺ





					·	
Season	Date	Winner (Share)	Loser (Share)	Score	Site	Attendance
2009	Jan. 17	Minnesota (\$21,000)	Dal. Cowboys (\$21,000)	34-3	Minneapolis	63,547
2000	Jan. 16	New Orleans (\$21,000)	Arizona (\$21,000)	45-14	New Orleans	70,149
2008	Jan. 11	Philadelphia (\$20,000)	N.Y. Giants (\$20,000)	23-11	East Rutherford Charlotte	79,193
2007	Jan. 10 Jan. 13	Arizona (\$20,000) N.Y. Giants (\$20,000)	Carolina (\$20,000) Dal. Cowboys (\$20,000)	33-13 21-17	Dallas	73,695 63,660
2007	Jan. 13 Jan. 12	Green Bay (\$20,000)	Seattle (\$20,000)	42-20	Green Bay	72,168
2006	Jan. 14	Chi. Bears (\$19,000)	Seattle (\$19,000)	27-24*	Chicago	62,184
2000	Jan. 13	New Orleans (\$19,000)	Philadelphia (\$19,000)	27-24	New Orleans	70,001
2005	Jan. 15	Carolina (\$19,000)	Chicago (\$19,000)	29-21	Chicago	62,209
	Jan. 14	Seattle (\$19,000)	Washington (\$19,000)	20-10	Seattle	67,551
2004	Jan. 16	Philadelphia (\$18,000)	Minnesota (\$18,000)	27-14	Philadelphia	67,722
	Jan. 15	Atlanta (\$18,000)	St.L. Rams (\$18,000)	47-17	Atlanta	70,709
2003	Jan. 11	Philadelphia (\$18,000)	Green Bay (\$18,000)	20-17*	Philadelphia	67,707
2002	Jan. 10	Carolina (\$18,000)	St.L. Rams (\$18,000)	29-23*	St. Louis	66,165
2002	Jan. 12 Jan. 11	Tampa Bay (\$17,000)	San Francisco (\$17,000)	31-6 20-6	Tampa Philadolphia	65,599 66,452
2001	Jan. 20	Philadelphia (\$17,000) St.L. Rams (\$17,000)	Atlanta (\$17,000) Green Bay (\$17,000)	45-17	Philadelphia St. Louis	66,338
2001	Jan. 19	Philadelphia (\$17,000)	Chi. Bears (\$17,000)	33-19	Chicago	66,944
2000	Jan. 7	N.Y. Giants (\$16,000)	Philadelphia (\$16,000)	20-10	East Rutherford	78,765
2000	Jan. 6	Minnesota (\$16,000)	New Orleans (\$16,000)	34-16	Minneapolis	63,881
1999	Jan. 16	St.L. Rams (\$16,000)	Minnesota (\$16,000)	49-37	St. Louis	66,194
	Jan. 15	Tampa Bay (\$16,000)	Washington (\$16,000)	14-13	Tampa	65,835
1998	Jan. 10	Minnesota (\$15,000)	Arizona (\$15,000)	41-21	Minneapolis	63,760
	Jan. 9	Atlanta (\$15,000)	San Francisco (\$15,000)	20-18	Atlanta	70,262
1997	Jan. 4	Green Bay (\$15,000)	Tampa Bay (\$15,000)	21-7	Green Bay	60,327
	Jan. 3	San Francisco (\$15,000)	Minnesota (\$15,000)	38-22	San Francisco	65,018
1996	Jan. 5	Carolina (\$14,000)	Dal. Cowboys (\$14,000)	26-17	Charlotte	72,808
1005	Jan. 4	Green Bay (\$14,000)	San Francisco (\$14,000)	35-14	Green Bay	60,787
1995	Jan. 7	Dal. Cowboys (\$13,000)	Philadelphia (\$13,000)	30-11	Dallas San Francisco	64,371
1994	Jan. 6 Jan. 8	Green Bay (\$13,000) Dal. Cowboys (\$12,000)	San Francisco (\$13,000) Green Bay (\$12,000)	27-17 35-9	San Francisco Dallas	69,311 64,745
1994	Jan. 7	San Francisco (\$12,000)	Chi. Bears (\$12,000)	44-15	San Francisco	64,745
1993	Jan. 16	Dal. Cowboys (\$12,000)	Green Bay (\$12,000)	27-17	Dallas	64,790
1773	Jan. 15	San Francisco (\$12,000)	N.Y. Giants (\$12,000)	44-3	San Francisco	67,143
1992	Jan. 10	Dal. Cowboys (\$10,000)	Philadelphia (\$10,000)	34-10	Dallas	63,721
	Jan. 9	San Francisco (\$10,000)	Washington (\$10,000)	20-13	San Francisco	64,991
1991	Jan. 5	Detroit (\$10,000)	Dal. Cowboys (\$10,000)	38-6	Detroit	78,290
	Jan. 4	Washington (\$10,000)	Atlanta (\$10,000)	24-7	Washington	55,181
1990	Jan. 13	N.Y. Giants (\$10,000)	Chi. Bears (\$10,000)	31-3	East Rutherford	77,025
4000	Jan. 12	San Francisco (\$10,000)	Washington (\$10,000)	28-10	San Francisco	65,292
1989	Jan. 7	L.A. Rams (\$10,000)	N.Y. Giants (\$10,000)	19-13*	East Rutherford	76,526
1000	Jan. 6	San Francisco (\$10,000)	Minnesota (\$10,000)	41-13	San Francisco	64,918
1988	Jan. 1 Dec. 31	San Francisco (\$10,000) Chi. Bears (\$10,000)	Minnesota (\$10,000) Philadelphia (\$10,000)	34-9 20-12	San Francisco Chicago	61,848 65,534
1987	Jan. 10	Washington (\$10,000)	Chi. Bears (\$10,000)	21-17	Chicago	65,268
1707	Jan. 9	Minnesota (\$10,000)	San Francisco (\$10,000)	36-24	San Francisco	63,008
1986	Jan. 4	N.Y. Giants (\$10,000)	San Francisco (\$10,000)	49-3	East Rutherford	75,691
	Jan. 3	Washington (\$10,000)	Chi. Bears (\$10,000)	27-13	Chicago	65,524
1985	Jan. 5	Chi. Bears (\$10,000)	N.Y. Giants (\$10,000)	21-0	Chicago	65,670
l	Jan. 4	L.A. Rams (\$10,000)	Dal. Cowboys (\$10,000)	20-0	Anaheim	66,581
1984	Dec. 30	Chi. Bears (\$10,000)	Washington (\$10,000)	23-19	Washington	55,431
1000	Dec. 29	San Francisco (\$10,000)	N.Y. Giants (\$10,000)	21-10	San Francisco	60,303
1983	Jan. 1	Washington (\$10,000)	L.A. Rams (\$10,000)	51-7	Washington	54,440
1982	Dec. 31 Jan. 16	San Francisco (\$10,000)	Detroit (\$10,000) Green Bay (\$10,000)	24-23 37-26	San Francisco Dallas	59,979 63.972
1982	Jan. 16 Jan. 15	Dal. Cowboys (\$10,000) Washington (\$10,000)	Minnesota (\$10,000)	37-26 21-7	Washington	54,593
1981	Jan. 13 Jan. 3	San Francisco (\$5,000)	N.Y. Giants (\$5,000)	38-24	San Francisco	58,360
1701	Jan. 2	Dal. Cowboys (\$5,000)	Tampa Bay (\$5,000)	38-0	Dallas	64,848
1980	Jan. 4	Dal. Cowboys (\$5,000)	Atlanta (\$5,000)	30-27	Atlanta	59,793
	Jan. 3	Philadelphia (\$5,000)	Minnesota (\$5,000)	31-16	Philadelphia	70,178
1979	Dec. 30	L.A. Rams (\$5,000)	Dal. Cowboys (\$5,000)	21-19	Dallas	64,792
	Dec. 29	Tampa Bay (\$5,000)	Philadelphia (\$5,000)	24-17	Tampa	71,402
1978	Dec. 31	L.A. Rams (\$5,000)	Minnesota (\$5,000)	34-10	Los Angeles	70,436
	Dec. 30	Dal. Cowboys (\$5,000)	Atlanta (\$5,000)	27-20	Dallas	63,406
1977	Dec. 26	Dal. Cowboys (\$5,000)	Chi. Bears (\$5,000)	37-7	Dallas	63,260
107/	Dec. 26	Minnesota (\$5,000)	L.A. Rams (\$5,000)	14-7	Los Angeles	70,203
1976	Dec. 19	L.A. Rams [\$]	Dal. Cowboys [\$]	14-12	Dallas	63,283
1075	Dec. 18	Minnesota [\$]	Washington [\$]	35-20	Minneapolis	47,466
1975	Dec. 28	Dal. Cowboys [\$]	Minnesota [\$]	17-14	Minneapolis	48,050
1974	Dec. 27 Dec. 22	L.A. Rams [\$] L.A. Rams [\$]	St.L. Cardinals [\$]	35-23 19-10	Los Angeles Los Angeles	73,459
17/4	Dec. 22 Dec. 21	L.A. Rams [\$] Minnesota [\$]	Washington [\$] St.L. Cardinals [\$]	19-10 30-14	Minneapolis	77,925 48,150
1973	Dec. 21 Dec. 23	Dal. Cowboys [\$]	L.A. Rams [\$]	27-16	Dallas	63,272
17/3	Dec. 23 Dec. 22	Minnesota [\$]	Washington [\$]	27-10	Minneapolis	48,040
1972	Dec. 24	Washington [\$]	Green Bay [\$]	16-3	Washington	52,321
	Dec. 23	Dal. Cowboys [\$]	San Francisco [\$]	30-28	San Francisco	59,746
		,				







						1
Season	Date	Winner (Share)	Loser (Share)	Score	Site	Attendance
1971	Dec. 26	San Francisco [\$]	Washington [\$]	24-20	San Francisco	45,327
	Dec. 25	Dal. Cowboys [\$]	Minnesota [\$]	20-12	Minneapolis	47,307
1970	Dec. 27	San Francisco [\$]	Minnesota [\$]	17-14	Minneapolis	45,103
	Dec. 26	Dal. Cowboys [\$]	Detroit [\$]	5-0	Dallas	69,613
1969	Dec. 28	Cle. Browns [\$]	Dal. Cowboys [\$]	38-14	Dallas	69,321
	Dec. 27	Minnesota [\$]	L.A. Rams [\$]	23-20	Minneapolis	47,900
1968	Dec. 22	Bal. Colts [\$]	Minnesota [\$]	24-14	Baltimore	60,238
	Dec. 21	Cle. Browns [\$]	Dal. Cowboys [\$]	31-20	Cleveland	81,497
1967	Dec. 24	Dal. Cowboys [\$]	Cle. Browns [\$]	52-14	Dallas	70,786
	Dec. 23	Green Bay [\$]	L.A. Rams [\$]	28-7	Milwaukee	49,861
1965	Dec. 26	Green Bay [\$]	Bal. Colts [\$]	13-10*	Green Bay	50,484
1958	Dec. 21	N.Y. Giants (#)	Cle. Browns (#)	10-0	New York	61,274
1957	Dec. 22	Detroit (#)	San Francisco (#)	31-27	San Francisco	60,118
1952	Dec. 21	Detroit (#)	L.A. Rams (#)	31-21	Detroit	47,645
1950	Dec. 17	L.A. Rams (#)	Chi. Bears (#)	24-14	Los Angeles	83,501
	Dec. 17	Cle. Browns (#)	N.Y. Giants (#)	8-3	Cleveland	33,054
1947	Dec. 21	Philadelphia (#)	Pittsburgh (#)	21-0	Pittsburgh	35,729
1943	Dec. 19	Washington (¢)	N.Y. Giants (¢)	28-0	New York	42,800
1941	Dec. 14	Chi. Bears (¢)	Green Bay (¢)	33-14	Chicago	43,425
*Overtime	j.		# Plav	ers received 1/12	of annual salary for play	off appearances

\$ Players received 1/14 of annual salary for playoff appearances.

© Players received 1/10 of annual salary for playoff appearances.

#### 2022 NFC DIVISIONAL PLAYOFF GAMES

Levi's Stadium; Santa Clara, Calif.

Levi's Stadium; Sania Ciara, Cain.
Jan. 22, 2023, Attendance: 71,888

SAN FRANCISCO 19, DALLAS COWBOYS 12—
George Kittle's masterful catch spurred the 49ers into Dallas territory en route to their only touchdown and DeMeco Ryans' smothering defense kept the Cowboys out of the end zone in the second half to secure San Francisco's second straight berth in the NFC Championship Game. Improvising and breaking free on a seam route, Kittle maintained his focus to secure a juggling, one-handed catch that broke open a 9-9 game late in the third quarter. The 30-yard pass set up by the timing and vision of rookie quarterback Brock Purdy led to a Christian McCaffrey touchdown run that gave the 49ers a lead they would not relinquish on the path to their 12th consecutive win. San Francisco also interced Dak Prescott on two first-half drives

– converting each takeaway into a field goal – and thwarted the Cowboys' hopes by holding Dallas to just two field goals and three punts after halftime. The last of those punts came deep in their own territory after a key Samson Ebukam sack just before the two-minute warning. Purdy, the final selection in the draft, won a seventh consecutive start to begin his career and became just the third rookie in NFL history to win two playoff starts.

Dal. Cowboys 3 6 0 10 - 19 San Francisco

R.Gould 26 FG SF -

D.Schultz 4 pass from D.Prescott (kick blocked)
R.Gould 47 FG Dal-SF -

SF — R.Gould 50 FG B.Maher 25 FG Dal—

SF -C.McCaffrey 2 run (R.Gould kick)

Dal— B.Maher 43 FG SF — R.Gould 28 FG

Lincoln Financial Field; Philadelphia, Pa.

Jan. 21, 2023, Attendance: 69,879

PHILADELPHIA 38, NEW YORK GIANTS 7— Philadelphia jumped out to a 28-0 halftime lead and never looked back, dispatching its division rival and punching a ticket to the conference title game for the first time since the Eagles won the Super Bowl five years earlier. Jalen Hurts led the Eagles on four touchdown drives over their first five possessions and beat the Giants for a third time during his MVP-caliber season. Using the same formula that guided them to the NFC's No. 1 seed, the Eagles employed a dominating run game, including 112 yards and a touchdown from Kenneth Gainwell, balanced with Hurts' stellar passes to convincingly wear down the Giants. Hurts also ran for a touchdown and threw for two more, one each to DeVonta Smith and Dallas Goedert, complementing a defense that had five sacks and in the first half allowed just three New York first downs. Philadelphia ran for 268 yards and three touchdowns in its bid to return to the Super Bowl.

N.Y. Giants 14 14 0 10 — Philadelphia D.Goedert 16 pass from J.Hurts (J.Elliott kick) Phi D.Smith 9 pass from J.Hurts (J.Elliott kick)

Site

Attendance

B.Scott 3 run (J.Elliott kick) Phi J.Hurts 5 run (J.Elliott kick)

NYG M.Breida 8 run (G.Gano kíck) J.Elliott 30 FG Phi

Score

Phi K.Gainwell 35 run (J.Elliott kick)

ALC M	ILD CAR	D PLATOFF GAINE	3 KESULIS
Season	Date	Winner (Share)	Loser (Share)
2022	Jan. 15	Cincinnati (\$46,500)	Bal. Ravens (\$4
	Jan. 15	Buffalo (\$46.500)	Miami (\$41.500

2022	Jan. 15	Cincinnati (\$46,500)	Bal. Ravens (\$41,500)	24-17	Cincinnati	66,399
	Jan. 15	Buffalo (\$46,500)	Miami (\$41,500)	34-31	Buffalo	70,651
	Jan. 14	Jacksonville (\$46,500)	L.A. Chargers (\$41,500)	31-30	Jacksonville	70,250
2021	Jan. 16	Kansas City (\$42,500)	Pittsburgh (\$37,500)	42-21	Kansas City	73,253
	Jan. 15	Buffalo (\$42,500)	New England (\$37,500)	47-17	Buffalo	69,188
	Jan. 15	Cincinnati (\$42,500)	Las Vegas (\$37,500)	26-19	Cincinnati	66,277
2020	Jan. 10	Cle. Browns (\$30,000)	Pittsburgh (\$33,000)	48-37	Pittsburgh	0
	Jan. 10	Bal. Ravens (\$30,000)	Tennessee (\$33,000)	20-13	Nashville	14,029
	Jan. 9	Buffalo (\$33,000)	Indianapolis (\$30,000)	27-24	Buffalo	6,772
2019	Jan. 4	Tennessee (\$28,000)	New England (\$31,000)	20-13	Foxborough	65,878
	Jan. 4	Hou. Texans (\$31,000)	Buffalo (\$28,000)	22-19*	Houston	71,699
2018	Jan. 6	L.A. Chargers (\$27,000)	Bal. Ravens (\$29,000)	23-17	Baltimore	70,432
	Jan. 5	Indianapolis (\$27,000)	Hou. Texans (\$29,000)	21-7	Houston	71,798
2017	Jan. 7	Jacksonville (\$28,000)	Buffalo (\$26,000)	10-3	Jacksonville	69,442
	Jan. 6	Tennessee (\$26,000)	Kansas City (\$28,000)	22-21	Kansas City	73,319
					,	



Season	Date	Winner (Share)	Loser (Share)	Score	Site	Attendance
2016	Jan. 8	Pittsburgh (\$27,000)	Miami (\$24,000)	30-12	Pittsburgh	62,726
	Jan. 7	Hou. Texans (\$27,000)	Oak. Raiders (\$24,000)	27-14	Houston	71,790
2015	Jan. 9	Pittsburgh (\$23,000)	Cincinnati (\$25,000)	18-16	Cincinnati	63,257
	Jan. 9	Kansas City (\$23,000)	Hou. Texans (\$25,000)	30-0	Houston	71,800
2014	Jan. 4	Indianapolis (\$24,000)	Cincinnati (\$22,000)	26-10	Indianapolis	63,385
2013	Jan. 3	Bal. Ravens (\$22,000)	Pittsburgh (\$24,000)	30-17	Pittsburgh	62,780
	Jan. 5	S.D. Chargers (\$21,000)	Cincinnati (\$23,000)	27-10	Cincinnati	62,277
2012	Jan. 4	Indianapolis (\$23,000)	Kansas City (\$21,000)	45-44	Indianapolis	63,551
	Jan. 6	Bal. Ravens (\$22,000)	Indianapolis (\$20,000)	24-9	Baltimore	71,379
2011	Jan. 5	Hou. Texans (\$22,000)	Cincinnati (\$20,000)	19-13	Houston	71,738
	Jan. 8	Denver (\$22,000)	Pittsburgh (\$20,000)	29-23*	Denver	75,970
	Jan. 7 Jan. 9	Hou. Texans (\$22,000)	Cincinnati (\$20,000)	31-10 30-7	Houston	71,725 72,190
2010	Jan. 8	Bal. Ravens (\$19,000) N.Y. Jets (\$19,000)	Kansas City (\$21,000) Indianapolis (\$21,000)	17-16	Kansas City Indianapolis	65,332
2009	Jan. 10	Bal. Ravens (\$19,000)	New England (\$21,000)	33-14	Foxborough	68,756
	Jan. 9	N.Y. Jets (\$19,000)	Cincinnati (\$21,000)	24-14	Cincinnati	63,686
2008	Jan. 4	Bal. Ravens (\$18,000)	Miami (\$20,000)	27-9	Miami	74,240
	Jan. 3	S.D. Chargers (\$20,000)	Indianapolis (\$18,000)	23-17*	San Diego	68,082
2007	Jan. 6	S.D. Chargers (\$20,000)	Tennessee (\$18,000)	17-6	San Diego	65,640
	Jan. 5	Jacksonville (\$18,000)	Pittsburgh (\$20,000)	31-29	Pittsburgh	63,629
2006	Jan. 7	New England (\$19,000)	N.Y. Jets (\$17,000)	37-16	Foxborough	68,756
2005	Jan. 6	Indianapolis (\$19,000)	Kansas City (\$17,000)	23-8	Indianapolis	57,215
	Jan. 8	Pittsburgh (\$17,000)	Cincinnati (\$19,000)	31-17	Cincinnati	65,870
2004	Jan. 7	New England (\$19,000)	Jacksonville (\$17,000)	28-3	Foxborough	68,756
	Jan. 9	Indianapolis (\$18,000)	Denver (\$15,000)	49-24	Indianapolis	56,609
2003	Jan. 8	N.Y. Jets (\$15,000)	S.D. Chargers (\$18,000)	20-17*	San Diego	67,536
	Jan. 4	Indianapolis (\$18,000)	Denver (\$15,000)	41-10	Indianapolis	56,586
	Jan. 3	Tennessee (\$15,000)	Bal. Ravens (\$18,000)	20-17	Baltimore	69,452
2002	Jan. 5	Pittsburgh (\$17,000)	Cle. Browns (\$12,500)	36-33	Pittsburgh	62,595
	Jan. 4	N.Y. Jets (\$17,000)	Indianapolis (\$12,500)	41-0	East Rutherford	78,524
2001	Jan. 13	Bal. Ravens (\$12,500)	Miami (\$12,500)	20-3	Miami	72,251
	Jan. 12	Oak. Raiders (\$17,000)	N.Y. Jets (\$12,500)	38-24	Oakland	61,503
2000	Dec. 31	Bal. Ravens (12,500)	Denver (\$12,500)	21-3	Baltimore	69,638
	Dec. 30	Miami (\$16,000)	Indianapolis (\$12,500)	23-17*	Miami	73,193
1999	Jan. 9	Miami (\$10,000)	Seattle (\$16,000)	20-17	Seattle	66,170 66,672
1998	Jan. 8 Jan. 3	Tennessee (\$10,000) Jacksonville (\$15,000)	Buffalo (\$10,000) New England (\$10,000)	22-16 25-10	Nashville Jacksonville	71,139
1997	Jan. 2	Miami (\$10,000)	Buffalo (\$10,000)	24-17	Miami	72,698
	Dec. 28	New England (\$15,000)	Miami (\$10,000)	17-3	Foxborough	60,041
1996	Dec. 27	Denver (\$10,000)	Jacksonville (\$10,000)	42-17	Denver	74,481
	Dec. 29	Pittsburgh (\$14,000)	Indianapolis (\$10,000)	42-14	Pittsburgh	58,078
1995	Dec. 28	Jacksonville (\$10,000)	Buffalo (\$10,000)	30-27	Buffalo	70,213
	Dec. 31	Indianapolis (\$7,500)	S.D. Chargers (\$7,500)	35-20	San Diego	61,182
	Dec. 30	Buffalo (\$13,000)	Miami (\$7,500)	37-22	Buffalo	73,103
1994	Jan. 1	Cle. Browns (\$7,500)	New England (\$7,500)	20-13	Cleveland	77,452
	Dec. 31	Miami (\$12,000)	Kansas City (\$7,500)	27-17	Miami	67,487
1993	Jan. 9	L.A. Raiders (\$7,500)	Denver (\$7,500)	42-24	Los Angeles	65,314
	Jan. 8	Kansas City (\$12,000)	Pittsburgh (\$7,500)	27-24*	Kansas City	74,515
1992	Jan. 3	Buffalo (\$6,000)	Hou. Oilers (\$6,000)	41-38*	Buffalo	75,141
	Jan. 2	S.D. Chargers (\$10,000)	Kansas City (\$6,000)	17-0	San Diego	58,278
1991	Dec. 29	Hou. Oilers (\$10,000)	N.Y. Jets (\$6,000)	17-10	Houston	61,485
1990	Dec. 28	Kansas City (\$6,000)	L.A. Raiders (\$6,000)	10-6	Kansas City	75,827
	Jan. 6	Cincinnati (\$10,000)	Hou. Oilers (\$6,000)	41-14	Cincinnati	60,012
1989	Jan. 5	Miami (\$6,000)	Kansas City (\$6,000)	17-16	Miami	67,276
	Dec. 31	Pittsburgh (\$6,000)	Hou. Oilers (\$6,000)	26-23*	Houston	59,406
1988	Dec. 26	Hou. Oilers (\$6,000)	Cle. Browns (\$6,000)	24-23	Cleveland	75,89 <i>6</i>
1987	Jan. 3	Hou. Oilers (\$6,000)	Seattle (\$6,000)	23-20*	Houston	50,519
1986	Dec. 28	N.Y. Jets (\$6,000)	Kansas City (\$6,000)	35-15	East Rutherford	75,210
1985	Dec. 28	New England (\$6,000)	N.Y. Jets (\$6,000)	26-14	East Rutherford	75,945
1984	Dec. 22	Seattle (\$6,000)	L.A. Raiders (\$6,000)	13-7	Seattle	62,049
1983	Dec. 24	Seattle (\$6,000)	Denver (\$6,000)	31-7	Seattle	64,275
1982	Jan. 9	N.Y. Jets (\$6,000)	Cincinnati (\$6,000)	44-17	Cincinnati	57,560
	Jan. 9	S.D. Chargers (\$6,000)	Pittsburgh (\$6,000)	31-28	Pittsburgh	53,546
	Jan. 8	L.A. Raiders (\$6,000)	Cle. Browns (\$6,000)	27-10	Los Angeles	56,555
1001	Jan. 8	Miami (\$6,000)	New England (\$6,000)	28-13	Miami	68,84
1981	Dec. 27	Buffalo (\$3,000)	N.Y. Jets (\$3,000)	31-27	New York	57,050
1980	Dec. 28	Oak. Raiders (\$3,000)	Hou. Oilers (\$3,000)	27-7	Oakland	53,333
1979	Dec. 23	Hou. Oilers (\$3,000)	Denver (\$3,000)	13-7	Houston	48,776
1978	Dec. 24	Hou. Oilers (\$3,000)	Miami (\$3,000)	17-9	Miami	72,445
*Overtime			\		•	,,,,





#### 2022 AFC WILD CARD PLAYOFF GAMES

Paycor Stadium; Cincinnati, Ohio

Jan. 15, 2023, Attendance: 66,399

**CINCINNATI 24, BALTIMORE RAVENS 17** 0 10 7 0 — 17 3 6 6 7 — 24 Bal. Ravens Cincinnati E.McPherson 39 FG (14-54, 6:38) 0 3

 J.Chase 7 pass from J.Burrow (kick failed)
 J.Dobbins 2 pass from T.Huntley (J.Tucker kick)
 J.Tucker 22 FG Bal

 J.Burrow 1 run (J.Burrow-T.Higgins pass)
 D.Robinson 41 pass from T.Huntley (J.Tucker kick)
 S.Hubbard 98 fumble return (E.McPherson kick) Bal Cin

Highmark Stadium; Orchard Park, N.Y. Jan. 15, 2023, Attendance: 70,651

7 0 17 Miami 31 6 14 0 — Buffalo 14 34 D.Knox 6 pass from J.Allen (T.Bass kick) Buf

 J.Cook 12 run (T.Bass kick) Buf T.Bass 33 FG Buf

 J.Sanders 40 FG Mia J.Sanders 48 FGJ.Sanders 37 FG Mia Mia

Mia M.Gesicki 7 pass from S.Thompson (S.Thompson-T.Hill pass)

Buf T.Bass 39 FG

Mia Z.Sieler 5 fumble return (J.Sanders kick) Buf C.Beasley 6 pass from J.Allen (T.Bass kick) Buf G.Davis 23 pass from J.Allen (T.Bass kick)

Mia J.Wilson 1 run (J.Sanders kick) TIAA Bank Field; Jacksonville, Fla. Jan. 14, 2023, Attendance: 70,250

**JACKSONVILLE 31, L.A. CHARGERS 30** 17 10 3 0 — 30 0 7 13 11 — 31 L.A. Chargers Jacksonville

LAC A.Ekeler 13 run (C.Dicker kick) LAC C.Dicker 22 FG

LAC A.Ekeler 6 run (C.Dicker kick)

 G.Everett 9 pass from J.Herbert (C.Dicker kick) LAC LAC C.Dicker 23 FG

Jac

 E.Engram 9 pass from T.Lawrence (R.Patterson kick) M.Jones 6 pass from T.Lawrence (R.Patterson kick) Jac

 C.Dicker 50 FG LAC

 Z.Jones 39 pass from T.Lawrence (pass failed) lac C.Kirk 9 pass from T.Lawrence (T.Lawrence run)
 R.Patterson 36 FG Jac

lac

NFC W	ILD CAR	D PLAYOFF GAMES	RESULTS			
Season	Date	Winner (Share)	Loser (Share)	Score	Site	Attendance
2022	Jan. 16	Dallas (\$41,500)	Tampa Bay (\$46,500)	31-14	Tampa	69.145
2022	Jan. 15	N.Y. Giants (\$41,500)	Minnesota (\$46.500)	31-24	Minneapolis	66,721
	Jan. 14	San Francisco (\$46,500)	Seattle (\$41,500)	41-23	Santa Clara	71,299
2021	Jan. 17	L.A. Rams (\$42,500)	Arizona (\$37,500)	34-11	Los Angeles	70.625
2021	Jan. 16	San Francisco (\$37,500)	Dal. Cowboys (\$42,500)	23-17	Dallas	93,470
	Jan. 16	Tampa Bay (\$42,500)	Philadelphia (\$37,500)	31-15	Tampa	65,077
2020	Jan. 10	New Orleans (\$33,000)	Chi. Bears (\$30,000)	21-9	New Orleans	3.000
2020	Jan. 9	Tampa Bay (\$30,000)	Washington (\$33,000)	31-23	Washington	0
	Jan. 9	L.A. Rams (\$30,000)	Seattle (\$33,000)	30-20	Seattle	0
2019	Jan. 5	Seattle (\$28,000)	Philadelphia (\$31,000)	17-9	Philadelphia	69.796
	Jan. 5	Minnesota (\$28,000)	New Orleans (\$31,000)	26-20*	New Orleans	73,038
2018	Jan. 6	Philadelphia (\$27,000)	Chi. Bears (\$29,000)	16-15	Chicago	62,462
	Jan. 5	Dal. Cowboys (\$29,000)	Seattle (\$27,000)	24-22	Dallas	94,327
2017	Jan. 7	New Orleans (\$28,000)	Carolina (\$26,000)	31-26	New Orleans	73,186
	Jan. 6	Atlanta (\$26,000)	L.A. Rams (\$28,000)	26-13	Los Angeles	74,300
2016	Jan. 8	Green Bay (\$27,000)	N.Y. Giants (\$24,000)	38-13	Green Bay	77,549
	Jan. 7	Seattle (\$27,000)	Detroit (\$24,000)	26-6	Seattle	68,788
2015	Jan. 10	Green Bay (\$23,000)	Washington (\$25,000)	35-18	Washington	81,367
	Jan. 10	Seattle (\$23,000)	Minnesota (\$25,000)	10-9	Minneapolis	52,090
2014	Jan. 4	Dal. Cowboys (\$24,000)	Detroit (\$22,000)	24-20	Dallas	91,410
	Jan. 3	Carolina (\$24,000)	Arizona (\$22,000)	27-16	Charlotte	71,849
2013	Jan. 5	San Francisco (\$21,000)	Green Bay (\$23,000)	23-20	Green Bay	77,525
	Jan. 4	New Orleans (\$21,000)	Philadelphia (\$23,000)	26-24	Philadelphia	69,144
2012	Jan. 6	Seattle (\$20,000)	Washington (\$22,000)	24-14	Washington	84,325
	Jan. 5	Green Bay (\$22,000)	Minnesota (\$20,000)	24-10	Green Bay	71,548
2011	Jan. 8	N.Y. Giants (\$22,000)	Atlanta (\$20,000)	24-2	East Rutherford	79,909
	Jan. 7	New Orleans (\$22,000)	Detroit (\$20,000)	45-28	New Orleans	73,038
2010	Jan. 9	Green Bay (\$19,000)	Philadelphia (\$21,000)	21-16	Philadelphia	69,144
0000	Jan. 8	Seattle (\$21,000)	New Orleans (\$19,000)	41-36	Seattle	66,336
2009	Jan. 10	Arizona (\$21,000)	Green Bay (\$19,000)	51-45*	Glendale	61,926
2000	Jan. 9	Dal. Cowboys (\$21,000)	Philadelphia (\$19,000)	34-14	Dallas	92,951
2008	Jan. 4	Philadelphia (\$18,000)	Minnesota (\$20,000)	26-14	Minneapolis	61,746
2007	Jan. 3	Arizona (\$20,000)	Atlanta (\$18,000)	30-24 24-14	Glendale	62,848
2007	Jan. 6 Jan. 5	N.Y. Giants (\$18,000) Seattle (\$20.000)	Tampa Bay (\$20,000) Washington (\$18,000)	24-14 35-14	Tampa Seattle	65,621 68,297
2006	Jan. 7	Philadelphia (\$19,000)	N.Y. Giants (\$17,000)	23-20	Philadelphia	69,094
2000	Jan. 7 Jan. 6	Seattle (\$19,000)	Dal. Cowboys (\$17,000)	21-20	Seattle	68,058
2005	Jan. 8	Carolina (\$17,000)	N.Y. Giants (\$19,000)	23-0	East Rutherford	79.378
2003	Jan. 7	Washington (\$17,000)	Tampa Bay (\$19,000)	17-10	Tampa	65.514
2004	Jan. 9	Minnesota (\$15,000)	Green Bay (\$18,000)	31-17	Green Bay	71,075
2004	Jan. 8	St.L. Rams (\$15,000)	Seattle (\$18,000)	27-20	Seattle	65.397
	Juli. 0	5 (v 10,000)	σσαιίο (ψ10,000)	-, 20	Journe	55,577





Season	Date	Winner (Share)	Loser (Share)	Score	Site	Attendance
2003	Jan. 4	Green Bay (\$18,000)	Seattle (\$15,000)	33-27*	Green Bay	71,45
	Jan. 3	Carolina (\$18,000)	Dal. Cowboys (\$15,000)	29-10	Charlotte	73,01
2002	Jan. 5	San Francisco (\$17,000)	N.Y. Giants (\$12,500)	39-38	San Francisco	66,318
	Jan. 4	Atlanta (\$12,500)	Green Bay (\$17,000)	27-7	Green Bay	65,358
2001	Jan. 13	Green Bay (\$12,500)	San Francisco (\$12,500)	25-15	Green Bay	59,82
	Jan. 12	Philadelphia (\$17,000)	Tampa Bay (\$12,500)	31-9	Philadelphia	65,84
2000	Dec. 31	Philadelphia (\$12,500)	Tampa Bay (\$12,500)	21-3	Philadelphia	65,813
	Dec. 30	New Orleans (\$16,000)	St.L. Rams (\$12,500)	31-28	New Orleans	64,90
1999	Jan. 9	Minnesota (\$10,000)	Dal. Cowboys (\$10,000)	27-10	Minneapolis	64,05
	Jan. 8	Washington (\$16,000)	Detroit (\$10,000)	27-13	Washington	79,41
1998	Jan. 3	San Francisco (\$10,000)	Green Bay (\$10,000)	30-27	San Francisco	66,50
	Jan. 2	Arizona (\$10,000)	Dal. Cowboys (\$15,000)	20-7	Dallas	62,96
1997	Dec. 28	Tampa Bay (\$10,000)	Detroit (\$10,000)	20-10	Tampa	73,36
	Dec. 27	Minnesota (\$10,000)	N.Y. Giants (\$15,000)	23-22	East Rutherford	77,49
1996	Dec. 29	San Francisco (\$10,000)	Philadelphia (\$10,000)	14-0	San Francisco	56,46
	Dec. 28	Dal. Cowboys (\$14,000)	Minnesota (\$10,000)	40-15	Dallas	64,68
1995	Dec. 31	Green Bay (\$13,000)	Atlanta (\$7,500)	37-20	Green Bay	60,45
	Dec. 30	Philadelphia (\$7,500)	Detroit (\$7,500)	58-37	Philadelphia	66,09
1994	Jan. 1	Chi. Bears (\$7,500)	Minnesota (\$12,000)	35-18	Minnesota	60.34
	Dec. 31	Green Bay (\$7,500)	Detroit (\$7,500)	16-12	Green Bay	58.12
1993	Jan. 9	N.Y. Giants (\$7,500)	Minnesota (\$7,500)	17-10	East Rutherford	75,08
	Jan. 8	Green Bay (\$7,500)	Detroit (\$12,000)	28-24	Detroit	68.47
1992	Jan. 3	Philadelphia (\$6,000)	New Orleans (\$6,000)	36-20	New Orleans	68,89
. , , _	Jan. 2	Washington (\$6,000)	Minnesota (\$10,000)	24-7	Minnesota	57.35
1991	Dec. 29	Dal. Cowboys (\$6,000)	Chi. Bears (\$6,000)	17-13	Chicago	62,59
1771	Dec. 28	Atlanta (\$6,000)	New Orleans (\$10,000)	27-20	New Orleans	68.79
1990	Jan. 6	Chi. Bears (\$10,000)	New Orleans (\$6,000)	16-6	Chicago	60.76
1770	Jan. 5	Washington (\$6,000)	Philadelphia (\$6,000)	20-6	Philadelphia	65.28
1989	Dec. 31	L.A. Rams (\$6,000)	Philadelphia (\$6,000)	21-7	Philadelphia	65,47
1988	Dec. 26	Minnesota (\$6,000)	L.A. Rams (\$6,000)	28-17	Minnesota	61,20
1987	Jan. 3	Minnesota (\$6,000)	New Orleans (\$6,000)	44-10	New Orleans	68.54
1986	Dec. 28	Washington (\$6,000)	L.A. Rams (\$6,000)	19-7	Washington	54,56
1985	Dec. 29	N.Y. Giants (\$6,000)	San Francisco (\$6,000)	17-3	East Rutherford	75.13
1984	Dec. 23	N.Y. Giants (\$6,000)	L.A. Rams (\$6,000)	16-13	Anaheim	67,03
1983	Dec. 26	L.A. Rams (\$6,000)	Dal. Cowboys (\$6,000)	24-17	Dallas	62,11
1982	Jan. 9	Dal. Cowboys (\$6,000)	Tampa Bay (\$6,000)	30-17	Dallas	65.04
1702	Jan. 9	Minnesota (\$6,000)	Atlanta (\$6,000)	30-17	Minnesota	60,56
	Jan. 8	Green Bay (\$6,000)	St. L. Cardinals (\$6,000)	41-16	Green Bay	54.28
	Jan. 8	Washington (\$6,000)	Detroit (\$6,000)	31-7	Washington	55,0 <sup>4</sup>
1981	Dec. 27	N.Y. Giants (\$3,000)	Philadelphia (\$3,000)	27-21	Philadelphia	71,6
1981	Dec. 27 Dec. 28		L.A. Rams (\$3,000)	34-13		63.05
1980 1979	Dec. 28 Dec. 23	Dal. Cowboys (\$3,000)		34-13 27-17	Dallas	
1979 1978	Dec. 23 Dec. 24	Philadelphia (\$3,000)	Chi. Bears (\$3,000)	27-17 14-13	Philadelphia Atlanta	69,39
1978 *Overtime	Dec. 24	Atlanta (\$3,000)	Philadelphia (\$3,000)	14-13	Atlanta	59,40

#### 2022 NFC WILD CARD PLAYOFF GAMES

Raymond James Stadium; Tampa, Fla. Jan. 16, 2023, Attendance: 69,145

 DALLAS COWBOYS 31, TAMPA BAY 14

 Dal. Cowboys
 6
 12
 6
 7
 —
 31

 Tampa Bay
 0
 0
 6
 8
 —
 14

 D. Schultz 22 pass from D. Prescott (kick failed)
 D. Prescott 1 run (kick failed)
 D. Schultz 11 pass from D. Prescott (kick failed) Dal Dal Dal D.Schullz Tri pass from D.Prescott (kick failed)
 M.Gallup 2 pass from D.Prescott (kick failed)
 J.Jones 30 pass from T.Brady (pass failed)
 C.Lamb 18 pass from D.Prescott (B.Maher kick)
 C.Brate 8 pass from T.Brady (T.Brady-M.Evans pass) Dal TB

U.S. Bank Stadium; Minneapolis, Minn.

Dal TB

Jan. 15, 2023, Attendance: 66,721 **NEW YORK GIANTS 31, MINNESOTA 24** 3 7 7 7 7 3 N.Y. Giants 14 Minnesota

K.Cousins 1 run (G.Joseph kick) Min NYG

 S.Barkley 28 run (G.Gano kick)
 I.Hodgins 14 pass from D.Jones (G.Gano kick) NYG NYG G.Gano 25 FG

Min NYG

 K.Osborn 9 pass from K.Cousins (G.Joseph kick)
 D.Bellinger 9 pass from D.Jones (G.Gano kick) Min I.Smith 3 pass from K.Cousins (G.Joseph kick)

Min G.Joseph 38 FG

NYG S.Barkley 2 run (G.Gano kick) Levi's Stadium; Santa Clara, Calif. Jan. 14, 2023, Attendance: 71,299

SAN FRANCISCO 41, SEATTLE 23 Seattle 0 17 0 6 -

23 10 7 18 San Francisco 6 SF R.Gould 34 FG

SF C.McCaffrey 3 pass from B.Purdy (R.Gould kick)

 K.Walker 7 run (J.Myers kick) Sea

R.Gould 33 FG SF D.Metcalf 50 pass from G.Smith (J.Myers kick) Sea

R.Gould 46 FG
J.Myers 56 FG SF

Sea

SF B.Púrdy 1 run (R.Gould kick) SF E.Mitchell 7 pass from B.Purdy

(B.Purdy-G.Kittle pass)

 D.Samuel 74 pass from B.Purdy (R.Gould kick)
 R.Gould 31 FG SF

Sea D.Metcalf 3 pass from G.Smith (pass failed)





#### **SUNDAY NIGHT FOOTBALL SUNDAY NIGHT WON-LOST RECORDS, 1978-2022** AMERICAN FOOTBALL CONFERENCE LAC NE Pit Buf Cin Cle Den KC ١V Mia NYJ Ten Bal Hou Ind Jac Total 18-14 14-10 3-17 2-11 28-24 5-8 23-26 5-6 22-14 20-22 18-22 20-10 32-23 10-13 31-26 12-12 2022 1-1 1-0 0-1 1-0 0-1 3-0 1-2 1-1 0-1 2021 2-0 1-0 0-1 0-1 1-0 2-2 1-1 1-1 0-1 1-1 1-0 2020 0-1 0-1 2-0 0-1 1-0 1-0 1-1 0-1 0-1 2019 1-0 1-0 0-1 1-0 1-2 0-1 1-2 1-2 2018 1-0 0-1 1-0 1-0 1-2 2-1 0-1 0-1 0-2 2017 0-1 0-1 0-1 1-0 1-2 0-1 2-0 3-0 2016 0-3 1-0 0-1 2-1 1-0 1-1 1-0 2015 0-1 3-0 0-1 0-2 2-1 1-0 2014 0-1 0-2 3-0 0-2 0-1 0-1 3-0 3-0 2013 0-1 1-2 0-2 0-1 1-0 0-1 2-0 1-1 2-0 0-2 2012 2-0 0-1 2-0 1-1 0-1 1-2 2011 2-1 0-1 1-0 1-2 2-1 0-20-1 2-1 1-0 2-0 1-0 1-2 2009 1-0 0-1 3-0 0-1 0-1 1-0 1-1 0-1 0-1 0-1 0-1 2008 1-0 2-1 0-22-0 2007 0-1 0-1 0-1 1-0 1-2 1-1 3-0 1-0 0-1 0-1 2006 2-2 3-0 3-0 0-2 0-1 2005 1-1 0-1 0-1 1-0 1-0 0-1 1-0 2-0 0-2 2-0 1-0 2004 2-1 0-1 1-0 0-2 1-1 0-1 1-0 0-1 0-1 2-0 1-2 1-0 2-0 2003 1-1 0-2 1-0 1-0 1-1 1-0 1-0 0 - 12-0 1-0 0-21-0 2002 0-1 0-1 0-2 1-0 0-1 2-0 0-2 2-0 0-1 1-1 2001 1-0 0-1 2-0 0-1 0-1 0-1 2-0 0-2 1-1 1-0 2000 1-1 1-0 1-0 1-1 2-0 0-1 1-0 0-2 0-1 0-1 1999 2-0 0-1 0 - 11-0 1-0 0 - 11-0 2-0 0 - 11-0 0-1 1998 1-0 0-1 0-1 0-1 2-0 0-1 1-0 1-0 1-0 0-1 1-0 1997 1-0 0-1 1-0 1-1 1-0 0-1 2-0 1996 0-1 1-1 0-1 1-1 1-0 1-0 0-1 1-1 1-0 2-0 0-1 1-0 1995 0-1 0-1 0-1 2-1 1-1 1994 0-1 0-1 0-1 2-0 1-0 0-1 0-1 1-0 1-1 1-0 2-1 1993 1-0 0-1 0-1 0-3 0-1 0-2 0-2 1-0 0-1 1-1 0-1 2-1 1992 1-0 2-0 0-1 1-1 2-0 1-0 1-0 0-1 1-0 1-1 0-1 2-0 2-0 1991 0-1 0-2 0-1 0-1 1-1 0-1 1-0 1990 1-0 1-1 0-2 0-2 0-1 1-0 1-2 1-1 1989 1-0 1-0 1-0 1-0 0-1 1988 0-1 0-1 1-0 1-0 1-1 0 - 10 - 10-1 1987 0-1 1-0 2-0 0-1 1986 1985 1-0 0-1 1984 0-1 1-0 1983 1-0 1982 1981 1980 0-1 1979 1-0 0-1 SUNDAY NIGHT FOOTBALL ALL-TIME STANDINGS AMERICAN FOOTBALL CONFERENCE East W Pct. South W Pct. Miami 20 10 0 .667 Tennessee 12 12 0 .500 Buffalo 14 10 0 .583 Indianapolis 23 26 0 .469 New England 32 23 0 .582 Jacksonville 5 6 0 .455 N.Y. Jets 10 13 .435 Houston 5 8 0 .385 0 W Pct. West W Pct. North Baltimore 18 14 0 .563 Kansas City 22 14 0 .611 Pittsburgh 31 26 0 .544 Denver 28 24 0 .538 .154 Cleveland 11 0 Las Vegas 22 0 2 .476 Cincinnati 3 17 .150 L.A. Chargers 0 18 22 0 .450

2023 NFL Record & Fact Book



510



## **SUNDAY NIGHT WON-LOST RECORDS, 1978-2022**

BLATIONIAL	FOOTBALL	CONFEDENCE
NAHUNAI	FUUTBALL	CONFERENCE

NATIO	NATIONAL FOOTBALL CONFERENCE															
	Ari	Atl	Car	Chi	Dal	Det	GB	LAR	Min	NO	NYG	Phi	SF	Sea	TB	Was
Total	11-16-1	11-10	6-10	18-29	38-38	7-13	34-19	15-16	20-22	23-15	23-31-1	28-23	18-19	27-17-1	9-15	19-19-1
2022	0-1			0-1	1-2	1-0	1-3				1-0	2-0	1-1		2-1	0-1
2021				0-2	2-0		3-0	1-1	0-2	1-0			0-2	0-1	1-1	0-1
2020	1-0			0-1	0-2		3-0	1-1	0-1	1-1	0-1	2-1	1-1	2-1	0-1	1-0
2019		1-0		0-2	1-2		1-1	3-0	1-0	1-0		0-2	2-0	0-2		
2018				2-1	2-1	1-0	1-2	0-2	1-2	1-0	0-1	1-1	0-1	2-0		
2017		1-1			2-1	0-1	0-2				1-1	1-1		2-0		1-0
2016	0-1-1		0-1	0-1	3-1	0-1	2-2		1-0		1-1	0-1		2-0-1	0-1	1-0
2015	3-0		1-0		1-2	0-1	1-2		2-0	1-0	1-2	1-2	0-1	0-2		
2014	0-1		0-1	1-1	3-0		1-1			1-1	0-2	1-1	0-2	1-0		
2013		0-1	0-1	1-1	2-2		1-0		0-1	2-0	1-1	2-0	1-1	1-0		0-2
2012		1-0		0-1	1-2	0-2	2-1			1-1	1-1	1-1	2-1	1-0		1-0
2011		1-1		1-1	0-4	0-1	2-0		0-1	2-0	2-1	2-1				
2010				0-1	0-3		2-1	0-1	0-1	1-0	1-2	3-0	0-1	1-0		1-1
2009	2-1	1-0	1-0	0-3	2-1		1-0		0-2		1-2	2-1				0-1
2008			0-1	2-1	3-0		0-1		1-0		2-1	0-2		0-1	1-0	0-2
2007				1-1	3-0		0-1		0-1	1-0	1-2	0-3		0-1		2-0
2006			0-1	2-1	2-1		1-0			1-0	0-2	0-1		1-1		0-1
2005	1-0	0-1		1-0	0-1	0-1	1-0	1-0	0-1	1-0	0-1	0-1	0-1	1-0		1-0
2004				1-0	0-1		1-0	1-0	1-0	0-1	1-0	1-0	0-2		0-1	0-2
2003		1-0	0-1	0-1	0-1		1-0	1-0	1-1	1-1	0-1		0-1	1-0	0-1	0-1
2002	0-1	1-0		0-1	0-1		1-0	1-0	0-2	1-0	1-0			1-0	1-1	1-0
2001	0-1		0-1	1-0	0-1			1-0	0-1	0-2		2-0	2-0	1-1	0-1	1-0
2000	1-1	0-1	1-0	0-2	0-2		1-0	0-1	1-0		2-1	1-0				1-0
1999	0-2	0-1	1-0		0-1	1-0	1-0		0-1	0-1	0-1		0-1	2-0	0-2	2-0
1998	1-0	1-0	0-1	0-2	1-0	1-0			2-0	0-1	0-1	0-1	1-0	0-2	0-1	0-1
1997	1-0	0-1	1-1	1-1	0-1	0-2	1-0	0-1	1-0	1-0	0-0-1	0-1	0-1	1-0	1-0	1-0-1
1996	0-1	0-1	1-0			0-1	1-0	0-1	2-0	0-1	0-2	1-0	1-0	0-1	0-1	1-0
1995	0-1		0-1		1-0		1-1		0-1	1-0	1-0	2-0	1-0	1-0	1-0	0-1
1994	1-1	0-2		1-0		1-1		0-1		1-0	1-0	1-0	1-0	0-1	0-1	0-1
1993	0-1			1-0	1-0	1-0	2-0		1-2	1-0	0-1	1-0	1-0	0-1	1-0	1-0
1992	0-1			0-1			1-0	1-1		1-1	1-1	1-0	1-0	0-1	0-1	0-1
1991	0-1	1-0			1-0	0-1		0-2	1-1	1-1	0-1			1-1	0-1	2-0
1990	0-1	1-0		1-1	0-1	1-1	0-1	0-1	2-0		1-0	0-2	1-0	2-0	1-0	1-0
1989				0-1	1-0			1-0	1-0	0-1				1-0		0-1
1988					0-1			1-0	1-0	0-1	1-0		0-1	1-0		0-1
1987				1-0	0-1			0-1	0-1		1-0		2-0	1-0		0-1
1986					0-1			1-0								
1985					1-0						0-1					
1984					1-0					0-1						
1983					0-1											
1982		1-0											0-1			
1981					1-0			0-1								
1980					1-0											
1979					1-0			0-1								
1978								1-0								

## SUNDAY NIGHT FOOTBALL ALL-TIME STANDINGS

NATIONAL FOOTBALL CONFERENCE

NATIONAL I COLD	ALL COM LIKE	INCL							
East	W	L	T	Pct.	South	W	L	T	Pct.
Philadelphia	28	23	0	.549	New Orleans	23	15	0	.605
Dallas	38	38	0	.500	Atlanta	11	10	0	.524
Washington	19	19	1	.500	Carolina	6	10	0	.375
N.Y. Giants	23	31	1	.427	Tampa Bay	9	15	0	.375
North	W	L	Т	Pct.	West	W	L	Т	Pct.
Green Bay	34	19	0	.642	Seattle	27	17	1	.611
Minnesota	20	22	0	.476	San Francisco	18	19	0	.486
Chicago	18	29	0	.383	L.A. Rams	15	16	0	.484
Detroit	7	13	0	.350	Arizona	11	16	1	.411





#### MONDAY NIGHT FOOTBALL MONDAY NIGHT WON-LOST RECORDS, 1970-2022 AMERICAN FOOTBALL CONFERENCE KC LAC Mia NE NYJ Pit Bal Buf Cin Cle Den Hou Ind ١V Ten 25-25 Total 16-13 20-28 12-26 17-18 32-44-1 5-9 23-21 8-7 30-19 42-31-1 43-43 29-27 22-34 52-25 25-19 2022 1-0 0-1 1-0 0-2 0-2 1-0 0-1 2-0 1-1 1-0 0-1 2021 1-1 0-2 0-1 1-1 1-0 1-0 1-0 2-0 1-0 2020 1-1 2-0 1-0 0-1 0-1 1-0 1-0 0-1 1-1 1-1 1-0 2019 0-1 1-1 0-1 0-1 0-1 1-0 1-0 0-1 0-1 0-2 2-0 0-1 2018 0-2 1-0 1-1 1-1 1-0 1-0 1-0 1-1 2017 1-0 0-1 1-1 0-1 0-1 0-1 0-1 1-0 1-0 0 - 10-2 2016 0-1 0-1 0-1 1-0 0-2 1-0 1-0 1-0 1-0 0-1 2015 1-1 0-1 0-2 0-1 1-0 1-0 0-2 0-2 0-1 1-0 1-0 1-0 2014 1-0 1-0 0-1 0-1 1-1 1-0 0-1 1-0 0-1 0-2 2-0 0-1 2013 1-0 1-0 1-0 1-0 0-1 0-1 0-1 1-0 0-1 0-1 1-0 2012 0-1 0-2 1-0 1-0 0 - 11-1 1-1 1.1 2011 0-1 0-1 0-1 1-1 1-0 1-1 0-2 2-0 1-0 0-1 2010 2-0 0 - 10-1 0 - 21-0 0-1 1-0 1-1 0-1 2-0 1-2 1-0 1-0 2009 1-1 0-1 0-1 1-1 0-1 1-0 0-1 1-1 0-1 1-0 1-0 2008 0-1 0-1 2-1 1-1 1-0 0-1 0-1 0-1 1-0 0-1 1-0 2007 0-3 0-1 1-2 1-0 0-1 1-0 0-1 2-0 2-0 1-1 0-2 2006 0-1 0-1 1-0 2-0 0-1 1-0 0-1 1-0 0-1 2005 1-1 0-1 0-1 1-1 0-2 2-1 1-0 1-1 2004 0-1 0-1 1-0 2-1 1-0 2003 0-1 1-1 1-0 1-0 0-3 0-1 1-1 1-0 1-0 0-1 0-1 2002 1-0 0-2 0-1 2-0 1-1 1-1 0-1 2-1 1-0 2001 2-0 0 - 10-11-0 1-0 0 - 11-0 0-2 1-1 2000 0-1 1-1 2-0 0-2 1-1 0-1 0-1 1-1 2-0 3-0 1-0 1-2 1-2 0-1 2-1 1-0 1999 2-0 0-1 1998 2-1 2-0 0-2 1-2 1-2 1-0 2-1 1997 1-1 2-1 0-1 2-0 0-2 1-2 0-2 1996 1-0 1-0 0-2 2-1 0-2 1995 1-1 0-2 1-1 2-1 1-0 1994 1-1 0-2 1-1 0-1 1-0 1993 2-1 1-0 0-2 0-1 2-0 1-0 2-0 3-0 0-1 1-2 1992 2-0 0-1 0-2 1-0 0-2 1-0 1-0 1991 2-1 0-2 2-1 0-2 1-1 0-1 0-1 1-1 0-1 1990 1-1 1-1 1-1 1-1 0-1 2-0 0-1 0-1 1-0 1-0 1989 1-2 1-0 1-2 1-1 2-0 1-0 0 - 11988 2-0 1-2 0-2 1-1 1-1 1-1 0-1 1-0 1987 1-0 2-1 1-1 2-1 1986 1-0 1-0 1-1 0-1 0-1 1-2 1-0 1-1 0-2 1985 1-0 1-0 1-0 2-0 0 - 10-1 1-0 0-22-1 1984 0-1 1-0 0-1 1-1 0 - 10-1 1983 0-1 0-2 1-0 1-1 1-1 2-0 1-0 1982 0-1 0-1 1-0 1-1 1-0 1-0 1981 0-1 2-1 2-1 0-1 0-1 1980 1-1 1-2 2-0 1979 1-0 0-2 2-0 1-0 0-2 0-2 1-1 2-1 2-0 1978 1-2 1-1 2-1 1-0 1-0 2-1 0-2 1-1 2-0 1977 0-1 0-1 1-0 1-1 0-1 1-0 0-1 1976 0-2 1-1 0-1 2-0 1-0 0-1 0-1 0-1 1975 0-2 1-0 1-1 1-0 2-0 1-0 1-1 0-1 0-1 1-0 0-1 1974 1-0 0-1 0-2 1-0 0-1 2-0 0-1 2-0 0-0-1 1973 1-0 0 - 11-1 2-0 0-1 1-1 1972 1-0 1-0 2-0 1-0 0-1 0-1 0-1 1971 0-1 1.1 2-0 1-0 1-0 1-0 0-1 0-1 0-1 0-1 1-0 0-1 0-1 1970 2-0 1-1 1-0 1-0 1-0 MONDAY NIGHT FOOTBALL ALL-TIME STANDINGS Fast W Τ Pct. South W Т Pct. New England 29 27 Tennessee 25 19 0 .568 Miami 43 43 0 .500 Jacksonville 8 7 0 .533 Buffalo 20 28 23 21 0 523 0 .417 Indianapolis N.Y. Jets 22 34 0 .393 Houston 5 9 0 .357 W W North Pct. West Pct. Т Pittsburgh 52 .675 Kansas City 30 19 .612 Baltimore 16 13 0 .552 Las Vegas 42 31 .574 Cleveland 17 18 0 .486 L.A. Chargers 25 25 0 .500 Cincinnati 12 26 316 Denver 32 .422

**®** 

512

2023 NFL Record & Fact Book



## **MONDAY NIGHT WON-LOST RECORDS, 1970-2022**

ΝΑΤΙΩΝΙΑΙ	FOOTBALL	CONFERENCE

NATIONAL FOOTBALL CONFERENCE																
	Ari	Atl	Car	Chi	Dal	Det	GB	LAR	Min	NO	NYG	Phi	SF	Sea	TB	Was
Total	10-19-1	15-28	10-7	33-42	49-35	16-20-1	37-32-1	31-36	31-35	24-26	25-46-1	37-30	52-29	28-12	14-12	30-45
2022	0-2			1-0	1-0		1-0	0-2	0-1	0-2	0-1	1-1	2-0	1-0	1-0	1-0
2021	0-1			0-2	1-0	0-1	1-0	1-1	1-0	1-1	0-2	0-1	1-0	0-2	1-0	1-0
2020	1-0	0-1		0-2	0-1		1-0	2-0	1-0	1-1	0-2	0-1	0-1	1-0	1-1	
2019				1-0	1-0	0-1	2-0	0-1	0-2	2-0	0-2	1-0	1-1	2-0		0-1
2018		1-0	0-1	1-0	0-1	0-1	1-0	2-0	0-1	2-0	1-1	1-0	0-2	1-1	0-1	0-2
2017	0-1	2-0	1-0	0-1	1-0	2-0	0-1		2-0	0-1	0-1	2-0		0-1	0-1	0-2
2016	1-0	1-0	1-1	1-1	1-0	0-1	1-0	0-1	1-1	0-1	1-1	1-1	1-0	1-0	1-0	0-2
2015	1-0	1-0	1-0	1-0	1-0	1-1	1-0		0-1	0-1	1-1	1-1	1-0	1-0		0-1
2014	1-0	0-1	0-1	1-1	0-1	1-0	1-0	0-1		1-1	0-2	2-0	1-0	1-0		1-1
2013		0-2	1-0	2-0	0-1	0-1	0-1	0-1	0-1	1-1	1-0	1-0	2-0	2-0	1-0	0-2
2012	0-1	1-0	1-0	2-1	0-1	0-1	0-1			1-0	0-1	0-2	2-0	1-0		1-0
2011		0-1		1-1	1-0	1-0	1-0	0-2	0-1	2-0	1-1	0-1	1-0	1-0	1-0	0-1
2010	0-1	0-1		2-0	0-1		0-1		0-2	2-0	1-0	1-0	1-1			0-1
2009	0-1	0-1	0-1	1-0	1-0		1-1		1-1	2-0	1-0	1-0	1-0			0-2
2008	1-0		1-0	1-0	1-0		1-2		1-1	1-1	0-1	1-1	0-1		0-1	0-1
2007	0-1	0-2		0-1	1-0		1-0		1-0	1-1	1-0	0-1	1-1	1-0		1-0
2006	0-1	0-1	1-1	2-0	0-1		0-2	0-1	1-1	1-0	1-1	2-0		2-0	0-1	0-1
2005		3-0	1-0		1-1		0-3	0-1	1-0	0-2	1-0	0-3		1-0		1-0
2004			0-1		2-1		2-1	2-1	0-2			2-1		0-1	0-1	0-1
2003		0-1		0-1	1-0		2-1	2-0			0-2	2-1	1-0		2-1	
2002				0-3			2-0	2-1			0-1	3-0	1-2	0-1	1-1	0-1
2001					1-0	0-1	2-0	2-1	1-1	0-1	0-3	1-0	1-0		1-0	0-2
2000			1-0		1-1		1-1	1-2	1-1					0-1	1-1	1-2
1999	0-1	1-2			1-2		1-2		2-1		1-0		1-2	1-0	1-0	
1998					2-0	1-1	0-3		1-0		0-2	0-1	3-0		1-1	0-1
1997			1-1	1-1	1-2		3-0		0-1			0-2	3-0			1-0
1996		0-1		2-0	2-1	0-2	2-1		0-1			0-2	2-1			
1995	0-1			1-2	3-0	2-0	1-0		0-2		0-1	0-1	2-1			
1994				0-2	2-1	1-0	1-0		2-0	0-2	1-2	2-0	2-1			
1993		0-1		0-1	1-1		0-1		1-0	0-2	1-0	1-1	1-2			1-2
1992		0-2		0-3	2-1	0-1			1-0	1-0	1-0	1-0	2-0	1-0		1-2
1991				2-1	0-1			0-1	0-1	1-0	2-1	2-1	2-1			2-0
1990						0-1		0-3	0-1	1-1	1-1	2-0	3-0	1-0		0-1
1989				1-1				0-2	1-1	1-1	2-1	0-2	3-0	1-0		0-2
1988	0-1			1-2	1-1			1-0	1-0	1-0	1-1	1-0	1-1	1-0		0-2
1987				1-2	2-1			1-2	1-0		0-3		2-0	0-2		1-1
1986	0-1			2-1	2-0	0-1	0-1	1-0			2-1		0-2	2-0		1-1
1985	1-1			1-1	1-1		0-1	2-1			0-1		1-2	0-2		2-1
1984		0-2		0-1	1-1	0-1	0-1	1-1		1-0	0-1		2-0	2-0		1-1
1983	0-0-1	0-1			1-1	2-0	2-1	1-0	0-1	0-1	1-1-1		1-0		0-1	1-2
1982					1-2	0-1	1-0		1-0		0-1				1-0	
1981		1-2		0-2	2-0	1-0		2-0	0-3			1-1		1-0		
1980				1-1	1-1			2-0		0-1	0-1	1-0		0-1	0-1	0-2
1979		1-2			0-2		1-0	1-0	0-1	0-1	0-1	1-1		2-0		1-0
1978		1-0		0-3	1-1			0-2	2-0				0-1			1-1
1977	2-0			1-0	1-1		0-1	1-1	0-1		0-1		0-2			1-1
1976	0-1				1-0			0-2	1-1			0-1	2-0			2-0
1975	0-1	0.4		0-1	1-1	0-1	0-1	1-0	1-0		1-0	0-1				1-0
1974	0-1	0-1		1-0	0-1	1-0	0-1	1-1	1-0	0-1		1-0	0-2			2-0
1973		1-1		0-1	1-1	1-0	1-1	1-0	0-1	0-1	0-1		1-0			1-1
1972	0-1	0-1		1-0	1-0	0-2	1-0	1-0	0-2	0-1	1-0	0-1	0-1			2-0
1971	1-1	1-0		0-1	1-0	0-1-1	0-1-1	0-2	2-0		0-1		0-1			1-0
1970	1-0	0-1		0-1	0-1	2-0	1-1	0-2	1-0		0-1	1-0				0-1

## MONDAY NIGHT FOOTBALL ALL-TIME STANDINGS 'From 1970-71 lie names were not included in winning percentage

				7	ioni 1770-71, ue games	WCI C HOL IIICIL	iucu III WIIIIIII	у регсептаус.
W	L	T	Pct.	South	W	L	T	Pct.
49	35	0	.583	Carolina	10	7	0	.588
37	30	0	.552	Tampa Bay	14	12	0	.538
30	45	0	.400	New Orleans	24	26	0	.480
25	46	1	.354	Atlanta	15	28	0	.349
W	L	T	Pct.	West	W	L	T	Pct.
37	32	*1	.536	Seattle	28	12	0	.700
31	35	0	.470	San Francisco	52	29	0	.642
16	20	*1	.444	L.A. Rams	31	36	0	.463
33	42	0	.440	Arizona	10	19	1	.350
	49 37 30 25 <b>W</b> 37 31 16	49 35 37 30 30 45 25 46 W L 37 32 31 35 16 20	49 35 0 37 30 0 30 45 0 25 46 1 W L T 37 32 *1 31 35 0 16 20 *1	W         L         T         Pct.           49         35         0         .583           37         30         0         .552           30         45         0         .400           25         46         1         .354           W         L         T         Pct.           37         32         *1         .536           31         35         0         .470           16         20         *1         .444	W         L         T         Pct.         South           49         35         0         .583         Carolina           37         30         0         .552         Tampa Bay           30         45         0         .400         New Orleans           25         46         1         .354         Atlanta           W         L         T         Pct.         Seattle           37         32         *1         .536         Seattle           31         35         0         .470         San Francisco           16         20         *1         .444         L.A. Rams	W         L         T         Pct.         South         W           49         35         0         .583         Carolina         10           37         30         0         .552         Tampa Bay         14           30         45         0         .400         New Orleans         24           25         46         1         .354         Atlanta         15           W         L         T         Pct.         West         W           37         32         *1         .536         Seattlle         28           31         35         0         .470         San Francisco         52           16         20         *1         .444         L.A. Rams         31	W         L         T         Pct.         South         W         L           49         35         0         .583         Carolina         10         7           37         30         0         .552         Tampa Bay         14         12           30         45         0         .400         New Orleans         24         26           25         46         1         .354         Atlanta         15         28           W         L         T         Pct.         West         W         L           37         32         *1         .536         Seattle         28         12           31         35         0         .470         San Francisco         52         29           16         20         *1         .444         L.A. Rams         31         36	W         L         T         Pct.         South         W         L         T           49         35         0         .583         Carolina         10         7         0           37         30         0         .552         Tampa Bay         14         12         0           30         45         0         .400         New Orleans         24         26         0           25         46         1         .354         Atlanta         15         28         0           W         L         T         Pct.         West         W         L         T           37         32         *1         .536         Seattle         28         12         0           31         35         0         .470         San Francisco         52         29         0           16         20         *1         .444         L.A. Rams         31         36         0

2023 NFL Record & Fact Book





## **MONDAY NIGHT RECORDS**

Compiled by Elias Sports Bureau

\*NFL record; Does not include games rescheduled to Monday

#### SCORING

#### **TOUCHDOWNS**

Most Touchdowns, Career

- 36 Jerry Rice, San Francisco, 1985-2000; Oak. Raiders, 2001-04; Seattle, 2004
- Emmitt Smith, Dal. Cowboys, 1990-2002; Arizona 2003-04
- Terrell Owens, San Francisco, 1996-2003;

Philadelphia, 2004-05; Dal. Cowboys, 2006-08; Buffalo, 2009; Cincinnati, 2010

#### Most Touchdowns, Game

4 Ron Johnson, N.Y. Giants at Philadelphia, Oct. 2, 1972

Earl Campbell, Hou. Oilers vs. Miami, Nov. 20, 1978 Marcus Allen, L.A. Raiders vs. S.D. Chargers, Sept. 24, 1984

Eric Dickerson, Indianapolis vs. Denver, Oct. 31, 1988

Emmitt Smith, Dal. Cowboys at N.Y. Giants, Sept. 4, 1995 Marshall Faulk, St.L. Rams at Tampa Bay, Dec. 18, 2000

Aaron Jones, Green Bay vs. Detroit, Sept. 20, 2021 Travis Kelce, Kansas City vs. Las Vegas, Oct. 10, 2022

#### FIELD GOALS

Most Field Goals, Career

- 52 Adam Vinatieri, New England, 1996-2005;
- Indianapolis, 2006-19
  51 Gary Anderson, Pittsburgh, 1982-94; Philadelphia, 1995-96; San Francisco, 1997; Minnesota, 1998-2002; Tennessee, 2003-04
- 50 Jason Elam, Denver, 1993-2007; Atlanta, 2008-09 Most Field Goals, Game
  - Chris Boniol, Dal. Cowboys vs. Green Bay, Nov. 18, 1996\* Billy Cundiff, Dal. Cowboys at N.Y. Giants, Sept. 15, 2003 (OT)\*
  - Dan Bailey, Dal. Cowboys vs. Washington, Sept. 26, 2011 Justin Tucker, Bal. Ravens at Detroit, December 16, 2013
  - Tim Mazzetti, Atlanta vs. L.A. Rams, Oct. 30, 1978 Roger Ruzek, Dal. Cowboys at L.A. Rams, Dec. 21, 1987 Rich Karlis, Minnesota vs. Cincinnati, Dec. 25, 1989 Nick Lowery, Kansas City vs. Denver, Sept. 20, 1993 Chris Jacke, Green Bay vs. San Francisco, Oct. 14, 1996 (OT)

Richie Cunningham, Dal. Cowboys vs. Philadelphia, Sept. 15, 1997

Phil Dawson, Cle. Browns vs. Buffalo, Nov. 17, 2008 Nick Folk, N.Y. Jets vs. Minnesota, Oct. 11, 2010 Nate Kaeding, S.D. Chargers at Oak. Raiders, Sept. 10, 2012 Ryan Succop, Tennessee vs. Indianapolis, Oct. 16, 2017

Harrison Butker, Kansas City vs. Denver, Oct. 30, 2017

#### RUSHING

## YARDS GAINED

Most Yards Gained, Career

2,434 Emmitt Smith, Dal. Cowboys, 1990-2002; Arizona, 2003-04

Matt Prater, Detroit at Green Bay, Oct. 14, 2019

- 1,897 Tony Dorsett, Dal. Cowboys, 1977-87; Denver, 1988 1,769 Thurman Thomas, Buffalo, 1988-99; Miami, 2000

Most Yards Gained, Game

- 221 Bo Jackson, L.A. Raiders at Seattle, Nov. 30, 1987 216 Ricky Williams, Miami vs. Chi. Bears, Dec. 9, 2002
- 214 Thurman Thomas, Buffalo at N.Y. Jets, Sept. 24, 1990

Longest Run From Scrimmage, Game (all TDs)

- 99 Tony Dorsett, Dal. Cowboys at Minnesota, Jan. 3, 1983\*
- 97 Lamar Miller, Hou. Texans vs. Tennessee, Nov. 26, 201
- 94 Chris Johnson, Tennessee vs. N.Y. Jets, Dec. 17, 2012

## **TOUCHDOWNS**

Most Rushing Touchdowns, Career

23 Emmitt Smith, Dal. Cowboys, 1990-2002; Arizona, 2003-04

- 17 Marcus Allen, L.A. Raiders, 1982-92; Kansas City, 1993-97
- Eric Dickerson, L.A. Rams, 1983-87; Indianapolis, 1987-91; L.A. Raiders, 1992; Atlanta, 1993

Most Rushing Touchdowns, Game

4 Earl Campbell, Hou. Oilers vs. Miami, Nov. 20, 1978 Eric Dickerson, Indianapolis vs. Denver, Oct. 31, 1988 Emmitt Smith, Dal. Cowboys at N.Y. Giants, Sept. 4, 1995

## **PASSING**

#### YARDS GAINED

Most Yards Gained, Career

- 9,654 Dan Marino, Miami, 1983-99 9,068 Brett Favre, Atlanta, 1991; Green Bay, 1992-2007; N.Y. Jets, 2008; Minnesota, 2009-10
- 8,193 Drew Brees, S.D. Chargers, 2001-05; New Orleans, 2006-20

#### Most Yards Gained, Game

- 517 Tom Brady, New England vs. Miami, Sept. 12, 2011
- 478 Patrick Mahomes, Kansas City at L.A. Rams, Nov. 19, 2018
- 458 Joe Montana, San Francisco at L.A. Rams, Dec. 11, 1989 Longest Pass Play
  - 99 Brett Favre to Robert Brooks, Green Bay at Chi. Bears, Sept. 11, 1995 (TD)\*
    - Tom Brady to Wes Welker, New England vs. Miami, Sept. 12. 2011\*
    - Bernie Kosar to Webster Slaughter, Cle. Browns vs. Chi. Bears, Oct. 23, 1989 (TD)
    - Joe Montana to John Taylor, San Francisco at L.A. Rams, Dec. 11, 1989 (TD)

#### **TOUCHDOWNS**

## Most Touchdown Passes, Career

- 74 Dan Marino, Miami, 1983-99
- 69 Brett Favre, Atlanta, 1991; Green Bay, 1992-2007; N.Y. Jets, 2008; Minnesota, 2009-10
- 58 Drew Brees, S.D. Chargers, 2001-05; New Orleans, 2006-20

### Most Touchdown Passes, Game

- 6 Patrick Mahomes, Kansas City at L.A. Rams, Nov. 19, 2018
- 5 Dave Krieg, Seattle vs. L.A. Raiders, Nov. 28, 1988 Jim Kelly, Buffalo vs. Cincinnati, Oct. 21, 1991 Vinny Testaverde, N.Y. Jets vs. Miami, Oct. 23, 2000 (OT) Ben Roethlisberger, Pittsburgh vs. Bal. Ravens, Nov. 5, 2007

Drew Brees, New Orleans vs. New England, Nov. 30, 2009

Aaron Rodgers, Green Bay vs. Kansas City, Sept. 28, 2015

Lamar Jackson, Bal. Ravens at L.A. Rams, Nov. 25, 2019

## RECEIVING

## PASS RECEPTIONS

## Most Pass Receptions, Career

- 254 Jerry Rice, San Francisco, 1985-2000; Oak. Raiders, 2001-04; Seattle, 2004
- 124 Andre Reed, Buffalo, 1985-99; Washington, 2000
- 123 Cris Carter, Philadelphia, 1987-89; Minnesota, 1990-2001; Miami, 2002

#### Most Pass Receptions, Game

- 14 Herman Moore, Detroit vs. Chi. Bears, Dec. 4, 1995 Jerry Rice, San Francisco vs. Minnesota, Dec. 18, 1995 Cooper Kupp, L.A. Rams at San Francisco, Oct. 3, 2022
- 13 Andre Reed, Buffalo vs. Denver, Sept. 18, 1989 Terrell Owens, San Francisco vs. Philadelphia,

Nov. 25, 2002

Darren McFadden, Oak, Raiders vs. S.D. Chargers. Sept. 10, 2012

Jason Witten, Dal. Cowboys vs. Chi. Bears, Oct. 1, 2012 Larry Fitzgerald, Arizona vs. Dal. Cowboys, Sept. 25, 2017 Davante Adams, Green Bay at Minnesota,

Dec. 23, 2019

Cooper Kupp, L.A. Rams at Arizona, Dec. 13, 2021





## **MONDAY NIGHT RECORDS**

#### YARDS GAINED

Most Yards Gained, Career

4,029 Jerry Rice, San Francisco, 1985-2000;

Oak. Raiders, 2001-04; Seattle, 2004
1,783 Andre Reed, Buffalo, 1985-99; Washington, 2000

Terrell Owens, San Francisco, 1996-2003; Philadelphia, 2004-05; Dal. Cowboys, 2006-08;

Buffalo, 2009; Cincinnati, 2010

Most Yards Gained, Game
289 Jerry Rice, San Francisco vs. Minnesota, Dec. 18, 1995

John Taylor, San Francisco at L.A. Rams, Dec. 11, 1989

Wes Chandler, S.D. Chargers vs. Cincinnati, Dec. 20, 1982

#### **TOUCHDOWNS**

Most Receiving Touchdowns, Career

34 Jerry Rice, San Francisco, 1985-2000; Oak. Raiders, 2001-04; Seattle, 2004

20 Terrell Owens, San Francisco, 1996-2003; Philadelphia, 2004-05; Dal. Cowboys, 2006-08;

Buffalo, 2009; Cincinnati, 2010 18 Randy Moss, Minnesota, 1998-2004; Oak. Raiders, 2005-06; New England, 2007-10; Minnesota, 2010; Tennessee, 2010;

#### San Francisco, 2012 Most Receiving Touchdowns, Game

Travis Kelce, Kansas City vs. Las Vegas, Oct. 10, 2022 Ron Johnson, N.Y. Giants at Philadelphia, Oct. 2, 1972 Wesley Walker, N.Y. Jets at Detroit, Dec. 6, 1982 Steve Largent, Seattle at San Diego, Oct. 29, 1984 Mark Clayton, Miami vs. Dal. Cowboys, Dec. 17, 1984 Jerry Rice, San Francisco vs. Chi. Bears, Dec. 14, 1987 Jerry Rice, San Francisco vs. Minnesota,

Dec. 18, 1995

Lamar Thomas, Miami vs. Denver, Dec. 21, 1998 Ed McCaffrey, Denver vs. Miami, Sept. 13, 1999 Randy Moss, Minnesota vs. N.Y. Giants, Nov. 19, 2001

Isaac Bruce, St.L. Rams at New Orleans, Dec. 17, 2001

Terrell Owens, Philadelphia at Dal. Cowboys, Nov. 15, 2004 Drew Bennett, Tennessee vs. Kansas City, Dec. 13, 2004

Marvin Harrison, Indianapolis vs. Cincinnati,

Dec. 18, 2006 Randall Cobb, Green Bay vs. Kansas City,

Sept. 28, 2015 Dwayne Allen, Indianapolis vs. N.Y. Jets, Dec. 5, 2016 Taylor Gabriel, Chi. Bears at Washington,

Sept. 23, 2019 Robert Tonyan, Green Bay vs. Atlanta, Oct. 5, 2020 Stefon Diggs, Buffalo at New England, Dec. 28, 2020 Aaron Jones, Green Bay vs. Detroit, Sept. 20, 2021 Stefon Diggs, Buffalo vs. Tennessee, Sept. 19, 2022

#### YARDS FROM SCRIMMAGE

Most Scrimmage Yards, Career

4,116 Jerry Rice, San Francisco, 1985-2000; Oak. Raiders, 2001-04; Seattle, 2004
2,836 Emmitt Smith, Dal. Cowboys, 1990-2002; Arizona, 2003-04

2,567 Tony Dorsett, Dal. Cowboys, 1977-87; Denver, 1988

#### **INTERCEPTIONS BY**

Most Interceptions, Career

11 Everson Walls, Dal. Cowboys, 1981-89; N.Y. Giants, 1990-92; Cle. Browns, 1992-93

Merton Hanks, San Francisco, 1991-98; Seattle, 1999

Emmitt Thomas, Kansas City, 1966-78 Darren Sharper, Green Bay, 1997-2004; Minnesota, 2005-08; New Orleans, 2009-10

Most Interceptions, Game

4 Dick Anderson, Miami vs. Pittsburgh, Dec. 3, 1973\*

3 Johnny Robinson, Kansas City at Bal. Colts, Sept. 28, 1970

Charlie Babb, Miami vs. Oak. Raiders, Sept. 22, 1975 Charles Phillips, Oak. Raiders vs. Denver, Dec. 8, 1975 Mark Murphy, Washington at S.D. Chargers,

Oct. 31, 1983

Ken Easley, Seattle at S.D. Chargers, Oct. 29, 1984 Dwayne Harper, S.D. Chargers vs. Oak. Raiders, Nov. 27, 1995

Marcus Coleman, N.Y. Jets vs. Miami, Oct. 23, 2000 (OT)

Keith Bulluck, Tennessee vs. New Orleans, Sept. 24, 2007

Longest Interception Return (all TDs)

102 Eddie Anderson, L.A. Raiders at Miami,

Dec. 14, 1992

101 Lito Sheppard, Philadelphia at Dal. Cowboys, Nov. 15, 2004

100 Darrelle Revis, N.Y. Jets vs. Miami, Oct. 17, 2011

#### SACKS

Most Sacks, Career

24.5 Bruce Smith, Buffalo, 1985-99; Washington, 2000-03

20.0 Richard Dent, Chi. Bears, 1983-93, 1995; San Francisco, 1994; Indianapolis, 1996; Philadelphia, 1997

18.0 Kevin Greene, L.A. Rams, 1985-92; Pittsburgh, 1993-95; Carolina, 1996, 1998-99; San Francisco, 1997

#### **PUNTING**

Highest Punt Average, Career (Minimum: 25 Punts)

48.03 Shane Lechler, Oak. Raiders, 2000-12; Hou. Texans, 2013-17

Sam Martin, Detroit, 2013-19; Denver 2020-21; Buffalo, 2022

47.05 Mike Scifres, S.D. Chargers, 2003-15

Longest Punt

90 Rodney Williams, N.Y. Giants at Denver,

Sept. 10, 2001

Bryan Barker, Jacksonville vs. N.Y. Jets, Oct. 11, 1999

77 Shane Lechler, Oak. Raiders vs. Denver, Sept. 12, 2011

## **PUNT RETURNS**

Longest Punt Return

99 Dwayne Harris, Oak. Raiders vs. Denver, Dec. 24, 2018 (TD)

John Taylor, San Francisco vs. Washington,

Nov. 21, 1988 (TD) Dennis McKinnon, Chi. Bears vs. N.Y. Giants, Sept. 14, 1987 (TD)

Dexter McCluster, Kansas City vs. S.D. Chargers, Sept. 13, 2010 (TD)

#### **KICKOFF RETURNS**

Longest Kickoff Return (all TDs)

105 Terry Fair, Detroit vs. Tampa Bay, Sept. 28, 1998 104 Allen Rossum, San Francisco vs. Arizona,

Nov. 10, 2008

Cordarrelle Patterson, Chi. Bears vs. Minnesota, Nov. 16, 2020

103 Terrence McGee, Buffalo vs. Dal. Cowboys, Oct. 8, 2007 Brandon Tate, New England at Miami, Oct. 4, 2010 David Reed, Bal. Ravens at Hou. Texans, Dec. 13, 2010

#### **FUMBLES**

Longest Fumble Return (all TDs)

99 Don Griffin, San Francisco vs. Chi. Bears, Dec. 23, 1991

Joe Lavender, Philadelphia vs. Dal. Cowboys, Sept. 23, 1974

93 Adam Archuleta, St.L. Rams vs. Tampa Bay, Oct. 18, 2004 (TD)





Site

#### **NFL INTERNATIONAL GAMES (104)**

**REGULAR-SEASON GAMES (45)** Date Oct. 2, 2005 Oct. 28, 2007 Oct. 26, 2008 Dec. 7, 2008 Oct. 25, 2009 Dec. 3, 2009 Oct. 31, 2010 Nov. 7, 2010 Oct. 23, 2011 Oct. 30, 2011 Oct. 28, 2012 Oct. 28, 2012 Dec. 16, 2012 Sept. 29, 2013 Oct. 27, 2013 Dec. 1, 2013 Sept. 28, 2014 Oct. 42, 2015 Oct. 26, 2014 Nov. 9, 2014 Oct. 4, 2015 Oct. 2, 2016 Oct. 23, 2016 Oct. 23, 2016 Oct. 30, 2016 Nov. 1, 2015 Oct. 22, 2016 Nov. 21, 2016 Sept. 24, 2017 Oct. 1, 2017 Oct. 22, 2017 Oct. 29, 2017 Oct. 29, 2017 Nov. 19, 2017 Oct. 14, 2018 Oct. 21, 2018 Oct. 28, 2018 Oct. 6, 2019 Oct. 13, 2019 Oct. 27, 2019 Nov. 3, 2019 Nov. 18, 2019 Oct. 10, 2021 Oct. 10, 2021 Oct. 17, 2021 Oct. 2, 2022 Oct. 9, 2022 Oct. 30, 2022 Nov. 13, 2022 Nov. 21, 2022

Mexico City, Mexico London, England London, England Toronto, Canada London, England Toronto, Canada London, England Toronto, Canada London, England Toronto, Canada London, England Toronto, Canada London, England London, England Toronto, Canada London, England London, England London, England London, England London, England London, England London, England London, England London, England Mexico City, Mexico London, England London, England London, England London, England Mexico City, Mexico London, England London, England London, England London, England London, England London, England London, England London, England Mexico City, Mexico London, England London, England London, England London, England London, England Munich, Germany Mexico City, Mexico

Stadium Estadio Azteca Wembley Stadium Wembley Stadium Rogers Centre Wembley Stadium Rogers Centre Wembley Stadium Rogers Centre Wembley Stadium Rogers Centre Wembley Stadium Rogers Centre Rogers Čentre Wembley Stadium Wembley Stadium Rogers Čentre Wembley Stadium Wembley Stadium Wembley Stadium Wembley Stadium Wembley Stadium Wembley Stadium Twickenham Stadium Wembley Stadium Wembley Stadium Estadio Azteca Wembley Stadium Wembley Stadium Twickenham Stadium Twickenham Stadium Estadio Azteca Wembley Stadium Wembley Stadium Wembley Stadium Tottenham Hotspur Stad. Tottenham Hotspur Stad.
Wembley Stadium
Wembley Stadium
Estadio Azteca
Tottenham Hotspur Stad. Tottenham Hotspur Stad. Tottenham Hotspur Stad. Tottenham Hotspur Stad. Wembley Stadium Allianz Arena Estadio Azteca

Teams

Teams
Arizona 31, San Francisco 14
New York Giants 13, Miami 10
New Orleans 37, San Diego Chargers 32
Miami 16, Buffalo 3
New England 35, Tampa Bay 7
New York Jets 19, Buffalo 13
San Francisco 24, Denver 16
Chicago Bears 22, Buffalo 19
Chicago Bears 22, Buffalo 19
Chicago Bears 24, Tampa Bay 18
Buffalo 23, Washington 0
New England 45, St. Louis Rams 7
Seattle 50, Buffalo 17
Minnesofta 34, Pittsburgh 27 Minnesota 34, Pittsburgh 27
San Francisco 42, Jacksonville 10
Atlanta 34, Buffalo 31 (OT)
Miami 38, Oakland Raiders 14
Detroit 22, Atlanta 21 Miami 38, Oakland Raiders 14
Detroit 22, Atlanta 21
Dallas Cowboys 31, Jacksonville 17
New York Jets 27, Miami 14
Jacksonville 34, Buffalo 31
Kansas City 45, Detroit 10
Jacksonville 30, Indianapolis 27
New York Giants 17, Los Afgeles Rams 10
Cincinnati 27, Washington 27 (OT-tie)
Oakland Raiders 27, Houston Texans 20
Jacksonville 44, Baltimore Ravens 7
New Orleans 20, Miami 0
Los Angeles Rams 33, Arizona 0
Minnesota 33, Cleveland Browns 16
New England 33, Oakland Raiders 8
Seattle 27, Oakland Raiders 3
Los Angeles Chargers 20, Tennessee 19
Philadelphia 24, Jacksonville 18
Oakland Raiders 24, Cincinnati 10
Houston Texans 26, Jacksonville 3
Kansas City 24, Los Angeles Chargers 17
Atlanta 27, New York Jets 20
Minnesota 28, New Orleans 25
New York Giants 27, Green Bay 22
Denver 21, Jacksonville 17 New York Giants 27, Green Bay 22 Denver 21, Jacksonville 17 Tampa Bay 21, Seattle 16 San Francisco 38, Arizona 10

PRESEASON GAMES (59)

RESEASON GA Aug. 12, 1950 Aug. 11, 1951 Aug. 5, 1959 Aug. 3, 1960 Aug. 15, 1960 Aug. 2, 1961 Aug. 8, 1961 Aug. 8, 1961 Aug. 25, 1969 Aug. 16, 1976 Aug. 16, 1976 Aug. 16, 1976 Aug. 5, 1978 Aug. 6, 1983 Aug. 3, 1986 Aug. 9, 1987 Aug. 9, 1987 July 31, 1988 Aug. 14, 1988 Aug. 18, 1988 Aug. 5, 1989 Aug. 6, 1989 Auğ. Aug. Auğ. 4, 1990 5, 1990 Aug. Aug. 9, 1990 Aug. 11, 1990 July 28, 1991 Aug. . 3, 1991 . 3, 1991 Auğ. Aug. 1, 1992 Aug. 1, 1992 Aug. 15, 1992 Aug. 16, 1992 July 31, 1993 Aug. 1, 1993 Aug. 7, 1993

Ottawa, Canada Ottawa, Canada Toronto, Canada Toronto, Canada Toronto, Canada Toronto, Canada Toronto, Canada Montreal, Canada Hamilton, Canada Montreal, Canada Montreal, Canada Tokyo, Japan Mexico City, Mexico London, England London, England London, England London, England Goteborg, Sweden Montreal, Canada Tokyo, Japan London, England Tokyo, Japan London, England Montreal, Canada Berlin, Germany London, England Berlin, Germany Tokyo, Japan Tokyo, Japan Berlin, Germany London, England Tokyo, Japan Barcelona, Spain

Berlin, Germany

London, England

New York Giants 27, Ottawa Rough Riders 6
New York Giants 41, Ottawa Rough Riders 18
Chicago Cardinals 55, Toronto Argonauts 26
Pittsburgh 43, Toronto Argonauts 16
Chicago Bears 16, New York Giants 7
St. Louis Cardinals 36, Toronto Argonauts 7
Chicago Bears 34, Montreal Alouettes 16
Hamilton Tiger-Cats 38, Buffalo 21
Detroit 22, Boston Patriots 9
Pittsburgh 17, New York Giants 13
St. Louis Cardinals 20, San Diego Chargers 10
New Orleans 14, Philadelphia 7
Minnesota 28, St. Louis Cardinals 10
Chicago Bears 17, Dallas Cowboys 6
Los Angeles Rams 28, Denver 27
Miami 27, San Francisco 21
Minnesota 28, Chicago Bears 21
New York Jets 11, Cleveland Browns 7
Los Angeles Rams 16, San Francisco 13 (OT)
Philadelphia 17, Cleveland Browns 13
Denver 10, Seattle 7
New Orleans 17, Los Angeles Raiders 10
Pittsburgh 30, New England 14
Los Angeles Rams 19, Kansas City 3
Buffalo 17, Philadelphia 13
San Francisco 21, Chicago Bears 7
Miami 19, Los Angeles Raiders 17
Houston Oilers 34, Dallas Cowboys 23
Miami 31, Denver 27
San Francisco 17, Washington 15 Miami 31, Denver 27 San Francisco 17, Washington 15 New Orleans 28, Philadelphia 16 San Francisco 21, Pittsburgh 14 Minnesota 20, Buffalo 6

2023 NFL Record & Fact Book

Dallas Cowboys 13, Detroit 13 (OT)

Aug. 8, 1993



Date Aug. 14, 1993 July 31, 1994 Aug. 6, 1994 Aug. 13, 1994 Aug. 15, 1995 Aug. 12, 1995 July 27, 1996 July 27, 1996 July 27, 1997 Aug. 4, 1997 Aug. 4, 1997 Toronto, Canada Barcelona, Spain Tokyo, Japan
Berlin, Germany
Mexico City, Mexico
Tokyo, Japan
Toronto, Canada Tokyo, Japan Monterrey, Mexico Dublin, Ireland Mexico City, Mexico Aug. 16, 1997 Aug. 16, 1998 Aug. 15, 1998 Aug. 15, 1998 Aug. 7, 1999 Toronto, Canada Tokyo, Japan Vancouver, Canada Mexico City, Mexico Mexico City, Mexico Sydney, Australia Tokyo, Japan Mexico City, Mexico Mexico City, Mexico Osaka, Japan Tokyo, Japan Aug. 7, 1999 Aug. 5, 2000 Aug. 19, 2000 Aug. 27, 2001 Aug. 3, 2002 Aug. 2, 2003 Tokyo, Japan Toronto, Canada Toronto, Canada Aug. 6, 2005 Aug. 14, 2008 Aug. 19, 2010 Aug. 22, 2019 Winnipeg, Canada

Cleveland Browns 12, New England 9 Los Angeles Raiders 25, Denver 22 Minnesota 17, Kansas City 9 New York Giants 28, San Diego Chargers 20 New York Giants 28, San Diego Charg-Houston Oilers 6, Dallas Cowboys 0 Denver 24, San Francisco 10 Buffalo 9, Dallas Cowboys 7 San Diego Chargers 20, Pittsburgh 10 Kansas City 32, Dallas Cowboys 6 Pittsburgh 30, Chicago Bears 17 Miami 38, Denver 19 Green Pay 35, Buffalo 3 Miami 38, Denver 19
Green Bay 35, Buffalo 3
Green Bay 27, Kansas City 24 (OT)
San Francisco 24, Seattle 21
New England 21, Dallas Cowboys 3
Denver 20, San Diego Chargers 17
Atlanta 20, Dallas Cowboys 9
Indianapolis 24, Pittsburgh 23
Dallas Cowboys 21, Oakland Raiders 6
Washington 38, San Francisco 7
Tampa Bay 30, New York Jets 14
Atlanta 27, Indianapolis 21
Buffalo 34, Indianapolis 21
Buffalo 34, Indianapolis 21
Oakland Raiders 22, Green Bay 21

NFL OPENING-KICKOFF GAMES (21)
(Home Team in capitals) The first site listed each year designates location of Thursday Night NFL Kickoff Weekend game; subsequent locations indicate site(s) of NFL Kickoff Weekend concert. The concert was outside the stadium if a secondary location is not listed.

Date Sept. 5, 2002	Sites Giants Stadium (East Rutherford, N.J.) Times Square (New York, N.Y.)	Teams San Francisco 16, N.Y. GIANTS 13
Sept. 4, 2003	Times Square (New York, N.Y.) FedExField (Landover, Md.) National Mall (Washington, D.C.)	WASHINGTON 16, N.Y. Jets 13
Sept. 9, 2004	Gillette Stadium (Foxborough, Mass.)	NEW ENGLAND 27, Indianapolis 24
Sept. 8, 2005	Metropolitan Park (Jacksonville, Fla.) Gillette Stadium (Foxborough, Mass.) Detroit, Mich.	NEW ENGLAND 30, Oak. Raiders 20
Sept. 7, 2006	Los Angeles Coliseum (Los Angeles, Calif.) Heinz Field (Pittsburgh, Pa.) Miami, Fla.	PITTSBURGH 28, Miami 17
Sept. 6, 2007 Sept. 4, 2008	RCA Dome (Indianapolis, Ind.) Giants Stadium (East Rutherford, N.J.)	INDIANAPOLIS 41, New Orleans 10 N.Y. GIANTS 16, Washington 7
Sept. 10, 2009	Columbus Circle (New York, N.Y.) Heinz Field (Pittsburgh, Pa.)	PITTSBURGH 13, Tennessee 10 (OT)
Sept. 9, 2010	Point State Park (Pittsburgh, Pa.) Louisiana Superdome (New Orleans, La.)	NEW ORLEANS 14, Minnesota 9
Sept. 8, 2011 Sept. 5, 2012+	Jackson Square (New Orleans, La.) Lambeau Field (Green Bay, Wis.) MetLife Stadium (East Rutherford, N.J.) Rockefeller Center (New York, N.Y.)	GREEN BAY 42, New Orleans 34 Dal. Cowboys 24, N.Y. GIANTS 17
Sept. 5, 2013	Sports Authority Field at Mile High (Denver, Colo.) Baltimore's Inner Harbor (Baltimore, Md.)	DENVER 49, Bal. Ravens 27
Sept. 4, 2014 Sept. 10, 2015	CenturyLink Field (Seattle, Wash.) Gillette Stadium (Foxborough, Mass.) Pier 35 and Justin Herman Plaza (San Francisco, Calif.)	SEATTLE 36, Green Bay 16 NEW ENGLAND 28, Pittsburgh 21
Sept. 8, 2016	Sports Authority Field at Mile High (Denver, Colo.)	DENVER 21, Carolina 20
Sept. 7, 2017	Civic Center Park (Denver, Colo.) Gillette Stadium (Foxborough, Mass.) Christophor Columbus Park (Poston Mass.)	Kansas City 42, NEW ENGLAND 27
Sept. 6, 2018	Christopher Columbus Park (Boston, Mass.) Lincoln Financial Field (Philadelphia, Pa.) Penn's Landing (Philadelphia, Pa.)	PHILADELPHIA 18, Atlanta 12
Sept. 5, 2019	Penn's Landing (Philadelphia, Pa.) Soldier Field (Chicago, III.) Grant Park (Chicago, III.) Arrowhead Stadium (Kansas City, Mo.)	Green Bay 10, CHI. BEARS 3
Sept. 10, 2020	Arrowhead Stadium (Kansas City, Mo.) (no concert due to COVID-19 pandemic)	KANSAS CITY 34, Hou. Texans 20
Sept. 9, 2021	Raymond James Stadium (Tampa, Fla.) Julian B. Lane Riverfront Park (Tampa, Fla.)	TAMPA BAY 31, Dal. Cowboys 29
Sept. 8, 2022	SoFi Stadium (Inglewood, Calif.) Alamitos Beach (Long Beach, Calif.)	Buffalo 31, L.A. RAMS 10

\*American Bowl Game; +Wednesday night





## THANKSGIVING DAY FOOTBALL

### **THANKSGIVING DAY FOOTBALL, 1920-2022**

Home team in capitals; games listed in chronological order

AFL—American Football League, 1960-69

\*Non-league team (games between league teams and non-league teams counted in 1920 standings)

#President Franklin D. Roosevelt moved up Thanksgiving by one week in 1939 and 1940. Various states celebrated on the date declared by the President while other states recognized the traditional fourth Thursday of the month. In 1941, Congress sanctioned Thanksgiving to be celebrated on the fourth Thursday of November, which it has been ever since.

#### Nov. 25, 1920

AKRON PROS 7, Canton Bulldogs 0
Decatur Staleys 6, CHICAGO TIGERS 0
ELYRIA (OH) ATHLETICS\* 0, Columbus Panhandles 0
DAYTON TRIANGLES 28, Detroit Heralds 0
CHICAGO BOOSTERS\* 27, Hammond Pros 0
All-Tonawanda (NY) 14, ROCHESTER JEFFERSONS 3

#### Nov. 24, 1921

Canton Bulldogs 14, AKRON PROS 0 Buffalo All-Americans 7, CHICAGO STALEYS 6

#### Nov 30 1922

Buffalo All-Americans 21, ROCHESTER JEFFERSONS 0 CHICAGO CARDINALS 6, Chicago Bears 0 RACINE LEGION 3, Milwaukee Badgers 0 Oorang Indians 18, COLUMBUS PANHANDLES 6 CANTON BULLDOGS 14, Akron Pros 0

#### Nov. 29, 1923

CANTON BULLDOGS 28, Toledo Maroons 0
CHICAGO BEARS 3, Chicago Cardinals 0
GREEN BAY PACKERS 19, Hammond Pros 0
Milwaukee Badgers 16, RACINE LEGION 0
AKRON PROS 2, Buffalo All-Americans 0

#### Nov. 27, 1924

AKRON PROS 22, Buffalo Bisons 0
Chicago Bears 21, CHICAGO CARDINALS 0
FRANKFORD YELLOWJACKETS 32, Dayton Triangles 7
CLEVELAND BULLDOGS 53, Milwaukee Badgers 10 (Canton, Ohio)
Green Bay Packers 17, KANSAS CITY BLUES 6

### Nov. 26, 1925

CHICAGO BEARS 0, Chicago Cardinals 0
Kansas City Cowboys 17, CLEVELAND BULLDOGS 0 (Hartford, Conn.)
Rock Island Independents 6, DETROIT PANTHERS 3
POTTSVILLE MAROONS 31, Green Bay Packers 0

#### Nov. 25, 1926

New York Giants 17, BROOKLYN LIONS 0 Los Angeles Buccaneers 9, DETROIT PANTHERS 6 CHICAGO BEARS 0, Chicago Cardinals 0 FRANKFORD YELLOWJACKETS 20, Green Bay Packers 14 POTTSVILLE MAROONS 8, Providence Steam Roller 0 CANTON BULLDOGS 0, Akron Pros 0

#### Nov. 24, 1927

Chicago Cardinals 3, CHICAGO BEARS 0
POTTSVILLE MAROONS 6, Providence Steam Roller 0
Green Bay Packers 17, FRANKFORD YELLOWJACKETS 9
Cleveland Bulldogs 30, NEW YORK YANKEES 19

#### Nov. 29, 1928

Providence Steam Roller 7, POTTSVILLE MAROONS 0 DETROIT WOLVERINES 33, Dayton Triangles 0 FRANKFORD YELLOWJACKETS 2, Green Bay Packers 0 CHICAGO BEARS 34, Chicago Cardinals 0

#### Nov. 28, 1929

New York Giants 21, STATEN ISLAND STAPLETONS 7 FRANKFORD YELLOWJACKETS 0, Green Bay Packers 0 Chicago Cardinals 40, CHICAGO BEARS 6

#### Nov. 27, 1930

STATEN ISLAND STAPLETONS 7, New York Giants 6 BROOKLYN DODGERS 33, Providence Steam Roller 12 Green Bay Packers 25, FRANKFORD YELLOWJACKETS 7 CHICAGO BEARS 6, Chicago Cardinals 0

### Nov. 26, 1931

Green Bay Packers 38, PROVIDENCE STEAM ROLLER 7 STATEN ISLAND STAPLETONS 9, New York Giants 6 CHICAGO BEARS 18, Chicago Cardinals 7

### Nov. 24, 1932

CHICAGO BEARS 34, Chicago Cardinals 0 Green Bay Packers 7, BROOKLYN DODGERS 0 STATEN ISLAND STAPLETONS 13, New York Giants 13

#### Nov. 30, 1933

Chicago Bears 22, CHICAGO CARDINALS 6 New York Giants 10, BROOKLYN DODGERS 0

#### Nov. 29, 1934

CHICAGO CARDINALS 6, Green Bay Packers 0 Chicago Bears 19, DETROIT LIONS 16 New York Giants 27, BROOKLYN DODGERS 0

### Nov. 28, 1935

New York Giants 21, BROOKLYN DODGERS 0 CHICAGO CARDINALS 9, Green Bay Packers 7 DETROIT LIONS 14, Chicago Bears 2

#### Nov. 26, 1936

DETROIT LIONS 13, Chicago Bears 7 New York Giants 14, BROOKLYN DODGERS 0

#### Nov. 25, 1937

Chicago Bears 13, DETROIT LIONS 0 BROOKLYN DODGERS 13, New York Giants 13

## Nov. 24, 1938

DETROIT LIONS 14, Chicago Bears 7 BROOKLYN DODGERS 7, New York Giants 7

## Nov. 23, 1939#

PHILADELPHIA EAGLES 17, Pittsburgh Steelers 14

#### Nov. 28. 1940#

PHILADELPHIA EAGLES 7, Pittsburgh Steelers 0

#### Nov. 22, 1945

Cleveland Rams 28, DETROIT LIONS 21

#### Nov. 28, 1946

Boston Yanks 34, DETROIT LIONS 10

2023 NFL Record & Fact Book





## THANKSGIVING DAY FOOTBALL

#### Nov. 27, 1947

Chicago Bears 34, DETROIT LIONS 14

#### Nov. 25, 1948

Chicago Cardinals 28, DETROIT LIONS 14

#### Nov. 24, 1949

Chicago Bears 28, DETROIT LIONS 7

#### Nov. 23, 1950

DETROIT LIONS 49, New York Yanks 14 Pittsburgh Steelers 28, CHICAGO CARDINALS 17

#### Nov. 22, 1951

DETROIT LIONS 52, Green Bay Packers 35

#### Nov. 27, 1952

DETROIT LIONS 48, Green Bay Packers 24 DALLAS TEXANS 27, Chicago Bears 23 (Akron, Ohio)

#### Nov. 26, 1953

DETROIT LIONS 34, Green Bay Packers 15

#### Nov. 25, 1954

DETROIT LIONS 28, Green Bay Packers 24

#### Nov. 24, 1955

DETROIT LIONS 24, Green Bay Packers 10

#### Nov. 22, 1956

Green Bay Packers 24, DETROIT LIONS 20

#### Nov. 28, 1957

DETROIT LIONS 18, Green Bay Packers 6

#### Nov. 27, 1958

DETROIT LIONS 24, Green Bay Packers 14

## Nov. 26, 1959

Green Bay Packers 24, DETROIT LIONS 17

#### Nov. 24, 1960

DETROIT LIONS 23, Green Bay Packers 10 (AFL) - NEW YORK TITANS 41, Dallas Texans 35

### Nov. 23, 1961

Green Bay Packers 17, DETROIT LIONS 9 (AFL) - NEW YORK TITANS 21, Buffalo Bills 14

#### Nov. 22, 1962

DETROIT LIONS 26, Green Bay Packers 14 (AFL) - New York Titans 46, DENVER BRONCOS 45

#### Nov. 28, 1963

DETROIT LIONS 13, Green Bay Packers 13 (AFL) - Oakland Raiders 26, DENVER BRONCOS 10

## Nov. 26, 1964

Chicago Bears 27, DETROIT LIONS 24 (AFL) - Buffalo Bills 27, SAN DIEGO CHARGERS 24

## Nov. 25, 1965

DETROIT LIONS 24, Baltimore Colts 24 (AFL) - SAN DIEGO CHARGERS 20, Buffalo Bills 20

#### Nov. 24, 1966

San Francisco 49ers 41, DETROIT LIONS 14 DALLAS COWBOYS 26, Cleveland Browns 14 (AFL) - Buffalo Bills 31, OAKLAND RAIDERS 10

#### Nov. 23, 1967

Los Angeles Rams 31, DETROIT LIONS 7
DALLAS COWBOYS 46, St. Louis Cardinals 21
(AFL) - Oakland Raiders 44, KANSAS CITY CHIEFS 22
(AFL) - SAN DIEGO CHARGERS 24, Denver Broncos 20

#### Nov. 28, 1968

Philadelphia Eagles 12, DETROIT LIONS 0
DALLAS COWBOYS 29, Washington Redskins 20
(AFL) - OAKLAND RAIDERS 13, Buffalo Bills 10
(AFL) - KANSAS CITY CHIEFS 24, Houston Oilers 10

#### Nov. 27, 1969

Minnesota Vikings 27, DETROIT LIONS 0
DALLAS COWBOYS 24, San Francisco 49ers 24
(AFL) - KANSAS CITY CHIEFS 31, Denver Broncos 17
(AFL) - San Diego Chargers 21, HOUSTON OILERS 17

#### Nov. 26, 1970

DETROIT LIONS 28, Oakland Raiders 14 DALLAS COWBOYS 16, Green Bay Packers 3

#### Nov. 25, 1971

DETROIT LIONS 32, Kansas City Chiefs 21 DALLAS COWBOYS 28, Los Angeles Rams 21

#### Nov. 23, 1972

DETROIT LIONS 37, New York Jets 20 San Francisco 49ers 31, DALLAS COWBOYS 10

#### Nov. 22, 1973

Washington Redskins 20, DETROIT LIONS 0 Miami Dolphins 14, DALLAS COWBOYS 7

## Nov. 28, 1974

Denver Broncos 31, DETROIT LIONS 27 DALLAS COWBOYS 24, Washington Redskins 23

#### Nov. 27, 1975

Los Angeles Rams 20, DETROIT LIONS 0 Buffalo Bills 32, ST. LOUIS CARDINALS 14

#### Nov. 25, 1976

DETROIT LIONS 27, Buffalo Bills 14 DALLAS COWBOYS 19, St. Louis Cardinals 14

## Nov. 24, 1977

Chicago Bears 31, DETROIT LIONS 14 Miami Dolphins 55, ST. LOUIS CARDINALS 14

#### Nov. 23, 1978

DETROIT LIONS 17, Denver Broncos 14
DALLAS COWBOYS 37, Washington Redskins 10

#### Nov. 22, 1979

DETROIT LIONS 20, Chicago Bears 0 Houston Oilers 30, DALLAS COWBOYS 24



# -

## THANKSGIVING DAY FOOTBALL

#### Nov. 27, 1980

Chicago Bears 23, DETROIT LIONS 17 (OT)
DALLAS COWBOYS 51, Seattle Seahawks 7

#### Nov. 26, 1981

DETROIT LIONS 27, Kansas City Chiefs 10 DALLAS COWBOYS 10, Chicago Bears 9

#### Nov. 25, 1982

New York Giants 13, DETROIT LIONS 6 DALLAS COWBOYS 31, Cleveland Browns 14

#### Nov. 24, 1983

DETROIT LIONS 45, Pittsburgh Steelers 3
DALLAS COWBOYS 35, St. Louis Cardinals 17

#### Nov. 22, 1984

DETROIT LIONS 31, Green Bay Packers 28
DALLAS COWBOYS 20, New England Patriots 17

#### Nov. 28, 1985

DETROIT LIONS 31, New York Jets 20 DALLAS COWBOYS 35, St. Louis Cardinals 17

#### Nov. 27, 1986

Green Bay Packers 44, DETROIT LIONS 40 Seattle Seahawks 31, DALLAS COWBOYS 14

#### Nov. 26, 1987

Kansas City Chiefs 27, DETROIT LIONS 20 Minnesota Vikings 44, DALLAS COWBOYS 38 (OT)

#### Nov. 24, 1988

Minnesota Vikings 23, DETROIT LIONS 0 Houston Oilers 25, DALLAS COWBOYS 17

## Nov. 23, 1989

DETROIT LIONS 13, Cleveland Browns 10
Philadelphia Eagles 27, DALLAS COWBOYS 0

## Nov. 22, 1990

DETROIT LIONS 40, Denver Broncos 27 DALLAS COWBOYS 27, Washington Redskins 17

## Nov. 28, 1991

DETROIT LIONS 16, Chicago Bears 6
DALLAS COWBOYS 20, Pittsburgh Steelers 10

#### Nov 26 1992

Houston Oilers 24, DETROIT LIONS 21 DALLAS COWBOYS 30, New York Giants 3

#### Nov. 25, 1993

Chicago Bears 10, DETROIT LIONS 6 Miami Dolphins 16, DALLAS COWBOYS 14

## Nov. 24, 1994

DETROIT LIONS 35, Buffalo Bills 21 DALLAS COWBOYS 42, Green Bay Packers 31

#### Nov. 23, 1995

DETROIT LIONS 44, Minnesota Vikings 38 DALLAS COWBOYS 24, Kansas City Chiefs 12

#### Nov. 28, 1996

Kansas City Chiefs 28, DETROIT LIONS 24 DALLAS COWBOYS 21, Washington Redskins 10

#### Nov. 27, 1997

DETROIT LIONS 55, Chicago Bears 20 Tennessee Titans 27, DALLAS COWBOYS 14

#### Nov. 26, 1998

DETROIT LIONS 19, Pittsburgh Steelers 16 (OT) Minnesota Vikings 46, DALLAS COWBOYS 36

#### Nov. 25, 1999

DETROIT LIONS 21, Chicago Bears 17
DALLAS COWBOYS 20, Miami Dolphins 0

#### Nov. 23, 2000

DETROIT LIONS 34, New England Patriots 9 Minnesota Vikings 27, DALLAS COWBOYS 15

#### Nov. 22, 2001

Green Bay Packers 29, DETROIT LIONS 27 Denver Broncos 26, DALLAS COWBOYS 24

#### Nov. 28, 2002

New England Patriots 20, DETROIT LIONS 12 DALLAS COWBOYS 27, Washington Redskins 20

#### Nov. 27, 2003

DETROIT LIONS 22, Green Bay Packers 14 Miami Dolphins 40, DALLAS COWBOYS 21

#### Nov. 25, 2004

Indianapolis Colts 41, DETROIT LIONS 9
DALLAS COWBOYS 21, Chicago Bears 7

#### Nov. 24, 2005

Atlanta Falcons 27, DETROIT LIONS 7 Denver Broncos 24, DALLAS COWBOYS 21 (OT)

#### Nov. 23, 2006

Miami Dolphins 27, DETROIT LIONS 10 DALLAS COWBOYS 38, Tampa Bay Buccaneers 10 KANSAS CITY CHIEFS 19, Denver Broncos 10

#### Nov. 22, 2007

Green Bay Packers 37, DETROIT LIONS 26 DALLAS COWBOYS 34, New York Jets 3 Indianapolis Colts 31, ATLANTA FALCONS 13

#### Nov. 27, 2008

Tennessee Titans 47, DETROIT LIONS 10 DALLAS COWBOYS 34, Seattle Seahawks 9 PHILADELPHIA EAGLES 48, Arizona Cardinals 20

#### Nov. 26, 2009

Green Bay Packers 34, DETROIT LIONS 12 DALLAS COWBOYS 24, Oakland Raiders 7 DENVER BRONCOS 26, New York Giants 6

#### Nov. 25, 2010

New England Patriots 45, DETROIT LIONS 24 New Orleans Saints 30, DALLAS COWBOYS 27 NEW YORK JETS 26, Cincinnati Bengals 10

2023 NFL Record & Fact Book







## THANKSGIVING DAY FOOTBALL/RECORDS

#### Nov. 24, 2011

Green Bay Packers 27, DETROIT LIONS 15 DALLAS COWBOYS 20, Miami Dolphins 19 BALTIMORE RAVENS 16, San Francisco 49ers 6

#### Nov. 22, 2012

Houston Texans 34, DETROIT LIONS 31 (OT) Washington Redskins 38, DALLAS COWBOYS 31 New England Patriots 49, NEW YORK JETS 19

#### Nov. 28, 2013

DETROIT LIONS 40, Green Bay Packers 10 DALLAS COWBOYS 31, Oakland Raiders 24 BALTIMORE RAVENS 22, Pittsburgh Steelers 20

#### Nov. 27, 2014

DETROIT LIONS 34, Chicago Bears 17 Philadelphia Eagles 33, DALLAS COWBOYS 10 Seattle Seahawks 19, SAN FRANCISCO 49ers 3

#### Nov. 26, 2015

DETROIT LIONS 45, Philadelphia Eagles 14 Carolina Panthers 33, DALLAS COWBOYS 14 Chicago Bears 17, GREEN BAY PACKERS 13

#### Nov. 24, 2016

DETROIT LIONS 16, Minnesota Vikings 13 DALLAS COWBOYS 31, Washington Redskins 26 Pittsburgh Steelers 28, INDIANAPOLIS COLTS 7

#### Nov. 23, 2017

Minnesota Vikings 30, DETROIT LIONS 23 Los Angeles Chargers 28, DALLAS COWBOYS 6 WASHINGTON REDSKINS 20, New York Giants 10

#### Nov. 22, 2018

Chicago Bears 23, DETROIT LIONS 16 DALLAS COWBOYS 31, Washington Redskins 23 NEW ORLEANS SAINTS 31, Atlanta Falcons 17

#### Nov. 28, 2019

Chicago Bears 24, DETROIT LIONS 20 Buffalo Bills 26, DALLAS COWBOYS 15 New Orleans Saints 26, ATLANTA FALCONS18

#### Nov. 26, 2020

Houston Texans 41, DETROIT LIONS 25 Washington Football Team 41, DALLAS COWBOYS 16

#### Nov. 25, 2021

Chicago Bears 16, DETROIT LIONS 14 Las Vegas Raiders 36, DALLAS COWBOYS 33 (OT) Buffalo Bills 31, NEW ORLEANS SAINTS 6

#### Nov. 24, 2022

Buffalo Bills 28, DETROIT LIONS 25 DALLAS COWBOYS 28, New York Giants 20 MINNESOTA VIKINGS 33, New England Patriots 26

#### THANKSGIVING DAY RECORDS

\*NFL record; stats compiled by Elias Sports Bureau

## SCORING / Most Touchdowns, Game

- 6 Ernie Nevers, Chi. Cardinals vs. Chi. Bears, Nov. 28, 1929\*
- 4 Doc Elliott, Cle. Bulldogs vs. Milwaukee, Nov. 27, 1924 Sterling Sharpe, Green Bay at Dallas, Nov. 24, 1994 Brian Westbrook, Philadelphia vs. Arizona, Nov. 27, 2008
- 3 By many players

#### RUSHING / Most Yards Rushing, Game

- 273 O.J. Simpson, Buffalo at Detroit, Nov. 25, 1976
- 198 Bob Hoernschemeyer, Detroit vs. N.Y. Yanks, Nov. 23, 1950
- 195 Earl Campbell, Hou. Oilers at Dal. Cowboys, Nov. 22, 1979

## PASSING / Most Yards Passing, Game

- 455 Troy Aikman, Dal. Cowboys vs. Minnesota, Nov. 26, 1998
- 449 Kirk Cousins, Washington at Dal. Cowboys, Nov. 24, 2016
- 441 Matthew Stafford, Detroit vs. Hou. Texans, Nov. 22, 2012 (OT)
  - Tony Romo, Dal. Cowboys vs. Washington, Nov. 22, 2012

#### PASS RECEIVING

## RECEPTIONS / Most Pass Receptions, Game

- Brett Perriman, Detroit vs. Minnesota, Nov. 23, 1995 Marvin Harrison, Indianapolis at Detroit, Nov. 25, 2004
- Daryl Johnston, Dal. Cowboys vs. Miami, Nov. 25, 1993 Michael Irvin, Dal. Cowboys vs. Kansas City, Nov. 23, 1995 Calvin Johnson, Detroit vs. Chi. Bears, Nov. 27, 2014 Keenan Allen, L.A. Chargers at Dal. Cowboys, Nov. 23, 2017 Julio Jones, Atlanta at New Orleans, Nov. 22, 2018

## YARDS GAINED / Most Yards on Pass Receptions, Game

- 303 Jim Benton, Cle. Rams at Detroit, Nov. 22, 1945
- 188 Andre Johnson, Hou. Texans at Detroit, Nov. 22, 2012 (OT)
- 185 Lance Alworth, S.D. Chargers vs. Buffalo, Nov. 26, 1964





INTERCONF	ERENCE	VICTORII	ES,
1970-2022			

1970-20	22		•
	AFC	NFC	Tie
1970	12	27	1
1971	15	23	2
1972	20	19	1
1973	19	19	2
1974	23	17	0
1975	23	17	0
1976	16	12	0
1977	19	9	0
1978	31	21	0
1979	36	16	0
1980	33	19	0
1981	24	28	0
1982	15	14	1
1983	26	26	0
1984	26	26	0
1985	27	25	0
1986	26	26	0
1987	23	22	1
1988	30	22	0
1989	24	28	0
1990	26	26	0
1991	19	33	0
1992	22	30	0
1993	27	25	0
1994	25	27	0
1995	27	33	0
1996	32	28	0
1997	31	28	1
1998	31	29	0
1999	38	22	0
2000	30	30	0
2001	30	30	0
2002	34	29	1
2003	34	30	0
2004	44	20	0
2005	34	30	0
2006	40	24	0
2007	32	32	0
2008	34	29	1
2009	37	27	0
2010	34	30	0
2011	31	33	0
2012	25	39	0
2013	30	34	0
2014	33	30	1
2015	29	35	0
2016	33	30	1
2017	23	41	0
2018	34	30	0
2019	31	33	0
2020	35	28	1
2021	39	40	1
2022	39	41	0
Total	1,511	1,422	15

## REGULAR-SEASON INTERCONFERENCE RECORDS, 1970-2022

AMERICAN FOOTBALL CONFERENCE			NCE	NATIONAL FOOTBALL CONFERENCE					
East	W	L	Τ	Pct.	East	W	L	T	Pct.
Miami	119	80	0	.598	Philadelphia	110	86	3	.560
New England	108	88	0	.551	Dallas .	110	88	0	.556
Buffalo	102	93	1	.523	N.Y. Giants	96	94	0	.505
N.Y. Jets	81	115	0	.413	Washington	93	103	1	.475
North	W	L	Т	Pct.	North	W	L	Т	Pct.
Pittsburgh	122	74	2	.621	Minnesota	103	97	0	.515
Baltimore	65	42	1	.606	Green Bay	98	99	3	.497
Cincinnati	101	93	4	.520	Chicago	98	103	0	.488
Cleveland	81	107	0	.431	Detroit	74	120	2	.383
South	W	L	Т	Pct.	South	W	L	Т	Pct.
Tennessee+	104	98	1	.515	Carolina	55	58	1	.487
Indianapolis	93	95	1	.495	New Orleans+	93	107	2	.465
Houston	31	55	0	.360	Atlanta+	83	119	1	.411
Jacksonville	40	73	0	.354	Tampa Bay*	67	100	0	.401
West	W	L	Т	Pct.	West	W	L	Т	Pct.
Kansas City+	108	78	2	.580	San Francisco	112	93	0	.546
Denver	113	89	2	.559	Seattle*#	92	83	0	.526
Las Vegas+	105	98	1	.517	L.A. Rams	104	99	0	.512
L.A. Chargers	94	99	0	.487	Arizona	78	107	2	.422

<sup>\*</sup> Records include one game played between Seattle and Tampa Bay, won by the Seahawks 13-10, in their inaugural season (1976) when Seattle competed in the NFC and Tampa Bay in the AFC from 1977-2001.

# Seattle was a member of the AFC from 1977-2001.

From 1970-71, tie games were not included in winning percentage.

For a year-by-year breakdown of each team's won/loss record in Interconference Games, please visit www.NFL.com.





## WALTER PAYTON NFL MAN OF THE YEAR

#### WALTER PAYTON NFL MAN OF THE YEAR

The Walter Payton NFL Man of the Year Award is the only NFL award that recognizes a player for his community service activities as well as his excellence on the field. Renamed in 1999 for the legendary Chicago Bears Pro Football Hall of Fame running back, the Walter Payton NFL Man of the Year Award has been given annually since 1970.

YEAR	PLAYER	POS.	TEAM
1970	Johnny Unitas	QB	Baltimore Colts
1971	John Hadl	QB	San Diego Chargers
1972	Willie Lanier	LB	Kansas City Chiefs
1973	Len Dawson	QB	Kansas City Chiefs
1974	George Blanda	QB	Oakland Raiders
1975	Ken Anderson	QB	Cincinnati Bengals
1976	Franco Harris	RB	Pittsburgh Steelers
1977	Walter Payton	RB	Chicago Bears
1978	Roger Staubach	QB	Dallas Cowboys
1979	Joe Greene	DT	Pittsburgh Steelers
1980	Harold Carmichael	WR	Philadelphia Eagles
1981	Lynn Swann	WR	Pittsburgh Steelers
1982	Joe Theismann	QB	Washington Redskins
1983	Rolf Benirschke	K	San Diego Chargers
1984	Marty Lyons		New York Jets
1985	Dwight Stephenson	C	Miami Dolphins
1986	Reggie Williams		Cincinnati Bengals
1987	Dave Duerson		Chicago Bears
1988	Steve Largent		Seattle Seahawks
1989	Warren Moon		Houston Oilers
1990	Mike Singletary		Chicago Bears
1991	Anthony Muñoz		Cincinnati Bengals
1992	John Elway		Denver Broncos
1993	Derrick Thomas		Kansas City Chiefs
1994	Junior Seau		San Diego Chargers
1995	Boomer Esiason		New York Jets
1996	Darrell Green		Washington Redskins
1997	Troy Aikman		Dallas Cowboys
1998	Dan Marino		Miami Dolphins
1999	Cris Carter		'
2000*			Minnesota Vikings
2000	Derrick Brooks		Tampa Bay Buccaneers
2001	Jim Flanigan		Chicago Bears
2001	Jerome Bettis		Pittsburgh Steelers
2002	Troy Vincent		Philadelphia Eagles
2003	Will Shields		Kansas City Chiefs
2004	Warrick Dunn		Atlanta Falcons
2005	Peyton Manning		Indianapolis Colts
2006*	Drew Brees		New Orleans Saints
	LaDainian Tomlinson		San Diego Chargers
2007	Jason Taylor		Miami Dolphins
2008	Kurt Warner		Arizona Cardinals
2009	Brian Waters		Kansas City Chiefs
2010	Madieu Williams		Minnesota Vikings
2011	Matt Birk	C	Baltimore Ravens
2012	Jason Witten		Dallas Cowboys
2013	Charles Tillman	СВ	Chicago Bears
2014	Thomas Davis	LB	Carolina Panthers
2015	Anquan Boldin	WR	San Francisco 49ers
2016*	Larry Fitzgerald	WR	Arizona Cardinals
	Eli Manning	QB	New York Giants
2017	J.J. Watt		Houston Texans
2018	Chris Long		Philadelphia Eagles
2019	Calais Campbell		Jacksonville Jaguars
2020	Russell Wilson		Seattle Seahawks
2021	Andrew Whitworth		Los Angeles Rams
2022	Dak Prescott		Dallas Cowboys
	-		·

<sup>\*</sup> The award was shared in 2000, 2006 and 2016.





# ASSOCIATED PRESS NFL MOST OUTSTANDING/VALUABLE PLAYERS

THE FOLLOWING AWARDS WERE NAMED BY ASSOCIATED PRESS IN BALLOTING BY A NATIONWIDE PANEL OF MEDIA

NFL MO	OST OUTSTANDING F		R AWARD TEAM	ACCOMPLISHMENTS
1957 1958	Jim Brown Jim Brown	RB RB	Cleveland Browns Cleveland Browns	Rushed for league-leading 942 yards and added 9 touchdowns as a rookie. Rushed for NFL-record 1,527 yards and added 17 touchdowns. Led Browns
1959	Johnny Unitas	QB	Baltimore Colts	to 9-3 record.  Led league with 2,899 yards and 32 touchdown passes as the Colts scored and 12 league with 21.3 points per game and wan the division title.
1960	Norm Van Brocklin	QB	Philadelphia Eagles	an NFL-best 31.2 points per game and won the division title. Guided Eagles to first division title since 1949. Passed for 2,471 yards and 24 touchdowns.
NFL MO 1961	OST VALUABLE PLAY Paul Hornung	YER AV RB	VARD Green Bay Packers	Led league in scoring for second straight season with 146 points
1962	Jim Taylor	RB	Green Bay Packers	(10 TD, 15 FG, 4T PAT). League rushing champion with 1,474 yards. Scored all-time record
1963	Y.A. Tittle	QB	New York Giants	19 touchdowns. Set all-time season record with 36 touchdown passes. Guided league's top
1964	Johnny Unitas	QB	Baltimore Colts	offense (5,024 yards). Guided Colts to NFL's best record (12-2) and league's top offensive attack
1965	Jim Brown	RB	Cleveland Browns	(4,779 yards). Leader of NFL's top rushing attack. Led league with 1,544 yards, added 21
1966	Bart Starr	QB	Green Bay Packers	total touchdowns.  Passed for 14 touchdowns and only 3 interceptions. Led Packers to
1967 1968	Johnny Unitas Earl Morrall	QB QB	Baltimore Colts Baltimore Colts	league-best 12-2 record.  Passed for 3,428 yards and 20 touchdowns. Led Colts to 11-1-2 record.  Guided Colts to NFL-best 13-1 record. Led league with 26 touchdown
1969	Roman Gabriel	QB	Los Angeles Rams	passes. Led NFL with 24 touchdown passes. Guided Rams to 11-3 record.
1970 1971	John Brodie Alan Page	QB DT	San Francisco 49ers Minnesota Vikings	Took 49ers to first division title. Threw NFL-best 24 touchdown passes. Led defense that allowed NFL-low 139 points. Vikings won fourth straight NFC Central title.
1972	Larry Brown	RB	Washington Redskins	Led conference with 1,216 rushing yards. Redskins had NFC-best 11-3 record.
1973	O.J. Simpson	RB	Buffalo Bills	Rushed for all-time record 2,003 yards, including three 200-yard performances.
1974	Ken Stabler	QB	Oakland Raiders	Led league with 26 touchdown passes and only 12 interceptions. Raiders had NFL-best 12-2 record.
1975 1976	Fran Tarkenton Bert Jones	QB QB	Minnesota Vikings Baltimore Colts	Tied for league-best 12-2 record. Led NFC with 91.7 passer rating. Threw 24 touchdowns and only 9 interceptions for 102.5 passer rating.
1977 1978	Walter Payton Terry Bradshaw	RB QB	Chicago Bears Pittsburgh Steelers	Rushed for league-leading 1,852 yards and 16 total touchdowns. Led Steelers to league-leading 14-2 mark. Set club record with 28 touchdown passes.
1979 1980	Earl Campbell Brian Sipe	RB QB	Houston Oilers Cleveland Browns	Led league with 1,697 rushing yards and 19 touchdowns. NFL-best 91.4 passer rating. Set Browns' records with 30 touchdown
1981	Ken Anderson	QB	Cincinnati Bengals	passes and 4,132 yards. Led Bengals to first division title since 1973. NFL-high 98.5 passer
1982	Mark Moseley	K	Washington Redskins	rating. Converted 20 of 21 FGs. Set consecutive field-goal record at 23 (including last three in '81).
1983	Joe Theismann	QB	Washington Redskins	Leader of offense that scored NFL record 541 points. Redskins had NFL-best 14-2 record.
1984	Dan Marino	QB	Miami Dolphins	Set NFL records with 5,084 yards and 48 touchdown passes. Led Dolphins to AFC-best 14-2 mark.
1985	Marcus Allen	RB	Los Angeles Raiders	Rushed for league-leading 1,759 yards. Tied for AFC lead with 11 rushing touchdowns.
1986	Lawrence Taylor	LB	New York Giants	Recorded league-high 20.5 sacks, and led Giants' second-ranked defense (297.3).
1987	John Elway	QB	Denver Broncos	In 12 games, passed for 19 touchdowns and 3,198 yards, including four 300-yard games.
1988 1989	Boomer Esiason Joe Montana	QB QB	Cincinnati Bengals San Francisco 49ers	Led NFL with 97.4 passer rating. Tied for AFC lead with 28 TD passes. Set NFL record with 112.4 passer rating, including 70.2 completion percentage.
1990	Joe Montana	QB	San Francisco 49ers	Led 49ers to league-best 14-2 record. Completed NFC-high 61.7 percent of passes.
1991	Thurman Thomas	RB	Buffalo Bills	Recorded league-high 2,038 yards from scrimmage (1,407 rushing, 631 receiving).
1992 1993	Steve Young Emmitt Smith	QB RB	San Francisco 49ers Dallas Cowboys	NFL's top passer with 107.0 rating. Led 49ers to NFL-best 14-2 record. Led league in rushing (1,486 yards) for third straight year despite missing first two games.
1994	Steve Young	QB	San Francisco 49ers	Compiled NFL all-time best 112.8 passer rating. Completed more than 70 percent of his passes.
1995	Brett Favre	QB	Green Bay Packers	Led league with 38 touchdown passes and NFC with 99.5 passer rating.
1996	Brett Favre	QB	Green Bay Packers	Led Packers to top conference record (13-3). Threw NFL-best 39 touchdown passes.
1997*	Brett Favre Barry Sanders	QB RB	Green Bay Packers Detroit Lions	Led league with 35 touchdown passes; NFC with 3,867 passing yards. Rushed for all-time second-best 2,053 yards, including record 14 straight 100-yard games.
1998	Terrell Davis	RB	Denver Broncos	Rushed for 2,008 yards and scored league-best 23 total touchdowns.





## ASSOCIATED PRESS NFL MOST OUTSTANDING/VALUABLE PLAYERS

A	DOUGIALED	PRE	-33 INLT INDS
1999	Kurt Warner	QB	St. Louis Rams
2000	Marshall Faulk	RB	St. Louis Rams
2001	Kurt Warner	QB	St. Louis Rams
2002	Rich Gannon	QB	Oakland Raiders
2003*	Peyton Manning	QB	Indianapolis Colts
	Steve McNair	QB	Tennessee Titans
2004	Peyton Manning	QB	Indianapolis Colts
2005	Shaun Alexander	RB	Seattle Seahawks
2006	LaDainian Tomlinson	RB	San Diego Chargers
2007	Tom Brady	QB	New England Patriots
2008	Peyton Manning	QB	Indianapolis Colts
2009	Peyton Manning	QB	Indianapolis Colts
2010	Tom Brady	QB	New England Patriots
2011	Aaron Rodgers	QB	Green Bay Packers
2012	Adrian Peterson	RB	Minnesota Vikings
2013 2014	Peyton Manning Aaron Rodgers	QB QB	Denver Broncos Green Bay Packers
2015	Cam Newton	QB	Carolina Panthers
2016	Matt Ryan	QB	Atlanta Falcons
2017	Tom Brady	QB	New England Patriots
2018	Patrick Mahomes	QB	Kansas City Chiefs
2019	Lamar Jackson	QB	Baltimore Ravens
2020	Aaron Rodgers	QB	Green Bay Packers
2021	Aaron Rodgers	QB	Green Bay Packers
2022	Patrick Mahomes	QB	Kansas City Chiefs

Became the second QB in history to have 40 touchdown passes in a

Set NFL record with 26 touchdowns and led NFC with 2,189 yards from

Led NFL with 4,830 passing yards, 36 touchdowns, 68.7 completion percentage, and 101.4 passer rating.

Set single-season records with 10 300-yard passing games and

418 completions, and led NFL with 4,689 passing yards.
Led NFL with 4,267 passing yards, had AFC-best 29 touchdown passes, and posted 99.0 passer rating.

Posted NFL-best 100.4 passer rating, passing for 3,215 yards with 24 touchdowns against 7 interceptions.

Set NFL records with 49 touchdown passes and 121.1 passer rating while passing for 4,557 yards.

Set NFL record with 28 touchdowns and led league with 1,880 rushing

Set NFL record for touchdowns (31) and points scored (186). Rushed for

team-record 1,815 yards. Set NFL record with 50 passing touchdowns. Led New England to first 16-0 regular-season record in league history.

Threw for 4,002 yards and 27 touchdowns and 95.0 passer rating. Led Indianapolis to 12-4 record.

Threw for 4,500 yards with 33 touchdowns for 99.9 passer rating while

leading Colts to NFL-best 14-2 record. Led league with 111.0 passer rating, throwing for 3,900 yards and 36 touchdowns while guiding Patriots to NFL-best 14-2 record. Set NFL record with 122.5 passer rating. Guided Green Bay to

NFL-best 15-1 record.

Rushed for league-leading 2,096 yards and scored 13 total touchdowns.

Set NFL records with 5,477 passing yards and 55 touchdown passes. Led NFC with 38 touchdown passes. Guided Green Bay to 12-4 record and NFL-high 30.4 points per game.

First player with 35 passing touchdowns and 10 rushing touchdowns in a season. Guided Panthers to NFL-best 15-1 record.

Led NFL in passer rating (117.1) and propelled the Falcons to an

NFL-best 540 points, 71 more than any other team. Led NFL with 4,577 passing yards, and guided Patriots to record ninth consecutive division title. At age 40, became oldest MVP winner.

Led NFL with 50 touchdown passes and threw for 5,097 yards in first season as starter. At 23, youngest winner since Marino (1984). Led NFL with 36 touchdown passes and ran for 1,206 yards, most ever by a

QB. Led Ravens to 14-2 record. At 22, youngest MVP winner. Paced league with 48 touchdown passes and led Packers to top record in

NFC (13-3). Became second ever to earn at least four MVPs; had 13 games with two-

plus TD passes and zero INTs, most in NFL history. League leader in both passing yards (5,250) and touchdown passes (41), becoming third player ever to win a second MVP before 28th birthday.

Total Associated Press NFL MVPs: 64 Five-time Winner: Peyton Manning Four-time Winner: Aaron Rodgers

Three-time Winners: Tom Brady, Jim Brown, Brett Favre, Johnny Unitas Two-time Winners: Patrick Mahomes, Joe Montana, Kurt Warner, Steve Young

#### ASSOCIATED PRESS MVPs WHO WON SUPER BOWL/ NFL CHAMPIONSHIP IN SAME SEASON: 14

1961	Paul Hornung	Green Bay Packers						
1962	Jim Taylor	Green Bay Packers						
1966	Bart Starr	Green Bay Packers						
1968	Earl Morrall	Baltimore Colts						
1978	Terry Bradshaw	Pittsburgh Steelers						
1982	Mark Moseley	Washington Redskins						
1986	Lawrence Taylor	New York Giants						
1989	Joe Montana	San Francisco 49ers						
1993	Emmitt Smith	Dallas Cowboys						
1994	Steve Young	San Francisco 49ers						
1996	Brett Favre	Green Bay Packers						
1998	Terrell Davis	Denver Broncos						
1999	Kurt Warner	St. Louis Rams						
2022	Patrick Mahomes	Kansas City Chiefs						

## ASSOCIATED PRESS NFL MVP BY POSITION

Ouarterback: 45 Kicker: Running Back: 16 Linebacker: Defensive Tackle: 1

## ASSOCIATED PRESS MVPs BY TEAM

- 10 Green Bay Packers 9 Indianapolis/ Baltimore Colts
- 5 San Francisco 49ers
- 4 Cleveland Browns Los Angeles/ St. Louis Rams
- 3 Denver Broncos Minnesota Vikings New England Patriots Oakland/Los Angeles/ Las Vegas Raiders
- Washington Commanders 2 Buffalo Bills
  - Cincinnati Bengals Houston Oilers/ Tennessee Titans
- Atlanta Falcons Baltimore Ravens Carolina Panthers Chicago Bears Dallas Cowboys **Detroit Lions** Miami Dolphins New York Giants Pittsburgh Steelers Los Angeles/

San Ďiego Chargers

Seattle Seahawks





1

The award was shared in 1997 and 2003.



#### ASSOCIATED PRESS NFL AWARDS AP OFFENSIVE PLAYER OF THE YEAR Troy Stradford Miami Dolphins Buffalo Bills Oakland Raiders Minnesota Vikings John Stephens Barry Sanders Emmitt Smith New England Patriots O.J. Simpson RB 1988 RB 1974 QB QB 1989 RR Detroit Lions Dallas Cowbovs Ken Stabler 1975 Fran Tarkenton 1990 RB Baltimore Colts 1991 Leonard Russell RB New England Patriots 1976 Bert Jones QB 1977 Walter Payton RB Chicago Bears 1992 Carl Pickens Cincinnati Bengals 1978 Earl Campbell RB Houston Oilers 1993 Jerome Bettis RB Los Angeles Rams 1979 Earl Campbell RB Houston Oilers 1994 Marshall Faulk RB Indianapolis Colts New England Patriots 1980 Earl Campbell RB Houston Oilers 1995 Curtis Martin RB Eddie George Warrick Dunn Randy Moss Houston Oilers Tampa Bay Buccaneers Minnesota Vikings 1981 Cincinnati Bengals 1006 RR Ken Anderson QB San Diego Chargers Washington Redskins QB QB 1997 1982 Dan Fouts RB 1983 Joe Theismann 1998 WR Miami Dolphins 1999 Edgerrin James Indianapolis Colts 1984 Dan Marino QB RB 1985 Marcus Allen RΒ Los Angeles Raiders 2000 Mike Anderson RB Denver Broncos Anthony Thomas Clinton Portis 1986 Eric Dickerson RB Los Angeles Rams 2001 RB Chicago Bears 1987 Jerry Rice WR San Francisco 49ers 2002 RB Denver Broncos 1988 Roger Craig RB San Francisco 49ers 2003 Anquan Boldin Ben Roethlisberger WR Arizona Cardinals Pittsburgh Steelers Tampa Bay Buccaneers Tennessee Titans Minnesota Vikings San Francisco 49ers Houston Oilers 1989 Joe Montaña QB QB 2004 QB RB Warren Moon 2005 Carnell Williams 1990 1991 Thurman Thomas Buffalo Bills RB 2006 Vince Young 1992 Steve Young San Francisco 49ers Adrian Peterson RΒ QB 2007 1993 Jerry Rice WR San Francisco 49ers 2008 Matt Ryan QB Atlanta Falcons Barry Sanders Brett Favre Detroit Lions Green Bay Packers Denver Broncos Detroit Lions Percy Harvin 1994 RB 2009 WR Minnesota Vikings 1995 St. Louis Rams QB 2010 Sam Bradford QB Carolina Panthers 1996 Terrell Davis RR Cam Newton QB QB 2011 Washington Redskins 1997 RB 2012 Robert Griffin III Barry Sanders Green Bay Packers New York Giants Terrell Davis Denver Broncos Eddie Lacy Odell Beckham Jr. 1998 RB 2013 ŔΒ 1999 Marshall Faulk RB St. Louis Rams 2014 ŔΒ 2000 Marshall Faulk RB St. Louis Rams 2015 Todd Gurley St. Louis Rams Dallas Cowboys New Orleans Saints 2001 Marshall Faulk RB St. Louis Rams 2016 Dak Prescott QB Kansas City Chiefs Baltimore Ravens Indianapolis Colts Seattle Seahawks 2002 Priest Holmes RB 2017 Alvin Kamara RB Jamal Lewis Peyton Manning Shaun Alexander Saquon Barkley New York Giants Arizona Cardinals 2003 RB 2018 RB Kyler Murray Justin Herbert QB QB QB RB 2019 2004 2005 2020 Los Angeles Chargers 2006 LaDainian Tomlinson RB San Diego Chargers 2021 Ja'Marr Chase WR Cincinnati Bengals 2007 Tom Brady New England Patriots 2022 Garrett Wilson WR New York Jets 2008 Drew Brees QΒ New Orleans Saints AP DEFENSIVE PLAYER OF THE YEAR 2009 Chris Johnson RB Tennessee Titans New England Patriots New Orleans Saints Minnesota Vikings Pittsburgh Steelers 2010 Tom Brady QB 1971 Alan Page 1972 DT 2011 Drew Brees OB Ine Greene Adrian Peterson RB Minnesota Vikings 1973 2012 Dick Anderson Miami Dolphins 2013 Peyton Manning QB Denver Broncos 1974 Pittsburgh Steelers Joe Greene 2014 DeMarco Murray ŔΒ Dallas Cowboys 1975 Mel Blount Pittsburgh Steelers Pittsburgh Steelers Pittsburgh Steelers Dallas Cowboys Denver Broncos Tampa Bay Buccaneers Oakland Raiders 2015 Cam Newton QB Carolina Panthers 1976 Jack Lambert 2016 Matt Ryan QB Atlanta Falcons 1977 Harvey Martin DE Los Angeles Rams Kansas City Chiefs New Orleans Saints Tennessee Titans Todd Gurley Patrick Mahomes Michael Thomas 2017 RB 1978 Randý Gradishar LB Lee Roy Selmon Lester Hayes Lawrence Taylor 2018 1979 OB DF WR CB LB 2019 1980 2020 Derrick Henry RB 1981 New York Giants 2021 Cooper Kupp WR Los Angeles Rams 1982 Lawrence Taylor New York Giants 2022 Justin Jefferson WR Minnesota Vikings 1983 Doug Betters DE Miami Dolphins 1984 Kenny Easley Mike Singletary Seattle Seahawks AP OF ENSIVE ROOKIE OF THE YEAR ĽB Chicago Bears 1025 Cleveland Browns 1957 1986 New York Giants Philadelphia Eagles Jim Brown RR Lawrence Taylor LB Pittsburgh Steelers Detroit Lions Reggie White Mike Singletary DT 1958 Jimmy Orr Nick Pietrosante WR 1987 Chicago Bears Minnesota Vikings 1959 RB 1988 LB Detroit Lions Keith Millard 1960 Gail Cogdill WR 1989 DT 1961 Mike Ditka Chicago Bears 1990 Bruce Smith DE Buffalo Bills 1962 Ron Bull RB Chicago Bears 1991 Pat Swilling New Orleans Saints Cortez Kennedy 1963 Paul Flatley WR Minnesota Vikings 1992 DT Seattle Seahawks Washington Redskins 1964 1993 Charley Taylor WR Rod Woodson CB Pittsburgh Steelers Chicago Bears St. Louis Cardinals 1994 Deion Sanders Bryce Paup San Francisco 49ers Buffalo Bills 1965 Gale Sayers Johnny Roland RR CB 1966 1995 LB DE RB 1967 Mel Farr RB Detroit Lions 1996 Bruce Smith Buffalo Bills 1968 Earl McCullouch WR Detroit Lions 1997 Dana Stubblefield DT San Francisco 49ers Green Bay Packers Tampa Bay Buccaneers Baltimore Ravens New York Giants 1969 Calvin Hill RB Dallas Cowboys 1998 Reggie White DE Duane Thomas Dallas Cowboys Green Bay Packers 1970 RB 1999 Warren Sapp Ray Lewis Michael Strahan 1071 John Brockington RR 2000 LB 1972 Franco Harris Chuck Foreman RR Pittsburgh Steelers Minnesota Vikings 2001 DF Tampa Bay Buccaneers 1973 Derrick Brooks RB 2002 ΙR Baltimore Ravens 1974 Don Woods RB San Diego Chargers 2003 Ray Lewis Ed Reed LB 1975 Mike Thomas RB Washington Redskins 2004 Baltimore Ravens 1976 Sammy White WR Minnesota Vikings 2005 Brian Urlacher Chicago Bears 1977 Tony Dorsett RB Dallas Cowboys 2006 Jason Taylor DE Miami Dolphins Indianapolis Colts Pittsburgh Steelers Green Bay Packers Pittsburgh Steelers 1978 Earl Campbell RB Houston Oilers 2007 Bob Sanders ĽB Ottis Anderson St. Louis Cardinals Detroit Lions 1979 James Harrison RB 2008 Charles Woodson 1980 Billy Sims RB 2009 CB George Rogers Marcus Allen New Orleans Saints 1981 RB 2010 Troy Polamalu Terrell Suggs ĽB 1982 RB Los Angeles Raiders 2011 Baltimore Ravens 1983 Eric Dickerson RB Los Angeles Rams 2012 J.J. Watt DE Houston Texans Louis Lipps Luke Kuechly 1984 WR Pittsburgh Steelers 2013 LB Carolina Panthers 1985 Eddie Brown WR Cincinnati Bengals 2014 J.J. Watt DF Houston Texans



2015

LL Watt

New Orleans Saints

Houston Texans

1986

Rueben Maves



2016 2017 2018 2019 2020 2021 2022	Khalil Mack Aaron Donald Aaron Donald Stephon Gilmore Aaron Donald T.J. Watt Nick Bosa	DE DT DT CB DT LB	Oakland Raiders Los Angeles Rams Los Angeles Rams New England Patriots Los Angeles Rams Pittsburgh Steelers San Francisco 49ers	2011 2012 2013 2014 2015 2016 2017	Matthew Stafford Peyton Manning Philip Rivers Rob Gronkowski Eric Berry Jordy Nelson Keenan Allen	QB QB QB TE S WR	Detroit Lions Denver Broncos San Diego Chargers New England Palriots Kansas City Chiefs Green Bay Packers Los Angeles Chargers
				2018	Andrew Luck	QB	Indianapolis Colts
1967	FENSIVE ROOKIE OF Lem Barney	CB	Detroit Lions	2019 2020	Ryan Tannehill Alex Smith	QB QB	Tennessee Titans Washington Football Team
1968	Claude Humphrey	DE	Atlanta Falcons	2021	Joe Burrow	QB	Cincinnati Bengals
1969 1970	Joe Greene Bruce Taylor	DT CB	Pittsburgh Steelers San Francisco 49ers	2022 *The av	Geno Smith vard was shared in 200	QB 05.	Seattle Seahawks
1971	Isiah Robertson	LB	Los Angeles Rams				
1972 1973	Willie Buchanon Wally Chambers	CB DT	Green Bay Packers Chicago Bears	AP CO. 1957	ACH OF THE YEAR George Wilson	Detroit	Linns
1974	Jack Lambert	LB	Pittsburgh Steelers	1958	Weeb Ewbank		re Colts
1975 1976	Robert Brazile	LB S	Houston Oilers	1959 1960	Vince Lombardi Buck Shaw		Bay Packers
1970	Mike Haynes A.J. Duhe	DT	New England Patriots Miami Dolphins	1960	Allie Sherman		elphia Eagles ork Giants
1978	Al Baker	DE	Detroit Lions	1962	Allie Sherman	New Yo	ork Giants
1979 1980*	Jim Haslett Buddy Curry	LB LB	Buffalo Bills Atlanta Falcons	1963 1964	George Halas Don Shula		o Bears ore Colts
	Al Richardson	LB	Atlanta Falcons	1965	George Halas	Chicago	o Bears
1981 1982	Lawrence Taylor Chip Banks	LB LB	New York Giants Cleveland Browns	1966 1967*	Tom Landry George Allen		Cowboys geles Rams
1983	Vernon Maxwell	LB	Baltimore Colts	1707	Don Shula		ore Colts
1984	Bill Maas	NT	Kansas City Chiefs	1968	Don Shula		ore Colts
1985 1986	Duane Bickett John Offerdahl	LB LB	Indianapolis Colts Miami Dolphins	1969 1970	Bud Grant Paul Brown		ota Vikings iati Bengals
1987	Shane Conlan	LB	Buffalo Bilİs	1971	George Allen	Washin	gton Redskins
1988 1989	Erik McMillan Derrick Thomas	S LB	New York Jets Kansas City Chiefs	1972 1973	Don Shula Chuck Knox		Dolphins geles Rams
1990	Mark Carrier	S	Chicago Bears	1974	Don Coryell		is Cardinals
1991 1992	Mike Croel	LB CB	Denver Broncos	1975	Ted Marchibroda		ore Colts and Browns
1992	Dale Carter Dana Stubblefield	DT	Kansas City Chiefs San Francisco 49ers	1976 1977	Forrest Gregg Red Miller		Broncos
1994	Tim Bowens	DT	Miami Dolphins	1978	Jack Patera	Seattle	Seahawks
1995 1996	Hugh Douglas Simeon Rice	DE DE	New York Jets Arizona Cardinals	1979 1980	Jack Pardee Chuck Knox	wasnin Buffalo	igton Redskins Rills
1997	Peter Boulware	LB	Baltimore Ravens	1981	Bill Walsh	San Fra	ancisco 49ers
1998 1999	Charles Woodson Jevon Kearse	CB DE	Oakland Raiders Tennessee Titans	1982 1983	Joe Gibbs Joe Gibbs		igton Redskins igton Redskins
2000	Brian Urlacher	LB	Chicago Bears	1984	Chuck Knox		Seahawks
2001	Kendrell Bell	LB	Pittsburgh Steelers	1985	Mike Ditka	Chicago	o Bears
2002 2003	Julius Peppers Terrell Suggs	DE LB	Carolina Panthers Baltimore Ravens	1986 1987	Bill Parcells Jim Mora		ork Giants rleans Saints
2004	Jonathan Vilma	LB	New York Jets	1988	Mike Ditka	Chicago	o Bears
2005 2006	Shawne Merriman DeMeco Ryans	LB LB	San Diego Chargers Houston Texans	1989 1990	Lindy Infante Jimmy Johnson		Bay Packers Cowboys
2007	Patrick Willis	LB	San Francisco 49ers	1991	Wayne Fontes	Detroit	
2008	Jerod Mayo	LB LB	New England Patriots	1992 1993	Bill Cowher		rgh Steelers
2009 2010	Brian Cushing Ndamukong Suh	DT	Houston Texans Detroit Lions	1993	Dan Reeves Bill Parcells		ork Giants ngland Patriots
2011	Von Miller	LB	Denver Broncos	1995	Ray Rhodes	Philade	elphia Eagles
2012 2013	Luke Kuechly Sheldon Richardson	LB DI	Carolina Panthers New York Jets	1996 1997	Dom Capers Jim Fassel		a Panthers ork Giants
2014	Aaron Donald	DT	St. Louis Rams	1998	Dan Reeves	Atlanta	Falcons
2015 2016	Marcus Peters Joey Bosa	CB DE	Kansas Clty Chiefs San Diego Chargers	1999 2000	Dick Vermeil Jim Haslett		is Rams rleans Saints
2017	Marshon Lattimore	CB	New Orleans Saints	2001	Dick Jauron	Chicago	o Bears
2018	Darius Leonard	LB DE	Indianapolis Colts	2002 2003	Andy Reid		elphia Eagles
2019	Nick Bosa Chase Young	DE	San Francisco 49ers Washington Football Team	2003	Bill Belichick Marty Schottenheimer		ngland Patriots ego Chargers
2021	Micah Parsons	LB	Dallas Čowboys	2005	Lovie Smith	Chicag	o Bears
2022 *The av	Sauce Gardner ward was shared in 198	CB R0	New York Jets	2006 2007	Sean Payton Bill Belichick	New Fr	rleans Saints ngland Patriots
				2008	Mike Smith	Atlanta	Falcons
AP CO 1998	MEBACK PLAYER O Doug Flutie	F THE \ QB	<b>/EAR</b> Buffalo Bills	2009 2010	Marvin Lewis Bill Belichick		nati Bengals ngland Patriots
1999	Bryant Young	DT	San Francisco 49ers	2011	Jim Harbaugh	San Fra	ancisco 49ers
2000	Joe Johnson	DE	New Orleans Saints	2012	Bruce Arians	Indiana	polis Colts
2001 2002	Garrison Hearst Tommy Maddox	RB QB	San Francisco 49ers Pittsburgh Steelers	2013 2014	Ron Rivera Bruce Arians		a Panthers a Cardinals
2003	Jon Kitna	QB	Cincinnati Bengals	2015	Ron Rivera	Carolin	a Panthers
2004 2005*	Drew Brees Steve Smith	QB WR	San Diego Chargers Carolina Panthers	2016 2017	Jason Garrett Sean McVay		Cowboys geles Rams
	Tedy Bruschi	LB	New England Patriots	2018	Matt Nagy	Chicago	o Bears
2006 2007	Chad Pennington	QB DE	New York Jets Dallas Cowboys	2019 2020	John Harbaugh Kevin Stefanski		ore Ravens and Browns
2007	Greg Ellis Chad Pennington	QB	Miami Dolphins	2020	Mike Vrabel		see Titans
2009	Tom Brady	QB	New England Patriots	2022	Brian Daboll	New Yo	ork Giants
2010	Michael Vick	QB	Philadelphia Eagles	rne av	vard was shared in 196	J/.	





## **NO. 1 DRAFT CHOICES NO. 1 DRAFT CHOICES** Season Date Team Player Position 2022 ......April 28-30 .............Jacksonville Jaguars ...........Travon Walker .......LB .............Georgia 2021 April 29-May 1 Jacksonville Jaguars Trevor Lawrence OB Clemson 2019 April 25-27 Arizona Cardinals Kyler Murray. OB. Oklahoma 2018 April 26-28 Cleveland Browns Baker Mayfield QB. Oklahoma 2017 .....April 27-29 ......Cleveland Browns ......Myles Garrett ......DE .......Texas A&M 2016 April 28-30 Los Angeles Rams Jared Goff OB California 2015 April 30-May 2 Tampa Bay Buccaneers Jameis Winston OB Florida State 2013 April 25-27 Kansas City Chiefs. Eric Fisher T Central Michigan 2012 April 26-28 Indianapolis Colts Andrew Luck QB Stanford 2010 ......April 22-24 .......St. Louis Rams .......Sam Bradford .......QB ........QB ............Qklahoma 2009 .......April 25-26 ..... 2006.....April 29-30.......DE......North Carolina State 2005 .....April 23-24 .......San Francisco 49ers ......Alex Smith ......QB.......Utah 2004 April 24-25 San Diego Chargers Eli Manning QB Mississippi 2003 April 26-27 Cincinnati Bengals Carson Palmer QB Southern California 2001 ......April 21-22 ........Atlanta Falcons .......Michael Vick .......QB ..........Virginia Tech 1999 April 17-18 Cleveland Browns Tim Couch QB Kentucky 1998 April 18-19 Indianapolis Colts Peyton Manning QB Tennessee 1997. April 19-20 St. Louis Rams. Orlando Pace. T Ohio State 1996. April 20-21 New York Jets. Keyshawn Johnson. WR Southern California 1995 April 22-23 Cincinnati Bengals Ki-Jana Carter RB Penn State 1994 April 24-25 Cincinnati Bengals Dan Wilkinson DT Ohio State 1992 April 26-27 Indianapolis Colts Steve Emtman DT Washington 1991 April 21-22 Dallas Cowboys Russell Maryland DT Miami (Fla.) 1990 April 22-23 Indianapolis Colts Jeff George OB Illinois 1989 April 23-24 Dallas Cowboys Troy Aikman OB UCLA 1988 April 24-25 Atlanta Falcons Aundray Bruce LB Auburn 1987 April 28-29 Tampa Bay Buccaneers Vinny Testaverde QB Miami (Fla.) 1986 April 29-30 Tampa Bay Buccaneers Bo Jackson RB Auburn 1985 April 30-May 1. Buffalo Bills Bruce Smith DE Virginia Tech 1984 May 1-2 New England Patriots Irving Fryar WR Nebraska 1982 ......April 27-28 ......DT ......DT ......Texas 1980. April 29-30. Detroit Lions. Billy Sims. RB. Oklahoma 1979. ...May 3-4. Buffalo Bills. Tom Cousineau. LB. ...Ohio State 1978 May 2-3 Houston Oilers Earl Campbell RB Texas 1977 May 3-4 Tampa Bay Buccaneers Ricky Bell RB Southern California 1976 April 8-9 Tampa Bay Buccaneers Lee Roy Selmon DE Oklahoma 1973 Jan. 30-31 Houston Oilers John Matuszak DE Tampa 1972 ......Feb. 1-2 ........DE .......Notre Dame 1971 Jan. 28-29 New England Patriots Jim Plunkett QB Stanford 1970 Jan. 27-28 Pittsburgh Steelers Terry Bradshaw QB Louisiana Tech 1969 ......Jan. 28-29 ........RB .........Southern California 1968. Jan. 30-31 Minnesota Vikings Ron Yary. T Southern California 1967. March 14 Baltimore Colts. Bubba Smith DT. Michigan State 1965 Nov. 28, 1964 New York Giants Tucker Frederickson RB Auburn Nov. 28, 1964 Houston Oilers (AFL) Lawrence Elkins E Baylor Dec. 2, 1963 San Francisco 49ers Dave Parks E Texas Tech Nov. 30, 1963 Boston Patriots (AFL) Jack Concannon QB Boston College Dec. 3, 1962 .......QB ......Oregon State Dec. 4, 1961 Washington Redskins Ernie Davis RB Syracuse Dec. 2, 1961 Oakland Raiders (AFL) Roman Gabriel QB North Carolina State

2023 NFL Record & Fact Book





			NO. 1	DRAFT	CHOICES
Season	Date	Team	Player	Position	College
1961	Dec. 27-28, 1960	Minnesota Vikings	Tommy Mason	RB	Tulane
	Nov. 23, 1960	Buffalo Bills (AFL)	Ken Rice	G	Auburn
1960	Nov. 30, 1959	Los Angeles Rams	Billy Cannon	RB	LSU
	Nov. 22, Dec. 2, 1959	(AFL had no formal first pick)	,		
	Dec. 2, 1958				
1958	Dec. 2, 1957	Chicago Cardinals	King Hill	QB	Rice
1957	Nov. 27, 1956	Green Bay Packers	Paul Hornung	HB	Notre Dame
1956	Nov. 29, 1955	Pittsburgh Steelers	Gary Glick	DB	Colorado A&M
1955	Jan. 27-28	Baltimore Colts	George Shaw	QB	Oregon
1954	Jan. 28	Cleveland Browns	Bobby Garrett	QB	Stanford
1953	Jan. 22	San Francisco 49ers	Harry Babcock	E	Georgia
1952	Jan. 17	Los Angeles Rams	Bill Wade	QB	Vanderbilt
	Jan. 18-19				
	Jan. 21-22				
1949	Dec. 21, 1948	Philadelphia Eagles	Chuck Bednarik		Pennsylvania
	Dec. 19, 1947				
	Dec. 16, 1946				
1946	Jan. 14	Boston Yanks	Frank Dancewicz	QB	Notre Dame
1945	April 6	Chicago Cardinals	Charley Trippi	HB	Georgia
1944	April 19	Boston Yanks	Angelo Bertelli	QB	Notre Dame
1943	April 8	Detroit Lions	Frank Sinkwich	HB	Georgia
1942	Dec. 22, 1941	Pittsburgh Steelers	Bill Dudley	HB	Virginia
1941	Dec. 10, 1940	Chicago Bears	Tom Harmon	HB	Michigan
1940	Dec. 9, 1939	Chicago Cardinals	George Cafego	HB	Tennessee
1939	Dec. 8, 1938	Chicago Cardinals	Ki Aldrich		TCU
1938	Dec. 12, 1937	Cleveland Rams	Corbett Davis	FB	Indiana
1937	Dec. 12, 1936	Philadelphia Eagles	Sam Francis	FB	Nebraska
1936	Feb. 8	Philadelphia Eagles	Jay Berwanger	HB	Chicago
Note: Fro	nm 1947 through 1958, the first selection	on in the draft was a Bonus pick, a	warded to the winner	er of a random d	draw. That club, in turn,
forfeited	its last-round draft choice. The	winner of the Bonus choice v	vas eliminated fro	om future draw	vs. The system was
abolished	l after 1958, by which time all clubs ha	nd received a Bonus choice.			

## **DRAFT LOCATION HISTORY**

Draft Location		Draft Location	City
1936Ritz-Carlton		2006-14Radio City Music Hall	
1937Hotel Lincoln			
1938Hotel Sherman		2017Benjamin Franklin Parkway	
1939Hotel New Yorker		2018AT&T Stadium	
1940Schroeder Hotel		2019Downtown Nashville	
1941Willard Hotel		2020Virtual Draft (COVID-19 pandemic)	
1942-44Palmer House		2021Downtown Cleveland	
1945-47Hotel Commodore		2022Las Vegas Boulevard/surrounding	
1948Hotel Fort Pitt		2023Downtown Kansas City	
1949-50Bellevue-Stratford Hotel		2024Downtown Detroit	
1951Blackstone Hotel	Chicago	2025Lambeau Field/Green Bay	Green Bay
1952Hotel Statler	New York		
1953-54Bellevue-Stratford Hotel	Philadelphia	NO. 1 DRAFT CHOICES BY	
1955Warwick Hotel	New York	Quarterbacks:	38
1956Bellevue-Stratford Hotel (Rounds 1-3) .	Philadelphia	Running Backs:	23
Ambassador Hotel (Rounds 4-30)	Los Angeles	Defensive Linemen:	15
1957Warwick Hotel (Rounds 1-4)	Philadelphia	Offensive Linemen:	7
Bellevue-Stratford Hotel (Rounds 5-30)	Philadelphia	Wide Receivers:	6
1958-61Warwick Hotel	Philadelphia	Linebackers:	4
1962-64Sheraton Hotel	Chicago	Defensive Backs:	1
1965-66Summit Hotel	New York		
1967Hotel Gotham	New York	NFL DRAFT, NUMBER OF	ROUNDS
1968-71Belmont Plaza Hotel	New York	1936:	9
1972Essex House	New York	1937:	10
1973-74Americana Hotel	New York	1938-42:	22
1975Hilton Hotel	New York	1943-48:	32
1976-78Roosevelt Hotel	New York	1949:	25
1979Waldorf	New York	1950-59:	30
1980-83Sheraton Hotel	New York	1960-66:	20
1984-85Omni Park Central Hotel	New York	1967-76:	17
1986-94Marriott Marquis	New York	1977-92:	12
1995-2004Theatre at Madison Square Garden		1993:	8
2005Jacob Javits Convention Center		1994-2023:	7





## FIRST-ROUND SELECTIONS

If club had no first-round selection, first player drafted is listed with round in parentheses.

#### ARIZONA CARDINALS

1936 Jim Lawrence, TCU, B1937 Ray Buivid, Marquette, B1938 Jack Robbins, Arkansas, B

1939 Charles (Ki) Aldrich, TCU, C

1940 George Cafego, Tennessee, B1941 John Kimbrough, Texas A&M, B

1942 Steve Lach, Duke, B 1943 Glenn Dobbs, Tulsa, B 1944 Pat Harder, Wisconsin, B

1945 Charley Trippi, Georgia, B1946 Dub Jones, LSU, B

1947 DeWitt (Tex) Coulter, Army, T
1948 Jim Spavital, Oklahoma A&M, B
1949 Bill Fischer, Notre Dame, G

1950 Jack Jennings, Ohio State, T (2) 1951 Jerry Groom, Notre Dame, C

1952 Ollie Matson, San Francisco, B 1953 Johnny Olszewski, California, B 1954 Lamar McHan, Arkansas, B 1955 Max Boydston, Oklahoma, E

1956 Joe Childress, Auburn, B 1957 Jerry Tubbs, Oklahoma, C 1958 King Hill, Rice, B

John David Crow, Texas A&M, B 1959 Bill Stacy, Mississippi State, B 1960 George Izo, Notre Dame, QB

1961 Ken Rice, Auburn, T 1962 Fate Echols, Northwestern, DT

Irv Goode, Kentucky, C 1963 Jerry Stovall, LSU, S Don Brumm, Purdue, DE

1964 Ken Kortas, Louisville, DT 1965 Joe Namath, Alabama, QB

1966 Carl McAdams, Oklahoma, LB1967 Dave Williams, Washington, WR1968 MacArthur Lane, Utah State, RB

1968 MacArthur Lane, Otan State, R
1969 Roger Wehrli, Missouri, DB
1970 Larry Stegent, Texas A&M, RB
1971 Norm Thompson, Utah, CB

1972 Ahmad Rashad, Oregon, RB-WR1973 Dave Butz, Purdue, DT

1974 J.V. Cain, Colorado, TE1975 Tim Gray, Texas A&M, DB1976 Mike Dawson, Arizona, DT

1976 Mike Dawson, Arizona, DT1977 Steve Pisarkiewicz, Missouri, QB1978 Steve Little, Arkansas, K

Steve Little, Arkansas, K
 Ken Greene, Washington State, DB
 Ottis Anderson, Miami, RB

1979 Ottis Anderson, Miami, RB 1980 Curtis Greer, Michigan, DE

1981 E.J. Junior, Alabama, LB
1982 Luis Sharpe, UCLA, T
1983 Leonard Smith, McNeese St., DB

1983 Leonard Smith, McNeese St., DB1984 Clyde Duncan, Tennessee, WR1985 Freddie Joe Nunn, Mississippi, LB

1986 Anthony Bell, Michigan State, LB 1987 Kelly Stouffer, Colorado State, QB

1988 Ken Harvey, California, LB 1989 Eric Hill, LSU, LB

Joe Wolf, Boston College, G 1990 Anthony Thompson, Indiana, RB (2) 1991 Eric Swann, No College, DE

1991 Eric Swann, No College, DE 1992 Tony Sacca, Penn State, QB (2) 1993 Garrison Hearst, Georgia, RB

Ernest Dye, South Carolina, T 1994 Jamir Miller, UCLA, LB 1995 Frank Sanders, Auburn, WR (2)

1996 Simeon Rice, Illinois, DE 1997 Tom Knight, Iowa, DB

1998 Andre Wadsworth, Florida St., DE

1999 David Boston, Ohio State, WR L.J. Shelton, Eastern Michigan, T

2000 Thomas Jones, Virginia, RB
2001 Leonard Davis, Texas, T
2002 Wendell Bryant, Wisconsin, DT

2002 Weilden Bryant, Wisconsin, DT 2003 Bryant Johnson, Penn State, WR Calvin Pace, Wake Forest, DE

2004 Larry Fitzgerald, Pittsburgh, WR2005 Antrel Rolle, Miami, DB

2006 Matt Leinart, Southern California, QB
2007 Levi Brown, Penn State, T
2008 Dominique Rodgers-Cromartie, Tenn. St., DB

2009 Beanie Wells, Ohio State, RB 2010 Dan Williams, Tennessee, DT 2011 Patrick Peterson, Louisiana St., DB

2012 Michael Floyd, Notre Dame, WR 2013 Jonathan Cooper, North Carolina, G

2014 Deone Bucannon, Washington St., DB 2015 D.J. Humphries, Florida, T 2016 Robert Nkemdiche, Mississippi, DT

2017 Haason Reddick, Temple, LB 2018 Josh Rosen, UCLA, QB

2019 Kyler Murray, Oklahoma, QB 2020 Isaiah Simmons, Clemson, LB 2021 Zaven Collins, Tulsa, LB

2021 Zaven Collins, Tulsa, LB
2022 Trey McBride, Colorado State, TE (2)
2023 Paris Johnson, Ohio State, T

#### ATLANTA FALCONS

1966 Tommy Nobis, Texas, LB Randy Johnson, Texas A&I, QB 1967 Leo Carroll, San Diego St., DE (2)

1968 Claude Humphrey, Tennessee St., DE1969 George Kunz, Notre Dame, T1970 John Small, Citadel, LB

1971 Joe Profit, Northeast Louisiana, RB
1972 Clarence Ellis, Notre Dame, DB
1973 Greg Marx, Notre Dame, DT (2)

1974 Gerald Tinker, Kent State, WR (2)
1975 Steve Bartkowski, California, QB
1976 Bubba Bean, Texas A&M, RB

1977 Warren Bryant, Kentucky, T Wilson Faumuina, San Jose St., DT1978 Mike Kenn, Michigan, T

1979 Don Smith, Miami, DE
1980 Junior Miller, Nebraska, TE
1981 Bobby Butler, Florida State, DB
1982 Corold Riggs Arizona State, DB

1982 Gerald Riggs, Arizona State, BB 1983 Mike Pitts, Alabama, DE 1984 Rick Bryan, Oklahoma, DT

1984 Rick Bryan, Oklahoma, DT
1985 Bill Fralic, Pittsburgh, T
1986 Tony Casillas, Oklahoma, NT
Tim Green, Syracuse, LB

1987 Chris Miller, Oregon, QB
1988 Aundray Bruce, Auburn, LB
1989 Deion Sanders, Florida State, DB
Shawn Collins, No. Arizona, WR

1990 Steve Broussard, Washington St., RB
 1991 Bruce Pickens, Nebraska, DB
 Mike Pritchard, Colorado, WR
 1992 Bob Whitfield, Stanford, T

Tony Smith, So. Mississippi, RB 1993 Lincoln Kennedy, Washington, T 1994 Bert Emanuel, Rice, WR (2)

1995 Devin Bush, Florida State, DB
1996 Shannon Brown, Alabama, DT (3)
1997 Michael Booker, Nebraska, DB
1998 Keith Brooking, Georgia Tech, LB

1999 Patrick Kerney, Virginia, DE
2000 Travis Claridge, Southern California, T (2)
2001 Michael Vick, Virginia Tech, QB
2002 T.J. Duckett, Michigan State, RB

2003 Bryan Scott, Penn State, DB (2)

2004 DeAngelo Hall, Virginia Tech, DB Michael Jenkins, Ohio State, WR

2005 Roddy White, Ala.-Birmingham, WR
2006 Jimmy Williams, Virginia Tech, DB (2)
2007 Jamaal Anderson, Arkansas, DE

2008 Matt Ryan, Boston College, QB
 Sam Baker, Southern California, T
 2009 Peria Jerry, Mississippi, DT

2010 Sean Weatherspoon, Missouri, LB
2011 Julio Jones, Alabama, WR
2012 Peter Konz, Wisconsin, G (2)

2013 Desmond Trufant, Washington, DB2014 Jake Matthews, Texas A&M, T

2015 Vic Beasley, Clemson, DE 2016 Keanu Neal, Florida, DB 2017 Takkarist McKinley, UCLA, DE

2018 Calvin Ridley, Alabama, WR 2019 Chris Lindstrom, Boston College, G

Kaleb McGary, Washington, Ť 2020 A.J. Terrell, Clemson, DB

2021 Kyle Pitts, Florida, TE2022 Drake London, Southern California, WR2023 Bijan Robinson, Texas, RB

## BALTIMORE RAVENS

1996 Jonathan Ogden, UCLA, T Ray Lewis, Miami, LB 1997 Peter Boulware, Florida State, DE

1998 Duane Starks, Miami, DB 1999 Chris McAlister, Arizona, DB 2000 Jamal Lewis, Tennessee, RB

 Jamal Lewis, Tennessee, RB Travis Taylor, Florida, WR
 Todd Heap, Arizona State, TE

 2002 Ed Reed, Miami, DB
 2003 Terrell Suggs, Arizona State, DE Kyle Boller, California, QB

2004 Dwan Edwards, Oregon St., DT (2) 2005 Mark Clayton, Oklahoma, WR 2006 Haloti Ngata, Oregon, DT

2007 Ben Grubbs, Auburn, G 2008 Joe Flacco, Delaware, QB 2009 Michael Oher, Mississippi, T 2010 Sergio Kindle, Texas, LB (2)

2011 Jimmy Smith, Colorado, DB 2012 Courtney Upshaw, Alabama, LB (2)

2013 Matt Elam, Florida, DB 2014 C.J. Mosley, Alabama, LB

2015 Breshad Perriman, Cenral Florida, WR
 2016 Ronnie Stanley, Notre Dame, T
 2017 Marlon Humphrey, Alabama, DB
 2018 Hayden Hurst, South Carolina, TE

Lamar Jackson, Louisville, QB 2019 Marquise Brown, Oklahoma, WR 2020 Patrick Queen, LSU, LB

2021 Rashod Bateman, Minnesota, WR Jayson Oweh, Penn State, LB 2022 Kyle Hamilton, Notre Dame, DB

Tyler Lindenbaum, Iowa, C 2023 Zay Flowers, Boston College, WR

## BUFFALO BILLS

1960 Richie Lucas, Penn State, QB1961 Ken Rice, Auburn, T1962 Ernie Davis, Syracuse, RB

1963 Dave Behrman, Michigan State, C
1964 Carl Eller, Minnesota, DE
1965 Jim Davidson, Ohio State, T

1966 Mike Dennis, Mississippi, RB1967 John Pitts, Arizona State, S1968 Haven Moses, San Diego St., WR

1968 Haven Moses, San Diego St., WR1969 O.J. Simpson, Southern California, RB1970 Al Cowlings, Southern California, DE

1971 J.D. Hill, Arizona State, WR1972 Walt Patulski, Notre Dame, DE





## FIRST-ROUND SELECTIONS

			FIK51-F	<b>RUU</b>	ND SELECTIONS
1973	Paul Seymour, Michigan, TE	2005	Thomas Davis, Georgia, DB	1976	Dennis Lick, Wisconsin, T
	Joe DeLamielleure, Michigan St., G	2006	DeAngelo Williams, Memphis, RB	1977	Ted Albrecht, California, T
1974	Reuben Gant, Oklahoma State, TE	2007		1978	Brad Shearer, Texas, DT (3)
	Tom Ruud, Nebraska, LB	2008	Jonathan Stewart, Oregon, RB	1979	
	Mario Clark, Oregon, DB		Jeff Otah, Pittsburgh, T	4000	Al Harris, Arizona State, DE
	Phil Dokes, Oklahoma State, DT		Everette Brown, Florida St., DE (2)	1980	Otis Wilson, Louisville, LB
	Terry Miller, Oklahoma State, RB	2010	Jimmy Clausen, Notre Dame, QB (2)	1981	Keith Van Horne, Southern California, T
1979	Tom Cousineau, Ohio State, LB	2011	Cam Newton, Auburn, QB	1982	
1090	Jerry Butler, Clemson, WR Jim Ritcher, North Carolina St., C	2012 2013	Luke Kuechly, Boston College, LB Star Lotulelei, Utah, DT	1983	Jim Covert, Pittsburgh, T Willie Gault, Tennessee, WR
	Booker Moore, Penn State, RB	2013		1984	
	Perry Tuttle, Clemson, WR		Shaq Thompson, Washington, LB	1985	
	Tony Hunter, Notre Dame, TE	l	Vernon Butler, Louisiana Tech, DT	1986	
	Jim Kelly, Miami, QB		Christian McCaffrey, Stanford, RB	1987	
1984		2018	D.J. Moore, Maryland, WR	1988	Brad Muster, Stanford, RB
1985	Bruce Smith, Virginia Tech, DE	2019			Wendell Davis, Louisiana St., WR
	Derrick Burroughs, Memphis St., DB		Derrick Brown, Auburn, DT	1989	Donnell Woolford, Clemson, DB
1986	Ronnie Harmon, Iowa, RB	2021	Jaycee Horn, South Carolina, DB	1000	Trace Armstrong, Florida, DE
1007	Will Wolford, Vanderbilt, T	2022	Ikem Ekwonu, North Carolina State, T		Mark Carrier, Southern California, DB
1987	Shane Conlan, Penn State, LB Thurman Thomas, Oklahoma St., RB (2)	2023	Bryce Young, Alabama, QB	1991	Stan Thomas, Texas, T Alonzo Spellman, Ohio State, DE
	Don Beebe, Chadron, Neb., WR (3)		AGO BEARS	1993	
	James Williams, Fresno State, DB		Joe Stydahar, West Virginia, T	1994	John Thierry, Alcorn State, DE
	Henry Jones, Illinois, DB		Les McDonald, Nebraska, E	1995	
1992	John Fina, Arizona, T	1938 1939	Joe Gray, Oregon State, B Sid Luckman, Columbia, QB	1996	Walt Harris, Mississippi State, DB
	Thomas Smith, North Carolina, DB	1737	Bill Osmanski, Holy Cross, B	1997	
	Jeff Burris, Notre Dame, DB	1940	Clyde (Bulldog) Turner, Hardin-Simmons, C		Curtis Enis, Penn State, RB
	Ruben Brown, Pittsburgh, G	1941	Tom Harmon, Michigan, B	1999	
	Eric Moulds, Mississippi St., WR		Norm Standlee, Stanford, B	2000	
	Antowain Smith, Houston, RB Sam Cowart, Florida State, LB (2)		Don Scott, Ohio State, B	2001	David Terrell, Michigan, WR Marc Colombo, Boston College, T
	Antoine Winfield, Ohio State, DB		Frankie Albert, Stanford, B		Michael Haynes, Penn State, DE
	Erik Flowers, Arizona State, DE	1943	Bob Steber, Missouri, B	2000	Rex Grossman, Florida, QB
	Nate Clements, Ohio State, DB	1944	,	2004	Tommie Harris, Oklahoma, DT
	Mike Williams, Texas, T	1945 1946	Don Lund, Michigan, B Johnny Lujack, Notre Dame, QB	2005	Cedric Benson, Texas, RB
	Willis McGahee, Miami, RB	1947	Bob Fenimore, Oklahoma State, B	2006	
2004	Lee Evans, Wisconsin, WR	1717	Don Kindt, Wisconsin, B	2007	
0005	J.P. Losman, Tulane, QB	1948			Chris Williams, Vanderbilt, T
	Roscoe Parrish, Miami, WR (2) Donte' Whitner, Ohio State, DB		Max Bumgardner, Texas, E	2009 2010	
2000	John McCargo, North Carolina St., DT	1949	Dick Harris, Texas, C	2010	
2007	Marshawn Lynch, California, RB	1950	Chuck Hunsinger, Florida, B		Shea McClellin, Boise State, DE
	Leodis McKelvin, Troy, DB	1051	Fred Morrison, Ohio State, B	2013	
	Aaron Maybin, Penn State, DE	1951		2014	
	Eric Wood, Louisville, C		Billy Stone, Bradley, B Gene Schroeder, Virginia, E	2015	Kevin White, West Virginia, WR
	C.J. Spiller, Clemson, RB	1952			Leonard Floyd, Georgia, LB
	Marcell Dareus, Alabama, DT	1953	Billy Anderson, Compton (Calif.) J.C., B		Mitchell Trubisky, North Carolina, QB
	Stephon Gilmore, South Carolina, DB	1954			Roquan Smith, Georgia, LB
	E.J. Manuel, Florida State, QB Sammy Watkins, Clemson, WR	1955	Ron Drzewiecki, Marquette, B	2019	David Montgomery, Iowa State, RB (3) Cole Kmet, Notre Dame, TE (2)
	Ronald Darby, Florida State, DB (2)	1956	Menan (Tex) Schriewer, Texas, E	2020	
	Shag Lawson, Clemson, DE	1957	Earl Leggett, LSU, T	2022	
	Tre'Davious White, LSU, DB	1958	Chuck Howley, West Virginia, G	2023	Darnell Wright, Tennessee, T
2018	Josh Allen, Wyoming, QB	1959 1960	Don Clark, Ohio State, B Roger Davis, Syracuse, G		INNATI BENGALS
	Tremaine Edmunds, Virginia Tech, LB	1961			Bob Johnson, Tennessee, C
	Ed Oliver, Houston, DT		Ronnie Bull, Baylor, RB		Greg Cook, Cincinnati, QB
	A.J. Epenesa, Iowa, DE (2)		Dave Behrman, Michigan State, C		Mike Reid, Penn State, DT
	Gregory Rousseau, Miami (Fla.), DE Kaiir Elam, Florida, DB		Dick Evey, Tennessee, DT		Vernon Holland, Tennessee St., T
	Dalton Kincaid, Utah, TE	1965	Dick Butkus, Illinois, LB		Sherman White, California, DE
			Gale Sayers, Kansas, RB	1973	
	DLINA PANTHERS	10//	Steve DeLong, Tennessee, T	1974	
1995	Kerry Collins, Penn State, QB	1966	George Rice, LSU, DT Loyd Phillips, Arkansas, DE	1975	
	Tyrone Poole, Ft. Valley State, DB Blake Brockermeyer, Texas, T	1967		17/0	Billy Brooks, Oklahoma, WR Archie Griffin, Ohio State, RB
1996	Tim Biakabutuka, Michigan, RB	1969		1977	
1997			George Farmer, UCLA, WR (3)		Wilson Whitley, Houston, DT
	Jason Peter, Nebraska, DT	1971	Joe Moore, Missouri, RB		Mike Cobb, Michigan State, TE
	Chris Terry, Georgia, T (2)		Lionel Antoine, Southern Illinois, T	1978	Ross Browner, Notre Dame, DT



2000 Rashard Anderson, Jackson St., DB

2001 Dan Morgan, Miami, LB 2002 Julius Peppers, North Carolina, DE

2003 Jordan Gross, Utah, T 2004 Chris Gamble, Ohio State, DB Blair Bush, Washington, C

1979 Jack Thompson, Washington St., QB Charles Alexander, Louisiana St., RB

1980 Anthony Muñoz, Southern California, T 1981 David Verser, Kansas, WR



Craig Clemons, Iowa, DB

1973 Wally Chambers, Eastern Kentucky, DE
 1974 Waymond Bryant, Tennessee St., LB
 Dave Gallagher, Michigan, DT
 1975 Walter Payton, Jackson State, RB



## FIRST-ROUND SELECTIONS

FI	RST-ROUND SELEC	CTIC	ONS		
1092	Glen Collins, Mississippi State, DE	1070	Mike Phipps, Purdue, QB	1070	Duane Thomas, West Texas St., RB
	Dave Rimington, Nebraska, C	1770	Bob McKay, Texas, T	1971	
	Ricky Hunley, Arizona, LB	1971	Clarence Scott, Kansas State, CB		Bill Thomas, Boston College, RB
1701	Pete Koch, Maryland, DE	1972	Thom Darden, Michigan, DB		Billy Joe DuPree, Michigan St., TE
	Brian Blados, North Carolina, T	1973	Steve Holden, Arizona State, WR		Ed (Too Tall) Jones, Tennessee St., DE
1985	Eddie Brown, Miami, WR	.,,,	Pete Adams, Southern California, T		Charley Young, North Carolina St., RB
1700	Emanuel King, Alabama, LB	1974	Billy Corbett, Johnson C. Smith, T (2)	1975	Randy White, Maryland, LB
1986	Joe Kelly, Washington, LB		Mack Mitchell, Houston, DE	.,,,	Thomas Henderson, Langston, LB
	Tim McGee, Tennessee, WR		Mike Pruitt, Purdue, RB	1976	Aaron Kyle, Wyoming, DB
1987	Jason Buck, Brigham Young, DE		Robert Jackson, Texas A&M, LB		Tony Dorsett, Pittsburgh, RB
	Rickey Dixon, Oklahoma, DB	1978	Clay Matthews, Southern California, LB		Larry Bethea, Michigan State, DE
	Eric Ball, UCLA, RB (2)		Ozzie Newsome, Alabama, TE		Robert Shaw, Tennessee, C
1990	James Francis, Baylor, LB	1979	Willis Adams, Houston, WR	1980	Bill Roe, Colorado, LB (3)
1991	Alfred Williams, Colorado, LB	1980	Charles White, Southern California, RB	1981	Howard Richards, Missouri, T
1992	David Klingler, Houston, QB	1981	Hanford Dixon, So. Mississippi, DB	1982	Rod Hill, Kentucky State, DB
	Darryl Williams, Miami, DB	1982	Chip Banks, Southern California, LB		Jim Jeffcoat, Arizona State, DE
	John Copeland, Alabama, DE	1983	Ron Brown, Arizona State, WR (2)	1984	
	Dan Wilkinson, Ohio State, DT	1984	Don Rogers, UCLA, DB	1985	. 9
	Ki-Jana Carter, Penn State, RB	1985	Greg Allen, Florida State, RB (2)		Mike Sherrard, UCLA, WR
	Willie Anderson, Auburn, T	1986	Webster Slaughter, San Diego St., WR (2)	1987	
	Reinard Wilson, Florida State, LB	1987	Mike Junkin, Duke, LB		Michael Irvin, Miami, WR
1998	Takeo Spikes, Auburn, LB	1988	Clifford Charlton, Florida, LB		Troy Aikman, UCLA, QB
1000	Brian Simmons, North Carolina, LB	1989	Eric Metcalf, Texas, RB		Emmitt Smith, Florida, RB
	Akili Smith, Oregon, QB	1990	Leroy Hoard, Michigan, RB (2)	1991	
	Peter Warrick, Florida State, WR	1991 1992	Eric Turner, UCLA, DB		Alvin Harper, Tennessee, WR
	Justin Smith, Missouri, DE Levi Jones, Arizona State, T	1993	Tommy Vardell, Stanford, RB Steve Everitt, Michigan, C	1002	Kelvin Pritchett, Mississippi, DT Kevin Smith, Texas A&M, DB
	Carson Palmer, Southern California, QB	1994	Antonio Langham, Alabama, DB	1772	Robert Jones, East Carolina, LB
	Chris Perry, Michigan, RB	1777	Derrick Alexander, Michigan, WR	1993	
	David Pollack, Georgia, LB	1995	Craig Powell, Ohio State, LB	1994	
	Johnathan Joseph, South Carolina, DB	1999	Tim Couch, Kentucky, QB		Sherman Williams, Alabama, RB (2)
	Leon Hall, Michigan, DB	2000	Courtney Brown, Penn State, DE		Kavika Pittman, McNeese St., DE (2)
	Keith Rivers, Southern California, LB	2001	Gerard Warren, Florida, DT	1997	David LaFleur, LSU, TE
2009	Andre Smith, Alabama, T	2002	William Green, Boston College, RB	1998	Greg Ellis, North Carolina, DE
	Jermaine Gresham, Oklahoma, TE	2003	Jeff Faine, Norte Dame, C	1999	
	A.J. Green, Georgia, WR	2004	Kellen Winslow, Miami, TE		Dwayne Goodrich, Tennessee, DB (2)
2012	Dre Kirkpatrick, Alabama, DB	2005	Braylon Edwards, Michigan, WR	2001	
2012	Kevin Zeitler, Wisconsin, G	2006	Kamerion Wimbley, Florida St., DE		Roy Williams, Oklahoma, DB
	Tyler Eifert, Notre Dame, TE	2007	Joe Thomas, Wisconsin, T		Terence Newman, Kansas State, DB
	Darqueze Dennard, Michigan St., DB Cedric Ogbuehi, Texas A&M, T	2008	Brady Quinn, Notre Dame, QB Beau Bell, Nevada-Las Vegas, LB (4)		Julius Jones, Notre Dame, RB (2) DeMarcus Ware, Troy, DE
	William Jackson III, Houston, DB	2008		2003	Marcus Spears, Louisiana St., DE
	John Ross, Washington, WR	2010	Joe Haden, Florida, DB	2006	Bobby Carpenter, Ohio State, LB
	Billy Price, Ohio State, C	2011	Phil Taylor, Baylor, DT		Anthony Spencer, Purdue, LB
	Jonah Williams, Alabama, T		Trent Richardson, Alabama, RB		Felix Jones, Arkansas, RB
	Joe Burrow, LSU, QB		Brandon Weeden, Oklahoma St., QB		Mike Jenkins, South Florida, DB
2021	Ja'Marr Chase, LSU, WR	2013	Barkevious Mingo, Louisiana St., DE	2009	Jason Williams, Western Illinois, LB (3)
2022	Daxton Hill, Michigan, DB	2014	Justin Gilbert, Öklahoma St., DB	2010	Dez Bryant, Oklahoma State, WR
2023	Myles Murphy, Clemson, DE		Johnny Manziel, Texas A&M, QB	2011	Tyron Smith, Southern California, T
CLEVE	ELAND BROWNS	2015	, , ,		Morris Claiborne, Louisiana St., DB
	Ken Carpenter, Oregon State, B		Cameron Erving, Florida State, G		Travis Frederick, Wisconsin, C
	Ken Konz, LSU, B	2016			Zack Martin, Notre Dame, G
	Bert Rechichar, Tennessee, DB	2017	Myles Garrett, Texas A&M, DE		Byron Jones, Connecticut, DB
1	Harry Agganis, Boston U., QB		Jabrill Peppers, Michigan, DB David Njoku, Miami, TE		Ezekiel Elliott, Ohio State, RB Taco Charlton, Michigan, DE
1953	Doug Atkins, Tennessee, DE	2010			Leighton Vander Esch, Boise St., LB
1954	Bobby Garrett, Stanford, QB	2010	Baker Mayfield, Oklahoma, QB Denzel Ward, Ohio State, CB		Trysten Hill, Central Florida, DT (2)
	John Bauer, Illinois, G	2019	Greedy Williams, LSU, DB (2)		CeeDee Lamb, Oklahoma, WR
	Kurt Burris, Oklahoma, C		Jedrick Wills, Alabama, T	2021	
	Preston Carpenter, Arkansas, B	2021			Tyler Smith, Tulsa, T
	Jim Brown, Syracuse, RB	2022	Martin Emerson, Mississippi State, DB (3)		Mazi Smith, Michigan, DT
	Jim Shofner, TCU, DB Rich Kreitling, Illinois, DE	2023	Cedric Tillman, Tennessee, WR (3)		ER BRONCOS
	Jim Houston, Ohio State, DE	ΠΔΙΙ	AS COWBOYS		Roger LeClerc, Trinity, Conn., C
	Bobby Crespino, Mississippi, TE		None	1961	
	Gary Collins, Maryland, WR	1961	Bob Lilly, TCU, DT		Merlin Olsen, Utah State, DT
1	Leroy Jackson, Western Illinois, RB	1962	Sonny Gibbs, TCU, QB (2)		Kermit Alexander, UCLA, CB
1963	Tom Hutchinson, Kentucky, WR	1963	Lee Roy Jordan, Alabama, LB	1964	
	Paul Warfield, Ohio State, WR	1964	Scott Appleton, Texas, DT	1965	
	James Garcia, Purdue, T (2)	1965			Jerry Shay, Purdue, DT
1966	Milt Morin, Massachusetts, TE	1966	John Niland, Iowa, G	1967	Floyd Little, Syracuse, RB
	Bob Matheson, Duke, LB	1967			Curley Culp, Arizona State, DE (2)
	Marvin Upshaw, Trinity, Tex., DT-DE	1968	Dennis Homan, Alabama, WR	1969	
1969	Ron Johnson, Michigan, RB	1969	Calvin Hill, Yale, RB	1970	Bob Anderson, Colorado, RB





## FIRST-

1971	Marv Montgomery, Southern California, T
1972	Riley Odoms, Houston, TE
1973	Otis Armstrong, Purdue, RB
1974	Randy Gradishar, Ohio State, LB
1975 1976	Louis Wright, San Jose State, DB Tom Glassic, Virginia, G
1977	Steve Schindler, Boston College, G
1978	Don Latimer, Miami, DT
1979	Kelvin Clark, Nebraska, T
1980	Rulon Jones, Utah State, DE (2)
1981 1982	Dennis Smith, Southern California, DB Gerald Willhite, San Jose St., RB
1983	Chris Hinton, Northwestern, G
1984	Andre Townsend, Mississippi, DE (2)
1985	Steve Sewell, Oklahoma, RB
1986	Jim Juriga, Illinois, T (4)
1987 1988	Ricky Nattiel, Florida, WR Ted Gregory, Syracuse, NT
1989	Steve Atwater, Arkansas, DB
1990	Alton Montgomery, Houston, DB (2)
1991	Mike Croel, Nebraska, LB
1992	Tommy Maddox, UCLA, QB
1993 1994	Dan Williams, Toledo, DE Allen Aldridge, Houston, LB (2)
1995	Jamie Brown, Florida A&M, T (4)
1996	John Mobley, Kutztown, LB
1997	Trevor Pryce, Clemson, DT
1998	Marcus Nash, Tennessee, WR
1999 2000	Al Wilson, Tennessee, LB Deltha O'Neal, California, DB
2001	Willie Middlebrooks, Minnesota, DB
2002	Ashley Lelie, Hawaii, WR
2003	George Foster, Georgia, T
2004	D.J. Williams, Miami, LB
2005 2006	Darrent Williams, Oklahoma St., DB (2) Jay Cutler, Vanderbilt, QB
2007	Jarvis Moss, Florida, DE
2008	Ryan Clady, Boise State, T
2009	Knowshon Moreno, Georgia, RB
2010	Robert Ayers, Tennessee, DE Demaryius Thomas, Georgia Tech, WR
2010	Tim Tebow, Florida, QB
2011	Von Miller, Texas A&M, LB
2012	Derek Wolfe, Cincinnati, DT (2)
2013	Sylvester Williams, North Carolina, DT
2014	Bradley Roby, Ohio State, DB Shane Ray, Missouri, DE
2016	Paxton Lynch, Memphis, QB
2017	Garett Bolles, Utah, T
2018	Bradley Chubb, North Carolina St., DE
2019	Noah Fant, Iowa, TE
2020	Jerry Jeudy, Alabama, WR Patrick Surtain, Alabama, DB
2022	Nik Bonitto, Oklahoma, LB (2)
2023	Marvin Mims, Oklahoma, WR (2)
DETR	OIT LIONS
1936	Sid Wagner, Michigan State, G
1937	Lloyd Cardwell, Nebraska, B
1938 1939	Alex Wojciechowicz, Fordham, C John Pingel, Michigan State, B
1939	Doyle Nave, Southern California, B
1941	Jim Thomason, Texas A&M, B
1942	Bob Westfall, Michigan, B
1943	Frank Sinkwich, Georgia, B
1944 1945	Otto Graham, Northwestern, B Frank Szymanski, Notre Dame, C
1945	Bill Dellastatious, Missouri, B
1947	Glenn Davis, Army, B
1948	Y.A. Tittle, LSU, B
1949	John Rauch, Georgia, B
1950	Leon Hart, Notre Dame, E Joe Watson, Rice, C
1951	Dick Stanfel, San Francisco, G (2)
	. (/

1050	V-I- I T AOM D (2)
1952	Yale Lary, Texas A&M, B (3)
1953	Harley Sewell, Texas, G
1954	Dick Chapman, Rice, T
1955	Dave Middleton, Auburn, B
1956	Hopalong Cassady, Ohio Sta
	Pill Class Paylor C
1957	Bill Glass, Baylor, G
1958	Alex Karras, Iowa, T
1959	Nick Pietrosante, Notre Dame
	John Robinson, LSU, S
1960	
1961	Danny LaRose, Missouri, T (2
1962	John Hadl, Kansas, QB
1963	Daryl Sanders, Ohio State, T
1964	Pete Beathard, Southern Califor
1965	Tom Nowatzke, Indiana, RB
1966	Nick Eddy, Notre Dame, RB (
1967	Mel Farr, UCLA, RB
1968	Greg Landry, Massachusetts,
	Earl McCullouch, Southern Californ
10/0	
1969	Altie Taylor, Utah State, RB (2
1970	Steve Owens, Oklahoma, RB
1971	Bob Bell, Cincinnati, DT
1972	Herb Orvis, Colorado, DE
1973	Ernie Price, Texas A&I, DE
1974	Ed O'Neil, Penn State, LB
	Lynn Boden, South Dakota S
1975	
1976	James Hunter, Grambling, DI
	Lawrence Gaines, Wyoming,
1077	Walt Williams New Maying Ct. I
1977	Walt Williams, New Mexico St., I
1978	Luther Bradley, Notre Dame,
1979	Keith Dorney, Penn State, T
1980	
	Billy Sims, Oklahoma, RB
1981	Mark Nichols, San Jose State
1982	Jimmy Williams, Nebraska, L
1983	James Jones, Florida, RB
1984	David Lewis, California, TE
1985	Lomas Brown, Florida, T
1986	Chuck Long, Iowa, QB
1987	Reggie Rogers, Washington,
1988	Bennie Blades, Miami, DB
1989	Barry Sanders, Oklahoma St.
1990	
	Andre Ware, Houston, QB
1991	Herman Moore, Virginia, WR Robert Porcher, South Carolina
1992	Robert Porcher, South Carolina :
1993	Ryan McNeil, Miami, DB (2)
	Ryan Wichen, Mann, DD (2)
1994	Johnnie Morton, Southern Californ
1995	Luther Elliss, Utah, DT
1996	Reggie Brown, Texas A&M, L
1770	Treggie brown, rexus rusin, E
	Jeff Hartings, Penn State, G
1997	Bryant Westbrook, Texas, DB
1998	Terry Fair, Tennessee, DB
1999	
1999	Chris Claiborne, Southern Califor
	Aaron Gibson, Wisconsin, T
2000	Stockar McDougle, Oklahoma
2001	Jeff Backus, Michigan, T
2002	Joey Harrington, Oregon, QB
2003	Charles Rogers, Michigan Stat
2004	Roy Williams, Texas, WR
2001	Kovin Janes Virginia Took D
06	Kevin Jones, Virginia Tech, R
2005	Mike Williams, So. California,
2006	Ernie Sims, Florida State, LB
	Calvin Johnson Coordin Tool
2007	Calvin Johnson, Georgia Tec
2008	Gosder Cherilus, Boson Colle
2009	Matthew Stafford, Georgia, O Brandon Pettigrew, Oklahoma S Ndamukong Suh, Nebraska,
	Brandon Pettigrow Oklahoma S
2010	Malanda a C. L. Malandilla S
2010	ivuamukong Suh, Nebraska,
	Jahvid Best, California, RB Nick Fairley, Auburn, DT
2011	Nick Fairley Auburn DT
2012	Riley Reiff, Iowa, T
2013	Ezekiel Ansah, Brigham Your
2014	Eric Ebron, North Čarolina, T
2014 2015	Eric Ebron, North Čarolina, T Laken Tomlinson, Duke, G
2014	Eric Ebron, North Čarolina, T
2014 2015 2016	Eric Ebron, North Čarolina, T Laken Tomlinson, Duke, G Taylor Decker, Ohio State, T
2014 2015	Eric Ebron, North Čarolina, T Laken Tomlinson, Duke, G

Yale Lary, Texas A&W, B (3)	2018	T
Harley Sewell, Texas, G	2019	T.
Dick Chapman, Rice, T	2020	Je P
Dave Middleton, Auburn, B	2021 2022	A
Hopalong Cassady, Ohio State, B	2022	Ja
Bill Glass, Baylor, G	2023	
Alex Karras, Iowa, T Nick Pietrosante, Notre Dame, B	2023	Já
John Robinson, LSU, S		Jä
Danny LaRose, Missouri, T (2)	GREE	N
	1936	R
John Hadl, Kansas, QB	1937	Ε
Daryl Sanders, Ohio State, T	1938	С
Pete Beathard, Southern California, QB	1939	L
Tom Nowatzke, Indiana, RB	1940	Н
Nick Eddy, Notre Dame, RB (2)	1941	G
Mel Farr, UCLA, RB	1942	U
Greg Landry, Massachusetts, QB	1943	D
Earl McCullouch, Southern California, WR	1944	V
Altie Taylor, Utah State, RB (2)	1945	W
Steve Owens, Oklahoma, RB	1946	J
Bob Bell, Cincinnati, DT	1947	Ε
Herb Orvis, Colorado, DE	1948	Ε
Ernie Price, Texas A&I, DE	1949	S
Ed O'Neil, Penn State, LB	1950	C
Lynn Boden, South Dakota St., G	1951	В
James Hunter, Grambling, DB	1952	В
Lawrence Gaines, Wyoming, RB	1953	Α
Walt Williams, New Mexico St., DB (2)	1954	Α
Luther Bradley, Notre Dame, DB		٧
Keith Dorney, Penn State, T	1955	To
Billy Sims, Oklahoma, RB	1956	Já
Mark Nichols, San Jose State, WR	1957	Ρ
Jimmy Williams, Nebraska, LB		R
James Jones, Florida, RB	1958	D
David Lewis, California, TE	1959	R
Lomas Brown, Florida, T	1960	To
Chuck Long, Iowa, QB	1961	Н
Reggie Rogers, Washington, DE	1962	Ε
Bennie Blades, Miami, DB	1963	D
Barry Sanders, Oklahoma St., RB	1964	L
Andre Ware, Houston, QB	1965	D
Herman Moore, Virginia, WR		L
Robert Porcher, South Carolina St., DE	1966	Ji
Ryan McNeil, Miami, DB (2)		G
Johnnie Morton, Southern California, WR	1967	В
Luther Elliss, Utah, DT		D
Reggie Brown, Texas A&M, LB	1968	F
Jeff Hartings, Penn State, G		В
Bryant Westbrook, Texas, DB	1969	R
Terry Fair, Tennessee, DB	1970	N
Chris Claiborne, Southern California, LB		R
Aaron Gibson, Wisconsin, T	1971	J
Stockar McDougle, Oklahoma, T	1972	W
Jeff Backus, Michigan, T		J
Joey Harrington, Oregon, QB	1973	В
Charles Rogers, Michigan State, WR	1974	В
Roy Williams, Texas, WR	1975	В
Kevin Jones, Virginia Tech, RB Mike Williams, So. California, WR	1976	V
	1977	V
Ernie Sims, Florida State, LB		Ε
Calvin Johnson, Georgia Tech, WR	1978	Já
Gosder Cherilus, Boson College, T		J
Matthew Stafford, Georgia, QB	1979	Ε
Brandon Pettigrew, Oklahoma St., TE	1980	В
Ndamukong Suh, Nebraska, DT		G
Jahvid Best, California, RB	1981	R
Nick Fairley, Auburn, DT	1982	R
Riley Reiff, Iowa, T	1983	Т
Ezekiel Ansah, Brigham Young, DE	1984	Α
Eric Ebron, North Carolina, TE	1005	V

2018 Frank Ragnow, Arkansas, C 2019 T.J. Hockenson, Iowa, TE 2020 Jeff Okudah, Ohio State, DB 2021 Penei Sewell, Oregon, T 2022 Aidan Hutchinson, Michigan, DE Jameson Williams, Alabama, WR 2023 Jahmyr Gibbs, Alabama, RB Jack Campbell, Iowa, LB  GREEN BAY PACKERS 1936 Russ Letlow, San Francisco, G 1937 Eddie Jankowski, Wisconsin, B 1938 Cecil Isbell, Purdue, B 1939 Larry Buhler, Minnesota, B 1940 Harold Van Every, Minnesota, B 1941 George Paskvan, Wisconsin, B 1942 Urban Odson, Minnesota, T 1943 Dick Wildung, Minnesota, T 1944 Merv Pregulman, Michigan, G 1945 Walt Schlinkman, Texas Tech, B 1946 Johnny Strzykalski, Marquette, B 1947 Ernie Case, UCLA, B 1948 Earl (Jug) Girard, Wisconsin, B 1950 Clayton Tonnemaker, Minnesota, C 1951 Bob Gain, Kentucky, T 1952 Babe Parilli, Kentucky, QB 1953 Al Carmichael, Southern California, B 1954 Art Hunter, Notre Dame, T 1955 Veryl Switzer, Kansas State, B 1956 Jack Losch, Miami, B 1957 Paul Hornung, Notre Dame, B 1960 Ron Kramer, Michigan, E 1958 Dan Currie, Michigan, E 1958 Dan Currie, Michigan, E 1960 Tom Moore, Vanderbilt, RB 1961 Herb Adderley, Michigan State, CB 1962 Earl Gros, LSU, RB 1963 Dave Robinson, Penn State, LB 1964 Lloyd Voss, Nebraska, DT 1965 Donny Anderson, Texas Tech, RB 1966 Jim Grabowski, Illinois, RB 1961 Gale Gillingham, Minnesota, T 1966 Jim Grabowski, Illinois, RB 1967 Rob Hyland, Boston College, C 1968 Pred Carr, Texas-El Paso, LB 1979 Bill Bain, Southern California, G 1970 Mike McCoy, Notre Dame, DT 1971 Rich McGeorge, Elon, TE 1971 John Brockington, Ohio State, RB 1973 Barry Smith, Richmond, RB 1975 Bill Bain, Southern California, G 1976 Mark Koncar, Colorado, T 1977 Mike Bucler, Kansas, DE 1978 Barry Smith, Richmond, RB 1979 Bill Bain, Southern California, G 1981 Rich Campbell, California, G 1982 Ron Hallstrom, Iowa, G 1983 Tim Lewis, Pittsburgh, DB 1984 Rene Fullwood, Auburn, RB 1985 Rene Fullwood, Auburn, RB 1986 Rene Fullwood, Auburn, RB 1987 Brent Fullwood, Auburn, RB 1988 Sterling Sharpe, Southern California, T 1986 Kenneth Davis, TCU, RB (2)	SOU	ND SELECTIONS
<ul> <li>ZO19 T.J. Hockenson, Iowa, TE</li> <li>2020 Jeff Okudah, Ohio State, DB</li> <li>2021 Penei Sewell, Oregon, T</li> <li>2022 Aidan Hutchinson, Michigan, DE</li> <li>Jameson Williams, Alabama, WR</li> <li>2023 Jahmyr Gibbs, Alabama, RB</li> <li>Jack Campbell, Iowa, LB</li> <li>GREEN BAY PACKERS</li> <li>1936 Russ Letlow, San Francisco, G</li> <li>1937 Eddie Jankowski, Wisconsin, B</li> <li>1938 Cecil Isbell, Purdue, B</li> <li>1939 Larry Buhler, Minnesota, B</li> <li>1940 Harold Van Every, Minnesota, B</li> <li>1941 George Paskvan, Wisconsin, B</li> <li>1942 Urban Odson, Minnesota, T</li> <li>1943 Dick Wildung, Minnesota, T</li> <li>1944 Merv Pregulman, Michigan, G</li> <li>1945 Walt Schlinkman, Texas Tech, B</li> <li>1946 Johnny Strzykalski, Marquette, B</li> <li>1947 Ernie Case, UCLA, B</li> <li>1948 Earl (Jug) Girard, Wisconsin, B</li> <li>1949 Stan Heath, Nevada, B</li> <li>1950 Clayton Tonnemaker, Minnesota, C</li> <li>1951 Bob Gain, Kentucky, QB</li> <li>1953 Al Carmichael, Southern California, B</li> <li>1954 Art Hunter, Notre Dame, T</li> <li>Veryl Switzer, Kansas State, B</li> <li>1955 Tom Bettis, Purdue, G</li> <li>1956 Jack Losch, Miami, B</li> <li>1957 Paul Hornung, Notre Dame, B</li> <li>Ron Kramer, Michigan, E</li> <li>1958 Dan Currie, Michigan State, C</li> <li>1959 Randy Duncan, Iowa, B</li> <li>1960 Tom Moore, Vanderbilt, RB</li> <li>1961 Herb Adderley, Michigan State, CB</li> <li>1962 Earl Gros, LSU, RB</li> <li>1963 Dave Robinson, Penn State, LB</li> <li>1964 Lloyd Voss, Nebraska, DT</li> <li>1965 Donny Anderson, Texas Tech, RB</li> <li>Lawrence Elkins, Baylor, E</li> <li>1966 Donny Anderson, Texas Tech, RB</li> <li>1967 Bob Hyland, Boston College, C</li> <li>1968 Pred Carr, Texas-El Paso, LB</li> <li>1981 Lueck, Arizona, G</li> <li>1968 Fred Carr, Texas-El Paso, LB</li> <li>1971 John Brockington, Ohio State, RB</li> <li>1972 Willie Buchanon, San Diego St., DB</li> <li>1973 Barry Smith, Florida State, WR</li> <li>1974 Barty Smith, Richmond, RB</li> <li>1975 Bill Bain, Southern Californ</li></ul>		
<ul> <li>Jeff Okudah, Ohio State, DB</li> <li>Penei Sewell, Oregon, T</li> <li>Aidan Hutchinson, Michigan, DE Jameson Williams, Alabama, WR</li> <li>Jahmyr Gibbs, Alabama, RB Jack Campbell, Iowa, LB</li> <li>GREEN BAY PACKERS</li> <li>Russ Letlow, San Francisco, G</li> <li>Eddie Jankowski, Wisconsin, B</li> <li>Cecil Isbell, Purdue, B</li> <li>Larry Buhler, Minnesota, B</li> <li>Harold Van Every, Minnesota, B</li> <li>Harold Van Every, Minnesota, T</li> <li>Urban Odson, Minnesota, T</li> <li>Joick Wildung, Minnesota, T</li> <li>Walt Schlinkman, Texas Tech, B</li> <li>Johnny Strzykalski, Marquette, B</li> <li>Earl (Jug) Girard, Wisconsin, B</li> <li>Stan Heath, Nevada, B</li> <li>Clayton Tonnemaker, Minnesota, C</li> <li>Bob Gain, Kentucky, T</li> <li>Babe Parilli, Kentucky, OB</li> <li>Al Carmichael, Southern California, B</li> <li>Art Hunter, Notre Dame, T</li> <li>Veryl Switzer, Kansas State, B</li> <li>Tom Bettis, Purdue, G</li> <li>Jack Losch, Miami, B</li> <li>Paul Hornung, Notre Dame, B</li> <li>Ron Kramer, Michigan, E</li> <li>Dan Currie, Michigan, E</li> <li>Dan Currie, Michigan State, CB</li> <li>Randy Duncan, Iowa, B</li> <li>Dan Currie, Michigan State, CB</li> <li>Earl Gros, LSU, RB</li> <li>Dave Robinson, Penn State, LB</li> <li>Lloyd Voss, Nebraska, DT</li> <li>Donny Anderson, Texas Tech, RB</li> <li>Lawrence Elkins, Baylor, E</li> <li>John Grabowski, Illinois, RB</li> <li>Gale Gillingham, Minnesota, T</li> <li>Bob Hyland, Boston College, C</li> <li>Don Horn, San Diego State, OB</li> <li>Rich Moceory, Flon, TE</li> <li>John Brockington, Ohio State, RB</li> <li>Barry Smith, Florida State, WR</li> <li>Barry Smith, Richmond, RB</li> <li>Barry Smith, Florida State, UR</li> <li>Barry Smith, Florida State, DB</li> <li>George Cumby, Oklahoma, LB</li> <li>Rohn Anderson, Michigan, LB</li> <li>Rene Lel</li></ul>		
<ul> <li>Penei Sewell, Oregon, T</li> <li>2022 Aidan Hutchinson, Michigan, DE Jameson Williams, Alabama, WR</li> <li>2023 Jahmyr Gibbs, Alabama, RB Jack Campbell, Iowa, LB</li> <li>GREEN BAY PACKERS</li> <li>1936 Russ Letlow, San Francisco, G</li> <li>1937 Eddie Jankowski, Wisconsin, B</li> <li>1938 Cecil Isbell, Purdue, B</li> <li>1939 Larry Buhler, Minnesota, B</li> <li>1940 Harold Van Every, Minnesota, B</li> <li>1941 George Paskvan, Wisconsin, B</li> <li>1942 Urban Odson, Minnesota, T</li> <li>1943 Dick Wildung, Minnesota, T</li> <li>1944 Merv Pregulman, Michigan, G</li> <li>1945 Walt Schlinkman, Texas Tech, B</li> <li>1946 Johnny Strzykalski, Marquette, B</li> <li>1947 Ernie Case, UCLA, B</li> <li>1948 Earl (Jug) Girard, Wisconsin, B</li> <li>1949 Stan Heath, Nevada, B</li> <li>1950 Clayton Tonnemaker, Minnesota, C</li> <li>1951 Bob Gain, Kentucky, T</li> <li>1952 Babe Parilli, Kentucky, QB</li> <li>1953 Al Carmichael, Southern California, B</li> <li>1954 Art Hunter, Notre Dame, T</li> <li>Veryl Switzer, Kansas State, B</li> <li>1955 Tom Bettis, Purdue, G</li> <li>1955 Tom Bettis, Purdue, G</li> <li>1956 Jack Losch, Miami, B</li> <li>1957 Paul Hornung, Notre Dame, B</li> <li>Ron Kramer, Michigan, E</li> <li>1958 Dan Currie, Michigan State, C</li> <li>1959 Randy Duncan, Iowa, B</li> <li>1960 Tom Moore, Vanderbilt, RB</li> <li>1961 Herb Adderley, Michigan State, CB</li> <li>1962 Earl Gros, LSU, RB</li> <li>1963 Dave Robinson, Penn State, LB</li> <li>1964 Lloyd Voss, Nebraska, DT</li> <li>1965 Johny Anderson, Texas Tech, RB</li> <li>Lawrence Elkins, Baylor, E</li> <li>1966 Jim Grabowski, Illinois, RB</li> <li>Gale Gillingham, Minnesota, T</li> <li>1967 Boh Hyland, Boston College, C</li> <li>Don Horn, San Diego State, QB</li> <li>1973 Barry Smith, Richmond, RB</li> <li>1971 John Brockington, Ohio State, RB</li> <li>1973 Barry Smith, Richmond, RB</li> <li>1974 Barty Smith, Richmond, RB</li> <li>1975 Bill Bain, Southern California, G (2)</li> <li>1976 Mark Koncar, Colorado, T</li> <li>1977 Mike Butleer, Kansas,</li></ul>		
<ul> <li>Aidan Hutchinson, Michigan, DE Jameson Williams, Alabama, WR Jahmyr Gibbs, Alabama, RB Jack Campbell, Iowa, LB</li> <li>GREEN BAY PACKERS</li> <li>1936 Russ Letlow, San Francisco, G</li> <li>1937 Eddie Jankowski, Wisconsin, B</li> <li>1938 Cecil Isbell, Purdue, B</li> <li>1939 Larry Buhler, Minnesota, B</li> <li>1940 Harold Van Every, Minnesota, B</li> <li>1941 George Paskvan, Wisconsin, B</li> <li>1942 Urban Odson, Minnesota, T</li> <li>1943 Dick Wildung, Minnesota, T</li> <li>1944 Merv Pregulman, Michigan, G</li> <li>1945 Walt Schlinkman, Texas Tech, B</li> <li>1946 Johnny Strzykalski, Marquette, B</li> <li>1947 Ernie Case, UCLA, B</li> <li>1948 Earl (Jug) Girard, Wisconsin, B</li> <li>1949 Stan Heath, Nevada, B</li> <li>1950 Clayton Tonnemaker, Minnesota, C</li> <li>1951 Bob Gain, Kentucky, QB</li> <li>1953 Al Carmichael, Southern California, B</li> <li>1954 Art Hunter, Notre Dame, T</li> <li>Veryl Switzer, Kansas State, B</li> <li>1955 Tom Bettis, Purdue, G</li> <li>1956 Jack Losch, Miami, B</li> <li>1957 Paul Hornung, Notre Dame, B</li> <li>Ron Kramer, Michigan, E</li> <li>1958 Dan Currie, Michigan State, C</li> <li>1959 Randy Duncan, Iowa, B</li> <li>1960 Tom Moore, Vanderbilt, RB</li> <li>1961 Herb Adderley, Michigan State, CB</li> <li>1962 Earl Gros, LSU, RB</li> <li>1963 Dave Robinson, Penn State, LB</li> <li>1964 Lloyd Voss, Nebraska, DT</li> <li>1965 Donny Anderson, Texas Tech, RB</li> <li>Lawrence Elkins, Baylor, E</li> <li>1966 Jim Grabowski, Illinois, RB</li> <li>Gale Gillingham, Minnesota, T</li> <li>1967 Bob Hyland, Boston College, C</li> <li>Don Horn, San Diego State, OB</li> <li>1968 Fred Carr, Texas-El Paso, LB</li> <li>Bill Lueck, Arizona, G</li> <li>1969 Rich Moore, Villanova, DT</li> <li>1970 Mike McCoy, Notre Dame, DT</li> <li>Rich Moore, Villanova, DT</li> <li>1971 John Brockington, Ohio State, RB</li> <li>1972 Willie Buchanon, San Diego State, OB</li> <li>1973 Barry Smith, Florida State, WR</li> <li>1974 Barty Smith, Florida State, DB</li> <li>2075 James Lofton, Stanford, WR<td></td><td></td></li></ul>		
Jameson Williams, Alabama, WR  Jack Campbell, lowa, LB  GREEN BAY PACKERS  1936 Russ Letlow, San Francisco, G  1937 Eddie Jankowski, Wisconsin, B  1938 Cecil Isbell, Purdue, B  1939 Larry Buhler, Minnesota, B  1940 Harold Van Every, Minnesota, B  1941 George Paskvan, Wisconsin, B  1942 Urban Odson, Minnesota, T  1943 Dick Wildung, Minnesota, T  1944 Merv Pregulman, Michigan, G  1945 Walt Schlinkman, Texas Tech, B  1946 Johnny Strzykalski, Marquette, B  1947 Ernie Case, UCLA, B  1948 Earl (Jug) Girard, Wisconsin, B  1949 Stan Heath, Nevada, B  1950 Clayton Tonnemaker, Minnesota, C  1951 Bob Gain, Kentucky, T  1952 Babe Parilli, Kentucky, QB  1953 Al Carmichael, Southern California, B  1954 Art Hunter, Notre Dame, T  1955 Veryl Switzer, Kansas State, B  1956 Jack Losch, Miami, B  1957 Paul Hornung, Notre Dame, B  Ron Kramer, Michigan, E  1958 Dan Currie, Michigan State, C  1959 Randy Duncan, Iowa, B  1960 Tom Moore, Vanderbilt, RB  1961 Herb Adderley, Michigan State, CB  1962 Earl Gros, LSU, RB  1963 Dave Robinson, Penn State, LB  1964 Lloyd Voss, Nebraska, DT  1965 Donny Anderson, Texas Tech, RB  Lawrence Elkins, Baylor, E  1966 Jim Grabowski, Illinois, RB  Gale Gillingham, Minnesota, T  1967 Bob Hyland, Boston College, C  Don Horn, San Diego State, QB  1973 Barry Smith, Florida State, WR  1974 Barty Smith, Richmond, RB  1975 Bill Bain, Southern California, G (2)  1976 Mark Koncar, Colorado, T  1971 John Brockington, Ohio State, RB  1972 Willie Buchanon, San Diego St., DB  1973 Barry Smith, Florida State, WR  1974 Barty Smith, Richmond, RB  1975 Bill Bain, Southern California, G (2)  1976 Mark Koncar, Colorado, T  1977 Mike Butler, Kansas, DE  273 Johnson, Morris Brown, DE  1978 James Lofton, Stanford, WR  John Anderson, Michigan, LB  1979 Rode Rele Ivery, Georgia Tech, RB  1971 John Brockington, Ohio State, DB  1982 Ron Hallstrom, John State, DE  2983 Ruec Clark, Penn State, DE  2998 Ruec Clark, Penn State, DE  2998 Ruec Clark, Penn State, DE  3909 Rone Hallstrom, John California, T  3908 Renet Fullwood, Auburn		
Jahmyr Gibbs, Alabama, RB Jack Campbell, Iowa, LB  GREEN BAY PACKERS  1936 Russ Letlow, San Francisco, G 1937 Eddie Jankowski, Wisconsin, B 1938 Cecil Isbell, Purdue, B 1939 Larry Buhler, Minnesota, B 1940 Harold Van Every, Minnesota, B 1941 George Paskvan, Wisconsin, B 1942 Urban Odson, Minnesota, T 1943 Dick Wildung, Minnesota, T 1944 Merv Pregulman, Michigan, G 1945 Walt Schlinkman, Texas Tech, B 1946 Johnny Strzykalski, Marquette, B 1947 Ernie Case, UCLA, B 1948 Earl (Jug) Girard, Wisconsin, B 1950 Clayton Tonnemaker, Minnesota, C 1951 Bob Gain, Kentucky, T 1952 Babe Parilli, Kentucky, OB 1953 Al Carmichael, Southern California, B 1954 Art Hunter, Notre Dame, T 1955 Veryl Switzer, Kansas State, B 1956 Jack Losch, Miami, B 1957 Paul Hornung, Notre Dame, B 1958 Dan Currie, Michigan, E 1958 Dan Currie, Michigan, E 1958 Dan Currie, Michigan, E 1960 Tom Moore, Vanderbilt, RB 1961 Herb Adderley, Michigan State, CB 1962 Earl Gros, LSU, RB 1963 Dave Robinson, Penn State, LB 1964 Lloyd Voss, Nebraska, DT 1965 Donny Anderson, Texas Tech, RB 1966 Jim Grabowski, Illinois, RB 1967 Bob Hyland, Boston College, C 1968 Pred Carr, Texas-El Paso, LB 1969 Rich Moore, Villanova, DT 1970 Mike McCoy, Notre Dame, DT 1970 Rich McGeorge, Elon, TE 1971 John Brockington, Ohio State, RB 1972 Willie Buchanon, San Diego St., DB 1973 Barry Smith, Florida State, WR 1974 Barty Smith, Richmond, RB 1975 Bill Bain, Southern California, G (2) 1976 Mark Koncar, Colorado, T 1977 Mike Butler, Kansas, DE 1978 Barry Smith, Florida State, DB 1979 Bruce Clark, Penn State, DB 1971 Bruckington, Ohio State, RB 1972 Willie Buchanon, San Diego St., DB 1973 Barry Smith, Florida State, DB 1974 Barty Smith, Richmond, RB 1975 Bill Bain, Southern California, G (2) 1976 Mark Koncar, Colorado, T 1977 Mike Butler, Kansas, DE 1978 Barry Smith, Florida State, DB 1980 Rruce Clark, Penn State, DB 1981 Rich Campbell, California, OB 1982 Ron Hallstrom, Iowa, G 1983 Rruce Clark, Penn State, DE 1984 Rohenson Carreker, Florida St., DE 1985 Renet Fullwood, Auburn, RB	2022	
GREEN BAY PACKERS 1936 Russ Letlow, San Francisco, G 1937 Eddie Jankowski, Wisconsin, B 1938 Cecil Isbell, Purdue, B 1939 Larry Buhler, Minnesota, B 1940 Harold Van Every, Minnesota, B 1941 George Paskvan, Wisconsin, B 1942 Urban Odson, Minnesota, T 1943 Dick Wildung, Minnesota, T 1944 Merv Pregulman, Michigan, G 1945 Walt Schlinkman, Texas Tech, B 1946 Johnny Strzykalski, Marquette, B 1947 Ernie Case, UCLA, B 1948 Earl (Jug) Girard, Wisconsin, B 1950 Clayton Tonnemaker, Minnesota, C 1951 Bob Gain, Kentucky, T 1952 Babe Parilli, Kentucky, QB 1953 Al Carmichael, Southern California, B 1954 Art Hunter, Notre Dame, T 1955 Veryl Switzer, Kansas State, B 1956 Jack Losch, Miami, B 1957 Paul Hornung, Notre Dame, B 1968 Ron Kramer, Michigan, E 1958 Dan Currie, Michigan State, C 1959 Randy Duncan, Iowa, B 1960 Tom Moore, Vanderbilt, RB 1961 Herb Adderley, Michigan State, CB 1962 Earl Gros, LSU, RB 1963 Dave Robinson, Penn State, LB 1964 Lloyd Voss, Nebraska, DT 1965 Jonny Anderson, Texas Tech, RB 1966 Jim Grabowski, Illinois, RB 1968 Gale Gillingham, Minnesota, T 1967 Bob Hyland, Boston College, C 1968 Pred Carr, Texas-El Paso, LB 1969 Rich Moore, Villanova, DT 1970 Mike McCoy, Notre Dame, DT 1971 Rich McGeorge, Elon, TE 1971 John Brockington, Ohio State, QB 1973 Barry Smith, Richmond, RB 1975 Bill Bain, Southern California, G (2) 1976 Mark Koncar, Colorado, T 1977 Mike Butler, Kansas, DE 1978 Ezra Johnson, Morris Brown, DE 1978 Barry Smith, Richmond, RB 1979 Bill Bain, Southern California, G (2) 1976 Mark Koncar, Colorado, T 1977 Mike Butler, Kansas, DE 1978 Barry Smith, Richmond, RB 1979 Bill Bain, Southern California, G (2) 1976 Mark Koncar, Colorado, T 1977 Mike Butler, Kansas, DE 1978 Bruce Clark, Penn State, DE 1989 Roun Hallstrom, Iowa, G 1981 Rich Campbell, California, QB 1982 Ron Hallstrom, Iowa, G 1983 Tim Lewis, Pittsburgh, DB 1984 Alphonso Carreker, Florida St., DE 1985 Renett Davis, TUR, RB	2023	
GREEN BAY PACKERS  1936 Russ Letlow, San Francisco, G 1937 Eddie Jankowski, Wisconsin, B 1938 Cecil Isbell, Purdue, B 1939 Larry Buhler, Minnesota, B 1940 Harold Van Every, Minnesota, B 1941 George Paskvan, Wisconsin, B 1942 Urban Odson, Minnesota, T 1943 Dick Wildung, Minnesota, T 1944 Merv Pregulman, Michigan, G 1945 Walt Schlinkman, Texas Tech, B 1946 Johnny Strzykalski, Marquette, B 1947 Ernie Case, UCLA, B 1948 Earl (Jug) Girard, Wisconsin, B 1949 Stan Heath, Nevada, B 1950 Clayton Tonnemaker, Minnesota, C 1951 Bob Gain, Kentucky, T 1952 Babe Parilli, Kentucky, G 1953 Al Carmichael, Southern California, B 1954 Art Hunter, Notre Dame, T 1955 Veryl Switzer, Kansas State, B 1956 Jack Losch, Miami, B 1957 Paul Hornung, Notre Dame, B 1958 Ron Kramer, Michigan, E 1958 Dan Currie, Michigan, E 1958 Dan Currie, Michigan State, C 1959 Randy Duncan, Iowa, B 1960 Tom Moore, Vanderbilt, RB 1961 Herb Adderley, Michigan State, CB 1962 Earl Gros, LSU, RB 1963 Dave Robinson, Penn State, LB 1964 Lloyd Voss, Nebraska, DT 1965 Donny Anderson, Texas Tech, RB 1964 Lloyd Voss, Nebraska, DT 1965 Donny Anderson, Texas Tech, RB 1966 Jim Grabowski, Illinois, RB 1967 Gale Gillingham, Minnesota, T 1968 Bob Hyland, Boston College, C 1969 Rich Moore, Villanova, DT 1970 Mike McCoy, Notre Dame, DT 1970 Mike McCoy, Notre Dame, DT 1970 Mike McCoy, Notre Dame, DT 1971 John Brockington, Ohio State, RB 1972 Willie Buchanon, San Diego St., DB 1973 Barry Smith, Florida State, WR 1974 Barty Smith, Florida State, WR 1975 Bill Bain, Southern California, G (2) 1976 Mark Koncar, Colorado, T 1977 Mike Butler, Kansas, DE 1978 Ezra Johnson, Morris Brown, DE 1978 James Lofton, Stanford, WR 1901 Anderson, Michigan, LB 1981 Rich Campbell, California, OB 1982 Ron Hallstrom, Iowa, G 1983 Tim Lewis, Pittsburgh, DB 1984 Alphonso Carreker, Florida St., DE 1986 Kenett Davis, Titsburgh, DB 1987 Renett Davis, TUR, RB 1987 Renett Davis, TUR, RB 1988 Renett Davis, TUR, RB	2025	
1936 Russ Letlow, San Francisco, G 1937 Eddie Jankowski, Wisconsin, B 1938 Cecil Isbell, Purdue, B 1939 Larry Buhler, Minnesota, B 1940 Harold Van Every, Minnesota, B 1941 George Paskvan, Wisconsin, B 1942 Urban Odson, Minnesota, T 1943 Dick Wildung, Minnesota, T 1944 Merv Pregulman, Michigan, G 1945 Walt Schlinkman, Texas Tech, B 1946 Johnny Strzykalski, Marquette, B 1947 Ernie Case, UCLA, B 1948 Earl (Jug) Girard, Wisconsin, B 1949 Stan Heath, Nevada, B 1950 Clayton Tonnemaker, Minnesota, C 1951 Bob Gain, Kentucky, G 1952 Babe Parilli, Kentucky, G 1953 Al Carmichael, Southern California, B 1954 Art Hunter, Notre Dame, T 1955 Veryl Switzer, Kansas State, B 1955 Tom Bettis, Purdue, G 1956 Jack Losch, Miami, B 1957 Paul Hornung, Notre Dame, B 1958 Ron Kramer, Michigan, E 1958 Dan Currie, Michigan State, C 1959 Randy Duncan, Iowa, B 1960 Tom Moore, Vanderbilt, RB 1961 Herb Adderley, Michigan State, CB 1962 Earl Gros, LSU, RB 1963 Dave Robinson, Penn State, LB 1964 Lloyd Voss, Nebraska, DT 1965 Donny Anderson, Texas Tech, RB 1964 Lloyd Voss, Nebraska, DT 1965 Donny Anderson, Texas Tech, RB 1966 Lawrence Elkins, Baylor, E 1967 Bob Hyland, Boston College, C 1968 Pred Carr, Texas-El Paso, LB 1969 Rich Moore, Villanova, DT 1970 Mike McCoy, Notre Dame, DT 1970 Mike McCoy, Notre Dame, DT 1971 Mike McCoy, Notre Dame, DT 1972 Mike Butler, Kansas, DE 1973 Barry Smith, Florida State, WR 1974 Barty Smith, Richmond, RB 1975 Bill Bain, Southern California, G (2) 1976 Mark Koncar, Colorado, T 1977 Mike Butler, Kansas, DE 1978 Ezra Johnson, Morris Brown, DE 1978 James Lofton, Stanford, WR 1979 John Anderson, Michigan, LB 1981 Rich Campbell, California, OB 1982 Ron Hallstrom, Iowa, G 1983 Tim Lewis, Pittsburgh, DB 1984 Alphonso Carreker, Florida St., DE 1985 Ken Ruettpors, Southern California, T 1986 Kennettpors, Southern California, T 1987 Kennettpors, Southern California, T 1988 Renett Davis, TUR, RB 1987 Ronett Davis, TUR, DR 1988 Renett Fullwood, Auburn, RB	CDEE	•
1937 Eddie Jankowski, Wisconsin, B 1938 Cecil Isbell, Purdue, B 1939 Larry Buhler, Minnesota, B 1940 Harold Van Every, Minnesota, B 1941 George Paskvan, Wisconsin, B 1942 Urban Odson, Minnesota, T 1943 Dick Wildung, Minnesota, T 1944 Merv Pregulman, Michigan, G 1945 Walt Schlinkman, Texas Tech, B 1946 Johnny Strzykalski, Marquette, B 1947 Ernie Case, UCLA, B 1948 Earl (Jug) Girard, Wisconsin, B 1949 Stan Heath, Nevada, B 1950 Clayton Tonnemaker, Minnesota, C 1951 Bob Gain, Kentucky, T 1951 Bob Gain, Kentucky, T 1952 Babe Parilli, Kentucky, QB 1953 Al Carmichael, Southern California, B 1954 Art Hunter, Notre Dame, T 1955 Veryl Switzer, Kansas State, B 1956 Jack Losch, Miami, B 1957 Paul Hornung, Notre Dame, B 1958 Ron Kramer, Michigan, E 1958 Dan Currie, Michigan State, C 1959 Randy Duncan, Iowa, B 1960 Tom Moore, Vanderbilt, RB 1961 Herb Adderley, Michigan State, CB 1962 Earl Gros, LSU, RB 1963 Dave Robinson, Penn State, LB 1964 Lloyd Voss, Nebraska, DT 1965 Donny Anderson, Texas Tech, RB 1967 Bob Hyland, Boston College, C 1968 Donny Anderson, Texas Tech, RB 1969 Rich Moore, Villanova, DT 1970 Mike McCoy, Notre Dame, DT 1970 Rich McGeorge, Elon, TE 1971 John Brockington, Ohio State, RB 1972 Willie Buchanon, San Diego St., DB 1973 Barry Smith, Florida State, WR 1974 Barty Smith, Richmond, RB 1975 Bill Bain, Southern California, G (2) 1976 Mark Koncar, Colorado, T 1977 Mike Butler, Kansas, DE 1977 Ezra Johnson, Morris Brown, DE 1978 James Lofton, Stanford, WR 1901 James Lofton, Stanford, WR 1901 Anderson, Michigan, LB 1975 Bill Bain, Southern California, G (2) 1976 Mark Koncar, Colorado, T 1977 Mike Butler, Kansas, DE 1978 Ezra Johnson, Morris Brown, DE 1978 James Lofton, Stanford, WR 1901 Anderson, Michigan, LB 1981 Rich Campbell, California, OB 1982 Ron Hallstrom, Iowa, G 1983 Tim Lewis, Pittsburgh, DB 1984 Alphonso Carreker, Florida St., DE 1985 Ken Ruettgers, Southern California, T 1986 Keneth Davis, TCU, RB (2) 1987 Brent Fullwood, Auburn, RB		
1938 Cecil Isbell, Purdue, B 1939 Larry Buhler, Minnesota, B 1940 Harold Van Every, Minnesota, B 1941 George Paskvan, Wisconsin, B 1942 Urban Odson, Minnesota, T 1943 Dick Wildung, Minnesota, T 1944 Merv Pregulman, Michigan, G 1945 Walt Schlinkman, Texas Tech, B 1946 Johnny Strzykalski, Marquette, B 1947 Ernie Case, UCLA, B 1948 Earl (Jug) Girard, Wisconsin, B 1949 Stan Heath, Nevada, B 1950 Clayton Tonnemaker, Minnesota, C 1951 Bob Gain, Kentucky, T 1952 Babe Parilli, Kentucky, OB 1953 Al Carmichael, Southern California, B 1954 Art Hunter, Notre Dame, T 1955 Veryl Switzer, Kansas State, B 1955 Tom Bettis, Purdue, G 1956 Jack Losch, Miami, B 1957 Paul Hornung, Notre Dame, B 1968 Ron Kramer, Michigan, E 1968 Dan Currie, Michigan State, C 1959 Randy Duncan, Iowa, B 1960 Tom Moore, Vanderbilt, RB 1961 Herb Adderley, Michigan State, CB 1962 Earl Gros, LSU, RB 1963 Dave Robinson, Penn State, LB 1964 Lloyd Voss, Nebraska, DT 1965 Donny Anderson, Texas Tech, RB 1966 Jim Grabowski, Illinois, RB 1968 Fred Carr, Texas-El Paso, LB 1969 Rich Moore, Villanova, DT 1970 Mike McCoy, Notre Dame, DT 1970 Rich McGeorge, Elon, TE 1971 John Brockington, Ohio State, RB 1972 Willie Buchanon, San Diego St., DB 1973 Barry Smith, Florida State, WR 1974 Barty Smith, Richmond, RB 1975 Bill Bain, Southern California, G (2) 1976 Mark Koncar, Colorado, T 1977 Mike Butler, Kansas, DE 1978 Ezra Johnson, Morris Brown, DE 1978 James Lofton, Stanford, WR 1979 James Lofton, Stanford, WR 1981 Rich Campbell, California, OB 1982 Ron Hallstrom, Iowa, G 1983 Tim Lewis, Pittsburgh, DB 1984 Alphonso Carreker, Florida St., DE 1985 Ken Ruettgers, Southern California, T 1986 Kenneth Davis, TCU, RB (2) 1987 Brent Fullwood, Auburn, RB		
1939 Larry Buhler, Minnesota, B 1940 Harold Van Every, Minnesota, B 1941 George Paskvan, Wisconsin, B 1942 Urban Odson, Minnesota, T 1943 Dick Wildung, Minnesota, T 1944 Merv Pregulman, Michigan, G 1945 Walt Schlinkman, Texas Tech, B 1946 Johnny Strzykalski, Marquette, B 1947 Ernie Case, UCLA, B 1948 Earl (Jug) Girard, Wisconsin, B 1949 Stan Heath, Nevada, B 1950 Clayton Tonnemaker, Minnesota, C 1951 Bob Gain, Kentucky, T 1952 Babe Parilli, Kentucky, OB 1953 Al Carmichael, Southern California, B 1954 Art Hunter, Notre Dame, T 1954 Veryl Switzer, Kansas State, B 1955 Tom Bettis, Purdue, G 1956 Jack Losch, Miami, B 1957 Paul Hornung, Notre Dame, B 1958 Ron Kramer, Michigan, E 1958 Dan Currie, Michigan State, C 1959 Randy Duncan, Iowa, B 1960 Tom Moore, Vanderbilt, RB 1961 Herb Adderley, Michigan State, CB 1962 Earl Gros, LSU, RB 1963 Dave Robinson, Penn State, LB 1964 Lloyd Voss, Nebraska, DT 1965 Donny Anderson, Texas Tech, RB 1966 Lawrence Elkins, Baylor, E 1967 Bob Hyland, Boston College, C 1968 Don Horn, San Diego State, QB 1969 Rich Moore, Villanova, DT 1970 Mike McCoy, Notre Dame, DT 1971 Rich McGeorge, Elon, TE 1971 John Brockington, Ohlo State, RB 1972 Willie Buchanon, San Diego St., DB 1973 Barry Smith, Florida State, WR 1974 Barty Smith, Richmond, RB 1975 Bill Bain, Southern California, G (2) 1976 Mark Koncar, Colorado, T 1977 Mike Butler, Kansas, DE 1978 Ezra Johnson, Morris Brown, DE 1978 James Lofton, Stanford, WR 1979 John Anderson, Michigan, LB 1981 Rich Campbell, California, QB 1982 Ron Hallstrom, Iowa, G 1983 Tim Lewis, Pittsburgh, DB 1984 Alphonso Carreker, Florida St., DE 1985 Ken Ruettgers, Southern California, CB 1987 Brent Fullwood, Auburn, RB		
1940 Harold Van Every, Minnesota, B 1941 George Paskvan, Wisconsin, B 1942 Urban Odson, Minnesota, T 1943 Dick Wildung, Minnesota, T 1944 Merv Pregulman, Michigan, G 1945 Walt Schlinkman, Texas Tech, B 1946 Johnny Strzykalski, Marquette, B 1947 Ernie Case, UCLA, B 1948 Earl (Jug) Girard, Wisconsin, B 1949 Stan Heath, Nevada, B 1950 Clayton Tonnemaker, Minnesota, C 1951 Bob Gain, Kentucky, T 1952 Babe Parilli, Kentucky, G 1953 Al Carmichael, Southern California, B 1954 Art Hunter, Notre Dame, T 1955 Veryl Switzer, Kansas State, B 1955 Tom Bettis, Purdue, G 1956 Jack Losch, Miami, B 1957 Paul Hornung, Notre Dame, B 1960 Ron Kramer, Michigan, E 1958 Dan Currie, Michigan State, C 1959 Randy Duncan, Iowa, B 1960 Tom Moore, Vanderbilt, RB 1961 Herb Adderley, Michigan State, CB 1962 Earl Gros, LSU, RB 1963 Dave Robinson, Penn State, LB 1964 Lloyd Voss, Nebraska, DT 1965 Donny Anderson, Texas Tech, RB 1864 Lloyd Voss, Nebraska, DT 1965 Donny Anderson, Texas Tech, RB 1876 Lawrence Elkins, Baylor, E 1976 Bob Hyland, Boston College, C 1977 Bob Hyland, Boston College, C 1978 Pred Carr, Texas-El Paso, LB 1980 Rich Moore, Villanova, DT 1970 Mike McCoy, Notre Dame, DT 1970 Mike McCoy, Notre Dame, DT 1971 Mike McCoy, Notre Dame, DT 1972 Rich McGeorge, Elon, TE 1973 Barry Smith, Florida State, RB 1974 Barty Smith, Richmond, RB 1975 Bill Bain, Southern California, G (2) 1976 Mark Koncar, Colorado, T 1977 Mike Butler, Kansas, DE 1978 Ezra Johnson, Morris Brown, DE 1978 Lames Lofton, Stanford, WR 1979 John Anderson, Michigan, LB 1981 Rich Campbell, California, OB 1982 Ron Hallstrom, Iowa, G 1983 Tim Lewis, Pittsburgh, DB 1984 Alphonso Carreker, Florida St., DE 1985 Ken Ruettgers, Southern California, T 1986 Kennett Davis, TCU, RB (2) 1987 Brent Fullwood, Auburn, RB		
1941 George Paskvan, Wisconsin, B 1942 Urban Odson, Minnesota, T 1943 Dick Wildung, Minnesota, T 1944 Merv Pregulman, Michigan, G 1945 Walt Schlinkman, Texas Tech, B 1946 Johnny Strzykalski, Marquette, B 1947 Ernie Case, UCLA, B 1948 Earl (Jug) Girard, Wisconsin, B 1949 Stan Heath, Nevada, B 1950 Clayton Tonnemaker, Minnesota, C 1951 Bob Gain, Kentucky, T 1952 Babe Parilli, Kentucky, GB 1953 Al Carmichael, Southern California, B 1954 Art Hunter, Notre Dame, T 1955 Veryl Switzer, Kansas State, B 1955 Tom Bettis, Purdue, G 1956 Jack Losch, Miami, B 1957 Paul Hornung, Notre Dame, B 1958 Ron Kramer, Michigan, E 1958 Dan Currie, Michigan State, C 1959 Randy Duncan, Iowa, B 1960 Tom Moore, Vanderbilt, RB 1961 Herb Adderley, Michigan State, CB 1962 Earl Gros, LSU, RB 1963 Dave Robinson, Penn State, LB 1964 Lloyd Voss, Nebraska, DT 1965 Donny Anderson, Texas Tech, RB 1964 Lawrence Elkins, Baylor, E 1966 Jim Grabowski, Illinois, RB 1967 Bob Hyland, Boston College, C 1968 Pred Carr, Texas-El Paso, LB 1969 Rich Moore, Villanova, DT 1970 Mike McCoy, Notre Dame, DT 1970 Rich McGeorge, Elon, TE 1971 John Brockington, Ohio State, RB 1972 Willie Buchanon, San Diego St., DB 1973 Barry Smith, Florida State, WR 1974 Barty Smith, Richmond, RB 1975 Bill Bain, Southern California, G (2) 1976 Mark Koncar, Colorado, T 1977 Mike Butler, Kansas, DE 1978 Ezra Johnson, Morris Brown, DE 1979 Eddie Lee Ivery, Georgia Tech, RB 1981 Rich Campbell, California, OB 1982 Ron Hallstrom, Iowa, G 1983 Tim Lewis, Pittsburgh, DB 1984 Alphonso Carreker, Florida St., DE 1985 Ken Ruettgers, Southern California, T 1986 Keneth Davis, TCU, RB (2) 1987 Brent Fullwood, Auburn, RB	1940	
1943 Dick Wildung, Minnesota, T 1944 Merv Pregulman, Michigan, G 1945 Walt Schlinkman, Texas Tech, B 1946 Johnny Strzykalski, Marquette, B 1947 Ernie Case, UCLA, B 1948 Earl (Jug) Girard, Wisconsin, B 1949 Stan Heath, Nevada, B 1950 Clayton Tonnemaker, Minnesota, C 1951 Bob Gain, Kentucky, T 1952 Babe Parilli, Kentucky, OB 1953 Al Carmichael, Southern California, B 1954 Art Hunter, Notre Dame, T 1954 Veryl Switzer, Kansas State, B 1955 Tom Bettis, Purdue, G 1956 Jack Losch, Miami, B 1957 Paul Hornung, Notre Dame, B 1958 Ron Kramer, Michigan, E 1958 Dan Currie, Michigan State, C 1959 Randy Duncan, Iowa, B 1960 Tom Moore, Vanderbilt, RB 1961 Herb Adderley, Michigan State, CB 1962 Earl Gros, LSU, RB 1963 Dave Robinson, Penn State, LB 1964 Lloyd Voss, Nebraska, DT 1965 Donny Anderson, Texas Tech, RB 1966 Lawrence Elkins, Baylor, E 1967 Bob Hyland, Boston College, C 1968 Don Horn, San Diego State, OB 1969 Rich Moore, Villanova, DT 1970 Mike McCoy, Notre Dame, DT 1970 Rich McGeorge, Elon, TE 1971 John Brockington, Ohio State, RB 1972 Willie Buchanon, San Diego St., DB 1973 Barry Smith, Florida State, WR 1974 Barty Smith, Richmond, RB 1975 Bill Bain, Southern California, G (2) 1976 Mark Koncar, Colorado, T 1977 Mike Butler, Kansas, DE 1978 Ezra Johnson, Morris Brown, DE 1978 James Lofton, Stanford, WR 1979 John Anderson, Michigan, LB 1981 Rich Campbell, California, OB 1982 Ron Hallstrom, Iowa, G 1983 Tim Lewis, Pittsburgh, DB 1984 Alphonso Carreker, Florida St., DE 1985 Ken Ruettgers, Southern California, C 1986 Reneth Davis, TCU, RB (2) 1987 Brent Fullwood, Auburn, RB		George Paskvan, Wisconsin, B
1944 Merv Pregulman, Michigan, G 1945 Walt Schlinkman, Texas Tech, B 1946 Johnny Strzykalski, Marquette, B 1947 Ernie Case, UCLA, B 1948 Earl (Jug) Girard, Wisconsin, B 1949 Stan Heath, Nevada, B 1950 Clayton Tonnemaker, Minnesota, C 1951 Bob Gain, Kentucky, T 1952 Babe Parilli, Kentucky, GB 1953 Al Carmichael, Southern California, B 1954 Art Hunter, Notre Dame, T 1955 Veryl Switzer, Kansas State, B 1955 Tom Bettis, Purdue, G 1956 Jack Losch, Miami, B 1957 Paul Hornung, Notre Dame, B 1958 Ron Kramer, Michigan, E 1958 Dan Currie, Michigan State, C 1959 Randy Duncan, Iowa, B 1960 Tom Moore, Vanderbilt, RB 1961 Herb Adderley, Michigan State, CB 1962 Earl Gros, LSU, RB 1963 Dave Robinson, Penn State, LB 1964 Lloyd Voss, Nebraska, DT 1965 Donny Anderson, Texas Tech, RB 1964 Lawrence Elkins, Baylor, E 1966 Jim Grabowski, Illinois, RB 1966 Gale Gillingham, Minnesota, T 1967 Bob Hyland, Boston College, C 1968 Pred Carr, Texas-El Paso, LB 1969 Rich Moore, Villanova, DT 1970 Mike McCoy, Notre Dame, DT 1970 Rich McGeorge, Elon, TE 1971 John Brockington, Ohio State, RB 1972 Willie Buchanon, San Diego St., DB 1973 Barry Smith, Florida State, WR 1974 Barty Smith, Richmond, RB 1975 Bill Bain, Southern California, G (2) 1976 Mark Koncar, Colorado, T 1977 Mike Butler, Kansas, DE 1978 Ezra Johnson, Morris Brown, DE 1978 James Lofton, Stanford, WR 1979 John Anderson, Michigan, LB 1981 Rich Campbell, California, OB 1982 Ron Hallstrom, Iowa, G 1983 Tim Lewis, Pittsburgh, DB 1984 Alphonso Carreker, Florida St., DE 1985 Ken Ruettgers, Southern California, T 1986 Kenneth Davis, TCU, RB (2) 1987 Brent Fullwood, Auburn, RB		
1945 Walt Schlinkman, Texas Tech, B 1946 Johnny Strzykalski, Marquette, B 1947 Ernie Case, UCLA, B 1948 Earl (Jug) Girard, Wisconsin, B 1949 Stan Heath, Nevada, B 1950 Clayton Tonnemaker, Minnesota, C 1951 Bob Gain, Kentucky, T 1952 Babe Parilli, Kentucky, QB 1953 Al Carmichael, Southern California, B 1954 Art Hunter, Notre Dame, T Veryl Switzer, Kansas State, B 1955 Tom Bettis, Purdue, G 1956 Jack Losch, Miami, B 1957 Paul Hornung, Notre Dame, B Ron Kramer, Michigan, E 1958 Dan Currie, Michigan State, C 1959 Randy Duncan, Iowa, B 1960 Tom Moore, Vanderbilt, RB 1961 Herb Adderley, Michigan State, CB 1962 Earl Gros, LSU, RB 1963 Dave Robinson, Penn State, LB 1964 Lloyd Voss, Nebraska, DT 1965 Donny Anderson, Texas Tech, RB Lawrence Elkins, Baylor, E 1966 Jim Grabowski, Illinois, RB Gale Gillingham, Minnesota, T 1967 Bob Hyland, Boston College, C Don Horn, San Diego State, QB 1968 Fred Carr, Texas-El Paso, LB 1971 John Brockington, Ohio State, RB 1972 Willie Buchanon, San Diego St., DB 1973 Barry Smith, Florida State, WR 1974 Barty Smith, Richmond, RB 1975 Bill Bain, Southern California, G (2) 1976 Mark Koncar, Colorado, T 1977 Mike Butler, Kansas, DE 1978 Ezra Johnson, Morris Brown, DE 1978 James Lofton, Stanford, WR 1979 James Lofton, Stanford, WR 1981 Rich Campbell, California, QB 1982 Ron Hallstrom, Iowa, G 1983 Tim Lewis, Pittsburgh, DB 1984 Alphonso Carreker, Florida St., DE 1985 Reneth Davis, TCU, RB (2) 1987 Brent Fullwood, Auburn, RB		
1946 Johnny Strzykalski, Marquette, B 1947 Ernie Case, UCLA, B 1948 Earl (Jug) Girard, Wisconsin, B 1949 Stan Heath, Nevada, B 1950 Clayton Tonnemaker, Minnesota, C 1951 Bob Gain, Kentucky, T 1952 Babe Parilli, Kentucky, OB 1953 Al Carmichael, Southern California, B 1954 Art Hunter, Notre Dame, T 1955 Veryl Switzer, Kansas State, B 1955 Tom Bettis, Purdue, G 1956 Jack Losch, Miami, B 1957 Paul Hornung, Notre Dame, B 1958 Ron Kramer, Michigan, E 1958 Dan Currie, Michigan, E 1959 Randy Duncan, Iowa, B 1960 Tom Moore, Vanderbilt, RB 1961 Herb Adderley, Michigan State, CB 1962 Earl Gros, LSU, RB 1963 Dave Robinson, Penn State, LB 1964 Lloyd Voss, Nebraska, DT 1965 Donny Anderson, Texas Tech, RB 1966 Jim Grabowski, Illinois, RB 1968 Gale Gillingham, Minnesota, T 1967 Bob Hyland, Boston College, C 1968 Pred Carr, Texas-El Paso, LB 1969 Rich Moore, Villanova, DT 1970 Mike McCoy, Notre Dame, DT 1970 Rich MocGeorge, Elon, TE 1971 John Brockington, Ohio State, RB 1972 Willie Buchanon, San Diego St., DB 1973 Barry Smith, Florida State, WR 1974 Barty Smith, Richmond, RB 1975 Bill Bain, Southern California, G (2) 1976 Mark Koncar, Colorado, T 1977 Mike Butler, Kansas, DE 1978 Ezra Johnson, Morris Brown, DE 1979 Eddie Lee Ivery, Georgia Tech, RB 1980 Rruce Clark, Penn State, DE 1981 Rich Campbell, California, OB 1982 Ron Hallstrom, Iowa, G 1983 Tim Lewis, Pittsburgh, DB 1984 Alphonso Carreker, Florida St., DE 1985 Ken Ruettgers, Southern California, T 1986 Kenneth Davis, TCU, RB (2) 1987 Brent Fullwood, Auburn, RB		
1947 Ernie Case, UCLA, B 1948 Earl (Jug) Girard, Wisconsin, B 1949 Stan Heath, Nevada, B 1950 Clayton Tonnemaker, Minnesota, C 1951 Bob Gain, Kentucky, T 1952 Babe Parilli, Kentucky, QB 1953 Al Carmichael, Southern California, B 1954 Art Hunter, Notre Dame, T 1955 Veryl Switzer, Kansas State, B 1955 Tom Bettis, Purdue, G 1956 Jack Losch, Miami, B 1957 Paul Hornung, Notre Dame, B 1967 Randy Duncan, Iowa, B 1960 Tom Moore, Vanderbilt, RB 1961 Herb Adderley, Michigan State, CB 1962 Earl Gros, LSU, RB 1963 Dave Robinson, Penn State, LB 1964 Lloyd Voss, Nebraska, DT 1965 Donny Anderson, Texas Tech, RB 1966 Lim Grabowski, Illinois, RB 1966 Gillingham, Minnesota, T 1967 Bob Hyland, Boston College, C 1968 Fred Carr, Texas-El Paso, LB 1969 Rich Moore, Villanova, DT 1970 Mike McCoy, Notre Dame, DT 1971 Rich McGeorge, Elon, TE 1971 John Brockington, Ohio State, RB 1972 Willie Buchanon, San Diego St., DB 1973 Barry Smith, Florida State, WR 1974 Barty Smith, Richmond, RB 1975 Bill Bain, Southern California, G (2) 1976 Mark Koncar, Colorado, T 1977 Mike Butler, Kansas, DE 1978 Ezra Johnson, Morris Brown, DE 1978 James Lofton, Stanford, WR 1979 John Anderson, Michigan, LB 1981 Rich Campbell, California, OB 1982 Ron Hallstrom, Iowa, G 1983 Tim Lewis, Pittsburgh, DB 1984 Alphonso Carreker, Florida St., DE 1986 Reneth Davis, TCU, RB (2) 1987 Brent Fullwood, Auburn, RB		Inhny Strzykalski Marguette R
1948 Earl (Jug) Girard, Wisconsin, B 1949 Stan Heath, Nevada, B 1950 Clayton Tonnemaker, Minnesota, C 1951 Bob Gain, Kentucky, CB 1952 Babe Parilli, Kentucky, QB 1953 Al Carmichael, Southern California, B 1954 Art Hunter, Notre Dame, T Veryl Switzer, Kansas State, B 1955 Tom Bettis, Purdue, G 1956 Jack Losch, Miami, B 1957 Paul Hornung, Notre Dame, B Ron Kramer, Michigan, E 1958 Dan Currie, Michigan State, C 1959 Randy Duncan, Iowa, B 1960 Tom Moore, Vanderbilt, RB 1961 Herb Adderley, Michigan State, CB 1962 Earl Gros, LSU, RB 1963 Dave Robinson, Penn State, LB 1964 Lloyd Voss, Nebraska, DT 1965 Donny Anderson, Texas Tech, RB Lawrence Elkins, Baylor, E 1966 Jim Grabowski, Illinois, RB Gale Gillingham, Minnesota, T 1967 Bob Hyland, Boston College, C Don Horn, San Diego State, QB 1968 Fred Carr, Texas-El Paso, LB 1970 Mike McCoy, Notre Dame, DT 1970 Mike McCoy, Notre Dame, DT 1971 John Brockington, Ohio State, RB 1972 Willie Buchanon, San Diego St., DB 1973 Barry Smith, Florida State, WR 1974 Barty Smith, Richmond, RB 1975 Bill Bain, Southern California, G (2) 1976 Mark Koncar, Colorado, T 1977 Mike Butler, Kansas, DE 1978 Ezra Johnson, Morris Brown, DE 1979 Eddie Lee Ivery, Georgia Tech, RB 1980 Ruce Clark, Penn State, DE 1981 Rich Campbell, California, QB 1982 Ron Hallstrom, Iowa, G 1983 Tim Lewis, Pittsburgh, DB 1984 Alphonso Carreker, Florida St., DE 1987 Kenneth Davis, TCU, RB (2) 1987 Brent Fullwood, Auburn, RB		
<ul> <li>1950 Clayton Tonnemaker, Minnesota, C</li> <li>1951 Bob Gain, Kentucky, T</li> <li>1952 Babe Parilli, Kentucky, QB</li> <li>1953 Al Carmichael, Southern California, B</li> <li>1954 Art Hunter, Notre Dame, T</li> <li>Veryl Switzer, Kansas State, B</li> <li>1955 Tom Bettis, Purdue, G</li> <li>1956 Jack Losch, Miami, B</li> <li>1957 Paul Hornung, Notre Dame, B</li> <li>Ron Kramer, Michigan, E</li> <li>1958 Dan Currie, Michigan State, C</li> <li>1959 Randy Duncan, Iowa, B</li> <li>1960 Tom Moore, Vanderbilt, RB</li> <li>1961 Herb Adderley, Michigan State, CB</li> <li>1962 Earl Gros, LSU, RB</li> <li>1963 Dave Robinson, Penn State, LB</li> <li>1964 Lloyd Voss, Nebraska, DT</li> <li>1965 Donny Anderson, Texas Tech, RB</li> <li>Lawrence Elkins, Baylor, E</li> <li>1966 Jim Grabowski, Illinois, RB</li> <li>Gale Gillingham, Minnesota, T</li> <li>1967 Bob Hyland, Boston College, C</li> <li>Don Horn, San Diego State, QB</li> <li>1968 Fred Carr, Texas-El Paso, LB</li> <li>Bill Lueck, Arizona, G</li> <li>1969 Rich Moore, Villanova, DT</li> <li>1970 Mike McCoy, Notre Dame, DT</li> <li>Rich MoGeorge, Elon, TE</li> <li>1971 John Brockington, Ohio State, RB</li> <li>1973 Barry Smith, Florida State, WR</li> <li>1974 Barty Smith, Richmond, RB</li> <li>1975 Bill Bain, Southern California, G (2)</li> <li>1976 Mark Koncar, Colorado, T</li> <li>1977 Mike Butler, Kansas, DE</li> <li>Ezra Johnson, Morris Brown, DE</li> <li>1978 James Lofton, Stanford, WR</li> <li>John Anderson, Michigan, LB</li> <li>1979 Eddie Lee Ivery, Georgia Tech, RB</li> <li>1980 Bruce Clark, Penn State, DE</li> <li>George Cumby, Oklahoma, LB</li> <li>1981 Rich Campbell, California, QB</li> <li>1982 Ron Hallstrom, Iowa, G</li> <li>1983 Tim Lewis, Pittsburgh, DB</li> <li>1984 Alphonso Carreker, Florida St., DE</li> <li>1985 Ken Ruettgers, Southern California, T</li> <li>1986 Keneth Davis, TCU, RB (2)</li> <li>1987 Brent Fullwood, Auburn, RB</li> </ul>		
1951 Bob Gain, Kentucky, T 1952 Babe Parilli, Kentucky, OB 1953 Al Carmichael, Southern California, B 1954 Art Hunter, Notre Dame, T 1955 Veryl Switzer, Kansas State, B 1955 Jom Bettis, Purdue, G 1956 Jack Losch, Miami, B 1957 Paul Hornung, Notre Dame, B 1958 Ron Kramer, Michigan, E 1958 Ban Currie, Michigan State, C 1959 Randy Duncan, Iowa, B 1960 Tom Moore, Vanderbilt, RB 1961 Herb Adderley, Michigan State, CB 1962 Earl Gros, LSU, RB 1963 Dave Robinson, Penn State, LB 1964 Lloyd Voss, Nebraska, DT 1965 Donny Anderson, Texas Tech, RB 1966 Lawrence Elkins, Baylor, E 1967 Jim Grabowski, Illinois, RB 1968 Gale Gillingham, Minnesota, T 1967 Bob Hyland, Boston College, C 1968 Don Horn, San Diego State, OB 1969 Rich Moore, Villanova, DT 1970 Mike McCoy, Notre Dame, DT 1970 Rich McGeorge, Elon, TE 1971 John Brockington, Ohio State, RB 1972 Willie Buchanon, San Diego St., DB 1973 Barry Smith, Florida State, WR 1974 Barty Smith, Richmond, RB 1975 Bill Bain, Southern California, G (2) 1976 Mark Koncar, Colorado, T 1977 Mike Butler, Kansas, DE 1978 Ezra Johnson, Morris Brown, DE 1978 James Lofton, Stanford, WR 1979 John Anderson, Michigan, LB 1981 Rich Campbell, California, OB 1982 Ron Hallstrom, Iowa, G 1983 Tim Lewis, Pittsburgh, DB 1984 Alphonso Carreker, Florida St., DE 1985 Ken Ruettgers, Southern California, T 1986 Kenneth Davis, TCU, RB (2) 1987 Brent Fullwood, Auburn, RB	1949	
<ul> <li>1952 Babe Parilli, Kentućky, QB</li> <li>1953 Al Carmichael, Southern California, B</li> <li>1954 Art Hunter, Notre Dame, T</li> <li>Veryl Switzer, Kansas State, B</li> <li>1955 Tom Bettis, Purdue, G</li> <li>1956 Jack Losch, Miami, B</li> <li>1957 Paul Hornung, Notre Dame, B</li> <li>Ron Kramer, Michigan, E</li> <li>1958 Dan Currie, Michigan State, C</li> <li>1959 Randy Duncan, Iowa, B</li> <li>1960 Tom Moore, Vanderbilt, RB</li> <li>1961 Herb Adderley, Michigan State, CB</li> <li>1962 Earl Gros, LSU, RB</li> <li>1963 Dave Robinson, Penn State, LB</li> <li>1964 Lloyd Voss, Nebraska, DT</li> <li>1965 Donny Anderson, Texas Tech, RB</li> <li>Lawrence Elkins, Baylor, E</li> <li>1966 Jim Grabowski, Illinois, RB</li> <li>Gale Gillingham, Minnesota, T</li> <li>1967 Bob Hyland, Boston College, C</li> <li>Don Horn, San Diego State, QB</li> <li>1968 Fred Carr, Texas-El Paso, LB</li> <li>Bill Lueck, Arizona, G</li> <li>1969 Rich Moore, Villanova, DT</li> <li>1970 Mike McCoy, Notre Dame, DT</li> <li>Rich McGeorge, Elon, TE</li> <li>1971 John Brockington, Ohio State, RB</li> <li>1972 Willie Buchanon, San Diego St., DB</li> <li>Jerry Tagge, Nebraska, QB</li> <li>1973 Barry Smith, Florida State, WR</li> <li>1974 Barty Smith, Richmond, RB</li> <li>1975 Bill Bain, Southern California, G (2)</li> <li>1976 Mark Koncar, Colorado, T</li> <li>1977 Mike Butler, Kansas, DE</li> <li>Ezra Johnson, Morris Brown, DE</li> <li>1978 James Lofton, Stanford, WR</li> <li>John Anderson, Michigan, LB</li> <li>1979 Eddie Lee Ivery, Georgia Tech, RB</li> <li>1981 Rich Campbell, California, QB</li> <li>1982 Ron Hallstrom, Iowa, G</li> <li>1983 Tim Lewis, Pittsburgh, DB</li> <li>1984 Alphonso Carreker, Florida St., DE</li> <li>1985 Ken Ruettgers, Southern California, T</li> <li>1866 Keneth Davis, TCU, RB (2)</li> <li>1987 Brent Fullwood, Auburn, RB</li> </ul>	1950	
<ul> <li>1953 Al Carmichael, Southern California, B</li> <li>1954 Art Hunter, Notre Dame, T</li> <li>Veryl Switzer, Kansas State, B</li> <li>1955 Tom Bettis, Purdue, G</li> <li>1956 Jack Losch, Miami, B</li> <li>1957 Paul Hornung, Notre Dame, B</li> <li>Ron Kramer, Michigan, E</li> <li>1958 Dan Currie, Michigan State, C</li> <li>1959 Randy Duncan, Iowa, B</li> <li>1960 Tom Moore, Vanderbilt, RB</li> <li>1961 Herb Adderley, Michigan State, CB</li> <li>1962 Earl Gros, LSU, RB</li> <li>1963 Dave Robinson, Penn State, LB</li> <li>1964 Lloyd Voss, Nebraska, DT</li> <li>1965 Donny Anderson, Texas Tech, RB</li> <li>Lawrence Elkins, Baylor, E</li> <li>1966 Jim Grabowski, Illinois, RB</li> <li>Gale Gillingham, Minnesota, T</li> <li>1967 Bob Hyland, Boston College, C</li> <li>Don Horn, San Diego State, QB</li> <li>1968 Fred Carr, Texas-El Paso, LB</li> <li>Bill Lueck, Arizona, G</li> <li>1969 Rich Moore, Villanova, DT</li> <li>1970 Mike McCoy, Notre Dame, DT</li> <li>Rich MoGeorge, Elon, TE</li> <li>1971 John Brockington, Ohio State, RB</li> <li>1973 Barry Smith, Florida State, WR</li> <li>1974 Barty Smith, Richmond, RB</li> <li>1975 Bill Bain, Southern California, G (2)</li> <li>1976 Mark Koncar, Colorado, T</li> <li>1977 Mike Butler, Kansas, DE</li> <li>Ezra Johnson, Morris Brown, DE</li> <li>1978 James Lofton, Stanford, WR</li> <li>John Anderson, Michigan, LB</li> <li>1979 Eddie Lee Ivery, Georgia Tech, RB</li> <li>1980 Bruce Clark, Penn State, DE</li> <li>George Cumby, Oklahoma, LB</li> <li>1981 Rich Campbell, California, OB</li> <li>1982 Ron Hallstrom, Iowa, G</li> <li>1983 Tim Lewis, Pittsburgh, DB</li> <li>1984 Alphonso Carreker, Florida St., DE</li> <li>1985 Ken Ruettgers, Southern California, T</li> <li>1986 Kenenth Davis, TCU, RB (2)</li> <li>1987 Brent Fullwood, Auburn, RB</li> </ul>		
1954 Art Hunter, Notre Dame, T Veryl Switzer, Kansas State, B 1955 Tom Bettis, Purdue, G 1956 Jack Losch, Miami, B 1957 Paul Hornung, Notre Dame, B Ron Kramer, Michigan, E 1958 Dan Currie, Michigan State, C 1959 Randy Duncan, Iowa, B 1960 Tom Moore, Vanderbilt, RB 1961 Herb Adderley, Michigan State, CB 1962 Earl Gros, LSU, RB 1963 Dave Robinson, Penn State, LB 1964 Lloyd Voss, Nebraska, DT 1965 Donny Anderson, Texas Tech, RB Lawrence Elkins, Baylor, E 1966 Jim Grabowski, Illinois, RB Gale Gillingham, Minnesota, T 1967 Bob Hyland, Boston College, C Don Horn, San Diego State, QB 1968 Fred Carr, Texas-El Paso, LB 1969 Rich Moore, Villanova, DT 1970 Mike McCoy, Notre Dame, DT Rich McGeorge, Elon, TE 1971 John Brockington, Ohio State, RB 1972 Willie Buchanon, San Diego St., DB 1973 Barry Smith, Richmond, RB 1975 Bill Bain, Southern California, G (2) 1976 Mark Koncar, Colorado, T 1977 Mike Butler, Kansas, DE 1978 Ezra Johnson, Morris Brown, DE 1978 James Lofton, Stanford, WR 1979 John Anderson, Michigan, LB 1980 Rruce Clark, Penn State, DE 1981 George Cumby, Oklahoma, LB 1981 Rich Campbell, California, QB 1983 Tim Lewis, Pittsburgh, DB 1984 Alphonso Carreker, Florida St., DE 1985 Ken Ruettgers, Southern California, T 1986 Kenneth Davis, TCU, RB (2) 1987 Brent Fullwood, Auburn, RB		Babe Parilli, Kentucky, QB
Veryl Switzer, Kansas State, B 1955 Tom Bettis, Purdue, G 1956 Jack Losch, Miami, B 1957 Paul Hornung, Notre Dame, B Ron Kramer, Michigan, E 1958 Dan Currie, Michigan State, C 1959 Randy Duncan, Iowa, B 1960 Tom Moore, Vanderbilt, RB 1961 Herb Adderley, Michigan State, CB 1962 Earl Gros, LSU, RB 1963 Dave Robinson, Penn State, LB 1964 Lloyd Voss, Nebraska, DT 1965 Donny Anderson, Texas Tech, RB Lawrence Elkins, Baylor, E 1966 Jim Grabowski, Illinois, RB Gale Gillingham, Minnesota, T 1967 Bob Hyland, Boston College, C Don Horn, San Diego State, QB 1968 Fred Carr, Texas-El Paso, LB 1911 Lueck, Arizona, G 1969 Rich Moore, Villanova, DT 1970 Mike McCoy, Notre Dame, DT Rich McGeorge, Elon, TE 1971 John Brockington, Ohio State, RB 1972 Willie Buchanon, San Diego St., DB Jerry Tagge, Nebraska, QB 1973 Barry Smith, Florida State, WR 1974 Barty Smith, Richmond, RB 1975 Bill Bain, Southern California, G (2) 1976 Mark Koncar, Colorado, T 1977 Mike Butler, Kansas, DE Ezra Johnson, Morris Brown, DE 1978 James Lofton, Stanford, WR John Anderson, Michigan, LB 1981 Rich Campbell, California, QB 1982 Ron Hallstrom, Iowa, G 1983 Tim Lewis, Pittsburgh, DB 1984 Alphonso Carreker, Florida St., DE 1987 Brent Fullwood, Auburn, RB		
<ul> <li>1955 Tom Bettis, Purdue, G</li> <li>1956 Jack Losch, Miami, B</li> <li>1957 Paul Hornung, Notre Dame, B Ron Kramer, Michigan, E</li> <li>1958 Dan Currie, Michigan State, C</li> <li>1959 Randy Duncan, Iowa, B</li> <li>1960 Tom Moore, Vanderbilt, RB</li> <li>1961 Herb Adderley, Michigan State, CB</li> <li>1962 Earl Gros, LSU, RB</li> <li>1963 Dave Robinson, Penn State, LB</li> <li>1964 Lloyd Voss, Nebraska, DT</li> <li>1965 Donny Anderson, Texas Tech, RB Lawrence Elkins, Baylor, E</li> <li>1966 Jim Grabowski, Illinois, RB</li> <li>Gale Gillingham, Minnesota, T</li> <li>1967 Bob Hyland, Boston College, C</li> <li>Don Horn, San Diego State, QB</li> <li>1968 Fred Carr, Texas-El Paso, LB</li> <li>Bill Lueck, Arizona, G</li> <li>1969 Rich Moore, Villanova, DT</li> <li>1970 Mike McCoy, Notre Dame, DT</li> <li>Rich McGeorge, Elon, TE</li> <li>1971 John Brockington, Ohio State, RB</li> <li>1972 Willie Buchanon, San Diego St., DB</li> <li>Jerry Tagge, Nebraska, QB</li> <li>1973 Barry Smith, Florida State, WR</li> <li>1974 Barty Smith, Richmond, RB</li> <li>1975 Bill Bain, Southern California, G (2)</li> <li>1976 Mark Koncar, Colorado, T</li> <li>1977 Mike Butler, Kansas, DE</li> <li>Ezra Johnson, Morris Brown, DE</li> <li>1978 James Lofton, Stanford, WR</li> <li>John Anderson, Michigan, LB</li> <li>1981 Rich Campbell, California, QB</li> <li>1982 Ron Hallstrom, Iowa, G</li> <li>1983 Tim Lewis, Pittsburgh, DB</li> <li>1984 Alphonso Carreker, Florida St., DE</li> <li>1985 Ken Ruettgers, Southern California, T</li> <li>1986 Kenneth Davis, TCU, RB (2)</li> <li>1987 Brent Fullwood, Auburn, RB</li> </ul>	1934	
<ul> <li>1956 Jack Losch, Miami, B</li> <li>1957 Paul Hornung, Notre Dame, B Ron Kramer, Michigan, E</li> <li>1958 Dan Currie, Michigan State, C</li> <li>1959 Randy Duncan, Iowa, B</li> <li>1960 Tom Moore, Vanderbilt, RB</li> <li>1961 Herb Adderley, Michigan State, CB</li> <li>1962 Earl Gros, LSU, RB</li> <li>1963 Dave Robinson, Penn State, LB</li> <li>1964 Lloyd Voss, Nebraska, DT</li> <li>1965 Donny Anderson, Texas Tech, RB Lawrence Elkins, Baylor, E</li> <li>1966 Jim Grabowski, Illinois, RB Gale Gillingham, Minnesota, T</li> <li>1967 Bob Hyland, Boston College, C</li> <li>Don Horn, San Diego State, OB</li> <li>1968 Fred Carr, Texas-El Paso, LB Bill Lueck, Arizona, G</li> <li>1969 Rich Moore, Villanova, DT</li> <li>1970 Mike McCoy, Notre Dame, DT Rich McGeorge, Elon, TE</li> <li>1971 John Brockington, Ohio State, RB</li> <li>1972 Willie Buchanon, San Diego St., DB Jerry Tagge, Nebraska, OB</li> <li>1973 Barry Smith, Florida State, WR</li> <li>1974 Barty Smith, Richmond, RB</li> <li>1975 Bill Bain, Southern California, G (2)</li> <li>1976 Mark Koncar, Colorado, T</li> <li>1977 Mike Butler, Kansas, DE Ezra Johnson, Morris Brown, DE</li> <li>1978 James Lofton, Stanford, WR John Anderson, Michigan, LB</li> <li>1979 Eddie Lee Ivery, Georgia Tech, RB</li> <li>1981 Rich Campbell, California, OB</li> <li>1982 Ron Hallstrom, Iowa, G</li> <li>1983 Tim Lewis, Pittsburgh, DB</li> <li>1984 Alphonso Carreker, Florida St., DE</li> <li>1985 Ken Ruettgers, Southern California, T</li> <li>1986 Keneth Davis, TCU, RB (2)</li> <li>1987 Brent Fullwood, Auburn, RB</li> </ul>	1955	
1957 Paul Hornung, Notre Dame, B Ron Kramer, Michigan, E 1958 Dan Currie, Michigan State, C 1959 Randy Duncan, Iowa, B 1960 Tom Moore, Vanderbilt, RB 1961 Herb Adderley, Michigan State, CB 1962 Earl Gros, LSU, RB 1963 Dave Robinson, Penn State, LB 1964 Lloyd Voss, Nebraska, DT 1965 Donny Anderson, Texas Tech, RB Lawrence Elkins, Baylor, E 1966 Jim Grabowski, Illinois, RB Gale Gillingham, Minnesota, T 1967 Bob Hyland, Boston College, C Don Horn, San Diego State, QB 1968 Fred Carr, Texas-El Paso, LB 1911 Lueck, Arizona, G 1969 Rich Moore, Villanova, DT 1970 Mike McCoy, Notre Dame, DT Rich McGeorge, Elon, TE 1971 John Brockington, Ohio State, RB 1972 Willie Buchanon, San Diego St., DB 1973 Barry Smith, Florida State, WR 1974 Barty Smith, Florida State, WR 1975 Bill Bain, Southern California, G (2) 1976 Mark Koncar, Colorado, T 1977 Mike Butler, Kansas, DE 1978 Lames Lofton, Stanford, WR 1979 John Anderson, Michigan, LB 1980 Bruce Clark, Penn State, DE 1981 Rich Campbell, California, QB 1982 Ron Hallstrom, Iowa, G 1983 Tim Lewis, Pittsburgh, DB 1984 Alphonso Carreker, Florida St., DE 1985 Ken Ruettgers, Southern California, T 1986 Kenneth Davis, TCU, RB (2) 1987 Brent Fullwood, Auburn, RB		
1958 Dan Currie, Michigan State, C 1959 Randy Duncan, Iowa, B 1960 Tom Moore, Vanderbilt, RB 1961 Herb Adderley, Michigan State, CB 1962 Earl Gros, LSU, RB 1963 Dave Robinson, Penn State, LB 1964 Lloyd Voss, Nebraska, DT 1965 Donny Anderson, Texas Tech, RB Lawrence Elkins, Baylor, E 1966 Jim Grabowski, Illinois, RB Gale Gillingham, Minnesota, T 1967 Bob Hyland, Boston College, C Don Horn, San Diego State, QB 1968 Fred Carr, Texas-El Paso, LB 1981 Lueck, Arizona, G 1969 Rich Moore, Villanova, DT 1970 Mike McCoy, Notre Dame, DT 1970 Rich McGeorge, Elon, TE 1971 John Brockington, Ohio State, RB 1972 Willie Buchanon, San Diego St., DB 1973 Barry Smith, Florida State, WR 1974 Barty Smith, Richmond, RB 1975 Bill Bain, Southern California, G (2) 1976 Mark Koncar, Colorado, T 1977 Mike Butler, Kansas, DE 1978 Ezra Johnson, Morris Brown, DE 1979 Lames Lofton, Stanford, WR 1901 John Anderson, Michigan, LB 1979 Eddie Lee Ivery, Georgia Tech, RB 1980 Rruce Clark, Penn State, DE 1981 Rich Campbell, California, OB 1982 Ron Hallstrom, Iowa, G 1983 Tim Lewis, Pittsburgh, DB 1984 Alphonso Carreker, Florida St., DE 1985 Ken Ruettgers, Southern California, T 1986 Kenneth Davis, TCU, RB (2) 1987 Brent Fullwood, Auburn, RB		
<ul> <li>1959 Randy Duncan, Iowa, B</li> <li>1960 Tom Moore, Vanderbilt, RB</li> <li>1961 Herb Adderley, Michigan State, CB</li> <li>1962 Earl Gros, LSU, RB</li> <li>1963 Dave Robinson, Penn State, LB</li> <li>1964 Lloyd Voss, Nebraska, DT</li> <li>1965 Donny Anderson, Texas Tech, RB</li> <li>Lawrence Elkins, Baylor, E</li> <li>1966 Jim Grabowski, Illinois, RB</li> <li>Gale Gillingham, Minnesota, T</li> <li>1967 Bob Hyland, Boston College, C</li> <li>Don Horn, San Diego State, QB</li> <li>1968 Fred Carr, Texas-El Paso, LB</li> <li>Bill Lueck, Arizona, G</li> <li>1969 Rich Moore, Villanova, DT</li> <li>1970 Mike McCoy, Notre Dame, DT</li> <li>Rich McGeorge, Elon, TE</li> <li>1971 John Brockington, Ohio State, RB</li> <li>1972 Willie Buchanon, San Diego St., DB</li> <li>Jerry Tagge, Nebraska, QB</li> <li>1973 Barry Smith, Florida State, WR</li> <li>1974 Barty Smith, Richmond, RB</li> <li>1975 Bill Bain, Southern California, G (2)</li> <li>1976 Mark Koncar, Colorado, T</li> <li>1977 Mike Butler, Kansas, DE</li> <li>Ezra Johnson, Morris Brown, DE</li> <li>1978 James Lofton, Stanford, WR</li> <li>John Anderson, Michigan, LB</li> <li>1979 Eddie Lee Ivery, Georgia Tech, RB</li> <li>1980 Bruce Clark, Penn State, DE</li> <li>George Cumby, Oklahoma, LB</li> <li>1981 Rich Campbell, California, QB</li> <li>1982 Ron Hallstrom, Iowa, G</li> <li>1983 Tim Lewis, Pittsburgh, DB</li> <li>1984 Alphonso Carreker, Florida St., DE</li> <li>1985 Reneth Davis, TCU, RB (2)</li> <li>1987 Brent Fullwood, Auburn, RB</li> </ul>		
<ul> <li>1960 Tom Moore, Vanderbilt, RB</li> <li>1961 Herb Adderley, Michigan State, CB</li> <li>1962 Earl Gros, LSU, RB</li> <li>1963 Dave Robinson, Penn State, LB</li> <li>1964 Lloyd Voss, Nebraska, DT</li> <li>1965 Donny Anderson, Texas Tech, RB</li> <li>Lawrence Elkins, Baylor, E</li> <li>1966 Jim Grabowski, Illinois, RB</li> <li>Gale Gillingham, Minnesota, T</li> <li>1967 Bob Hyland, Boston College, C</li> <li>Don Horn, San Diego State, QB</li> <li>1968 Fred Carr, Texas-El Paso, LB</li> <li>Bill Lueck, Arizona, G</li> <li>1969 Rich Moore, Villanova, DT</li> <li>1970 Mike McCoy, Notre Dame, DT</li> <li>Rich MoGeorge, Elon, TE</li> <li>1971 John Brockington, Ohio State, RB</li> <li>1972 Willie Buchanon, San Diego St., DB</li> <li>Jerry Tagge, Nebraska, QB</li> <li>1973 Barry Smith, Florida State, WR</li> <li>1974 Barty Smith, Richmond, RB</li> <li>1975 Bill Bain, Southern California, G (2)</li> <li>1976 Mark Koncar, Colorado, T</li> <li>1977 Mike Butler, Kansas, DE</li> <li>Ezra Johnson, Morris Brown, DE</li> <li>1978 James Lofton, Stanford, WR</li> <li>John Anderson, Michigan, LB</li> <li>1980 Bruce Clark, Penn State, DE</li> <li>George Cumby, Oklahoma, LB</li> <li>1981 Rich Campbell, California, QB</li> <li>1983 Tim Lewis, Pittsburgh, DB</li> <li>1984 Alphonso Carreker, Florida St., DE</li> <li>1985 Ken Ruettgers, Southern California, T</li> <li>1986 Kenneth Davis, TCU, RB (2)</li> <li>1987 Brent Fullwood, Auburn, RB</li> </ul>		
<ul> <li>1961 Herb Adderley, Michigan State, CB</li> <li>1962 Earl Gros, LSU, RB</li> <li>1963 Dave Robinson, Penn State, LB</li> <li>1964 Lloyd Voss, Nebraska, DT</li> <li>1965 Donny Anderson, Texas Tech, RB Lawrence Elkins, Baylor, E</li> <li>1966 Jim Grabowski, Illinois, RB Gale Gillingham, Minnesota, T</li> <li>1967 Bob Hyland, Boston College, C Don Horn, San Diego State, QB</li> <li>1968 Fred Carr, Texas-El Paso, LB Bill Lueck, Arizona, G</li> <li>1969 Rich Moore, Villanova, DT</li> <li>1970 Mike McCoy, Notre Dame, DT Rich McGeorge, Elon, TE</li> <li>1971 John Brockington, Ohlo State, RB</li> <li>1972 Willie Buchanon, San Diego St., DB Jerry Tagge, Nebraska, QB</li> <li>1973 Barry Smith, Florida State, WR</li> <li>1974 Barty Smith, Richmond, RB</li> <li>1975 Bill Bain, Southern California, G (2)</li> <li>1976 Mark Koncar, Colorado, T</li> <li>1977 Mike Butler, Kansas, DE Ezra Johnson, Morris Brown, DE</li> <li>1978 James Lofton, Stanford, WR John Anderson, Michigan, LB</li> <li>1980 Bruce Clark, Penn State, DE George Cumby, Oklahoma, LB</li> <li>1981 Rich Campbell, California, QB</li> <li>1983 Tim Lewis, Pittsburgh, DB</li> <li>1984 Alphonso Carreker, Florida St., DE</li> <li>1985 Ken Ruettgers, Southern California, T</li> <li>1986 Kenneth Davis, TCU, RB (2)</li> <li>1987 Brent Fullwood, Auburn, RB</li> </ul>		
1962 Earl Gros, LŚU, RB 1963 Dave Robinson, Penn State, LB 1964 Lloyd Voss, Nebraska, DT 1965 Donny Anderson, Texas Tech, RB Lawrence Elkins, Baylor, E 1966 Jim Grabowski, Illinois, RB Gale Gillingham, Minnesota, T 1967 Bob Hyland, Boston College, C Don Horn, San Diego State, QB 1968 Fred Carr, Texas-El Paso, LB Bill Lueck, Arizona, G 1969 Rich Moore, Villanova, DT 1970 Mike McCoy, Notre Dame, DT Rich McGeorge, Elon, TE 1971 John Brockington, Ohio State, RB 1972 Willie Buchanon, San Diego St., DB Jerry Tagge, Nebraska, QB 1973 Barry Smith, Florida State, WR 1974 Barty Smith, Richmond, RB 1975 Bill Bain, Southern California, G (2) 1976 Mark Koncar, Colorado, T 1977 Mike Butler, Kansas, DE Ezra Johnson, Morris Brown, DE 1978 James Lofton, Stanford, WR John Anderson, Michigan, LB 1980 Bruce Clark, Penn State, DE George Cumby, Oklahoma, LB 1981 Rich Campbell, California, QB 1982 Ron Hallstrom, Iowa, G 1983 Tim Lewis, Pittsburgh, DB 1984 Alphonso Carreker, Florida St., DE 1985 Ken Ruettgers, Southern California, T 1986 Kenneth Davis, TCU, RB (2) 1987 Brent Fullwood, Auburn, RB		
<ul> <li>1963 Dave Robinson, Penn State, LB</li> <li>1964 Lloyd Voss, Nebraska, DT</li> <li>1965 Donny Anderson, Texas Tech, RB</li> <li>Lawrence Elkins, Baylor, E</li> <li>1966 Jim Grabowski, Illinois, RB</li> <li>Gale Gillingham, Minnesota, T</li> <li>1967 Bob Hyland, Boston College, C</li> <li>Don Horn, San Diego State, QB</li> <li>1968 Fred Carr, Texas-El Paso, LB</li> <li>Bill Lueck, Arizona, G</li> <li>1969 Rich Moore, Villanova, DT</li> <li>1970 Mike McCoy, Notre Dame, DT</li> <li>Rich McGeorge, Elon, TE</li> <li>1971 John Brockington, Ohio State, RB</li> <li>1973 Barry Smith, Florida State, WR</li> <li>1974 Barty Smith, Richmond, RB</li> <li>1975 Bill Bain, Southern California, G (2)</li> <li>1976 Mark Koncar, Colorado, T</li> <li>1977 Mike Butler, Kansas, DE</li> <li>Ezra Johnson, Morris Brown, DE</li> <li>1978 James Lofton, Stanford, WR</li> <li>John Anderson, Michigan, LB</li> <li>1979 Eddie Lee Ivery, Georgia Tech, RB</li> <li>1980 Bruce Clark, Penn State, DE</li> <li>George Cumby, Oklahoma, LB</li> <li>1981 Rich Campbell, California, QB</li> <li>1982 Ron Hallstrom, Iowa, G</li> <li>1983 Tim Lewis, Pittsburgh, DB</li> <li>1984 Alphonso Carreker, Florida St., DE</li> <li>1985 Ken Ruettgers, Southern California, T</li> <li>1986 Kenneth Davis, TCU, RB (2)</li> <li>1987 Brent Fullwood, Auburn, RB</li> </ul>		
<ul> <li>1964 Lloyd Voss, Nebraska, DT</li> <li>1965 Donny Anderson, Texas Tech, RB Lawrence Elkins, Baylor, E</li> <li>1966 Jim Grabowski, Illinois, RB Gale Gillingham, Minnesota, T</li> <li>1967 Bob Hyland, Boston College, C Don Horn, San Diego State, QB</li> <li>1968 Fred Carr, Texas-El Paso, LB Bill Lueck, Arizona, G</li> <li>1969 Rich Moore, Villanova, DT</li> <li>1970 Mike McCoy, Notre Dame, DT Rich McGeorge, Elon, TE</li> <li>1971 John Brockington, Ohio State, RB</li> <li>1972 Willie Buchanon, San Diego St., DB Jerry Tagge, Nebraska, QB</li> <li>1973 Barry Smith, Florida State, WR</li> <li>1974 Barty Smith, Richmond, RB</li> <li>1975 Bill Bain, Southern California, G (2)</li> <li>1976 Mark Koncar, Colorado, T</li> <li>1977 Mike Butler, Kansas, DE Ezra Johnson, Morris Brown, DE</li> <li>1978 James Lofton, Stanford, WR John Anderson, Michigan, LB</li> <li>1980 Bruce Clark, Penn State, DE George Cumby, Oklahoma, LB</li> <li>1981 Rich Campbell, California, QB</li> <li>1983 Tim Lewis, Pittsburgh, DB</li> <li>1984 Alphonso Carreker, Florida St., DE</li> <li>1985 Ken Ruettgers, Southern California, T</li> <li>1986 Kenneth Davis, TCU, RB (2)</li> <li>1987 Brent Fullwood, Auburn, RB</li> </ul>		
<ul> <li>1965 Donny Anderson, Texas Tech, RB Lawrence Elkins, Baylor, E</li> <li>1966 Jim Grabowski, Illinois, RB Gale Gillingham, Minnesota, T</li> <li>1967 Bob Hyland, Boston College, C Don Horn, San Diego State, QB</li> <li>1968 Fred Carr, Texas-El Paso, LB Bill Lueck, Arizona, G</li> <li>1969 Rich Moore, Villanova, DT</li> <li>1970 Mike McCoy, Notre Dame, DT Rich McGeorge, Elon, TE</li> <li>1971 John Brockington, Ohlo State, RB</li> <li>1972 Willie Buchanon, San Diego St., DB Jerry Tagge, Nebraska, QB</li> <li>1973 Barry Smith, Florida State, WR</li> <li>1974 Barty Smith, Richmond, RB</li> <li>1975 Bill Bain, Southern California, G (2)</li> <li>1976 Mark Koncar, Colorado, T</li> <li>1977 Mike Butler, Kansas, DE Ezra Johnson, Morris Brown, DE</li> <li>1978 James Lofton, Stanford, WR John Anderson, Michigan, LB</li> <li>1980 Bruce Clark, Penn State, DE George Cumby, Oklahoma, LB</li> <li>1981 Rich Campbell, California, QB</li> <li>1983 Tim Lewis, Pittsburgh, DB</li> <li>1984 Alphonso Carreker, Florida St., DE</li> <li>1985 Ken Ruettgers, Southern California, T</li> <li>1986 Kenneth Davis, TCU, RB (2)</li> <li>1987 Brent Fullwood, Auburn, RB</li> </ul>		Lloyd Voss, Nebraska, DT
Lawrence Elkins, Baylor, E  1966 Jim Grabowski, Illinois, RB Gale Gillingham, Minnesota, T  1967 Bob Hyland, Boston College, C Don Horn, San Diego State, OB  1968 Fred Carr, Texas-El Paso, LB Bill Lueck, Arizona, G  1969 Rich Moore, Villanova, DT  1970 Mike McCoy, Notre Dame, DT Rich McGeorge, Elon, TE  1971 John Brockington, Ohio State, RB  1972 Willie Buchanon, San Diego St., DB Jerry Tagge, Nebraska, OB  1973 Barry Smith, Florida State, WR  1974 Barty Smith, Richmond, RB  1975 Bill Bain, Southern California, G (2)  1976 Mark Koncar, Colorado, T  1977 Mike Butler, Kansas, DE Ezra Johnson, Morris Brown, DE  1978 James Lofton, Stanford, WR John Anderson, Michigan, LB  1980 Bruce Clark, Penn State, DE George Cumby, Oklahoma, LB  1981 Rich Campbell, California, OB  1982 Ron Hallstrom, Iowa, G  1983 Tim Lewis, Pittsburgh, DB  1984 Alphonso Carreker, Florida St., DE  1985 Ken Ruettgers, Southern California, T  1886 Kenneth Davis, TCU, RB (2)  1987 Brent Fullwood, Auburn, RB	1965	Donny Anderson, Texas Tech, RB
Gale Gillingham, Minnesota, T 1967 Bob Hyland, Boston College, C Don Horn, San Diego State, QB 1968 Fred Carr, Texas-El Paso, LB Bill Lueck, Arizona, G 1969 Rich Moore, Villanova, DT 1970 Mike McCoy, Notre Dame, DT Rich McGeorge, Elon, TE 1971 John Brockington, Ohio State, RB 1972 Willie Buchanon, San Diego St., DB Jerry Tagge, Nebraska, QB 1973 Barry Smith, Florida State, WR 1974 Barty Smith, Florida State, WR 1975 Bill Bain, Southern California, G (2) 1976 Mark Koncar, Colorado, T 1977 Mike Butler, Kansas, DE Ezra Johnson, Morris Brown, DE 1978 James Lofton, Stanford, WR John Anderson, Michigan, LB 1980 Bruce Clark, Penn State, DE George Cumby, Oklahoma, LB 1981 Rich Campbell, California, QB 1982 Ron Hallstrom, Iowa, G 1983 Tim Lewis, Pittsburgh, DB 1984 Alphonso Carreker, Florida St., DE 1985 Ken Ruettgers, Southern California, T 1986 Kenneth Davis, TCU, RB (2) 1987 Brent Fullwood, Auburn, RB	40//	Lawrence Elkins, Baylor, E
<ul> <li>1967 Bob Hyland, Boston College, C Don Horn, San Diego State, QB</li> <li>1968 Fred Carr, Texas-El Paso, LB Bill Lueck, Arizona, G</li> <li>1969 Rich Moore, Villanova, DT</li> <li>1970 Mike McCoy, Notre Dame, DT Rich McGeorge, Elon, TE</li> <li>1971 John Brockington, Ohio State, RB</li> <li>1972 Willie Buchanon, San Diego St., DB Jerry Tagge, Nebraska, QB</li> <li>1973 Barry Smith, Florida State, WR</li> <li>1974 Barty Smith, Richmond, RB</li> <li>1975 Bill Bain, Southern California, G (2)</li> <li>1976 Mark Koncar, Colorado, T</li> <li>1977 Mike Butler, Kansas, DE Ezra Johnson, Morris Brown, DE</li> <li>1978 James Lofton, Stanford, WR John Anderson, Michigan, LB</li> <li>1980 Bruce Clark, Penn State, DE George Cumby, Oklahoma, LB</li> <li>1981 Rich Campbell, California, QB</li> <li>1983 Tim Lewis, Pittsburgh, DB</li> <li>1984 Alphonso Carreker, Florida St., DE</li> <li>1985 Ken Ruettgers, Southern California, T</li> <li>1986 Kenneth Davis, TCU, RB (2)</li> <li>1987 Brent Fullwood, Auburn, RB</li> </ul>	1966	
Don Horn, San Diego State, QB 1968 Fred Carr, Texas-El Paso, LB Bill Lueck, Arizona, G 1969 Rich Moore, Villanova, DT 1970 Mike McCoy, Notre Dame, DT Rich McGeorge, Elon, TE 1971 John Brockington, Ohio State, RB 1972 Willie Buchanon, San Diego St., DB Jerry Tagge, Nebraska, QB 1973 Barry Smith, Florida State, WR 1974 Barty Smith, Richmond, RB 1975 Bill Bain, Southern California, G (2) 1976 Mark Koncar, Colorado, T 1977 Mike Butler, Kansas, DE Ezra Johnson, Morris Brown, DE 1978 James Lofton, Stanford, WR John Anderson, Michigan, LB 1979 Eddie Lee Ivery, Georgia Tech, RB 1980 Bruce Clark, Penn State, DE George Cumby, Oklahoma, LB 1981 Rich Campbell, California, QB 1982 Ron Hallstrom, Iowa, G 1983 Tim Lewis, Pittsburgh, DB 1984 Alphonso Carreker, Florida St., DE 1985 Ken Ruettgers, Southern California, T 1986 Kenneth Davis, TCU, RB (2) 1987 Brent Fullwood, Auburn, RB	1067	
<ul> <li>1968 Fred Carr, Texas-El Paso, LB Bill Lueck, Arizona, G</li> <li>1969 Rich Moore, Villanova, DT</li> <li>1970 Mike McCoy, Notre Dame, DT Rich McGeorge, Elon, TE</li> <li>1971 John Brockington, Ohio State, RB</li> <li>1972 Willie Buchanon, San Diego St., DB Jerry Tagge, Nebraska, QB</li> <li>1973 Barry Smith, Florida State, WR</li> <li>1974 Barty Smith, Richmond, RB</li> <li>1975 Bill Bain, Southern California, G (2)</li> <li>1976 Mark Koncar, Colorado, T</li> <li>1977 Mike Butler, Kansas, DE Ezra Johnson, Morris Brown, DE</li> <li>1978 James Lofton, Stanford, WR John Anderson, Michigan, LB</li> <li>1979 Eddie Lee Ivery, Georgia Tech, RB</li> <li>1980 Bruce Clark, Penn State, DE George Cumby, Oklahoma, LB</li> <li>1981 Rich Campbell, California, QB</li> <li>1982 Ron Hallstrom, Iowa, G</li> <li>1983 Tim Lewis, Pittsburgh, DB</li> <li>1984 Alphonso Carreker, Florida St., DE</li> <li>1985 Ken Ruettgers, Southern California, T</li> <li>1986 Kenneth Davis, TCU, RB (2)</li> <li>1987 Brent Fullwood, Auburn, RB</li> </ul>	1707	
<ul> <li>1969 Rich Moore, Villanova, DT</li> <li>1970 Mike McCoy, Notre Dame, DT</li> <li>Rich McGeorge, Elon, TE</li> <li>1971 John Brockington, Ohio State, RB</li> <li>1972 Willie Buchanon, San Diego St., DB</li> <li>Jerry Tagge, Nebraska, OB</li> <li>1973 Barry Smith, Florida State, WR</li> <li>1974 Barty Smith, Richmond, RB</li> <li>1975 Bill Bain, Southern California, G (2)</li> <li>1976 Mark Koncar, Colorado, T</li> <li>1977 Mike Butler, Kansas, DE</li> <li>Ezra Johnson, Morris Brown, DE</li> <li>1978 James Lofton, Stanford, WR</li> <li>John Anderson, Michigan, LB</li> <li>1979 Eddie Lee Ivery, Georgia Tech, RB</li> <li>1980 Bruce Clark, Penn State, DE</li> <li>George Cumby, Oklahoma, LB</li> <li>1981 Rich Campbell, California, QB</li> <li>1983 Tim Lewis, Pittsburgh, DB</li> <li>1984 Alphonso Carreker, Florida St., DE</li> <li>1985 Ken Ruettgers, Southern California, T</li> <li>1986 Kenneth Davis, TCU, RB (2)</li> <li>1987 Brent Fullwood, Auburn, RB</li> </ul>	1968	Fred Carr, Texas-El Paso, LB
1970 Mike McCoy, Notre Dame, DT Rich McGeorge, Elon, TE 1971 John Brockington, Ohio State, RB 1972 Willie Buchanon, San Diego St., DB Jerry Tagge, Nebraska, QB 1973 Barry Smith, Florida State, WR 1974 Barty Smith, Richmond, RB 1975 Bill Bain, Southern California, G (2) 1976 Mark Koncar, Colorado, T 1977 Mike Butler, Kansas, DE Ezra Johnson, Morris Brown, DE 1978 James Lofton, Stanford, WR John Anderson, Michigan, LB 1979 Eddie Lee Ivery, Georgia Tech, RB 1980 Bruce Clark, Penn State, DE George Cumby, Oklahoma, LB 1981 Rich Campbell, California, QB 1982 Ron Hallstrom, Iowa, G 1983 Tim Lewis, Pittsburgh, DB 1984 Alphonso Carreker, Florida St., DE 1985 Ken Ruettgers, Southern California, T 1986 Kenneth Davis, TCU, RB (2) 1987 Brent Fullwood, Auburn, RB		
Rich McGeorge, Elon, TE 1971 John Brockington, Ohio State, RB 1972 Willie Buchanon, San Diego St., DB Jerry Tagge, Nebraska, QB 1973 Barry Smith, Florida State, WR 1974 Barty Smith, Richmond, RB 1975 Bill Bain, Southern California, G (2) 1976 Mark Koncar, Colorado, T 1977 Mike Butler, Kansas, DE Ezra Johnson, Morris Brown, DE 1978 James Lofton, Stanford, WR John Anderson, Michigan, LB 1979 Eddie Lee Ivery, Georgia Tech, RB 1980 Bruce Clark, Penn State, DE George Cumby, Oklahoma, LB 1981 Rich Campbell, California, QB 1982 Ron Hallstrom, Iowa, G 1983 Tim Lewis, Pittsburgh, DB 1984 Alphonso Carreker, Florida St., DE 1985 Ken Ruettgers, Southern California, T 1986 Kenneth Davis, TCU, RB (2) 1987 Brent Fullwood, Auburn, RB		
<ul> <li>John Brockington, Ohio State, RB</li> <li>Willie Buchanon, San Diego St., DB Jerry Tagge, Nebraska, QB</li> <li>Barry Smith, Florida State, WR</li> <li>Barry Smith, Richmond, RB</li> <li>Bill Bain, Southern California, G (2)</li> <li>Mark Koncar, Colorado, T</li> <li>Mark Koncar, Colorado, T</li> <li>Mark Koncar, Golorado, T</li> <li>James Lofton, Stanford, WR John Anderson, Michigan, LB</li> <li>Eddie Lee Ivery, Georgia Tech, RB</li> <li>Bruce Clark, Penn State, DE George Cumby, Oklahoma, LB</li> <li>Rich Campbell, California, QB</li> <li>Ron Hallstrom, Iowa, G</li> <li>Tim Lewis, Pittsburgh, DB</li> <li>Alphonso Carreker, Florida St., DE</li> <li>Kenneth Davis, TCU, RB (2)</li> <li>Brent Fullwood, Auburn, RB</li> </ul>	17/0	
<ul> <li>1972 Willie Buchanon, San Diego St., DB Jerry Tagge, Nebraska, OB</li> <li>1973 Barry Smith, Florida State, WR</li> <li>1974 Barty Smith, Richmond, RB</li> <li>1975 Bill Bain, Southern California, G (2)</li> <li>1976 Mark Koncar, Colorado, T</li> <li>1977 Mike Butler, Kansas, DE Ezra Johnson, Morris Brown, DE</li> <li>1978 James Lofton, Stanford, WR John Anderson, Michigan, LB</li> <li>1979 Eddie Lee Ivery, Georgia Tech, RB</li> <li>1980 Bruce Clark, Penn State, DE George Cumby, Oklahoma, LB</li> <li>1981 Rich Campbell, California, QB</li> <li>1983 Tim Lewis, Pittsburgh, DB</li> <li>1984 Alphonso Carreker, Florida St., DE</li> <li>1985 Ken Ruettgers, Southern California, T</li> <li>1986 Kenneth Davis, TCU, RB (2)</li> <li>1987 Brent Fullwood, Auburn, RB</li> </ul>	1971	
1973 Barry Smith, Florida State, WR 1974 Barty Smith, Richmond, RB 1975 Bill Bain, Southern California, G (2) 1976 Mark Koncar, Colorado, T 1977 Mike Butler, Kansas, DE Ezra Johnson, Morris Brown, DE 1978 James Lofton, Stanford, WR John Anderson, Michigan, LB 1979 Eddie Lee Ivery, Georgia Tech, RB 1980 Bruce Clark, Penn State, DE George Cumby, Oklahoma, LB 1981 Rich Campbell, California, OB 1982 Ron Hallstrom, Iowa, G 1983 Tim Lewis, Pittsburgh, DB 1984 Alphonso Carreker, Florida St., DE 1985 Ken Ruettgers, Southern California, T 1986 Kenneth Davis, TCU, RB (2) 1987 Brent Fullwood, Auburn, RB	1972	
<ul> <li>1974 Barty Smith, Richmond, RB</li> <li>1975 Bill Bain, Southern California, G (2)</li> <li>1976 Mark Koncar, Colorado, T</li> <li>1977 Mike Butler, Kansas, DE Ezra Johnson, Morris Brown, DE</li> <li>1978 James Lofton, Stanford, WR John Anderson, Michigan, LB</li> <li>1979 Eddie Lee Ivery, Georgia Tech, RB</li> <li>1980 Bruce Clark, Penn State, DE George Cumby, Oklahoma, LB</li> <li>1981 Rich Campbell, California, QB</li> <li>1982 Ron Hallstrom, Iowa, G</li> <li>1983 Tim Lewis, Pittsburgh, DB</li> <li>1984 Alphonso Carreker, Florida St., DE</li> <li>1985 Ken Ruettgers, Southern California, T</li> <li>1986 Kenneth Davis, TCU, RB (2)</li> <li>1987 Brent Fullwood, Auburn, RB</li> </ul>		
<ul> <li>1975 Bill Bain, Southern California, G (2)</li> <li>1976 Mark Koncar, Colorado, T</li> <li>1977 Mike Butler, Kansas, DE Ezra Johnson, Morris Brown, DE</li> <li>1978 James Lofton, Stanford, WR John Anderson, Michigan, LB</li> <li>1979 Eddie Lee Ivery, Georgia Tech, RB</li> <li>1980 Bruce Clark, Penn State, DE George Cumby, Oklahoma, LB</li> <li>1981 Rich Campbell, California, OB</li> <li>1982 Ron Hallstrom, Iowa, G</li> <li>1983 Tim Lewis, Pittsburgh, DB</li> <li>1984 Alphonso Carreker, Florida St., DE</li> <li>1985 Ken Ruettgers, Southern California, T</li> <li>1986 Kenneth Davis, TCU, RB (2)</li> <li>1987 Brent Fullwood, Auburn, RB</li> </ul>		Barry Smith, Florida State, WR
<ul> <li>1976 Mark Koncar, Colorado, T</li> <li>1977 Mike Buller, Kansas, DE Ezra Johnson, Morris Brown, DE</li> <li>1978 James Lofton, Stanford, WR John Anderson, Michigan, LB</li> <li>1979 Eddie Lee Ivery, Georgia Tech, RB</li> <li>1980 Bruce Clark, Penn State, DE George Cumby, Oklahoma, LB</li> <li>1981 Rich Campbell, California, QB</li> <li>1982 Ron Hallstrom, Iowa, G</li> <li>1983 Tim Lewis, Pittsburgh, DB</li> <li>1984 Alphonso Carreker, Florida St., DE</li> <li>1985 Ken Ruettgers, Southern California, T</li> <li>1986 Brent Fullwood, Auburn, RB</li> </ul>		
<ul> <li>1977 Mike Butler, Kansas, DE Ezra Johnson, Morris Brown, DE</li> <li>1978 James Lofton, Stanford, WR John Anderson, Michigan, LB</li> <li>1979 Eddie Lee Ivery, Georgia Tech, RB</li> <li>1980 Bruce Clark, Penn State, DE George Cumby, Oklahoma, LB</li> <li>1981 Rich Campbell, California, QB</li> <li>1982 Ron Hallstrom, Iowa, G</li> <li>1983 Tim Lewis, Pittsburgh, DB</li> <li>1984 Alphonso Carreker, Florida St., DE</li> <li>1985 Ken Ruettgers, Southern California, T</li> <li>1986 Kenneth Davis, TCU, RB (2)</li> <li>1987 Brent Fullwood, Auburn, RB</li> </ul>		
Ezra Johnson, Morris Brown, DE 1978 James Lofton, Stanford, WR John Anderson, Michigan, LB 1979 Eddie Lee Ivery, Georgia Tech, RB 1980 Bruce Clark, Penn State, DE George Cumby, Oklahoma, LB 1981 Rich Campbell, California, QB 1982 Ron Hallstrom, Iowa, G 1983 Tim Lewis, Pittsburgh, DB 1984 Alphonso Carreker, Florida St., DE 1985 Ken Ruettgers, Southern California, T 1986 Kenneth Davis, TCU, RB (2) 1987 Brent Fullwood, Auburn, RB		
<ul> <li>James Lofton, Stanford, WR John Anderson, Michigan, LB</li> <li>Eddie Lee Ivery, Georgia Tech, RB</li> <li>Bruce Clark, Penn State, DE George Cumby, Oklahoma, LB</li> <li>Rich Campbell, California, QB</li> <li>Ron Hallstrom, Iowa, G</li> <li>Tim Lewis, Pittsburgh, DB</li> <li>Alphonso Carreker, Florida St., DE</li> <li>Ken Ruettgers, Southern California, T</li> <li>Kenneth Davis, TCU, RB (2)</li> <li>Brent Fullwood, Auburn, RB</li> </ul>		
<ul> <li>1979 Eddie Lee Ivery, Georgia Tech, RB</li> <li>1980 Bruce Clark, Penn State, DE George Cumby, Oklahoma, LB</li> <li>1981 Rich Campbell, California, QB</li> <li>1982 Ron Hallstrom, Iowa, G</li> <li>1983 Tim Lewis, Pittsburgh, DB</li> <li>1984 Alphonso Carreker, Florida St., DE</li> <li>1985 Ken Ruettgers, Southern California, T</li> <li>1986 Kenneth Davis, TCU, RB (2)</li> <li>1987 Brent Fullwood, Auburn, RB</li> </ul>	1978	James Lofton, Stanford, WR
1980 Bruce Clark, Penn State, DE George Cumby, Oklahoma, LB 1981 Rich Campbell, California, QB 1982 Ron Hallstrom, Iowa, G 1983 Tim Lewis, Pittsburgh, DB 1984 Alphonso Carreker, Florida St., DE 1985 Ken Ruettgers, Southern California, T 1986 Kenneth Davis, TCU, RB (2) 1987 Brent Fullwood, Auburn, RB	4070	John Anderson, Michigan, LB
George Cumby, Oklahoma, LB 1981 Rich Campbell, California, OB 1982 Ron Hallstrom, Iowa, G 1983 Tim Lewis, Pittsburgh, DB 1984 Alphonso Carreker, Florida St., DE 1985 Ken Ruettgers, Southern California, T 1986 Kenneth Davis, TCU, RB (2) 1987 Brent Fullwood, Auburn, RB		Bruss Clark Donn State DE
1981 Rich Campbell, Callfornia, QB 1982 Ron Hallstrom, Iowa, G 1983 Tim Lewis, Pittsburgh, DB 1984 Alphonso Carreker, Florida St., DE 1985 Ken Ruettgers, Southern Callfornia, T 1986 Kenneth Davis, TCU, RB (2) 1987 Brent Fullwood, Auburn, RB	1400	
1982 Ron Hallstrom, Iowa, G 1983 Tim Lewis, Pittsburgh, DB 1984 Alphonso Carreker, Florida St., DE 1985 Ken Ruettgers, Southern California, T 1986 Kenneth Davis, TCU, RB (2) 1987 Brent Fullwood, Auburn, RB	1981	
1983 Tim Lewis, Pittsburgh, DB 1984 Alphonso Carreker, Florida St., DE 1985 Ken Ruettgers, Southern California, T 1986 Kenneth Davis, TCU, RB (2) 1987 Brent Fullwood, Auburn, RB		
<ul><li>1985 Ken Ruettgers, Southern California, T</li><li>1986 Kenneth Davis, TCU, RB (2)</li><li>1987 Brent Fullwood, Auburn, RB</li></ul>		
1986 Kenneth Davis, TCU, RB (2) 1987 Brent Fullwood, Auburn, RB		
1987 Brent Fullwood, Auburn, RB		Kenneth Davis TCU PR (2)
		Sterling Sharpe, South Carolina, WR





FIRST-ROUND SELEC	CTIC	ONS		
1989 Tony Mandarich, Michigan State, T	1958	Lenny Lyles, Louisville, B	2022	Alec Pierce, Cincinnati, WR (2)
1990 Tony Bennett, Mississippi, LB	1959	Jackie Burkett, Auburn, C		Anthony Richardson, Florida, QB
Darrell Thompson, Minnesota, RB		Ron Mix, Southern California, T	2020	ratationy ractical about, Florida, 425
1991 Vinnie Clark, Ohio State, DB	1961	Tom Matte, Ohio State, RB	JACK	(SONVILLE JAGUARS
1992 Terrell Buckley, Florida State, DB		Wendell Harris, LSU, S		Tony Boselli, Southern California, T
1993 Wayne Simmons, Clemson, LB		Bob Vogel, Ohio State, T		James Stewart, Tennessee, RB
George Teague, Alabama, DB		Marv Woodson, Indiana, CB	1996	Kevin Hardy, Illinois, LB
1994 Aaron Taylor, Notre Dame, T		Mike Curtis, Duke, LB	1997	Renaldo Wynn, Notre Dame, DT
1995 Craig Newsome, Arizona State, DB	1966	Sam Ball, Kentucky, T	1998	Fred Taylor, Florida, RB
1996 John Michels, Southern California, T	1967			Donovin Darius, Syracuse, DB
1997 Ross Verba, Iowa, T		Jim Detwiler, Michigan, RB	1999	
1998 Vonnie Holliday, North Carolina, DT		John Williams, Minnesota, G	2000	
1999 Antuan Edwards, Clemson, DB		Eddie Hinton, Oklahoma, WR	2001	
2000 Bubba Franks, Miami, TE		Norman Bulaich, TCU, RB		John Henderson, Tennessee, DT
2001 Jamal Reynolds, Florida State, DE	19/1	Don McCauley, North Carolina, RB	2003	
2002 Javon Walker, Florida State, WR 2003 Nick Barnett, Oregon State, LB	1072	Leonard Dunlap, North Texas St., DB Tom Drougas, Oregon, T	2004	Reggie Williams, Washington, WR Matt Jones, Arkansas, WR
2004 Ahmad Carroll, Arkansas, DB		Bert Jones, LSU, QB		Marcedes Lewis, UCLA, TE
2005 Aaron Rodgers, California, QB	1773	Joe Ehrmann, Syracuse, DT	2007	
2006 A.J. Hawk, Ohio State, LB	1974	John Dutton, Nebraska, DE		Derrick Harvey, Florida, DE
2007 Justin Harrell, Tennessee, DT		Roger Carr, Louisiana Tech, WR	2009	
2008 Jordy Nelson, Kansas State, WR (2)	1975	Ken Huff, North Carolina, G		Tyson Alualu, California, DT
2009 B.J. Raji, Boston College, DT		Ken Novak, Purdue, DT	2011	
Clay Matthews, Southern California, LB	1977	Randy Burke, Kentucky, WR	2012	Justin Blackmon, Oklahoma St., WR
2010 Bryan Bulaga, Iowa, T	1978	Reese McCall, Auburn, TE		Luke Joeckel, Texas A&M, T
2011 Derek Sherrod, Mississippi State, T		Barry Krauss, Alabama, LB		Blake Bortles, Central Florida, QB
2012 Nick Perry, Southern California, LB	1980	Curtis Dickey, Texas A&M, RB		Dante Fowler, Florida, DE
2013 Datone Jones, UCLA, DE	1001	Derrick Hatchett, Texas, DB		Jalen Ramsey, Florida State, DB
2014 Ha Ha Clinton-Dix, Alabama, DB	1981	, , , , , , , , , , , , , , , , , , , ,		Leonard Fournette, Louisiana St., RB
2015 Damarious Randall, Arizona State, DB 2016 Kenny Clark, UCLA, DT	1982	Donnell Thompson, North Carolina, DT Johnie Cooks, Mississippi St., LB	2018	Taven Bryan, Florida, DT Josh Allen, Kentucky, DE
2017 Kevin King, Washington, DB (2)	1702	Art Schlichter, Ohio State, QB		C.J. Henderson, Florida, DB
2018 Jaire Alexander, Louisville, CB	1983		2020	K'Lavon Chaisson, LSU, LB
2019 Rashan Gary, Michigan, LB		Leonard Coleman, Vanderbilt, DB	2021	Trevor Lawrence, Clemson, QB
Darnell Savage, Maryland, DB		Ron Solt, Maryland, G		Travis Etienne, Clemson, RB
2020 Jordan Love, Utah State, QB	1985	Duane Bickett, Southern California, LB	2022	Travon Walker, Georgia, LB
2021 Eric Stokes, Georgia, DB	1986	Jon Hand, Alabama, DE		Devin Lloyd, Utah, LB
2022 Quay Walker, Georgia, LB		Cornelius Bennett, Alabama, LB	2023	Anton Harrison, Oklahoma, T
Devonte Wyatt, Georgia, DT		Chris Chandler, Washington, QB (3)	IZ A NIC	CAC CITY CHIEFC
2023 Lukas Van Ness, Iowa, LB		Andre Rison, Michigan State, WR Jeff George, Illinois, QB		SAS CITY CHIEFS  Don Meredith, So. Methodist, QB
HOUSTON TEXANS	1991			E.J. Holub, Texas Tech, C
2002 David Carr, Fresno State, QB		Steve Emtman, Washington, DT		Ronnie Bull, Baylor, RB
2003 Andre Johnson, Miami, WR	.,,_	Quentin Coryatt, Texas A&M, LB		Buck Buchanan, Grambling, DT
2004 Dunta Robinson, South Carolina, DB	1993	Sean Dawkins, California, WR		Ed Budde, Michigan State, G
Jason Babin, Western Michigan, LB 2005 Travis Johnson, Florida State, DE	1994	Marshall Faulk, San Diego St., RB	1964	Pete Beathard, Southern California, QB
2006 Mario Williams, North Carolina St., DE		Trev Alberts, Nebraska, LB		Gale Sayers, Kansas, RB
2007 Amobi Okoye, Louisville, DT		Ellis Johnson, Florida, DT		Aaron Brown, Minnesota, DE
2008 Duane Brown, Virginia Tech, T	1996			Gene Trosch, Miami, DE-DT
2009 Brian Cushing, Southern California, LB		Tarik Glenn, California, T	1968	Mo Moorman, Texas A&M, G
2010 Kareem Jackson, Alabama, DB	1998 1999	Peyton Manning, Tennessee, QB Edgerrin James, Miami, RB	1969	George Daney, Texas-El Paso, G Jim Marsalis, Tennessee State, CB
2011 J.J. Watt, Wisconsin, DE	2000	Rob Morris, Brigham Young, LB	I	Sid Smith, Southern California, T
2012 Whitney Mercilus, Illinois, LB	2000			Elmo Wright, Houston, WR
2013 DeAndre Hopkins, Clemson, WR		Dwight Freeney, Syracuse, DE		Jeff Kinney, Nebraska, RB
2014 Jadeveon Clowney, South Carolina, DE		Dallas Clark, Iowa, TE		Gary Butler, Rice, TE (2)
2015 Kevin Johnson, Wake Forest, DB 2016 Will Fuller, Notre Dame, WR	2004	Bob Sanders, Iowa, DB (2)	1974	Woody Green, Arizona State, RB
2017 Deshaun Watson, Clemson, QB	2005			Elmore Stephens, Kentucky, TE (2)
2017 Bestradit Watsoff, Clernson, QB 2018 Justin Reid, Stanford, S (3)	2006	Joseph Addai, LSU, RB	1976	
2019 Tytus Howard, Alabama State, T	2007		1977	
2020 Ross Blacklock, TCU, DT (2)		Mike Pollak, Arizona State, G (2)	1978	. ,
2021 Davis Mills, Stanford, QB (3)	2009	Donald Brown, Connecticut, RB	1979	Mike Bell, Colorado State, DE Steve Fuller, Clemson, QB
2022 Derek Stingley, LSU, DB	2010	Jerry Hughes, TCU, DE Anthony Castonzo, Boston College, T	1980	
Kenyon Green, Texas A&M, G		Andrew Luck, Stanford, QB	1981	
2023 C.J. Stroud, Ohio State, QB		Bjoern Werner, Florida State, DE	1982	
Will Anderson, Alabama, DE	2014	Jack Mewhort, Ohio State, G (2)	1983	
INDIANAPOLIS COLTS		Phillip Dorsett, Miami, WR	1984	3.,
1953 Billy Vessels, Oklahoma, B	2016	Ryan Kelly, Alabama, C		John Alt, Iowa, T
1954 Cotton Davidson, Baylor, B		Malik Hooker, Ohio State, DB	1985	
1955 George Shaw, Oregon, B		Quenton Nelson, Notre Dame, G	1986	
Alan Ameche, Wisconsin, FB		Rock Ya-Sin, Temple, DB (2)	1987	
1956 Lenny Moore, Penn State, B 1957 Jim Parker, Ohio State, G	2020	Michael Pittman, Southern California, WR (2) Kwity Paye, Michigan, DE	1988 1989	
534	2021			FI Pecord & Fact Roo





			FIRST-F	ROU	ND SELECTIONS
1990 Percy Sr	now, Michigan State, LB	1993			Anthony Miller, Tennessee, WR
	Villiams, Louisiana St., RB	1994	Rob Fredrickson, Michigan St., LB	1989	Burt Grossman, Pittsburgh, DE
1992 Dale Ćar	ter, Tennessee, DB	1995	Napoleon Kaufman, Washington, RB	1990	Junior Seau, Southern California, LB
	lds, Nebraska, G (3)	1996	Rickey Dudley, Ohio State, TE	1991	Stanley Richard, Texas, DB
	, Texas A&M, RB	1997	Darrell Russell, Southern California, DT	1992	Chris Mims, Tennessee, DE
	Jenkins, Michigan, T	1998	Charles Woodson, Michigan, DB	1993	Darrien Gordon, Stanford, DB
	Noods, Memphis, DB nzalez, California, TE	1999	Mo Collins, Florida, T Matt Stinchcomb, Georgia, T	1994 1995	Isaac Davis, Arkansas, G (2) Terrance Shaw, Stephen F. Austin, DB (2)
	ley, Auburn, T	2000	Sebastian Janikowski, Florida St., K	1996	Bryan Still, Virginia Tech, WR (2)
	t, Brigham Young, T	2001	Derrick Gibson, Florida State, DB	1997	Freddie Jones, North Carolina, TE (2)
	r Morris, Jackson St., WR	2002	Phillip Buchanon, Miami, DB	1998	Ryan Leaf, Washington State, QB
2001 Eric Dow	ning, Syracuse, DT (3)		Napoleon Harris, Northwestern, LB	1999	Jermaine Fazande, Oklahoma, RB (2)
	ns, North Carolina, DT	2003	Nnamdi Asomugha, California, DB	2000	Rogers Beckett, Marshall, DB (2)
	nnson, Penn State, RB	2004	Tyler Brayton, Colorado, DE	2001	LaDainian Tomlinson, TCU, RB
	avii, Oregon, DT (2) ohnson, Texas, LB	2004 2005	Robert Gallery, Iowa, T Fabian Washington, Nebraska, DB	2002 2003	Quentin Jammer, Texas, DB Sammy Davis, Texas A&M, DB
	Iali, Penn State, DE	2006	Michael Huff, Texas, DB	2003	Eli Manning, Mississippi, QB
	Bowe, LSU, WR	2007	JaMarcus Russell, LSU, QB	2005	Shawne Merriman, Maryland, LB
	orsey, LSU, DT	2008			Luis Castillo, Northwestern, DT
	Albert, Virginia, T	2009	, , , , ,	2006	Antonio Cromartie, Florida State, DB
	ckson, LSU, DE	2010		2007	Craig Davis, LSU, WR
	y, Tennessee, DB n Baldwin, Pittsburgh, WR	2011 2012	Stefan Wisniewski, Penn State, C (2) Tony Bergstrom, Utah, G (3)	2008	Antoine Cason, Arizona, DB Larry English, Northern Illinois, LB
	Poe, Memphis, NT	2012		2010	Ryan Mathews, Fresno State, RB
	er, Central Michigan, T	2014	Khalil Mack, Buffalo, LB	2011	Corey Liuget, Illinois, DE
	d, Auburn, DE	2015	Amari Cooper, Alabama, WR	2012	
	Peters, Washington, DB	2016		2013	
	es, Mississippi State, DT (2)	2017	Gareon Conley, Ohio St., DB	2014	Jason Verrett, TCU, DB
	Mahomes, Texas Tech, QB	2018 2019			Melvin Gordon, Wisconsin, RB
	Speaks, Mississippi, DT (2) Hardman, Georgia, WR (2)	2019	Clelin Ferrell, Clemson, DE Josh Jacobs, Alabama, RB	2010	Joey Bosa, Ohio State, DE Mike Williams, Clemson, WR
	ards-Helaire, LSU, RB		Johnathan Abram, Mississippi St., DB	2018	Derwin James, Florida State, S
	on, Missouri, LB (2)	2020	Henry Ruggs, Alabama, WR	2019	Jerry Tillery, Notre Dame, DT
	Duffie, Washington, DB		Damon Arnette, Ohio State, DB	2020	Justin Herbert, Oregon, QB
	Karlaftis, Purdue, DE	2021	Alex Leatherwood, Alabama, T		Kenneth Murray, Oklahoma, LB
2023 Felix Anuc	like-Uzomah, Kansas State, DE	2022	Dylan Parham, Memphis, G (3)	2021	Rashawn Slater, Northwestern, T
LAS VEGAS RA		2023	Tyree Wilson, Texas Tech, DE	2022 2023	Zion Johnson, Boston College, G Quentin Johnston, TCU, WR
	ckbart, Wisconsin, CB		ANGELES CHARGERS		
	jens, Illinois, DT abriel, North Carolina St., QB	1961	Monty Stickles, Notre Dame, E Earl Faison, Indiana, DE	1937	ANGELES RAMS Johnny Drake, Purdue, B
	Nilson, Alabama, RB (6)	1962		1938	
	ick, Arizona State, RB	1963	J	1939	
1965 Harry Sc	huh, Memphis State, T	1964	Ted Davis, Georgia Tech, LB	1940	Ollie Cordill, Rice, B
	Bird, Kentucky, S	1965	Steve DeLong, Tennessee, DE	1941	Rudy Mucha, Washington, C
	shaw, Texas A&I, G	1966		1942	Jack Wilson, Baylor, B
	Dickey, Tennessee St., QB ns, Syracuse, DT	1967 1968	Ron Billingsley, Wyoming, DE Russ Washington, Missouri, DT	1943 1944	Mike Holovak, Boston College, B Tony Butkovich, Illinois, B
	d Chester, Morgan St., TE	1700	Jimmy Hill, Texas A&I, DB	1945	Elroy (Crazylegs) Hirsch, Wisconsin, B
	um, Ohio State, S	1969	Marty Domres, Columbia, QB	1946	Emil Sitko, Notre Dame, B
	ni, Villanova, WR		Bob Babich, Miami, Ohio, LB	1947	Herman Wedemeyer, St. Mary's, Calif., B
	, Southern Mississippi, P	1970		1948	Tom Keane, West Virginia, B (2)
	wrence, Florida A&M, T	1971	Leon Burns, Long Beach State, RB	1949	Bobby Thomason, Virginia Military, B
	zie, Ohio State, DB	1972 1973	Pete Lazetich, Stanford, DE (2)	1950	Ralph Pasquariello, Villanova, B
	hilyaw, Texas Southern, DT (2) vis, Colorado, DB (2)	1973	Johnny Rodgers, Nebraska, WR Bo Matthews, Colorado, RB	1951	Stan West, Oklahoma, G Bud McFadin, Texas, G
	wning, Washington, DE (2)	1777	Don Goode, Kansas, LB	1952	Bill Wade, Vanderbilt, QB
	nes, Florida State, DE (2)	1975	Gary Johnson, Grambling, DT		Bob Carey, Michigan State, E
1980 Marc Wil	son, Brigham Young, QB		Mike Williams, LSU, DB	1953	Donn Moomaw, UCLA, C
	s, Texas Tech, DB		Joe Washington, Oklahoma, RB	105	Ed Barker, Washington State, E
	sh, Washington, T	1977	The state of the s	1954	
	llen, Southern California, RB ebar, Southern California, T		John Jefferson, Arizona State, WR Kellen Winslow, Missouri, TE	1955	Larry Morris, Georgia Tech, C Joe Marconi, West Virginia, B
	nes, Northeastern, DE (2)		Ed Luther, San Jose State, QB (4)	1750	Charles Horton, Vanderbilt, B
	ester Florida State WR		James Brooks Auburn RB	1957	Ion Arnett Southern California B



Todd Marinovich, Southern California, QB

Terry McDaniel, Tennessee, DB

1985 Jessie Hester, Florida State, WR

1986 Bob Buczkowski, Pittsburgh, DE

John Clay, Missouri, T

1988 Tim Brown, Notre Dame, WR

Scott Davis, Illinois, DE

1989 Jeff Francis, Tennessee, QB (6)

1992 Chester McGlockton, Clemson, DE

1990 Anthony Smith, Arizona, DE

1987

1991

1957 Jon Arnett, Southern California, B

Del Shofner, Baylor, E

Jim Phillips, Auburn, E

Paul Dickson, Baylor, T

1961 Marlin McKeever, Southern California, E-LB

1962 Roman Gabriel, North Carolina St., QB

Merlin Olsen, Utah State, DT

1958 Lou Michaels, Kentucky, T

1959 Dick Bass, Pacific, B

1960 Billy Cannon, LSU, RB



1981 James Brooks, Auburn, RB

1982 Hollis Hall, Clemson, DB (7)

1984 Mossy Cade, Texas, DB

1986

1985 Jim Lachey, Ohio State, G

1987 Rod Bernstine, Texas A&M, TE

1983 Billy Ray Smith, Arkansas, LB

Gary Anderson, Arkansas, WR Gill Byrd, San Jose State, DB

Leslie O'Neal, Oklahoma State, DE

James FitzPatrick, Southern California, T



		<b>-</b>	NNO.		
FL	RST-ROUND SELEC	CTIC	ONS		
1963	Terry Baker, Oregon State, QB	2022	Logan Bruss, Wisconsin, G (3)	1963	Jim Dunaway, Mississippi, T
40/4	Rufus Guthrie, Georgia Tech, G	2023	Steve Avila, TCU, G (2)	1964	
1964		MIAM	I DOLPHINS		Jack Snow, Notre Dame, WR
1965		1966	Jim Grabowski, Illinois, RB	1966	Jerry Shay, Purdue, DT
	Tom Mack, Michigan, G Willie Ellison, Texas Southern, RB (2)		Rick Norton, Kentucky, QB	1907	Clint Jones, Michigan State, RB Gene Washington, Michigan St., WR
	Gary Beban, UCLA, QB (2)	1967			Alan Page, Notre Dame, DT
	Larry Smith, Florida, RB	1968	Larry Csonka, Syracuse, RB	1968	Ron Yary, Southern California, T
	Jim Seymour, Notre Dame, WR	1969	Doug Crusan, Indiana, T Bill Stanfill, Georgia, DE	1969	
	Bob Klein, Southern California, TE		Jim Mandich, Michigan, TE (2)	1970	John Ward, Oklahoma State, DT
1970	Jack Reynolds, Tennessee, LB		Otto Stowe, Iowa State, WR (2)	1971	Leo Hayden, Ohio State, RB
1971	Isiah Robertson, Southern, LB	1972	Mike Kadish, Notre Dame, DT	1972 1973	Jeff Siemon, Stanford, LB Chuck Foreman, Miami, RB
1972	Jack Youngblood, Florida, DE Jim Bertelsen, Texas, RB (2)		Chuck Bradley, Oregon, C (2)		Fred McNeill, UCLA, LB
	Cullen Bryant, Colorado, DB (2)		Donald Reese, Jackson State, DE		Steve Riley, Southern California, T
1974	John Cappelletti, Penn State, RB	1975	Darryl Carlton, Tampa, T Larry Gordon, Arizona State, LB	1975	Mark Mullaney, Colorado State, DE
1975	Mike Fanning, Notre Dame, DT	1770	Kim Bokamper, San Jose State, LB	1976	James White, Oklahoma State, DT
	Dennis Harrah, Miami, T	1977	A.J. Duhe, LSU, DT	1977	Tommy Kramer, Rice, QB
1076	Doug France, Ohio State, T Kevin McLain, Colorado State, LB	1978	Guy Benjamin, Stanford, QB (2)	1978 1979	Randy Holloway, Pittsburgh, DE Ted Brown, North Carolina St., RB
1977		1979	Jon Giesler, Michigan, T	1980	Doug Martin, Washington, DT
	Elvis Peacock, Oklahoma, RB	1980	Don McNeal, Alabama, DB	1981	Mardye McDole, Mississippi St., WR (2)
1979	George Andrews, Nebraska, LB	1982	David Overstreet, Oklahoma, RB Roy Foster, Southern California, G	1982	Darrin Nelson, Stanford, RB
1000	Kent Hill, Georgia Tech, T	1983		1983	Joey Browner, Southern California, DB
1980	Johnnie Johnson, Texas, DB	1984	Jackie Shipp, Oklahoma, LB	1984	Keith Millard, Washington St., DE
1981	Mel Owens, Michigan, LB Barry Redden, Richmond, RB		Lorenzo Hampton, Florida, RB	1985 1986	Chris Doleman, Pittsburgh, LB Gerald Robinson, Auburn, DE
	Eric Dickerson, So. Methodist, RB	1986	John Offerdahl, Western Michigan, LB (2)	1987	D.J. Dozier, Penn State, RB
	Hal Stephens, East Carolina, DE (5)		John Bosa, Boston College, DE Eric Kumerow, Ohio State, DE	1988	
	Jerry Gray, Texas, DB	1989		1989	David Braxton, Wake Forest, LB (2)
	Mike Schad, Queen's Univ., Canada, T	.,,,,	Louis Oliver, Florida, DB	1990	Mike Jones, Texas A&M, TE (3)
	Donald Evans, Winston-Salem, DE (2) Gaston Green, UCLA, RB	1990	Richmond Webb, Texas A&M, T	1991 1992	Carlos Jenkins, Michigan St., LB (3)
1700	Aaron Cox, Arizona State, WR	1991	Randal Hill, Miami, WR	1993	Robert Harris, Southern Univ., DE (2) Robert Smith, Ohio State, RB
1989		1992	Troy Vincent, Wisconsin, DB	1994	DeWayne Washington, N. Carolina St., DB
	Cleveland Gary, Miami, RB	1993	Marco Coleman, Georgia Tech, LB O.J. McDuffie, Penn State, WR		Todd Steussie, California, T
	Bern Brostek, Washington, C	1994	Tim Bowens, Mississippi, DT	1995	Derrick Alexander, Florida St., DE
	Todd Lyght, Notre Dame, DB	1995	Billy Milner, Houston, T	100/	Korey Stringer, Ohio State, T
1992 1993		1996	Daryl Gardener, Baylor, DT	1996 1997	Duane Clemons, California, DE Dwayne Rudd, Alabama, LB
	Wayne Gandy, Auburn, T	1997	Yatil Green, Miami, WR	1998	Randy Moss, Marshall, WR
	Kevin Carter, Florida, DE	1998 1999	John Avery, Mississippi, RB J.J. Johnson, Mississippi St., RB (2)	1999	Daunte Culpepper, Central Florida, QB
1996	Lawrence Phillips, Nebraska, RB	2000	Todd Wade, Mississippi, T (2)		Dimitrius Underwood, Michigan St., DE
1007	Eddie Kennison, Louisiana St., WR	2001	Jamar Fletcher, Wisconsin, DB	2000	Chris Hovan, Boston College, DT
1997 1998		2002	Seth McKinney, Texas A&M, C (3)	2001 2002	Michael Bennett, Wisconsin, RB Bryant McKinnie, Miami, T
1999			Eddie Moore, Tennessee, LB (2)	2002	
	Trung Canidate, Arizona, RB	2004	Vernon Carey, Miami, T	2004	Kenechi Udeze, Southern California, DE
2001		2005	Ronnie Brown, Auburn, RB Jason Allen, Tennessee, DB	2005	Troy Williamson, South Carolina, WR
	Adam Archuleta, Arizona State, DB		Ted Ginn, Ohio State, WR		Erasmus James, Wisconsin, DE
2002	Ryan Pickett, Ohio State, DT	2008	Jake Long, Michigan, T	2006 2007	Chad Greenway, Iowa, LB Adrian Peterson, Oklahoma, RB
	Robert Thomas, UCLA, LB Jimmy Kennedy, Penn State, DT	2009	Vontae Davis, Illinois, DB	2007	Tyrell Johnson, Arkansas State, DB (2)
2003			Jared Odrick, Penn State, DT	2009	
	Alex Barron, Florida State, T	2011 2012	Mike Pouncey, Florida, C Ryan Tannehill, Texas A&M, QB	2010	Chris Cook, Virginia, DB (2)
2006	Tye Hill, Clemson, DB		Dion Jordan, Oregon, DE		Christian Ponder, Florida State, QB
2007			Ja'Wuan James, Tennessee, T	2012	Matt Kalil, Southern California, T
2008	Chris Long, Virginia, DE Jason Smith, Baylor, T	2015	DeVante Parker, Louisville, WR	2013	Harrison Smith, Notre Dame, DB Shariff Floyd, Florida, DT
2009			Laremy Tunsil, Mississippi, T	2013	Xavier Rhodes, Florida State, DB
	Robert Quinn, North Carolina, DE		Charles Harris, Missouri, DE		Cordarrelle Patterson, Tennessee, WR
2012	Michael Brockers, Louisiana St., DT	2018	Minkah Fitzpatrick, Alabama, S Christian Wilkins, Clemson, DT	2014	Anthony Barr, UCLA, LB
2013	Tavon Austin, West Virginia, WR		Tua Tagovailoa, Alabama, QB	0.5	Teddy Bridgewater, Louisville, QB
2014	Alec Ogletree, Georgia, LB		Austin Jackson, Southern California, T	2015	
2014	Greg Robinson, Auburn, T Aaron Donald, Pittsburgh, DT		Noah Igbinoghene, Auburn, DB	2016	Laquon Treadwell, Mississippi, WR Dalvin Cook, Florida State, RB (2)
2015	Todd Gurley, Georgia, RB	2021	Jaylen Waddle, Alabama, WR		Mike Hughes, Central Florida, CB
	Jared Goff, California, QB	2022	Jaelan Phillips, Miami (Fla.), DE	2019	
2017		2022	Channing Tindall, Georgia, LB (3) Cam Smith, South Carolina, DB (2)		Justin Jefferson, LSU, WR
2018					Jeff Gladney, TCU, DB
2019			ESOTA VIKINGS		Christian Darrisaw, Virginia Tech, T
2020	Cam Akers, Florida State, RB (2) Tutu Atwell, Louisville, WR (2)		Tommy Mason, Tulane, RB Bill Miller, Miami, WR (3)	2022 2023	Lewis Cine, Georgia, DB Jordan Addison, Southern California, WR
2021	Tutu Atwell, Louisville, WK (2)	1702	Dir Willici, Wildilli, WIT (3)	2023	Jordan Addison, Jodh Etti Callionid, WK





			FIRST-F	ROU	ND SELECTIONS
NEW	ENGLAND PATRIOTS	2018	Isaiah Wynn, Georgia, T	NEW	YORK GIANTS
	Ron Burton, Northwestern, RB		Sony Michel, Georgia, RB		Art Lewis, Ohio U., T
	Tommy Mason, Tulane, RB	2019	N'Keal Harry, Arizona State, WR		Ed Widseth, Minnesota, T
1962	Gary Collins, Maryland, WR	2020	Kyle Dugger, Lenoir-Rhyne, DB (2)	1938	George Karamatic, Gonzaga, B
	Art Graham, Boston College, WR		Mac Jones, Alabama, QB		Walt Neilson, Arizona, B
	Jack Concannon, Boston College, QB		Cole Strange, Chattanooga, G		Grenville Lansdell, Southern California, B
	Jerry Rush, Michigan State, DE	2023	Christian Gonzalez, Oregon, DB		George Franck, Minnesota, B
	Karl Singer, Purdue, T	A1514/	ODI FANC CAINTO		Merle Hapes, Mississippi, B
1967	John Charles, Purdue, S		ORLEANS SAINTS	1943	Steve Filipowicz, Fordham, B Billy Hillenbrand, Indiana, B
	Dennis Byrd, North Carolina St., DE Ron Sellers, Florida State, WR	1968	Les Kelley, Alabama, RB Kevin Hardy, Notre Dame, DE		Elmer Barbour, Wake Forest, B
	Phil Olsen, Utah State, DE	1969	John Shinners, Xavier, G		George Connor, Notre Dame, T
1971			Ken Burrough, Texas Southern, WR		Vic Schwall, Northwestern, B
	Tom Reynolds, San Diego St., WR (2)	1971			Tony Minisi, Pennsylvania, B
1973	John Hannah, Alabama, G	1972	Royce Smith, Georgia, G	1949	
	Sam Cunningham, Southern California, RB	1973			Travis Tidwell, Auburn, B
4074	Darryl Stingley, Purdue, WR	1974		1951	
1974		1975		1050	Jim Spavital, Oklahoma A&M, B
	Russ Francis, Oregon, TE	1076	Kurt Schumacher, Ohio State, T		Frank Gifford, Southern California, B
1970	Mike Haynes, Arizona State, DB Pete Brock, Colorado, C	1977	Chuck Muncie, California, RB Joe Campbell, Maryland, DE	1954	Bobby Marlow, Alabama, B Ken Buck, Pacific, C (2)
	Tim Fox, Ohio State, DB	1978			Joe Heap, Notre Dame, B
1977	Raymond Clayborn, Texas, DB		Russell Erxleben, Texas, P-K		Henry Moore, Arkansas, B (2)
	Stanley Morgan, Tennessee, WR	1980	Stan Brock, Colorado, T	1957	
1978	Bob Cryder, Alabama, G	1981	George Rogers, South Carolina, RB	1958	Phil King, Vanderbilt, B
1979		1982			Lee Grosscup, Utah, B
1980		1983			Lou Cordileone, Clemson, G
1001	Vagas Ferguson, Notre Dame, RB	1984	James Geathers, Wichita State, DE		Bruce Tarbox, Syracuse, G (2)
	Brian Holloway, Stanford, T Kenneth Sims, Texas, DT	1986	Alvin Toles, Tennessee, LB Jim Dombrowski, Virginia, T		Jerry Hillebrand, Colorado, LB Frank Lasky, Florida, T (2)
1702	Lester Williams, Miami, DT	1987			Joe Don Looney, Oklahoma, RB
1983		1988	Craig Heyward, Pittsburgh, RB		Tucker Frederickson, Auburn, RB
1984		1989	Wayne Martin, Arkansas, DE		Francis Peay, Missouri, T
1985	Trevor Matich, Brigham Young, C		Renaldo Turnbull, West Virginia, DE		Louis Thompson, Alabama, DT (4)
1986			Wesley Carroll, Miami, WR (2)		Dick Buzin, Penn State, T (2)
1987		1992			Fred Dryer, San Diego State, DE
1988	John Stephens, Northwestern St., La., RB Hart Lee Dykes, Oklahoma St., WR	1993	Willie Roaf, Louisiana Tech, T Irv Smith, Notre Dame, TE		Jim Files, Oklahoma, LB Rocky Thompson, West Texas St., WR
1990	Chris Singleton, Arizona, LB	1994	Joe Johnson, Louisville, DE		Eldridge Small, Texas A&I, DB
1770	Ray Agnew, North Carolina St., DE	1995		.,,_	Larry Jacobson, Nebraska, DE
1991	Pat Harlow, Southern California, T	1996	Alex Molden, Oregon, DB	1973	Brad Van Pelt, Michigan St., LB (2)
	Leonard Russell, Arizona St., RB	1997			John Hicks, Ohio State, G
	Eugene Chung, Virginia Tech, T	1998			Al Simpson, Colorado State, T (2)
	Drew Bledsoe, Washington St., QB	1999			Troy Archer, Colorado, DE
1994 1995		2000 2001			Gary Jeter, Southern California, DT Gordon King, Stanford, T
	Terry Glenn, Ohio State, WR	2001		1979	
1997		2002	Charles Grant, Georgia, DE		Mark Haynes, Colorado, DB
1998	Robert Edwards, Georgia, RB	2003	Johnathan Sullivan, Georgia, DT	1981	
	Tebucky Jones, Syracuse, DB	2004		1982	
1999	J		Jammal Brown, Oklahoma, T		Terry Kinard, Clemson, DB
2000	Andy Katzenmoyer, Ohio State, LB Adrian Klemm, Hawaii, T (2)	2006	Reggie Bush, Southern California, RB Robert Meachem, Tennessee, WR	1984	Carl Banks, Michigan State, LB William Roberts, Ohio State, T
	Richard Seymour, Georgia, DT	2007	Sedrick Ellis, Southern California, DT	1985	George Adams, Kentucky, RB
	Daniel Graham, Colorado, TE		Malcolm Jenkins, Ohio State, DB		Eric Dorsey, Notre Dame, DE
	Ty Warren, Texas A&M, DT	2010	Patrick Robinson, Florida State, DB		Mark Ingram, Michigan State, WR
2004	Vince Wilfork, Miami, DT	2011	Cameron Jordan, California, DE	1988	Eric Moore, Indiana, T
2025	Ben Watson, Georgia, TE	0040	Mark Ingram, Alabama, RB	1989	
	Logan Mankins, Fresno State, G		Akiem Hicks, Regina, DT (3)	1990	
2006	Laurence Maroney, Minnesota, RB Brandon Meriweather, Miami, DB	2013 2014	Kenny Vaccaro, Texas, DB Brandin Cooks, Oregon State, WR	1991 1992	Jarrod Bunch, Michigan, RB Derek Brown, Notre Dame, TE
2007			Andrus Peat, Stanford, T	1993	
	Patrick Chung, Oregon, DB (2)	2310	Stephone Anthony, Clemson, LB	1994	
2010	Devin McCourty, Rutgers, DB	2016	Sheldon Rankins, Louisville, DT	1995	Tyrone Wheatley, Michigan, RB
2011		2017	Marshon Lattimore, Ohio St., DB	1996	
2012	Chandler Jones, Syracuse, DE	0010	Ryan Ramczyk, Wisconsin, T	1997	
2012	Dont'a Hightower, Alabama, LB		Marcus Davenport, Texas-San Antonio, DE	1998	
2013	Jamie Collins, So. Mississippi, LB (2) Dominique Easley, Florida, DE	2019 2020	Erik McCoy, Texas A&M, C (2) Cesar Ruiz, Michigan, C	1999 2000	
2014	Malcolm Brown, Texas, DT	2020	Payton Turner, Houston, DE	2000	
2016		2022	Chris Olave, Ohio State, WR	2002	Jeremy Shockey, Miami, TE
2017		2023	Bryan Bresee, Clemson, DT	2003	
				2004	Philip Rivers, North Carolina St., QB



2023 NFL Record & Fact Book





FIRST-ROUND SELEC	CTIONS	
2005 Corey Webster, Louisiana St., DB (2)	2002 Bryan Thomas, AlaBirmingham, DE	1977 Skip Sharp, Kansas, DB (5)
2006 Mathias Kiwanuka, Boston College, DE	2003 Dewayne Robertson, Kentucky, DT	1978 Reggie Wilkes, Georgia Tech, LB (3)
2007 Aaron Ross, Texas, DB	2004 Jonathan Vilma, Miami, LB	1979 Jerry Robinson, UCLA, LB
2008 Kenny Phillips, Miami, DB	2005 Mike Nugent, Ohio State, K (2)	1980 Roynell Young, Alcorn State, DB
2009 Hakeem Nicks, North Carolina, WR	2006 D'Brickashaw Ferguson, Virginia, T	1981 Leonard Mitchell, Houston, DE
2010 Jason Pierre-Paul, South Florida, DE	Nick Mangold, Ohio State, C	1982 Mike Quick, North Carolina St., WR
2011 Prince Amukamara, Nebraska, DB	2007 Darrelle Revis, Pittsburgh, DB	1983 Michael Haddix, Mississippi St., RB
2012 David Wilson, Virginia Tech, RB	2008 Vernon Gholston, Ohio State, LB	1984 Kenny Jackson, Penn State, WR
2013 Justin Pugh, Syracuse, T 2014 Odell Beckham, Louisiana St., WR	Dustin Keller, Purdue, TE 2009 Mark Sanchez, Southern California, QB	1985 Kevin Allen, Indiana, T
2015 Ereck Flowers, Miami, T	2010 Kyle Wilson, Boise State, DB	1986 Keith Byars, Ohio State, RB 1987 Jerome Brown, Miami, DT
2016 Eli Apple, Ohio State, DB	2011 Muhammad Wilkerson, Temple, DT	1988 Keith Jackson, Oklahoma, TE
2017 Evan Engram, Mississippi, TE	2012 Quinton Coples, North Carolina, DE	1989 Jessie Small, Eastern Kentucky, LB (2)
2018 Saquon Barkley, Penn State, RB	2013 Dee Milliner, Alabama, DB	1990 Ben Smith, Georgia, DB
2019 Daniel Jones, Duke, QB	Sheldon Richardson, Missouri, DT	1991 Antone Davis, Tennessee, T
Dexter Lawrence, Clemson, DT	2014 Calvin Pryor, Louisville, DB	1992 Siran Stacy, Alabama, RB (2)
DeAndre Baker, Georgia, DB	2015 Leonard Williams, Southern California, DE	1993 Lester Holmes, Jackson State, T
2020 Andrew Thomas, Georgia, T	2016 Darron Lee, Ohio State, LB	Leonard Renfro, Colorado, DT
2021 Kadarius Toney, Florida, WR	2017 Jamal Adams, Louisiana St., DB	1994 Bernard Williams, Georgia, T
2022 Kayvon Thibodeaux, Oregon, DE Evan Neal, Alabama, T	2018 Sam Darnold, Southern California, QB 2019 Quinnen Williams, Alabama, DT	1995 Mike Mamula, Boston College, DE 1996 Jermane Mayberry, Texas A&M-Kingsville, T
2023 Deonte Banks, Maryland, DB	2020 Mekhi Becton, Louisville, T	1997 Jon Harris, Virginia, DE
The state of the s	2021 Zach Wilson, Brigham Young, QB	1998 Tra Thomas, Florida State, T
NEW YORK JETS	Alijah Vera-Tucker, Southern California, G	1999 Donovan McNabb, Syracuse, QB
1960 George Izo, Notre Dame, QB	2022 Sauce Gardner, Cincinnati, DB	2000 Corey Simon, Florida State, DT
1961 Tom Brown, Minnesota, G	Garrett Wilson, Ohio State, WR	2001 Freddie Mitchell, UCLA, WR
1962 Sandy Stephens, Minnesota, QB	Jermaine Johnson, Florida State, LB	2002 Lito Sheppard, Florida, DB
1963 Jerry Stovall, LSU, S	2023 Will McDonald, Iowa State, DE	2003 Jerome McDougle, Miami, DE
1964 Matt Snell, Ohio State, RB 1965 Joe Namath, Alabama, QB	PHILADELPHIA EAGLES	2004 Shawn Andrews, Arkansas, T 2005 Mike Patterson, So. California, DT
Tom Nowatzke, Indiana, RB	1936 Jay Berwanger, Chicago, B	2006 Brodrick Bunkley, Florida State, DT
1966 Bill Yearby, Michigan, DT	1937 Sam Francis, Nebraska, B	2007 Kevin Kolb, Houston, QB (2)
1967 Paul Seiler, Notre Dame, T	1938 Jim McDonald, Ohio State, B	2008 Trevor Laws, Notre Dame, DT (2)
1968 Lee White, Weber State, RB	1939 Davey O'Brien, TCU, B 1940 George McAfee, Duke, B	2009 Jeremy Maclin, Missouri, WR
1969 Dave Foley, Ohio State, T	1941 Art Jones, Richmond, B (2)	2010 Brandon Graham, Michigan, DE
1970 Steve Tannen, Florida, CB	1942 Pete Kmetovic, Stanford, B	2011 Danny Watkins, Baylor, G
1971 John Riggins, Kansas, RB 1972 Jerome Barkum, Jackson St., WR	1943 Joe Muha, Virginia Military, B	2012 Fletcher Cox, Mississippi St., DT 2013 Lane Johnson, Oklahoma, T
Mike Taylor, Michigan, LB	1944 Steve Van Buren, Louisiana St., B	2014 Marcus Smith, Louisville, LB
1973 Burgess Owens, Miami, DB	1945 John Yonaker, Notre Dame, E	2015 Nelson Agholor, Southern California, WR
1974 Carl Barzilauskas, Indiana, DT	1946 Leo Riggs, Southern California, B 1947 Neill Armstrong, Oklahoma A&M, E	2016 Carson Wentz, North Dakota State, QB
1975 Anthony Davis, Southern California, RB (2)	1947 Neill Armstrong, Oklahoma A&M, E 1948 Clyde (Smackover) Scott, Arkansas, B	2017 Derek Barnett, Tennessee, DE
1976 Richard Todd, Alabama, QB	1949 Chuck Bednarik, Pennsylvania, C	2018 Dallas Goedert, South Dakota St., TE (2)
1977 Marvin Powell, Southern California, T	Frank Tripucka, Notre Dame, B	2019 Andre Dillard, Washington State, T
1978 Chris Ward, Ohio State, T	1950 Harry (Bud) Grant, Minnesota, E	2020 Jalen Reagor, TCU, WR
1979 Marty Lyons, Alabama, DE 1980 Johnny (Lam) Jones, Texas, WR	1951 Ebert Van Buren, Louisiana St., B	2021 DeVonta Smith, Alabama, WR 2022 Jordan Davis, Georgia, DT
1981 Freeman McNeil, UCLA, RB	Chet Mutryn, Xavier, B	2023 Jalen Carter, Georgia, DT
1982 Bob Crable, Notre Dame, LB	1952 Johnny Bright, Drake, B	Nolan Smith, Georgia, LB
1983 Ken O'Brien, Cal-Davis, QB	1953 Al Conway, Army, B (2) 1954 Neil Worden, Notre Dame, B	PITTSBURGH STEELERS
1984 Russell Carter, So. Methodist, DB	1955 Dick Bielski, Maryland, B	1936 Bill Shakespeare, Notre Dame, B
Ron Faurot, Arkansas, DE	1956 Bob Pellegrini, Maryland, C	1937 Mike Basrak, Duquesne, C
1985 Al Toon, Wisconsin, WR	1957 Clarence Peaks, Michigan State, B	1938 Byron (Whizzer) White, Colorado, B
1986 Mike Haight, Iowa, T 1987 Roger Vick, Texas A&M, RB	1958 Walt Kowalczyk, Michigan State, B	1939 Bill Patterson, Baylor, B (3)
1988 Dave Cadigan, Southern California, T	1959 J.D. Smith, Rice, T (2)	1940 Kay Eakin, Arkansas, B
1989 Jeff Lageman, Virginia, LB	1960 Ron Burton, Northwestern, RB	1941 Chet Gladchuk, Boston College, C (2)
1990 Blair Thomas, Penn State, RB	1961 Art Baker, Syracuse, RB	1942 Bill Dudley, Virginia, B
1991 Browning Nagle, Louisville, QB (2)	1962 Pete Case, Georgia, G (2)	1943 Bill Daley, Minnesota, B 1944 Johnny Podesto, St. Mary's, Calif., B
1992 Johnny Mitchell, Nebraska, TE	1963 Ed Budde, Michigan State, G 1964 Bob Brown, Nebraska, T	1944 Johnny Podesto, St. Mary's, Calif., B 1945 Paul Duhart, Florida, B
1993 Marvin Jones, Florida State, LB	1965 Ray Rissmiller, Georgia, T (2)	1946 Felix (Doc) Blanchard, Army, B
1994 Aaron Glenn, Texas A&M, DB	1966 Randy Beisler, Indiana, DE	1947 Hub Bechtol, Texas, E
1995 Kyle Brady, Penn State, TE	1967 Harry Jones, Arkansas, RB	1948 Dan Edwards, Georgia, E
Hugh Douglas, Central St., Ohio, DE 1996 Keyshawn Johnson, Southern California, WR	1968 Tim Rossovich, Southern California, DE	1949 Bobby Gage, Clemson, B
1997 James Farrior, Virginia, LB	1969 Leroy Keyes, Purdue, RB	1950 Lynn Chandnois, Michigan St., B
1998 Dorian Boose, Washington St., DE (2)	1970 Steve Zabel, Oklahoma, TE	1951 Butch Avinger, Alabama, B
1999 Randy Thomas, Mississippi St., G (2)	1971 Richard Harris, Grambling, DE	1952 Ed Modzelewski, Maryland, B
2000 Shaun Ellis, Tennessee, DE	1972 John Reaves, Florida, QB 1973 Jerry Sisemore, Texas, T	1953 Ted Marchibroda, St. Bonaventure, B 1954 Johnny Lattner, Notre Dame, B
John Abraham, South Carolina, LB	Charle Young, Southern California, TE	1955 Frank Varrichione, Notre Dame, T
Chad Pennington, Marshall, QB	1974 Mitch Sutton, Kansas, DT (3)	1956 Gary Glick, Colorado A&M, B
Anthony Becht, West Virginia, TE 2001 Santana Moss, Miami, WR	1975 Bill Capraun, Miami, T (7)	Art Davis, Mississippi State, B
2001 Santana WOSS, Widill, WK	1976 Mike Smith, Florida, DE (4)	1957 Len Dawson, Purdue, B





### FIRST-ROUND SELECTIONS

					ND SELECTIONS
1958	Larry Krutko, West Virginia, B (2)	1954	Bernie Faloney, Maryland, B	2010	Anthony Davis, Rutgers, T
1959	Tom Barnett, Purdue, B (8)	1955	Dickie Moegle, Rice, B		Mike lupati, Idaho, G
	Jack Spikes, TCU, RB		Earl Morrall, Michigan State, B	2011	Aldon Smith, Missouri, LB
	Myron Pottios, Notre Dame, LB (2)	1957	John Brodie, Stanford, B		A.J. Jenkins, Illinois, WR
	Bob Ferguson, Ohio State, RB	1958			Eric Reid, LSU, DB
	Frank Atkinson, Stanford, T (8)		Charlie Krueger, Texas A&M, T	2014	
	Paul Martha, Pittsburgh, S	1959	Dave Baker, Oklahoma, B		Arik Armstead, Oregon, DE
	Roy Jefferson, Utah, WR (2)	10/0	Dan James, Ohio State, C	2016	DeForest Buckner, Oregon, DE
	Dick Leftridge, West Virginia, RB	1960		2017	Joshua Garnett, Stanford, G
	Don Shy, San Diego State, RB (2)	1961	Jimmy Johnson, UCLA, CB	2017	
	Mike Taylor, Southern California, T Joe Greene, North Texas State, DT		Bernie Casey, Bowling Green, WR Bill Kilmer, UCLA, QB	2018	Reuben Foster, Alabama, LB Mike McGlinchey, Notre Dame, T
	Terry Bradshaw, Louisiana Tech, QB	1062	Lance Alworth, Arkansas, WR	2019	
	Frank Lewis, Grambling, WR	1963		2020	
	Franco Harris, Penn State, RB	1964		2020	Brandon Aiyuk, Arizona State, WR
	J.T. Thomas, Florida State, DB		Ken Willard, North Carolina, RB	2021	Trey Lance, North Dakota State, QB
	Lynn Swann, Southern California, WR		George Donnelly, Illinois, DB		Drake Jackson, Southern California, DE (2)
	Dave Brown, Michigan, DB	1966	Stan Hindman, Mississippi, DE		Ji'Ayir Brown, Penn State, DB (3)
1976	Bennie Cunningham, Clemson, TE	1967	Steve Spurrier, Florida, QB	CEAT	TLE SEAHAWKS
1977			Cas Banaszek, Northwestern, T		Steve Niehaus, Notre Dame, DT
	Ron Johnson, Eastern Michigan, DB	1968	Forrest Blue, Auburn, C		Steve August, Tulsa, G
	Greg Hawthorne, Baylor, RB	1969	Ted Kwalick, Penn State, TE		Keith Simpson, Memphis St., DB
	Mark Malone, Arizona State, QB	4070	Gene Washington, Stanford, WR		Manu Tuiasosopo, UCLA, DT
	Keith Gary, Oklahoma, DE	1970	Cedrick Hardman, North Texas St., DE		Jacob Green, Texas A&M, DE
	Walter Abercrombie, Baylor, RB Gabriel Rivera, Texas Tech, DT	1071	Bruce Taylor, Boston U., DB Tim Anderson, Ohio State, DB	1981	Ken Easley, UCLA, DB
	Louis Lipps, So. Mississippi, WR	1971 1972	Terry Beasley, Auburn, WR		Jeff Bryant, Clemson, DE
	Darryl Sims, Wisconsin, DE	1973	Mike Holmes, Texas Southern, DB		Curt Warner, Penn State, RB
	John Rienstra, Temple, G		Wilbur Jackson, Alabama, RB		Terry Taylor, Southern Illinois, DB
	Rod Woodson, Purdue, DB		Bill Sandifer, UCLA, DT		Owen Gill, Iowa, RB (2)
1988	Aaron Jones, Eastern Kentucky, DE	1975	Jimmy Webb, Mississippi St., DT	1986	John L. Williams, Florida, RB
1989	Tim Worley, Georgia, RB	1976	Randy Cross, UCLA, C (2)	1987 1988	
	Tom Ricketts, Pittsburgh, T	1977	Elmo Boyd, Eastern Kentucky, WR (3)		Andy Heck, Notre Dame, T
	Eric Green, Liberty, TE	1978	Ken MacAfee, Notre Dame, TE		Cortez Kennedy, Miami, DT
	Huey Richardson, Florida, DE	1070	Dan Bunz, Cal StLong Beach, LB	1991	
	Leon Searcy, Miami, T	1979	James Owens, UCLA, WR (2)	1992	Ray Roberts, Virginia, T
	Deon Figures, Colorado, DB Charles Johnson, Colorado, WR	1980	Earl Cooper, Rice, RB	1993	Rick Mirer, Notre Dame, QB
	Mark Bruener, Washington, TE	1981	Jim Stuckey, Clemson, DT Ronnie Lott, Southern California, DB	1994	Sam Adams, Texas A&M, DT
	Jamain Stephens, North Carolina A&T, T	1982		1995	Joey Galloway, Ohio State, WR
	Chad Scott, Maryland, DB	1983	Roger Craig, Nebraska, RB (2)	1996	
	Alan Faneca, LSU, G	1984	Todd Shell, Brigham Young, LB	1997	1 3
	Troy Edwards, Louisiana Tech, WR	1985	Jerry Rice, Mississippi Valley St., WR	1000	Walter Jones, Florida State, T Anthony Simmons, Clemson, LB
	Plaxico Burress, Michigan St., WR	1986	Larry Roberts, Alabama, DE (2)	1999	
	Casey Hampton, Texas, DT	1987	Harris Barton, North Carolina, T	2000	3. 3
	Kendall Simmons, Auburn, G		Terrence Flagler, Clemson, RB	2000	Chris McIntosh, Wisconsin, T
	Troy Polamalu, Southern California, DB	1988	Danny Stubbs, Miami, DE (2)	2001	Koren Robinson, North Carolina St., WR
	Ben Roethlisberger, Miami (OH), QB	1989	Keith DeLong, Tennessee, LB		Steve Hutchinson, Michigan, G
	Heath Miller, Virginia, TE Santonio Holmes, Ohio State, WR	1990	Dexter Carter, Florida State, RB	2002	Jerramy Stevens, Washington, TE
	Lawrence Timmons, Florida State, LB		Ted Washington, Louisville, DT Dana Hall, Washington, DB		Marcus Trufant, Washington State, DB
	Rashard Mendenhall, Illinois, RB	1993	Dana Stubblefield, Kansas, DT		Marcus Tubbs, Texas, DT
	Evander Hood, Missouri, DE	1770	Todd Kelly, Tennessee, DE		Chris Spencer, Mississippi, C
	Maurkice Pouncey, Florida, C	1994			Kelly Jennings, Miami, DB
2011			William Floyd, Florida State, RB	2007	
	David DeCastro, Stanford, G		J.J. Stokes, UCLA, WR		Lawrence Jackson, Southern California, DE Aaron Curry, Wake Forest, LB
	Jarvis Jones, Georgia, LB		Israel Ifeanyi, So.California, DE (2)	2010	Russell Okung, Oklahoma State, T
2014		1997	Jim Druckenmiller, Virginia Tech, QB	2010	Earl Thomas, Texas, DB
	Bud Dupree, Kentucky, LB	1998	R.W. McQuarters, Oklahoma St., DB	2011	James Carpenter, Alabama, T
2016	Artie Burns, Miami, DB	1999	Reggie McGrew, Florida, DT	2012	
2017	T.J. Watt, Wisconsin, LB Terrell Edmunds, Virginia Tech, S	2000	Julian Peterson, Michigan St., LB Ahmed Plummer, Ohio State, DB	2013	
	Devin Bush, Michigan, LB	2001	Andre Carter, California, DE	2014	
	Chase Claypool, Notre Dame, WR (2)	2001			Frank Clark, Michigan, DE (2)
2021	Najee Harris, Alabama, RB	2002	Kwame Harris, Stanford, T		Germain Ifedi, Texas A&M, T
2022	Kenny Pickett, Pittsburgh, QB	2004	Rashaun Woods, Oklahoma St., WR	2017	
2023	Broderick Jones, Georgia, T	2005	Alex Smith, Utah, QB		Rashaad Penny, San Diego State, RB
	· ·	2004	Vernen Davie Meruland TF	2019	L.J. Collier, TCU, DE

SAN FRANCISCO 49ERS

1950 Leo Nomellini, Minnesota, T

1953 Harry Babcock, Georgia, E Tom Stolhandske, Texas, E

1951 Y.A. Tittle, LSU, B 1952 Hugh McElhenny, Washington, B 2020 Jordyn Brooks, Texas Tech, LB
2021 DWayne Eskridge, W. Michigan, WR (2)
2022 Charles Cross, Mississippi State, T
2023 Devon Witherspoon, Illinois, DB

Jaxon Smith-Njigba, Ohio State, WR



2006 Vernon Davis, Maryland, TE Manny Lawson, North Carolina St., DE

Patrick Willis, Mississippi, LB

2009 Michael Crabtree, Texas Tech, WR

Joe Staley, Central Michigan, T 2008 Kentwan Balmer, North Carolina, DT

2007



2001

## FIRST-ROUND SELECT

l FI	RST-ROUND SELE
TAMP	A BAY BUCCANEERS
1976	Lee Roy Selmon, Oklahoma, DT
1977	Ricky Bell, Southern California, RB
1978	Doug Williams, Grambling, QB
1979 1980	Greg Roberts, Oklahoma, G (2) Ray Snell, Wisconsin, G
1981	Hugh Green, Pittsburgh, LB
1982	Sean Farrell, Penn State, G
1983	Randy Grimes, Baylor, C (2)
1984	Keith Browner, Southern California, LB (2)
1985	Ron Holmes, Washington, DE
1986	Bo Jackson, Auburn, RB
1007	Roderick Jones, So. Methodist, DB
1987	Vinny Testaverde, Miami, QB
1988 1989	Paul Gruber, Wisconsin, T Broderick Thomas, Nebraska, LB
1990	Keith McCants, Alabama, LB
1991	Charles McRae, Tennessee, T
1992	Courtney Hawkins, Michigan St., WR (2)
1993	Eric Curry, Alabama, DE
1994	Trent Dilfer, Fresno State, QB
1995	Warren Sapp, Miami, DT
1996	Derrick Brooks, Florida State, LB Regan Upshaw, California, DE
1770	Marcus Jones, North Carolina, DT
1997	Warrick Dunn, Florida State, RB
	Reidel Anthony, Florida, WR
1998	Jacquez Green, Florida, WR (2)
1999	Anthony McFarland, Louisiana St., DT
2000	Cosey Coleman, Tennessee, G (2)
2001 2002	Kenyatta Walker, Florida, T Marquise Walker, Michigan, WR (3)
2002	Dewayne White, Louisville, DE (2)
2004	Michael Clayton, Louisiana St., WR
2005	Carnell Williams, Auburn, RB
2006	Davin Joseph, Oklahoma, G
2007	Gaines Adams, Clemson, DE
2008	Aqib Talib, Kansas, DB
2009 2010	Josh Freeman, Kansas State, QB Gerald McCoy, Oklahoma, DT
2010	Adrian Clayborn, Iowa, DE
2012	Mark Barron, Alabama, DB
	Doug Martin, Boise State, RB
2013	Johnthan Banks, Mississippi St., DB (2)
2014	Mike Evans, Texas A&M, WR
2015	Jameis Winston, Florida State, QB
2016 2017	Vernon Hargreaves, Florida, DB O.J. Howard, Alabama, TE
2017	Vita Vea, Washington, DT
2019	Devin White, LSU, LB
2020	Tristan Wirfs, Iowa, T
2021	Joe Tryon, Washington, LB
2022	Logan Hall, Houston, DE (2)
2023	Calijah Kancey, Pittsburgh, DE
	ESSEE TITANS
1960	Billy Cannon, LSU, RB
1961	Mike Ditka, Pittsburgh, E
1962 1963	Ray Jacobs, Howard Payne, DT Danny Brabham, Arkansas, LB
1964	Scott Appleton, Texas, DT
1965	Lawrence Elkins, Baylor, WR
1966	Tommy Nobis, Texas, LB
1967	George Webster, Michigan St., LB
40/5	Tom Regner, Notre Dame, G
1968	Mac Haik, Mississippi, WR (2)
1969 1970	Ron Pritchard, Arizona State, LB Doug Wilkerson, N. Carolina Central, G
1970	Dan Pastorini, Santa Clara, QB
1972	Greg Sampson, Stanford, DE
1973	Greg Sampson, Stanford, DE John Matuszak, Tampa, DE
	George Amundson Iowa State RB

TIO	NS
	Don Hardeman, Texas A&I, RB
1976	Mike Barber, Louisiana Tech, TE (2)
1977	Morris Towns, Missouri, T
1978	Earl Campbell, Texas, RB Mike Stensrud, Iowa State, DE (2)
1979	Mike Stensrud, Iowa State, DE (2)
1980	Angelo Fields, Michigan St., T (2)
1981	Michael Holston, Morgan St., WR (3)
1982	Mike Munchak, Penn State, G
1983	Bruce Matthews, Southern California, T
1984	Dean Steinkuhler, Nebraska, T
1985	Ray Childress, Texas A&M, DE
400/	Richard Johnson, Wisconsin, DB
1986	Jim Everett, Purdue, QB
1987	Alonzo Highsmith, Miami, RB
1000	Haywood Jeffires, North Carolina St., WR
1988	Lorenzo White, Michigan State, RB
1989	David Williams, Florida, T Lamar Lathon, Houston, LB
1990	
1991	Mike Dumas, Indiana, DB (2)
1992	Eddie Robinson, Alabama St., LB (2)
1993	Brad Hopkins, Illinois, T
1994	Henry Ford, Arkansas, DE
1995	Steve McNair, Alcorn State, QB
1996	Eddie George, Ohio State, RB
1997	Kenny Holmes, Miami, DE
1998	Kevin Dyson, Utah, WR
1999	Jevon Kearse, Florida, DE
2000 2001	Keith Bulluck, Syracuse, LB Andre Dyson, Utah, DB (2)
2001	Albert Haynesworth, Tennessee, DT
2002	Andre Woolfolk, Oklahoma, DB
2003	Ben Troupe, Florida, TE (2)
2004	Adam Jones West Virginia DR
2006	Adam Jones, West Virginia, DB Vince Young, Texas, QB
2007	Michael Griffin, Texas, DB
2008	Chris Johnson, East Carolina, RB
2009	Kenny Britt, Rutgers, WR
2010	Derrick Morgan, Georgia Tech, DE
2011	Jake Locker, Washington, QB
2012	Kendall Wright, Baylor, WR
2013	Chance Warmack, Alabama, G
2014	Taylor Lewan, Michigan, T
2015	Marcus Mariota, Oregon, QB
2016	Jack Conklin, Michigan State, T
2017	Corey Davis, Western Michigan, WR
	Adoree Jackson, Southern California, DB
2018	Rashaan Evans, Alabama, LB
2019	Jeffery Simmons, Mississippi St., DT
2020	Isaiah Wilson, Georgia, T
2021	Caleb Farley, Virginia Tech, DB
2022	Treylon Burks, Arkansas, WR
2023	Peter Skoronski, Northwestern, T
WASH	INGTON COMMANDERS
1936	Riley Smith, Alabama, B
1937	Sammy Baugh, TCU, B
1938	Andy Farkas, Detroit, B
1939	I.B. Hale, TCU, T
1940	Ed Boell, New York U., B
1941	Forest Evashevski, Michigan, B

1942 Orban (Spec) Sanders, Texas, B 1943 Jack Jenkins, Missouri, B 1944 Mike Micka, Colgate, B 1945 Jim Hardy, Southern California, B 1946 Cal Rossi, UCLA, B\* 1947 Cal Rossi, UCLA, B

1948 Harry Gilmer, Alabama, B Lowell Tew, Alabama, B Rob Goode, Texas A&M, B 1950 George Thomas, Oklahoma, B 1951 Leon Heath, Oklahoma, B 1952

Larry Isbell, Baylor, B 1953 Jack Scarbath, Maryland, B 1954 Steve Meilinger, Kentucky, E

Ralph Guglielmi, Notre Dame, B 1956 Ed Vereb, Maryland, B Don Bosseler, Miami, B 1957 1958 Mike Sommer, George Washington, B (2) 1959 Don Allard, Boston College, B 1960 Richie Lucas, Penn State, QB 1961 Norman Snead, Wake Forest, QB Joe Rutgens, Illinois, DT 1962 Ernie Davis, Syracuse, RB 1963 Pat Richter, Wisconsin, TE Charley Taylor, Arizona St., RB-WR 1965 Bob Breitenstein, Tulsa, T (2) 1966 Charlie Gogolak, Princeton, K 1967 Ray McDonald, Idaho, RB 1968 Jim Smith, Oregon, DB 1969 Eugene Epps, Texas-El Paso, DB (2) 1970 Bill Bundige, Colorado, DT (2) Cotton Speyrer, Texas, WR (2) 1971

1972 Moses Denson, Maryland St., RB (8) 1973 Charles Cantrell, Lamar, G (5) 1974 Jon Keyworth, Colorado, TE (6) 1975 Mike Thomas, Nevada-Las Vegas, RB (6) 1976 Mike Hughes, Baylor, G (5) 1977 Duncan McColl, Stanford, DE (4) 1978 Tony Green, Florida, RB (6) 1979 Don Warren, San Diego St., TE (4)

1980 Art Monk, Syracuse, WR Mark May, Pittsburgh, T 1982 Vernon Dean, San Diego St., DB (2) 1983 Darrell Green, Texas A&I, DB 1984 Bob Slater, Oklahoma, DT (2) Tory Nixon, San Diego St., DB (2) 1986 Markus Koch, Boise State, DE (2) Brian Davis, Nebraska, DB (2) 1987 Chip Lohmiller, Minnesota, K (2) 1989 Tracy Rocker, Auburn, DT (3) 1990 Andre Collins, Penn State, LB (2) 1991 Bobby Wilson, Michigan State, DT

Desmond Howard, Michigan, WR 1993 Tom Carter, Notre Dame, DB 1994 Heath Shuler, Tennessee, QB 1995 Michael Westbrook, Colorado, WR 1996 Andre Johnson, Penn State, T Kenard Lang, Miami, DE 1998 Stephen Alexander, Oklahoma, TE (2) 1999 Champ Bailey, Georgia, DB LaVar Arrington, Penn State, LB 2000 Chris Samuels, Alabama, T

Rod Gardner, Clemson, WR

2002 Patrick Ramsey, Tulane, QB 2003 Taylor Jacobs, Florida, WR (2) 2004 Sean Taylor, Miami, DB 2005 Carlos Rogers, Auburn, DB Jason Campbell, Auburn, QB 2006 Rocky McIntosh, Miami, LB (2) LaRon Landry, LSU, DB 2008 Devin Thomas, Michigan State, WR (2) 2009 Brian Orakpo, Texas, DE 2010 Trent Williams, Oklahoma, T 2011 Rvan Kerrigan, Purdue, LB 2012 Robert Griffin III, Baylor, QB 2013 David Amerson, North Carolina St., DB (2) 2014 Trent Murphy, Stanford, LB (2) 2015 Brandon Scherff, Iowa, T 2016 Josh Doctson, TCU, WR

2018 Daron Payne, Alabama, DT 2019 Dwayne Haskins, Ohio State, QB Montez Sweat, Mississippi State, LB 2020 Chase Young, Ohio State, DE 2021 Jamin Davis, Kentucky, LB 2022 Jahan Dotson, Penn State, WR 2023 Emmanuel Forbes, Mississippi State, DB

Jonathan Allen, Alabama, DE

\*Choice lost due to ineligibility 2023 NFL Record & Fact Book



George Amundson, Iowa State, RB

Steve Manstedt, Nebraska, LB (4)

1975 Robert Brazile, Jackson State, LB

# Records

II-Time Records	542
Individual	542
Service	542
Scoring	542
Rushing	546
Passing	547
Receiving	551
Yards from Scrimmage	554
Interceptions By	554
Punting	555
Punt Returns	556
Kickoff Returns	558
Combined Kick Returns	559
Fumbles	560
Combined Net Yards	562
Sacks	563
Team	564
Championships	564
Games Won	564
Games Lost	565
Tie Games	566
Scoring	566
First Downs	568
Combined Net Yards Rushing and Passing	569
Rushing	570
Passing	571
Punting	573
Punt Returns	573
Kickoff Returns	575
Fumbles	575
Turnovers	577
Penalties	577
Defense	578
utstanding Performers	582
early Statistical Leaders	627
uper Bowl Records	659
ostseason Records	673



Compiled by Elias Sports Bureau.

The following records reflect all available official information on the National Football League from its formation in 1920 to date. Also included are all applicable records from the American Football League, 1960-69.

Individuals eligible for Rookie records are players who were in their first season of professional football and had not been on the roster or practice squad of another professional football team, including teams in other leagues, for any regular-season or postseason games in a previous season. Eligible players, therefore, include those who were under contract to a National Football League club for a previous season but were terminated prior to their club's first regular-season game and not re-signed, or who were placed on Reserve/Injured (or another category of the Reserve List) prior to their club's first regular-season game and were not activated during the rest of the regular season or postseason.

#### INDIVIDUAL RECORDS

#### SERVICE

#### Most Seasons

- 26 George Blanda, Chi. Bears, 1949, 1950-58; Bal. Colts, 1950; Hou. Oilers, 1960-66; Oak. Raiders, 1967-75
- 25 Morten Andersen, New Orleans, 1982-94; Atlanta, 1995-2000; N.Y. Giants, 2001; Kansas City, 2002-03; Minnesota, 2004; Atlanta, 2006-07
- 24 Adam Vinatieri, New England, 1996-2005; Indianapolis, 2006-19

#### Most Seasons, One Club

- 21 Jason Hanson, Detroit, 1992-2012
- Jackie Slater, L.A. Rams, 1976-94; St.L. Rams, 1995 Darrell Green, Washington, 1983-2002 Tom Brady, New England, 2000-19
- Jim Marshall, Minnesota, 1961-79 Bruce Matthews, Hou. Oilers, 1983-96; Tennessee, 1997-2001

#### Most Games Played, Career

- 382 Morten Andersen, New Orleans, 1982-94; Atlanta, 1995-2000; N.Y. Giants, 2001; Kansas City, 2002-03; Minnesota, 2004; Atlanta, 2006-07
- Adam Vinatieri, New England, 1996-2005; Indianapolis, 2006-19
- 353 Gary Anderson, Pittsburgh, 1982-94; Philadelphia, 1995-96; San Francisco, 1997; Minnesota, 1998-2002; Tennessee, 2003-04

#### Most Consecutive Games Played, Career

- 352 Jeff Feagles, New England, 1988-89; Philadelphia, 1990-93; Arizona, 1994-97; Seattle, 1998-2002; N.Y. Giants, 2003-09
- Brett Favre, Green Bay, 1992-2007; N.Y. Jets, 2008; Minnesota, 2009-10
- Jim Marshall, Cle. Browns, 1960; Minnesota, 1961-79

#### **SCORING**

#### Most Seasons Leading League

- 5 Don Hutson, Green Bay, 1940-44 Gino Cappelletti, Bos. Patriots, 1961, 1963-66 Stephen Gostkowski, New England, 2008, 2012-15 3 Earl (Dutch) Clark, Portsmouth, 1932; Detroit, 1935-36
- Pat Harder, Chi. Cardinals, 1947-49 Paul Hornung, Green Bay, 1959-61

## 2 By many players Most Consecutive Seasons Leading League

- 5 Don Hutson, Green Bay, 1940-44
- Gino Cappelletti, Bos. Patriots, 1963-66 Stephen Gostkowski, New England, 2012-15
- Pat Harder, Chi. Cardinals, 1947-49 Paul Hornung, Green Bay, 1959-61

#### **SERVICE-SCORING**

#### POINTS

#### Most Points, Career

- 2,673 Adam Vinatieri, New England, 1996-2005; Indianapolis, 2006-19 (874-pat, 599-fg, 1 2-pt)
- 2,544 Morten Andersen, New Orleans, 1982-94; Atlanta, 1995-2000; N.Y. Giants, 2001; Kansas City, 2002-03; Minnesota, 2004; Atlanta, 2006-07 (849-pat, 565-fg)
- 2,434 Gary Anderson, Pittsburgh, 1982-94; Philadelphia 1995-96; San Francisco, 1997; Minnesota, 1998-2002; Tennessee, 2003-04 (820-pat, 538-fg)

#### Most Points, Season

- 186 LaDainian Tomlinson, S.D. Chargers, 2006 (31-td)
- 176 Paul Hornung, Green Bay, 1960 (15-td, 41-pat, 15-fg)
- 168 Shaun Alexander, Seattle, 2005 (28-td)

#### Most Points, No Touchdowns, Season

- 166 David Akers, San Francisco, 2011 (34-pat, 44-fg)
- 164 Gary Anderson, Minnesota, 1998 (59-pat, 35-fg)
- 163 Jeff Wilkins, St.L. Rams, 2003 (46-pat, 39-fg)

#### Most Seasons, 100 or More Points

- 21 Adam Vinatieri, New England, 1996-2005; Indianapolis, 2006-08, 2010, 2012-18
- Jason Elam, Denver, 1993-2007; Atlanta, 2008 Mason Crosby, Green Bay, 2007-16, 2018-22

## Most Points, Rookie Season

- 150 Cody Parkey, Philadelphia, 2014 (54-pat, 32-fg) 144 Kevin Butler, Chi. Bears, 1985 (51-pat, 31-fg) 142 Harrison Butker, Kansas City, 2017 (28-pat, 38-fg)

#### Most Points, Game

- 40 Ernie Nevers, Chi. Cardinals vs. Chi. Bears, Nov. 28, 1929 (6-td, 4-pat)
   36 Dub Jones, Cle. Browns vs. Chi. Bears,
- - Nov. 25, 1951 (6-td)
    Gale Sayers, Chi. Bears vs. San Francisco, Dec. 12, 1965 (6-td)
    - Alvin Kamara, New Orleans vs. Minnesota, Dec. 25, 2020 (6-td)
- 33 Paul Hornung, Green Bay vs. Bal. Colts, Oct. 8, 1961

## (4-td, 6-pat, 1-fg) Most Consecutive Games Scoring

- 360 Morten Andersen, New Orleans, 1983-94; Atlanta, 1995-2000; N.Y. Giants, 2001; Kansas City, 2002-03; Minnesota, 2004; Atlanta, 2006-07
- 263 Jason Elam, Denver, 1993-2007; Atlanta, 2008-09
- Matt Bryant, Tampa Bay 2006-08; Atlanta, 2009-19

#### **TOUCHDOWNS**

#### Most Seasons Leading League

- 8 Don Hutson, Green Bay, 1935-38, 1941-443 Jim Brown, Cle. Browns, 1958-59, 1963
  - Lance Alworth, S.D. Chargers, 1964-66 Emmitt Smith, Dal. Cowboys, 1992, 1994-95
- 2 By many players

- Most Consecutive Seasons Leading League
  4 Don Hutson, Green Bay, 1935-38, 1941-44
  3 Lance Alworth, S.D. Chargers, 1964-66

  - 2 By many players

#### Most Touchdowns, Career

- 208 Jerry Rice, San Francisco, 1985-2000; Oak. Raiders, 2001-04; Seattle, 2004 (10-r, 197-p, 1-ret)
- 175 Empitt Smith, Dal. Cowboys, 1990-2002; Arizona, 2003-04 (164-r, 11-p)
   162 LaDainian Tomlinson, S.D. Chargers, 2001-09;
- N.Y. Jets, 2010-11 (145-r, 17-p)

#### Most Touchdowns, Season

- 31 LaDainian Tomlinson, S.D. Chargers, 2006 (28-r, 3-p)
- 28 Shaun Alexander, Seattle, 2005 (27-r, 1-p)
- Priest Holmes, Kansas City, 2003 (27-r)



### **SCORING**

### **ALL-TIME RECORDS**

#### Most Touchdowns, Rookie, Season

- 22 Gale Sayers. Chi. Bears, 1965 (14-r, 6-p)
- Eric Dickerson, L.A. Rams, 1983 (18-r, 2-p) Fred Taylor, Jacksonville, 1998 (14-r, 3-p) Randy Moss, Minnesota, 1998 (17-p) Edgerrin James, Indianapolis, 1999 (13-r, 4-p) Clinton Portis, Denver, 2002 (15-r, 2-p)

#### Most Touchdowns, Game

- 6 Ernie Nevers, Chi. Cardinals vs. Chi. Bears,
  - Nov. 28, 1929 (6-r)

    Dub Jones, Cle. Browns vs. Chi. Bears,
    Nov. 25, 1951 (4-r, 2-p)
  - Gale Sayers, Chi. Bears vs. San Francisco, Dec. 12, 1965 (4-r, 1-p, 1-ret)
  - Alvin Kamara, New Orleans vs. Minnesota, Dec. 25, 2020 (6-r)
- 5 Jimmy Conzelman, Rock Island vs. Evansville, Oct. 15, 1922 (5-r)
  - Bob Shaw, Chi. Cardinals vs. Bal. Colts, Oct. 2, 1950 (5-p)
  - Jim Brown, Cle. Browns vs. Bal. Colts,
  - Nov. 1, 1959 (5-r) Abner Haynes, Dal. Texans vs. Oak. Raiders, Nov. 26, 1961 (4-r, 1-p)
  - Billy Cannon, Hou. Oilers vs. N.Y. Titans,
  - Dec. 10, 1961 (3-r, 2-p) Cookie Gilchrist, Buffalo vs. N.Y. Jets, Dec. 8, 1963 (5-r) Paul Hornung, Green Bay vs. Bal. Colts, Dec. 12, 1965 (3-r, 2-p) Kellen Winslow, S.D. Chargers vs. Oak. Raiders,
  - Nov. 22, 1981 (5-p)
  - Jerry Rice, San Francisco vs. Atlanta, Oct. 14, 1990 (5-p) James Stewart, Jacksonville vs. Philadelphia,
  - Oct. 12, 1997 (5-r)
  - Shaun Alexander, Seattle vs. Minnesota,
  - Sept. 29, 2002 (4-r, 1-p) Clinton Portis, Denver vs. Kansas City, Dec. 7, 2003
  - Jamaal Charles, Kansas City vs. Oak. Raiders,
  - Dec. 15, 2013 (4-p, 1-r)

    Jonathan Taylor, Indianapolis vs. Buffalo, Nov. 21, 2021 (4-r, 1-p)
  - Joe Mixon, Cincinnati vs. Carolina, Nov. 6, 2022 (4-r, 1-p) By many players. Last time:

## Travis Kelce, Kansas City vs. Las Vegas, Oct. 10, 2022 (4-p)

- Most Consecutive Games Scoring Touchdowns
  - 18 Lenny Moore, Bal. Colts, 1963-65 LaDainian Tomlinson, S.D. Chargers, 2004-05
  - 14 O.J. Simpson, Buffalo, 1975
  - John Riggins, Washington, 1982-83 George Rogers, Washington, 1985-86 Jerry Rice, San Francisco, 1986-87 Todd Gurley, L.A. Rams, 2017-18

#### POINTS AFTER TOUCHDOWN

#### Most Seasons Leading League

- 8 George Blanda, Chi. Bears, 1956; Hou. Oilers, 1961-62; Oak. Raiders, 1967-69, 1972, 1974
- Bob Waterfield, Cle. Rams, 1945; L.A. Rams, 1946, 1950, 1952 Earl (Dutch) Clark, Portsmouth, 1932; Detroit,
- 1935-36 Jack Manders, Chi. Bears, 1933-35 Don Hutson, Green Bay, 1941-42, 1945 Mason Crosby, Green Bay, 2008, 2011, 2020
- Most (Kicking) Points After Touchdown Attempted, Career 959 George Blanda, Chi. Bears, 1949, 1950-58; Bal. Colts
  - 1950; Hou. Oilers, 1960-66; Oak. Raiders, 1967-75 Adam Vinatieri, New England, 1996-2005:
  - Indianapolis, 2006-19 Morten Andersen, New Orleans, 1982-1994; Atlanta, 1995-2000; N.Y. Giants, 2001; Kansas City, 2002-03; Minnesota, 2004; Atlanta, 2006-07

Most (Kicking) Points After Touchdown Attempted, Season 75 Matt Prater, Denver, 2013

- Stephen Gostkowski, New England, 2007
- 70 Uwe von Schamann, Miami, 1984

### Most (Kicking) Points After Touchdown Attempted, Game

- 10 Charlie Gogolak, Washington vs. N.Y. Giants, Nov. 27, 1966
- 9 Pat Harder, Chi. Cardinals vs. N.Y. Giants,
  - Oct. 17, 1948; vs. N.Y. Bulldogs, Nov. 13, 1949 Bob Waterfield, L.A. Rams vs. Bal. Colts, Oct. 22, 1950
  - Bob Thomas, Chi. Bears vs. Green Bay, Dec. 7, 1980

## 8 By many players Most (One-Point) Points After Touchdown, Career

- 943 George Blanda, Chi. Bears, 1949, 1950-58; Bal. Colts, 1950; Hou. Oilers, 1960-66; Oak. Raiders, 1967-75
- 874 Adam Vinatieri, New England, 1996-2005;
- Adam vindieri, New England, 1996-2005; Indianapolis, 2006-19 Morten Andersen, New Orleans, 1982-94; Atlanta, 1995-2000; N.Y. Giants, 2001; Kansas City, 2002-03; Minnesota, 2004, Atlanta, 2006-07

# Most (One-Point) Points After Touchdown, Season 75 Matt Prater, Denver, 2013 74 Stephen Gostkowski, New England, 2007 68 Mason Crosby, Green Bay, 2011 Most (One-Point) Points After Touchdown, Game

- 9 Pat Harder, Chi. Cardinals vs. N.Y. Giants, Oct. 17, 1948 Bob Waterfield, L.A. Rams vs. Bal. Colts,
  - Oct. 22, 1950 Charlie Gogolak, Washington vs. N.Y. Giants,
  - Nov. 27, 1966

## 8 By many players

## Most Consecutive (Kicking) Points After Touchdown 478 Stephen Gostkowski, New England, 2006-16

- 422 Matt Stover, Bal. Ravens, 1996-2008; Indianapolis, 2009
- 371 Jason Elam, Denver, 1993-2002
  - Jeff Wilkins, St.L. Rams, 1999-2007

#### Highest (Kicking) Points After Touchdown Percentage, Career (200 points after touchdown)

- 99.77 Rian Lindell, Seattle, 2000-02; Buffalo, 2003-12; Tampa Bay, 2013 (432-433)
- 99.64 Billy Cundiff, Dal. Cowboys, 2002-05; New Orleans, 2006; Cle. Browns, 2009; Bal. Ravens, 2009-11; Washington, 2012; Cle. Browns, 2013-14;
- 99.49 Matt Stover, Cle. Browns, 1991-95; Bal. Ravens, 1996-2008; Indianapolis, 2009 (591-594)

## Most (Kicking) Points After Touchdown, No Misses, Season

- 75 Matt Prater, Denver, 2013 74 Stephen Gostkowski, New England, 2007
- Stephen Gostkowski, New England, 2012

- Most (Kicking) Points After Touchdown, No Misses, Game 9 Pat Harder, Chi. Cardinals vs. N.Y. Giants, Oct. 17, 1948
  - Bob Waterfield, L.A. Rams vs. Bal. Colts, Oct. 22, 1950
  - 8 By many players

## Most Two-Point Conversions, Career

- Two-point conversions include AFL (1960-69) and NFL (since 1994). 7 Marshall Faulk, Indianapolis, 1994-98; St.L. Rams,
  - 1999-2005
  - Terance Mathis, Atlanta, 1994-2001; Pittsburgh, 2002 Matt Forté, Chi. Bears, 2008-15; N.Y. Jets, 2016-17
  - Mark Ingram, New Orleans, 2011-18; Bal. Ravens, 2019-20, Hou. Texans, 2021; New Orleans, 2021-22 5 Cris Carter, Minnesota, 1994-2001; Miami, 2002
  - Rob Moore, N.Y. Jets, 1994; Arizona, 1995-99 Willie Jackson, Jacksonville, 1995-97; Cincinnati, 1998-99; New Orleans, 2000-01; Washington,



2023 NFL Record & Fact Book

#### **SCORING**

Keenan McCardell, Cle. Browns, 1994-95; Jacksonville, 1996-2001; Tampa Bay, 2002-03; S.D. Chargers, 2004-06, Washington, 2007 Marvin Harrison, Indianapolis, 1996-2008 Marcus Pollard, Indianapolis, 1995-2004; Detroit, 2005-06; Seattle, 2007; Atlanta, 2008 Todd Heap, Bal. Ravens, 2001-10; Arizona, 2011-12

Hines Ward, Pittsburgh, 1998-2011 Edgerrin James, Indianapolis, 1999-2005; Arizona, 2006-08; Seattle, 2009 Travis Kelce, Kansas City, 2013-22

#### Most Two-Point Conversions, Season

- 4 Todd Heap, Bal. Ravens, 2003
- 3 Gino Cappelletti, Bos. Patriots, 1960 Richie Lucas, Buffalo, 1961 Ronnie Harmon, S.D. Chargers, 1994 Haywood Jeffires, Hou. Oilers, 1994 Tom Tupa, Cle. Browns, 1994 Terance Mathis, Atlanta, 1995 Lamar Smith, Seattle, 1996 Cris Carter, Minnesota, 1997 Terrell Davis, Denver, 1997 James Stewart, Detroit, 2000 Hines Ward, Pittsburgh, 2002 Brian Finneran, Atlanta, 2005 Reggie Bush, New Orleans, 2007 Alshon Jeffery, Philadelphia, 2017 Todd Gurley, L.A. Rams, 2018 Alvin Kamara, New Orleans, 2018 Dalvin Cook, Minnesota, 2020

Ezekiel Elliott, Dal. Cowboys, 2021 2 By many players

#### Most Two-Point Conversions, Game

2 Brett Perriman, Detroit vs. Green Bay, Nov. 6, 1994 Michael Jackson, Bal. Ravens vs. New England, Oct. 6, 1996

Terrell Davis, Denver vs. Atlanta, Sept. 28, 1997 Charles Johnson, Pittsburgh vs. Tennessee,

Nov. 1, 1998 Marshall Faulk, St.L. Rams vs. Atlanta, Oct. 15, 2000 Todd Heap, Bal. Ravens vs. Cincinnati, Oct. 19, 2003 Reggie Bush, New Orleans vs. St.L. Rams,

Nov. 11, 2007 Tarvaris Jackson, Minnesota vs. Denver, Dec. 30, 2007 (ot) Mewelde Moore, Pittsburgh vs. New England, Nov. 14, 2010 Lance Moore, New Orleans vs. Hou. Texans, Sept. 25, 2011 Ladarius Green, S.D. Chargers vs. Oak. Raiders, Oct. 25, 2015 Todd Gurley, L.A. Rams vs. Arizona, Sept. 16, 2018 Duke Johnson, Cle. Browns vs. Oak. Raiders,

Sept. 30, 2018 (ot) Dalvin Cook, Minnesota vs. Green Bay, Sept. 13, 2020 Mark Andrews, Bal. Ravens vs. Indianapolis, Oct. 11, 2021 (ot)

### **FIELD GOALS**

Most Seasons Leading League

- 5 Lou Groza, Cle. Browns, 1950, 1952-54, 1957 Jack Manders, Chi. Bears, 1933-34, 1936-37 Ward Cuff, N.Y. Giants, 1938-39, 1943; Green Bay, 1947 Mark Moseley, Washington, 1976-77, 1979, 1982
- Bob Waterfield, L.A. Rams, 1947, 1949, 1951 Gino Cappelletti, Bos. Patriots, 1961, 1963-64 Fred Cox, Minnesota, 1965, 1969-70 Jan Stenerud, Kansas City, 1967, 1970, 1975 Stephen Gostkowski, New England, 2008, 2013-14 Justin Tucker, Bal. Ravens, 2013, 2016, 2022

#### Most Consecutive Seasons Leading League

- 3 Lou Groza, Cle. Browns, 1952-54
- Jack Manders, Chi. Bears, 1933-34 Armand Niccolai, Pittsburgh, 1935-36 Jack Manders, Chi. Bears, 1936-37 Ward Cuff, N.Y. Giants, 1938-39 Clark Hinkle, Green Bay, 1940-41 Cliff Patton, Philadelphia, 1948-49 Gino Cappelletti, Bos. Patriots, 1963-64 Jim Turner, N.Y. Jets, 1968-69 Fred Cox, Minnesota, 1969-70 Mark Moseley, Washington, 1976-77 Chip Lohmiller, Washington, 1991-92 Pete Stoyanovich, Miami, 1991-92 Stephen Gostkowski, New England, 2013-14

#### Most Field Goals Attempted, Career

- 715 Adam Vinatieri, New England, 1996-2005; Indianapolis, 2006-19
- 709 Morten Andersen, New Orleans, 1982-94; Atlanta, 1995-2000; N.Y. Giants, 2001; Kansas City, 2002-03; Minnesota, 2004; Atlanta, 2006-07
- 672 Gary Anderson, Pittsburgh, 1982-94; Philadelphia, 1995-96; San Francisco, 1997; Minnesota, 1998-2002; Tennessee, 2003-04

#### Most Field Goals Attempted, Season

- 52 David Akers, San Francisco, 2011
- Bruce Gossett, L.A. Rams, 1966 Curt Knight, Washington, 1971
  - Chester Marcol, Green Bay, 1972

#### Most Field Goals Attempted, Game

- 9 Jim Bakken, St.L. Cardinals vs. Pittsburgh, Sept. 24, 1967
- Lou Michaels, Pittsburgh vs. St.L. Cardinals, Dec. 2, 1962 Garo Yepremian, Detroit vs. Minnesota, Nov. 13, 1966 Jim Turner, N.Y. Jets vs. Buffalo, Nov. 3, 1968 Billy Cundiff, Dal. Cowboys vs. N.Y. Giants, Sept. 15, 2003 (ot) Rob Bironas, Tennessee vs. Hou. Texans, Oct. 21, 2007 Jason Sanders, Miami vs. N.Y. Jets, Dec. 8, 2019 Tyler Bass, Buffalo vs. N.Y. Jets, Oct. 25, 2020
- 7 By many players

### Most Field Goals, Career

- 599 Adam Vinatieri, New England, 1996-2005; Indianapolis, 2006-19
- 565 Morten Andersen, New Orleans, 1982-94; Atlanta, 1995-2000; N.Y. Giants, 2001; Kansas City, 2002-03; Minnesota, 2004; Atlanta, 2006-07
- 538 Gary Anderson, Pittsburgh, 1982-94; Philadelphia, 1995-96; San Francisco, 1997; Minnesota, 1998-2002; Tennessee, 2003-04

#### Most Field Goals, Season

- 44 David Akers, San Francisco, 2011
- 40 Neil Rackers, Arizona, 2005
  - Daniel Carlson, Las Vegas, 2021
- Olindo Mare, Miami, 1999 Jeff Wilkins, St.L. Rams, 2003 Robbie Gould, San Francisco, 2017

#### Most Field Goals, Rookie, Season

- 38 Harrison Butker, Kansas City, 2017
  - Ali Haji-Sheikh, N.Y. Giants, 1983 Blair Walsh, Minnesota, 2012
- 34 Richie Cunningham, Dal. Cowboys, 1997

### Most Field Goals, Game

- 8 Rob Bironas, Tennessee vs. Hou. Texans, Oct. 21, 2007 Jim Bakken, St.L. Cardinals vs. Pittsburgh, Sept. 24, 1967 Rich Karlis, Minnesota vs. L.A. Rams, Nov. 5, 1989 (ot) Chris Boniol, Dal. Cowboys vs. Green Bay, Nov. 18, 1996 Billy Cundiff, Dal. Cowboys vs. N.Y. Giants,
  - Sept. 15, 2003 (ot) Shayne Graham, Cincinnati vs. Bal. Ravens, Nov. 11, 2007 Cairo Santos, Kansas City vs. Cincinnati, Oct. 4, 2015





### **SCORING**

### **ALL-TIME RECORDS**

#### Most Field Goals, One Quarter

- 4 Garo Yepremian, Detroit vs. Minnesota, Nov. 13, 1966 (second quarter)
  - Curt Knight, Washington vs. N.Y. Giants, Nov. 15, 1970 (second quarter)
  - Roger Ruzek, Dal. Cowboys vs. N.Y. Giants, Nov. 2, 1987 (fourth quarter)
  - Cary Blanchard, Indianapolis vs. Buffalo, Sept. 21 1997 (second quarter)
  - Sebastian Janikowski, Oak. Raiders vs. Chi. Bears,
  - Oct. 5, 2003 (second quarter)

    Jeff Wilkins, St.L. Rams vs. Bal. Ravens, Nov. 9, 2003 (fourth quarter)
  - Lawrence Tynes, Kansas City vs. New England, Nov. 27, 2005 (second quarter)
    Shayne Graham, Cincinnati vs. Bal. Ravens,
  - Nov. 11, 2007 (fourth quarter)
  - Dan Carpenter, Buffalo vs. Cle. Browns, Nov. 30, 2014 (fourth quarter)
  - Wil Lutz, New Orleans vs. N.Y. Giants, Sept. 30, 2018 (second quarter)
  - Austin Seibert, Cle. Browns vs. Denver, Nov. 3, 2019 (second quarter)

#### 3 By many players

#### Most Consecutive Games Scoring Field Goals

- 38 Matt Stover, Bal. Ravens, 1999-2001
- Wil Lutz, New Orleans, 2016-18
- 34 David Akers, Philadelphia, 2010;
  - San Francisco, 2011-12; Detroit, 2013

#### Most Consecutive Field Goals

- Adam Vinatieri, Indianapolis, 2015-16
- Mike Vanderjagt, Indianapolis, 2002-04
- Daniel Carlson, Las Vegas, 2021-22

#### Longest Field Goal

- 66 Justin Tucker, Bal. Ravens vs. Detroit, Sept. 26, 2021
- Matt Prater, Denver vs. Tennessee, Dec. 8, 2013
- Tom Dempsey, New Orleans vs. Detroit, Nov. 8, 1970 Jason Elam, Denver vs. Jacksonville, Oct. 25, 1998 Sebastian Janikowski, Oak. Raiders vs. Denver, Sept. 12, 2011
  - David Akers, San Francisco vs. Green Bay, Sept. 9, 2012 Graham Gano, Carolina vs. N.Y. Giants, Oct. 7, 2018 Brett Maher, Dal. Cowboys vs. Philadelphia, Oct. 20, 2019

#### Highest Field Goal Pct., Career (100 field goals)

- 90.52 Justin Tucker, Bal. Ravens, 2012-22 (363-401)
- 89.05 Younghoe Koo, L.A. Chargers, 2017; Atlanta, 2019-22 (122-137)
- 88.27 Daniel Carlson, Minnesota, 2018;
- Oakland-Las Vegas, 2018-22 (143-162)

## Highest Field Goal Pct., Season (Qualifiers)

- 100.00 Tony Zendejas, L.A. Rams, 1991 (17-17)

  - Gary Anderson, Minnesota, 1998 (35-35) Jeff Wilkins, St.L. Rams, 2000 (17-17) Mike Vanderjagt, Indianapolis, 2003 (37-37)
  - Mason Crosby, Green Bay, 2020 (16-16) Jason Myers, Seattle, 2020 (24-24)
- 97.44 Justin Tucker, Bal. Ravens, 2016 (38-39) 97.06 Robbie Gould, San Francisco, 2018 (33-34)

#### Josh Lambo, Jacksonville, 2019 (33-34)

- Most Field Goals, No Misses, Game
  - Rob Bironas, Tennessee vs. Hou. Texans, Oct. 21, 2007 Rich Karlis, Minnesota vs. L.A. Rams, Nov. 5, 1989 (ot) Chris Boniol, Dal. Cowboys vs. Green Bay, Nov. 18, 1996 Shayne Graham, Cincinnati vs. Bal. Ravens, Nov. 11, 2007
    - Cairo Santos, Kansas City vs. Cincinnati, Oct. 4, 2015 Greg Zuerlein, L.A. Rams vs. Dal. Cowboys, Oct. 1, 2017 Jason Myers, N.Y. Jets vs. Indianapolis, Oct. 14, 2018
  - 6 By many players

#### Most Field Goals, 50 or More Yards, Career

- 71 Matt Prater, Atlanta, 2007; Denver 2007-13; Detroit, 2014-20; Arizona, 2021-22
- Sebastian Janikowski, Oak. Raiders, 2000-16;
- Seattle, 2018 57 Justin Tucker, Bal. Ravens, 2012-22

- Most Field Goals, 50 or More Yards, Season 11 Daniel Carlson, Las Vegas, 2022
  - 10 Blair Walsh, Minnesota, 2012

  - Justin Tucker, Bal. Ravens, 2016 Brandon McManus, Denver, 2020 Evan McPherson, Cincinnati, 2021 Brett Maher, Dal. Cowboys 2022
    - Chase McLaughlin, Indianapolis, 2022 Justin Tucker, Bal. Ravens 2022

#### Most Field Goals, 50 or More Yards, Game

- Morten Andersen, Atlanta vs. New Orleans, Dec. 10, 1995 Neil Rackers, Arizona vs. Seattle, Oct. 24, 2004 Kris Brown, Hou. Texans vs. Miami, Oct. 7, 2007 Conner Barth, Tampa Bay vs. Miami, Nov. 15, 2009
  - Sebastian Janikowski, Oak. Raiders vs. Hou. Texans, Oct. 9, 2011
  - Josh Scobee, Jacksonville vs. Bal. Ravens, Oct. 24, 2011 Phil Dawson, Cle. Browns vs. Bal. Ravens, Sept. 27, 2012 Blair Walsh, Minnesota vs. St.L. Rams, Dec. 16, 2012 Justin Tucker, Bal. Ravens vs. Cincinnati,
    - Nov. 27, 2016
  - Stephen Gostkowski, Tennessee vs. Minnesota, Sept. 27, 2020
  - Graham Gano, N.Y. Giants vs. Dal. Cowboys, Oct. 11, 2020
- Tyler Bass, Buffalo vs. Arizona, Nov. 15, 2020 Evan McPherson, Cincinnati vs. Las Vegas, Nov. 21, 2021
- Brett Maher, Dal. Cowboys vs. Minnesota, Nov. 20, 2022 By many players. Last time: Jake Elliott, Philadelphia vs. N.Y. Giants, Jan. 8, 2023

#### SAFETIES

#### Most Safeties, Career

- 4 Ted Hendricks, Bal. Colts, 1969-73; Green Bay, 1974; Oak, Raiders, 1975-81; L.A. Raiders, 1982-83 Doug English, Detroit, 1975-79, 1981-85 Jared Allen, Kansas City, 2004-07; Minnesota, 2008-
  - 13; Chi. Bears, 2014; Carolina, 2015
  - Justin Houston, Kansas City, 2011-18; Indianapolis, 2019-20; Bal. Ravens, 2021
- Bill McPeak, Pittsburgh, 1949-57 Charlie Krueger, San Francisco, 1959-73
  - Ernie Stautner, Pittsburgh, 1950-63 Jim Katcavage, N.Y. Giants, 1956-68 Roger Brown, Detroit, 1960-66; L.A. Rams, 1967-69
- Bruce Maher, Detroit, 1960-67; N.Y. Giants, 1968-69
- Ron McDole, St.L. Cardinals, 1961; Hou. Oilers, 1962; Buffalo, 1963-70; Washington, 1971-78 Alan Page, Minnesota, 1967-78; Chi. Bears,
- Lyle Alzado, Denver, 1971-78; Cle. Browns, 1979-81; L.A. Raiders, 1982-85
- Rulon Jones, Denver, 1980-88

1979-81

- Steve McMichael, New England, 1980; Chi. Bears, 1981-93; Green Bay, 1994 Kevin Greene, L.A. Rams, 1985-92; Pittsburgh, 1993-
- 95; Carolina, 1996, 1998-99; San Francisco, 1997 Burt Grossman, S.D. Chargers, 1989-93; Philadelphia, 1994 Eric Swann, Phoenix, 1991-93; Arizona, 1994-99;
- Carolina, 2000 Dan Saleaumua, Detroit, 1987-88; Kansas City, 1989-
- 96; Seattle, 1997-98 Derrick Thomas, Kansas City, 1989-99
- Bryant Young, San Francisco, 1994-2007 Jason Taylor, Miami, 1997-2007; Washington, 2008; Miami, 2009; N.Y. Jets, 2010; Miami, 2011
- 2 By many players



#### Most Safeties, Season

2 Tom Nash, Green Bay, 1932 Willie Wilkin, Washington, 1942 Roger Brown, Detroit, 1962 Ron McDole, Buffalo, 1964 Alan Page, Minnesota, 1971 Fred Dryer, L.A. Rams, 1973 Benny Barnes, Dal. Cowboys, 1973 James Young, Hou. Oilers, 1977 Doug English, Detroit, 1983 Don Blackmon, New England, 1985 Tim Harris, Green Bay, 1988 Brian Jordan, Atlanta, 1991 Burt Grossman, S.D. Chargers, 1992 Rod Stephens, Seattle, 1993 Bryant Young, San Francisco, 1996 Jared Allen, Minnesota, 2008 Jameel McClain, Bal. Ravens, 2008 Junior Galette, New Orleans, 2014 Justin Houston, Indianapolis, 2020

#### Most Safeties, Game

2 Fred Dryer, L.A. Rams vs. Green Bay, Oct. 21, 1973

#### RUSHING

#### Most Seasons Leading League

8 Jim Brown, Cle. Browns, 1957-61, 1963-65

Steve Van Buren, Philadelphia, 1945, 1947-49
O.J. Simpson, Buffalo, 1972-73, 1975-76
Eric Dickerson, L.A. Rams, 1983-84, 1986; Indianapolis, 1988

Emmitt Smith, Dal. Cowboys, 1991-93, 1995 Barry Sanders, Detroit, 1990, 1994, 1996-97 Earl Campbell, Hou. Oilers, 1978-80

Adrian Peterson, Minnesota, 2008, 2012, 2015

Most Consecutive Seasons Leading League

- 5 Jim Brown, Cle. Browns, 1957-61
- Steve Van Buren, Philadelphia, 1947-49 Jim Brown, Cle. Browns, 1963-65 Earl Campbell, Hou. Oilers, 1978-80 Emmitt Smith, Dal. Cowboys, 1991-93
- 2 By many players

#### **ATTEMPTS**

## Most Seasons Leading League

- 6 Jim Brown, Cle. Browns, 1958-59, 1961, 1963-65 4 Steve Van Buren, Philadelphia, 1947-50
- Walter Payton, Chi. Bears, 1976-79
- Cookie Gilchrist, Buffalo, 1963-64; Denver, 1965 Jim Nance, Bos. Patriots, 1966-67, 1969 O.J. Simpson, Buffalo, 1973-75 Eric Dickerson, L.A. Rams, 1983, 1986; Indianapolis, 1988 Emmitt Smith, Dal. Cowboys, 1991, 1994-95 Derrick Henry, Tennessee, 2019-20, 2022

#### Most Consecutive Seasons Leading League

- Walter Payton, Chi. Bears, 1976-79

  Jim Brown, Cle. Browns, 1963-64; Denver, 1965 O.J. Simpson, Buffalo, 1973-75
- 2 By many players

#### Most Attempts, Career

- 4,409 Emmitt Smith, Dal. Cowboys, 1990-2002; Arizona, 2003-04
- 3,838 Walter Payton, Chi. Bears, 1975-87
- 3,735 Frank Goré, San Francisco, 2005-14; Indianapolis, 2015-17; Miami, 2018; Buffalo, 2019; N.Y. Jets, 2020

### Most Attempts, Season

- 416 Larry Johnson, Kansas City, 2006 410 Jamal Anderson, Atlanta, 1998
- 407 James Wilder, Tampa Bay, 1984

#### **SCORING-RUSHING**

#### Most Attempts, Rookie, Season

390 Eric Dickerson, L.A. Rams, 1983

378 George Rogers, New Orleans, 1981 369 Edgerrin James, Indianapolis, 1999

#### Most Attempts, Game

- 45 Jamie Morris, Washington vs. Cincinnati, Dec. 17, 1988 (ot)
- 43 Butch Woolfolk, N.Y. Giants vs. Philadelphia, Nov. 20, 1983

James Wilder, Tampa Bay vs. Green Bay, Sept. 30, 1984 (ot)

Rudi Johnson, Cincinnati vs. Hou. Texans, Nov. 9, 2003

42 James Wilder, Tampa Bay vs. Pittsburgh, Oct. 30, 1983

Terrell Davis, Denver vs. Buffalo, Oct. 26, 1997 (ot) Ricky Williams, Miami vs. Buffalo, Sept. 21, 2003

#### YARDS GAINED

#### Most Yards Gained, Career

18,355 Emmitt Smith, Dal. Cowboys, 1990-2002; Arizona, 2003-04
16,726 Walter Payton, Chi. Bears, 1975-87

16,000 Frank Gore, San Francisco, 2005-14; Indianapolis 2015-17; Miami, 2018; Buffalo, 2019; N.Y. Jets, 2020

#### Most Seasons, 1,000 or More Yards Rushing

- 11 Emmitt Smith, Dal. Cowboys, 1991-2001
- Walter Payton, Chi. Bears, 1976-81, 1983-86 Barry Sanders, Detroit, 1989-98 Curtis Martin, New England, 1995-97; N.Y. Jets, 1998-2004
- Frank Gore, San Francisco, 2006-09, 2011-14; Indianapolis, 2016

## Most Consecutive Seasons, 1,000 or More Yards Rushing 11 Emmitt Smith, Dal. Cowboys, 1991-2001 10 Barry Sanders, Detroit, 1989-98

- Curtis Martin, New England, 1995-97; N.Y. Jets, 1998-2004
- Thurman Thomas, Buffalo, 1989-96 LaDainian Tomlinson, S.D. Chargers, 2001-08 Steven Jackson, St.L. Rams, 2005-12

#### Most Yards Gained, Season

- 2,105 Eric Dickerson, L.A. Rams, 1984
- 2,097 Adrian Peterson, Minnesota, 2012
- 2,066 Jamal Lewis, Bal. Ravens, 2003

## Most Yards Gained, Rookie, Season

- 1,808 Eric Dickerson, L.A. Rams, 1983
- 1,674 George Rogers, New Orleans, 1981 1,631 Ezekiel Elliott, Dal. Cowboys, 2016

#### Most Yards Gained, Game

- 296 Adrian Peterson, Minnesota vs. S.D. Chargers, Nov. 4, 2007
- Jamal Lewis, Bal. Ravens vs. Cle. Browns, Sept. 14, 2003
- 286 Jerome Harrison, Cle. Browns vs. Kansas City, Dec. 20, 2009

#### Most Games, 200 or More Yards Rushing, Career

- 6 O.J. Simpson, Buffalo, 1969-77; San Francisco, 1978-79 Adrian Peterson, Minnesota, 2007-16; New Orleans, 2017; Arizona, 2017; Washington, 2018-19; Detroit, 2020; Tennessee, 2021; Seattle, 2021
  - Derrick Henry, Tennessee, 2016-22
- Tiki Barber, N.Y. Giants, 1997-2006
- Jim Brown, Cle. Browns, 1957-65
  - Earl Campbell, Hou. Oilers, 1978-84; New Orleans, 1984-85

Barry Sanders, Detroit, 1989-98 LaDainian Tomlinson, S.D. Chargers, 2001-09;

## N.Y. Jets, 2010-11

#### Most Games, 200 or More Yards Rushing, Season

- Earl Campbell, Hou. Oilers, 1980 O.J. Simpson, Buffalo, 1973 Tiki Barber, N.Y. Giants, 2005 Jay Ajayi, Miami, 2016
  - Derrick Henry, Tennessee, 2020





### **RUSHING-PASSING**

## **ALL-TIME RECORDS**

Jim Brown, Cle. Browns, 1963 O.J. Simpson, Buffalo, 1976 Walter Payton, Chi. Bears, 1977 Eric Dickerson, L.A. Rams, 1984 Greg Bell, L.A. Rams, 1989 Terrell Davis, Denver, 1997 Barry Sanders, Detroit, 1997 Corey Dillon, Cincinnati, 2000
Marshall Faulk, St.L. Rams, 2000
LaDainian Tomlinson, S.D. Chargers, 2002
Ricky Williams, Miami, 2002
Jamal Lewis, Bal. Ravens, 2003
LaDainian Tomlinson, S.D. Charges, 2003 Larry Johnson, Kansas City, 2005

LaDainian Tomlinson, S.D. Chargers, 2003

Willie Parker, Pittsburgh, 2006 Adrian Peterson, Minnesota, 2007

Michael Turner, Atlanta, 2008
Jamaal Charles, Kansas City, 2012
Adrian Peterson, Minnesota, 2012

Most Consecutive Games, 200 or More Yards Rushing

2 O.J. Simpson, Buffalo, 1973, 1976 Earl Campbell, Hou. Oilers, 1980 Ricky Williams, Miami, 2002 Jay Ajayi, Miami, 2016 Most Games, 100 or more Yards Rushing, Career

78 Emmitt Smith, Dal. Cowboys, 1990-2002; Arizona, 2003-04
 77 Walter Payton, Chi. Bears, 1975-87
 76 Barry Sanders, Detroit, 1989-98

Most Games, 100 or More Yards Rushing, Season 14 Barry Sanders, Detroit, 1997 12 Eric Dickerson, L.A. Rams, 1984 Barry Foster, Pittsburgh, 1992 Jamal Anderson, Atlanta, 1998 Jamal Lewis, Bal. Ravens, 2003 Chris Johnson, Tennessee, 2009 DeMarco Murray, Dal. Cowboys, 2014

11 O.J. Simpson, Buffalo, 1973 Earl Campbell, Hou. Oilers, 1979 Marcus Allen, L.A. Raiders, 1985 Eric Dickerson, L.A. Rams, 1986 Emmitt Smith, Dal. Cowboys, 1995 Terrell Davis, Denver, 1998 Shaun Alexander, Seattle, 2005 Larry Johnson, Kansas City, 2006

Most Consecutive Games, 100 or More Yards Rushing

14 Barry Sanders, Detroit, 1997 12 Chris Johnson, Tennessee, 2009-10 11 Marcus Allen, L.A. Raiders, 1985-86

Longest Run from Scrimmage

Tony Dorsett, Dal. Cowboys vs. Minnesota, Jan. 3, 1983 (TD) Derrick Henry, Tennessee vs. Jacksonville, Dec. 6, 2018 (TD)

98 Ahman Green, Green Bay vs. Denver, Dec. 28, 2003 (TD) Ronald Jones, Tampa Bay vs. Carolina, Nov. 15, 2020 (TD)

97 Andy Uram, Green Bay vs. Chi. Cardinals, Oct. 8, 1939 (TD)

Bob Gage, Pittsburgh vs. Chi. Bears, Dec. 4, 1949 (TD) Lamar Miller, Miami vs. N.Y. Jets, Dec. 28, 2014 (TD) Lamar Miller, Hou, Texans vs. Tennessee. Nov. 26, 2018 (TD)

#### **AVERAGE GAIN**

Highest Average Gain, Career (750 attempts)

7.00 Michael Vick, Atlanta, 2001-06; Philadelphia, 2009-2013; N.Y. Jets, 2014; Pittsburgh, 2015 (873-6,109)

6.36 Randall Cunningham, Philadelphia, 1985-95; Minnesota, 1997-99; Dal. Cowboys, 2000; Bal. Ravens, 2001 (775-4,928)

5.51 Russell Wilson, Seattle, 2012-21; Denver, 2022 (901-4,966)

Highest Average Gain, Season (Qualifiers) 8.45 Michael Vick, Atlanta, 2006 (123-1,039)

8.44 Beattie Feathers, Chi. Bears, 1934 (119-1,004)

7.98 Randall Cunningham, Philadelphia, 1990 (118-942)

Highest Average Gain, Game (10 attempts)

17.30 Michael Vick, Atlanta vs. Minnesota, Dec. 1, 2002 (10-173)

17.09 Marion Motley, Cle. Browns vs. Pittsburgh, Oct. 29, 1950 (11-188)
 16.70 Billy Grimes, Green Bay vs. N.Y. Yanks, Oct. 8, 1950

#### **TOUCHDOWNS**

Most Seasons Leading League

5 Jim Brown, Cle. Browns, 1957-59, 1963, 1965

Steve Van Buren, Philadelphia, 1945, 1947-49 Cookie Gilchrist, Buffalo, 1962-64; Denver, 1965

Cooke Gilchist, Bullaid, 1902-04; Deliver, 1965 Dutch Clark, Detroit, 1934, 1936-37 Abner Haynes, Dal. Texans, 1960-62 Leroy Kelly, Cle. Browns, 1966-68 Emmitt Smith, Dal. Cowboys, 1992, 1994-95 LaDainian Tomlinson, S.D. Chargers, 2004, 2006-07

Most Consecutive Seasons Leading League 4 Cookie Gilchrist, Buffalo, 1962-64; Denver, 1965

Steve Van Buren, Philadelphia, 1947-49 Jim Brown, Cle. Browns, 1957-59 Abner Haynes, Dal. Texans, 1960-62 Leroy Kelly, Cle. Browns, 1966-68

Most Touchdowns, Career

164 Emmitt Smith, Dal. Cowboys, 1990-2002; Arizona, 2003-04

145 LaDainian Tomlinson, S.D. Chargers, 2001-09;

N.Y. Jets, 2010-11 123 Marcus Allen, L.A. Raiders, 1982-92; Kansas City, 1993-97

Most Rushing Touchdowns, Season

28 LaDainian Tomlinson, S.D. Chargers, 2006 27 Priest Holmes, Kansas City, 2003 Shaun Alexander, Seattle, 2005 25 Emmitt Smith, Dal. Cowboys, 1995

Most Touchdowns, Rookie, Season

18 Eric Dickerson, L.A. Rams, 1983

Ickey Woods, Cincinnati, 1988 Mike Anderson, Denver, 2000 Clinton Portis, Denver, 2002

Ezekiel Elliott, Dal. Cowboys, 2016

Gale Sayers, Chi. Bears, 1965 Barry Sanders, Detroit, 1989 Curtis Martin, New England, 1995 Fred Taylor, Jacksonville, 1998 Cam Newton, Carolina, 2011

Most Touchdowns, Game
6 Ernie Nevers, Chi. Cardinals vs. Chi. Bears, Nov. 28, 1929

Alvin Kamara, New Orleans vs. Minnesota, Dec. 25, 2020

Jimmy Conzelman, Rhode Island vs. Evansville, Óct. 15, 1922

Jim Brown, Cle. Browns vs. Bal. Colts, Nov. 1, 1959 Cookie Gilchrist, Buffalo vs. N.Y. Jets, Dec. 8, 1963 James Stewart, Jacksonville vs. Philadelphia, Oct. 12, 1997

Clinton Portis, Denver vs. Kansas City, Dec. 7, 2003

4 By many players

Most Consecutive Games Rushing for Touchdowns

18 LaDainian Tomlinson, S.D. Chargers, 2004-05

John Riggins, Washington, 1982-83

George Rogers, Washington, 1985-86 Lenny Moore, Bal. Colts, 1963-64 Emmitt Smith, Dal. Cowboys, 1994-95 Emmitt Smith, Dal. Cowboys, 1995 Priest Holmes, Kansas City, 2002 Jonathan Taylor, Indianapólis, 2021

#### **PASSING**

Most Seasons Leading League (Passer Rating)

6 Sammy Baugh, Washington, 1937, 1940, 1943, 1945, 1947, 1949

Steve Young San Francisco, 1991-94, 1996-97

4 Len Dawson, Dal. Texans; 1962; Kansas City, 1964, 1966, 1968

### **PASSING**

Roger Staubach, Dal. Cowboys, 1971, 1973, 1978-79 Ken Anderson, Cincinnati, 1974-75, 1981-82 Aaron Rodgers, Green Bay, 2011-12, 2020-21

Arnie Herber, Green Bay, 1932, 1934, 1936 Norm Van Brocklin, L.A. Rams, 1950, 1952, 1954 Bart Starr, Green Bay, 1962, 1964, 1966 Peyton Manning, Indianapolis, 2004-06

## Most Consecutive Seasons Leading League (Passer Rating) 4 Steve Young, San Francisco, 1991-94 3 Peyton Manning, Indianapolis, 2004-06

- Cecil Isbell, Green Bay, 1941-42 Milt Plum, Cle. Browns, 1960-61 Ken Anderson, Cincinnati, 1974-75, 1981-82 Roger Staubach, Dal. Cowboys, 1978-79 Steve Young, San Francisco, 1996-97 Aaron Rodgers, Green Bay, 2011-12 Aaron Rodgers, Green Bay, 2020-21

#### PASSER RATING

- Highest Passer Rating, Career (1,500 attempts)
  105.7 Patrick Mahomes, Kansas City, 2017-22
  103.6 Aaron Rodgers, Green Bay, 2005-22
  102.3 Deshaun Watson, Hou. Texans, 2017-20; Cle. Browns, 2022

### Highest Passer Rating, Season (Qualifiers)

# 122.5 Aaron Rodgers, Green Bay, 2011 121.5 Aaron Rodgers, Green Bay, 2020 121.1 Peyton Manning, Indianapolis, 2004 Highest Passer Rating, Rookie, Season (Qualifiers) 104.9 Dak Prescott, Dal. Cowboys, 2016

- 102.4 Robert Griffin III, Washington, 2012
- 100.0 Russell Wilson, Seattle, 2012

#### **ATTEMPTS**

- Most Seasons Leading League
  5 Dan Marino, Miami, 1984, 1986, 1988, 1992, 1997
  - Sammy Baugh, Washington, 1937, 1943, 1947-48 Johnny Unitas, Bal. Colts, 1957, 1959-61 George Blanda, Chi. Bears, 1953; Hou. Oilers,1963-65 Drew Brees, New Orleans, 2007-08, 2014, 2016 Arnie Herber, Green Bay, 1932, 1934, 1936 Sonny Jurgensen, Washington, 1966-67, 1969
  - Drew Bledsoe, New England, 1994-96 Brett Favre, Green Bay, 1999, 2005-06 Peyton Manning, Indianapolis, 1998, 2010; Denver, 2013

Tom Brady, New England, 2017; Tampa Bay, 2021-22

#### Most Consecutive Seasons Leading League

- 3 Johnny Unitas, Bal. Colts, 1959-61 George Blanda, Hou. Oilers, 1963-65 Drew Bledsoe, New England, 1994-96

## 2 By many players Most Passes Attempted, Career

- 12,050 Tom Brady, New England, 2000-19; Tampa Bay, 2020-22 10,551 Drew Brees, S.D. Chargers, 2001-05;
- New Orleans, 2006-20
- 10,169 Brett Favre, Atlanta, 1991; Green Bay, 1992-2007;
   N.Y. Jets, 2008; Minnesota, 2009-10

#### Most Passes Attempted, Season

- 733 Tom Brady, Tampa Bay, 2022
- 727 Matthew Stafford, Detroit, 2012
- 719 Tom Brady, Tampa Bay, 2021

#### Most Passes Attempted, Rookie, Season

- 627 Andrew Luck, Indianapolis, 2012 607 Carson Wentz, Philadelphia, 2016
- 602 Trevor Lawrence, Jacksonville, 2021

#### Most Passes Attempted, Game

- 70 Drew Bledsoe, New England vs. Minnesota, Nov. 13, 1994 (ot)
- Vinny Testaverde, N.Y. Jets vs. Bal. Ravens, Dec. 24, 2000
- George Blanda, Hou. Oilers vs. Buffalo, Nov. 1, 1964 Jon Kitna, Cincinnati vs. Pittsburgh, Dec. 30, 2001 (ot) Jared Goff, L.A. Rams vs. Tampa Bay, Sept. 29, 2019 Patrick Mahomes, Kansas City vs. Tennessee, Nov. 6, 2022 (ot)

#### COMPLETIONS

#### Most Seasons Leading League

- 6 Dan Marino, Miami, 1984-86, 1988, 1992, 1997 Drew Brees, New Orleans, 2007-08, 2011, 2014, 2016-17
- 5 Sammy Baugh, Washington, 1937, 1943, 1945, 1947-48
- George Blanda, Chi. Bears, 1953; Hou. Oilers, 1963-65 Sonny Jurgensen, Philadelphia, 1961; Washington, 1966-67, 1969
  - Peyton Manning, Indianapolis, 2000, 2003, 2010; Denver, 2013

#### Most Consecutive Seasons Leading League

- 3 George Blanda, Hou. Oilers, 1963-65 Dan Marino, Miami, 1984-86

## 2 By many players Most Passes Completed, Career

- 7,753 Tom Brady, New England, 2000-19; Tampa Bay, 2020-22 7,142 Drew Brees, S.D. Chargers, 2001-05;
- New Orleans, 2006-20
- 6,300 Brett Favre, Atlanta, 1991; Green Bay, 1992-2007; N.Y. Jets, 2008, Minnesota, 2009-10 Most Passes Completed, Season

- 490 Tom Brady, Tampa Bay, 2022
  485 Tom Brady, Tampa Bay, 2021
  477 Justin Herbert, L.A. Chargers, 2022

## Most Passes Completed, Rookie, Season 396 Justin Herbert, L.A. Chargers, 2020

- Carson Wentz, Philadelphia, 2016
- 359 Trevor Lawrence, Jacksonville, 2021

#### Most Passes Completed, Game

- 45 Drew Bledsoe, New England vs. Minnesota, Nov. 13, 1994 (ot) Jared Goff, L.A. Rams vs. Tampa Bay, Sept. 29, 2019
- 44 Ben Roethlisberger, Plttsburgh vs. Bal. Ravens, Dec. 10, 2017
- Rich Gannon, Oak. Raiders vs. Pittsburgh, Sept. 15, 2002 Matt Schaub, Hou. Texans vs. Jacksonville, Nov. 18, 2012 (ot) Philip Rivers, S.D. Chargers vs. Green Bay, Oct. 18, 2015
  - Patrick Mahomes, Kansas City vs. Tennessee, Nov. 6, 2022 (ot)

#### Most Consecutive Passes Completed

- 25 Ryan Tannehill, Miami vs. Tennessee (7), Oct. 18, 2015; vs. Hou. Texans (18), Oct. 25, 2015 Marcus Mariota, Tennessee vs. Indianapolis, Nov. 18, 2018 (6); vs. Hou. Texans,
  - Nov. 26, 2018 (19)
  - Philip Rivers, L.A. Chargers vs. Arizona, Nov. 25, 2018 Nick Foles, Philadelphia vs. Washington, Dec. 30, 2018
- 24 Donovan McNabb, Philadelphia vs. Washington, Dec. 30, 201-24 Donovan McNabb, Philadelphia vs. N.Y. Giants (10), Nov. 28, 2004; vs. Green Bay (14), Dec. 5, 2004 Matthew Stafford, L.A. Rams vs. Bal. Ravens (15), Jan. 2, 2022; vs. San Francisco (9), Jan. 9, 2022
- 23 Peyton Manning, Indianapolis vs. Detroit (6), Dec. 14, 2008; vs. Jacksonville (17), Dec. 18, 2008
  - Drew Brees, New Orleans vs. Indianapolis (22) Dec. 16, 2019; vs. Tennessee (1), Dec. 22, 2019

#### **COMPLETION PERCENTAGE**

- Most Seasons Leading League 8 Len Dawson, Dal. Texans, 1962; Kansas City, 1964-69, 1975
  - Sammy Baugh, Washington, 1940, 1942-43, 1945, 1947-49
  - Drew Brees, New Orleans, 2009-11, 2017-19



### **PASSING**

### **ALL-TIME RECORDS**

#### Most Consecutive Seasons Leading League

- 6 Len Dawson, Kansas City, 1964-69
- Steve Young, San Francisco, 1994-97
- Sammy Baugh, Washington, 1947-49
- Otto Graham, Cle. Browns, 1953-55 Milt Plum, Cle. Browns, 1959-61
- Kurt Warner, St.L. Rams, 1999-2001 Drew Brees, New Orleans, 2009-11 Drew Brees, New Orleans, 2017-19

## Highest Completion Percentage, Career (1,500 attempts) 68.24 Joe Burrow, Cincinnati, 2020-22 (1,530-1,044) 67.69 Drew Brees, S.D. Chargers, 2001-05;

- - New Orleans, 2006-20 (10,551-7,142)
- Jimmy Garoppolo, New England, 2014-16; San Francisco, 2017-22 (1,726-1,167)

# Highest Completion Percentage, Season (Qualifiers) 74.44 Drew Brees, New Orleans, 2018 (489-364) 74.34 Drew Brees, New Orleans, 2019 (378-281) 72.01 Drew Brees, New Orleans, 2017 (536-386)

- Highest Completion Percentage, Rookie, Season (Qualifiers) 67.76 Dak Prescott, Dal. Cowboys, 2016 (459-311)

## 67.56 Mac Jones, New England, 2021 (521-352) 66.75 Davis Mills, Hou. Texans, 2021 (394-263) Highest Completion Percentage, Game (20 attempts)

- 96.67 Drew Brees, New Orleans vs. Indianapolis,
- Dec. 16, 2019 (30-29) 96.55 Philip Rivers, L.A. Chargers vs. Arizona, Nov. 25, 2018 (29-28)
- 95.65 Marcus Mariota, Tennessee vs. Hou. Texans, Nov. 26, 2018 (23-22)

#### YARDS GAINED

- Most Seasons Leading League 7 Drew Brees, New Orleans, 2006, 2008, 2011-12, 2014-16
  - Sonny Jurgensen, Philadelphia, 1961-62;
     Washington, 1966-67, 1969
    - Dan Marino, Miami, 1984-86, 1988, 1992
  - Sammy Baugh, Washington, 1937, 1940, 1947-48 Johnny Unitas, Bal. Colts, 1957, 1959-60, 1963
    - Dan Fouts, S.D. Chargers, 1979-82 Tom Brady, New England, 2005, 2007, 2017; Tampa Bay, 2021

#### Most Consecutive Seasons Leading League

- Dan Fouts, S.D. Chargers, 1979-82
- Dan Marino, Miami, 1984-86
- Drew Brees, New Orleans, 2014-16
- 2 By many players

### Most Yards Gained, Career

- 89,214 Tom Brady, New England, 2000-19; Tampa Bay, 2020-22 80,358 Drew Brees, S.D. Chargers, 2001-05;
- - New Orleans, 2006-20
- 71,940 Peyton Manning, Indianapolis, 1998-2010; Denver, 2012-15

#### Most Seasons, 3,000 or More Yards Passing

- 20 Tom Brady, New England, 2002-07, 2009-19; Tampa Bay, 2020-22
- 18 Brett Favre, Green Bay, 1992-2007; N.Y. Jets, 2008; Minnesota, 2009
- 16 Peyton Manning, Indianapolis, 1998-2010;
  - Denver, 2012-14

    Drew Brees, S.D. Chargers, 2002, 2004-05; New Orleans, 2006-18

#### Most Yards Gained, Season

- 5,477 Peyton Manning, Denver, 2013

## 5,476 Drew Brees, New Orleans, 2011 5,316 Tom Brady, Tampa Bay, 2021 Most Yards Gained, Rookie, Season

- 4,374 Andrew Luck, Indianapolis, 2012
- 4,336 Justin Herbert, L.A. Chargers, 2020
- 4,051 Cam Newton, Carolina, 2011

#### Most Yards Gained, Game

- 554 Norm Van Brocklin, L.A. Rams vs. N.Y. Yanks,
  - Sept. 28, 1951
- Warren Moon, Hou. Oilers vs. Kansas City,
  - Dec. 16, 1990

## Matt Schaub, Hou. Texans vs. Jacksonville, Nov. 18, 2012 (ot)

#### 525 Joe Burrow, Cincinnati vs. Bal. Ravens, Dec. 26, 2021

## Most Games, 400 or More Yards Passing, Career 16 Drew Brees, S.D. Chargers, 2001-05; New Orleans, 2006-20

- 14 Peyton Manning, Indianapolis, 1998-2010 Denver, 2012-15
- Tom Brady, New England, 2000-19; Tampa Bay, 2020-22 13 Dan Marino, Miami, 1983-99

#### Most Games, 400 or More Yards Passing, Season

- 4 Dan Marino, Miami, 1984 Peyton Manning, Denver, 2013 Ryan Fitzpatrick, Tampa Bay, 2018
- Dan Marino, Miami, 1986

- Dali Wallin, Wilding, N.Y. Giants, 2011
  Tony Romo, Dal. Cowboys, 2012
  Philip Rivers, S.D. Chargers, 2013
  Aaron Rodgers, Green Bay, 2018
  Dak Prescott, Dal. Cowboys, 2019
- Jameis Winston, Tampa Bay, 2019
- Dak Prescott, Dal. Cowboys, 2020
- Tom Brady, Tampa Bay, 2021 Joe Burrow, Cincinnati, 2021
- 2 By many players

## Most Consecutive Games, 400 or More Yards Passing 3 Ryan Fitzpatrick, Tampa Bay, 2018

- Dak Prescott, Dal. Cowboys, 2020
- 2 Dan Fouts, S.D. Chargers, 1982
- Dan Marino, Miami, 1984 Phil Simms, N.Y. Giants, 1985
- Billy Volek, Tennessee, 2004
- Matt Cassel, New England, 2008
- Tom Brady, New England, 2011
- Cam Newton, Carolina, 2011 Philip Rivers, S.D. Chargers, 2013
- Aaron Rodgers, Green Bay, 2018
- Jameis Winston, Tampa Bay, 2019 Joe Burrow, Cincinnati, 2021
- Patrick Mahomes, Kansas City, 2022
- Kirk Cousins, Minnesota, 2022

## Most Games, 300 or More Yards Passing, Career 123 Drew Brees, S.D. Chargers, 2001-05; New Orleans, 2006-20

- 113 Tom Brady, New England, 2000-19; Tampa Bay, 2020-22
- 93 Peyton Manning, Indianapolis, 1998-2010; Denver, 2012-15

#### Most Games, 300 or More Yards Passing, Season

- Drew Brees, New Orleans, 2011 Peyton Manning, Denver, 2013
- Tom Brady, New England, 2011 Drew Brees, New Orleans, 2013
  - Matt Ryan, Atlanta, 2019

## Jameis Winston, Tampa Bay, 2019 Most Consecutive Games, 300 or More Yards Passing 9 Drew Brees, New Orleans, 2011-12

- Drew Brees, New Orleans, 2012-13
- Andrew Luck, Indianapolis, 2014
- Patrick Mahomes, Kansas City, 2018
- Peyton Manning, Denver, 2012-13 Matt Ryan, Atlanta, 2018-19

## Longest Pass Completion (All TDs except as noted)

- 99 Frank Filchock (to Farkas), Washington vs. Pittsburgh, Oct. 15, 1939

  - George Izo (to Mitchell), Washington vs. Cle. Browns, Sept. 15, 1963 Karl Sweetan (to Studstill), Detroit vs. Bal. Colts,
  - Oct. 16, 1966
  - Sonny Jurgensen (to Allen), Washington vs. Chi. Bears, Sept. 15, 1968

  - Jim Plunkett (to Branch), L.A. Raiders vs. Washington, Oct. 2, 1983 Ron Jaworski (to Quick), Philadelphia vs. Atlanta, Nov. 10, 1985
  - Stan Humphries (to Martin), S.D. Chargers vs. Seattle, Sept. 18, 1994



### **PASSING**

Brett Favre (to Brooks), Green Bay vs. Chi. Bears, Sept. 11, 1995

Trent Green (to Boerigter), Kansas City vs. S.D. Chargers, Dec. 22, 2002

Jeff Garcia (to Davis), Cle. Browns vs. Cincinnati, Oct. 17, 2004

Gus Frerotte (to Berrian), Minnesota vs. Chi. Bears, Nov. 30, 2008

Tom Brady (to Welker), New England vs. Miami, Sept. 12, 2011

Eli Manning (to Cruz), N.Y. Giants vs. N.Y. Jets, Dec. 24, 2011

98 Doug Russell (to Tinsley), Chi. Cardinals vs. Cle. Rams, Nov. 27, 1938

Ogden Compton (to Lane), Chi. Cardinals vs. Green Bay, Nov. 13, 1955

Bill Wade (to Farrington), Chi. Bears vs. Detroit, Oct. 8, 1961

Jacky Lee (to Dewveall), Hou. Oilers vs. S.D. Chargers, Nov. 25, 1962

Earl Morrall (to Jones), N.Y. Giants vs. Pittsburgh, Sept. 11, 1966

Jim Hart (to Rashad), St.L. Cardinals vs. L.A. Rams, Dec. 10, 1972 (no TD)

Bobby Hebert (to Haynes), Atlanta vs. New Orleans, Sept. 12, 1993

Charlie Batch (to Morton), Detroit vs. Chi. Bears, Oct. 4, 1998

Ryan Fitzpatrick (to Owens), Buffalo vs. Jacksonville, Nov. 22, 2009

Drew Brees (to Cooks), New Orleans vs. Oak. Raiders, Sept. 11, 2016

Josh Allen (to Davis), Buffalo vs. Pittsburgh, Oct. 9, 2022

97 Pat Coffee (to Tinsley), Chi. Cardinals vs. Chi. Bears, Dec. 5, 1937

Bobby Layne (to Box), Detroit vs. Green Bay, Nov. 26, 1953

George Shaw (to Tarr), Denver vs. Bos. Patriots, Šept. 21, 1962

Bernie Kosar (to Slaughter), Cle. Browns vs. Chi. Bears, Oct. 23, 1989

Steve Young (to Taylor), San Francisco vs. Atlanta, Nov. 3, 1991

Ben Roethlisberger (to Smith-Schuster), Pittsburgh vs. Detroit, Oct. 29, 2017

Ben Roethlisberger (to Smith-Schuster), Pittsburgh vs. Denver, Nov. 25, 2018

#### **AVERAGE GAIN**

Most Seasons Leading League

Sid Luckman, Chi. Bears, 1939-43, 1946-47 Steve Young, San Francisco, 1991-94, 1997 Arnie Herber, Green Bay, 1932, 1934, 1936

Norm Van Brocklin, L.A. Rams, 1950, 1952, 1954 Len Dawson, Dal. Texans, 1962; Kansas City, 1966, 1968 Bart Starr, Green Bay, 1966-68

Kurt Warner, St.L. Rams, 1999-2001 Philip Rivers, S.D. Chargers, 2008-10

### Most Consecutive Seasons Leading League

Sid Luckman, Chi. Bears, 1939-43

Steve Young, San Francisco, 1991-94 Bart Starr, Green Bay, 1966-68

Kurt Warner, St.L. Rams, 1999-2001 Philip Rivers, S.D. Chargers, 2008-10 Highest Average Gain, Career (1,500 Attempts)

8.63 Otto Graham, Cle. Browns, 1950-55 (1,565-13,499)

8.42 Sid Luckman, Chi. Bears, 1939-50 (1,744-14,686)

8.28 Jimmy Garoppolo, New England, 2014-16;
San Francisco, 2017-22 (1,726-14,289)

Highest Average Gain, Season (Qualifiers)

11.17 Tommy O'Connell, Cle. Browns, 1957 (110-1,229)

10.86 Sid Luckman, Chi. Bears, 1943 (202-2,194)

10.55 Otto Graham, Cle. Browns, 1953 (258-2,722)

Highest Average Gain, Rookie, Season (Qualifiers)

9.411 Greg Cook, Cincinnati, 1969 (197-1,854)

9.409 Bob Waterfield, Cle. Rams, 1945 (171-1,609) 8.885 Ben Roethlisberger, Pittsburgh, 2004 (295-2,621)

Highest Average Gain, Game (20 attempts)

18.58 Sammy Baugh, Washington vs. Bos. Yanks, Oct. 31, 1948 (24-446)

18.50 Johnny Unitas, Bal. Colts vs. Atlanta, Nov. 12, 1967 (20-370) 17.71 Joe Namath, N.Y. Jets vs. Bal. Colts,

Sept. 24, 1972 (28-496)

#### **TOUCHDOWNS**

Most Seasons Leading League
5 Tom Brady, New England, 2002, 2007, 2010, 2015; Tampa Bay, 2021

Johnny Unitas, Bal. Colts, 1957-60 Len Dawson, Dal. Texans, 1962; Kansas City,

1963, 1965-66

Steve Young, San Francisco, 1992-94, 1998 Brett Favre, Green Bay, 1995-97, 2003 Drew Brees, New Orleans, 2008-09, 2011-12 Peyton Manning, Indianapolis, 2000, 2004, 2006; Denver, 2013

Arnie Herber, Green Bay, 1932, 1934, 1936 Sid Luckman, Chi. Bears, 1943, 1945-46 Y.A. Tittle, San Francisco, 1955; N.Y. Giants, 1962-63 Dan Marino, Miami, 1984-86

Most Consecutive Seasons Leading League
4 Johnny Unitas, Bal. Colts, 1957-60

Dan Marino, Miami, 1984-86 Steve Young, San Francisco, 1992-94 Brett Favre, Green Bay, 1995-97

By many players

Most Touchdown Passes, Career

649 Tom Brady, New England, 2000-19; Tampa Bay, 2020-22

571 Drew Brees, S.D. Chargers, 2001-05; New Orleans, 2006-20

Peyton Manning, Indianapolis, 1998-2010; Denver, 2012-15

Most Touchdown Passes, Season 55 Peyton Manning, Denver, 2013

Tom Brady, New England, 2007 Patrick Mahomes, Kansas City, 2018

49 Peyton Manning, Indianapolis, 2004

Most Touchdown Passes, Rookie, Season 31 Justin Herbert, L.A. Chargers, 2020 27 Baker Mayfield, Cle. Browns, 2018

Peyton Manning, Indianapolis, 1998

Russell Wilson, Seattle, 2012

Most Touchdown Passes, Game

Sid Luckman, Chi. Bears vs. N.Y. Giants, Nov. 14, 1943 Adrian Burk, Philadelphia vs. Washington, Oct. 17, 1954 George Blanda, Hou. Oilers vs. N.Y. Titans, Ñov. 19, 1961

Y.A. Tittle, N.Y. Giants vs. Washington, Oct. 28, 1962 Joe Kapp, Minnesota vs. Bal. Colts, Sept. 28, 1969 Peyton Manning, Denver vs. Bal. Ravens, Sept. 5, 2013

Nick Foles, Philadelphia vs. Oak. Raiders, Nov. 3, 2013 Drew Brees, New Orleans vs. N.Y. Giants, Nov. 1, 2015

By many players. Last time: Tua Tagovailoa, Miami vs. Bal. Ravens, Sept. 18, 2022

Most Games, Four or More Touchdown Passes, Career

39 Tom Brady, New England 2000-19; Tampa Bay, 2020-22 37 Drew Brees, S.D. Chargers, 2001-05; New Orleans, 2006-20

35 Peyton Manning, Indianapolis, 1998-2010;

Denver, 2012-15 Most Games, Four or More Touchdown Passes, Season

Peyton Manning, Denver, 2013 Patrick Mahomes, Kansas City, 2018

Aaron Rodgers, Green Bay, 2020 Dan Marino, Miami, 1984

Peyton Manning, Indianapolis, 2004 Tom Brady, Tampa Bay, 2021



### **PASSING-RECEIVING**

#### Most Consecutive Games, Four or More Touchdown Passes

- 5 Peyton Manning, Indianapolis, 2004

- Dan Marino, Miami, 1984
  Tom Brady, Tampa Bay, 2021
  Drew Brees, New Orleans, 2011
  Patrick Mahomes, Kansas City, 2018 Russell Wilson, Seattle, 2020

#### Most Consecutive Games, Touchdown Passes

- 54 Drew Brees, New Orleans, 2009-12 52 Tom Brady, New England, 2010-13
- Peyton Manning, Indianapolis-Denver, 2010-14

#### HAD INTERCEPTED

#### Most Consecutive Passes Attempted, None Intercepted

- Aaron Rodgers, Green Bay, 2018
- 399 Tom Brady, Tampa Bay, 2022 358 Tom Brady, New England, 2010-11

- Most Passes Had Intercepted, Career 336 Brett Favre, Atlanta, 1991; Green Bay, 1992-2007; N.Y. Jets, 2008; Minnesota, 2009-10
  - 277 George Blanda, Chi. Bears, 1949, 1950-58; Bal. Colts, 1950; Hou. Oilers, 1960-66; Oak. Raiders, 1967-75
- 268 John Hadl, S.D. Chargers, 1962-72; L.A. Rams, 1973-74; Green Bay, 1974-75; Hou. Oilers,1976-77 Most Passes Had Intercepted, Season

- 42 George Blanda, Hou. Oilers, 1962
- 35 Vinny Testaverde, Tampa Bay, 198834 Frank Tripucka, Denver, 1960

- Most Passes Had Intercepted, Game
  8 Jim Hardy, Chi. Cardinals vs. Philadelphia, Sept. 24, 1950
  7 Parker Hall, Cle. Rams vs. Green Bay, Nov. 8, 1942 Frank Sinkwich, Detroit vs. Green Bay, Oct. 24, 1943 Bob Waterfield, L.A. Rams vs. Green Bay, Oct. 17, 1948
  - Zeke Bratkowski, Chi. Bears vs. Bal. Colts, Oct. 2, 1960 Tommy Wade, Pittsburgh vs. Philadelphia, Dec. 12, 1965 Ken Stabler, Oak. Raiders vs. Denver, Oct. 16, 1977 Steve DeBerg, Tampa Bay vs. San Francisco,
  - Sept. 7, 1986 Ty Detmer, Detroit vs. Cle. Browns, Sept. 23, 2001

## 6 By many players Most Attempts, No Interceptions, Game

- 70 Drew Bledsoe, New England vs. Minnesota, Nov. 13, 1994 (ot)
- Ben Roethlisberger, Pittsburgh vs. Bal. Ravens, Dec. 10, 2017
- Philip Rivers, S.D. Chargers vs. Green Bay, Oct. 18, 2015

#### LOWEST PERCENTAGE, PASSES HAD INTERCEPTED

#### Most Seasons Leading League, Lowest Percentage, Passes Had Intercepted

- 6 Aaron Rodgers, Green Bay, 2009, 2014, 2018-21 5 Sammy Baugh, Washington, 1940, 1942, 1944-45, 1947 4 Tom Brady, New England, 2010, 2012, 2015-16 Lowest Pct., Passes Had Intercepted, Career (1,500 attempts)
  - 1.37 Aaron Rodgers, Green Bay, 2005-22 (7,660-105) 1.46 Jacoby Brissett, New England, 2016; Indianapolis, 2017-
    - 20; Miami, 2021; Cle. Browns, 2022 (1,577-23)
- 1.64 Patrick Mahomes, Kansas City, 2017-22 (2,993-49) Lowest Pct., Passes Had Intercepted, Season (Qualifiers)

- 0.34 Aaron Rodgers, Green Bay, 2018 (597-2)
- 0.41 Damon Huard, Kansas City, 2006 (244-1)
   0.45 Josh McCown, Chi. Bears, 2013 (224-1)

#### Lowest Pct., Passes Had Intercepted, Rookie, Season (Qualifiers)

- 1.24 De Burrow, Cincinnati, 2020 (404-5) Robert Griffin III, Washington, 2012 (393-5)

#### **TIMES SACKED**

- Times Sacked has been compiled since 1963
- Most Times Sacked, Career
  - 565 Tom Brady, New England, 2000-19; Tampa Bay, 2020-22
  - 554 Ben Roethlisberger, Pittsburgh, 2004-21
  - 530 Aaron Rodgers, Green Bay, 2005-22

### **ALL-TIME RECORDS**

#### Most Times Sacked, Season

- 76 David Carr, Hou. Texans, 2002
- 72 Randall Cunningham, Philadelphia, 1986 68 David Carr, Hou. Texans, 2005

## Most Times Sacked, Game

- 12 Bert Jones, Bal. Colts vs. St.L. Cardinals, Oct. 26, 1980
  - Warren Moon, Hou. Oilers vs. Dal. Cowboys, Sept. 29, 1985 Donovan McNabb, Philadelphia vs. N.Y. Giants, Sept. 30, 2007
- 11 Charley Johnson, St.L. Cardinals vs. N.Y. Giants, Nov. 1, 1964
  - Bart Starr, Green Bay vs. Detroit, Nov. 7, 1965 Jack Kemp, Buffalo vs. Oak. Raiders, Oct. 15, 1967 Bob Berry, Atlanta vs. St.L. Cardinals, Nov. 24, 1968 Greg Landry, Detroit vs. Dal. Cowboys, Oct. 6, 1975 Ron Jaworski, Philadelphia vs. St.L. Cardinals,
  - Dec. 18, 1983 Paul McDonald, Cle. Browns vs. Kansas City, Sept. 30, 1984
  - Archie Manning, Minnesota vs. Chi. Bears, Oct. 28, 1984
  - Steve Pelluer, Dal. Cowboys vs. S.D. Chargers, Nov. 16, 1986
  - Randall Cunningham, Philadelphia vs. L.A. Raiders, Nov. 30, 1986 (ot)
  - David Norrie, N.Y. Jets vs. Dal. Cowboys, Oct. 4, 1987 Troy Aikman, Dal. Cowboys vs. Philadelphia,
  - Sept. 15, 1991 Bernie Kosar, Cle. Browns vs. Indianapolis, Sept. 6, 1992 Greg McElroy, N.Y. Jets vs. S.D. Chargers,
  - Dec. 23, 2012 Marcus Mariota, Tennessee vs. Bal. Ravens, Oct. 14, 2018
- 10 By many players

#### RECEIVING

#### Most Seasons Leading League

- Don Hutson, Green Bay, 1936-37, 1939, 1941-45 Lionel Taylor, Denver, 1960-63, 1965
- Tom Fears, L.A. Rams, 1948-50 Pete Pihos, Philadelphia, 1953-55
- Billy Wilson, San Francisco, 1954, 1956-57
  - Raymond Berry, Bal. Colts, 1958-60 Lance Alworth, S.D. Chargers, 1966, 1968-69
- Sterling Sharpe, Green Bay, 1989, 1992-93 Wes Welker, New England, 2007, 2009, 2011

## Most Consecutive Seasons Leading League 5 Don Hutson, Green Bay, 1941-45

- Lionel Taylor, Denver, 1960-63
- Tom Fears, L.A. Rams, 1948-50 Pete Pihos, Philadelphia, 1953-55
- Raymond Berry, Bal. Colts, 1958-60
  Most Pass Receptions, Career

- 1,549 Jerry Rice, San Francisco, 1985-2000; Oak. Raiders, 2001-04; Seattle, 2004
- 1,432 Larry Fitzgerald, Arizona, 2004-20
- 1,325 Tony Gonzalez, Kansas City, 1997-2008; Atlanta, 2009-13

- Most Seasons, 50 or More Pass Receptions
  17 Jerry Rice, San Francisco, 1986-96, 1998-2000; Oak. Raiders, 2001-03
  - Larry Fitzgerald, Arizona, 2004-20
  - Tony Gonzalez, Kansas City, 1998-2008; Atlanta, 2009-13
- 15 Jason Witten, Dal. Cowboys, 2004-17, 2019 Most Pass Receptions, Season
  - 149 Michael Thomas, New Orleans, 2019
  - 145 Cooper Kupp, L.A. Rams, 2021
  - 143 Marvin Harrison, Indianapolis, 2002



#### Most Pass Receptions, Rookie, Season

- 104 Jaylen Waddle, Miami, 2021
- Anquan Boldin, Arizona, 2003
- 92 Michael Thomas, New Orleans, 2016

## Most Pass Receptions, Game

- 21 Brandon Marshall, Denver vs. Indianapolis, Dec. 13, 2009
- Terrell Owens, San Francisco vs. Chi. Bears, Dec. 17, 2000
- Tom Fears, L.A. Rams vs. Green Bay, Dec. 3, 1950 Brandon Marshall, Denver vs. S.D. Chargers, Sept. 14, 2008

## Jason Witten, Dal. Cowboys vs. N.Y. Giants, Oct. 28, 2012

#### Most Consecutive Games, Pass Receptions

- 274 Jerry Rice, San Francisco, 1985-2000; Oak. Raiders, 2001-04
- 256 Larry Fitzgerald, Arizona, 2004-20 (current)
- 211 Tony Gonzalez, Kansas City, 2000-08; Atlanta, 2009-13

#### YARDS GAINED

#### Most Seasons Leading League

- 7 Don Hutson, Green Bay, 1936, 1938-39, 1941-44
- Jerry Rice, San Francisco, 1986, 1989-90, 1993-95

## Raymond Berry, Bal. Colts, 1957, 1959-60 Lance Alworth, S.D. Chargers, 1965-66, 1968

- Most Consecutive Seasons Leading League
  - Don Hutson, Green Bay, 1941-44 Jerry Rice, San Francisco, 1993-95
  - 2 By many players

## Most Yards Gained, Career

- 22,895 Jerry Rice, San Francisco, 1985-2000; Oak. Raiders, 2001-04; Seattle, 2004
- 17,492 Larry Fitzgerald, Arizona, 2004-20
- Terrell Owens, San Francisco, 1996-2003; Philadelphia, 2004-05; Dal. Cowboys, 2006-08; Buffalo, 2009; Cincinnati, 2010

- Most Seasons, 1,000 or More Yards, Pass Receiving 14 Jerry Rice, San Francisco, 1986-96, 1998; Oak. Raiders, 2001-02
  - Randy Moss, Minnesota, 1998-2003; Oak. Raiders, 2005; New England, 2007-09
  - Tim Brown, L.A. Raiders, 1993-94; Oak. Raiders, 1995-2001

Jimmy Smith, Jacksonville, 1996-2002, 2004-05 Terrell Owens, San Francisco, 1998, 2000-03; Philadelphia, 2004; Dal. Cowboys, 2006-08 Larry Fitzgerald, Arizona, 2005, 2007-11, 2015-17

#### Mike Evans, Tampa Bay, 2014-22

#### Most Yards Gained, Season

- 1,964 Calvin Johnson, Detroit, 2012
- 1,947 Cooper Kupp, L.A. Rams, 2021

## 1,871 Julio Jones, Atlanta, 2015 Most Yards Gained, Rookie, Season

- 1,473 Bill Groman, Hou. Oilers, 1960 1,455 Ja'Marr Chase, Cincinnati, 2021
- 1,400 Justin Jefferson, Minnesota, 2020

### Most Yards Gained, Game

- 336 Flipper Anderson, L.A. Rams vs. New Orleans, Nov. 26, 1989 (ot)
- Calvin Johnson, Detroit vs. Dal. Cowboys, Oct. 27, 2013
- 309 Stephone Paige, Kansas City vs. S.D. Chargers, Dec. 22, 1985

#### Most Games, 200 or More Yards Pass Receiving, Career

- 5 Lance Alworth, S.D. Chargers, 1962-70; Dal. Cowboys, 1971-72
  - Calvin Johnson, Detroit, 2007-15
- Don Hutson, Green Bay, 1935-45 Charlie Hennigan, Hou. Oilers, 1960-66 Jerry Rice, San Francisco, 1985-2000; Oak. Raiders, 2001-04; Seattle, 2004
- 3 Don Maynard, N.Y. Giants, 1958; N.Y. Jets, 1960-72; St.L. Cardinals, 1973 Wes Chandler, New Orleans, 1978-1981; S.D. Chargers, 1981-87; San Francisco, 1988

#### RECEIVING

Isaac Bruce, L.A. Rams, 1994; St.L. Rams, 1995-2007; San Francisco, 2008

Terrell Owens, San Francisco, 1996-2003; Philadelphia, 2004-05; Dal. Cowboys, 2006-08;

Buffalo, 2009; Cincinnati, 2010 Andre Johnson, Hou. Texans, 2003-14;

Indianapolis, 2015; Tennessee, 2016

Julio Jones, Atlanta, 2011-20; Tennessee, 2021;

Tampa Bay, 2022
Amari Cooper, Oak. Raiders, 2015-18; Dal. Cowboys 2018-21; Cle. Browns, 2022
Most Games, 200 or More Yards Pass Receiving, Season

- 3 Charlie Hennigan, Hou. Oilers, 1961
- 2 Don Hutson, Green Bay, 1942 Gene Roberts, N.Y. Giants, 1949 Lance Alworth, S.D. Chargers, 1963

Don Maynard, N.Y. Jets, 1968 Calvin Johnson, Detroit, 2011

Calvin Johnson, Detroit, 2012

Josh Gordon, Cle. Browns, 2013

Alshon Jeffery, Chi. Bears, 2013 Ja'Marr Chase, Cincinnati, 2021

Most Games, 100 or More Yards Pass Receiving, Career

- 76 Jerry Rice, San Francisco, 1985-2000; Oak. Raiders,
  - 2001-04; Seattle, 2004 Randy Moss, Minnesota, 1998-2004, 2010; Oak. Raiders, 2005-06; New England, 2007-10; Tennessee, 2010: San Francisco, 2012
- 59 Marvin Harrison, Indianapolis, 1996-2008 Julio Jones, Atlanta, 2011-20; Tennessee, 2021; Tampa Bay, 2022

#### Most Games, 100 or More Yards Pass Receiving, Season

- 11 Michael Irvin, Dal. Cowboys, 1995 Calvin Johnson, Detroit, 2012 Cooper Kupp, L.A. Rams, 2021
- Charlie Hennigan, Hou. Oilers, 1961 Herman Moore, Detroit, 1995 Marvin Harrison, Indianapolis, 2002 Torry Holt, St.L. Rams, 2003 Demaryius Thomas, Denver, 2014 Brandon Marshall, N.Y. Jets, 2015 Julio Jones, Atlanta, 2018 Michael Thomas, New Orleans, 2019
- Justin Jefferson, Minnesota, 2022 Elroy (Crazylegs) Hirsch, L.A. Rams, 1951 Bill Groman, Hou. Oilers, 1960 Lance Alworth, S.D. Chargers, 1965 Don Maynard, N.Y. Jets, 1967 Stanley Morgan, New England, 1986 Mark Carrier, Tampa Bay, 1989 Robert Brooks, Green Bay, 1995 Isaac Bruce, St.L. Rams, 1995 Jerry Rice, San Francisco, 1995 Marvin Harrison, Indianapolis, 1999 Jimmy Smith, Jacksonville, 1999 David Boston, Arizona, 2001 Steve Smith, Carolina, 2005 Randy Moss, New England, 2007 Antonio Brown, Pittsburgh, 2015 Julio Jones, Atlanta, 2015 Adam Thielen, Minnesota, 2018

#### Most Consecutive Games, 100 or More Yards Pass Receiving

- Calvin Johnson, Detroit, 2012
- Adam Thielen, Minnesota, 2018 Charlie Hennigan, Hou. Oilers, 1961 Michael Irvin, Dal. Cowboys, 1995
- Demaryius Thomas, Denver, 2014 Raymond Berry, Bal. Colts, 1960
- Bill Groman, Hou. Oilers, 1961 Pat Studstill, Detroit, 1966 Isaac Bruce, St.L. Rams, 1995 Mike Wallace, Pittsburgh, 2010-11 Odell Beckham Jr., N.Y. Giants, 2015 Julio Jones, Atlanta, 2018



#### **RECEIVING-YARDS FROM SCRIMMAGE ALL-TIME RECORDS**

Longest Pass Reception (All TDs except as noted)

99 Andy Farkas (from Filchock), Washington vs.

Pittsburgh, Oct. 15, 1939 Bobby Mitchell (from Izo), Washington vs. Cle. Browns, Sept. 15, 1963

Pat Studstill (from Sweetan), Detroit vs. Bal. Colts, Oct. 16, 1966

Gerry Allen (from Jurgensen), Washington vs. Chi. Bears, Sept. 15, 1968

Cliff Branch (from Plunkett), L.A. Raiders vs. Washington, Oct. 2, 1983

Mike Quick (from Jaworski), Philadelphia vs. Atlanta, Nov. 10, 1985

Tony Martin (from Humphries), S.D. Chargers vs. Seattle, Sept. 18, 1994

Robert Brooks (from Favre), Green Bay vs. Chi. Bears, Sept. 11, 1995

Marc Boerigter (from Green), Kansas City vs. S.D. Chargers, Dec. 22, 2002

Andre Davis (from Garcia), Cle. Browns vs. Cincinnati, Oct. 17, 2004

Bernard Berrian (from Frerotte), Minnesota vs. Chi. Bears, Nov. 30, 2008

Wes Welker (from Brady), New England vs. Miami, Sept. 12, 2011

Victor Cruz (from Manning), N.Y. Giants vs. N.Y. Jets, Dec. 24, 2011

98 Gaynell Tinsley (from Russell), Chi. Cardinals vs. Cle. Rams, Nov. 17, 1938
Dick (Night Train) Lane (from Compton),

Chi. Cardinals vs. Green Bay, Nov. 13, 1955

John Farrington (from Wade), Chi. Bears vs. Detroit, Oct. 8, 1961

Willard Dewveall (from Lee), Hou. Oilers vs. S.D. Chargers, Nov. 25, 1962 Homer Jones (from Morrall), N.Y. Giants vs.

Pittsburgh, Sept. 11, 1966 Ahmad Rashad (from Hart), St.L. Cardinals vs

L.A. Rams, Dec. 10, 1972 (no TD) Michael Haynes (from Hebert), Atlanta vs.

New Orleans, Sept. 12, 1993

Johnnie Morton (from Batch), Detroit vs. Chi. Bears,

Oct. 4, 1998 Terrell Owens (from Fitzpatrick), Buffalo vs.

Jacksonville, Nov. 22, 2009 Brandin Cooks (from Brees), New Orleans vs. Oak. Raiders, Sept. 11, 2016

Gabe Davis (from Allen), Buffalo vs. Pittsburgh, Oct. 9, 2022

97 Gaynell Tinsley (from Coffee), Chi. Cardinals vs.

Chi. Bears, Dec. 5, 1937 Cloyce Box (from Layne), Detroit vs. Green Bay,

Nov. 26, 1953

Jerry Tarr (from Shaw), Denver vs. Bos. Patriots, Sept. 21, 1962 Webster Slaughter (from Kosar), Cle. Browns vs.

Chi. Bears, Oct. 23, 1989 John Taylor (from Young), San Francisco vs. Atlanta,

Nov. 3, 1991 JuJu Smith-Schuster (from Roethlisberger),

Pittsburgh vs. Detroit, Oct. 29, 2017

JuJu Smith-Schuster (from Roethlisberger), Pittsburgh vs. Denver, Nov. 25, 2018

#### **AVERAGE GAIN**

Highest Avg. Gain, Career (200 receptions)

22.26 Homer Jones, N.Y. Giants, 1964-69; Cle. Browns, 1970 (224-4,986)

20.83 Buddy Dial, Pittsburgh, 1959-63; Dal. Cowboys, 1964-66 (261-5,436)

20.24 Harlon Hill, Chi. Bears, 1954-61; Pittsburgh, 1962; Detroit, 1962 (233-4,717)

Highest Avg. Gain, Season (24 receptions)

32.58 Don Currivan, Bos. Yanks, 1947 (24-782)

31.44 Bucky Pope, L.A. Rams, 1964 (25-786) 28.60 Bobby Duckworth, S.D. Chargers, 1984 (25-715)

Highest Average Gain, Game (3 receptions)

63.00 Torry Holt, St.L. Rams vs. Atlanta,

Sept. 24, 2000 (3-189) 60.67 Bill Groman, Hou. Oilers vs. Denver,

Nov. 20, 1960 (3-182) Homer Jones, N.Y. Giants vs. Washington, Dec. 12, 1965 (3-182)

60.33 Don Currivan, Bos. Yanks vs. Washington, Nov. 30, 1947 (3-181)

#### **TOUCHDOWNS**

Most Seasons Leading League

9 Don Hutson, Green Bay, 1935-38, 1940-44

Jerry Rice, San Francisco, 1986-87, 1989-91, 1993 Randy Moss, Minnesota, 1998, 2000, 2003;

New England, 2007, 2009

Most Consecutive Seasons Leading League

Don Hutson, Green Bay, 1940-44 Don Hutson, Green Bay, 1935-38

Lance Alworth, S.D. Chargers, 1964-66 Jerry Rice, San Francisco, 1989-91

Most Touchdowns, Career

197 Jerry Rice, San Francisco, 1985-2000; Oak. Raiders,

2001-04; Seattle, 2004

156 Randy Moss, Minnesota, 1998-2004, 2010;
Oak. Raiders, 2005-06; New England, 2007-10; Tennessee, 2010; San Francisco, 2012

153 Terrell Owens, San Francisco, 1996-2003; Philadelphia, 2004-05; Dal. Cowboys, 2006-08; Buffalo, 2009; Cincinnati, 2010

Most Touchdowns, Season

23 Randy Moss, New England, 2007

Jerry Rice, San Francisco, 1987

Mark Clayton, Miami, 1984 Sterling Sharpe, Green Bay, 1994

Davante Adams, Green Bay, 2020 Most Touchdowns, Rookie, Season 17 Randy Moss, Minnesota, 1998

13 Bill Howton, Green Bay, 1952 John Jefferson, S.D. Chargers, 1978 Ja'Marr Chase, Cincinnati, 2021

Harlon Hill, Chi. Bears, 1954 Bill Groman, Hou. Oilers, 1960 Mike Ditka, Chi. Bears, 1961 Bob Hayes, Dal. Cowboys, 1965 Odell Beckham Jr., N.Y. Giants, 2014 Mike Evans, Tampa Bay, 2014

Most Touchdowns, Game

Bob Shaw, Chi. Cardinals vs. Bal. Colts, Oct. 2, 1950 Kellen Winslow, S.D. Chargers vs. Oak. Raiders, Nov. 22, 1981

Jerry Rice, San Francisco vs. Atlanta, Oct. 14, 1990 4 By many players. Last time:

Travis Kelce, Kansas City vs. Las Vegas, Oct. 10, 2022

Most Consecutive Games, Touchdowns 13 Jerry Rice, San Francisco, 1986-87

11 Elroy (Crazylegs) Hirsch, L.A. Rams, 1950-51 Buddy Dial, Pittsburgh, 1959-60

Carl Pickens, Cincinnati, 1994-95 Randy Moss, Minnesota, 2003-04

#### YARDS FROM SCRIMMAGE

Most Seasons Leading League

6 Jim Brown, Cle. Browns, 1958-59, 1961, 1963-65 4 Eric Dickerson, L.A. Rams, 1983-84, 1986; Indianapolis, 1988

Thurman Thomas, Buffalo, 1989-92

Don Hutson, Green Bay, 1941-42, 1944 O.J. Simpson, Buffalo, 1973, 1975-76



#### **ALL-TIME RECORDS** YARDS FROM SCRIMWAGE-INTERCEPTIONS BY

Most Scrimmage Yards, Career

23,540 Jerry Rice, San Francisco 1985-2000; Oak. Raiders,

2001-04; Seattle, 2004 21,579 Emmitt Smith, Dal. Cowboys, 1990-2002; Arizona, 2003-04

21,264 Walter Payton, Chi. Bears, 1975-87

Most Scrimmage Yards, Season

2,509 Chris Johnson, Tennessee, 2009 2,429 Marshall Faulk, St.L. Rams, 1999

2,392 Christian McCaffrey, Carolina, 2019 Most Scrimmage Yards, Rookie, Season

2,212 Eric Dickerson, L.A. Rams, 1983 2,139 Edgerrin James, Indianapolis, 1999

2,028 Saguon Barkley, N.Y. Giants, 2018

Most Scrimmage Yards, Game

336 Flipper Anderson, L.A. Rams vs. New Orleans, Nov. 26, 1989 (ot)

Billy Cannon, Hou. Oilers vs. N.Y. Titans, Dec. 10, 1961

329 Calvin Johnson, Detroit vs. Dal. Cowboys, Oct. 27, 2013

#### INTERCEPTIONS BY

Most Seasons Leading League

3 Everson Walls, Dal. Cowboys, 1981-82, 1985 Ed Reed, Bal. Ravens, 2004, 2008, 2010

2 Dick (Night Train) Lane, L.A. Rams, 1952; Chi. Cardinals, 1954

Jack Christiansen, Detroit, 1953, 1957 Milt Davis, Bal. Colts, 1957, 1959 Dick Lynch, N.Y. Giants, 1961, 1963 Johnny Robinson, Kansas City, 1966, 1970 Bill Bradley, Philadelphia, 1971-72 Emmitt Thomas, Kansas City, 1969, 1974 Ronnie Lott, San Francisco, 1986; L.A. Raiders, 1991

Rod Woodson, Bal. Ravens, 1999; Oak. Raiders, 2002 Ty Law, New England, 1998; N.Y. Jets, 2005 Darren Sharper, Green Bay, 2000; New Orleans, 2009

Asante Samuel, New England, 2006; Philadelphia, 2009

Charles Woodson, Green Bay, 2009, 2011 Xavien Howard, Miami, 2018, 2020

Most Interceptions By, Career

81 Paul Krause, Washington, 1964-67; Minnesota, 1968-79

Emlen Tunnell, N.Y. Giants, 1948-58; Green Bay, 1959-61

71 Rod Woodson, Pittsburgh, 1987-96; San Francisco, 1997; Bal. Ravens, 1998-2001; Oak. Raiders, 2002-03

Most Interceptions By, Season

14 Dick (Night Train) Lane, L.A. Rams, 1952

13 Dan Sandifer, Washington, 1948 Orban (Spec) Sanders, N.Y. Yanks, 1950 Lester Hayes, Oak. Raiders, 1980

12 By nine players

Most Interceptions By, Rookie, Season

14 Dick (Night Train) Lane, L.A. Rams, 1952

13 Dan Sandifer, Washington, 1948

Woodley Lewis, L.A. Rams, 1950 Paul Krause, Washington, 1964

Most Interceptions By, Game

4 Sammy Baugh, Washington vs. Detroit, Nov. 14, 1943 Dan Sandifer, Washington vs. Bos. Yanks, Oct. 31, 1948

Don Doll, Detroit vs. Chi. Cardinals, Oct. 23, 1949 Bob Nussbaumer, Chi. Cardinals vs. N.Y. Bulldogs,

Nov. 13, 1949 Russ Craft, Philadelphia vs. Chi. Cardinals, Sept. 24, 1950

Bobby Dillon, Green Bay vs. Detroit, Nov. 26, 1953 Jack Butler, Pittsburgh vs. Washington, Dec. 13, 1953 Austin (Goose) Gonsoulin, Denver vs. Buffalo,

Sept. 18, 1960 Jerry Norton, St.L. Cardinals vs. Washington, Nov. 20, 1960; vs. Pittsburgh, Nov. 26, 1961 Dave Baker, San Francisco vs. L.A. Rams,

Dec. 4, 1960

Bobby Ply, Dal. Texans vs. S.D. Chargers, Dec. 16, 1962 Bobby Hunt, Kansas City vs. Hou. Oilers, Oct. 4, 1964 Willie Brown, Denver vs. N.Y. Jets, Nov. 15, 1964 Dick Anderson, Miami vs. Pittsburgh, Dec. 3, 1973 Willie Buchanon, Green Bay vs. S.D. Chargers, Sept. 24, 1978

Deron Cherry, Kansas City vs. Seattle, Sept. 29, 1985 Kwamie Lassiter, Arizona vs. S.D. Chargers, Dec. 27, 1998

Deltha O'Neal, Denver vs. Kansas City, Oct. 7, 2001 DeAngelo Hall, Washington vs. Chi. Bears, Oct. 24, 2010

Most Consecutive Games, Passes Intercepted By

8 Tom Morrow, Oak. Raiders, 1962-63

Tom Landry, N.Y. Giants, 1950-51 Paul Krause, Washington, 1964 Larry Wilson, St.L. Cardinals, 1966 Ben Davis, Cle. Browns, 1968

6 By many players

Last time: Trevon Diggs, Dal. Cowboys, 2021

#### YARDS GAINED

Most Seasons Leading League 3 Darren Sharper, Green Bay, 2002; Minnesota, 2005; New Orleans, 2009

Marcus Peters, Kansas City, 2015, 2017; L.A. Rams-Bal. Ravens 2019
2 Dick (Night Train) Lane, L.A. Rams, 1952;

Chi. Cardinals, 1954

Herb Adderley, Green Bay, 1965, 1969 Dick Anderson, Miami, 1968, 1970 Ed Reed, Bal. Ravens, 2004, 2010

Most Yards Gained, Career

1,590 Ed Reed, Bal. Ravens, 2002-12; Hou. Texans, 2013; N.Y. Jets, 2013

1,483 Rod Woodson, Pittsburgh, 1987-1996; San Francisco, 1997; Bal. Ravens, 1998-2001; Oak. Raiders,

1,412 Darren Sharper, Green Bay, 1997-2004; Minnesota, 2005-08; New Orleans, 2009-10

Most Yards Gained, Season

376 Darren Sharper, New Orleans, 2009 358 Ed Reed, Bal. Ravens, 2004

349 Charlie McNeil, S.D. Chargers, 1961

Most Yards Gained, Rookie, Season

301 Don Doll, Detroit, 1949 298 Dick (Night Train) Lane, L.A. Rams, 1952

280 Marcus Peters, Kansas City, 2015

Most Yards Gained, Game

177 Charlie McNeil, S.D. Chargers vs. Hou. Oilers, Sept. 24, 1961

170 Louis Oliver, Miami vs. Buffalo, Oct. 4, 1992

167 Dick Jauron, Detroit vs. Chi. Bears, Nov. 18, 1973 Longest Return (All TDs except as noted)

107 Ed Reed, Bal. Ravens vs. Philadelphia, Nov. 23, 2008

106 Ed Reed, Bal. Ravens vs. Cle. Browns, Nov. 7, 2004

104 Marcus Maye, N.Y. Jets vs. Denver, Oct. 7, 2018 (no TD)

#### **TOUCHDOWNS**

Most Touchdowns, Career

12 Rod Woodson, Pittsburgh, 1987-96; San Francisco, 1997; Bal. Ravens, 1998-2001; Oak. Raiders,

11 Darren Sharper, Green Bay, 1997-2004; Minnesota, 2005-08; New Orleans, 2009-10 Charles Woodson, Oak. Raiders, 1998-2005;

Green Bay, 2006-12; Oak. Raiders, 2013-15

10 Aqib Talib, Tampa Bay, 2008-12; New England, 2012-13; Denver, 2014-17; L.A. Rams, 2018-19



#### INTERCEPTIONS BY-PUNTING

#### **ALL-TIME RECORDS**

#### Most Touchdowns, Season

- 4 Ken Houston, Hou. Oilers, 1971 Jim Kearney, Kansas City, 1972 Eric Allen, Philadelphia, 1993
- Dick Harris, S.D. Chargers, 1961 Dick Lynch, N.Y. Giants, 1963 Herb Adderley, Green Bay, 1965 Lem Barney, Detroit, 1967 Miller Farr, Hou. Oilers, 1967 Monte Jackson, L.A. Rams, 1976 Rod Perry, L.A. Rams, 1978 Ronnie Lott, San Francisco, 1981 Lloyd Burruss, Kansas City, 1986 Wayne Haddix, Tampa Bay, 1990 Robert Massey, Phoenix, 1992 Ray Buchanan, Indianapolis, 1994 Deion Sanders, San Francisco, 1994 Mark McMillian, Kansas City, 1997 Otis Smith, N.Y. Jets, 1997
  - Jimmy Hitchcock, Minnesota, 1998 Eric Allen, Oak. Raiders, 2000
  - Derrick Brooks, Tampa Bay, 2002 Antrel Rolle, Arizona, 2007 Nick Collins, Green Bay, 2008 Darren Sharper, New Orleans, 2009
  - Charles Woodson, Green Bay, 2009 Janoris Jenkins, St.L. Rams, 2012 Charles Tillman, Chi. Bears, 2012 William Gay, Pittsburgh, 2014 Marcus Peters, L.A. Rams-Bal. Ravens, 2019

## 2 By many players

#### Most Touchdowns, Rookie, Season

- 3 Lem Barney, Detroit, 1967 Ronnie Lott, San Francisco, 1981 Janoris Jenkins, St.L. Rams, 2012
- 2 By many players

#### Most Touchdowns, Game

- 2 Guy Chamberlain, Canton vs. Chi. Cardinals, Nov. 26, 1922
  - Hoot Flanagan, Pottsville vs. Frankford, Nov. 29, 1925 Tom Leary, Newark vs. Frankford, Oct. 4, 1930 Bill Blackburn, Chi. Cardinals vs. Bos. Yanks, Oct. 24, 1948
  - Dan Sandifer, Washington vs. Bos. Yanks, Oct. 31, 1948
  - Bob Franklin, Cle. Browns vs. Chi. Bears, Dec. 11, 1960
  - Bill Stacy, St.L. Cardinals vs. Dal. Cowboys, Nov. 5, 1961
  - Jerry Norton, St.L. Cardinals vs. Pittsburgh, Nov. 26, 1961
  - Miller Farr, Hou. Oilers vs. Buffalo, Dec. 7, 1968 Ken Houston, Hou. Oilers vs. S.D. Chargers, Dec. 19, 1971
  - Jim Kearney, Kansas City vs. Denver, Oct. 1, 1972 Lemar Parrish, Cincinnati vs. Hou. Oilers, Dec. 17, 1972
  - Dick Anderson, Miami vs. Pittsburgh, Dec. 3, 1973 Prentice McCray, New England vs. N.Y. Jets, Nov. 21, 1976
  - Kenny Johnson, Atlanta vs. Green Bay Nov. 27, 1983 (ot)
  - Mike Kozlowski, Miami vs. N.Y. Jets, Dec. 16, 1983 Dave Brown, Seattle vs. Kansas City, Nov. 4, 1984 Lloyd Burruss, Kansas City vs. S.D. Chargers, Oct. 19, 1986
  - Henry Jones, Buffalo vs. Indianapolis, Sept. 20, 1992 Robert Massey, Phoenix vs. Washington, Oct. 4, 1992 Eric Allen, Philadelphia vs. New Orleans,
  - Dec. 26, 1993 Ken Norton, San Francisco vs. St.L. Rams, Oct. 22, 1995
  - Otis Smith, N.Y. Jets vs. Tampa Bay, Dec. 14, 1997 Dewayne Washington, Pittsburgh vs. Jacksonville, Nov. 22, 1998

- Aaron Glenn, Hou. Texans vs. Pittsburgh, Dec. 8, 2002
- Ronde Barber, Tampa Bay vs. Philadelphia, Oct. 22, 2006
- Antrel Rolle, Arizona vs. Cincinnati, Nov. 18, 2007 Derrick Johnson, Kansas City vs. Denver, Jan. 3, 2010 David Bowens, Cle. Browns vs. New Orleans, Oct. 24, 2010
- Janoris Jenkins, St.L. Rams vs. Arizona, Nov. 25, 2012 Zach Brown, Tennessee vs. Jacksonville, Dec. 30, 2012 Mike Edwards, Tampa Bay vs. Atlanta, Sept. 19, 2021

#### **PUNTING**

#### Most Punts, Career

- 1,713 Jeff Feagles, New England, 1988-89; Philadelphia, 1990-93; Arizona, 1994-97; Seattle, 1998-2002; N.Y. Giants, 2003-09
- 1,466 Andy Lee, San Francisco, 2004-14; Cle. Browns, 2015; Carolina, 2016; Arizona, 2017-22
- 1,444 Shane Lechler, Oak. Raiders, 2000-12; Hou. Texans,

#### Most Punts, Season

- 114 Bob Parsons, Chi. Bears, 1981
- Chad Stanley, Hou. Texans, 2002 112 Dave Zastudil, Arizona, 2012
- 111 Brad Maynard, N.Y. Giants, 1997

#### Most Punts, Rookie, Season

- 111 Brad Maynard, N.Y. Giants, 1997
- 108 John Teltschik, Philadelphia, 1986
- 101 Daniel Pope, Kansas City, 1999

#### Most Punts, Game

- 16 Leo Araguz, Oak. Raiders vs. S.D. Chargers, Oct. 11, 1998
- 15 John Teltschik, Philadelphia vs. N.Y. Giants, Dec. 6, 1987 (ot)
- 14 Dick Nesbitt, Chi. Cardinals vs. Chi. Bears, Nov. 30, 1933
  - Keith Molesworth, Chi. Bears vs. Green Bay, Dec. 10, 1933
  - Sammy Baugh, Washington vs. Philadelphia, Nov. 5, 1939
  - Carl Kinscherf, N.Y. Giants vs. Detroit, Nov. 7, 1943 George Taliaferro, N.Y. Yanks vs. L.A. Rams, Sept. 28, 1951

#### Longest Punt

- 98 Steve O'Neal, N.Y. Jets vs. Denver, Sept. 21, 1969
- Joe Lintzenich, Chi. Bears vs. N.Y. Giants, Nov. 16, 1931
- 93 Shawn McCarthy, New England vs. Buffalo, Nov. 3, 1991

#### **AVERAGE YARDAGE**

- Highest Average, Punting, Career (250 punts)
  47.57 Michael Dickson, Seattle, 2018-22 (362-17,222)
  47.56 Shane Lechler, Oak. Raiders, 2000-12; Hou. Texans, 2013-17 (1,444-68,678)
  - 47.19 Cameron Johnston, Philadelphia, 2018-20; Hou. Texans, 2021-22 (379-17,884)

#### Highest Avg. Punting, Season (Qualifiers)

- 53.10 Ryan Stonehouse, Tennessee, 2022 (90-4,779)
- 53.10 Kyali Stolleriodse, Terrifessee, 2022 (30-4,779) 51.40 Sammy Baugh, Washington, 1940 (35-1,799) 51.14 Shane Lechler, Oak. Raiders, 2009 (96-4,909)

#### Highest Avg. Punting, Rookie, Season

- 53.10 Ryan Stonehouse, Tennessee, 2022 (90-4,779) 48.85 Jáke Camarda, Tampa Bay, 2022 (79-3,859)
- 48.19 Michael Dickson, Seattle, 2018 (78-3,759)

#### Highest Avg. Punting, Game (4 punts)

- 63.00 Andy Lee, Carolina vs. Denver, Sept. 8, 2016 (4-252)
- 61.75 Bob Cifers, Detroit vs. Chi. Bears,
- Nov. 24, 1946 (4-247)
- 61.60 Roy McKay, Green Bay vs. Chi. Cardinals, Oct. 28, 1945 (5-308)





#### **NET AVERAGE**

Net average has been compiled since 1976

Highest Net Average, Punting, Career (250 punts) 43.18 Logan Cooke, Jacksonville, 2018-22 (339-15,936)

42.99 Johnny Hekker, St.L./L.A. Rams, 2012-21; Carolina, 2022 (808-37,876)

42.66 Michael Dickson, Seattle, 2018-22 (362,17,222)

42.66 MIChael Dickson, Seattle, 2018-22 (362,11,222)
Highest Net Average, Punting, Season (Qualifiers)
46.000 Johnny Hekker, L.A. Rams, 2016 (98-4,508)
45.585 Tommy Townsend, Kansas City, 2022 (53-2,416)
45.582 Jake Bailey, New England, 2020 (55-2,507)
Highest Net Average, Punting, Rookie, Season (Qualifiers)
44.03 Ryan Stonehouse, Tennessee, 2022 (90-3,963)

42.64 Rigoberto Sanchez, Indianapolis, 2017 (84-3,624)

42.49 Ryan Wright, Minnesota, 2022 (74-3,144)

Highest Net Average, Punting, Game (4 punts)
59.50 Rohn Stark, Indianapolis vs. Hou. Oilers, Sept. 13, 1992 (4-238) 57.50 Michael Dickson, Seattle vs. Denver,

Sept. 9, 2018 (6-345)

55.50 Kevin Huber, Cincinnati vs. S.D. Chargers,

Dec. 1, 2013 (4-222) Tress Way, Washington vs. N.Y. Giants,

Sept. 25, 2014 (4-222)

Sam Martin, Detroit vs. Indianapolis, Sept. 11, 2016 (4-222)

#### **PUNTS HAD BLOCKED**

Most Consecutive Punts, None Blocked
1,177 Chris Gardocki, Chi. Bears, 1992-94; Indianapolis, 1995-98; Cle. Browns, 1999-2003; Pittsburgh, 2004-06

878 Bryan Barker, Kansas City, 1993; Philadelphia, 1994; Jacksonville, 1995-2000; Washington, 2001-03; Green Bay, 2004; St.L. Rams, 2005

735 Brian Moorman, Buffalo, 2002-11

#### Most Punts Had Blocked, Career

14 Herman Weaver, Detroit, 1970-76; Seattle, 1977-80 Harry Newsome, Pittsburgh, 1985-89; Minnesota,

12 Jerrel Wilson, Kansas City, 1963-77; New England, 1978

Tom Blanchard, N.Y. Giants, 1971-73; New Orleans, 1974-78; Tampa Bay, 1979-81

Jeff Feagles, New England, 1988-89; Philadelphia, 1990-93; Arizona, 1994-97; Seattle, 1998-2002;

N.Y. Giants, 2003-09
11 David Lee, Bal. Colts, 1966-78
Most Punts Had Blocked, Season

6 Harry Newsome, Pittsburgh, 1988

Bryan Wagner, Cle. Browns, 1990 Mike Scifres, S.D. Chargers, 2010

3 By many players

#### **PUNTS INSIDE THE 20**

Punts Inside the 20 have been compiled since 1976 Most Punts Inside the 20, Career

554 Jeff Feagles, New England, 1988-89; Philadelphia, 1990-93; Arizona, 1994-97; Seattle, 1998-2002; N.Y. Giants, 2003-09

483 Dustin Colquitt, Kansas City, 2005-19; Pittsburgh, 2020; Jacksonville, 2020; Atlanta, 2021; Cle. Browns, 2021

476 Andy Lee, San Francisco, 2004-14; Cle. Browns, 2015; Carolina, 2016; Arizona, 2017-22

### Most Punts Inside the 20, Season

51 Johnny Hekker, L.A. Rams, 2016 46 Dave Zastudil, Arizona, 2012

45 Dustin Colquitt, Kansas City, 2012

#### Most Punts Inside the 20, Game

8 Mark Royals, Pittsburgh vs. Hou. Oilers, Nov. 6, 1994 (ot)

Bryan Barker, Jacksonville vs. Bal. Ravens, Nov. 14, 1999

Brett Kern, Tennessee vs. Denver, Oct. 13, 2019

#### **PUNTING-PUNT RETURNS**

Josh Miller, Pittsburgh vs. Cincinnati, Dec. 20, 1998 David Zastudil. Cle. Browns vs. Buffalo,

Oct. 11, 2009 Thomas Morstead, New Orleans vs. Carolina, Jan. 3, 2010

Donnie Jones, Philadelphia vs. Arizona, Dec. 1, 2013 Brett Kern, Tennessee vs. Hou. Texans, Dec. 27, 2015 Matt Haack, Miami vs. Denver, Dec. 3, 2017 Matt Haack, Miami vs. N.Y. Jets, Nov. 4, 2018

6 By many players

#### **PUNT RETURNS**

#### Most Seasons Leading League

3 Les (Speedy) Duncan, S.D. Chargers, 1965-66; Washington, 1971

Rick Upchurch, Denver, 1976, 1978, 1982 Dick Christy, N.Y. Titans, 1961-62 Claude Gibson, Oak, Raiders, 1963-64 Billy (White Shoes) Johnson, Hou. Oilers, 1975, 1977 Mel Gray, New Orleans, 1987; Detroit, 1991 Jermaine Lewis, Bal. Ravens, 1997, 2000 Roscoe Parrish, Buffalo, 2007-08 Devin Hester, Chi. Bears, 2010-11

#### **PUNT RETURNS**

Most Punt Returns, Career

463 Brian Mitchell, Washington, 1990-99; Philadelphia, 2000-02; N.Y. Giants, 2003

351 Eric Metcalf, Cle. Browns, 1989-94; Atlanta, 1995-96;
 S.D. Chargers, 1997; Arizona, 1998; Carolina, 1999; Washington, 2001; Green Bay, 2002
 349 David Meggett, N.Y. Giants, 1989-94; New England, 1995-97; N.Y. Jets, 1998

#### Most Punt Returns, Season

70 Danny Reece, Tampa Bay, 1979
 62 Fulton Walker, Miami-L.A. Raiders, 1985

J.T. Smith, Kansas City, 1979 Greg Pruitt, L.A. Raiders, 1983 Leo Lewis, Minnesota, 1988 Desmond Howard, Green Bay, 1996 Nate Burleson, Seattle, 2007 Dexter McCluster, Kansas City, 2013

## Most Punt Returns, Rookie, Season

57 Lew Barnes, Chi. Bears, 1986

55 B.J. Sams, Bal. Ravens, 2004

James Jones, Dal. Cowboys, 1980

#### Most Punt Returns, Game

11 Eddie Brown, Washington vs. Tampa Bay, Oct. 9, 1977
10 Theo Bell, Pittsburgh vs. Buffalo, Dec. 16, 1979 Mike Nelms, Washington vs. New Orleans, Dec. 26, 1982 Ronnie Harris, New England vs. Pittsburgh, Dec. 5, 1993

Rodger Bird, Oak. Raiders vs. Denver, Sept. 10, 1967 Ralph McGill, San Francisco vs. Atlanta, Oct. 29, 1972 Ed Podolak, Kansas City vs. S.D. Chargers, Nov. 10, 1974

Anthony Leonard, San Francisco vs. New Orleans, Oct. 17, 1976

Butch Johnson, Dal. Cowboys vs. Buffalo, Nov. 15, 1976 Larry Marshall, Philadelphia vs. Tampa Bay, Sept. 18, 1977

Nesby Glasgow, Bal. Colts vs. Kansas City,

Sept. 2, 1979 Mike Nelms, Washington vs. St.L. Cardinals, Dec. 21, 1980

Leon Bright, N.Y. Giants vs. Philadelphia,

Dec. 11, 1982 Pete Shaw, N.Y. Giants vs. Philadelphia, Nov. 20, 1983 Cleotha Montgomery, L.A. Raiders vs. Detroit, Dec. 10, 1984

Phil McConkey, N.Y. Giants vs. Philadelphia, Dec. 6, 1987 (ot)

Andre Hastings, Pittsburgh vs. Cle. Browns, Nov. 13, 1995





### **PUNT RETURNS**

Steve Smith, Carolina vs. Detroit, Sept. 15, 2002 Reggie Swinton, Arizona vs. Philadelphia, Dec. 24, 2005

#### **FAIR CATCHES**

#### Most Fair Catches, Career

- 231 Brian Mitchell, Washington, 1990-99; Philadelphia, 2000-02; N.Y. Giants, 2003 Marcus Sherels, Minnesota, 2010-18; Miami, 2019;
- Minnesota, 2019
- 176 Ted Ginn, Miami, 2007-09; San Francisco, 2010-12; Carolina, 2013; Arizona, 2014; Carolina, 2015-16; New Orleans, 2017-19; Chicago, 2020

#### Most Fair Catches, Season

- 37 Jeremy Ross, Detroit, 2014 36 Jeremy Kerley, N.Y. Jets, 2012 Jeremy Kerley, San Francisco, 2016 37 Brian Mitchell, Philadelphia, 2000

#### Most Fair Catches, Game

- Bake Turner, N.Y. Jets vs. Miami, Nov. 20, 1966 Lem Barney, Detroit vs. Chi. Bears, Nov. 21, 1976 Bobby Morse, Philadelphia vs. Buffalo, Dec. 27, 1987 Chris Carr, Tennessee vs. Jacksonville, Nov. 16, 2008 Jeremy Kerley, San Francisco vs. L.A. Rams, Sept. 12, 2016
- Jake Scott, Miami vs. Buffalo, Dec. 20, 1970
   Greg Pruitt, L.A. Raiders vs. Seattle, Oct. 7, 1984 Phil McConkey, S.D. Chargers vs. Kansas City, Dec. 17, 1989
  - Gerald McNeil, Hou. Oilers vs. Pittsburgh, Sept. 16, 1990
  - Bobby Engram, Chi. Bears vs. Minnesota, Sept. 15, 1996
  - Eddie Kennison, New Orleans vs. Bal. Ravens, Dec. 19, 1999
  - R.W. McQuarters, N.Y. Giants vs. Atlanta, Oct. 15, 2007
  - Emanuel Sanders, Pittsburgh vs. Cle. Browns, Nov. 25, 2012
  - Jeremy Kerley, N.Y. Jets vs. Arizona, Dec. 2, 2012 Jeremy Kerley, N.Y. Jets vs. Tennessee,
  - Dec. 17, 2012 Patrick Peterson, Arizona vs. Seattle, Dec. 22, 2013 Jeremy Ross, Detroit vs. Buffalo, Oct. 5, 2014 Griff Whalen, Indianapolis vs. Cincinnati, Oct. 19, 2014 Bryan Walters, Seattle vs. Arizona, Dec. 21, 2014 Griff Whalen, Indianapolis vs. Jacksonville,
  - Oct. 4, 2015 (ot) Bryce Callahan, Chi. Bears vs. San Francisco, Dec. 4, 2016
  - Jaydon Mickens, Jacksonville vs. Indianapolis, Oct. 22, 2017
  - Andre Roberts, N.Y. Jets vs. Miami, Nov. 4, 2018 Jamal Agnew, Detroit vs. Chi. Bears, Nov. 10, 2019 Braxton Berrios, N.Y. Jets vs. Miami, Oct. 18, 2020
- 5 By many players

#### YARDS GAINED

#### Most Seasons Leading League

- 3 Alvin Haymond, Bal. Colts, 1965-66; L.A. Rams, 1969
- Bill Dudley, Pittsburgh, 1942, 1946 Emlen Tunnell, N.Y. Giants, 1951-52 Dick Christy, N.Y. Titans, 1961-62 Claude Gibson, Oak. Raiders, 1963-64 Rodger Bird, Oak. Raiders, 1966-67 J.T. Smith, Kansas City, 1979-80 Vai Sikahema, St.L. Cardinals, 1986-87 David Meggett, N.Y. Giants, 1989-90 Tamarick Vanover, Kansas City, 1995, 1999 Devin Hester, Chi. Bears, 2006, 2010

Darren Sproles, Philadelphia, 2014-15

### **ALL-TIME RECORDS**

#### Most Yards Gained, Career

- 4,999 Brian Mitchell, Washington, 1990-99; Philadelphia,
- 2000-02; N.Y. Giants, 2003 3,708 Dave Meggett, N.Y. Giants, 1989-94; New England, 1995-97; N.Y. Jets, 1998
- 3,695 Devin Hester, Chi. Bears, 2006-13; Atlanta, 2014-15; Bal. Ravens, 2016

#### Most Yards Gained, Season

- 875 Desmond Howard, Green Bay, 1996
- 699 Patrick Peterson, Arizona, 2011
   692 Fulton Walker, Miami-L.A. Raiders, 1985

### Most Yards Gained, Rookie, Season

- 699 Patrick Peterson, Arizona, 2011
- 656 Louis Lipps, Pittsburgh, 1984
- 655 Neal Colzie, Oak. Raiders, 1975

#### Most Yards Gained, Game

- 207 LeRoy Irvin, L.A. Rams vs. Atlanta, Oct. 11, 1981 205 George Atkinson, Oak. Raiders vs. Buffalo, Sept. 15, 1968
- 199 Eddie Drummond, Detroit vs. Jacksonville, Nov. 14, 2004 (ot)

#### Longest Punt Return (All TDs)

- 103 Robert Bailey, L.A. Rams vs. New Orleans, Oct. 23, 1994
- 99 Patrick Peterson, Arizona vs. St.L. Rams, Nov. 6, 2011 Dwayne Harris, Oak. Raiders vs. Denver, Dec. 24, 2018
- Gil LeFebvre, Cincinnati vs. Brooklyn, Dec. 3, 1933 Charlie West, Minnesota vs. Washington, Nov. 3, 1968 Dennis Morgan, Dal. Cowboys vs. St.L. Cardinlas,
  - Oct. 13, 1974 Terance Mathis, N.Y. Jets vs. Dal. Cowboys, Nov. 4, 1990 Damaris Johnson, Philadelphia vs. Dal. Cowboys,
  - Dec. 2, 2012 Tavon Austin, St.L. Rams vs. Indianapolis, Nov. 10, 2013

### AVERAGE YARDAGE

#### Highest Average, Career (75 returns)

- 12.78 George McAfee, Chi. Bears, 1940-41, 1945-50 (112-1,431)
- 12.75 Jack Christinsen, Detroit, 1951-58 (85-1,084) 12.55 Claude Gibson, S.D. Chargers, 1961-62; Oak. Raiders, 1963-65 (110-1,381)

#### Highest Average, Season (Qualifiers)

- 23.00 Herb Rich, Bal. Colts, 1950 (12-276)
- 21.47 Jack Christiansen, Detroit, 1952 (15-322) 21.28 Dick Christy, N.Y. Titans, 1961 (18-383)

## Highest Average, Rookie, Season (Qualifiers) 23.00 Herb Rich, Bal. Colts, 1950 (12-276)

- Jerry Davis, Chi. Cardinals, 1948 (16-334)
- 20.73 Frankie Sinkwich, Detroit, 1943 (11-228)

#### Highest Average, Game

- 65.00 Nyheim Hines, Indianapolis vs. Carolina, Dec. 22, 2019 (195-3)
- 53.33 Darius Reynaud, Tennessee vs. Jacksonville, Dec. 30, 2012 (3-160)
- 51.00 Steve Smith, Carolina vs. Cincinnati, Dec. 8, 2002 (3-153)

#### **TOUCHDOWNS**

#### Most Touchdowns, Career

- 14 Devin Hester, Chi. Bears, 2006-13; Atlanta, 2014-15;
- Bal. Ravens, 2016

  Bal. Ravens, 2016

  Eric Metcalf, Cle. Browns, 1989-94; Atlanta, 1995-96; S.D. Chargers, 1997; Arizona, 1998; Carolina, 1999; Washington, 2001;
- Green Bay, 2002 9 Brian Mitchell, Washington, 1990-99; Philadelphia 2000-02; N.Y. Giants, 2003



### **PUNT RETURNS-KICKOFF RETURNS**

#### Most Touchdowns, Season

- 4 Jack Christiansen, Detroit, 1951 Rick Upchurch, Denver, 1976 Devin Hester, Chi. Bears, 2007
- Patrick Peterson, Arizona, 2011 3 Emlen Tunnell, N.Y. Giants, 1951 Billy (White Shoes) Johnson, Hou. Oilers, 1975 LeRoy Irvin, L.A. Rams, 1981 Desmond Howard, Green Bay, 1996 Destining Howard, Green Bay, 19 Darrien Gordon, Denver, 1997 Eric Metcalf, S.D. Chargers, 1997 Devin Hester, Chi. Bears, 2006 Adam Jones, Tennessee, 2006 Reggie Bush, New Orleans, 2008 Johnnie Lee Higgins, Oak. Raiders, 2008 Devin Hester, Chi. Bears, 2010

## 2 By many players Most Touchdowns, Rookie, Season

- Jack Christiansen, Detroit, 1951 Patrick Peterson, Arizona, 2011
- 3 Devin Hester, Chi. Bears, 2006

## 2 By many players Most Touchdowns, Game

- 2 Jack Christiansen, Detroit vs. L.A. Rams, Oct. 14, 1951; vs. Green Bay, Nov. 22, 1951 Dick Christy, N.Y. Titans vs. Denver, Sept. 24, 1961 Rick Upchurch, Denver vs. Cle. Browns, Sept. 26, 1976
  - LeRoy Irvin, L.A. Rams vs. Atlanta, Oct. 11, 1981 Vai Sikahema, St.L. Cardinals vs. Tampa Bay, Dec. 21, 1986
  - Todd Kinchen, L.A. Rams vs. Atlanta, Dec. 27, 1992 Eric Metcalf, Cle. Browns vs. Pittsburgh, Oct. 24, 1993;
  - S.D. Chargers vs. Cincinnati, Nov. 2, 1997 Darrien Gordon, Denver vs. Carolina, Nov. 9, 1997 Jermaine Lewis, Bal. Ravens vs. Seattle, Dec. 7, 1997 Bal. Ravens vs. N.Y. Jets, Dec. 24, 2000
  - Steve Smith, Carolina vs. Cincinnati, Dec. 8, 2002 Eddie Drummond, Detroit vs. Jacksonville,
  - Nov. 14, 2004 (ot) Reggie Bush, New Orleans vs. Minnesota, Oct. 6, 2008
  - Darius Reynaud, Tennessee vs. Jacksonville, Dec. 30, 2012
  - Nyheim Hines, Indianapolis vs. Carolina, Dec. 22, 2019

#### KICKOFF RETURNS

#### Most Seasons Leading League

- 3 Abe Woodson, San Francisco, 1959, 1962-63 Cordarrelle Patterson, Minnesota, 2013, 2015-16
- Lynn Chandnois, Pittsburgh, 1951-52 Bobby Jancik, Hou. Oilers, 1962-63 Travis Williams, Green Bay, 1967; L.A. Rams, 1971 Mel Gray, Detroit, 1991, 1994 Michael Bates, Carolina, 1996-97

- Most Kickoff Returns, Career
  607 Brian Mischell, Washington, 1990-99; Philadelphia, 2000-02; N.Y. Giants, 2003
  - Allen Rossum, Philadelphia, 1998-99; Green Bay, 2000-01; Atlanta, 2002-06; Pittsburgh, 2007; San Francisco, 2008-09; Dal. Cowboys, 2009
  - 426 Dante Hall, Kansas City, 2000-06; St.L. Rams, 2007-08
    - Josh Cribbs, Cle. Browns, 2005-12; N.Y. Jets, 2013; Indianapolis, 2014

#### Most Kickoff Returns, Season

- 82 MarTay Jenkins, Arizona, 2000
- Josh Scobey, Arizona, 2003 Chris Carr, Oak. Raiders, 2005
- Tyrone Hughes, New Orleans, 1996 Michael Lewis, New Orleans, 2002

#### Most Kickoff Returns, Rookie, Season

- 73 Josh Scobey, Arizona, 2003
- Chris Carr, Oak. Raiders, 2005 Ronney Jenkins, S.D. Chargers, 2000
- 64 Tab Perry, Cincinnati, 2005

#### Most Kickoff Returns, Game

- 10 Desmond Howard, Oak. Raiders vs. Seattle, Oct. 26, 1997 Richard Alston, Cle. Browns vs. Cincinnati, Nov. 28, 2004
  - Chris Williams, Chi. Bears vs. Green Bay, Nov. 9, 2014
- Noland Smith, Kansas City vs. Oak. Raiders, Nov. 23, 1967 Dino Hall, Cle. Browns vs. Pittsburgh, Oct. 7, 1979 Paul Palmer, Kansas City vs. Seattle, Sept. 20, 1987 Eric Metcalf, Atlanta vs. San Francisco, Sept. 29, 1996; vs. St.L. Rams, Nov. 10, 1996
  - Michael Bates, Carolina vs. Atlanta, Oct. 4, 1998 Nate Jacquet, Minnesota vs. Philadelphia, Nov. 11, 2001
  - Ahmad Merritt, Chi. Bears vs. San Francisco, Sept. 7, 2003
  - Josh Scobey, Arizona vs. Cle. Browns, Nov. 16, 2003
  - Maurice Hicks, San Francisco vs. S.D. Chargers, Oct. 15, 2006
  - Aveion Cason, Detroit vs. S.D. Chargers, Dec. 16, 2007 Allen Rossum, San Francisco vs. Philadelphia, Oct. 12, 2008
  - Steve Breaston, Arizona vs. New England, Dec. 21, 2008
  - Danny Amendola, St.L. Rams vs. Tennessee, Dec. 13, 2009
  - Brandon James, Indianapolis vs. S.D. Chargers, Nov. 28, 2010
- 8 By many players

#### YARDS GAINED

## Most Seasons Leading League

- Bruce Harper, N.Y. Jets, 1977-79 Tyrone Hughes, New Orleans, 1994-96 Marshall Goldberg, Chi. Cardinals, 1941-42
- Woodley Lewis, L.A. Rams, 1953-54 Al Carmichael, Green Bay, 1956-57 Timmy Brown, Philadelphia, 1961, 1963 Bobby Jancik, Hou. Oilers, 1963, 1966 Ron Smith, Atlanta, 1966-67 Chris Carr, Oak, Raiders, 2005-06 Devin Hester, Chi. Bears-Atlanta, 2013-14 Cordarrelle Patterson, Chi. Bears, 2019-20 Andre Roberts, N.Y. Jets, 2020;

#### Hou. Texans-L.A. Chargers, 2021 Most Yards Gained, Career

- 14,014 Brian Mitchell, Washington, 1990-99; Philadelphia, 2000-02; N.Y. Giants, 2006
- 11,947 Allen Rossum, Philadelphia, 1998-99; Green Bay, 2000-01; Atlanta, 2002-06; Pittsburgh, 2007 San Francisco, 2008-09; Dal. Cowboys, 2009
- 11,113 Josh Cribbs, Cle. Browns, 2005-12; N.Y. Jets, 2013; Indianapolis, 2014

#### Most Yards Gained, Season

- 2,186 MarTay Jenkins, Arizona, 2000
- 1,809 Josh Cribbs, Cle. Browns, 2007
- 1,807 Michael Lewis, New Orleans, 2002

- Most Yards Gained, Rookie, Season 1,752 Chris Carr, Oak. Raiders, 2005
  - 1,684 Josh Scobey, Arizona, 2003
  - 1,577 Justin Miller, N.Y. Jets, 2005

#### Most Yards Gained, Game

- 304 Tyrone Hughes, New Orleans vs. L.A. Rams, Oct. 23, 1994
- 299 Ted Ginn Jr., Miami vs. N.Y. Jets, Nov. 1, 2009
- 294 Wally Triplett, Detroit vs. L.A. Rams, Oct. 29, 1950



### KICKOFF/COMBINED KICK RETURNS

#### **ALL-TIME RECORDS**

#### Longest Kickoff Return (All TDs)

- 109 Cordarrelle Patterson, Minnesota vs. Green Bay, Oct. 27, 2013
- Ellis Hobbs, New England, vs. N.Y. Jets, Sept. 9, 2007 Randall Cobb, Green Bay vs. New Orleans, Sept. 8, 2011
  - Jacoby Jones, Bal. Ravens vs. Dal. Cowboys, Oct. 14, 2012 Knile Davis, Kansas City vs. Denver, Dec. 1, 2013 Jacoby Jones, Bal. Ravens vs. Pittsburgh, Nov. 2, 2014
- David Johnson, Arizona vs. Chi. Bears, Sept. 20, 2015 Joe McKnight, N.Y. Jets vs. Bal. Ravens, Oct. 2, 2011 Josh Huff, Philadelphia vs. Tennessee, Nov. 23, 2014

#### **AVERAGE YARDAGE**

- Highest Average, Career (75 returns) 30.56 Gale Sayers, Chi. Bears, 1965-71 (91-2,781) 29.57 Lynn Chandnois, Pittsburgh, 1950-56 (92-2,720)
  - - Cordarrelle Patterson, Minnesota, 2013-16; Oak. Raiders, 2017; New England, 2018; Chi. Bears, 2019-20; Atlanta, 2021-22 (266-7,836)

### Highest Average, Season (Qualifiers)

- 41.06 Travis Williams, Green Bay, 1967 (18-739) 37.69 Gale Sayers, Chi. Bears, 1967 (16-603) 35.50 Ollie Matson, Chi. Cardinals, 1958 (14-497)

## Highest Average, Rookie, Season (Qualifiers)

- 41.06 Travis Williams, Green Bay, 1967 (18-739)
- Tom Moore, Green Bay, 1960 (12-397)
- 32.88 Duriel Harris, Miami, 1976 (17-559)

- Highest Average, Game (3 returns)
  73.50 Wally Triplett, Detroit vs. L.A. Rams, Oct. 29, 1950 (4-294)
  - 67.33 Lenny Lyles, San Francisco vs. Bal. Colts, Dec. 18, 1960 (3-202)
  - 65.33 Ken Hall, Hou. Oilers vs. N.Y. Titans, Oct. 23, 1960 (3-196)

#### **TOUCHDOWNS**

#### Most Touchdowns, Career

- Cordarrelle Patterson, Minnesota, 2013-16; Oak. Raiders, 2017; New England, 2018; Chi. Bears, 2019-20; Atlanta, 2021-22
- 8 Josh Cribbs, Cle. Browns, 2005-12; N.Y. Jets, 2013; Indianapolis, 2014
  - Leon Washington, N.Y. Jets, 2006-09; Seattle, 2010-12; New England, 2013; Tennessee, 2013-14
- 6 Ollie Matson, Chi. Cardinals, 1952, 1954-58; L.A. Rams, 1959-62; Detroit, 1963; Philadelphia, 1964
  - Gale Sayers, Chi. Bears, 1965-71
  - Travis Williams, Green Bay, 1967-70; L.A. Rams, 1971

  - Mel Gray, New Orleans, 1986-88; Detroit, 1989-94; Hou. Oilers, 1995-96; Tennessee, 1997; Philadelphia, 1997
- Dante Hall, Kansas City, 2000-06; St.L. Rams, 2007-08

#### 5 By many players

- Most Touchdowns, Season
  4 Travis Williams, Green Bay, 1967 Cecil Turner, Chi. Bears, 1970
  - Verda (Vitamin T) Smith, L.A. Rams, 1950 Abe Woodson, San Francisco, 1963 Gale Sayers, Chi. Bears, 1967 Raymond Clayborn, New England, 1977 Ron Brown, L.A. Rams, 1985 Mel Gray, Detroit, 1994 Darrick Vaughn, Atlanta, 2000 Terrence McGee, Buffalo, 2004 André Davis, Hou. Texans, 2007 Leon Washington, N.Y. Jets, 2007 Josh Cribbs, Cle. Browns, 2009 Jacoby Ford, Oak. Raiders, 2010 Leon Washington, Seattle, 2010
  - 2 By many players

#### Most Touchdowns, Rookie, Season

- 4 Travis Williams, Green Bay, 1967
- Raymond Clayborn, New England, 1977 Darrick Vaughn, Atlanta, 2000 Jacoby Ford, Oak. Raiders, 2010
- 2 By many players

### Most Touchdowns, Game

- 2 Timmy Brown, Philadelphia vs. Dal. Cowboys, Nov. 6, 1966 Travis Williams, Green Bay vs. Cle. Browns,
  - Nov. 12, 1967 Ron Brown, L.A. Rams vs. Green Bay, Nov. 24, 1985 Tyrone Hughes, New Orleans vs. L.A. Rams, Oct. 23, 1994
  - Chad Morton, N.Y. Jets vs. Buffalo, Sept. 8, 2002 (ot)
  - Devin Hester, Chi. Bears vs. St.L. Rams, Dec. 11, 2006
  - André Davis, Hou. Texans vs. Jacksonville,
  - Dec. 30, 2007 Ted Ginn, Jr., Miami vs. N.Y. Jets, Nov. 1, 2009 Josh Cribbs, Cle. Browns vs. Kansas City,
  - Dec. 20, 2009 Leon Washington, Seattle vs. S.D. Chargers, Sept. 26, 2010
  - Nyheim Hines, Buffalo vs. New England, Jan. 8, 2023

#### **COMBINED KICK RETURNS**

#### Most Combined Kick Returns, Career

- 1,070 Brian Mitchell, Washington, 1990-99; Philadelphia, 2000-02; N.Y. Giants, 2003 (p-463, k-607)
- 821 Allen Rossum, Philadelphia, 1998-99; Green Bay, 2000-01; Atlanta, 2002-06; Pittsburgh, 2007 San Francisco, 2008-09; Dal. Cowboys, 2009 (p-307, k-514)
- 711 Glyn Milburn, Denver, 1993-95; Detroit, 1996-97; Chi. Bears, 1998-2001; S.D. Chargers, 2001 (p-304, k-407)

#### Most Combined Kick Returns, Season

- 114 Michael Lewis, New Orleans, 2002 (p-44, k-70)
- B.J. Sams, Bal. Ravens, 2004 (p-55, k-59) 107 Chris Carr, Oak. Raiders, 2005 (p-34, k-73)
- Dante Hall, Kansas City, 2005 (p-42, k-65)
- 105 Reggie Swinton, Arizona, 2005 (p-42, k-63)

- Most Combined Kick Returns, Game 13 Stump Mitchell, St.L. Cardinals vs. Atlanta, Oct. 18, 1981 (p-6, k-7)
  - Ronnie Harris, New England vs. Pittsburgh, Dec. 5, 1993 (p-10, k-3)
  - 12 Mel Renfro, Dal. Cowboys vs. Green Bay, Nov. 29, 1964 (p-4, k-8)
    - Larry Jones, Washington vs. Dal. Cowboys, Dec. 13, 1975 (p-6, k-6)
    - Eddie Brown, Washington vs. Tampa Bay, Oct. 9, 1977 (p-11, k-1)
    - Nesby Glasgow, Bal. Colts vs. Denver, Sept. 2, 1979 (p-9, k-3)
    - Tim Dwight, Atlanta vs. Detroit, Nov. 12, 2000 (p-8, k-4)
    - Wes Welker, Miami vs. Buffalo, Dec. 5, 2004
    - (p-6, k-6) Reggie Swinton, Arizona vs. Philadelphia, Dec. 24, 2005 (p-9, k-3)
    - Devin Hester, Chi. Bears vs. Detroit, Sept. 30, 2007 (p-5, k-7)
    - Brandon James, Indianapolis vs. S.D. Chargers, Nov. 28, 2010 (p-3, k-9)
  - 11 By many players



## **COMBINED KICK RETURNS-FUMBLES**

#### YARDS GAINED

Most Yards Returned, Career

19,013 Brian Mitchell, Washington, 1990-99; Philadelphia, 2000-02; N.Y. Giants, 2003 (p-4,999; k-14,014)

15,003 Allen Rossum, Philadelphia, 1998-99; Green Bay, 2000-01; Allanta, 2002-06; Pittsburgh, 2007; San Francisco, 2008-09; Dal. Cowboys, 2009 (p-3,056; k-11,947)

13,488 Josh Cribbs, Cle. Browns, 2005-12; N.Y. Jets, 2013; Indianapolis, 2014 (p-2,375; k-11,113)

Most Yards Returned, Season
2 432 Michael L.

2,432 Michael Lewis, New Orleans, 2002 (p-625; k-1,807) 2,214 Josh Cribbs, Cle. Browns, 2007 (p-405; k-1,809)

2,187 MarTay Jenkins, Arizona, 2000 (pr-1; k-2,186)

Most Yards Returned, Game

347 Tyrone Hughes, New Orleans vs. L.A. Rams,

Oct. 23, 1994 (p-43; k-304) Devin Hester, Chi. Bears vs. Detroit, Sept. 30, 2007 (p-95; k-219)

Josh Cribbs, Cle. Browns vs. Bal. Ravens, Nov. 18, 2007 (p-61; k-245) (ot)

#### **TOUCHDOWNS**

Most Touchdowns, Career

Devin Hester, Chi. Bears, 2006-13; Atlanta, 2014-15; Bal. Ravens, 2016 (p-14, k-5)

Brian Mitchell, Washington, 1990-99: Philadelphia, 2000-02; N.Y. Giants, 2003 (p-9, k-4)
 Eric Metcalf, Cle. Browns, 1989-94; Atlanta,

1995-96; S.D. Chargers, 1997; Arizona, 1998; Carolina, 1999; Washington, 2001; Green Bay, 2002 (p-10, k-2)

Dante Hall, Kansas City, 2000-06; St.L. Rams, 2007-08 (p-6, k-6)

Most Touchdowns, Season

Devin Hester, Chi. Bears, 2007 (p-4, k-2)
 Devin Hester, Chi. Bears, 2006 (p-3, k-2)

Jack Christiansen, Detroit, 1951 (p-4) Emlen Tunnell, N.Y. Giants, 1951 (p-3, k-1) Gale Sayers, Chi. Bears, 1967 (p-1, k-3) Travis Williams, Green Bay, 1967 (k-4) Cecil Turner, Chi. Bears, 1970 (k-4) Billy Johnson, Hou. Oilers, 1975 (p-3, k-1) Rick Upchurch, Denver, 1976 (p-4) Dante Hall, Kansas City, 2003 (p-2, r-2) Eddie Drummond, Detroit, 2004 (p-2, k-2) Josh Cribbs, Cle. Browns, 2009 (p-1, k-3) Patrick Peterson, Arizona, 2011 (p-4)

Most Touchdowns, Game

2 Jack Christiansen, Detroit vs. L.A. Rams, Oct. 14, 1951 (p-2); vs. Green Bay, Nov. 22, 1951 (p-2)

Jim Patton, N.Y. Giants vs. Washington,

Oct. 30, 1955 (p-1, k-1)

Bobby Mitchell, Cle. Browns vs. Philadelphia,
Nov. 23, 1958 (p-1, k-1)

Dick Christy, N.Y. Titans vs. Denver, Sept. 24, 1961 (p-2) Al Frazier, Denver vs. Bos. Patriots,

Dec. 3, 1961 (p-1, k-1) Timmy Brown, Philadelphia vs. Dal. Cowboys,

Nov. 6, 1966 (k-2) Travis Williams, Green Bay vs. Cle. Browns, Nov. 12, 1967 (k-2); vs. Pittsburgh, Nov. 2, 1969 (p-1, k-1)

Gale Sayers, Chi. Bears vs. San Francisco, Dec. 3, 1967 (p-1, k-1)

Rick Upchurch, Denver vs. Cle. Browns, Sept. 26, 1976 (p-2)

Eddie Payton, Detroit vs. Minnesota, Dec. 17, 1977 (p-1, k-1)

LeRoy Irvin, L.A. Rams vs. Átlanta, Oct. 11, 1981 (p-2) Ron Brown, L.A. Rams vs. Green Bay, Nov. 24, 1985 (k-2) Vai Sikahema, St.L. Cardinals vs. Tampa Bay,

Dec. 21, 1986 (p-2)
Todd Kinchen, L.A. Rams vs. Atlanta, Dec. 27, 1992 (p-2) Eric Metcalf, Cle. Browns vs. Pittsburgh, Oct. 24, 1993 (p-2); S.D. Chargers vs. Cincinnati, Nov. 2, 1997 (p-2) Tyrone Hughes, New Orleans vs. L.A. Rams, Oct. 23, 1994 (k-2)

Darrien Gordon, Denver vs. Carolina, Nov. 9, 1997 (p-2) Jermaine Lewis, Bal. Ravens vs. Seattle, Dec. 7, 1997 (p-2); Bal. Ravens vs. N.Y. Jets, Dec. 24, 2000 (p-2)

Chad Morton, N.Y. Jets vs. Buffalo, Sept. 8, 2002 (ot) (k-2)

Michael Lewis, New Orleans vs. Washington, Oct. 13, 2002 (p-1, k-1)

Dante Hall, Kansas City vs. St.L. Rams, Dec. 8, 2002 (p-1, k-1)

Steve Smith, Carolina vs. Cincinnati, Dec. 8, 2002 (p-2) Eddie Drummond, Detroit vs. Jacksonville,

Nov. 14, 2004 (ot) (p-2)

Devin Hester, Chi. Bears vs. St.L. Rams, Dec. 11, 2006 (k-2)

Darren Sproles, S.D. Chargers vs. Indianapolis, Nov. 11, 2007 (p-1, k-1)

Devin Hester, Chi. Bears vs. Denver, Nov. 25, 2007 (p-1, k-1)

André Davis, Hou. Texans vs. Jacksonville, Dec. 30, 2007 (k-2) Reggie Bush, New Orleans vs. Minnesota,

Oct. 6, 2008 (p-2) Eddie Royal, Denver vs. S.D. Chargers, Oct. 19, 2009 (p-1, k-1)

Ted Ginn, Jr., Miami vs. N.Y. Jets, Nov. 1, 2009 (k-2); San Francisco vs. Seattle, Sept. 11, 2011 (p-1, k-1)

Josh Cribbs, Cle. Browns vs. Kansas City, Dec. 20, 2009 (k-2) Leon Washington, Seattle vs. S.D. Chargers,

Sept. 26, 2010 (k-2)

Darius Reynaud, Tennessee vs. Jacksonville, Dec. 30, 2012 (p-2) Jeremy Ross, Detroit vs. Philadelphia,

Dec. 8. 2013 (p-1, k-1)

Nyheim Hines, Indianapolis vs. Carolina, Dec. 22, 2019 (p-2); Buffalo vs. New England, Jan. 8, 2023 (k-2)

#### **FUMBLES**

Most Fumbles, Career

166 Brett Favre, Atlanta, 1991; Green Bay, 1992-2007; N.Y. Jets, 2008; Minnesota, 2009-10

Warren Moon, Hou. Oilers, 1984-93; Minnesota, 1994-96; Seattle, 1997-98; Kansas City, 1999-2000

Dave Krieg, Seattle, 1980-91; Kansas City, 1992-93; Detroit, 1994; Arizona, 1995 Chi. Bears, 1996; Tennessee, 1997-98

Most Fumbles, Season

Kerry Collins, N.Y. Giants, 2001 Daunte Culpepper, Minnesota, 2002 Tony Banks, St.L. Rams, 1996

David Carr, Hou. Texans, 2002

Dave Krieg, Seattle, 1989 Warren Moon, Hou. Oilers, 1990 Daniel Jones, N.Y. Giants, 2019

Most Fumbles, Game

7 Len Dawson, Kansas City vs. S.D. Chargers, Nov. 15, 1964

Sam Etcheverry, St.L. Cardinals vs. N.Y. Giants, Sept, 17, 1961

Dave Krieg, Seattle vs. Kansas City, Nov. 5, 1989 Brett Favre, Green Bay vs. Tampa Bay, Dec. 7, 1998 Kurt Warner, St.L. Rams vs. N.Y. Giants, Sept. 7, 2003

Chad Pennington, N.Y. Jets vs. Kansas City, Sept. 11, 2005

5 Paul Christman, Chi. Cardinals vs. Green Bay, Nov. 10, 1946

Joe Perry, San Francisco vs. Cle. Browns, Nov. 12, 1950

Charlie Conerly, N.Y. Giants vs. San Francisco, Dec. 1, 1957

Tom Yewcic, Bos. Patriots vs. Oak. Raiders, Dec. 16, 1962



### **FUMBLES**

Jack Kemp, Buffalo vs. Hou. Oilers, Oct. 29, 1967 Roman Gabriel, Philadelphia vs. Oak. Raiders, Nov. 21, 1976

Randall Cunningham, Philadelphia vs. L.A. Raiders. Nov. 30, 1986 (ot)

Willie Totten, Buffalo vs. Indianapolis, Oct. 4, 1987 Dave Walter, Cincinnati vs. Seattle, Oct. 11, 1987 Dave Krieg, Seattle vs. S.D. Chargers, Nov. 25, 1990 (ot)

Andre Ware, Detroit vs. Green Bay, Dec. 6, 1992 Steve Beuerlein, Carolina vs. San Francisco, Nov. 8, 1998

Patrick Ramsey, Washington vs. Green Bay, Oct. 20, 2002

Eli Manning, N.Y. Giants vs. Buffalo, Dec. 23, 2007 Josh Johnson, Tampa Bay vs. Carolina, Oct. 18, 2009

Matthew Stafford, Detroit vs. Philadelphia, Dec. 8, 2013

#### **FUMBLES RECOVERED**

Most Fumbles Recovered, Career, Own and Opponents' 56 Warren Moon, Hou. Oilers, 1984-93; Minnesota,

1994-96; Seattle, 1997-98; Kansas City, 1999-2000 (56 own)

47 Dave Krieg, Seattle, 1980-91; Kansas City, 1992-93; Detroit, 1994; Arizona, 1995; Chi. Bears, 1996; Tennessee, 1997-98 (47 own)

45 Boomer Esiason, Cincinnati, 1984-92, 1997; N.Y. Jets, 1993-95; Arizona, 1996 (45 own)

Most Fumbles Recovered, Season, Own and Opponents'

13 Kyler Murray, Arizona, 2021 (13 own)

David Carr, Hou. Texans, 2002 (12 own)

Don Hultz, Minnesota, 1963 (9 opp) Dave Krieg, Seattle, 1989 (9 own) Brian Griese, Denver, 1999 (9 own) Jon Kitna, Seattle, 2000 (9 own)

Carson Wentz, Philadelphia, 2019 (9 own)
Most Fumbles Recovered, Game, Own and Opponents'

4 Otto Graham, Cle. Browns vs. N.Y. Giants, Oct. 25, 1953 (4 own)

Sam Etcheverry, St.L. Cardinals vs. N.Y. Giants, Sept. 17, 1961 (4 own) Roman Gabriel, L.A. Rams vs. San Francisco,

Oct. 12, 1969 (4 own)

Randall Cunningham, Philadelphia vs. L.A. Raiders, Nov. 30, 1986 (ot) (4 own) Joe Ferguson, Buffalo vs. Miami, Sept. 18, 1977

(4 own)

Tony Romo, Dal. Cowboys vs. Washington, Sept. 26, 2011 (4-own)

Patrick Peterson, Arizona vs. Miami, Sept. 30, 2012 (ot) (3 own, 1 opp) Jay Cutler, Miami vs. Buffalo, Dec. 17, 2017 (4 own) Kyler Murray, Arizona vs. Cle. Browns, Oct. 17, 2021 (4 own) Baker Mayfield, Carolina vs. Cle. Browns, Sept. 11, 2022 (4 own)

3 By many players

#### OWN FUMBLES RECOVERED

Most Own Fumbles Recovered, Career

56 Warren Moon, Hou. Oilers, 1984-93; Minnesota, 1994-96; Seattle, 1997-98; Kansas City, 1999-2000

47 Dave Krieg, Seattle, 1980-91; Kansas City, 1992-93; Detroit, 1994; Arizona, 1995; Chi. Bears, 1996; Tennessee, 1997-98

45 Boomer Esiason, Cincinnati, 1984-92, 1997; N.Y. Jets, 1993-95; Arizona, 1996

#### Most Own Fumbles Recovered, Season

13 Kyler Murray, Arizona, 2021

David Carr, Hou. Texans, 2002

Dave Krieg, Seattle, 1989 Brian Griese, Denver, 1999

### **ALL-TIME RECORDS**

Jon Kitna, Seattle, 2000 Carson Wentz, Philadelphia, 2019

Most Own Fumbles Recovered, Game

4 Otto Graham, Cle. Browns vs. N.Y. Giants, Oct. 25, 1953

Sam Etcheverry, St.L. Cardinals vs. N.Y. Giants, Sept. 17, 1961

Roman Gabriel, L.A. Rams vs. San Francisco, Oct. 12, 1969

Joe Ferguson, Buffalo vs. Miami, Sept. 18, 1977 Randall Cunningham, Philadelphia vs. L.A. Raiders, Nov. 30, 1986 (ot)

Tony Romo, Dal. Cowboys vs. Washington, Sept. 26, 2011 Jay Cutler, Miami vs. Buffalo, Dec. 17, 2017 Kyler Murray, Arizona vs. Cle. Browns, Oct. 17, 2021 Baker Mayfield, Carolina vs. Cle. Browns, Sept. 11, 2022

3 By many players

#### OPPONENTS' FUMBLES RECOVERED

Most Opponents' Fumbles Recovered, Career

29 Jim Marshall, Cle. Browns, 1960; Minnesota, 1961-79

Jason Taylor, Miami, 1997-2007; Washington, 2008; Miami, 2009; N.Y. Jets, 2010; Miami, 2011

28 Rickey Jackson, New Orleans, 1981-93;

San Francisco, 1994-95

26 Kevin Greene, L.A. Rams, 1985-92; Pittsburgh,
1993-95; Carolina, 1996; San Francisco, 1997;

Carolina, 1998-99 Cornelius Bennett, Buffalo, 1987-95; Atlanta, 1996-98; Indianapolis, 1999-2000

Most Opponents' Fumbles Recovered, Season

Don Hultz, Minnesota, 1963

Joe Schmidt, Detroit, 1955

Alan Page, Minnesota, 1970 Jack Lambert, Pittsburgh, 1976 Ray Childress, Hou. Oilers, 1988 Rickey Jackson, New Orleans, 1990

Most Opponents' Fumbles Recovered, Game

Corwin Clatt, Chi. Cardinals vs. Detroit, Nov. 6, 1949 Vic Sears, Philadelphia vs. Green Bay, Nov. 2, 1952 Ed Beatty, San Francisco vs. L.A. Rams, Oct. 7, 1956 Ron Carroll, Hou. Oilers vs. Cincinnati, Oct. 27, 1974 Maurice Spencer, New Orleans vs. Atlanta, Oct. 10, 1976

Steve Nelson, New England vs. Philadelphia, Oct. 8, 1978

Charles Jackson, Kansas City vs. Pittsburgh,

Willie Buchanon, S.D. Chargers vs. Denver, Sept. 27, 1981 Joey Browner, Minnesota vs. San Francisco,

Sept. 8, 1985

Ray Childress, Hou. Oilers vs. Washington,

Oct. 30, 1988 John Thierry, Chi. Bears vs. Hou. Oilers, Oct. 22, 1995

Stephen Boyd, Detroit vs. Chi. Bears, Oct. 4, 1998

Darryl Williams, Seattle vs. Kansas City, Oct. 4, 1998 Rod Woodson, Oak. Raiders vs. Pittsburgh, Sept. 15, 2002 Brian Young, St.L. Rams vs. Bal. Ravens, Nov. 9, 2003

2 By many players

## YARDS RETURNING FUMBLES

Longest Fumble Run (All TDs)

104 Jack Tatum, Oak. Raiders vs. Green Bay, Sept. 24, 1972 Aeneas Williams, Arizona vs. Washington, Nov. 5, 2000

102 Travis Davis, Pittsburgh vs. Carolina, Dec. 26, 1999

Chris Martin, Kansas City vs. Miami, Oct. 13, 1991 Bashaud Breeland, Kansas City vs. Detroit, Sept. 29, 2019



#### **TOUCHDOWNS**

Most Touchdowns, Career (Total)

- Jason Taylor, Miami, 1997-2007; Washington, 2008;
   Miami, 2009; N.Y. Jets, 2010; Miami, 2011
   Jessie Tuggle, Atlanta, 1987-2000
   DeAngelo Hall, Atlanta, 2004-07; Oak. Raiders, 2008; Washington, 2008-17
- Bill Thompson, Denver, 1969-1981 Derrick Thomas, Kansas City, 1989-99 Keith Bulluck, Tennessee, 2000-09; N.Y. Giants, 2010 Ronde Barber, Tampa Bay, 1997-2012 Osi Umenyiora, N.Y. Giants, 2003-12;

Atlanta, 2013-14 Most Touchdowns, Season (Total)

2 Harold McPhail, Bos. Redskins, 1934 Harry Ebding, Detroit, 1937 John Morelli, Bos. Yanks, 1944 Frank Maznicki, Bos. Yanks, 1947 Fred (Dippy) Evans, Chi. Bears, 1948 Ralph Heywood, Bos. Yanks, 1948 Art Tait, N.Y. Yanks, 1951
John Dwyer, L.A. Rams, 1952
Leo Sugar, Chi. Cardinals, 1957
Doug Cline, Hou. Oilers, 1961 Jim Bradshaw, Pittsburgh, 1964 Royce Berry, Cincinnati, 1970 Ahmad Rashad, Buffalo, 1974 Tim Gray, Kansas City, 1977 Charles Phillips, Oak. Raiders, 1978 Kenny Johnson, Atlanta, 1981 George Martin, N.Y. Giants, 1981 Del Rodgers, Green Bay, 1982 Mike Douglass, Green Bay, 1983 Shelton Robinson, Seattle, 1983 Erik McMillan, N.Y. Jets, 1989 Les Miller, S.D. Chargers, 1990 Seth Joyner, Philadelphia, 1991 Robert Goff, New Orleans, 1992 Willie Clay, Detroit, 1993 Tyrone Hughes, New Orleans, 1994 Chad Brown, Seattle, 1997 Marcus Robertson, Tennessee, 1997 Dwayne Rudd, Minnesota, 1998 Keith McKenzie, Green Bay, 1999 Ronde Barber, Tampa Bay, 2004 Leonard Little, St.L. Rams, 2004 Antwan Odom, Tennessee, 2005 Adalius Thomas, Bal. Ravens, 2005 Kevin Curtis, Philadelphia, 2007 Kerry Rhodes, Arizona, 2010 Juqua Parker, Philadelphia, 2011 Bobby Wagner, Seattle, 2015 Reshad Jones, Miami, 2017 Tavon Young, Bal. Ravens, 2018 Marlon Humphrey, Bal. Ravens, 2019 Ndamukong Suh, Tampa Bay, 2019 Devin White, Tampa Bay, 2019 Jeremy Chinn, Carolina, 2020 Darius Slay, Philadelphia, 2021 Denzel Ward, Cle. Browns, 2022

Most Touchdowns, Career (Own recovered)

Ken Kavanaugh, Chi. Bears, 1940-41, 1945-50 Mike Ditka, Chi. Bears, 1961-66; Philadelphia, 1967-68; Dal. Cowboys, 1969-72 Gail Cogal, 2007-73

Atlanta, 1969-70

Ahmad Rashad, St.L. Cardinals, 1972-73; Buffalo, 1974; Minnesota, 1976-82 Jim Mitchell, Atlanta, 1969-79 Drew Pearson, Dal. Cowboys, 1973-83

Del Rodgers, Green Bay, 1982, 1984; San Francisco,

Alan Ricard, Bal. Ravens, 2001-05 Kevin Curtis, St.L. Rams, 2003-06; Philadelphia, 2007-09; Miami, 2010

#### **FUMBLES-NET YARDS**

Most Touchdowns, Season (Own recovered)

- 2 Ahmad Rashad, Buffalo, 1974 Del Rodgers, Green Bay, 1982 Kevin Curtis, Philadelphia, 2007

1 By many players
Most Touchdowns, Career (Opponents' recovered)

- 6 Jason Taylor, Miami, 1997-2007; Washington, 2008; Miami, 2009; N.Y. Jets, 2010; Miami, 2011
- Jessie Tuggle, Atlanta, 1987-2000 DeAngelo Hall, Atlanta, 2004-07; Oak. Raiders, 2008; Washington, 2008-17
- Derrick Thomas, Kansas City, 1989-99 Keith Bulluck, Tennessee, 2000-09; N.Y. Giants, 2010

Ronde Barber, Tampa Bay, 1997-2012 Osi Umenyiora, N.Y. Giants, 2003-12; Atlanta, 2013-14

Most Touchdowns, Season (Opponents' recovered)

2 Harold McPhail, Bos. Redskins, 1934

Harry Ebding, Detroit, 1937 John Morelli, Bos. Yanks, 1944 Frank Maznicki, Bos. Yanks, 1947 Fred (Dippy) Evans, Chi. Bears, 1948 Ralph Heywood, Bos. Yanks, 1948 Art Tait, N.Y. Yanks, 1951 John Dwyer, L.A. Rams, 1952 Leo Sugar, Chi. Cardinals, 1957 Doug Cline, Hou. Oilers, 1961 Jim Bradshaw, Pittsburgh, 1964 Sill Bradstraw, Pillsburgh, 1994 Royce Berry, Cincinnati, 1970 Tim Gray, Kansas City, 1977 Charles Phillips, Oak. Raiders, 1978 Kenny Johnson, Atlanta, 1981 George Martin, N.Y. Giants, 1981 Mike Douglass, Green Bay, 1983 Shelton Robinson, Seattle, 1983 Erik McMillan, N.Y. Jets, 1989 Les Miller, S.D. Chargers, 1990 Seth Joyner, Philadelphia, 1991 Robert Goff, New Orleans, 1992 Willie Clay, Detroit, 1993 Tyrone Hughes, New Orleans, 1994 Chad Brown, Seattle, 1997 Marcus Robertson, Tennessee, 1997 Dwayne Rudd, Minnesota, 1998 Keith McKenzie, Green Bay, 1999 Ronde Barber, Tampa Bay, 2004 Leonard Little, St.L. Rams, 2004 Antwan Odom, Tennessee, 2005 Adalius Thomas, Bal. Ravens, 2005 Kerry Rhodes, Arizona, 2010 Jugua Parker, Philadelphia, 2011 Bobby Wagner, Seattle, 2015 Reshad Jones, Miami, 2017 Tavon Young, Bal. Ravens, 2018 Marlon Humphrey, Bal. Ravens, 2019 Ndamukong Suh, Tampa Bay, 2019 Devin White, Tampa Bay, 2019 Jeremy Chinn, Carolina, 2020 Darius Slay, Philadelphia, 2021 Denzel Ward, Cle. Browns, 2022

Most Touchdowns, Game (Opponents' recovered)

2 Fred (Dippy) Evans, Chi. Bears vs. Washington, Nov. 28, 1948 Jeremy Chinn, Carolina vs. Minnesota, Nov. 29, 2020

#### **COMBINED NET YARDS GAINED**

Rushing, receiving, interception returns, punt returns, kickoff returns, and fumble returns

Most Seasons Leading League

- 5 Jim Brown, Cle. Browns, 1958-61, 1964
- Brian Mitchell, Washington, 1994-96, 1998 Cliff Battles, Bos. Redskins, 1932-33;

Washington, 1937 Gale Sayers, Chi. Bears, 1965-67 Eric Dickerson, L.A. Rams, 1983-84, 1986 Thurman Thomas, Buffalo, 1989, 1991-92



2023 NFL Record & Fact Book



### **NET YARDS-SACKS**

### **ALL-TIME RECORDS**

#### Most Consecutive Seasons Leading League

- 4 Jim Brown, Cle. Browns, 1958-61 3 Gale Sayers, Chi. Bears, 1965-67 Brian Mitchell, Washington, 1994-96 2 Cliff Battles, Bos. Redskins, 1932-33 Charley Trippi, Chi. Cardinals, 1948-49

Timmy Brown, Philadelphia, 1962-63

Floyd Little, Denver, 1967-68 James Brooks, S.D. Chargers, 1981-82

Eric Dickerson, L.A. Rams, 1983-84 Thurman Thomas, Buffalo, 1991-92

Dante Hall, Kansas City, 2003-04

#### **ATTEMPTS**

### Most Attempts, Career

- 4,939 Emmitt Smith. Dal. Cowboys, 1990-2002; Arizona, 2003-04
- 4,368 Walter Payton, Chi. Bears, 1975-87 4,230 Frank Gore, San Francisco, 2005-14; Indianapolis, 2015-17; Miami, 2018; Buffalo, 2019, N.Y. Jets, 2020

#### Most Attempts, Season

- 496 James Wilder, Tamp Bay, 1984 458 Larry Johnson, Kansas City, 2006 455 Eddie George, Tennessee, 2000

#### Most Attempts, Rookie, Season

- 442 Eric Dickerson, L.A. Rams, 1983
- 433 Edgerrin James, Indianapolis, 1999
  - 401 Curtis Martin, New England, 1995

- Most Attempts, Game 48 James Wilder, Tampa Bay vs. Pittsburgh, Oct. 30, 1983 LaDainian Tomlinson, S.D. Chargers vs. Denver, Dec. 1, 2002 (ot)
  - James Wilder, Tampa Bay vs. Green Bay, Sept. 30, 1984 (ot)
  - Terrell Davis, Denver vs. Buffalo, Oct. 26, 1997 (ot) 46 Gerald Riggs, Atlanta vs. L.A. Rams, Nov. 17, 1985

#### YARDS GAINED

- Most Yards Gained, Career
  23,546 Jerry Rice, San Francisco, 1985-2000; Oak. Raiders,
  2001-04; Seattle, 2004
  - 23,330 Brian Mitchell, Washington, 1990-99; Philadelphia,
- 2000-02; N.Y. Giants, 2003 21,803 Walter Payton, Chi. Bears, 1975-87

### Most Yards Gained, Season

- 2,696 Darren Sproles, New Orleans, 2011 2,690 Derrick Mason, Tennessee, 2000 2,647 Michael Lewis, New Orleans, 2002

#### Most Yards Gained, Rookie, Season

- 2.317 Tim Brown, L.A. Raiders, 1988
- 2,272 Gale Sayers, Chi. Bears, 1965
- 2,250 Maurice Jones-Drew, Jacksonville, 2006

#### Most Yards Gained, Game

- 404 Glyn Milburn, Denver vs. Seattle, Dec. 10, 1995
- 373 Billy Cannon, Hou. Oilers vs. N.Y. Titans, Dec. 10. 1961
- Adrian Peterson, Minnesota vs. Chi. Bears, Oct. 14, 2007

#### **SACKS**

Sacks have been compiled since 1982.

### Most Seasons Leading League

Mark Gastineau, N.Y. Jets, 1983-84 Reggie White, Philadelphia, 1987-88 Kevin Greene, Pittsburgh, 1994; Carolina, 1996 Michael Strahan, N.Y. Ğiants, 2001, 2003 DeMarcus Ware, Dal. Cowboys, 2008, 2010 Jared Allen, Kansas City, 2007; Minnesota, 2011 J.J. Watt, Hou. Texans, 2012, 2015 T.J. Watt, Pittsburgh, 2020-21

#### Most Sacks, Career

- 200.0 Bruce Smith, Buffalo, 1985-99; Washington, 2000-03
- Reggie White, Philadelphia, 1985-92; Green Bay, 198.0 1993-98; Carolina, 2000
- 160.0 Kevin Greene, L.A. Rams, 1985-92; Pittsburgh, 1993-95; Carolina, 1996, 1998-99; San Francisco, 1997

#### Most Sacks, Season

- 22.5 Michael Strahan, N.Y. Giants, 2001
- T.J. Watt, Pittsburgh, 2021 22.0 Mark Gastineau, N.Y. Jets, 1984
- Jared Allen, Minnesota, 2011 Justin Houston, Kansas City, 2014
- 21.0 Reggie White, Philadelphia, 1987 Chris Doleman, Minnesota, 1989

#### Most Sacks, Rookie, Season

- 14.5 Jevon Kearse, Tennessee, 1999 14.0 Aldon Smith, San Francisco, 2011
- 13.0 Dwight Freeney, Indianapolis, 2002 Micah Parsons, Dal. Cowboys, 2021

#### Most Sacks, Game

- 7.0 Derrick Thomas, Kansas City vs. Seattle, Nov. 11, 1990
  - 6.0 Fred Dean, San Francisco vs. New Orleans, Nov. 13, 1983
    - Derrick Thomas, Kansas City vs. Oak. Raiders, Sept. 6, 1998
    - Osi Umenyiora, N.Y. Giants vs. Philadelphia, Sept. 30, 2007
    - Adrian Clayborn, Atlanta vs. Dal. Cowboys, Nov. 12, 2017
  - William Gay, Detroit vs. Tampa Bay, Sept. 4, 1983 Aldon Smith, San Francisco vs. Chi. Bears, Nov. 19, 2012

#### Most Seasons, 10 or More Sacks

- Bruce Smith, Buffalo, 1986-90, 1992-98; Washington, 2000
- Reggie White, Philadelphia, 1985-92; Green Bay, 1993, 1995, 1997-98 12
- Kevin Greene, L.A. Rams, 1988-90, 1992; Pittsburgh, 1993-94; Carolina, 1996, 1998-99; San Francisco, 1997
  - Julius Peppers, Carolina, 2002, 2004-06, 2008-09; Chi. Bears, 2011-12; Green Bay, 2015; Carolina, 2017

#### Most Consecutive Seasons, 10 or More Sacks

- Reggie White, Philadelphia, 1985-92; Green Bay, 1993
- John Randle, Minnesota, 1992-99
- Lawrence Taylor, N.Y. Giants, 1984-90 Bruce Smith, Buffalo, 1992-98 DeMarcus Ware, Dal. Cowboys, 2006-12

## Jared Allen, Kansas City, 2007; Minnesota, 2008-13

#### Most Consecutive Games, Sack

- Chris Jones, Kansas City, 2018 Simon Fletcher, Denver, Nov. 15, 1992-Sept. 20, 1993 10 DeMarcus Ware, Dal. Cowboys, Dec. 16, 2007-Oct. 19, 2008
- Bruce Smith, Buffalo, Nov. 16, 1986-Oct. 25, 1987 Kevin Greene, San Francisco-Carolina, Dec. 7, 1997-Oct. 18, 1998

Dwight Freeney, Indianapolis, Dec. 18, 2008-Nov. 8, 2009

Trey Hendrickson, Cincinnati, Oct. 10-Dec. 12, 2021

#### **MISCELLANEOUS**

## Longest Return of Missed Field Goal (All TDs)

- 109 Antonio Cromartie, S.D. Chargers vs. Minnesota, Nov. 4, 2007
- Jamal Agnew, Jacksonville vs. Arizona, Sept. 26, 2021 108 Nathan Vasher, Chi. Bears vs. San Francisco,
- Nov. 13, 2005 Devin Hester, Chi. Bears vs. N.Y. Giants, Nov. 12, 2006
- 107 Chris McAlister, Bal. Ravens vs. Denver, Sept. 30, 2002



#### CHAMPIONSHIPS-GAMES WON

#### **TEAM RECORDS**

#### **CHAMPIONSHIPS**

#### Most Seasons League Champion

- 13 Green Bay, 1929-31, 1936, 1939, 1944, 1961-62, 1965-67, 1996, 2010
- Chi. Bears, 1921, 1932-33, 1940-41, 1943, 1946, 1963, 1985
- N.Y. Giants, 1927, 1934, 1938, 1956, 1986, 1990, 2007, 2011

#### Most Consecutive Seasons League Champion

- 3 Green Bay, 1929-31 Green Bay, 1965-67 2 Canton, 1922-23
- - Chi. Bears, 1932-33 Chi. Bears, 1940-41

  - Philadelphia, 1948-49
  - Detroit, 1952-53
  - Cle. Browns, 1954-55
  - Bal. Colts, 1958-59
- Hou. Oilers, 1960-61
- Green Bay, 1961-62
- Buffalo, 1964-65 Miami, 1972-73
- Pittsburgh, 1974-75 Pittsburgh, 1978-79
- San Francisco, 1988-89 Dal. Cowboys, 1992-93
- Denver, 1997-98
- New England, 2003-04

- Most Times Finishing First, Regular Season
  29 Green Bay, 1929-31, 1936, 1938-39, 1944, 1960-62,
  1965-67, 1972, 1995-97, 2002-04, 2007, 2011-14, 2016, 2019-21
  - Dal. Cowboys, 1966-71, 1973, 1976-79, 1981, 1985 1992-96, 1998, 2007, 2009, 2014, 2016, 2018, 2021
  - 24 Pittsburgh, 1972, 1974-79, 1983-84, 1992, 1994-97, 2001-02, 2004, 2007-08, 2010, 2014, 2016-17, 2020

## Most Consecutive Times Finishing First, Regular Season

- 11 New England, 2009-19 7 L.A. Rams, 1973-79
- Kansas City, 2016-22
- Cle. Browns, 1950-55 Dal. Cowboys, 1966-71 Minnesota, 1973-78
  - Pittsburgh, 1974-79

#### **GAMES WON**

#### Most Consecutive Games Won

- 23 Indianapolis, 2008-09
- 21 New England, 2006-08
- 18 New England, 2003-04 Carolina, 2014-15

#### Most Consecutive Games Without Defeat

- 27 Canton, 1921-23, 1925 (won 24, tied 3) 24 Chi. Bears, 1941-43 (won 23, tied 1) 23 Green Bay, 1928-30 (won 21, tied 2)
- Indianapolis, 2008-09 (won 23)

#### Most Games Won, Season

- 16 New England, 2007
- 15 San Francisco, 1984 Chi. Bears, 1985
  - Minnesota, 1998 Pittsburgh, 2004
  - Green Bay, 2011
  - Carolina, 2015
- 14 By many teams

#### Most Consecutive Games Won, Season

- 16 New England, 2007, entire season
- Miami, 1972, entire season Pittsburgh, 2004
  - Indianapolis, 2009
  - Carolina, 2015
- Chi. Bears, 1934, entire season Denver, 1998
  - Indianapolis, 2005 New Orleans, 2009

#### Green Bay, 2011 Most Consecutive Games Won, Start of Season

- 16 New England, 2007, entire season
- 14 Miami, 1972, entire season Indianapolis, 2009
  - Carolina, 2015
  - Chi. Bears, 1934, entire season Denver, 1998
  - Indianapolis, 2005
  - New Orleans, 2009
  - Green Bay, 2011

### Most Consecutive Games Won, End of Season

- 16 New England, 2007, entire season
  14 Miami, 1972, entire season
- Pittsburgh, 2004
- 13 Chi. Bears, 1934, entire season

#### Most Consecutive Games Without Defeat, Season

- 16 New England, 2007 (won 16), entire season
  - 14 Miami, 1972 (won 14), entire season Pittsburgh, 2004 (won 14)
    - Indianapolis, 2009 (won 14)
      - Carolina, 2015 (won 14)
  - Chi. Bears, 1926 (won 11, tied 2) Green Bay, 1929 (won 12, tied 1)
    - Chi. Bears, 1934 (won 13), entire season Bal. Colts, 1967 (won 11, tied 2)
    - Denver, 1998 (won 13) Indianapolis, 2005 (won 13)
    - New Orleans, 2009 (won 13)
    - Green Bay, 2011 (won 13)

## Most Consecutive Games Without Defeat, Start of Season

- 16 New England, 2007 (won 16), entire season
- 14 Miami, 1972 (won 14), entire season Indianapolis, 2009 (won 14)
  - Carolina, 2015 (won 14)
- Chi. Bears, 1926 (won 11, tied 2)
- Green Bay, 1929 (won 12, tied 1), entire season Chi. Bears, 1934 (won 13), entire season Bal. Colts, 1967 (won 11, tied 2)
- Denver, 1998 (won 13)
- Indianapolis, 2005 (won 13)
- New Orleans, 2009 (won 13)
- Green Bay, 2011 (won 13)

## Most Consecutive Games Without Defeat, End of Season

- 16 New England, 2007 (won 16), entire season Miami, 1972 (won 14), entire season
- Pittsburgh, 2004 (won 14)
- Green Bay, 1929 (won 12, tied 1), entire season Chi. Bears, 1934 (won 13), entire season

## Most Consecutive Home Games Won 27 Miami, 1971-74

- 25 Green Bay, 1995-98
- 24 Denver, 1996-98 Most Consecutive Home Games Without Defeat

- 29 Green Bay, 1928-33 (won 26, tied 3) 27 Miami, 1971-74 (won 27) 25 Green Bay, 1995-98 (won 25)

#### Most Consecutive Road Games Won

- 18 San Francisco, 1988-90 14 New England, 2016-17
- 12 New England, 2006-08

#### Most Consecutive Road Games Without Defeat

- 18 San Francisco, 1988-90 (won 18)
- 14 New England, 2016-17 (won 14)

### **GAMES LOST**

#### **ALL-TIME RECORDS**

#### Most Shutout Games Won or Tied, Season

- 10 Pottsville, 1926 (won 9, tied 1)
- N.Y. Giants, 1927 (won 9, tied 1) Akron, 1921 (won 8, tied 1) Canton, 1922 (won 7, tied 2) Frankford, 1926 (won 9) Frankford, 1929 (won 6, tied 3)
- 8 By many teams

#### Most Consecutive Shutout Games Won or Tied

- 13 Akron, 1920-21 (won 10, tied 3)
  7 Pottsville, 1926 (won 6, tied 1)
- Detroit, 1934 (won 7)
- Buffalo, 1920-21 (won 5, tied 1) Frankford, 1926 (won 6) Detroit, 1926 (won 4, tied 2)
- N.Y. Giants, 1926-27 (won 5, tied 1)

#### **GAMES LOST**

#### Most Consecutive Games Lost

- 26 Tampa Bay, 1976-7720 Jacksonville, 2020-21
- Chi. Cardinals, 1942-43, 1945 Oak. Raiders, 1961-62 Detroit, 2007-09

#### Most Consecutive Games Without Victory

- 26 Tampa Bay, 1976-77 (lost 26)
- 23 Rochester, 1922-25 (lost 21, tied 2)
  Washington, 1960-61 (lost 20, tied 3)
  20 Jacksonville, 2020-21 (lost 20)

#### Most Games Lost, Season

- 16 Detroit, 2008
- Cle. Browns, 2017 15 New Orleans, 1980
  - Dal. Cowboys, 1989 New England, 1990

  - Indianapolis, 1991
  - N.Y. Jets, 1996 S.D. Chargers, 2000
  - Carolina, 2001
  - Miami, 2007
  - St.L. Rams, 2009 Cle. Browns, 2016
  - Jacksonville, 2020
- 14 By many teams

#### Most Consecutive Games Lost, Season

- 16 Detroit, 2008, entire season Cle. Browns, 2017, entire season
- 15 Carolina, 2001
- Jacksonville, 2020
- 14 Tampa Bay, 1976
  - New Orleans, 1980
  - Bal. Colts, 1981
  - New England, 1990
  - Hou. Texans, 2013
- Cle. Browns, 2016

#### Most Consecutive Games Lost, Start of Season

- 16 Detroit, 2008, entire season
- Cle. Browns, 2017, entire season Tampa Bay, 1976, entire season New Orleans, 1980
- Cle. Browns, 2016 13 Oak. Raiders, 1962

  - Indianapolis, 1986
  - Miami. 2007 Indianapolis, 2011

#### N.Y. Jets, 2020

#### Most Consecutive Games Lost, End of Season

- 16 Detroit, 2008, entire season
- Cle. Browns, 2017, entire season
- 15 Carolina, 2001
- Jacksonville, 2020
- 14 Tampa Bay, 1976, entire season New England, 1990 Hou. Texans, 2013

Most Consecutive Games Without Victory, Season

- 16 Detroit, 2008 (lost 16), entire season Cle. Browns, 2017 (lost 16), entire season Carolina, 2001 (lost 15)
- Jacksonville, 2020 (lost 15)
- 14 Tampa Bay, 1976 (lost 14), entire season New Orleans, 1980 (lost 14) Bal. Colts, 1981 (lost 14)
  - New England, 1990 (lost 14)

## Hou. Texans, 2013 (lost 14) Cle. Browns, 2016 (lost 14) Most Consecutive Games Without Victory, Start of Season

- 16 Detroit, 2008 (lost 16), entire season Cle. Browns, 2017 (lost 16), entire season
- 14 Tampa Bay, 1976 (lost 14), entire season
- New Orleans, 1980 (lost 14)
  Cle. Browns, 2016 (lost 14)
  Washington, 1961 (lost 12, tied 1)
  Oak. Raiders, 1962 (lost 13)

  - Indianapolis, 1986 (lost 13) Miami, 2007 (lost 13)
  - Indianapolis, 2011 (lost 13)
  - N.Y. Jets, 2020 (lost 13)

## Most Consecutive Games Without Victory, End of Season

- 16 Detroit, 2008 (lost 16), entire season
  - Cle. Browns, 2017 (lost 16), entire season
- Carolina, 2001 (lost 15)
- Jacksonville, 2020 (lost 15) Tampa Bay, 1976, (lost 14), entire season New England, 1990 (lost 14)

  - Hou. Texans, 2013 (lost 14)
- Most Consecutive Home Games Lost 14 Dal. Cowboys, 1988-89 St.L. Rams, 2008-10

  - 13 Hou. Oilers, 1972-73
  - Tampa Bay, 1976-77 N.Y. Jets, 1995-97
  - 11 Oak. Raiders, 1961-62
    - L.A. Rams, 1961-63 Cincinnati, 1998-99

    - Tampa Bay, 2013-15 Tennessee, 2014-15
    - San Francisco, 2016-17

### Most Consecutive Home Games Without Victory

- 14 Dal. Cowboys, 1988-89 (lost 14)
- St.L. Rams, 2008-10 (lost 14) 13 Hou. Oilers, 1972-73 (lost 13)
- Tampa Bay, 1976-77 (lost 13) N.Y. Jets, 1995-97 (lost 13)
  - Philadelphia, 1936-38 (lost 12, tied 1)

#### Most Consecutive Road Games Lost

- 26 Detroit, 2007-10
- Cle. Browns, 2015-18
- 24 Detroit, 2001-03

### Most Consecutive Road Games Without Victory

- 26 Detroit, 2007-10 (lost 26)
- Cle. Browns, 2015-18 (lost 25) 24 Detroit, 2001-03 (lost 24)
- Most Shutout Games Lost or Tied, Season

- 8 Frankford, 1927 (lost 6, tied 2) Brooklyn, 1931 (lost 8)
- 7 Dayton, 1925 (lost 6, tied 1) Orange, 1929 (lost 4, tied 3)
- Frankford, 1931 (lost 6, tied 1) 6 By many teams

## Most Consecutive Shutout Games Lost or Tied

- Rochester, 1922-24 (lost 8) Hammond, 1922-23 (lost 6, tied 1)
- 6 Providence, 1926-27 (lost 5, tied 1) Brooklyn, 1942-43 (lost 6)



#### TIE GAMES

- Most Tie Games, Season 6 Chi. Bears, 1932 5 Frankford, 1929
  - Chi. Bears, 1924 Orange, 1929

#### Portsmouth, 1932 Most Consecutive Tie Games

- 3 Chi. Bears, 1932
- 2 By many teams

#### SCORING

- Most Seasons Leading League
  10 Chi. Bears, 1932, 1934-35, 1939, 1941-43, 1946-47, 1956
  LA./St.L. Rams, 1950-52, 1957, 1967, 1973,
  1999-2001, 2017
  - Green Bay, 1931, 1936-38, 1961-62, 1996, 2011, 2014, 2020
  - San Francisco, 1953, 1965, 1970, 1987, 1989, 1992-95
  - S.D. Chargers, 1963, 1965, 1981-82, 1985, 2006 Dal. Cowboys, 1966, 1968, 1971, 1978, 1980, 2021

#### Most Consecutive Seasons Leading League

- San Francisco, 1992-95
- Green Bay, 1936-38
- Chi. Bears, 1941-43 L.A. Rams, 1950-52
- Oak. Raiders, 1967-69
- St.L. Rams, 1999-2001
- 2 By many teams

#### **POINTS**

#### Most Points, Season

- 606 Denver, 2013
- New England, 2007
- Kansas City, 2018

### Fewest Points, Season (Since 1932)

- Cin. Reds/St.L. Gunners, 1934 Cin. Reds, 1933

  - Detroit, 1942 Pittsburgh, 1934
  - Philadelphia, 1936

#### Most Points, Game

- 72 Washington vs. N.Y. Giants, Nov. 27, 1966
- L.A. Rams vs. Bal. Colts, Oct. 22, 1950
   Rochester vs. \*Fort Porter, Oct. 10, 1920
- \*Not a member of the American Professional Football Association
- 65 Chi. Cardinals vs. N.Y. Bulldogs, Nov. 13, 1949 L.A. Rams vs. Detroit, Oct. 29, 1950

#### Most Points, Both Teams, Game

- 113 Washington (72) vs. N.Y. Giants (41), Nov. 27, 1966
- 106 Cincinnati (58) vs. Cle. Browns (48), Nov. 28, 2004
- 105 L.A. Rams (54) vs. Kansas City (51), Nov. 19, 2018

### Fewest Points, Both Teams, Game

0 In many games. Last time: N.Y. Giants vs. Detroit, Nov. 7, 1943

#### Most Points, Shutout Victory, Game

- Rochester vs. \*Fort Porter, Oct. 10, 1920 Not a member of the American Professional Football Association
- 64 Philadelphia vs. Cin. Reds, Nov. 6, 1934
- 62 Akron vs. Oorang, Oct. 29, 1922

#### Most Consecutive Games Scoring

- 420 San Francisco, 1977-2004
- 394 Denver, 1992-2017

375 Indianapolis, 1994-2017 Fewest Points, Shutout Victory, Game 2 Akron vs. Buffalo, Nov. 29, 1923 Kansas City vs. Buffalo, Nov. 21, 1926 Frankford vs. Green Bay, Nov. 29, 1928 Green Bay vs. Chi. Bears, Oct. 16, 1932 Chi. Bears vs. Green Bay, Sept. 18, 1938

Most Points Overcome to Win Game
33 Minnesota vs. Indianapolis, Dec. 17, 2022 (ot)
(trailed 0-33, won 39-36)

#### **TIE GAMES-SCORING**

- 28 San Francisco vs. New Orleans, Dec. 7, 1980 (ot) (trailed 7-35, won 38-35)
- Buffalo vs. Indianapolis, Sept., 21, 1997 (trailed 0-26, won 37-35)

### Most Points Overcome to Tie Game

- 31 Denver vs. Buffalo, Nov. 27, 1960 (trailed 7-38, tied 38-38)
- 28 L.A. Rams vs. Philadelphia, Oct. 3, 1948 (trailed 0-28, tied 28-28)

#### Most Points, Each Half

- 1st: 49 Green Bay vs. Tampa Bay, Oct. 2, 1983 48 Buffalo vs. Miami, Sept. 18, 1966

  - Green Bay vs. Cle. Browns, Nov. 12, 1967 Indianapolis vs. Denver, Oct. 31, 1988 Hou. Oilers vs. Cle. Browns, Dec. 9, 1990 Seattle vs. Minnesota, Sept. 29, 2002
  - New England vs. Tennessee, Oct. 18, 2009 Philadelphia vs. Washington, Nov. 15, 2010 Chi. Bears vs. Philadelphia, Nov. 30, 1941 Chi. Cardinals vs. Bal. Colts, Oct. 2, 1950
- 2nd· 49
  - N.Y. Giants vs. Bal. Colts, Nov. 19, 1950
  - Cincinnati vs. Hou. Oilers, Dec. 17, 1972 New England vs. Buffalo, Sept. 30, 2012

## Most Points, Both Teams, Each Half

- 1st: 70 Hou. Oilers (35) vs. Oak. Raiders (35), Dec. 22, 1963
  - Philadelphia (42) vs. Detroit (21), Sept. 23, 2007
  - N.Y. Jets (41) vs. Tampa Bay (21), Nov. 17, 1985
- Indianapolis (35) vs. Cincinnati (27), Nov. 20, 2005 Cle. Browns (35) vs. Cincinnati (31), Nov. 28, 2004 Washington (38) vs. N.Y. Giants (27), Nov. 27, 1966 2nd· 66

  - L.A. Raiders (31) vs. S.D. Chargers (31), Jan. 2, 1983 Bal. Ravens (38) vs. Seattle (24), Nov. 23, 2003

#### Most Points, One Quarter

- Green Bay vs. Detroit, Oct. 7, 1945 (second quarter) L.A. Rams vs. Detroit, Oct. 29, 1950 (third quarter)
- 37 L.A. Rams vs. Green Bay, Sept. 21, 1980
- (second quarter)
- 35 Chi. Cardinals vs. Bos. Yanks, Oct. 24, 1948 (third quarter)
  - Green Bay vs. Cle. Browns, Nov. 12, 1967
  - (first quarter) Green Bay vs. Tampa Bay, Oct. 2, 1983
  - (second quarter)
  - New England vs. Tennessee, Oct. 18, 2009
  - (second quarter)
    New England vs. N.Y. Jets, Nov. 22, 2012 (second quarter)

## Most Points, Both Teams, One Quarter

- 49 Oak. Raiders (28) vs. Hou. Oilers (21), Dec. 22, 1963 (second quarter)
- 48 Green Bay (41) vs. Detroit (7), Oct. 7, 1945 (second quarter)
  - L.A. Rams (41) vs. Detroit (7), Oct. 29, 1950 (third quarter)
  - Detroit (34) vs. Chi. Bears (14), Sept. 30, 2007 (fourth quarter)
- 47 St.L. Cardinals (27) vs. Philadelphia (20), Dec. 13, 1964 (second quarter)

## Most Points, Each Quarter

- 1st: 35 Green Bay vs. Cle. Browns, Nov. 12, 1967 31 Buffalo vs. Kansas City, Sept. 13, 1964
  - - 28 By 12 teams
- Green Bay vs. Detroit, Oct. 7, 1945
  - L.A. Rams vs. Green Bay, Sept. 21, 1980
  - Green Bay vs. Tampa Bay, Oct. 2, 1983 New England vs. Tennessee, Oct. 18, 2009 New England vs. N.Y. Jets, Nov. 22, 2012
- 3rd: 41 L.A. Rams vs. Detroit, Oct. 29, 1950
  - Chi. Cardinals vs. Bos. Yanks, Oct. 24, 1948
  - 31 N.Y. Jets vs. Detroit, Sept. 10, 2018





### **SCORING**

### **ALL-TIME RECORDS**

- Detroit vs. Chi. Bears, Sept. 30, 2007
  - Dal. Cowboys vs. Indianapolis, Dec. 4, 2022
  - Oak. Raiders vs. Denver, Dec. 17, 1960 Oak. Raiders vs. S.D. Chargers, Dec. 8, 1963 Atlanta vs. Green Bay, Sept. 13, 1981 New England vs. Buffalo, Sept. 30, 2012 Denver vs. Washington, Oct. 27, 2013

#### Most Points, Both Teams, Each Quarter

- 1st: 42 Green Bay (35) vs. Cle. Browns (7), Nov. 12, 1967 41 Tennessee (24) vs. Indianapolis (17), Dec. 5, 2004 35 Dal. Texans (21) vs. N.Y. Titans (14), Nov. 11, 1962 Dal. Cowboys (28) vs. Philadelphia (7), Oct. 19, 1969 Kansas City (21) vs. Seattle (14), Dec. 11, 1977 Detroit (21) vs. L.A. Raiders (14), Dec. 10, 1990 Dal. Cowboys (21) vs. Atlanta (14), Dec. 22, 1991 Indianapolis (21) vs. Green Bay (14), Sept 26, 2004 Miami (21) vs. Buffalo (14), Dec. 5, 2004 Philadelphia (21) vs. New Orleans (14), Dec. 23, 2007
- 2nd· 49 Oak. Raiders (28) vs. Hou. Oilers (21), Dec. 22, 1963
  - Green Bay (41) vs. Detroit (7), Oct. 7, 1945
- St.L. Cardinals (27) vs. Philadelphia (20), Dec. 13, 1964 L.A. Rams (41) vs. Detroit (7), Oct. 29, 1950 Washington (28) vs. Philadelphia (14), Oct. 1, 1955 Green Bay (21) vs. N.Y. Yanks (20), Oct. 8, 1950 Potroit (24) vs. Cki. Report (14), Sept. 20, 2007 3rd: 48
  - 42
  - 41 48
  - Detroit (34) vs. Chi. Bears (14), Sept. 30, 2007 Detroit (25) vs. Tennessee (21), Sept. 23, 2012
    - Tampa Bay (24) vs. L.A. Rams (20), Sept. 29, 2019

#### **TOUCHDOWNS**

#### Most Seasons Leading League, Touchdowns

- 13 Chi. Bears, 1932, 1934-35, 1939, 1941-44, 1946-48, 1956, 1965
- Green Bay, 1932, 1937-38, 1961-62, 1996, 2011, 2014, 2020
- 8 Dal. Cowboys, 1966, 1968, 1971, 1973, 1977-78, 1980, 2021

#### Most Consecutive Seasons Leading League, Touchdowns

- Chi. Bears, 1941-44 L.A. Rams, 1949-52
  - San Francisco, 1992-95
- Chi. Bears, 1946-48 Bal. Colts, 1957-59 Oak. Raiders, 1967-69
- St.L. Rams, 1999-2001 2 By many teams

### Most Touchdowns, Season

- 76 Denver, 2013
- New England, 2007
- 71 Kansas Čity, 2018

#### Fewest Touchdowns, Season (Since 1932)

- 3 Cin. Reds, 1933
- Cin. Reds/St.L. Gunners, 1934
- 5 Detroit, 1942
- Most Touchdowns, Game
  - Rochester vs. \*Fort Porter, Oct. 10, 1920 Not a member of the American Professional
    - Football Association Philadelphia vs. Cincinnati, Nov. 6, 1934
    - L.A. Rams vs. Bal. Colts, Oct. 22, 1950 Washington vs. N.Y. Giants, Nov. 27, 1966
  - Rock Island vs. Evansville, Oct. 15, 1922
     Akron vs. Oorang, Oct. 29, 1922 Racine vs. Louisville, Nov. 5, 1922 Chi. Cardinals vs. Rochester, Oct. 7, 1923 Chi. Cardinals vs. Milwaukee, Dec. 10, 1925 Chi. Cardinals vs. N.Y. Giants, Oct. 17, 1948 Chi. Cardinals vs. N.Y. Bulldogs, Nov. 13, 1949 L.A. Rams vs. Detroit, Oct. 29, 1950 Pittsburgh vs. N.Y. Giants, Nov. 30, 1952

Chi. Bears vs. San Francisco, Dec. 12, 1965

Chi. Bears vs. Green Bay, Dec. 7, 1980

8 By many teams

#### Most Touchdowns, Both Teams, Game

- 16 Washington (10) vs. N.Y. Giants (6), Nov. 27, 1966
- Washington (10) s. N. J. Giants (b), Nov. 27, 1906 Chi. Cardinals (9) vs. N. Y. Giants (5), Oct. 17, 1948 L.A. Rams (10) vs. Bal. Colls (4), Oct. 22, 1950 Hou. Oilers (7) vs. Oak. Raiders (7), Dec. 22, 1963 New Orleans (7) vs. N.Y. Giants (7), Nov. 1, 2015 L.A. Rams (7) vs. Kansas City (7), Nov. 19, 2018
- New Orleans (7) vs. St.L. Cardinals (6), Nov. 2, 1969 Kansas City (7) vs. Seattle (6), Nov. 27, 1983 (ot) S.D. Chargers (8) vs. Pittsburgh (5), Dec. 8, 1985 N.Y. Jets (7) vs. Miami (6), Sept. 21, 1986 (ot) Cincinnati (7) vs. Cle. Browns (6), Nov. 28, 2004

### Most Consecutive Games Scoring Touchdowns

- 166 Cle. Browns, 1957-69
  - New Orleans, 2005-15
- 151 S.D. Chargers, 2002-12

#### POINTS AFTER TOUCHDOWN

#### Most (One-Point) Points After Touchdown, Season

- 75 Denver, 2013
- 74 New England, 2007
- 68 Green Bay, 2011

#### Fewest (One-Point) Points After Touchdown, Season

- Chi. Cardinals, 1933
- Cin. Reds, 1933
- Pittsburgh, 1934
- 4 Cin. Reds/St.L. Gunners, 1934

## Most (One-Point) Points After Touchdown, Game

- 10 L.A. Řams vs. Bal. Colts, Oct. 22, 1950
- Chi. Cardinals vs. N.Y. Giants, Oct. 17, 1948 Pittsburgh vs. N.Y. Giants, Nov. 30, 1952 Washington vs. N.Y. Giants, Nov. 27, 1966
- 8 By many teams

## Most (One-Point) Points After Touchdown, Both Teams, Game

- 14 Chi. Cardinals (9) vs. N.Y. Giants (5), Oct. 17, 1948 Hou. Oilers (7) vs. Oak. Raiders (7), Dec. 22, 1963 Washington (9) vs. N.Y. Giants (5), Nov. 27, 1966 New Orleans (7) vs. N.Y. Giants (7), Nov. 1, 2015
- L.A. Rams (10) vs. Bal. Colts (3), Oct. 22, 1950 Cincinnati (7) vs. Cle. Browns (6), Nov. 28, 2004
- 12 In many games

#### Most Two-Point Conversions, Season

- 8 Pittsburgh, 2015 Minnesota, 2020
- 7 Philadelphia, 2020
- L.A. Chargers, 2021
- Miami, 1994
- Minnesota, 1997
- Philadelphia, 2017
- L.A. Chargers, 2018
- Dal. Cowboys, 2021

## Most Two-Point Conversions, Game

- St.L. Rams vs. Atlanta, Oct. 15, 2000
- Bal. Ravens vs. New England, Oct. 6, 1996 Pittsburgh vs. Tennessee, Nov. 1, 1998 Philadelphia vs. Dal. Cowboys, Nov. 19, 2017 L.A. Rams vs. Arizona, Sept. 16, 2018 Minnesota vs. Green Bay, Sept. 13, 2020 Dal. Cowboys vs. Cle. Browns, Oct. 4, 2020
- 2 By many teams

#### Most Two-Point Conversions, Both Teams, Game

- Bal. Ravens (3) vs. New England (2), Oct. 6, 1996 St.L. Rams (4) vs. Atlanta (1), Oct. 15, 2000
- 4 Dal. Cowboys (3) vs. Cle. Browns (1), Oct. 4, 2020
- Seattle (2) vs. Kansas City (1), Oct. 23, 1994 Minnesota (2) vs. Seattle (1), Nov. 10, 1996 Pittsburgh (3) vs. Tennessee (0), Nov. 1, 1998 Philadelphia (2) vs. Detroit (1), Dec. 8, 2013 Pittsburgh (2) vs. San Francisco (1), Sept. 20, 2015 Philadelphia (3) vs. Dal. Cowboys (0), Nov. 19, 2017 L.A. Rams (3) vs. Arizona (0), Sept. 16, 2018 Cle. Browns (2) vs. Oak. Raiders (1), Sept. 30, 2018 (ot) Chi. Bears (2) vs. Minnesota (1), Nov. 18, 201 Minnesota (3) vs. Green Bay (0), Sept. 13, 2020 Dal. Cowboys (2) vs. Denver (1), Nov. 7, 2021



2023 NFL Record & Fact Book

#### **FIELD GOALS**

- Most Seasons Leading League, Field Goals 11 Green Bay, 1935-36, 1940-43, 1946-47, 1955, 1972, 1974
  - 9 L.A./St.L. Rams, 1949, 1951, 1958, 1966, 1973, 1978, 2003, 2006, 2010
  - 8 Washington, 1945, 1956, 1971, 1976-77, 1979, 1982, 1992
    - N.Y. Giants, 1933, 1937, 1939, 1941, 1944, 1959, 1983, 2008
    - New England, 1961, 1963-64, 1986, 2004, 2008, 2013-14

#### Most Consecutive Seasons Leading League, Field Goals

- 4 Green Bay, 1940-43
- Cle. Browns, 1952-54
- 2 By many teams

## Most Field Goals Attempted, Season 52 San Francisco, 2011

- 49 L.A. Rams, 1966
- Washington, 1971
- 48 Green Bay, 1972

### Fewest Field Goals Attempted, Season (Since 1938)

- 0 Chi. Bears, 1944 2 Cle. Rams, 1939 Card-Pitt, 1944 Bos. Yanks, 1946
  - Chi. Bears, 1947
- 3 Chi. Bears, 1945
- Cle. Rams, 1945

#### Most Field Goals Attempted, Game

- 9 St.L. Cardinals vs. Pittsburgh, Sept. 24, 1967
- 8 Pittsburgh vs. St.L. Cardinals, Dec. 2, 1962 Detroit vs. Minnesota, Nov. 13, 1966 N.Y. Jets vs. Buffalo, Nov. 3, 1968 Dal. Cowboys vs. N.Y. Giants, Sept. 15, 2003 (ot) Tennessee vs. Hou. Texans, Oct. 21, 2007 Miami vs. N.Y. Jets, Dec. 8, 2019 Buffalo vs. N.Y. Jets, Oct. 25, 2020
- 7 By many teams

#### Most Field Goals Attempted, Both Teams, Game

- St.L. Cardinals (6) vs. Pittsburgh (5), Nov. 13, 1966
   Washington (6) vs. Chi. Bears (5), Nov. 14, 1971
   Green Bay (6) vs. Detroit (5), Sept. 29, 1974
   Washington (6) vs. N.Y. Giants (5), Nov. 14, 1976
   Washington (6) vs. N.Y. Giants (5), Nov. 14, 1976 Miami (8) vs. N.Y. Jets (3), Dec. 8, 2019

# 10 In many games Most Field Goals, Season 44 San Francisco, 2011 43 Arizona, 2005

- 41 Kansas City, 2017

#### Fewest Field Goals, Season (Since 1932)

0 Bos. Braves, 1932 Chi. Cardinals, 1932, 1945 Green Bay, 1932, 1944 N.Y. Giants, 1932 Bos. Redskins, 1935 Brooklyn, 1944 Card-Pitt, 1944 Chi. Bears, 1944, 1947 Bos. Yanks, 1946 Bal. Colts, 1950 Dal. Texans, 1952

### Most Field Goals, Game

- 8 Tennessee vs. Hou. Texans, Oct. 21, 2007
- St.L. Cardinals vs. Pittsburgh, Sept. 24, 1967 Minnesota vs. L.A. Rams, Nov. 5, 1989 (ot)
  Dal. Cowboys vs. Green Bay, Nov. 18, 1996
  Dal. Cowboys vs. N.Y. Giants, Sept. 15, 2003 (ot) Cincinnati vs. Bal. Ravens, Nov. 11, 2007 Kansas City vs. Cincinnati, Oct. 4, 2015 L.A. Rams vs. Dal. Cowboys, Oct. 1, 2017 N.Y. Jets vs. Indianapolis, Oct. 14, 2018 Miami vs. N.Y. Jets, Dec. 8, 2019
- 6 By many teams

#### **SCORING-FIRST DOWNS**

#### Most Field Goals, Both Teams, Game

- 10 Miami (7) vs. N.Y. Jets (3), Dec. 8, 2019
- S.D. Chargers (5) vs. Kansas City (4), Sept. 29, 1996 Miami (6) vs. New England (3), Oct. 17, 1999 Hou. Texans (5) vs. Miami (4), Oct. 7, 2007 Dal. Cowboys (6) vs. Washington (3), Sept. 26, 2011 San Francisco (5) vs. Arizona (4), Oct. 1, 2017 (ot) Minnesota (6) vs. Bal. Ravens (3), Oct. 22, 2017 San Francisco (6) vs. Tennessee (3), Dec. 17, 2017 N.Y. Jets (7) vs. Indianapolis (2), Oct. 14, 2018 Kansas City (4) vs. New England (5), Oct. 14, 2018
- 8 In many games

#### Most Consecutive Games Scoring Field Goals

- 38 Bal. Ravens, 1999-2001
- San Francisco, 2010-13 New Orleans, 2016-18
- 34 New England, 2010-12

#### **SAFETIES**

#### Most Safeties, Season

- 4 Cle. Bulldogs, 1927 Detroit, 1962 Seattle, 1993 San Francisco, 1996 Tennessee, 1999
- 3 By many teams

#### Most Safeties, Game

- 3 L.A. Rams vs. N.Y. Giants, Sept. 30, 1984
- N.Y. Giants vs. Pottsville, Oct. 30, 1927 Chi. Bears vs. Pottsville, Nov. 13, 1927 Detroit vs. Brooklyn, Dec. 1, 1935 N.Y. Giants vs. Pittsburgh, Sept. 17, 1950 N.Y. Giants vs. Washington, Nov. 5, 1961 Chi. Bears vs. Pittsburgh, Nov. 9, 1969 Dal. Cowboys vs. Philadelphia, Nov. 19, 1972 L.A. Rams vs. Green Bay, Oct. 21, 1973 Oak. Raiders vs. S.D. Chargers, Oct. 26, 1975 Denver vs. Seattle, Jan. 2, 1983 New Orleans vs. Cle. Browns, Sept. 13, 1987 Buffalo vs. Denver, Nov. 8, 1987 San Francisco vs. St.L. Rams, Sept. 8, 1996 Jacksonville vs. Pittsburgh, Oct. 3, 1999 Minnesota vs. Atlanta, Oct. 5, 2003 Dal. Cowboys vs. Arizona, Oct. 5, 2003 Buffalo vs. Hou. Texans, Nov. 16, 2003 Minnesota vs. Hou. Texalis, Nov. 10, 2003
  Minnesota vs. Green Bay, Nov. 9, 2008
  St.L. Rams vs. Arizona, Nov. 6, 2011 (ot)
  Miami vs. Denver, Dec. 3, 2017
  Most Safeties, Both Teams, Game

- 3 L.A. Rams (3) vs. N.Y. Giants (0), Sept. 30, 1984
- Chi. Cardinals (1) vs. Frankford (1), Nov. 19, 1927 Chi. Cardinals (1) vs. Cin. Reds (1), Nov. 12, 1933 Chi. Bears (1) vs. San Francisco (1), Oct. 19, 1952 Cincinnati (1) vs. L.A. Rams (1), Oct. 22, 1972 Chi. Bears (1) vs. San Francisco (1), Sept. 19, 1976 Bal. Colts (1) vs. Miami (1), Oct. 29, 1978 Atlanta (1) vs. Detroit (1), Oct. 5, 1980 Hou. Oilers (1) vs. Philadelphia (1), Oct. 2, 1988 Tiou. Oilers (1) vs. Filiadaepina (1), Oct. 2, 179 Cle. Browns (1) vs. Seattle (1), Nov. 14, 1993 Arizona (1) vs. Hou. Oilers (1), Dec. 4, 1994 Miami (1) vs. N.Y. Jets (1), Nov. 3, 2019 (Also see previous record)

#### **FIRST DOWNS**

- Most Seasons Leading League 9 Chi. Bears, 1935, 1939, 1941, 1943, 1945, 1947-49, 1955
  - 8 L.A./St.L. Rams, 1946, 1950-51, 1954, 1957, 1973, 2001, 2018
  - S.D. Chargers, 1965, 1969, 1980-83, 1985 Baltimore/Indianapolis Colts, 1958-59, 1967, 2003, 2005-06, 2010



### **FIRST DOWNS**

#### **ALL-TIME RECORDS**

#### Most Consecutive Seasons Leading League

- 4 S.D. Chargers, 1980-83
- Chi. Bears, 1947-49 New England, 2007-09 New Orleans, 2014-16 Kansas City, 2020-22

## 2 By many teams Most First Downs, Season

- 444 New England, 2012

# 435 Denver, 2013 435 Denver, 2013 419 Kansas City, 2021 Fewest First Downs, Season 51 Cin. Reds, 1933

- 64 Pittsburgh, 1935
- 67 Philadelphia, 1937

#### Most First Downs, Game

- New Orleans vs. Dal. Cowboys, Nov. 10, 2013
   N.Y. Jets vs. Miami, Nov. 27, 1988 Washington vs. Detroit, Nov. 4, 1990 (ot) Hou. Texans vs. Jacksonville, Nov. 18, 2012 (ot) Denver vs. Tennessee, Dec. 8, 2013
- L.A. Rams vs. N.Y. Giants, Nov. 13, 1966

#### Fewest First Downs, Game

0 N.Y. Giants vs. Green Bay, Oct. 1, 1933 Pittsburgh vs. Bos. Redskins, Oct. 29, 1933 Philadelphia vs. Detroit, Sept. 20, 1935 N.Y. Giants vs. Washington, Sept. 27, 1942 Denver vs. Hou. Oilers, Sept. 3, 1966

- Most First Downs, Both Teams, Game
  68 Dal. Cowboys (35) vs. Cle. Browns (33), Oct. 4, 2020
  65 Cincinnati (35) vs. Washington (30),
  - Oct. 30, 2016 (ot)
  - Seattle (32) vs. Kansas City (32), Nov. 24, 2002 Seattle (33) vs. Arizona (31), Oct. 25, 2020 (ot)

#### Fewest First Downs, Both Teams, Game

- Chi. Cardinals (2) vs. Detroit (5), Sept. 15, 1940 Pittsburgh (1) vs. Bos. Redskins (8), Oct. 27, 1935 Bos. Redskins (4) vs. Brooklyn (5), Nov. 24, 1935 N.Y. Giants (3) vs. Detroit (6), Nov. 7, 1943 Pittsburgh (4) vs. Chi. Cardinals (5), Nov. 11, 1945 N.Y. Bulldogs (1) vs. Philadelphia (8), Sept. 22, 1949 Philadelphia (4) vs. Brooklyn (6), Nov. 5, 1944
- N.Y. Giants (4) vs. Washington (6), Dec. 11, 1960

#### Most First Downs, Rushing, Season

- 188 Bal. Ravens, 2019
- New England, 1978 177 L.A. Rams, 1973

#### Fewest First Downs, Rushing, Season

- 36 Cle. Rams, 1942 Bos. Yanks, 1944
- Brooklyn, 1943
- Philadelphia, 1940 Detroit, 1945

## Most First Downs, Rushing, Game

- 25 Philadelphia vs. Washington, Dec. 2, 1951
- St.L. Cardinals vs. New Orleans, Oct. 5, 1980 Cle. Browns vs. Philadelphia, Dec. 13, 1959
- Green Bay vs. Philadelphia, Nov. 11, 1962 L.A. Rams vs. New Orleans, Nov. 25, 1973 Pittsburgh vs. Kansas City, Nov. 7, 1976 New England vs. Denver, Nov. 28, 1976 Oak. Raiders vs. Green Bay, Sept. 17, 1978 Buffalo vs. Washington, Nov. 3, 1996 San Francisco vs. Detroit, Dec. 14, 1998 Kansas City vs. Atlanta, Oct. 24, 2004 New Orleans vs. Minnesota, Dec. 25, 2020 Philadelphia vs. Green Bay, Nov. 27, 2022 Fewest First Downs, Rushing, Game

- 0 By many teams. Last time:

- Carolina vs. Pittsburgh, Dec. 18, 2022

  Most First Downs, Rushing, Both Teams, Game
  36 Philadelphia (25) vs. Washington (11), Dec. 2, 1951
  31 Detroit (18) vs. Washington (13), Sept. 30, 1951
  - L.A. Rams (17) vs. Minnesota (13), Nov. 5, 1961 New Orleans (17) vs. Green Bay (13), Sept. 9, 1979 New Orleans (16) vs. San Francisco (14), Nov. 11, 1979

New England (16) vs. Kansas City (14), Oct. 4, 1981 Indianapolis (18) vs. Denver (12), Sept. 30, 2007

- Fewest First Downs, Rushing, Both Teams, Game
  1 Oak. Raiders (0) vs. Tennessee (1), Sept. 7, 2003
  - Carolina (0) vs. Detroit (1), Oct. 16, 2005 2 Hou. Oilers (0) vs. Denver (2), Dec. 2, 1962 N.Y. Jets, (1) vs. St.L. Rams (1), Dec. 3, 1995 Miami (1) vs. S.D. Chargers (1), Dec. 19, 1999 Wald III (1) vs. 5.0. Chalgels (1), Dec. 19, 1999
    Bal. Ravens (0) vs. Bal. Ravens (2), Dec. 19, 1999
    Bal. Ravens (0) vs. Tennessee (2), Sept. 18, 2005
    Pittsburgh (1) vs. Bal. Ravens (1), Nov. 5, 2007
    Arizona (1) vs. San Francisco (1), Sept. 13, 2009
    Patrali (4) Nov. Jeckera (1), (2), 2011 Detroit (1) vs. Jacksonville (1), Nov. 20, 2016 N.Y. Jets (0) vs. New England (2), Sept. 22, 2019

## 3 In many games Most First Downs, Passing, Season

- 293 Denver, 2013 280 New Orleans, 2011

## 273 Tampa Bay, 2021 Fewest First Downs, Passing, Season 18 Pittsburgh, 1941

- 23 Brooklyn, 1942 N.Y. Giants, 1944 24 N.Y. Giants, 1943

#### Most First Downs, Passing, Game

- 29 N.Y. Giants vs. Čincinnati, Oct. 13, 1985 Dal. Cowboys vs. Cle. Browns, Oct. 4, 2020
- Tennessee vs. Oak. Raiders, Dec. 19, 2004
- S.D. Chargers vs. Seattle, Sept. 15, 1985 Detroit vs. Green Bay, Jan. 1, 2012 L.A. Rams vs. Tampa Bay, Sept. 29, 2019

#### Fewest First Downs, Passing, Game

- 0 By many teams. Last time: Pittsburgh vs. Tennessee, Sept. 19, 2010

## Most First Downs, Passing, Both Teams, Game

- 49 L.A. Rams (27) vs. Tampa Bay (22), Sept. 29, 2019
- 47 Detroit (27) vs. Green Bay (20), Jan. 1, 2012
   46 Indianapolis (23) vs. Hou. Texans (23), Sept. 30, 2018 (ot)

### Fewest First Downs, Passing, Both Teams, Game

- Brooklyn vs. Pittsburgh, Nov. 29, 1942
   Green Bay (0) vs. Cle. Rams (1), Sept. 21, 1941
   Pittsburgh (0) vs. Brooklyn (1), Oct. 11, 1942
   N.Y. Giants (0) vs. Detroit (1), Nov. 7, 1943
   Dittsburgh (0) vs. Green (2), Nov. 11, 110 Pittsburgh (0) vs. Chi. Cardinals (1), Nov. 11, 1945 N.Y. Bulldogs (0) vs. Philadelphia (1), Sept. 22, 1949 Chi. Bears (0) vs. Buffalo (1), Oct. 7, 1979

## 2 In many games Most First Downs, Penalty, Season 50 New England, 2017

- 47 Buffalo, 2002
- Indianapolis, 2004
- Hou. Texans, 2017
- 46 N.Y. Giants, 2015 Chi. Bears, 2018

## Kansas City, 2019

### Fewest First Downs, Penalty, Season

- 2 Brooklyn, 1940 Chi. Cardinals, 1940
  - N.Y. Giants, 1942, 1944
  - Washington, 1944 Cle. Browns, 1952

  - Kansas City, 1969
- Brooklyn, 1939
- Chi. Béars, 1939
- Detroit, 1953 L.A. Rams, 1953

## Hou. Oilers, 1982 Most First Downs, Penalty, Game

- 11 Denver vs. Hou. Oilers, Oct. 6, 1985
- Dal. Cowboys vs. Cle. Browns, Nov. 18, 2012 (ot)
- N.Y. Giants vs. Denver, Sept. 15, 2013 Chi. Bears vs. Cle. Browns, Nov. 25, 1951 Bal. Colts vs. Pittsburgh, Oct. 30, 1977 N.Y. Jets vs. Hou. Oilers, Sept. 18, 1988 Dal. Cowboys vs. Detroit, Nov. 20, 2005 Atlanta vs. New Orleans, Dec. 7, 2017







### Most First Downs, Penalty, Both Teams, Game

- 13 New England (8) vs. Bal. Ravens (5), Sept. 23, 2012
- Detroit (8) vs. Bal. Ravens (3), 26t. 24, 2012 Buffalo (7) vs. San Francisco (5), Oct. 4, 1998 Detroit (8) vs. Bal. Ravens (4), Oct. 9, 2005 Dal. Cowboys (10) vs. Cle. Browns (2), Nov. 18, 2012 (of) Buffalo (6) vs. New England (6), Oct. 30, 2016 Cincinnati (8) vs. Washington (4), Oct. 30, 2016 (ot) Hou. Texans (8) vs. Jacksonville (4), Sept. 10, 2017
- Chi. Bears (9) vs. Cle. Browns (2), Nov. 25, 1951 Clin. Deals (9) vs. Cle. Browns (2), Nov. 29, 193 Cincinnati (8) vs. N.Y. Jets (3), Oct. 6, 1985 Denver (11) vs. Hou. Oilers (0), Oct. 6, 1985 Detroit (6) vs. Dal. Cowboys (5), Nov. 8, 1987 N.Y. Jets (9) vs. Hou. Oilers (2), Sept. 18, 1988 N.Y. Jefs (y) vs. Hou. Ollers (2), Sept. 18, 1988 Kansas City (8) vs. L.A. Raiders (3), Oct. 3, 1993 Detroit (6) vs. S.D. Chargers (5), Nov. 11, 1996 Philadelphia (8) vs. Chi. Bears (3), Nov. 3, 2002 Arizona (6) vs. St.L. Rams (5), Dec. 3, 2006 Indianapolis (6) vs. Green Bay (5), Oct. 19, 2008 Buffalo (8) vs. N.Y. Jets (3), Sept. 22, 2013 S.D. Chargers (6) vs. Ral. Payage (5), Nov. 30, 20 S.D. Chargers (6) vs. Bal. Ravens (5), Nov. 30, 2014 Oak. Raiders (6) vs. Bal. Ravens (5), Sept. 20, 2015 San Francisco (6) vs. Denver (5), Dec. 9, 2018 Las Vegas (7) vs. Dal. Cowboys (4), Nov. 25, 2021 (ot)

#### **NET YARDS GAINED RUSHING AND PASSING**

## Most Seasons Leading League

- 12 Chi. Bears, 1932, 1934-35, 1939, 1941-44, 1947, 1949, 1955-56
  9 L.A./St.L. Rams, 1946, 1950-51, 1954, 1957,
- 1973, 1999-2001
- S.D. Chargers, 1963, 1965, 1980-83, 1985, 2010 Dal. Cowboys, 1966, 1968-69, 1971, 1974, 1977, 2019, 2021

#### Most Consecutive Seasons Leading League

- 4 Chi. Bears, 1941-44
  - S.D. Chargers, 1980-83
- 3 Bal. Colts, 1958-60 Hou. Oilers, 1960-62 Oak. Raiders, 1968-70 St.L. Rams, 1999-2001
- 2 By many teams

### Most Yards Gained, Season

- 7,474 New Orleans, 2011
- 7,317 Denver, 2013
- 7,075 St.L. Rams, 2000 Fewest Yards Gained, Season

- 1,150 Cin. Reds, 1933 1,443 Chi. Cardinals, 1934
- 1,486 Chi. Cardinals, 1933

#### Most Yards Gained, Game

- 735 L.A. Rams vs. N.Y. Yanks, Sept. 28, 1951
   683 Pittsburgh vs. Chi. Cardinals, Dec. 13, 1958
   682 Chi. Bears vs. N.Y. Giants, Nov. 14, 1943

## Fewest Yards Gained, Game

- Seattle vs. L.A. Rams, Nov. 4, 1979
   Denver vs. Oak. Raiders, Sept. 10, 1967
- 14 Chi. Cardinals vs. Detroit, Sept. 15, 1940

### Most Yards Gained, Both Teams, Game

- 1,133 L.A. Rams (636) vs. N.Y. Yanks (497), Nov. 19, 1950
- 1,125 Detroit (575) vs. Green Bay (550), Jan. 1, 2012
- 1,111 Hou. Texans (653) vs. Jacksonville (458), Nov. 18, 2012 (ot)

#### Fewest Yards Gained, Both Teams, Game

- 30 Chi. Cardinals (14) vs. Detroit (16), Sept. 15, 1940
- 136 Chi. Cardinals (15) vs. Green Bay (86), Nov. 18, 1934 154 N.Y. Giants (51) vs. Washington (103), Dec. 11, 1960
- Most Consecutive Games, 400 or More Yards Gained
  - 11 S.D. Chargers, 1982-83
    - 10 Denver, 2012-13

## 9 New England, 2006-07 Most Consecutive Games, 300 or More Yards Gained

- 36 Minnesota, 2002-04
- Minnesota, 1999-2000
  - St.L. Rams, 2000-02
  - New Orleans, 2013-15

#### **NET YARDS-RUSHING**

29 L.A. Rams, 1949-51 New Orleans, 2008-09 Denver, 2012-13

#### RUSHING

#### Most Seasons Leading League

- 17 17 Chi. Bears, 1932, 1934-35, 1939-42, 1951,
- 1955-56, 1968, 1977, 1983-86, 2022 Buffalo, 1962, 1964, 1973, 1975, 1982, 1991-92, 2015-16 Cle. Browns, 1958-59, 1963, 1965-67 San Francisco, 1952-54, 1987, 1998-99 Dal. Texans/K.C. Chiefs, 1961, 1966, 1968-69,

#### 1995, 2010 Most Consecutive Seasons Leading League

- 4 Chi. Bears, 1939-42 Chi. Bears, 1983-86
- 3 Detroit, 1936-38 San Francisco, 1952-54
  - Cle. Browns, 1965-67
  - Atlanta, 2004-06
- 2 By many teams

#### **ATTEMPTS**

#### Most Rushing Attempts, Season

- 681 Oak, Raiders, 1977
- 674 Chi. Bears, 1984
- 671 New England, 1978

#### Fewest Rushing Attempts, Season

- 211 Philadelphia, 1982
- San Francisco, 1982

#### 225 Hou. Oilers, 1982 Most Rushing Attempts, Game

- 72 Chi. Bears vs. Brooklyn, Oct. 20, 1935
- 70 Chi. Cardinals vs. Green Bay, Dec. 5, 194869 Chi. Cardinals vs. Green Bay, Dec. 6, 1936
- Kansas City vs. Cincinnati, Sept. 3, 1978

#### Fewest Rushing Attempts, Game

- Shing Attentifys, Garne Tampa Bay vs. New Orleans, Nov. 8, 2020 Chi. Cardinals vs. Bos. Redskins, Oct. 22, 1933 New England vs. Pittsburgh, Oct. 31, 2004 Arizona vs. Minnesota, Nov. 26, 2006 Minnesota vs. Buffalo, Sept. 23, 2018
  - Tampa Bay vs. Kansas City, Oct. 2, 2022
  - Oak. Raiders vs. Buffalo, Oct. 5, 1963 Hou. Oilers vs. N.Y. Giants, Dec. 8, 1985 Seattle vs. L.A. Raiders, Nov. 17, 1991 Green Bay vs. Miami, Sept. 11, 1994 Detroit vs. Minnesota, Dec. 2, 2007
  - Arizona vs. Minnesota, Dec. 14, 2008 Chi. Bears vs. New Orleans, Oct. 20, 2019

## Most Rushing Attempts, Both Teams, Game

- 108 Chi. Cardinals (70) vs. Green Bay (38), Dec. 5, 1948
- Oak. Raiders (62) vs. Atlanta (43), Nov. 30, 1975 (ot)
- 104 Chi. Bears (64) vs. Pittsburgh (40), Oct. 18, 1936

#### Fewest Rushing Attempts, Both Teams, Game

- 16 Chi. Cardinals (6) vs. Bos. Redskins (10), Oct. 22, 1933
- 30 Minnesota (15) vs. New England (15), Oct. 30, 2006
- Green Bay (12) vs. Pittsburgh (19), Dec. 20, 2009 Chi. Bears (8) vs. Detroit (23), Nov. 27, 2014 Atlanta (13) vs. Tampa Bay (18), Dec. 20, 2020

#### YARDS GAINED

#### Most Yards Gained Rushing, Season

- 3,296 Bal. Ravens, 2019
- 3,165 New England, 1978 3,088 Buffalo, 1973

## Fewest Yards Gained Rushing, Season

- 298 Philadelphia, 1940
- 467 Detroit, 1946
- 471 Bos. Yanks, 1944

## Most Yards Gained Rushing, Game

- 426 Detroit vs. Pittsburgh, Nov. 4, 1934 423 N.Y. Giants vs. Bal. Colts, Nov. 19, 1950
- 420 Bos. Redskins vs. N.Y. Giants, Oct. 8, 1933



### **RUSHING-PASSING**

### **ALL-TIME RECORDS**

#### Fewest Yards Gained Rushing, Game

- -53 Detroit vs. Chi. Cardinals, Oct. 17, 1943
- -36 Philadelphia vs. Chi. Bears, Nov. 19, 1939-33 Brooklyn vs. Phil-Pitt, Oct. 2, 1943

- Most Yards Gained Rushing, Both Teams, Game
  595 L.A. Rams (371) vs. N.Y. Yanks (224), Nov. 18, 1951
  - 574 Chi. Bears (396) vs. Pittsburgh (178), Oct. 10, 1934
  - Bos. Redskins (420) vs. N.Y. Giants (138), Oct. 8, 1933

- Fewest Yards Gained Rushing, Both Teams, Game

  -15 Detroit (-53) vs. Chi. Cardinals (38), Oct. 17, 1943

  4 Detroit (-10) vs. Chi. Cardinals (14), Sept. 15, 1940

  - 45 S.D. Chargers (21) vs. Philadelphia (24),
    - Oct. 23. 2005

#### AVERAGE GAIN

#### Highest Average Gain, Rushing, Season

- 5.74 Cle. Browns, 1963
- 5.65 San Francisco, 1954
- 5.56 S.D. Chargers, 1963

#### Lowest Average Gain, Rushing, Season

- 0.94 Philadelphia, 1940 1.45 Bos. Yanks, 1944
- 1.55 Pittsburgh, 1935

#### **TOUCHDOWNS**

#### Most Touchdowns, Rushing, Season

- 36 Green Bay, 1962
- Pittsburgh, 1976
- Kansas City, 2003 S.D. Chargers, 2006

## Philadelphia, 2022 Fewest Touchdowns, Rushing, Season

- Brooklyn, 1934
- Chi. Cardinals, 1933
  - Cin. Reds, 1933 Pittsburgh, 1934
  - Philadelphia, 1935

  - Philadelphia, 1936 Philadelphia, 1937
- Philadelphia, 1938
- Pittsburgh, 1940
- Philadelphia, 1972
- N.Y. Jets, 1995 Arizona, 2005

#### 3 By many teams Most Touchdowns, Rushing, Game

- 9 Rock Island vs. Evansville, Oct. 15, 1922
  - Racine vs. Louisville, Nov. 5, 1922
  - Chi. Cardinals vs. Rochester, Oct. 7, 1923
  - Kansas City vs. Atlanta, Oct. 24, 2004
- 7 By many teams

- Most Touchdowns, Rushing, Both Teams, Game

  9 Rock Island (9) vs. Evansville (0), Oct. 15, 1922
  Racine (9) vs. Louisville (0), Nov. 5, 1922
  Bal. Ravens (5) vs. Cle. Browns (4), Dec. 14, 2020
  New Orleans (7) vs. Minnesota (2), Dec. 25, 2020
  8 Chi. Cardinals (8) vs. Rochester (0), Oct. 7, 1923
  Capton (7) vs. Cle. Indians (1), Nov. 25, 1923
  - Canton (7) vs. Cle. Indians (1), Nov. 25, 1923 L.A. Rams (6) vs. N.Y. Yanks (2), Nov. 18, 1951 Chi. Bears (5) vs. Green Bay (3), Nov. 6, 1955 Denver (5) vs. Kansas City (3), Dec. 7, 2003 Kansas City (8) vs. Atlanta (0), Oct. 24, 2004
  - 7 In many games

#### **PASSING**

#### **ATTEMPTS**

#### Most Passes Attempted, Season

- 751 Tampa Bay, 2022
- 740 Detroit, 2012
- 731 Tampa Bay, 2021

## Fewest Passes Attempted, Season 102 Cin. Reds, 1933

- 106 Bos. Redskins, 1933
- 120 Detroit, 1937

#### Most Passes Attempted, Game

- 70 New England vs. Minnesota, Nov. 13, 1994 (ot) Detroit vs. Arizona, Oct. 11, 2015
- 69 N.Y. Jets vs. Bal. Ravens, Dec. 24, 2000
- 68 Hou. Oilers vs. Buffalo, Nov 1, 1964 Cincinnati vs. Pittsburgh, Dec. 30, 2001 (ot) L.A. Rams vs. Tampa Bay, Sept. 29, 2019

Kansas City vs. Tennessee, Nov. 6, 2022 (ot)

Fewest Passes Attempted, Game

0 Green Bay vs. Portsmouth, Oct. 8, 1933 Detroit vs. Cle. Rams, Sept. 10, 1937 Pittsburgh vs. Brooklyn, Nov. 16, 1941 Pittsburgh vs. L.A. Rams, Nov. 13, 1949 Cle. Browns vs. Philadelphia, Dec. 3, 1950

Most Passes Attempted, Both Teams, Game

- 112 New England (70) vs. Minnesota (42), Nov. 13, 1994 (ot) 110 Denver (57) vs. New England (53), Nov. 2, 2014 109 Detroit (61) vs. Hou. Texans (48), Nov. 22, 2012 (ot) L.A. Rams (68) vs. Tampa Bay (41), Sept. 29, 2019

- Fewest Passes Attempted, Both Teams, Game
  4 Chi. Cardinals (1) vs. Detroit (3), Nov. 3, 1935
  Detroit (0) vs. Cle. Rams (4), Sept. 10, 1937
  6 Chi. Cardinals (2) vs. Detroit (4), Sept. 15, 1949

  - 8 Brooklyn (2) vs. Philadelphia (6), Oct. 1, 1939

#### COMPLETIONS

## Most Passes Completed, Season

- 499 Tampa Bay, 2022
- 492 Tampa Bay, 2021
- 485 L.A. Chargers, 2022

## Fewest Passes Completed, Season 25 Cin. Reds, 1933

- 33 Bos. Redskins, 1933 34 Chi. Cardinals, 1934

#### Most Passes Completed, Game

- 45 New England vs. Minnesota, Nov. 13, 1994 (ot)
- L.A. Rams vs. Tampa Bay, Sept. 29, 2019

  44 Pittsburgh vs. Bal. Ravens, Dec. 10, 2017

  43 Washington vs. Detroit, Nov. 4, 1990 (ot)

  Oak. Raiders vs. Pittsburgh, Sept. 15, 2002 Detroit vs. Tennessee, Sept. 23, 2012 (ot) Hou. Texans vs. Jacksonville, Nov. 18, 2012 (ot) S.D. Chargers vs. Green Bay, Oct. 18, 2015
  Kansas City vs. Tennessee, Nov. 6, 222 (ot)
  Fewest Passes Completed, Game

  0 By many teams. Last time: Buffalo vs. N.Y. Jets,
  Sept. 29, 1974

  Mack Passes Completed, Bath Tages Comp

- Most Passes Completed, Both Teams, Game 74 Dal. Cowboys (42) vs. Tampa Bay (32), Sept. 9, 2021
- 73 L.A. Rams (45) vs. Tampa Bay (28), Sept. 29, 2019
  72 Detroit (43) vs. Tennessee (29), Sept. 23, 2012 (ot) Indianapolis (38) vs. New England (34), Oct. 4, 2018 Fewest Passes Completed, Both Teams, Game

- Passes Completed, Both reams, Galme Chi. Cardinals (0) vs. Philadelphia (1), Nov. 8, 1936
  Detroit (0) vs. Cle. Rams (1), Sept. 10, 1937
  Chi. Cardinals (0) vs. Detroit (1), Sept. 15, 1940
  Brooklyn (0) vs. Pittsburgh (1), Nov. 29, 1942
  Chi. Cardinals (0) vs. Detroit (2), Nov. 3, 1935
  Buffalo (0) vs. N.Y. Jets (2), Sept. 29, 1974
  Chi. Cardinals (0) vs. Casan Sept. (2), 1974
- Chi. Cardinals (0) vs. Green Bay (2), Nov. 18, 1934
- 3 In seven games



### **PASSING**

#### YARDS GAINED

Most Seasons Leading League, Passing Yardage
11 L.A./S.D. Chargers, 1965, 1968, 1971, 1978-83, 1985, 2017
9 Ind./Bal. Colls, 1957, 1959, 1960, 1963, 1976, 2003-04,

2010, 2014

Chi. Bears, 1932, 1939, 1941, 1943, 1945, 1949, 1954, 1964 Washington, 1938, 1940, 1944, 1947-48, 1967, 1974, 1989

Most Consecutive Seasons Leading League, Passing Yardage

6 S.D. Chargers, 1978-83

4 Green Bay, 1934-37 3 Miami, 1986-88

Hou. Oilers, 1990-92 St.L. Rams, 1999-2001

Most Yards Gained, Passing, Season

5,444 Denver, 2013

5,347 New Orleans, 2011

5,232 St.L. Rams, 2000 Fewest Yards Gained, Passing, Season

302 Chi. Cardinals, 1934

357 Cin. Reds, 1933

459 Bos. Redskins, 1934

Most Yards Gained Passing, Game
554 L.A. Rams vs. N.Y. Yanks, Sept. 28, 1951

530 Minnesota vs. Bal. Colts, Sept. 28, 1969

522 Pittsburgh vs. Indianapolis, Oct. 26, 2014 Fewest Yards Gained, Passing, Game

-53 Denver vs. Oak. Raiders, Sept. 10, 1967 -52 Cincinnati vs. Hou. Oilers, Oct. 31, 1971 -39 Atlanta vs. San Francisco, Oct. 23, 1976

Most Yards Gained, Passing, Both Teams, Game

971 Detroit (502) vs. Green Bay (469), Jan. 1, 2012

907 Pittsburgh (522) vs Indianapolis (385), Oct. 26, 2014 906 New England (516) vs. Miami (390), Sept. 12, 2011 Fewest Yards Gained, Passing, Both Teams, Game

-11 Green Bay (-10) vs. Dal. Cowboys (-1), Oct. 24, 1965
 1 Chi. Cardinals (0) vs. Philadelphia (1), Nov. 8, 1936

7 Brooklyn (0) vs. Pittsburgh (7), Nov. 29, 1942

#### TIMES SACKED

#### Most Seasons Leading League, Fewest Times Sacked

10 Miami, 1973, 1982-90

Ind./Bal. Colts, 1999-2000, 2004-06, 2009-10, 2018

N.Y. Jets, 1965-66, 1968, 1993, 2000

L.A./S.D. Chargers, 1963-64, 1967, 1968, 2017

#### Most Consecutive Seasons Leading League, Fewest Times Sacked

9 Miami, 1982-90

St.L. Cardinals, 1974-76

Indianapolis, 2004-06

2 By many teams Most Times Sacked, Season

104 Philadelphia, 1986

78 Arizona, 1997

76 Hou. Texans, 2002

#### Fewest Times Sacked, Season

7 Miami, 1988

8 San Francisco, 1970 St.L. Cardinals, 1975

N.Y. Jets, 1966

Washington, 1991

#### Most Times Sacked, Game

12 Pittsburgh vs. Dal. Cowboys, Nov. 20, 1966 Bal. Colts vs. St.L. Cardinals, Oct. 26, 1980 Detroit vs. Chi. Bears, Dec. 16, 1984 Hou. Oilers vs. Dal. Cowboys, Sept. 29, 1985 Philadelphia vs. N.Y. Giants, Sept. 30, 2007

11 St.L. Cardinals vs. N.Y. Giants, Nov. 1, 1964 L.A. Rams vs. Bal. Colts, Nov. 22, 1964 Denver vs. Buffalo, Dec. 13, 1964 Green Bay vs. Detroit, Nov. 7, 1965 Buffalo vs. Oak. Raiders, Oct. 15, 1967 Denver vs. Oak. Raiders, Nov. 5, 1967 Atlanta vs. St.L. Cardinals, Nov. 24, 1968 Detroit vs. Dal. Cowboys, Oct. 6, 1975 Philadelphia vs. St.L. Cardinals, Dec. 18, 1983 Cle. Browns vs. Kansas City, Sept. 30, 1984

Minnesota vs. Chi. Bears, Oct. 28, 1984 Atlanta vs. Cle. Browns, Nov. 18, 1984 Dal. Cowboys vs. S.D. Chargers, Nov. 16, 1986 Philadelphia vs. Detroit, Nov. 16, 1986 Philadelphia vs. L.A. Raiders, Nov. 30, 1986 (ot) L.A. Raiders vs. Seattle, Dec. 8, 1986 N.Y. Jets vs. Dal. Cowboys, Oct. 4, 1987 Philadelphia vs. Chi. Bears, Oct. 4, 1987 Dal. Cowboys vs. Philadelphia, Sept. 15, 1991 Cle. Browns vs. Indianapolis, Sept. 6, 1992 N.Y. Jets vs. S.D. Chargers, Dec. 23, 2012 Tennessee vs. Bal. Ravens, Oct. 14, 2018

10 By many teams

Most Times Sacked, Both Teams, Game

18 Green Bay (10) vs. S.D. Chargers (8), Sept. 24, 1978

17 Buffalo (10) vs. N.Y. Titans (7), Nov. 23, 1961

Pittsburgh (12) vs. Dal. Cowboys (5), Nov. 20, 1966

Atlanta (9) vs. Philadelphia (8), Dec. 16, 1984

Philadelphia (11) vs. L.A. Raiders (6), Nov. 30, 1986 (ot)

L.A. Rams (11) vs. Bal. Colts (5), Nov. 22, 1964 Buffalo (11) vs. Oak. Raiders (5), Oct. 15, 1967

#### **COMPLETION PERCENTAGE**

Most Seasons Leading League, Completion Percentage 14 San Francisco, 1952, 1957-58, 1965, 1981, 1983,

1987, 1989, 1992-97

12 Washington, 1937, 1939-40, 1942-45, 1947-48, 1969-70, 2015 9 New Orleans, 1978, 2009-11, 2014, 2017-20

#### Most Consecutive Seasons Leading League, Completion Percentage

San Francisco, 1992-97

Washington, 1942-45 Kansas City, 1966-69

New Orleans, 2017-20

Cle. Browns, 1953-55

St.L. Rams, 1999-2001 New Orleans, 2009-11

## Highest Completion Percentage, Season 73.41 New Orleans, 2018 (381-519)

72.01 New Orleans, 2017 (386-536)

71.94 New Orleans, 2019 (581-418)

#### Lowest Completion Percentage, Season

22.9 Philadelphia, 1936 (170-39)

24.5 Cin. Reds, 1933 (102-25)

25.0 Pittsburgh, 1941 (168-42)

#### **TOUCHDOWNS**

### Most Touchdowns, Passing, Season

55 Denver, 2013

Indianapolis, 2004

Green Bay, 2011

New England, 2007 Kansas Clty, 2018

#### Fewest Touchdowns, Passing, Season

O Cin. Reds, 1933 Pittsburgh, 1945

Bos. Braves, 1932

Bos. Redskins, 1933

Chi. Cardinals, 1934 Cin. Reds/St.L. Gunners, 1934

Detroit, 1942

Chi. Cardinals, 1932 Staten Island, 1932 Chi. Cardinals, 1935 Brooklyn, 1936 Pittsburgh, 1942



### **PASSING-PUNTING-PUNT RETURNS**

#### **ALL-TIME RECORDS**

#### Most Touchdowns, Passing, Game

Chi. Bears vs. N.Y. Giants, Nov. 14, 1943 Philadelphia vs. Washington, Oct. 17, 1954 Hou. Oilers vs. N.Y. Titans, Nov. 19, 1961 Hou. Oilers vs. N.Y. Titans, Oct. 14, 1962 N.Y. Giants vs. Washington, Oct. 28, 1962 Minnesota vs. Bal. Colts, Sept. 28, 1969 S.D. Chargers vs. Oak. Raiders, Nov. 22, 1981 Denver vs. Bal. Ravens, Sept. 5, 2013
Philadelphia vs. Oak. Raiders, Nov. 3, 2013
New Orleans vs. N.Y. Giants, Nov. 1, 2015

#### 6 By many teams Most Touchdowns, Passing, Both Teams, Game

 New Orleans (7) vs. N.Y. Giants (6), Nov. 1, 2015
 New Orleans (6) ys. St.L. Cardinals (6), Nov. 2, 1969
 N.Y. Giants (7) vs. Washington (4), Oct. 28, 1962
 Oak. Raiders (6) vs. Hou. Oilers (5), Dec. 22, 1963
 Cincinnati (6) vs. Cle. Browns, (5), Sept. 16, 2007 Green Bay (6) vs. Detroit (5), Jan. 1, 2012

#### **PASSES HAD INTERCEPTED**

Most Passes Had Intercepted, Season 48 Hou. Oilers, 1962

Denver, 1961

41 Card-Pitt, 1944

### Fewest Passes Had Intercepted, Season

2 New England, 2016

Green Bay, 2018 Green Bay, 2019

Cle. Browns, 1960 Green Bay, 1966

Kansas City, 1990 N.Y. Giants, 1990 New England, 2010 San Francisco, 2011

Minnesota, 2016 Kansas City, 2019 Green Bay, 2020

#### Most Passes Had Intercepted, Game

9 Detroit vs. Green Bay, Oct. 24, 1943 Pittsburgh vs. Philadelphia, Dec. 12, 1965

Green Bay vs. N.Y. Giants, Nov. 21, 1948 Chi. Cardinals vs. Philadelphia, Sept. 24, 1950 N.Y. Yanks vs. N.Y. Giants, Dec. 16, 1951
Denver vs. Hou. Oilers, Dec. 2, 1962
Chi. Bears vs. Detroit, Sept. 22, 1968
Bal. Colts vs. N.Y. Jets, Sept. 23, 1973
By many learns. Last time: Detroit vs. Cle. Browns,

Sept. 23, 2001

Most Passes Had Intercepted, Both Teams, Game
13 Denver (8) vs. Hou. Oilers (5), Dec. 2, 1962
11 Philadelphia (7) vs. Bos. Redskins (4), Nov. 3, 1935 Prilidelphia (7) vs. Bos. Redskins (4), Nov. 3, 193 Bos. Redskins (6) vs. Pittsburgh (5), Dec. 1, 1935 Cle. Rams (7) vs. Green Bay (4), Oct. 30, 1938 Green Bay (7) vs. Detroit (4), Oct. 20, 1940 Detroit (7) vs. Chi. Bears (4), Nov. 22, 1942 Detroit (7) vs. Cle. Rams (4), Nov. 26, 1944 Chi. Cardinals (8) vs. Philadelphia (3), Sept. 24, 1950 Washington (7) vs. N.Y. Giants (4), Dec. 8, 1963 Pittsburgh (9) vs. Philadelphia (2), Dec 12, 1965

10 In many games

### **PUNTING**

## Most Seasons Leading League (Average Distance)

10 Oak./Las Vegas Raiders, 1974-75, 1977-78, 2003-04, 2007, 2009, 2013, 2021

Washington, 1940-43, 1945, 1958, 2014, 2019

Denver 1962-64, 1966-67, 1982, 1999 L.A./St.L. Rams, 1946, 1949, 1955-56, 1994, 2008, 2015

#### Most Consecutive Seasons Leading League (Average Distance)

Washington, 1940-43

Cle. Browns, 1950-52 Denver, 1962-64 Kansas City, 1971-73

#### Most Punts, Season

116 Hou. Texans, 2002

Chi. Bears, 1981

Bos. Redskins, 1934 Brooklyn, 1934

#### Dal. Cowboys, 2002 Fewest Punts, Season

23 S.D. Chargers, 1982

Cincinnati, 1982

32 Chi. Bears, 1941

#### Most Punts, Game

Chi. Bears vs. Green Bay, Oct. 22, 1933

Cin. Reds vs. Pittsburgh, Oct. 22, 1933 Cin. Reds vs. Portsmouth, Sept. 17, 1933

Chi. Cardinals vs. Chi. Bears, Nov. 30, 1933 Chi. Cardinals vs. Detroit, Sept. 15, 1940 Oak. Raiders vs. S.D. Chargers, Oct. 11, 1998

Chi. Cardinals vs. Cin. Reds, Nov. 12, 1933 N.Y. Giants vs. Chi. Bears, Nov. 17, 1935 Philadelphia vs. N.Y. Giants, Dec. 6, 1987 (ot)

#### Fewest Punts, Game

By many teams. Last time:
 L.A. Rams vs. Denver, Dec. 25, 2022

### Most Punts, Both Teams, Game

31 Chi. Bears (17) vs. Green Bay (14), Oct. 22, 1933

Cin. Reds (17), vs. Pittsburgh (14), Oct. 22, 1933 Chi. Cardinals (15) vs. Cin. Reds (14), Nov. 12, 1933 Chi. Cardinals (16) vs. Chi. Bears (13), Nov. 30, 1933

Chi. Cardinals (16) vs. Detroit (13), Sept. 15, 1940 28 Philadelphia (14) vs. Washington (14), Nov. 5, 1939

### Fewest Punts, Both Teams, Game

0 Buffalo vs. San Francisco, Sept. 13, 1992 Dullato Vs. Sall Hallistor, Jept. 13, 1992 Chi. Bears vs. Green Bay, Sept. 28, 2014 New Orleans vs. Green Bay, Oct. 26, 2014 Philadelphia vs. Kansas Cily, Oct. 3, 2021 Bal. Colts (0) vs. Cle. Browns (1), Nov. 1, 1959

Bal. Cowboys (0) vs. Cle. Browns (1), Nov. 1, 1959
Dal. Cowboys (0) vs. Cle. Browns (1), Dec. 3, 1961
Chi. Bears (0) vs. Detroit (1), Oct. 1, 1972
San Francisco (0) vs. N.Y. Giants (1), Oct. 15, 1972
Green Bay (0) vs. Buffalo (1), Dec. 5, 1982
Miami (0) vs. Buffalo (1), Oct. 12, 1986
Green Bay (0) vs. Chi. Bears (1), Dec. 17, 1989
Oak. Raiders (0) vs. Seattle (1), Dec. 5, 1999
Tampa Bay (0) vs. Mignesota (1), Oct. 29, 2000 Tampa Bay (0) vs. Minnesota (1), Oct. 29, 2000 Tampa Bay (U) vs. Minnesota (T), Oct. 29, 2000 New Orleans (D) vs. San Francisco (T), Oct. 20, 2002 S.D. Chargers (O) vs. Oak. Raiders (T), Jan. 1, 2012 Denver (O) vs. Dal. Cowboys (T), Oct. 6, 2013 New England (O) vs. Kansas City (T), Oct. 14, 2018 San Francisco (O) vs. N.Y. Giants (T), Sept. 27, 2020 Cincinnati (O) vs. Cle. Browns (T), Oct. 25, 2020 New Orleans (0) vs. Carolina (1), Oct. 25, 2020 Tampa Bay (0) vs. Atlanta (1), Jan. 3, 2021 L.A. Chargers (0) vs. Dal. Cowboys (1), Sept. 19, 2021 L.A. Chargers (0) vs. Hou. Texans (1), Dec. 26, 2021 Miami (0) vs. Cle. Browns (1), Nov. 13, 2022 Philadelphia (0) vs. Dal. Cowboys (1), Dec. 24, 2022

#### **AVERAGE YARDAGE**

#### Highest Avg. Distance, Punting, Season

53.1 Tennessee, 2022

2 In many games

51.1 Oak. Raiders, 2009

50.9 San Francisco, 2011

#### Lowest Average Distance, Punting, Season

32.7 Card-Pitt, 1944 (60-1,964)

33.8 Cincinnati, 1986 (59-1,996)

33.9 Detroit, 1969 (74-2,510)

#### **PUNT RETURNS**

Most Seasons Leading League (Average Return)

10 Detroit, 1943-45, 1951-52, 1962, 1966, 1969, 1991, 2017

Ari./St.L./Chi. Cardinals, 1948-49, 1955-56, 1959,

K.C. Chiefs/Dal. Texans, 1960, 1968, 1970,

1979-80, 2003, 2016 Green Bay, 1950, 1953-54, 1961, 1972, 1996

#### **PUNT RETURNS**

Most Consecutive Seasons Leading League (Average Return)

- 3 Detroit, 1943-45

## 2 By many teams Most Punt Returns, Season

- 71 Pittsburgh, 1976 Tampa Bay, 1979 L.A. Raiders, 1985
- Pittsburgh, 1974 L.A. Rams, 1978
- L.A. Raiders, 1984

#### 65 San Francisco, 1976 Fewest Punt Returns, Season

- 10 N.Y. Jets, 2020
- 11 Green Bay, 2020 12 Bal. Colts, 1981
  - S.D. Chargers, 1982

#### Most Punt Returns, Game

- 12 Philadelphia vs. Cle. Browns, Dec. 3, 1950
- Chi. Bears vs. Chi. Cardinals, Oct. 8, 1950 Washington vs. Tampa Bay, Oct. 9, 1977
- Philadelphia vs. N.Y. Giants, Nov. 26, 1950 Philadelphia vs. Tampa Bay, Sept. 18, 1977 Pittsburgh vs. Buffalo, Dec. 16, 1979 Washington vs. New Orleans, Dec. 26, 1982 Philadelphia vs. Seattle, Dec. 13, 1992 (ot) New England vs. Pittsburgh, Dec. 5, 1993

#### Most Punt Returns, Both Teams, Game

- 17 Philadelphia (12) vs. Cle. Browns (5), Dec. 3, 1950
- 16 N.Y. Giants (9) vs. Philadelphia (7), Dec. 12, 1954 Washington (11) vs. Tampa Bay (5), Oct. 9, 1977 Oak. Raiders (8) vs. S.D. Chargers (8), Oct. 11, 1998
- Detroit (8) vs. Cle. Rams (7), Sept. 27, 1942 L.A. Rams (8) vs. Bal. Colts (7), Nov. 27, 1966 Pittsburgh (8) vs. Hou. Oilers (7), Dec. 1, 1974
  Philadelphia (10) vs. Tampa Bay (5), Sept. 18, 1977 Bal. Colts (9) vs. Kansas City (6), Sept. 2, 1979 Washington (10) vs. New Orleans (5), Dec. 26, 1982 L.A. Raiders (8) vs. Cle. Browns (7), Nov. 16, 1986

#### **FAIR CATCHES**

#### Most Fair Catches, Season

- 38 N.Y. Jets, 2012
- Detroit, 2014 New Orleans, 2022
- 36 San Francisco, 2016

#### Fewest Fair Catches, Season

- 0 S.D. Chargers, 1975 New England, 1976 Tampa Bay, 1976
  - Pittsburgh, 1977
- Dal. Cowboys, 1982 Cle. Browns, 1974
- San Francisco, 1975
- Kansas City, 1976
- St.L. Cardinals, 1976
- S.D. Chargers, 1976 L.A. Rams, 1982
- St.L. Cardinals, 1982
- Tampa Bay, 1982 Arizona, 2001
- Atlanta, 2019
- 2 By many teams Most Fair Catches, Game
  - Minnesota vs. Dal. Cowboys, Sept. 25, 1966
     N.Y. Jets vs. Miami, Nov. 20, 1966 Detroit vs. Chi. Bears, Nov. 21, 1976 Philadelphia vs. Buffalo, Dec. 27, 1987 Tennessee vs. Jacksonville, Nov. 16, 2008 N.Y. Giants vs. Philadelphia, Dec. 28, 2014 San Francisco vs. L.A. Rams, Sept. 12, 2016
  - 6 By many teams

#### YARDS GAINED

#### Most Yards, Punt Returns, Season

- 875 Green Bay, 1996
- 785 L.A. Raiders, 1985
- 781 Chi. Bears, 1948

#### Fewest Yards, Punt Returns, Season

- 27 St.L. Cardinals, 1965
- 35 N.Y. Giants, 1965
- 37 New England, 1972

- Most Yards, Punt Returns, Game
  231 Detroit vs. San Francisco, Oct. 6, 1963
  - 225 Oak. Raiders vs. Buffalo, Sept. 15, 1968
  - 219 L.A. Rams vs. Atlanta, Oct. 11, 1981

#### Fewest Yards, Punt Returns, Game

- -28 Washington vs. Dal. Cowboys, Dec. 11, 1966
- -23 N.Y. Giants vs. Buffalo, Oct. 20, 1975
- Pittsburgh vs. Hou. Oilers, Sept. 20, 1970
  -20 New Orleans vs. Pittsburgh, Oct. 20, 1968

## Most Yards, Punt Returns, Both Teams, Game

- 282 L.A. Rams (219) vs. Atlanta (63), Oct. 11, 1981
- 245 Detroit (231) vs. San Francisco (14), Oct. 6, 1963
- 244 Oak. Raiders (225) vs. Buffalo (19), Sept. 15, 1968

#### Fewest Yards, Punt Returns, Both Teams, Game

- -18 Buffalo (-18) vs. Pittsburgh (0), Oct. 29, 1972
- Miami (-14) vs. Bos. Patriots (0), Nov. 30, 1969 Tennessee (-14) vs. New Orleans (0), Sept. 21, 2003
- -13 N.Y. Giants (-13) vs. Cle. Browns (0), Nov. 14, 1965

#### AVERAGE YARDS RETURNING PUNTS

#### Highest Average, Punt Returns, Season

- 20.2 Chi. Bears, 1941 19.1 Chi. Cardinals, 1948
- 18.2 Chi. Cardinals, 1949

## Lowest Average, Punt Returns, Season

- 1.2 St.L. Cardinals, 1965 (23-27)
- 1.5 N.Y. Giants, 1965 (24-35) 1.7 Washington, 1970 (27-45)

#### TOUCHDOWNS RETURNING PUNTS

#### Most Touchdowns, Punt Returns, Season

- 5 Chi. Cardinals, 1959
- Chi. Cardinals, 1948
- Detroit, 1951
- N.Y. Giants, 1951 Denver, 1976
- Chi. Bears, 2007
- Arizona, 2011
- 3 Washington, 1941 Detroit, 1952
- Pittsburgh, 1952
- Hou. Oilers, 1975
- L.A. Rams, 1981
- Cle. Browns, 1993
- Green Bay, 1996
- Denver, 1997
- S.D. Chargers, 1997 Chi. Bears, 2006
- Tennessee, 2006
- New Orleans, 2008
- Oak. Raiders, 2008
- Chi. Bears, 2010
- Dal. Cowboys, 2010
- Tennessee, 2012



# **KICKOFF RETURNS-FUMBLES**

# ALL-TIME RECORDS

### Most Touchdowns, Punt Returns, Game

2 Detroit vs. L.A. Rams, Oct. 14, 1951 Detroit vs. Green Bay, Nov. 22, 1951 Chi. Cardinals vs. Pittsburgh, Nov. 1, 1959 Chi. Cardinals vs. N.Y. Giants, Nov. 22, 1959 N.Y. Titans vs. Denver, Sept. 24, 1961 Denver vs. Cle. Browns, Sept. 26, 1976 L.A. Rams vs. Atlanta, Oct. 11, 1981 St.L. Cardinals vs. Tampa Bay, Dec. 21, 1986 L.A. Rams vs. Atlanta, Dec. 27, 1992 Cle. Browns vs. Pittsburgh, Oct. 24, 1993 S.D. Chargers vs. Cincinnati, Nov. 2, 1997 Denver vs. Carolina, Nov. 9, 1997 Bal. Ravens vs. Seattle, Dec. 7, 1997 Bal. Ravens vs. N.Y. Jets, Dec. 24, 2000 Oak, Raiders vs. Tennessee, Sept. 29, 2002 Carolina vs. Cincinnati, Dec. 8, 2002 Detroit at Jacksonville, Nov. 14, 2004 (ct) New Orleans vs. Minnesota, Oct. 6, 2008 Tennessee vs. Jacksonville, Dec. 30, 2012 Indianapolis vs. Carolina, Dec. 22, 2019

Most Touchdowns, Punt Returns, Both Teams, Game
2 Philadelphia (1) vs. Washington (1), Nov. 9, 1952
Kansas City (1) vs. Buffalo (1), Sept. 11, 1966
Bal. Colts (1) vs. New England (1), Nov. 18, 1979 L.A. Raiders (1) vs. Philadelphia (1), Nov. 30, 1986 (ot) Cincinnati (1) vs. Green Bay (1), Sept. 20, 1992 Oak. Raiders (1) vs. Seattle (1), Nov. 15, 1998 Atlanta (1) vs. Tennessee (1), Nov. 23, 2003 S.D. Chargers (1) vs. Denver (1), Oct. 19, 2009 St.L. Rams (1) vs. Arizona (1), Nov. 27, 2011 St.L. Rams (1) vs. Seattle (1), Sept. 13, 2015 (ot)

# **KICKOFF RETURNS**

(Also see previous record)

# Most Seasons Leading League (Average Return)

- 8 Washington, 1942, 1947, 1962-63, 1973-74, 1981, 1995
- 7 Chi. Bears, 1943, 1948, 1958, 1966, 1972, 1985, 2019
- N.Y. Giants, 1944, 1946, 1949, 1951, 1953, 2004 Hou. Oilers/Tenn. Titans, 1960, 1962-63, 1968, 2008, 2018

## Most Consecutive Seasons Leading League (Average Return)

- 3 Denver, 1965-67
- 2 By many teams

### Most Kickoff Returns, Season

- 96 Detroit, 2009
- 89 Cle. Browns, 1999
- 88 New Orleans, 1980

# Fewest Kickoff Returns, Season

- 12 Miami, 2020
- 13 Dal. Cowboys, 2018
- 14 Hou. Texans, 2019

# Most Kickoff Returns, Game

- 12 N.Y. Giants vs. Washington, Nov. 27, 1966
- 11 Kansas City vs. Buffalo, Nov. 23, 2008
- 10 By many teams

# Most Kickoff Returns, Both Teams, Game

- 19 N.Y. Giants (12) vs. Washington (7), Nov. 27, 1966 Cle. Browns (10) vs. Cincinnati (9), Nov. 28, 2004
- Hou. Oilers (10) vs. Oak. Raiders (8), Dec. 22, 1963 Washington (9) vs. Green Bay (8), Oct. 17, 1983
- S.D. Chargers (9) vs. Pittsburgh (8), Dec. 8, 1985 Detroit (9) vs. Green Bay (8), Nov. 27, 1986 L.A. Raiders (9) vs. Seattle (8), Dec. 18, 1988 Oak. Raiders (10) vs. Seattle (7), Oct. 26, 1997 Buffalo (9) vs. Minnesota (8), Sept. 15, 2002 (ot) Cincinnati (10) vs. Cle. Browns (7), Sept. 16, 2007 Kansas City (11) vs. Buffalo (6), Nov. 23, 2008

### YARDS GAINED

## Most Yards, Kickoff Returns, Season

- 2,296 Arizona, 2000
- 2.173 Hou, Texans, 2005
- 2,084 Arizona, 2010

### Fewest Yards, Kickoff Returns, Season

- 215 Miami, 2020
- 282 N.Y. Giants, 1940
- 283 Dal. Cowboys, 2018

- Most Yards, Kickoff Returns, Game 367 Bal. Ravens vs. Minnesota, Dec. 13, 1998 362 Detroit vs. L.A. Rams, Oct. 29, 1950
  - Chi. Bears vs. Green Bay, Nov. 9, 1952
  - New Orleans vs. L.A. Rams, Oct. 23, 1994

## Most Yards, Kickoff Returns, Both Teams, Game

- 560 Detroit (362) vs. L.A. Rams (198), Oct. 29, 1950
- 511 Bal. Ravens (367) vs. Minnesota (144), Dec. 13, 1998
- 501 New Orleans (304) vs. L.A. Rams (197), Oct. 23, 1994

### AVERAGE YARDAGE

# Highest Average, Kickoff Returns, Season

- 32.0 Tennessee, 2018
- 29.9 Kansas City, 2013
- 29.4 Chi. Bears, 1972

### Lowest Average, Kickoff Returns, Season

- 14.6 Tampa Bay, 2016 (21-307) 14.7 N.Y. Jets, 1993 (46-675) 15.8 N.Y. Giants, 1993 (32-507)

### **TOUCHDOWNS**

## Most Touchdowns, Kickoff Returns, Season

- 4 Green Bay, 1967 Chi. Bears, 1970
  - Detroit, 1994
  - Hou. Texans, 2007
- 3 L.A. Rams, 1950
- Chi. Cardinals, 1954 San Francisco, 1963
- Denver, 1966 Chi. Bears, 1967
- New England, 1977
- L.A. Rams, 1985
- Atlanta, 2000
- Buffalo, 2004
- N.Y. Jets, 2007
- Cle. Browns, 2009
- Oak. Raiders, 2010
- Seattle, 2010
- 2 By many teams

# Most Touchdowns, Kickoff Returns, Game

- 2 Chi. Bears vs. Green Bay, Sept. 22, 1940 Chi. Bears vs. Green Bay, Nov. 9, 1952 Philadelphia vs. Dal. Cowboys, Nov. 6, 1966 Green Bay vs. Cle. Browns, Nov. 12, 1967 L.A. Rams vs. Green Bay, Nov. 24, 1985 New Orleans vs. L.A. Rams, Oct. 23, 1994 Bal. Ravens vs. Minnesota, Dec. 13, 1998
  - N.Y. Jets vs. Buffalo, Sept. 8, 2002 (ot)
  - Chi. Bears vs. St.L. Rams, Dec. 11, 2006 Hou. Texans vs. Jacksonville, Dec. 30, 2007
- Miami vs. N.Y. Jets, Nov. 1, 2009
- Cle. Browns vs. Kansas City, Dec. 20, 2009 Seattle vs. S.D. Chargers, Sept. 26, 2010 Buffalo vs. New England, Jan. 8, 2023

# Most Touchdowns, Kickoff Returns, Both Teams, Game

- 3 Bal. Ravens (2) vs. Minnesota (1), Dec. 13, 1998
- 2 In many games

# FUMBLES

# Most Fumbles, Season

- 56 Chi. Bears, 1938
- San Francisco, 1978
- Philadelphia, 1946
- 51 New England, 1973



# **ALL-TIME RECORDS**

# **FUMBLES**

### Fewest Fumbles, Season

- 6 New Orleans, 2011
- Kansas City, 2002 Cle. Browns, 1959
- Atlanta, 2016 Indianapolis, 2020 N.Y. Jets, 2020

### Most Fumbles, Game

- 10 Phil-Pitt vs. N.Y. Giants, Oct. 9, 1943 Detroit vs. Minnesota, Nov. 12, 1967 Kansas City vs. Hou. Oilers, Oct. 12, 1969 San Francisco vs. Detroit, Dec. 17, 1978
- Philadelphia vs. Green Bay, Oct. 13, 1946 Bos. Patriots at Oak. Raiders, Dec. 16, 1962 Kansas City vs. S.D. Chargers, Nov. 15, 1964 N.Y. Giants vs. Buffalo, Oct. 20, 1975 St.L. Cardinals vs. Washington, Oct. 25, 1976 S.D. Chargers vs. Green Bay, Sept. 24, 1978 Pittsburgh vs. Cincinnati, Oct. 14, 1979 Cle. Browns vs. Seattle, Dec. 20, 1981 Cle. Browns vs. Pittsburgh, Dec. 23, 1990 Oak. Raiders vs. Seattle, Dec. 22, 1996
- 8 By many teams

# Most Fumbles, Both Teams, Game

- 14 Chi. Bears (7) vs. Cle. Rams (7), Nov. 24, 1940 St.L. Cardinals (8) vs. N.Y. Giants (6), Sept. 17, 1961 Kansas City (10) vs. Hou. Oilers (4), Oct. 12, 1969 Washington (8) vs. Pittsburgh (5), Nov. 14, 1937
- Washington (d), Nov. 14, 137 Philadelphia (7) vs. Bos. Yanks (6), Dec. 8, 1946 N.Y. Giants (7) vs. Washington (6), Nov. 5, 1950 Kansas City (9) vs. S.D. Chargers (4), Nov. 15, 1964 Buffalo (7) vs. Denver (6), Dec. 13, 1964 N.Y. Jets (7) vs. Hou. Oilers (6), Sept. 12, 1965 Cle. Browns (7) vs. New Orleans (6), Dec. 12, 1971 Hou. Oilers (8) vs. Pittsburgh (5), Dec. 9, 1973 St.L. Cardinals (9) vs. Washington (4), Oct. 25, 1976 Cle. Browns (9) vs. Seattle (4), Dec. 20, 1981 Green Bay (7) vs. Detroit (6), Oct. 6, 1985
- 12 In many games

## **FUMBLES LOST**

# Most Fumbles Lost, Season

- 36 Chi. Cardinals, 1959
- Green Bay, 1952
- Chi. Cardinals, 1946 Pittsburgh, 1950

# Cle. Browns, 1978 Fewest Fumbles Lost, Season

- 2 Kansas City, 2002 Minnesota, 2014
- New Orleans, 2019 Philadelphia, 1938
- Minnesota, 1980 N.Y. Giants, 2008 Pittsburgh, 2016
- Kansas City, 2017 4 By many teams

# Most Fumbles Lost, Game

- 8 St.L. Cardinals vs. Washington, Oct. 25, 1976 Cle. Browns vs. Pittsburgh, Dec. 23, 1990
- Cincinnati vs. Buffalo, Nov. 30, 1969 Pittsburgh vs. Cincinnati, Oct. 14, 1979 Cle. Browns vs. Seattle, Dec. 20, 1981
- 6 By many teams

## **FUMBLES RECOVERED**

# Most Fumbles Recovered, Season, Own and Opponents'

- Minnesota, 1963 (27 own, 31 opp) Chi. Bears, 1938 (37 own, 14 opp) San Francisco, 1978 (24 own, 27 opp)
- Philadelphia, 1987 (23 own, 27 opp)

### Fewest Fumbles Recovered, Season, Own and Opponents'

- 7 New Orleans, 2011 (0 own, 7 opp) Pittsburgh, 2011 (3 own, 4 opp)
  Petrolit, 2016 (3 own, 4 opp)
  Minnesota, 2017 (2 own, 5 opp)
  Jacksonville, 2021 (6 own, 2 opp)
- San Francisco, 1982 (5 own, 4 opp) Detroit, 2020 (4 own, 5 opp) Denver, 2021 (3 own, 6 opp)

# Most Fumbles Recovered, Game, Own and Opponents'

- 10 Denver vs. Buffalo, Dec. 13, 1964 (5 own, 5 opp) Pittsburgh vs. Hou. Oilers, Dec. 9, 1973
  - (5 own, 5 opp) Washington vs. St.L. Cardinals, Oct. 25, 1976
- (2 own, 8 opp) St.L. Cardinals vs. N.Y. Giants, Sept. 17, 1961 (6 own, 3 opp)
  - Hou. Oilers vs. Cincinnati, Oct. 27, 1974 (4 own, 5 opp)
  - Kansas City vs. Dal. Cowboys, Nov. 10, 1975 (4 own, 5 opp) Green Bay vs. Detroit, Oct. 6, 1985 (5 own, 4 opp) Pittsburgh vs. Cle. Browns, Dec. 23, 1990
    - (1 own, 8 opp)

### 8 By many teams Most Own Fumbles Recovered, Season

- Chi. Bears, 1938
- 28 Pittsburgh, 1987 Philadelphia, 1946

# Minnesota, 1963 Fewest Own Fumbles Recovered, Season

- 0 New Orleans, 2011
- Indianapolis, 2006 Philadelphia, 2008 Tennessee, 2017
- L.A. Chargers, 2021 Washington, 1958 Miami, 2000
- Atlanta, 2011 Dal. Cowboys, 2017
- Minnesota, 2017 Indianapolis, 2020 N.Y. Jets, 2020

## Most Opponents' Fumbles Recovered, Season

- Minnesota, 1963
- Cle. Browns, 1951
- Green Bay, 1946 Hou. Oilers, 1977

# Seattle, 1983 Fewest Opponents' Fumbles Recovered, Season

# 2 N.Y. Jets, 2013

- Cincinnati, 2017
  - Jacksonville, 2021
- L.A. Rams, 1974
- Green Bay, 1995 Miami, 2011
- Indianapolis, 2012
- Dal. Cowboys, 2015
- Miami, 2015
- San Francisco, 2015 Chi. Bears, 2016 Cincinnati, 2016

- Cle. Browns, 2016
- Oak. Raiders, 2018
- Miami, 2019
- L.A. Chargers, 2019
- Pittsburgh, 2022

# 4 By many teams Most Opponents' Fumbles Recovered, Game

- 8 Washington vs. St.L. Cardinals, Oct. 25, 1976
- Washington vs. Cle. Browns, Dec. 23, 1990 Buffalo vs. Cincinnati, Nov. 30, 1969 Cincinnati vs. Pittsburgh, Oct. 14, 1979 Seattle vs. Cle. Browns, Dec. 20, 1981
- 6 By many teams



# **PENALTIES**

# **ALL-TIME RECORDS**

### **TOUCHDOWNS**

Most Touchdowns, Fumbles Recovered, Season, Own and Opponents

7 Arizona, 2010 (3 own, 4 opp) 5 Chi. Bears, 1942 (1 own, 4 opp) L.A. Rams, 1952 (1 own, 4 opp) San Francisco, 1965 (1 own, 4 opp) Oak. Raiders, 1978 (2 own, 3 opp) Jacksonville, 2017 (5 opp)

Philadelphia, 2017 (1 own, 4 opp)

# 4 By many teams Most Touchdowns, Own Fumbles Recovered, Season

3 Arizona, 2010 Chi. Bears, 1953 New England, 1973 Buffalo, 1974

Denver, 1975 Oak. Raiders, 1978 Green Bay, 1982 New Orleans, 1983

Cle. Browns, 1986 Green Bay, 1989 Miami, 1996

Buffalo, 2000 Philadelphia, 2007 Washington, 2012

# Most Touchdowns, Opponents' Fumbles Recovered, Season 5 Jacksonville, 2017

Detroit, 1937 Chi. Bears, 1942

Bos. Yanks, 1948 L.A. Rams, 1952

San Francisco, 1965 Denver, 1984

St.L. Cardinals, 1987

Minnesota, 1989 Atlanta, 1991

Philadelphia, 1995 Atlanta, 1998

New Orleans, 1998 Kansas City, 1999 Arizona, 2010

Philadelphia, 2017 Bal. Ravens, 2019

Tampa Bay, 2019

# 3 By many teams Most Touchdowns, Fumbles Recovered, Game, Own and Opponents'

2 By many teams

### Most Touchdowns, Fumbles Recovered, Game, Both Teams, Own and Opponents'

3 Detroit (2) vs. Minnesota (1), Dec. 9, 1962

(2 own, 1 opp) Green Bay (2) vs. Dal. Cowboys (1), Nov. 29, 1964 (3 opp) Oak. Raiders (2) vs. Buffalo (1), Dec. 24, 1967 (3 opp) Oak. Raiders (2) vs. Philadelphia (1), Sept. 24, 1995

Tennessee (2) vs. Pittsburgh (1), Jan. 2, 2000 (3 opp)

Most Touchdowns, Own Fumbles Recovered, Game

2 Miami vs. New England, Sept.1, 1996

Most Touchdowns, Opponents' Fumbles Recovered, Game 2 Many times. Last time:

, Carolina vs. Minnesota, Nov. 29, 2020 Most Touchdowns, Opponents' Fumbles Recovered, Game, **Both Teams** 

> Green Bay (2) vs. Dal. Cowboys (1), Nov. 29, 1964 Oak. Raiders (2) vs. Buffalo (1), Dec. 24, 1967 Oak. Raiders (2) vs. Philadelphia (1), Sept. 24, 1995 Tennessee (2) vs. Pittsburgh (1), Jan. 2, 2000

### TURNOVERS

(Number of times losing the ball on interceptions and fumbles) Most Turnovers, Season

65 Denver, 1961 San Francisco, 1978

Chi. Bears, 1947 Pittsburgh, 1950 N.Y. Giants, 1983

# Fewest Turnovers, Season

8 New Orleans, 2019

New England, 2010 10

San Francisco, 2011 Atlanta, 2016

New England, 2016 Kansas City, 2017 Seattle, 2018

### Green Bay, 2020 Most Turnovers, Game

12 Detroit vs. Chi. Bears, Nov. 22, 1942 Chi. Cardinals vs. Philadelphia, Sept. 24, 1950 Pittsburgh vs. Philadelphia, Dec. 12, 1965

S.D. Chargers vs. Green Bay, Sept. 24, 1978

10 Washington vs. N.Y. Giants, Dec. 4, 1938 Pittsburgh vs. Green Bay, Nov. 23, 1941 Detroit vs. Green Bay, Oct. 24, 1943 Chi. Cardinals vs. Green Bay, Nov. 10, 1946 Chi. Cardinals vs. N.Y. Giants, Nov. 2, 1952 Minnesota vs. Detroit, Dec. 9, 1962 Hou. Oilers vs. Oak. Raiders, Sept. 7, 1963 Washington vs. N.Y. Giants, Dec. 8, 1963 Chi. Bears vs. Detroit, Sept. 22, 1968 St.L. Cardinals vs. Washington, Oct. 25, 1976 N.Y. Jets vs. New England, Nov. 21, 1976 San Francisco vs. Dal. Cowboys, Oct. 12, 1980 Cle. Browns vs. Seattle, Dec. 20, 1981 Detroit vs. Denver, Oct. 7, 1984

### Most Turnovers, Both Teams, Game

17 Detroit (12) vs. Chi. Bears (5), Nov. 22, 1942 Bos. Yanks (9) vs. Philadelphia (8), Dec. 8, 1946 Chi. Cardinals (12) vs. Philadelphia (4),

Sept. 24, 1950

Chi. Cardinals (8) vs. Chi. Bears (8), Dec. 7, 1958 Minnesota (10) vs. Detroit (6), Dec. 9, 1962 Hou. Oilers (9) vs. Kansas City (7), Oct. 12, 1969

15 Philadelphia (8) vs. Chi. Cardinals (7), Oct. 3, 1954 Denver (9) vs. Hou. Oilers (6), Dec. 2, 1962 Washington (10) vs. N.Y. Giants (5), Dec. 8, 1963 St.L. Cardinals (9) vs. Kansas City (6), Oct. 2, 1983

### **PENALTIES**

# Most Seasons Leading League, Fewest Penalties 13 Miami, 1968, 1976-84, 1986, 1990-91

Pittsburgh, 1946-47, 1950-52, 1954, 1963, 1965,

Bos./N.E. Patriots, 1962, 1964-65, 1973, 1987, 1989, 1993, 2008, 2020 7 Green Bay, 1955-56, 1966-67, 1974, 2011, 2021

Most Consecutive Seasons Leading League, Fewest Penalties

9 Miami, 1976-84

Pittsburgh, 1950-52

2 By many teams

Most Seasons Leading League, Most Penalties

18 Oak./L.A. Raiders, 1963, 1966, 1968-69, 1975,

1982, 1984, 1991, 1993-96, 2003-05, 2010-11, 2016

16 Chi. Bears, 1941-44, 1946-49, 1951, 1959-61,

1963, 1965, 1968, 1976 8 L.A./St.L. Rams, 1950, 1952, 1962, 1969, 1978, 1980, 1997, 2012

# Most Consecutive Seasons Leading League, Most Penalties

4 Chi. Bears, 1941-44, 1946-49

Oak./L.A. Raiders, 1993-96

Chi. Cardinals, 1954-56 Chi. Bears, 1959-61 Oak. Raiders, 2003-05

# **ALL-TIME RECORDS**

### Fewest Penalties, Season

- 19 Detroit, 1937
- Bos. Redskins, 1935
- Philadelphia, 1936

# Most Penalties, Season

- 163 Oak. Raiders, 2011
- 158 Kansas City, 1998156 L.A. Raiders, 1994 156
  - Oak. Raiders, 1996

## Fewest Penalties, Game

- 0 By many teams. Last time:
- Kansas City vs. Jacksonville, Nov. 13, 2022

## Most Penalties, Game

- 23 Oak. Raiders vs. Tampa Bay, Oct. 30, 2016 (ot)
- 23 Gas. Raiders vs. Tallipa Bay, Cct. 30, 2010
  24 Brooklyn vs. Green Bay, Sept. 17, 1944
  25 Chi. Bears vs. Philadelphia, Nov. 26, 1944
  26 San Francisco vs. Buffalo, Oct. 4, 1998
  27 Cle. Browns vs. Chi. Bears, Nov. 25, 1951
  28 Bal. Ravens vs. Detroit, Oct. 9, 2005

### Fewest Penalties, Both Teams, Game

0 Brooklyn vs. Pittsburgh, Oct. 28, 1934 Brooklyn vs. Bos. Redskins, Sept. 27, 1936 Cle. Rams vs. Chi. Bears, Oct. 9, 1938 Pittsburgh vs. Philadelphia, Nov. 10, 1940

## Most Penalties, Both Teams, Game

- 37 Cle. Browns (21) vs. Chi. Bears (16), Nov. 25, 1951
- 35 Tampa Bay (20) vs. Seattle (15), Oct. 17, 1976
- 34 San Francisco (22) vs. Buffalo (12), Oct. 4, 1998

# YARDS PENALIZED

## Most Seasons Leading League, Fewest Yards Penalized

- 14 Miami, 1967-68, 1973, 1977-84, 1990-91, 2010 10 Was./Bos. Redskins, 1935, 1953-54, 1956-58, 1970, 1985, 1995, 1997
- 9 Bos./N.E. Patriots, 1962, 1964-66, 1987, 1989, 1993, 2008, 2020

# Most Consecutive Seasons Leading League, Fewest Yards Penalized

- 8 Miami, 1977-84
- Washington, 1956-58 Bos. Patriots, 1964-66
- 2 By many teams

## Most Seasons Leading League, Most Yards Penalized

- 16 Oak./L.A./Las Vegas Raiders, 1963-64, 1968-69, 1975, 1982, 1984, 1991, 1993-94, 1996, 2003, 2010-11, 2016, 2021
- 15 Chi. Bears, 1935, 1937, 1939-44, 1946-47, 1949, 1951, 1961-62, 1968
  7 Buffalo, 1962, 1967, 1970, 1972, 1981, 1983, 2015

## Most Consecutive Seasons Leading League, Most Yards Penalized

- 6 Chi. Bears, 1939-44
- 3 Hou. Oilers, 1988-90
- 2 By many teams

# Fewest Yards Penalized, Season

- 139 Detroit, 1937
  - 146 Philadelphia, 1937
- 159 Philadelphia, 1936

# Most Yards Penalized, Season

- 1,358 Oak. Raiders, 2011 1,342 Seattle, 2017
- 1,304 Kansas City, 1998

# Fewest Yards Penalized, Game

- 0 By many teams. Last time:
- Kansas City vs. Jacksonville, Nov. 13, 2022

### Most Yards Penalized, Game

- 212 Tennessee vs. Bal. Ravens, Oct. 10, 1999 209 Cle. Browns vs. Chi. Bears, Nov. 25, 1951
- 200 Oak. Raiders vs. Tampa Bay, Oct. 30, 2016 (ot)

# Fewest Yards Penalized, Both Teams, Game

 Brooklyn vs. Pittsburgh, Oct. 28, 1934 Brooklyn vs. Bos. Redskins, Sept. 27, 1936 Cle. Rams vs. Chi. Bears, Oct. 9, 1938 Pittsburgh vs. Philadelphia, Nov. 10, 1940

# **PENALTIES-DEFENSE**

### Most Yards Penalized, Both Teams, Game

- 374 Cle. Browns (209) vs. Chi. Bears (165), Nov. 25, 1951
   310 Tampa Bay (190) vs. Seattle (120), Oct. 17, 1976
   Green Bay (175) vs. Bal. Ravens (135), Dec. 7, 2009
- Green Bay (184) vs. Bos. Yanks (125),
  - Oct. 21, 1945

### **DEFENSE**

### SCORING

## Most Seasons Leading League, Fewest Points Allowed

- 12 Chi. Bears, 1932, 1936-37, 1942, 1948, 1963, 1985-86, 1988, 2001, 2005, 2018
  11 N.Y. Giants, 1927, 1935, 1938-39, 1941, 1944, 1958-59, 1961, 1990, 1993
  7 Cle. Browns, 1951, 1953-57, 1994
  - - Green Bay, 1929, 1935, 1947, 1962, 1965-66, 1996

## Pittsburgh, 1946, 1976, 1978, 2004, 2008, 2010-11 Most Consecutive Seasons Leading League, Fewest Points Allowed

- 5 Cle. Browns, 1953-57 4 Seattle, 2012-15
- 3 Buffalo, 1964-66
- Minnesota, 1969-1971

## Fewest Points Allowed, Season (Since 1932)

- 44 Chi. Bears, 1932
- 54 Brooklyn, 1933
- 59 Detroit, 1934

## Most Points Allowed, Season

- 533 Bal. Colts, 1981
- 519 Detroit, 2020 517 Detroit, 2008

# Fewest TDs Allowed, Season (Since 1932) 6 Chi. Bears, 1932

- Brooklyn, 1933
- Detroit, 1934 8 Green Bay, 1932

### Most Touchdowns Allowed, Season

- Bal. Colts, 1981 68
  - Detroit, 2020
- N.Y. Giants, 1966 63 Bal. Colts, 1950
- Detroit, 2008

# **FIRST DOWNS**

### Fewest First Downs Allowed, Season

- 77 Detroit, 1935
- 79 Bos. Redskins, 1935

# 82 Washington, 1937 Most First Downs Allowed, Season

- 419 Kansas City, 2018 415 Detroit, 2020
- 406 Bal. Colts, 1981

# Fewest First Downs Allowed, Rushing, Season

- 35 Chi. Bears, 1942
- 40 Green Bay, 1939 41 Brooklyn, 1944

# Most First Downs Allowed, Rushing, Season

- 179 Detroit, 1985
- 178 New Orleans, 1980
- Seattle, 1981

# Fewest First Downs Allowed, Passing, Season

- 33 Chi. Bears, 1943
  - Pittsburgh, 1941 Washington, 1943
- 35 Detroit, 1940
  - Philadelphia, 1940

## Philadelphia, 1944

# Most First Downs Allowed, Passing, Season

- 253 Detroit, 2020
  - Seattle, 2020
- Minnesota, 2013
  - Kansas City, 2018 Tennessee, 2020
- 246 Green Bay, 2011



# **DEFENSE**

# **ALL-TIME RECORDS**

### Fewest First Downs Allowed, Penalty, Season

- 1 Bos. Yanks, 1944
- 3 Philadelphia, 1940 Pittsburgh, 1945
- Washington, 1957 4 Cle. Rams, 1940
- Green Bay, 1943 N.Y. Giants, 1943

### Most First Downs Allowed, Penalty, Season

- 58 Oak. Raiders, 2011
- 56 Kansas City, 1998
- 54 New Orleans, 2015

### NET YARDS ALLOWED RUSHING AND PASSING

# Most Seasons Leading League, Fewest Yards Allowed 10 Pittsburgh, 1957, 1974, 1976, 1990, 2001, 2004,

- 2007-08, 2011-12
- Chi. Bears, 1942-43, 1948, 1958, 1963, 1984-86
- 7 Minnesota, 1969-70, 1975, 1988-89, 1993, 2017

# Most Consecutive Seasons Leading League,

## Fewest Yards Allowed

- 3 Was./Bos. Redskins, 1935-37 Chi. Bears, 1984-86
- 2 By many teams

# Fewest Yards Allowed, Season

- 1,539 Chi. Cardinals, 1934
  - 1,703 Chi. Bears, 1942
  - 1,789 Brooklyn, 1933

# Most Yards Allowed, Season

- 7,042 New Orleans, 2012
- 6,793 Bal. Colts, 1981
- 6,760 N.Y. Jets, 2021

### RUSHING

- Most Seasons Leading League, Fewest Yards Allowed 11 Chi. Bears, 1937, 1939, 1942, 1946, 1949, 1963, 1984-85, 1987-88, 2018 Pittsburgh, 1961, 1976, 1982, 1997, 2001-02, 2004, 2010
  - - Detroit, 1938, 1950, 1952, 1962, 1970, 1980-81, 2014
    - Dal. Cowboys, 1966-69, 1972, 1978, 1992, 2016 Philadelphia, 1944-45, 1947-48, 1953, 1990-91, 2017
  - 5 N.Y. Giants, 1940, 1951, 1956, 1959, 1986 L.A./St.L. Rams, 1964-65, 1973-74, 1999 Minnesota, 1975, 1994, 2006-08

### Most Consecutive Seasons Leading League, Fewest Yards Allowed

- 4 Dal. Cowboys, 1966-69 3 Minnesota, 2006-08
- By many teams

### Fewest Yards Allowed, Rushing, Season

- 519 Chi. Bears, 1942
- 558 Philadelphia, 1944
- 762 Pittsburgh, 1982

# Most Yards Allowed, Rushing, Season

- 3,228 Buffalo, 1978
- 3,106 New Orleans, 1980
- 3,010 Bal. Colts, 1978

# Fewest Touchdowns Allowed, Rushing, Season

- Detroit, 1934
- N.Y. Giants, 1944
- Dal. Cowboys, 1968 Minnesota, 1971
- 3 By many teams

# Most Touchdowns Allowed, Rushing, Season

- 36 Oak. Raiders, 1961
- N.Y. Giants, 1980 Tampa Bay, 1986

  - Detroit, 2008
  - Carolina, 2019
  - Chi. Bears, 2022
- 30 Bal. Colts, 1981

### **PASSING**

- Most Seasons Leading League, Fewest Yards Allowed 10 Green Bay, 1947-48, 1962, 1964-68, 1996, 2005 9 Pittsburgh, 1941, 1946, 1951, 1955, 1974, 1990, 2008, 2011-12
  - 8 Philadelphia, 1934, 1936, 1940, 1949, 1981, 1991, 1998, 2022

# Most Consecutive Seasons Leading League, Fewest Yards Allowed

5 Green Bay, 1964-68

### 2 By many teams Fewest Yards Allowed Passing, Season

- 545 Philadelphia, 1934
- 558 Portsmouth, 1933
- 585 Chi. Cardinals, 1934

# Most Yards Allowed, Passing, Season

- 4,796 Green Bay, 2011
- 4,783 N.Y. Giants, 2015 4,758 Tampa Bay, 2012

### Fewest Touchdowns Allowed, Passing, Season

- 1 Portsmouth, 1932 Philadelphia, 1934
- 2 Brooklyn, 1933
- Chi. Bears, 1934
- 3 Chi. Bears, 1932 Green Bay, 1932
- Green Bay, 1934
- Chi. Bears, 1936
- N.Y. Giants, 1939

# N.Y. Giants, 1944

### Most Touchdowns Allowed, Passing, Season

- 45 New Orleans, 2015
- 40 Denver, 1963 39 Miami, 2019

## SACKS

- Most Seasons Leading League

  9 Pittsburgh, 1974, 1994, 2001, 2010, 2017-21

  5 Oak./L.A. Raiders, 1966-68, 1982, 1986
  Dal. Cowboys, 1966, 1968-69, 1978, 2008
  L.A./St.L. Rams, 1968, 1979, 1988, 1999, 2012 K.C. Chiefs/Dal. Texans, 1960, 1965, 1969, 1990,
  - N.E./Bos. Patriots, 1961, 1963, 1977, 1979 N.Y. Giants, 1963, 1985, 1998, 2007 Philadelphia, 1991, 2002, 2011, 2022

# Most Consecutive Seasons Leading League

- 5 Pittsburgh, 2017-21 Oak. Raiders, 1966-68
- 2 Dal. Cowboys, 1968-69

## Most Sacks, Season

- 72 Chi. Bears, 1984 71 Minnesota, 1989
- 70 Chi. Bears, 1987 Philadelphia, 2022

# Fewest Sacks, Season

- 10 Kansas City, 2008 11 Bal. Colts. 1982
- 12 Buffalo, 1982



# **ALL-TIME RECORDS**

# **DEFENSE**

## Most Sacks, Game

- 12 Dal. Cowboys vs. Pittsburgh, Nov. 20, 1966 Dal. Cowboys vs. Filsburgi, Nov. 20, 1960 St.L. Cardinals vs. Bal. Colts, Oct. 26, 1980 Chi. Bears vs. Detroit, Dec. 16, 1984 Dal. Cowboys vs. Hou. Oilers, Sept. 29, 1985 N.Y. Giants vs. Philadelphia, Sept. 30, 2007
- 11 N.Y. Giants vs. St.L. Cardinals, Nov. 1, 1964 Bal. Colts vs. L.A. Rams, Nov. 22, 1964 Buffalo vs. Denver, Dec. 13, 1964 Detroit vs. Green Bay, Nov. 7, 1965 Oak. Raiders vs. Buffalo, Oct. 15, 1967 Oak. Raiders vs. Denver, Nov. 5, 1967 St.L. Cardinals vs. Atlanta, Nov. 24, 1968 Dal. Cowboys vs. Detroit, Oct. 6, 1975 St.L. Cardinals vs. Philadelphia, Dec. 18, 1983 Kansas City vs. Cle. Browns, Sept. 30, 1984 Chi. Bears vs. Minnesota, Oct. 28, 1984 Cle. Browns vs. Atlanta, Nov. 18, 1984 Detroit vs. Philadelphia, Nov. 16, 1986 S.D. Chargers vs. Dal. Cowboys, Nov. 16, 1986 L.A. Raiders vs. Philadelphia, Nov. 30, 1986 (ot) Seattle vs. L.A. Raiders, Dec. 8, 1986 Chi. Bears vs. Philadelphia, Oct. 4, 1987 Dal. Cowboys vs. N.Y. Jets, Oct. 4, 1987 Philadelphia vs. Dal. Cowboys, Sept. 15, 1991 Indianapolis vs. Cle. Browns, Sept. 6, 1992 S.D. Chargers vs. N.Y. Jets, Dec. 23, 2012
- Bal. Ravens vs. Tennessee, Oct. 14, 2018

# 10 By many teams Most Opponents Yards Lost Attempting to Pass, Season

- 666 Oak. Raiders, 1967
- 583 Chi. Bears, 1984
- 573 San Francisco, 1976

# Fewest Opponents Yards Lost Attempting to Pass, Season

- 62 Kansas City, 2008
- Jacksonville, 1995
- 75 Green Bay, 1956

# INTERCEPTIONS BY

# Most Seasons Leading League

- 10 N.Y. Giants, 1933, 1937-39, 1944, 1948, 1951, 1954, 1961, 1997
  - Green Bay, 1940, 1942-43, 1947, 1955, 1957, 1962, 1965, 2009, 2011
  - Chi. Bears, 1935-36, 1941-42, 1946, 1963, 1985, 1990, 2012, 2018

# 7 Kansas City, 1966-70, 1974, 2016 Most Consecutive Seasons Leading League

- 5 Kansas City, 1966-1970
- N.Y. Giants, 1937-39
- 2 By many teams

# Most Passes Intercepted, Season

- 49 S.D. Chargers, 1961
- 42 Green Bay, 1943
- 41 N.Y. Giants, 1951

### Fewest Passes Intercepted By, Season 2 San Francisco, 2018

- Hou. Oilers, 1982 Hou. Texans, 2020
- 4 Detroit, 2008

### Most Passes Intercepted By, Game

- Green Bay vs. Detroit, Oct. 24, 1943
- Philadelphia vs. Pittsburgh, Dec. 12, 1945
  N.Y. Giants vs. Green Bay, Nov. 21, 1948
  Philadelphia vs. Chi. Cardinals, Sept. 24, 1950
  N.Y. Giants vs. N.Y. Yanks, Dec. 16, 1951 Hou. Oilers vs. Denver, Dec. 2, 1962 Detroit vs. Chi. Bears, Sept. 22, 1968 N.Y. Jets vs. Bal. Colts, Sept. 23, 1973

# 7 By many teams. Last time: Cle. Browns vs. Detroit, Sept. 23, 2001

# Most Consecutive Games, One or More Interceptions By

- 46 L.A./S.D. Chargers, 1960-63
- 37 Detroit, 1960-63
- 36 Bos. Yanks, 1944-47

### Most Yards Returning Interception, Season

- 929 S.D. Chargers, 1961

# 712 L.A. Rams, 1952 700 Bal. Ravens, 2004

# Fewest Yards Returning Interceptions, Season

- 5 L.A. Rams, 1959
- 10 Oak. Raiders, 2017
- 16 Detroit, 2008

- Most Yards Returning Interceptions, Game
  325 Seattle vs. Kansas City, Nov. 4, 1984
  314 L.A. Rams vs. San Francisco, Oct. 18, 1964
  245 Hou. Oilers vs. N.Y. Jets, Oct. 15, 1967

# Most Yards Returning Interceptions, Both Teams, Game

- 356 Seattle (325) vs. Kansas City (31), Nov. 4, 1984
- L.A. Rams (314) vs. San Francisco (24), Oct. 18, 1964
- 308 Dal. Cowboys (182) vs. L.A. Rams (126), Nov. 2, 1952

# Most Touchdowns, Returning Interceptions, Season

- S.D. Chargers, 1961 Seattle, 1998
- Chi. Bears, 2012
- Seattle, 1984
- St.L. Rams, 1999

# Most Touchdowns Returning Interceptions, Game

- Seattle vs. Kansas City, Nov. 4, 1984
  - Bal. Colts vs. Green Bay, Nov. 5, 1950 Cle. Browns vs. Chi. Bears, Dec. 11, 1960 Philadelphia vs. Pittsburgh, Dec. 12, 1965 Bal. Colls vs. Pittsburgh, Sept. 29, 1968 Buffalo vs. N.Y. Jets, Sept. 29, 1968 Hou. Oilers vs. S.D. Chargers, Dec. 19, 1971
    - Cincinnati vs. Hou. Oilers, Dec. 17, 1972 Tampa Bay vs. New Orleans, Dec. 11, 1977
    - Minnesota vs. N.Y. Giants, Nov. 25, 2007
- 2 By many teams

- Most Touchdown Returning Interceptions, Both Teams, Game
  4 Philadelphia (3) vs. Pittsburgh (1), Dec. 12, 1965
  Seattle (4) vs. Kansas City (0), Nov. 4, 1984
  3 L.A. Rams (2) vs. Detroit (1), Nov. 1, 1953
  Cle. Browns (2) vs. N.Y. Giants (1), Dec. 18, 1960 Cite. Browns (2) vs. N.T. Glains (1), Dec. 18, 1900 Pittsburgh (2) vs. Cincinnati (1), Oct. 10, 1983 Kansas City (2) vs. S.D. Chargers (1), Oct. 19, 1986 Arizona (2) vs. St.L. Rams (1), Dec. 30, 2007 New Orleans (2) vs. Detroit (1), Oct. 15, 2017 San Francisco (2) vs. Tampa Bay (1), Sept. 8, 2019

# **PUNT RETURNS**

# Fewest Opponents Punt Returns, Season

(Also see previous record)

- Washington, 1962
  - S.D. Chargers, 1982 L.A. Rams, 2021
- 10 Buffalo, 1982

# Most Opponents Punt Returns, Season

- 71 Tampa Bay, 1976, 1977 69 N.Y. Giants, 1953
- Cle. Browns, 2000
- Cle. Browns, 1974 Cle. Browns, 1999

# Fewest Yards Allowed, Punt Returns, Season

- Green Bay, 1967 30 Buffalo, 1982
- 34 Washington, 1962

# Most Yards Allowed, Punt Returns, Season

- 932 Green Bay, 1949 913 Bos. Yanks, 1947
- 906 New Orleans, 1974

# Lowest Avg. Allowed, Punt Returns, Season

- 1.20 Chi. Cardinals, 1954 1.22 Cle. Browns, 1959
- 1.55 Chi. Cardinals, 1953

# Highest Average Allowed, Punt Returns, Season

- 18.9 S.D. Chargers, 2010 (28-528)
- 18.6 Green Bay, 1949 (50-932)
- 18.0 Cle. Browns, 1977 (31-558)

# **DEFENSE**

# **ALL-TIME RECORDS**

### Most Touchdowns Allowed, Punt Returns, Season

4 L.A. Rams, 1951 N.Y. Giants, 1959 Atlanta, 1992

Minnesota, 2008

3 Green Bay, 1949 Chi. Cardinals, 1951 L.A. Rams, 1951, 1994

Washington, 1952

Dal. Texans, 1952 Pittsburgh, 1959, 1993 N.Y. Jets, 1968

Cle. Browns, 1977

Atlanta, 1986

Tampa Bay, 1986

Arizona, 2002

Cincinnati, 2002

Tennessee, 2002 Carolina, 2011

N.Y. Giants, 2013

Washington, 2013

Indianapolis, 2015 Carolina, 2019

2 By many teams

## **KICKOFF RETURNS**

# Fewest Opponents Kickoff Returns, Season

- Carolina, 2019
- Carolina, 2020
- 8 Indianapolis, 2015

## Most Opponents Kickoff Returns, Season

- 93 Indianapolis, 2003 92 Indianapolis, 2004
- New England, 2007
- 91 Washington, 1983
- Minnesota, 2009

# Fewest Yards Allowed, Kickoff Returns, Season

102 Carolina, 2019

- 144 Carolina, 2020
- 156 Indianapolis, 2015

# Most Yards Allowed, Kickoff Returns, Season

- 2,194 St.L. Rams, 2001
- 2,115 St.L. Rams, 1999
- 2,060 Minnesota, 2009

# Lowest Average Allowed, Kickoff Returns, Season

- 14.3 Cle. Browns, 1980 14.9 Indianapolis, 1993
- 15.0 Seattle, 1982

# Highest Average Allowed, Kickoff Returns, Season

- 39.4 Denver, 2021 (14-551)
- 33.6 Tampa Bay, 2020 (14-471) 32.5 Oak. Raiders, 2014 (21-683)

# Most Touchdowns Allowed, Kickoff Returns, Season

- 4 Minnesota, 1998
  - Pittsburgh, 2009
- Minnesota, 1963, 1970
  - Dal. Cowboys, 1966
  - Detroit, 1980
  - Pittsburgh, 1986
  - Buffalo, 1997
  - Atlanta, 2000
  - Arizona, 2005 Indianapolis, 2007
  - S.D. Chargers, 2010
  - Jacksonville, 2021
- New England, 2022 2 By many teams

### **FUMBLES**

# Fewest Opponents Fumbles, Season

- Tennessee, 2014 Cincinnati, 2017
- 10 San Francisco, 2015
  - Oak. Raiders, 2018
- Las Vegas, 2020
- 11 Cle. Browns, 1956 Bal. Colts, 1982

  - Tennessee, 1998
  - S.D. Chargers, 2011
  - Indianapolis, 2012
  - Cincinnati, 2015
  - Cincinnati, 2019
  - Hou. Texans, 2020
  - New England, 2020

### Most Opponents Fumbles, Season

- 50 Minnesota, 1963
  - San Francisco, 1978
- 48 N.Y. Giants, 1980 N.Y. Jets, 1986
- 47 N.Y. Giants, 1977 Seattle, 1984

### **TURNOVERS**

(Number of times losing the ball on interceptions and fumbles) Fewest Opponents Turnovers, Season

- San Francisco, 2018
- 9 Hou. Texans, 2020 Jacksonville, 2021
- 11 Bal. Colts, 1982
- Hou. Texans, 2013
  - Dal. Cowboys, 2015
  - Chi. Bears, 2016

# Most Opponent Turnovers, Season

- 66 S.D. Chargers, 1961 63 Seattle, 1984
- 61 Washington, 1983

# Most Opponent Turnovers, Game

- Chi. Bears vs. Detroit, Nov. 22, 1942 Philadelphia vs. Chi. Cardinals, Sept. 24, 1950 Philadelphia vs. Pittsburgh, Dec. 12, 1965
- 11 Green Bay vs. S.D. Chargers, Sept. 24, 1978
- 10 By 14 teams





1,00	O YARDS RUSHING IN A SEASON					
/ear	Player, Team	Att.	Yards	Avg.	Long	TI
2022	Josh Jacobs, Las Vegas <sup>3</sup>		1,653	4.9	86	1.
	Derrick Henry, Tennessee <sup>4</sup>		1,538	4.4	56	1
	Nick Chubb, Cleveland <sup>4</sup> Saquon Barkley, N.Y. Giants <sup>3</sup>		1,525 1,312	5.0 4.4	41 68	1
	Miles Sanders, Philadelphia		1,269	4.9	40	1
	Dalvin Cook, Minnesota <sup>4</sup>		1,173	4.4	81	
	Justin Fields, Chicago		1,143	7.1	67	
	Christian McCaffrey, Carolina-San Francisco <sup>3</sup>		1,139	4.7	49	
	Travis Etienne, Jacksonville		1,125	5.1	62	
	Aaron Jones, Green Bay <sup>3</sup>		1,121 1,066	5.3 4.1	36 58	
	*Kenneth Walker III, Seattle		1,050	4.6	74	
	Rhamondre Stevenson, New England		1.040	5.0	49	
	*Tyler Allgeier, Atlanta		1,035	4.9	44	
	Najee Harris, Pittsburgh <sup>2</sup>		1,034	3.8	36	
004	Tony Pollard, Dallas		1,007	5.2	57	
021	Jonathan Taylor, Indianapolis <sup>2</sup>		1,811	5.5 5.5	83	
	Nick Chubb, Cle. Browns <sup>3</sup>		1,259 1,205	5.5 4.1	70 32	
	*Najee Harris, Pittsburgh		1,200	3.9	37	
	Dalvin Cook, Minnesota <sup>3</sup>		1,159	4.7	66	
	Antonio Gibson, Washington		1,037	4.0	27	
	Ezekiel Elliott, Dal. Cowboys4		1,002	4.2	47	
020	Derrick Henry, Tennessee <sup>3</sup>		2,027	5.4	94	
	Dalvin Cook, Minnesota <sup>2</sup> *  *Jonathan Taylor, Indianapolis*		1,557	5.0 5.0	70 62	
	Aaron Jones, Green Bay <sup>2</sup>	232 201	1,169 1,104	5.5	77	
	David Montgomery, Chi. Bears		1.070	4.3	80	
	*James Robinson, Jacksonville		1,070	4.5	47	
	Nick Chubb, Cle. Browns <sup>2</sup>	190	1,067	5.6	59	
	Josh Jacobs, Las Vegas <sup>2</sup>		1,065	3.9	28	
010	Lamar Jackson, Bal. Ravens <sup>2</sup>		1,005	6.3	50	
019	Derrick Henry, Tennessee <sup>2</sup> Nick Chubb, Cle. Browns		1,540 1,494	5.1 5.0	74 88	
	Christian McCaffrey, Carolina <sup>2</sup>		1,474	4.8	84	
	Ezekiel Elliott, Dal. Cowboys <sup>3</sup>		1,357	4.5	33	
	Chris Carson, Seattle <sup>2</sup>		1,230	4.4	59	
	Lamar Jackson, Bal. Ravens		1,206	6.9	47	
	Leonard Fournette, Jacksonville <sup>2</sup>		1,152	4.3	81	
	*Josh Jacobs, Oak. Raiders		1,150	4.8	51	
	Joe Mixon, Cincinnati <sup>2</sup>		1,137 1.135	4.1 4.5	41 75	
	Marlon Mack, Indianapolis		1,135	4.5 4.4	63	
	Aaron Jones, Green Bay		1.084	4.6	56	
	Carlos Hyde, Hou. Texans		1,070	4.4	58	
	Mark Ingram, Bal. Ravens <sup>3</sup>	202	1,018	5.0	53	
	Phillip Lindsay, Denver <sup>2</sup>		1,011	4.5	40	
010	Saquon Barkley, N.Y. Giants <sup>2</sup>		1,003	4.6	68	
018	Ezekiel Elliott, Dal. Cowboys <sup>2</sup> *Saquon Barkley, N.Y. Giants		1,434 1,307	4.7 5.0	41 78	
	Todd Gurley, L.A. Rams <sup>3</sup>		1,307	4.9	36	
	Joe Mixon, Cincinnati		1,168	4.9	51	
	Chris Carson, Seattle		1,151	4.7	61	
	Christian McCaffrey, Carolina	219	1,098	5.0	59	
	Derrick Henry, Tennessee		1,059	4.9	99	
	Adrian Peterson, Washington <sup>8</sup>		1,042	4.2	90	
117	*Phillip Lindsay, Denver		1,037	5.4 4.9	65	
017	*Kareem Hunt, Kansas City Todd Gurley, L.A. Rams <sup>2</sup>		1,327 1,305	4.9 4.7	69 57	
	Le'Veon Bell, Pittsburgh <sup>3</sup>		1,303	4.7	27	
	LeSean McCoy, Buffalo6	287	1,138	4.0	48	
	Mark Ingram, New Orleans <sup>2</sup>	230	1,124	4.9	72	
	Jordan Howard, Chi. Bears <sup>2</sup>	276	1,122	4.1	53	
	Melvin Gordon, L.A. Chargers		1,105	3.9	87	
	*Leonard Fournette, Jacksonville	268	1,040	3.9	90	
016	C.J. Anderson, Denver* *Fzekiel Elliot, Dal. Cowboys		1,007 1,631	4.1 5.1	40 60	
U 10	*Ezekiel Elliot, Dal. Cowboys *Jordan Howard, Chi. Bears		1,631 1,313	5.1 5.2	60 69	
	DeMarco Murray, Tennessee <sup>3</sup>		1,313	3.2 4.4	75	
	Jay Ajayi, Miami		1,207	4.9	62	
	Le'Veon Bell, Pittsburgh <sup>2</sup>		1,268	4.9	44	
	LeSean McCoy, Buffalo <sup>5</sup>		1,267	5.4	75	







		OUTST	ANDIN	G PERI	FORME	RS
Year	Player, Team	Att.	Yards	Avg.	Long	TD
	David Johnson, Arizona		1,239	4.2	58	16
	LeGarrette Blount, New England <sup>2</sup>		1,161	3.9	44	18
	Devonta Freeman, Atlanta <sup>2</sup>		1,079	4.8	75	11
	Lamar Miller, Hou. Texans <sup>2</sup>		1,073 1,043	4.0 5.1	45 75	5 6
	Frank Gore, Indianapolis <sup>9</sup>		1,043	3.9	22	4
2015	Adrian Peterson, Minnesota <sup>7</sup>		1,485	4.5	80	11
20.0	Doug Martin, Tampa Bay <sup>2</sup>		1,402	4.9	84	6
	*Todd Gurley, St.L. Rams		1,106	4.8	71	10
	Darren McFadden, Dal. Cowboys <sup>2</sup>		1,089	4.6	50	3
	Chris Ivory, N.Y. Jets	247	1,070	4.3	58	7
	Latavius Murray, Oak. Raiders		1,066	4.0	54	6
2014	Devonta Freeman, Atlanta		1,056	4.0	39	11
2014	DeMarco Murray, Dal. Cowboys <sup>2</sup>		1,845 1,361	4.7 4.7	51 81	13 8
	Le'Veon Bell, Pittsburgh LeSean McCoy, Philadelphia <sup>4</sup>		1,301	4.7	53	5
	Marshawn Lynch, Seattle <sup>6</sup>		1,306	4.7	79	13
	Justin Forsett, Bal. Ravens		1,266	5.4	52	8
	Arian Foster, Hou. Texans4		1,246	4.8	51	8
	Eddie Lacy, Green Bay <sup>2</sup>		1,139	4.6	44	9
	*Jeremy Hill, Cincinnati	222	1,124	5.1	85	9
	Frank Gore, San Francisco <sup>8</sup>		1,106	4.3	52	4
	Lamar Miller, Miami		1,099	5.1	97	8
	Alfred Morris, Washington <sup>3</sup>		1,074	4.1	30	8
	Matt Forté, Chi. Bears <sup>5</sup>		1,038	3.9	32	6
2013	Jamaal Charles, Kansas City <sup>5</sup>		1,033	5.0 5.1	63	9 9
2013	LeSean McCoy, Philadelphia <sup>3</sup> Matt Forté, Chi. Bears <sup>4</sup>		1,607 1,339	4.6	57 55	9
	Jamaal Charles, Kansas City4		1,337	5.0	46	12
	Alfred Morris, Washington <sup>2</sup>		1,275	4.6	45	7
	Adrian Peterson, Minnesota <sup>6</sup>		1,266	4.5	78	10
	Marshawn Lynch, Seattle <sup>5</sup>		1,257	4.2	43	12
	Ryan Mathews, S.D. Chargers <sup>2</sup>		1,255	4.4	51	6
	*Eddie Lacy, Green Bay	284	1,178	4.1	60	11
	Frank Gore, San Francisco <sup>7</sup>		1,128	4.1	51	9
	DeMarco Murray, Dal. Cowboys		1,121	5.2	43	9
	Chris Johnson, Tennessee <sup>6</sup>		1,077	3.9	30	6
	Knowshon Moreno, Denver Reggie Bush, Detroit <sup>2</sup>		1,038 1,006	4.3 4.5	31 39	10 4
2012	Adrian Peterson, Minnesota <sup>5</sup>		2,097	6.0	82	12
2012	*Alfred Morris, Washington		1,613	4.8	39	13
	Marshawn Lynch, Seattle <sup>4</sup>		1,590	5.0	77	11
	Jamaal Charles, Kansas City <sup>3</sup>		1.509	5.3	91	5
	*Doug Martin, Tampa Bay		1,454	4.6	70	11
	Arian Foster, Hou. Texans <sup>3</sup>		1,424	4.1	46	15
	Stevan Ridley, New England	290	1,263	4.4	41	12
	C.J. Spiller, Buffalo		1,244	6.0	62	6
	Chris Johnson, Tennessee <sup>5</sup>		1,243	4.5	94	6
	Frank Gore, San Francisco <sup>6</sup>		1,214	4.7	37	8
	Ray Rice, Bal. Ravens <sup>4</sup>		1,143	4.4	46	9
	Matt Forté, Chi. Bears <sup>3</sup> BenJarvus Green-Ellis, Cincinnati <sup>2</sup>		1,094 1,094	4.4 3.9	46 48	5 6
	Shonn Greene, N.Y. Jets <sup>2</sup>		1,094	3.9	36	8
	Steven Jackson, St.L. Rams <sup>8</sup>		1,042	4.1	46	4
	Ahmad Bradshaw, N.Y. Giants <sup>2</sup>	221	1,015	4.6	37	6
2011	Maurice Jones-Drew, Jacksonville <sup>3</sup>		1,606	4.7	56	8
	Ray Rice, Bal. Ravens <sup>3</sup>		1,364	4.7	70	12
	Michael Turner, Atlanta <sup>3</sup>	301	1,340	4.5	81	11
	LeSean McCoy, Philadelphia <sup>2</sup>	273	1,309	4.8	60	17
	Arian Foster, Hou. Texans <sup>2</sup>		1,224	4.4	43	10
	Frank Gore, San Francisco <sup>5</sup>		1,211	4.3	55	8
	Marshawn Lynch, Seattle <sup>3</sup>		1,204	4.2	47	12
	Willis McGahee, Denver <sup>4</sup>		1,199	4.8	60	4
	Steven Jackson, St.L. Rams <sup>7</sup>		1,145	4.4	47	5
	Ryan Mathews, S.D. Chargers Reggie Bush, Miami		1,091 1,086	4.9 5.0	39 76	6 6
	Cedric Benson, Cincinnati <sup>3</sup>		1,086	3.9	76 42	6
	Shonn Greene, N.Y. Jets		1,067	4.2	31	6
	Chris Johnson, Tennessee <sup>4</sup>		1,034	4.2	48	4
	Beanie Wells. Arizona		1,047	4.3	71	10
2010	Arian Foster, Hou. Texans		1,616	4.9	74	16
	Jamaal Charles, Kansas City <sup>2</sup>		1,467	6.4	80	5
	Januar Chanes, Ransas City	200			00	





ear	Player, Team	Att.	Yards	Avg.	Long	TI
	Chris Johnson, Tennessee <sup>3</sup>		1,364 1,324	4.3 4.4	76 37	1
	Adrian Peterson, Minnesota <sup>4</sup>		1,324	4.4	80	1
	Rashard Mendenhall, Pittsburgh <sup>2</sup>		1,273	3.9	50	1
	Steven Jackson, St.L. Rams <sup>6</sup>		1,241	3.8	42	
	Ahmad Bradshaw, N.Y. Giants		1,235	4.5	48	
	Ray Rice, Bal. Ravens <sup>2</sup>		1,220	4.0	50	
	Peyton Hillis, Cle. Browns	270	1,177	4.4	48	1
	Darren McFadden, Oak. Raiders		1,157	5.2	57	
	Cedric Benson, Cincinnati <sup>2</sup>		1,111	3.5	26	
	LeSean McCoy, Philadelphia		1,080	5.2	62	
	Matt Forté, Chi. Bears <sup>2</sup>		1,069	4.5	68	
	BenJarvus Green-Ellis, New England		1,008	4.4 5.0	33 53	
009	*LeGarrette Blount, Tampa Bay Chris Johnson, Tennessee <sup>2</sup>	250	1,007 2.006	5.0 5.6	91	
007	Steven Jackson, St.L. Rams <sup>5</sup>		1,416	4.8	58	
	Thomas Jones, N.Y. Jets <sup>5</sup>		1,410	4.2	71	
	Maurice Jones-Drew, Jacksonville		1,391	4.5	80	
	Adrian Peterson, Minnesota <sup>3</sup>		1,383	4.4	64	
	Ray Rice, Bal. Ravens		1,339	5.3	59	
	Ryan Grant, Green Bay <sup>2</sup>		1,253	4.4	62	
	Cedric Benson, Cincinnati		1,251	4.2	42	
	Jonathan Stewart, Carolina	221	1,133	5.1	67	
	Ricky Williams, Miami <sup>5</sup>	241	1,121	4.6	68	
	Jamaal Charles, Kansas City		1,120	5.9	76	
	Frank Gore, San Francisco <sup>4</sup>		1,120	4.9	80	
	DeAngelo Williams, Carolina <sup>2</sup>		1,117	5.2	77	
	Rashard Mendenhall, Pittsburgh		1,108	4.6	60	
	Fred Jackson, Buffalo		1,062	4.5	43	
800	Adrian Peterson, Minnesota <sup>2</sup>		1,760	4.9	67	
	Michael Turner, Atlanta		1,699	4.5	70	
	DeAngelo Williams, Carolina		1,515	5.6	69	
	Clinton Portis, Washington <sup>6</sup>		1,487	4.4 4.5	31 59	
	Thomas Jones, N.Y. Jets <sup>4</sup> * *Steve Slaton, Hou. Texans*		1,312 1,282	4.5	71	
	*Matt Forté, Chi. Bears		1,238	3.9	50	
	*Chris Johnson, Tennessee		1,228	4.9	66	
	Ryan Grant, Green Bay		1,203	3.9	57	
	LaDainian Tomlinson, S.D. Chargers <sup>8</sup>		1,110	3.8	45	
	Brandon Jacobs, N.Y. Giants <sup>2</sup>		1,089	5.0	44	
	Steven Jackson, St.L. Rams <sup>4</sup>	253	1,042	4.1	56	
	Frank Gore, San Francisco <sup>3</sup>	240	1,036	4.3	41	
	Marshawn Lynch, Buffalo <sup>2</sup>	250	1,036	4.1	50	
	Derrick Ward, N.Y. Giants	182	1,025	5.6	51	
	Jamal Lewis, Cle. Browns <sup>7</sup>		1,002	3.6	29	
007	LaDainian Tomlinson, S.D. Chargers <sup>7</sup>		1,474	4.7	49	
	*Adrian Peterson, Minnesota		1,341	5.6	73	
	Brian Westbrook, Philadelphia <sup>2</sup>		1,333	4.8	36	
	Willie Parker, Pittsburgh <sup>3</sup>		1,316	4.1	32	
	Jamal Lewis, Cle. Browns <sup>6</sup>		1,304	4.4	66	
	Clinton Portis, Washington <sup>5</sup>		1,262	3.9	32	
	Edgerrin James, Arizona <sup>7</sup> Willis McGahee, Bal. Ravens <sup>3</sup>		1,222 1,207	3.8 4.1	27 46	
	Fred Taylor, Jacksonville <sup>7</sup>		1,207	5.4	80	
	Thomas Jones, N.Y. Jets <sup>3</sup>		1,202	3.6	36	
	*Marshawn Lynch, Buffalo		1,115	4.0	56	
	LenDale White, Tennessee		1,110	3.7	28	
	Frank Gore, San Francisco <sup>2</sup>		1,102	4.2	43	
	Joseph Addai, Indianapolis <sup>2</sup>		1,072	4.1	23	
	Justin Fargas, Oak. Raiders		1,009	4.6	48	
	Brandon Jacobs, N.Y. Giants		1,009	5.0	43	
	Steven Jackson, St.L. Rams <sup>3</sup>		1,002	4.2	54	
006	LaDainian Tomlinson, S.D. Chargers <sup>6</sup>		1,815	5.2	85	
	Larry Johnson, Kansas City <sup>2</sup>		1,789	4.3	47	
	Frank Gore, San Francisco		1,695	5.4	72	
	Tiki Barber, N.Y. Giants <sup>6</sup>		1,662	5.1	55	
	Steven Jackson, St.L. Rams <sup>2</sup>		1,528	4.4	59	
	Willie Parker, Pittsburgh <sup>2</sup>		1,494	4.4	76	
	Rudi Johnson, Cincinnati <sup>3</sup>		1,309	3.8	22	
	Brian Westbrook, Philadelphia		1,217	5.1	71	
	Chester Taylor, Minnesota	303	1,216	4.0	95	
	Travis Henry, Tennessee <sup>3</sup>		1,211	4.5	70	







Warrick Durn, Allantal*   286			OUTST	ANDING	3 DERE	ORME	RS
Edgerin James, Autona*   337   1,159   3.4   18   6   Ladel Betts, Washington   245   1,154   4.7   26   Fred Taylor, Jackson/lie*   231   1,146   5.0   76   76   5.0   76   76   76   76   76   76   76   7	V	Discos Team					
Ladell Belts, Weshington	rear						
Fred Taylor, Jackson/Wile*  Warrick Durn, Allamie*  286 1,140 4.0 90 4.5  Jamal Lewis, Bal Ravens**  314 1,132 3.6 52 9.9  Jamal Lewis, Bal Ravens**  314 1,132 3.6 52 9.9  Julius Jones, Dal Cowboys 2.67 1,084 4.1 77  *Joseph Addel, Indianapolis 2.26 1,081 4.8 41 7.7  *Joseph Addel, Indianapolis 2.26 1,081 4.8 41 7.7  Ahman Green, Green Bgy**  244 1,057 4.3 57 1.0  Deuce McAllister, New Orleans**  344 1,057 4.3 57 1.0  Michael Veta, Allamia 2.23 1,057 8.8 57 1.0  Michael Veta, Allamia 2.23 1,057 8.8 57 1.0  Shun Alkarador, Seattle* 3.70 1.880 5.1 8.8 2.2  2005 Shun Alkarador, Seattle* 3.70 1.880 5.2 95 95 1.0  Lary Johnson, Kansas City 3.36 1.150 5.2 49 2.0  Clinton Portis, Washington* 3.52 1,516 4.3 47 11  Edgerin James, Indianapolis* 3.60 1.50 4.2 33 1.150 6.2 4.2  Rud Johnson, Cincinnali* 3.37 1.488 4.3 3.3 3.1  Varrick Durn, Allamia* 2.20 1.416 5.1 6.5 3.2  Warrick Durn, Allamia* 2.20 1.416 5.1 6.5 3.3  Warrick Durn, Allamia* 2.20 1.416 5.1 6.5 3.3  Homes Lones, Chile Bors. 3.3 3.4 4.3 4.3 4.3 4.3 4.3 4.3 4.3 4.							
Warrick Durn, Allantal*   286							5
Julius Jones, Dal. Cowloys  *Joseph Addai, Indianapolis*  266 1,089 40 70 5  Deuce McAllster, New Orleans*  266 1,059 40 70 5  Deuce McAllster, New Orleans*  241 1,057 4,3 5,7 1  Michael Vick, Allania 123 1,039 85 51 2  Jalam Bell, Denver 233 1,055 44 51 2  233 1,055 44 51 1  233 1,055 44 51 1  241 1,008 42 47 5  Shaun Alkandar Seattle*  370 1,880 51 88 75 8  270 1 I'll Barben, N.Y. Glants*  371 1,880 51 88 75 8  371 1,880 52 99 99 99 99 99 99 99 99 99 99 99 99 99							4
"Joseph Addial, Indianapolis.		Jamal Lewis, Bal. Ravens <sup>5</sup>	314	1,132	3.6	52	9
Ahman Creen, Green Bay***  Deuce McAllster, New Orleans**  Alman Green, Green Bay**  Deuce McAllster, New Orleans**  244 1,057 4,3 5,7 1  Michael Vick, Allanta**  123 1,039 8,5 5,1 2  Talum Bell, Denver 2,333 1,025 4,4 5,1 1  2305 Shaun Alexander, Seattle**  370 1,880 5,1 88 7,7 1  Tikl Barber, N.Y. Glonts**  Lary Johnson, Karsas Cily 3,36 1,750 5,2 49 70  Clirton Potis, Washingtor**  352 1,516 4,3 47 11  Edgerin James, Indiangolis**  360 1,506 4,2 33 11  Ladantan Torillison, S.D. Chargers*  391 1,462 4,3 36 2,1 8  Reul Johnson, Cinclinatia**  280 1,415 5,4 1,4 1,4 1,4 1,4 1,4 1,4 1,4 1,4 1,4 1		Julius Jones, Dal. Cowboys	267	1,084	4.1	77	4
Deuce McAllster, New Orisens*.		*Joseph Addai, Indianapolis	226	1,081			7
Michael Vick, Allania							5
Tatum Bell, Denver. 233 1,025 4,4 51 2 Ronnie Brown, Mlaml 241 1,008 4,2 47 5 Ronnie Brown, Mlaml 241 1,008 4,2 47 5 Shaun Alexander, Scattle* 370 1,880 5,1 88 2,2 95 1 Tilk Barter, N.Y. Glanis* 357 1,860 5,2 95 9 Larry Johnson, Kansas City 336 1,750 5,2 49 20 20 20 20 20 20 20 20 20 20 20 20 20							10
Ronnie Brown, Miam							2
Shaun Alexander, Scattle'   370   1,880   5.1   88   27							
Tiki Barber, N.Y. Giants'   357   1,860   5.2   95   95   2   2   2   2   2   2   2   3   3   3	2005						
Larry Johnson, Kansas City	2005			,			
Clinfon Portis, Washington'							
Edgerrin James, Indianapolis' 340 1,506 4,2 33 1 LaDainian Tomlinson, D. D. Chargers' 339 1,462 4,3 33 1 Rudi Johnson, Cincinnali' 337 1,458 4,3 33 1,2 Warrick Dunn, Allania' 280 1,416 5,1 65 1 Thomas Jones, Chi Bears. 314 1,335 4,3 42 9 Willis MacSahee, Buffalo' 325 1,247 3,8 27 5 Reuben Droughns, Cle Browns' 309 1,232 4,0 75 2 Willis Parter, Pittsburgh 55 1,202 4,7 80 4 Villis Parter, Pittsburgh 255 1,202 4,7 80 4 Villis Parter, Pittsburgh 255 1,202 4,7 80 4 Villis Parter, Pittsburgh 255 1,202 4,7 80 4 Villis Parter, Pittsburgh 255 1,202 4,7 80 4 Villis Parter, Pittsburgh 250 1,203 1,2				,			
LaDainian Tominison, S.D. Chargers'   339   1,462   4,3   62   18   Rudi Johnson, Cincinnal*   337   1,458   4,3   33   13   33   1,458   4,3   33   1,458   4,3   33   1,458   4,3   33   1,458   4,3   33   1,458   4,3   4,5							
Rudi Johnson, Cincinnali   337   1,458   4.3   33   12							
Warrick Dunn, Allanta!							12
Thomas Jones, Chi, Bears					5.1	65	3
Reuben Droughrs, Cle. Browns' 309 1,232 4.0 75 2 Willie Parker, Piltsburgh 255 1,202 4.7 80 4 'Carnell Williams, Tampa Bay 290 1,178 4.1 71 6 Steven Jackson, SLL. Rams 254 1,046 4.1 51 89 LaMont Jordan, Oak. Raiders 272 1,025 3.8 26 99 Milke Anderson, Deriver' 239 1,014 4.2 44 12 2004 Curis Martin, N.Y. Jets' 371 1,667 4.6 25 12 Cardy Dillon, New England' 345 1,655 4.7 44 12 Edgerrin James, Indianapolis' 345 1,655 4.7 44 12 Edgerrin James, Indianapolis' 334 1,548 4.6 40 99 Tikl Barber, N.Y. Glants' 322 1,518 4.7 72 13 Rudi Johnson, Cincinnali 361 1,454 4.0 52 12 LaDainian Torillison, S.D. Chargers' 339 1,335 3.9 42 17 Clinton Portis, Washington' 343 1,315 3.8 64 5 Reuben Droughns, Denver 275 1,240 4.5 51 6.6 Fred Taylor, Jacksonville' 260 1,224 4.7 4.6 Domanick Davis, Hou. Texans' 302 1,188 3.9 44 11 Alman Green, Green Bay' 299 1,163 4.5 90 7 'Kevin Jones, Delrott. 341 1,133 4.7 74 5 Willis McCarber, Buffalo. 241 1,133 4.7 74 5 Willis McCarber, Buffalo. 241 1,133 4.7 74 5 Deuce McMilster, New Orleans' 295 1,066 4.2 60 9 Chris Brown, Tennessee 200 1,067 4.9 52 6 Jamal Lewis, Bal. Ravens' 335 1,064 4.5 5.3 73 1 Rudi Johnson, Cincinnali 361 1,444 4.0 15 12 12 12 12 12 12 12 12 12 12 12 12 12						42	9
Willie Parker, Piltsburgh   255   1,202   4,7   80   4   Carnel Williams Tampa Bay   2,90   1,178   4,1   7,1   6   Steven Jackson, St.L. Rams   2,54   1,046   4,1   5,1   8   8   1,046   4,1   5,1   8   8   1,046   4,1   5,1   8   8   1,046   4,1   5,1   8   8   1,046   4,1   5,1   8   1,046   4,1   5,1   8   1,046   4,1   5,1   8   1,046   4,1   5,1   8   1,046   4,1   5,1   8   1,046   4,1   4,2   4,4   1,2   4,4   1,2   4,4   1,2   4,4   1,2   4,4   1,2   4,4   1,2   4,4   1,2   4,4   1,2   4,4   1,2   4,4   1,2   4,4   1,2   4,4   1,2   4,4   1,2   4,4   1,4   4,4   4,4   4,5   4,		Willis McGahee, Buffalo <sup>2</sup>	325	1,247	3.8	27	5
"Carnell Williams, Tampa Bay.         290         1,178         4,1         7,1         6         Steven Jackson, St. I. Rams.         254         1,046         4,1         51         8         26         99           LaMont Jordan, Oak, Raiders.         2,72         1,025         3,8         26         99           Mike Anderson, Denver.         239         1,014         4,2         44         12           2004         Curis Martin, N.Y. Jets."         371         1,697         4,6         25         12           Shaun Alexander, Seattle'         353         1,696         4,8         44         16         40         9         14         2         44         12         12         12         1,605         7         44         12         12         1,605         1,7         44         12         1,605         1,7         44         12         1,605         1,7         44         12         1,605         1,13         1,14         4         4         1,2         1,2         1,2         1,14         4         1,2         1,2         1,2         1,2         1,2         1,2         1,3         1,3         1,3         1,3         1,3         1,3         1,3		Reuben Droughns, Cle. Browns <sup>2</sup>	309	1,232	4.0	75	2
Steven Jackson, S.L. Rams		Willie Parker, Pittsburgh	255	1,202	4.7	80	4
LaMont Jordan, Oak, Raiders				1,178			6
Mike Anderson, Denver'							8
Curlis Martin, N.Y., Jets.   371   1,697   4.6   25   12							9
Shaun Alexander, Seattlef         353         1,696         4.8         44         16         Corey Dillon, New England"         345         1,635         4.7         44         12         Edgerin James, Indianapolis*         334         1,548         4.6         40         9           Tiki Barber, N.Y. Giants*         322         1,518         4.7         72         13           Rud Johnson, Cincinnal         361         1,454         4.0         52         12           LaDalnian Tomilinson, S.D. Chargers*         339         1,335         3.9         42         17           Clinton Portis, Washinglon*         343         1,315         3.8         64         56           Reuben Droughns, Denver         2,275         1,240         4.5         51         6         76           Fred Taylor, Jacksonville*         2,260         1,224         4.7         46         22         1,241         4.7         46         22         1,333         4.7         44         40         41         13         4,47         46         22         1,41         4,47         46         22         1,41         4,47         46         22         1,41         4,47         46         22         4,41 <t< td=""><td></td><td></td><td></td><td>,</td><td></td><td></td><td>12</td></t<>				,			12
Corey Dillon, New England' 345 1,635 4,7 44 12 Edgerin James, Indianapolis' 334 1,548 4,6 40 99 Tiki Barber, N.Y. Giants' 322 1,518 4,7 72 13 Rudi Johnson, Cincinnali 361 1,454 4,0 52 12 LaDainian Tomlinson, S.D. Chargers' 339 1,335 3,9 42 17 Clinton Portis, Washington' 343 1,315 3,8 64 5 Fred Taylor, Jackscowille' 260 1,224 4,7 4,6 2 Domanick Davis, Holu. Texans' 302 1,188 3,9 44 13 Ahman Green, Green Bay' 259 1,163 4,5 90 7 8 Washington' 275 1,240 4,5 51 6 Pred Taylor, Jackscowille' 260 1,224 4,7 4,6 2 Domanick Davis, Holu. Texans' 302 1,188 3,9 44 13 Ahman Green, Green Bay' 259 1,163 4,5 90 7 8 Weilis McGahee, Buffalo 284 1,128 4,0 41 1,33 4,7 74 5 Washington' 241 1,133 4,7 74 5 Washington' 265 1,106 4,2 60 9 Deuce McAllister, New Orleans' 265 1,106 4,2 60 9 Deuce McAllister, New Orleans' 269 1,074 4,0 71 9 Deuce McAllister, New Orleans' 235 1,006 4,3 75 7 203 Jamal Lewis, Bal. Ravens' 3387 2,066 5,3 82 14 Ahman Green, Green Bay' 355 1,883 5,3 98 15 LaDainian Tomlinson, S.D. Chargers' 313 1,645 5,3 73 13 Deuce McAllister, New Orleans' 355 1,883 5,3 98 15 Clinton Portis, Deriver' 290 1,591 5,5 65 14 Pred Taylor, Jackscowille' 345 4,4 55 14 Prest Holmes, Kansas City' 320 1,420 4,4 31 27 Ricky Williams, Miami' 392 1,372 3,5 45 9 1,774 1,775 1,775 1,775 1,777 1,775 1,777 1,775 1,777	2004						
Edgerin James, Indianapolis¹. 334 1,548 4,6 40 9 Tiki Barber, N.Y. Giants¹. 322 1,518 4,7 72 13 Rudi Johnson, Cincinnati. 361 1,454 4,0 52 12 Labainian Tomlinson, S.D. Chargers¹. 339 1,335 3,9 42 17 Clinton Portis, Washinjoto¹. 343 1,315 3.8 64 5 Reuben Droughns, Denver. 275 1,240 4,5 51 6 Fred Taylor, Jacksonville¹. 260 1,224 4,7 46 22 Domanick Davis, Hou. Texans¹. 302 1,188 3,9 44 13 Ahman Green, Green Bay¹. 259 1,163 4,5 90 7 K'evin Jones, Detroit. 241 1,133 4,7 74 5 Willis McGahee, Buffalo. 284 1,128 4,0 41 13 Warrick Durn, Altanta¹. 265 1,106 4,2 60 9 Chris Brown, Tennessee. 220 1,067 4,9 52 Jamal Lewis, Bal. Ravens¹. 387 2,066 5,3 82 Ahman Green, Green Green Bay¹. 387 2,066 5,3 82 Ahman Green, Green							
Tiki Barber, NY. Giants*.  Rudi Johnson, Cincinnati.  1361 1,454 4,0 52 12  Labainian Tomlinson, S.D. Chargers*  339 1,335 3,9 42 17  Clinton Portis, Washington*  Reuben Droughns, Denver.  275 1,240 4,5 51 64 55  Reuben Droughns, Denver.  275 1,240 4,5 51 64 55  Reuben Droughns, Denver.  275 1,240 4,5 51 64 55  Reuben Droughns, Denver.  275 1,240 4,5 51 64 55  Reuben Droughns, Denver.  275 1,240 4,5 51 64 55  Reuben Droughns, Denver.  276 1,240 4,5 51 64 55  Reuben Droughns, Denver.  277 1,240 4,5 51 64 52  Domanick Davis, Hou. Texans*  302 1,188 3,9 44 13  Ahman Green, Green Bay*.  289 1,163 4,5 90 77  Revin Jones, Detroll.  241 1,133 4,7 74 55  Warrick Dunn, Atlanta*  265 1,106 4,2 60 99  Deuce McAllister, New Orleans*.  269 1,067 4,9 52 66  Deuce McAllister, New Orleans*.  270 1,067 4,9 52 66  280 1,074 4,0 71 99  290 1,067 4,9 52 66  290 1,067 4,9 52 66  Ahman Green, Green Bay*.  387 2,066 5,3 82 14  Ahman Green, Green Bay*.  387 2,066 5,3 82 14  Ahman Green, Green Bay*.  388 15  LaDainian Tomlinson, S.D. Chargers*  313 1,845 5,3 73 13  Deuce McAllister, New Orleans*  381 1,641 4,7 76 88  Reuben Davis, Carolina*  318 1,444 4,5 40 88  Shaun Alexander, Seattle*  326 1,435 4,4 55 14  Priest Holmes, Kansas City*  320 1,420 4,4 31 27  Ricky Williams, Miami*  392 1,372 3,5 45 99  17avis Henry, Buffalo*  278 1,246 4,4 27 26  289 1,067 4,4 31 27  Pomanick Davis, Roundinapolis*  310 1,259 4,1 43 17  311 1,366 4,1 4,5 54 4  312 1,4 4,4 55 14  313 1,366 4  314 1,4 55 14  315 1,641 4,7 76 88  316 1,641 4,7 76  317 1,641 4,7 76  318 1,641 4,7 76  319 1,641 4,7 76  310 1,641 4,7 76  310 1,641 4,7 76  311 1,641 4,7 76  312 1,641 4,7 76  313 1,641 4,7 76  314 1,641 4,7 76  315 1,641 4,7 76  316 1,641 4,7 76  317 1,641 4,7 76  318 1,641 4,7 76  319 1,641 4,7 76  310 1,641 4,7 76  310 1,641 4,7 76  311 1,641 4,7 76  311 1,641 4,7 76  311 1,641 4,7 76  312 1,641 4,7 76  313 1,641 4,7 76  314 1,641 4,7 76  315 1,641 4,7 76  316 1,641 4,7 76  317 1,641 4,7 76  318 1,641 4,7 76  319 1,641 4,7 76  310 1,641 4,7 76  310 1,641 4,7							
Rudi Johnson, Cincinnati							
LaDainian Tomlinson, S.D. Chargers*  Clinton Portis, Washington*  Reuben Droughns, Denver  75 1,240 4.5 51 66  Fred Taylor, Jacksonville*  260 1,224 4.7 4.6 2  Domanick Davis, Hou. Texans*  302 1,188 3.9 44 133  Ahman Green, Green Bay*  259 1,163 4.5 90 77  "Kevin Jones, Delroit.  241 1,133 4.7 74 5  Willis McGahee, Buffalo  284 1,128 4.0 41 133  Warrick Dunn, Atlanta*  265 1,106 4.2 60 9  Deuce McAllister, New Orleans*  269 1,074 4.0 71 9  Chris Brown, Tennessee.  220 1,067 4.9 52 6  Jamal Lewis, Bal. Ravens*  338 2, 2066 5.3 82  Ahman Green, Green Bay*  355 1,883 5.3 98  15  LaDainian Tomlinson, S.D. Chargers*  351 1,641 4.7 76  Fred Taylor, Jacksonville*  361 1,444 4.5 40  Stephen Davis, Carolina*  Priest Holmes, Kansas City*  378 1,335 3.9 42  178 46 20  189 21,372 3.5 45  90 77  189 2200 1,591 5.5 65  140 6.2 66  151 44 4.7 76  152 14 4.5 40  153 14 4.4 4.5 40  154 15 15 15 16 6  155 14 16 16 16 16 16 16 16 16 16 16 16 16 16							
Clinton Portis, Washington   343							
Reuben Droughns, Denver. 275 1,240 4,5 51 6 Fred Taylor, Jacksonville <sup>†</sup> 260 1,224 4,7 46 Domanick Davis, Hou. Texans <sup>2</sup> 302 1,188 3,9 44 13 Ahman Green, Green Bay <sup>§</sup> 259 1,163 4,5 90 7 'Kevin Jones, Detroit. 241 1,133 4,7 74 5 Willis McGahee, Buffalo 284 1,128 4,0 41 13 Warrick Dunn, Atlanta <sup>†</sup> 265 1,106 4,2 60 9 Deuce McAllister, New Orleans <sup>†</sup> 269 1,074 4,0 71 9 Chris Brown, Tennessee 220 1,067 4,9 52 66 Jamal Lewis, Bal. Ravens <sup>†</sup> 337 2,066 5,3 82 14 Ahman Green, Green Bay <sup>†</sup> 335 1,066 5,3 82 14 Ahman Green, Green Bay <sup>†</sup> 355 1,883 5,3 98 15 LaDainian Tomlinson, S.D. Chargers <sup>†</sup> 31 1,645 5,3 73 15 Deuce McAllister, New Orleans <sup>†</sup> 37 1,641 4,7 76 8 Clinton Portis, Denver <sup>†</sup> 290 1,591 5,5 65 14 Fred Taylor, Jacksonville <sup>†</sup> 345 1,572 4,6 62 65 Stephen Davis, Carolina <sup>†</sup> 318 1,444 4,5 40 8 Shaun Alexander, Seattle <sup>†</sup> 326 1,435 4,4 31 17 Priest Holmes, Kansas City <sup>†</sup> 320 1,420 4,4 31 27 Ricky Williams, Miami <sup>†</sup> 392 1,372 3,5 45 9 Travis Henry, Buffalo <sup>†</sup> 31 1,615 5,2 5,6 21 Curlis Martin, N.Y. Jets <sup>*</sup> 323 1,38 4,1 5,6 2 Curlis Martin, N.Y. Jets <sup>*</sup> 323 1,38 4,1 5,5 2 Curlis Martin, N.Y. Jets <sup>*</sup> 323 1,38 4,1 5,6 2 Curlis Martin, N.Y. Jets <sup>*</sup> 323 1,38 4,1 5,5 2 Chargers <sup>†</sup> 31 1,645 5,1 7,8 6 Curlis Martin, N.Y. Jets <sup>*</sup> 323 1,38 4,1 5,5 6 Curlis Martin, N.Y. Jets <sup>*</sup> 323 1,38 4,1 5,5 6 Curlis Martin, N.Y. Jets <sup>*</sup> 323 1,38 4,1 5,5 6 Curlis Martin, N.Y. Jets <sup>*</sup> 323 1,38 4,1 5,5 6 Curlis Martin, N.Y. Jets <sup>*</sup> 323 1,38 4,1 5,5 6 Curlis Martin, N.Y. Jets <sup>*</sup> 325 1,483 4,8 63 1,6 15 Curlis Martin, N.Y. Giants <sup>§</sup> 331 1,615 5,2 5,6 21 Curlis Martin, N.Y. Giants <sup>§</sup> 331 1,615 5,2 5,6 21 Curlis Martin, N.Y. Giants <sup>§</sup> 331 1,615 5,2 5,6 21 Curlis Martin, N.Y. Giants <sup>§</sup> 331 1,615 5,2 5,6 21 Curlis Martin, N.Y. Giants <sup>§</sup> 344 34 34 34 Curlis Martin, N.Y. Giants <sup>§</sup> 344 34 34 34 Curlis Martin, N.Y. Giants <sup>§</sup> 331 1,615 5,2 5,6 21 Curlis Martin, N.Y. Giants <sup>§</sup> 331 1,615 5,2 5,6 21 Curlis Martin, N.Y. Giants <sup>§</sup> 331 1,615 5,2 5,6 21 Curlis Martin, N.Y. Giants <sup>§</sup> 331 1,615 5,2 5,6 21 Curlis Martin, N.Y. Giants <sup>§</sup> 331 1,615 5,2 5,6 21 Curlis M							5
Fred Taylor, Jacksonville <sup>6</sup> Domanick Davis, Hou. Texans <sup>2</sup> Ahman Green, Green Bay <sup>6</sup> 259 1,163 4,5 90 7 *Kevin Jones, Detroit 241 1,133 4,7 7,4 5 90 7 *Kevin Jones, Detroit 241 1,133 4,7 7,7 4 5 Willis McGahee, Buffalo 284 1,128 4,0 4,1 13 Warrick Dunn, Atlanta <sup>1</sup> 265 1,106 4,2 60 9 Deuce McAllister, New Orleans <sup>3</sup> 269 1,074 4,0 7,1 9 Deuce McAllister, New Orleans <sup>3</sup> 269 1,074 4,0 7,1 9 Deuce McAllister, New Orleans <sup>3</sup> 250 1,067 4,9 5,2 6 Jamal Lewis, Bal. Ravens <sup>3</sup> 387 2,066 5,3 387 4,066 5,3 387 4,066 5,3 388 15 LaDainian Tomlinson, S.D. Chargers <sup>3</sup> 351 1,645 5,3 73 313 Deuce McAllister, New Orleans <sup>3</sup> 351 Deuce McAllister, New Orleans <sup>3</sup> 351 Deuce McAllister, New Orleans <sup>3</sup> 351 Deuce McAllister, New Orleans <sup>3</sup> 351 Deuce McAllister, New Orleans <sup>3</sup> 351 Deuce McAllister, New Orleans <sup>3</sup> 351 Deuce McAllister, Search Clinton Portis, Denver <sup>3</sup> 290 1,591 5,5 65 14 Fred Taylor, Jacksonville <sup>6</sup> 345 Shaun Alexander, Seattle <sup>3</sup> 37 Ricky Williams, Miami <sup>1</sup> 392 1,372 3,5 4,6 62 64 62 64 65 Stephen Davis, Carolina <sup>4</sup> 314 Arias Ahman Green, Green Bay <sup>4</sup> 392 1,372 3,5 4,6 62 Curtis Martin, N.Y. Jets <sup>3</sup> 228 1,308 4,1 5,6 2 Curtis Martin, N.Y. Jets <sup>3</sup> 232 1,308 4,1 5,6 2 200 Ricky Williams, Miami <sup>4</sup> 392 1,372 3,5 4,6 3,6 3,6 3,7 6 3,7 6 3,7 6 3,7 6 3,7 7 6 3,7 7 6 6 3,7 7 7 7 8 6 6 7 7 7 8 7 8 6 7 7 8 7 8 7							6
Domanick Davis, Hou. Texans²   302							2
**Kevin Jones, Detroit				1,188	3.9	44	13
Willis McGahee, Buffalo         .284         1,128         4.0         41         133           Warrick Dunn, Atlanta³         .265         1,106         4.2         60         9           Deuce McAllister, New Orleans³         .269         1,074         4.0         71         9           Chris Brown, Tennessee         .220         1,067         4.9         52         6           Jamal Lewis, Bal. Ravens³         .385         1,006         4.3         75         7           2003         Jamal Lewis, Bal. Ravens³         .387         2,066         5.3         82         14           Ahman Green, Green Bay¹         .355         1,883         5.3         98         15           LaDainian Tomlinson, S.D. Chargers³         .351         1,641         4.7         76         8           LaDainian Tomlinson, S.D. Chargers³         .351         1,641         4.7         76         8           LaDainian Tomlinson, S.D. Chargers³         .351         1,641         4.7         76         8           LaDainian Tomlinson, S.D. Chargers³         .351         1,641         4.7         76         8           LaDainian Tomlinson, S.D. Chargers³         .351         1,641         4.7         76 <td></td> <td>Ahman Green, Green Bay<sup>s</sup></td> <td>259</td> <td>1,163</td> <td>4.5</td> <td>90</td> <td>7</td>		Ahman Green, Green Bay <sup>s</sup>	259	1,163	4.5	90	7
Warrick Dunn, Atlanta³         265         1,106         4.2         60         99           Deuce McAllister, New Orleans³         269         1,074         4.0         71         71         99         52         6           Loris Brown, Tennessee         220         1,067         4.9         52         6         6         1,067         4.9         52         6         6         1,067         4.9         52         6         6         7         7         6         6         1,067         4.9         52         6         6         3         75         7         7         7         7         7         7         7         7         7         7         7         7         8         1         4         4         7         7         6         8         1         4         4         7         7         6         8         1         4         4         7         7         6         8         1         4         4         7         7         6         8         1         4         4         7         7         6         8         1         4         4         7         7         6         8 <td< td=""><td></td><td></td><td></td><td>1,133</td><td></td><td>74</td><td>5</td></td<>				1,133		74	5
Deuce McAllister, New Orleans3   269   1,074   4.0   71   71   71   72   73   74   75   75   75   75   75   75   75				1,128		41	13
Chris Brown, Tennessee         220         1,067         4.9         52         6           Jamal Lewis, Bal. Ravens <sup>4</sup> 235         1,006         4.3         75         7           2003         Jamal Lewis, Bal. Ravens <sup>3</sup> 387         2,066         5.3         82         14           Ahman Green, Green Bay <sup>4</sup> 355         1,883         5.3         98         15           LaDainian Tomlinson, S.D. Chargers <sup>3</sup> 313         1,645         5.3         73         13           Deuce McAllister, New Orleans <sup>2</sup> 351         1,641         4.7         76         8           Clinton Portis, Denver <sup>2</sup> 290         1,591         5.5         65         14           Clinton Portis, Denver <sup>2</sup> 290         1,591         5.5         65         14           Stephen Davis, Carolina <sup>4</sup> 345         1,572         4.6         62         6           Stephen Davis, Carolina <sup>4</sup> 318         1,444         4.5         40         8           Shaun Alexander, Seattle <sup>3</sup> 326         1,435         4.4         55         14           Priest Holmes, Kansas City <sup>4</sup> 320         1,372         3.5         <							9
Jamal Lewis, Bal. Ravens <sup>4</sup>							9
2003   Jamal Lewis, Bal. Ravens3   387   2,066   5.3   82   14							
Ahman Green, Green Bay <sup>4</sup>	2002						
LaDainian Tomlinson, S.D. Chargers³ 313 1,645 5.3 73 13 Deuce McAllister, New Orleans⁴ 351 1,641 4.7 76 8 Clinton Portis, Denver³ 200 1,591 5.5 65 14 Fred Taylor, Jacksonville⁴ 345 1,572 4.6 62 6 Stephen Davis, Carolina⁴ 318 1,444 4.5 40 8 Shaun Alexander, Seattle³ 326 1,435 4.4 35 14 Priest Holmes, Kansas City⁴ 320 1,420 4.4 31 27 Ricky Williams, Miami⁴ 392 1,372 3.5 45 9 Travis Henry, Buffalo³ 331 1,356 4.1 64 10 Curtis Martin, N.Y. Jets⁴ 323 1,308 4.1 64 10 Curtis Martin, N.Y. Jets⁴ 323 1,308 4.1 56 2 Edgerfin James, Indianapolis³ 310 1,259 4.1 43 11 Tiki Barber, N.Y. Giants⁴ 278 1,216 4.4 27 2 ¹Domanick Davis, Hou. Texans 238 1,031 4.3 51 8 Eddie George, Tennessee² 312 1,031 3.3 27 Kevan Barlow, San Francisco 201 1,024 5.1 78 6 Anthony Thomas, Chi. Bears² 244 1,024 4.2 67 66 Anthony Thomas, Chi. Bears² 244 1,024 4.2 67 66 Anthony Thomas, Chi. Bears² 313 1,615 5.2 56 21 Clinton Portis, Denver 273 1,508 5.5 59 15 Travis Henry, Buffalo 325 1,438 4.4 34 13 Deuce McAllister, New Orleans 325 1,438 4.4 34 13 Deuce McAllister, New Orleans 325 1,438 4.3 62 13 Tiki Barber, N.Y. Giants² 304 1,387 4.6 70 11 Jamal Lewis, Bal. Ravens² 308 1,327 4.3 75 66	2003			-,			
Deuce McAllister, New Orleans²   351   1,641   4.7   76   88							
Clinton Portis, Denver3   290   1,591   5.5   65   14							
Fred Taylor, Jacksonville <sup>4</sup> 345         1,572         4.6         62         66           Stephen Davis, Carolina <sup>4</sup> 318         1,444         4.5         40         8           Shaun Alexander, Seattle <sup>3</sup> 326         1,435         4.4         55         14           Priest Holmes, Kansas City <sup>4</sup> 320         1,420         4.4         31         27           Ricky Williams, Miami <sup>4</sup> 392         1,372         3.5         45         9           Travis Henry, Buffalo <sup>5</sup> 331         1,356         4.1         64         10           Curtis Martin, N.Y. Jets <sup>6</sup> 323         1,308         4.1         56         2           Edgerin James, Indianapolis <sup>3</sup> 310         1,259         4.1         43         11           Tiki Barber, N.Y. Giants <sup>3</sup> 278         1,216         4.4         27         2           *Domanick Davis, Hou. Texans         238         1,031         4.3         51         8           Eddie George, Tennessee <sup>7</sup> 312         1,031         3.3         27         5           Kevan Barlow, San Francisco         201         1,024         5.1         78         6           Ant							
Stephen Davis, Carolina*         318         1,444         4.5         40         8           Shaun Alexander, Seattle*         326         1,435         4.4         55         14           Priest Holmes, Kansas City*         320         1,420         4.4         31         27           Ricky Williams, Miami*         392         1,372         3.5         45         9           Travis Henry, Buffalo*         331         1,356         4.1         64         10           Curtis Martin, N.Y. Jets*         323         1,308         4.1         56         2           Edgerrin James, Indianapolis*         310         1,259         4.1         43         11           Tiki Barber, N.Y. Giants*         278         1,216         4.4         27         2           *Domanick Davis, Hou. Texans         238         1,031         3.3         27         5           Eddie George, Tennessee*         312         1,031         3.3         27         5           Kevan Barlow, San Francisco         201         1,024         4.2         67         6           Anthony Thomas, Chi. Bears*         244         1,024         4.2         67         6           Apaluminari Tomlinson,							6
Shaun Alexander, Seattlle³         326         1,435         4.4         55         14           Priest Holmes, Kansas City⁴         320         1,420         4.4         31         27           Ricky Williams, Miami⁴         392         1,372         3.5         45         9           Travis Henry, Buffalo²         331         1,356         4.1         64         10           Curtis Martin, N.Y. Jets²         323         1,308         4.1         56         2           Edgerrin James, Indianapolis³         310         1,259         4.1         43         11           Tiki Barber, N.Y. Giants³         278         1,216         4.4         27         2           *Domanick Davis, Hou. Texans         238         1,031         4.3         51         8           Eddie George, Tennessee²         312         1,031         3.3         27         5           Kevan Barlow, San Francisco         201         1,024         51         78         6           Anthony Thomas, Chi. Bears²         244         1,024         4.2         67         66           2002         Ricky Williams, Miami³         383         1,853         4.8         63         16							8
Priest Holmes, Kansas City <sup>4</sup> 320         1,420         4.4         31         27           Ricky Williams, Miami <sup>4</sup> 392         1,372         3.5         45         9           Travis Henry, Buffalo <sup>2</sup> 331         1,356         4.1         64         10           Curtis Martin, N.Y. Jels <sup>8</sup> 323         1,308         4.1         56         22           Edgerin James, Indianapolis <sup>3</sup> 310         1,259         4.1         43         11           Tiki Barber, N.Y. Giants <sup>3</sup> 278         1,216         4.4         27         2           *Domanick Davis, Hou. Texans         238         1,031         4.3         51         8           Eddie George, Tennessee <sup>7</sup> 312         1,031         3.3         27         5           Kevan Barlow, San Francisco         201         1,024         5.1         78         6           Anthony Thomas, Chi. Bears <sup>2</sup> 244         1,024         4.2         67         6           2002         Ricky Williams, Miami <sup>3</sup> 383         1,853         4.8         63         16           LaDainian Tomlinson, S.D. Chargers <sup>2</sup> 372         1,683         4.5         76         14							14
Ricky Williams, Miamit         392         1,372         3.5         45         99           Travis Henry, Buffalo²         331         1,356         4.1         64         10           Curtis Martin, N.Y. Jets²         323         1,308         4.1         56         2           Edgerrin James, Indianapolis³         310         1,259         4.1         43         11           Tiki Barber, N.Y. Giants³         278         1,216         4.4         27         2           *Domanick Davis, Hou. Texans         238         1,031         4.3         51         8           Eddie George, Tennessee²         312         1,031         3.3         27         5           Kevan Barlow, San Francisco         201         1,024         5.1         78         6           Anthony Thomas, Chi. Bears²         244         1,024         4.2         67         6           2002         Ricky Williams, Miami³         383         1,853         4.8         63         16           LaDainian Tomlinson, S.D. Chargers²         372         1,683         4.5         76         14           Priest Holmes, Kansas City³         313         1,615         5.2         56         21							27
Curtis Martín, N.Y. Jets°         323         1,308         4.1         56         22           Edgerrin James, Indianapolis³         310         1,259         4.1         43         11           Tiki Barber, N.Y. Giants³         278         1,216         4.4         27         2           *Domanick Davis, Hou. Texans         238         1,031         4.3         51         8           Eddie George, Tennessee³         312         1,031         3.3         27         5           Kevan Barlow, San Francisco         201         1,024         5.1         78         6           Anthony Thomas, Chi. Bears²         244         1,024         4.2         67         66           2002         Ricky Williams, Miami³         383         1,853         4.8         63         16           LaDainian Tomlinson, S. D. Chargers²         372         1,683         4.5         76         14           Priest Holmes, Kansas City³         313         1,615         5.2         56         21           *Clinton Portis, Denver         273         1,508         5.5         59         15           Travis Henry, Buffalo         325         1,438         4.4         34         13							9
Edgerrin James, Indianapolis <sup>3</sup>   310   1,259   4.1   43   11   Tiki Barber, N.Y. Glantis <sup>4</sup>   278   1,216   4.4   27   2   2   2   2   2   2   2   2		Travis Henry, Buffalo <sup>2</sup>	331	1,356	4.1	64	10
Tiki Barber, N.Y. Giants³       278       1,216       4.4       27       2         *Domanick Davis, Hou. Texans       238       1,031       4.3       51       8         Eddie George, Tennessee³       312       1,031       3.3       27       5         Kevan Barlow, San Francisco       201       1,024       5.1       78       6         Anthony Thomas, Chi. Bears²       244       1,024       4.2       67       6         2002       Ricky Williams, Miami³       383       1,853       4.8       63       16         LaDainian Tomlinson, S.D. Chargers²       372       1,683       4.5       76       14         Priest Holmes, Kansas City³       313       1,615       5.2       56       21         *Clinton Portis, Denver       273       1,508       5.5       59       15         *Travis Henry, Buffalo       325       1,438       4.4       34       13         Deuce McAllister, New Orleans       325       1,388       4.3       62       13         Tiki Barber, N.Y. Giants²       304       1,387       4.6       70       11         Jamal Lewis, Bal. Ravens²       308       1,327       4.3       75       66		Curtis Martin, N.Y. Jets9	323	1,308	4.1	56	2
*Domanick Davis, Hou. Texans				1,259	4.1	43	11
Eddie George, Tennessee <sup>7</sup> .         312         1,031         3.3         27         55           Kevan Barlow, San Francisco         201         1,024         5.1         78         6           Anthony Thomas, Chi. Bears <sup>2</sup> .         244         1,024         4.2         67         6           2002         Ricky Williams, Miami <sup>3</sup> .         383         1,853         4.8         63         16           LaDainian Tomlinson, S.D. Chargers <sup>2</sup> 372         1,683         4.5         76         14           Priest Holmes, Kansas City <sup>3</sup> .         313         1,615         5.2         56         21           *Clinton Portis, Denver.         273         1,508         5.5         59         15           Travis Henry, Buffalo         325         1,438         4.4         34         13           Deuce McAllister, New Orleans         325         1,388         4.3         62         13           Tiki Barber, N.Y. Giants <sup>2</sup> 304         1,387         4.6         70         11           Jamal Lewis, Bal. Ravens <sup>2</sup> 308         1,327         4.3         75         66				1,216			2
Kevan Barlow, San Francisco         201         1,024         5.1         78         66           Anthony Thomas, Chi. Bears²         244         1,024         4.2         67         6           2002         Ricky Williams, Miami³         383         4.8         63         16           LaDainian Tomlinson, S.D. Chargers²         372         1,683         4.5         76         14           Priest Holmes, Kansas City³         313         1,615         5.2         56         21           *Clinton Portis, Denver         273         1,508         5.5         59         15           Travis Henry, Buffalo         325         1,438         4.4         34         13           Deuce McAllister, New Orleans         325         1,388         4.3         62         13           Tiki Barber, N.Y. Giants²         304         1,387         4.6         70         11           Jamal Lewis, Bal. Ravens²         308         1,327         4.3         75         66							8
Anthony Thomas, Chi. Bears <sup>2</sup> 244 1,024 4.2 67 66 2002 Ricky Williams, Miami <sup>3</sup> 383 1,853 4.8 63 16 LaDainian Tomlinson, S.D. Chargers <sup>2</sup> 372 1,683 4.5 76 14 Priest Holmes, Kansas City <sup>3</sup> 313 1,615 5.2 56 21 *Clinton Portis, Denver 273 1,508 5.5 59 15 Travis Henry, Buffalo 325 1,438 4.4 34 13 Deuce McAllister, New Orleans 325 1,438 4.3 62 13 Tiki Barber, N.Y. Gjants <sup>2</sup> 304 1,387 4.6 70 11 Jamal Lewis, Bal. Ravens <sup>2</sup> 308 1,327 4.3 75 66							5
2002         Ricky Williams, Miami³         383         1,853         4.8         63         16           LaDainian Tomlinson, S.D. Chargers²         372         1,683         4.5         76         14           Priest Holmes, Kansas City³         313         1,615         5.2         56         21           *Clinton Portis, Denver         273         1,508         5.5         59         15           Travis Henry, Buffalo         325         1,438         4.4         34         13           Deuce McAllister, New Orleans         325         1,388         4.3         62         13           Tiki Barber, N.Y. Giants²         304         1,387         4.6         70         11           Jamal Lewis, Bal. Ravens²         308         1,327         4.3         75         66							6
LaDaninan Tomlinson, S.D. Chargers²     372     1,683     4.5     76     14       Priest Holmes, Kansas City³     313     1,615     5.2     56     21       *Clinton Portis, Denver     273     1,508     5.5     59     15       Travis Henry, Buffalo     325     1,438     4.4     34     13       Deuce McAllister, New Orleans     325     1,388     4.3     62     13       Tiki Barber, N.Y. Giants²     304     1,387     4.6     70     11       Jamal Lewis, Bal. Ravens²     308     1,327     4.3     75     66	2022						6
Priest Holmes, Kansas City³     313     1,615     5.2     56     21       *Clinton Portis, Denver     273     1,508     5.5     59     15       Travis Henry, Buffalo     325     1,438     4.4     34     13       Deuce McAllister, New Orleans     325     1,388     4.3     62     13       Tiki Barber, N.Y. Giants²     304     1,387     4.6     70     11       Jamal Lewis, Bal. Ravens²     308     1,327     4.3     75     66	2002						16
*Clinton Portis, Denver     273     1,508     5.5     59     15       Travis Henry, Buffalo     325     1,438     4.4     34     13       Deuce McAllister, New Orleans     325     1,388     4.3     62     13       Tiki Barber, N.Y. Giants²     304     1,387     4.6     70     11       Jamal Lewis, Bal. Ravens²     308     1,327     4.3     75     66							
Travis Henry, Buffalo     325     1,438     4.4     34     13       Deuce McAllister, New Orleans     325     1,388     4.3     62     13       Tiki Barber, N.Y. Giants²     304     1,387     4.6     70     11       Jamal Lewis, Bal. Ravens²     308     1,327     4.3     75     6							
Deuce McAllister, New Orleans     325     1,388     4.3     62     13       Tiki Barber, N.Y. Giants²     304     1,387     4.6     70     11       Jamal Lewis, Bal. Ravens²     308     1,327     4.3     75     6							
Tiki Barber, N.Y. Giants²       304       1,387       4.6       70       11         Jamal Lewis, Bal. Ravens²       308       1,327       4.3       75       6							
Jamal Lewis, Bal. Ravens <sup>2</sup>							
							6
1.04 (aproposition				1,314	4.6	63	8





ear	Player, Team	Att.	Yards	Avg.	Long	T
	Corey Dillon, Cincinnati <sup>6</sup>	314	1,311	4.2	67	
	Michael Bennett, Minnesota		1,296	5.1	85	
	Ahman Green, Green Bay <sup>3</sup>		1,240	4.3	43	
	Shaun Alexander, Seattle <sup>2</sup>		1,175	4.0	58	
	Eddie George, Tennessee <sup>6</sup>		1,165	3.4	35	
	Curtis Martin, N.Y. Jets <sup>8</sup>		1,094 1,029	4.2 3.8	35 57	
	Duce Staley, Philadelphia <sup>3</sup>		1,029	3.0 4.4	56	
001	Priest Holmes, Kansas City <sup>2</sup>		1,555	4.8	41	
001	Curtis Martin, N.Y. Jets <sup>7</sup>		1,513	4.5	47	
	Stephen Davis, Washington <sup>3</sup>		1,432	4.0	32	
	Ahman Green, Green Bay <sup>2</sup>		1,387	4.6	83	
	Marshall Faulk, St.L. Rams <sup>7</sup>	260	1,382	5.3	71	
	Shaun Alexander, Seattle		1,318	4.3	88	
	Corey Dillon, Cincinnati <sup>5</sup>		1,315	3.9	96	
	Ricky Williams, New Orleans <sup>2</sup>		1,245	4.0	46	
	*LaDainian Tomlinson, S.D. Chargers		1,236	3.6	54	
	Garrison Hearst, San Francisco <sup>4</sup>		1,206	4.8	43	
	*Anthony Thomas, Chi. Bears		1,183	4.3 4.0	46 44	
	Antowain Smith, New England <sup>2</sup> * *Dominic Rhodes, Indianapolis		1,157 1,104	4.0	77	
	Jerome Bettis, Pittsburgh <sup>8</sup>		1,104	4.7	48	
	Emmitt Smith, Dal. Cowboys <sup>11</sup>		1,021	3.9	44	
000	Edgerrin James, Indianapolis <sup>2</sup>		1,709	4.4	30	
,,,,	Robert Smith, Minnesota <sup>4</sup>		1,521	5.2	72	
	Eddie George, Tennessee <sup>5</sup>	403	1,509	3.7	35	
	*Mike Anderson, Denver	297	1,487	5.0	80	
	Corey Dillon, Cincinnati4	315	1,435	4.6	80	
	Fred Taylor, Jacksonville <sup>2</sup>		1,399	4.8	71	
	*Jamal Lewis, Bal. Ravens		1,364	4.4	45	
	Marshall Faulk, St.L. Rams <sup>6</sup>		1,359	5.4	36	
	Jerome Bettis, Pittsburgh <sup>7</sup>		1,341	3.8	30	
	Stephen Davis, Washington <sup>2</sup>		1,318 1,242	4.0 4.5	50 55	
	Ricky Watters, Seattle <sup>7</sup> Curtis Martin, N.Y. Jets <sup>6</sup>		1,242	3.8	55 55	
	Emmitt Smith, Dal. Cowboys <sup>10</sup>		1,204	4.1	52	
	James Stewart, Detroit		1,184	3.5	34	
	Ahman Green, Green Bay		1,175	4.5	39	
	Charlie Garner, San Francisco <sup>2</sup>		1,142	4.4	42	
	Lamar Smith, Miami	309	1,139	3.7	68	
	Warrick Dunn, Tampa Bay <sup>2</sup>		1,133	4.6	70	
	James Allen, Chi. Bears		1,120	3.9	29	
	Tyrone Wheatley, Oak. Raiders		1,046	4.5	80	
	Jamal Anderson, Atlanta <sup>4</sup>		1,024	3.6	42	
	Tiki Barber, N.Y. Giants		1,006	4.7	78	
000	Ricky Williams, New Orleans		1,000	4.0	26	
999	*Edgerrin James, Indianapolis Curtis Martin, N.Y. Jets <sup>5</sup>		1,553 1,464	4.2 4.0	72 50	
	Stephen Davis, Washington		1,404	4.8	76	
	Emmitt Smith, Dal. Cowboys <sup>9</sup>		1,397	4.3	63	
	Marshall Faulk, St.L. Rams <sup>5</sup>		1,381	5.5	58	
	Eddie George, Tennessee <sup>4</sup>		1,304	4.1	40	
	Duce Staley, Philadelphia <sup>2</sup>		1,273	3.9	29	
	Charlie Garner, San Francisco		1,229	5.1	53	
	Ricky Watters, Seattle6	325	1,210	3.7	45	
	Corey Dillon, Cincinnati <sup>3</sup>	263	1,200	4.6	50	
	*Olandis Gary, Denver		1,159	4.2	71	
	Jerome Bettis, Pittsburgh <sup>6</sup>		1,091	3.7	35	
	Dorsey Levens, Green Bay <sup>2</sup>	279	1,034	3.7	36	
000	Robert Smith, Minnesota <sup>3</sup>		1,015	4.6	70 70	
98	Terrell Davis, Denver <sup>4</sup> Jamal Anderson, Atlanta <sup>3</sup>		2,008	5.1	70 40	
	Jamai Anderson, Atlanta <sup>3</sup>		1,846 1,570	4.5 5.1	48 96	
	Barry Sanders, Detroit <sup>10</sup>		1,570 1,491	4.3	76 73	
	Emmitt Smith, Dal. Cowboys <sup>8</sup>		1,491	4.3	32	
	Marshall Faulk, Indianapolis <sup>4</sup>		1,332	4.2 4.1	32 68	
	Eddie George, Tennessee <sup>3</sup>		1,294	3.7	37	
	Curtis Martin, N.Y. Jets <sup>4</sup>		1,287	3.5	60	
	Ricky Watters, Seattle <sup>5</sup>		1,239	3.9	39	
	*Fred Taylor, Jacksonville		1,223	4.6	77	
	Robert Smith, Minnesota <sup>2</sup>		1,187	4.8	74	
	Jerome Bettis, Pittsburgh <sup>5</sup>		1,185	3.8	42	







		OUTST	ANDIN	G PERI	ORME	RS
ear	Player, Team	Att.	Yards	Avg.	Long	TD
	Corey Dillon, Cincinnati <sup>2</sup>	262	1,130	4.3	66	4
	Antowain Smith, Buffalo		1,124	3.7	30	8
	*Robert Edwards, New England		1,115	3.8	53	(
	Duce Staley, Philadelphia		1,065	4.1	64	į
	Gary Brown, N.Y. Giants <sup>2</sup>		1,063	4.3	45	5
	Adrian Murrell, Arizona <sup>3</sup> Warrick Dunn, Tampa Bay		1,042 1,026	3.8 4.2	32 50	2
	Priest Holmes, Bal. Ravens		1,020	4.2	56	-
997	Barry Sanders. Detroit <sup>9</sup>		2,053	6.1	82	11
///	Terrell Davis. Denver <sup>3</sup>		1,750	4.7	50	15
	Jerome Bettis, Pittsburgh <sup>4</sup>		1,665	4.4	34	
	Dorsey Levens, Green Bay		1,435	4.4	52	
	Eddie George, Tennessee <sup>2</sup>		1,399	3.9	30	
	Napoleon Kaufman, Oak. Raiders		1,294	4.8	83	
	Robert Smith, Minnesota		1,266	5.5	78	(
	Curtis Martin, New England <sup>3</sup>		1,160	4.2	70	
	*Corey Dillon, Cincinnati		1,129	4.8	71	1
	Ricky Watters, Philadelphia <sup>4</sup>		1,110	3.9	28	
	Adrian Murrell, N.Y. Jets <sup>2</sup>		1,086	3.6	43	
	Emmitt Smith, Dal. Cowboys <sup>7</sup> Marshall Faulk, Indianapolis <sup>3</sup>		1,074 1,054	4.1 4.0	44 45	
	Raymont Harris, Chi. Bears		1,034	3.8	68	1
	Garrison Hearst, San Francisco <sup>2</sup>		1,033	4.4	51	'
	Jamal Anderson, Atlanta <sup>2</sup>		1,002	3.5	39	
996	Barry Sanders, Detroit <sup>8</sup>		1,553	5.1	54	1
,,,	Terrell Davis, Denver <sup>2</sup>		1,538	4.5	71	1
	Jerome Bettis, Pittsburgh <sup>3</sup>		1,431	4.5	50	1
	Ricky Watters, Philadelphia <sup>3</sup>	353	1,411	4.0	56	1
	*Eddie George, Hou. Oilers	335	1,368	4.1	76	
	Terry Allen, Washington4		1,353	3.9	49	2
	Adrian Murrell, N.Y. Jets		1,249	4.1	78	
	Emmitt Smith, Dal. Cowboys <sup>6</sup>		1,204	3.7	42	1
	Curtis Martin, New England <sup>2</sup>		1,152	3.6	57	1
	Anthony Johnson, Carolina		1,120	3.7	29	1
	*Karim Abdul-Jabbar, Miami		1,116	3.6	29	1
	Jamal Anderson, Atlanta Thurman Thomas, Buffalo <sup>8</sup>		1,055 1,033	4.5 3.7	32 36	
995	Emmitt Smith, Dal. Cowboys <sup>5</sup>		1,773	4.7	60	2
, , ,	Barry Sanders, Detroit <sup>7</sup>		1,500	4.8	75	1
	*Curtis Martin, New England		1,487	4.0	49	1
	Chris Warren, Seattle <sup>4</sup>		1,346	4.3	52	1
	Terry Allen, Washington <sup>3</sup>	338	1,309	3.9	28	1
	Ricky Watters, Philadelphia <sup>2</sup>	337	1,273	3.8	57	1
	Errict Rhett, Tampa Bay <sup>2</sup>	332	1,207	3.6	21	1
	Rodney Hampton, N.Y. Giants <sup>5</sup>		1,182	3.9	32	1
	*Terrell Davis, Denver		1,117	4.7	60	
	Harvey Williams, Oak. Raiders		1,114	4.4	60	
	Craig Heyward, Atlanta		1,083	4.6	31	
	Marshall Faulk, Indianapolis <sup>2</sup>		1,078	3.7	40	1
	*Rashaan Salaam, Chi. Bears		1,074	3.6	42	1
	Garrison Hearst, Arizona		1,070 1,067	3.8 3.4	38 23	
	Edgar Bennett, Green Bay Thurman Thomas, Buffalo <sup>7</sup>		1,007	3.4	23 49	
994	Barry Sanders, Detroit <sup>6</sup>		1,883	5.7	85	
774	Chris Warren, Seattle <sup>3</sup>		1,545	4.6	41	
	Emmitt Smith, Dal. Cowboys <sup>4</sup>		1,484	4.0	46	2
	Natrone Means, S.D. Chargers		1,350	3.9	25	1
	*Marshall Faulk, Indianapolis		1,282	4.1	52	1
	Thurman Thomas, Buffalo <sup>6</sup>		1,093	3.8	29	
	Rodney Hampton, N.Y. Giants <sup>4</sup>	327	1,075	3.3	27	
	Terry Allen, Minnesota <sup>2</sup>	255	1,031	4.0	45	
	Jerome Bettis, L.A. Rams <sup>2</sup>		1,025	3.2	19	
	*Errict Rhett, Tampa Bay		1,011	3.6	27	
993	Emmitt Smith, Dal. Cowboys <sup>3</sup>		1,486	5.3	62	
	*Jerome Bettis, L.A. Rams		1,429	4.9	71	
	Thurman Thomas, Buffalo <sup>5</sup>		1,315	3.7	27	
	Erric Pegram, Atlanta		1,185	4.1	29	
	Barry Sanders, Detroits		1,115	4.6	42	
	Leonard Russell, New England		1,088	3.6	21	
	Rodney Hampton, N.Y. Giants <sup>3</sup>	292	1,077	3.7	20	
	Chris Warren, Seattle <sup>2</sup>	272	1,072	3.9	45	





'ear	Player, Team	Att.	Yards	Avg.	Long	T
	*Ron Moore, Phoenix		1,018	3.9	20	
	Gary Brown, Hou. Oilers		1,002	5.1	26	
992	Emmitt Smith, Dal. Cowboys <sup>2</sup>		1,713	4.6	68	
	Barry Foster, Pittsburgh		1,690	4.3	69	
	Thurman Thomas, Buffalo <sup>4</sup>		1,487	4.8	44	
	Barry Sanders, Detroit <sup>4</sup>		1,352	4.3	55	
	Lorenzo White, Hou. Oilers		1,226	4.6	44	
	Terry Allen, Minnesota		1,201	4.5	51	
	Reggie Cobb, Tampa Bay		1,171	3.8	25	
	Harold Green, Cincinnati		1,170	4.4	53	
	Rodney Hampton, N.Y. Giants <sup>2</sup>		1,141	4.4	63	
	Cleveland Gary, L.A. Rams		1,125	4.0	63	
	Herschel Walker, Philadelphia <sup>2</sup>		1,070	4.0	38	
	Chris Warren, Seattle		1,017	4.6	52	
	Ricky Watters, San Francisco		1,013	4.9	43	
991	Emmitt Smith, Dal. Cowboys		1,563	4.3	75	
	Barry Sanders, Detroit <sup>3</sup>		1,548	4.5	69	
	Thurman Thomas, Buffalo <sup>3</sup>		1,407	4.9	33	
	Rodney Hampton, N.Y. Giants		1,059	4.1	44	
	Earnest Byner, Washington <sup>3</sup>		1,048	3.8	32	
	Gaston Green, Denver		1,037	4.0	63	
	Christian Okoye, Kansas City <sup>2</sup>		1,031	4.6	48	
990	Barry Sanders, Detroit <sup>2</sup>		1,304	5.1	45	
	Thurman Thomas, Buffalo <sup>2</sup>		1,297	4.8	80	
	Marion Butts, S.D. Chargers		1,225	4.6	52	
	Earnest Byner, Washington <sup>2</sup>		1,219	4.1	22	
	Bobby Humphrey, Denver <sup>2</sup>		1,202	4.2	37	
	Neal Anderson, Chi. Bears <sup>3</sup>		1,078	4.1	52	
	Barry Word, Kansas City		1,015	5.0	53	
	James Brooks, Cincinnati <sup>3</sup>		1,004	5.1	56	
989	Christian Okoye, Kansas City		1,480	4.0	59	
	*Barry Sanders, Detroit		1,470	5.3	34	
	Eric Dickerson, Indianapolis <sup>7</sup>		1,311	4.2	21	
	Neal Anderson, Chi. Bears <sup>2</sup>		1,275	4.7	73	
	Dalton Hilliard, New Orleans		1,262	3.7	40	
	Thurman Thomas, Buffalo		1,244	4.2	38	
	James Brooks, Cincinnati <sup>2</sup>		1,239	5.6	65	
	*Bobby Humphrey, Denver		1,151	3.9	40	
	Greg Bell, L.A. Rams <sup>3</sup>		1,137	4.2	47	
	Roger Craig, San Francisco <sup>3</sup>		1,054	3.9	27	
200	Ottis Anderson, N.Y. Giants <sup>6</sup>		1,023	3.1	36	
988	Eric Dickerson, Indianapolis <sup>6</sup>		1,659	4.3	41	
	Herschel Walker, Dal. Cowboys		1,514	4.2	38	
	Roger Craig, San Francisco <sup>2</sup>		1,502	4.8	46	
	Greg Bell, L.A. Rams <sup>2</sup>		1,212	4.2	44	
	*John Stephens, New England		1,168	3.9	52	
	Gary Anderson, S.D. Chargers		1,119	5.0	36	
	Neal Anderson, Chi. Bears		1,106	4.4	80	
	Joe Morris, N.Y. Giants <sup>3</sup>		1,083	3.5	27	
	*Ickey Woods, Cincinnati		1,066	5.3	56	
	Curt Warner, Seattle <sup>4</sup>		1,025	3.9	29	
	John Settle, Atlanta		1,024	4.4	62	
	Mike Rozier, Hou. Oilers		1,002	4.0	28	
987	Charles White, L.A. Rams		1,374	4.2	58	
	Eric Dickerson, L.A. Rams-Indianapolis <sup>5</sup>		1,288	4.6	57	
986	Eric Dickerson, L.A. Rams <sup>4</sup>		1,821	4.5	42	
	Joe Morris, N.Y. Giants <sup>2</sup>		1,516	4.4	54	
	Curt Warner, Seattle <sup>3</sup>		1,481	4.6	60	
	*Rueben Mayes, New Orleans		1,353	4.7	50	
	Walter Payton, Chi. Bears <sup>10</sup>		1,333	4.2	41	
	Gerald Riggs, Atlanta <sup>3</sup>		1,327	3.9	31	
	George Rogers, Washington <sup>4</sup>		1,203	4.0	42	
	James Brooks, Cincinnati		1,087	5.3	56	
985	Marcus Allen, L.A. Raiders <sup>3</sup>		1,759	4.6	61	
	Gerald Riggs, Atlanta <sup>2</sup>		1,719	4.3	50	
	Walter Payton, Chi. Bears <sup>9</sup>		1,551	4.8	40	
	Joe Morris, N.Y. Giants		1,336	4.5	65	
	Freeman McNeil, N.Y. Jets <sup>2</sup>	294	1,331	4.5	69	
	Tony Dorsett, Dal. Cowboys8	305	1,307	4.3	60	
	James Wilder, Tampa Bay <sup>2</sup>		1,300	3.6	28	
	Eric Dickerson, L.A. Rams <sup>3</sup>		1,234	4.2	43	







		OUTST	ANDING	G PERF	ORME	RS
Year	Player, Team	Att.	Yards	Avg.	Long	TD
ı oui	Kevin Mack, Cle. Browns		1,104	5.0	61	7
	Curt Warner, Seattle <sup>2</sup>		1,094	3.8	38	8
	George Rogers, Washington <sup>3</sup>	231	1,093	4.7	35	7
	Roger Craig, San Francisco		1,050	4.9	62	9
	Earnest Jackson, Philadelphia <sup>2</sup>		1,028	3.6	59	5
	Stump Mitchell, St.L. Cardinals		1,006	5.5	64	7
1004	Earnest Byner, Cle. Browns		1,002	4.1	36	8
1984	Eric Dickerson, L.A. Rams <sup>2</sup>		2,105	5.6	66	14
	Walter Payton, Chi. Bears <sup>8</sup>		1,684	4.4	72 37	11
	James Wilder, Tampa Bay Gerald Riggs, Atlanta		1,544 1,486	3.8 4.2	57	13 13
	Wendell Tyler, San Francisco <sup>3</sup>		1,460	5.1	40	7
	John Riggins, Washington <sup>5</sup>		1,239	3.8	24	14
	Tony Dorsett, Dal. Cowboys <sup>7</sup>		1,189	3.9	31	6
	Earnest Jackson, S.D. Chargers		1,179	4.0	32	8
	Ottis Anderson, St.L. Cardinals <sup>5</sup>		1,174	4.1	24	6
	Marcus Allen, L.A. Raiders <sup>2</sup>		1,168	4.2	52	13
	Sammy Winder, Denver		1,153	3.9	24	4
	*Greg Bell, Buffalo		1,100	4.2	85	7
	Freeman McNeil, N.Y. Jets		1,070	4.7	53	5
1983	*Eric Dickerson, L.A. Rams		1,808	4.6	85	18
	William Andrews, Atlanta4	331	1,567	4.7	27	7
	*Curt Warner, Seattle	335	1,449	4.3	60	13
	Walter Payton, Chi. Bears7	314	1,421	4.5	49	6
	John Riggins, Washington4	375	1,347	3.6	44	24
	Tony Dorsett, Dal. Cowboys <sup>6</sup>	289	1,321	4.6	77	8
	Earl Campbell, Hou. Oilers5	322	1,301	4.0	42	12
	Ottis Anderson, St.L. Cardinals <sup>4</sup>		1,270	4.3	43	5
	Mike Pruitt, Cle. Browns <sup>4</sup>		1,184	4.0	27	10
	George Rogers, New Orleans <sup>2</sup>		1,144	4.5	76	5
	Joe Cribbs, Buffalo <sup>3</sup>		1,131	4.3	45	3
	Curtis Dickey, Bal. Colts		1,122	4.4	56	4
	Tony Collins, New England		1,049	4.8	50	10
	Billy Sims, Detroit <sup>3</sup>		1,040	4.7	41	7
	Marcus Allen, L.A. Raiders		1,014	3.8	19	9
1981	Franco Harris, Pittsburgh <sup>a</sup> * *George Rogers, New Orleans		1,007 1,674	3.6 4.4	19 79	5 13
1901	Tony Dorsett, Dal. Cowboys <sup>5</sup>		1,646	4.4	79 75	4
	Billy Sims, Detroit <sup>2</sup>		1,437	4.9	75 51	13
	Wilbert Montgomery, Philadelphia <sup>3</sup>		1,437	4.9	41	8
	Ottis Anderson, St.L. Cardinals <sup>3</sup>		1,376	4.2	28	9
	Earl Campbell, Hou. Oilers4		1,376	3.8	43	10
	William Andrews, Atlanta <sup>3</sup>		1,301	4.5	29	10
	Walter Payton, Chi. Bears <sup>6</sup>		1,222	3.6	39	6
	Chuck Muncie, S.D. Chargers <sup>2</sup>		1.144	4.6	73	19
	*Joe Delaney, Kansas City		1,121	4.8	82	3
	Mike Pruitt, Cle. Browns <sup>3</sup>		1,103	4.5	21	7
	Joe Cribbs, Buffalo <sup>2</sup>		1,097	4.3	35	3
	Pete Johnson, Cincinnati	274	1,077	3.9	39	12
	Wendell Tyler, L.A. Rams <sup>2</sup>	260	1,074	4.1	69	12
	Ted Brown, Minnesota		1,063	3.9	34	6
1980	Earl Campbell, Hou. Oilers <sup>3</sup>		1,934	5.2	55	13
	Walter Payton, Chi. Bears <sup>5</sup>		1,460	4.6	69	6
	Ottis Anderson, St.L. Cardinals <sup>2</sup>		1,352	4.5	52	9
	William Andrews, Atlanta <sup>2</sup>		1,308	4.9	33	4
	*Billy Sims, Detroit		1,303	4.2	52	13
	Tony Dorsett, Dal. Cowboys4		1,185	4.3	56	11
	*Joe Cribbs, Buffalo		1,185	3.9	48	11
4070	Mike Pruitt, Cle. Browns <sup>2</sup>		1,034	4.2	56	6
1979	Earl Campbell, Hou. Oilers <sup>2</sup>		1,697	4.6	61	19
	Walter Payton, Chi. Bears <sup>4</sup>		1,610	4.4	43	14
	*Ottis Anderson, St.L. Cardinals		1,605	4.8	76	8
	Wilbert Montgomery, Philadelphia <sup>2</sup>		1,512	4.5	62 77	9
	Mike Pruitt, Cle. Browns		1,294	4.9	77	
	Ricky Bell, Tampa Bay		1,263	4.5 5.0	49 60	7 11
	Chuck Muncie, New Orleans Franco Harris, Pittsburgh <sup>7</sup>		1,198 1.186	5.0 4.4	69 71	11 11
	John Riggins, Washington <sup>3</sup>		1,160	4.4	66	9
	Wendell Tyler, L.A. Rams		1,109	5.1	63	9
	Tony Dorsett, Dal. Cowboys <sup>3</sup>		1,109	4.4	41	6
	*William Andrews, Atlanta		1,023	4.4	23	3
1978	*Earl Campbell, Hou. Oilers		1,450	4.8	81	13
	Walter Payton, Chi. Bears <sup>3</sup>		1,395	4.2	76	11
	· · · - j · · · · · · · · · · · · · · ·		.,5,0		, 0	





ear	Player, Team	Att.	Yards	Avg.	Long	Т
	Tony Dorsett, Dal. Cowboys <sup>2</sup>		1,325	4.6	63	
	Delvin Williams, Miami <sup>2</sup>		1,258	4.6	58	
	Wilbert Montgomery, Philadelphia		1,220	4.7	47	
	Terdell Middleton, Green Bay		1,116	3.9	76 37	
	Franco Harris, Pittsburgh <sup>6</sup> Mark van Eeghen, Oak. Raiders <sup>3</sup>		1,082 1,080	3.5 4.0	34	
	*Terry Miller, Buffalo		1,060	4.5	60	
	Tony Reed, Kansas City		1,053	5.1	62	
	John Riggins, Washington <sup>2</sup>		1,014	4.1	31	
77	Walter Payton, Chi. Bears <sup>2</sup>		1,852	5.5	73	
	Mark van Eeghen, Oak. Raiders <sup>2</sup>	324	1,273	3.9	27	
	Lawrence McCutcheon, L.A. Rams <sup>4</sup>	294	1,238	4.2	48	
	Franco Harris, Pittsburgh <sup>5</sup>		1,162	3.9	61	
	Lydell Mitchell, Bal. Colts <sup>3</sup>		1,159	3.9	64	
	Chuck Foreman, Minnesota <sup>3</sup>		1,112	4.1	51	
	Greg Pruitt, Cle. Browns <sup>3</sup>		1,086	4.6	78	
	Sam Cunningham, New England		1,015	3.8	31	
76	*Tony Dorsett, Dal. Cowboys O.J. Simpson, Buffalo <sup>s</sup>		1,007 1,503	4.8 5.2	84 75	
770	Walter Payton, Chi. Bears		1,303	4.5	60	
	Delvin Williams, San Francisco		1,203	4.9	80	
	Lydell Mitchell, Bal. Colts <sup>2</sup>		1,200	4.2	43	
	Lawrence McCutcheon, L.A. Rams <sup>3</sup>		1,168	4.0	40	
	Chuck Foreman, Minnesota <sup>2</sup>		1,155	4.2	46	
	Franco Harris, Pittsburgh <sup>4</sup>		1,128	3.9	30	
	Mike Thomas, Washington	254	1,101	4.3	28	
	Rocky Bleier, Pittsburgh		1,036	4.7	28	
	Mark van Eeghen, Oak. Raiders		1,012	4.3	21	
	Otis Armstrong, Denver <sup>2</sup>		1,008	4.1	31	
175	Greg Pruitt, Clev. Browns <sup>2</sup>		1,000	4.8	64	
75	O.J. Simpson, Buffalo <sup>4</sup>		1,817	5.5	88	
	Franco Harris, Pittsburgh³ Lydell Mitchell, Bal. Colts		1,246 1,193	4.8 4.1	36 70	
	Jim Otis, St.L. Cardinals		1,173	4.0	30	
	Chuck Foreman, Minnesota		1,070	3.8	31	
	Greg Pruitt, Cle. Browns		1,067	4.9	50	
	John Riggins, N.Y. Jets		1,005	4.2	42	
	Dave Hampton, Atlanta		1,002	4.0	22	
74	Otis Armstrong, Denver	263	1,407	5.3	43	
	*Don Woods, S.D. Chargers		1,162	5.1	56	
	O.J. Simpson, Buffalo <sup>3</sup>		1,125	4.2	41	
	Lawrence McCutcheon, L.A. Rams <sup>2</sup>		1,109	4.7	23	
	Franco Harris, Pittsburgh <sup>2</sup>		1,006	4.8	54	
973	O.J. Simpson, Buffalo <sup>2</sup>		2,003	6.0	80	
	John Brockington, Green Bay <sup>3</sup>		1,144	4.3	53	
	Calvin Hill, Dal. Cowboys <sup>2</sup>		1,142	4.2 5.2	21 37	
	Lawrence McCutcheon, L.A Larry Csonka, Miami <sup>3</sup>		1,097 1,003	5.2 4.6	25	
72	O.J. Simpson, Buffalo		1,003	4.0	94	
12	Larry Brown, Washington <sup>2</sup>		1,216	4.3	38	
	Ron Johnson, N.Y. Giants <sup>2</sup>		1,182	4.0	35	
	Larry Csonka, Miami <sup>2</sup>		1,117	5.2	45	
	Marv Hubbard, Oak. Raiders		1,100	5.0	39	
	*Franco Harris, Pittsburgh	188	1,055	5.6	75	
	Calvin Hill, Dal. Cowboy	245	1,036	4.2	26	
	Mike Garrett, S.D. Chargers <sup>2</sup>	272	1,031	3.8	41	
	John Brockington, Green Bay <sup>2</sup>		1,027	3.7	30	
	Eugene (Mercury) Morris, Miami		1,000	5.3	33	
71	Floyd Little, Denver		1,133	4.0	40	
	*John Brockington, Green Bay		1,105	5.1	52	
	Larry Csonka, Miami		1,051	5.4	28	
	Steve Owens, Detroit		1,035	4.2 4.7	23 80	
970	Willie Ellison, L.A. Rams Larry Brown, Washington		1,000 1,125	4.7 4.7	80 75	
770	Ron Johnson, N.Y. Giants		1,125	3.9	68	
969	Gale Sayers, Chi. Bears <sup>2</sup>		1,027	3.9 4.4	28	
968	Leroy Kelly, Cle. Browns <sup>3</sup>		1,032	5.0	20 65	
	*Paul Robinson, Cincinnati		1,023	4.3	87	
967	Jim Nance, Bos. Patriots <sup>2</sup>		1,216	4.5	53	
01	Leroy Kelly, Cle. Browns <sup>2</sup>		1,205	5.1	42	
	Hoyle Granger, Hou. Oilers		1,194	5.1	67	
	Mike Garrett, Kansas City		1,087	4.6	58	





				OL	JTST	ANDIN	G PER	FORME	RS
	Player, Team				Att.	Yards	Avg.	Long	TD
		Patriots				1,458	4.9	65	11
		_Bears				1,231	5.4	58	8
		Browns				1,141	5.5	70	15
		ams²				1,090	4.4	50	1-
		Browns <sup>7</sup>				1,544	5.3	67 59	17
		Chargers² Browns <sup>6</sup>				1,121 1,446	5.0 5.2	59 71	7
		ı Bay⁵				1,169	5.0	84	12
		son, Pittsburgh <sup>2</sup>				1,048	4.5	45	7
		Browns⁵				1,863	6.4	80	12
		k. Raiders				1,099	5.1	74	- 3
	Jim Taylor, Greer	ı Bay⁴			248	1,018	4.1	40	Ç
-	Paul Lowe, S.D.	Chargers			177	1,010	5.7	66	8
		ı Bay <sup>3</sup>				1,474	5.4	51	19
		son, Pittsburgh				1,141	4.5	40	7
		Buffalo				1,096	5.1	44	13
		al. Texans				1,049	4.7	71	13
		Rams				1,033	5.3	57	6
		J. Oilers				1,012	4.1	25	
		Browns4				1,408	4.6	38	3
		ı Bay <sup>2</sup>				1,307	5.4	53	15
		Browns <sup>3</sup>				1,257	5.8	71	11
		Bay				1,101	4.8	32	11
		, St.L. Cardinals				1,071	5.9	57	1/
		Browns <sup>2</sup> Francisco				1,329 1,036	4.6 5.0	70 73	14 10
		Browns				1,527	5.9	65	17
		ni. Bears				1,327	4.8	68	12
		rancisco²				1,120	6.1	58	12
		rancisco				1,018	5.3	51	10
		, Philadelphia <sup>2</sup>				1,146	4.4	41	11
	TOHY CAHAGEO C	reen Bav				1 052	5.1	54	
					208	1,052 1.008	5.1 4.6	54 45	
1947	Steve Van Buren Beattie Feathers ason of profession	, PhiladeÍphia ;, Chi. Bears ;al football. NOTE: N	lumeral in supersc		208 217 119 on numbe	1,008 1,004	4.6 8.4 nplished feat.	54 45 82	4 13 8
1947 5 1934 ** *First sea <b>200 Y/</b> Date	Steve Van Buren *Beattie Feathers ason of profession  ARDS RUSH Player 2022 Josh J	, PhiladeÍphia , Chi. Bears , al football. NOTE: N ING IN A GAM Team, Opponent acobs, Las Vegas v	lumeral in supersc.  IE  s. Seattle	ript indicates seas	208 217 119 on numbe Att. 33	1,008 1,004	4.6 8.4 nplished feat. Yards 229	45	13 8 TD 2
1947 5 1934 * *First sea <b>200 Y/</b> Date Nov. 27,	Steve Van Buren *Beattie Feathers ason of profession  ARDS RUSH Player 2022 Josh J Derrick	, Philadelphia , Chi. Bears <i>al football. NOTE: N</i> ING IN A GAM Team, Opponent acobs, Las Vegas v . Henry, Tennessee	lumeral in supersc.  S. Seattle	ript indicates seas	208 217 119 on numbe Att. 33 32	1,008 1,004	4.6 8.4 nplished feat. Yards 229 219	45	13 8 TD 2 2
1947 3 1934 **First sea <b>200 Y/</b> Date Nov. 27, Dec. 9, 2	Steve Van Buren Beattie Feathers ason of profession  ARDS RUSH Player 2022 Josh J Derrick 2021 Dalvin	, Philadelphia , Chi. Bears al football. NOTE: N ING IN A GAM Team, Opponent acobs, Las Vegas v Henry, Tennessee Cook, Minnesota vs	lumeral in supersc.  IE  s. Seattle vs. Houston s. Pittsburgh	ript indicates seas	208 217 119 on numbe Att. 33 32 27	1,008 1,004	4.6 8.4 applished feat. Yards 229 219 205	45	13 8 TD 2 2 2
1947 \$\frac{9}{1934} *First sea \textbf{200 Y/} Date Nov. 27, Dec. 9, 2 Jan. 3, 2	Steve Van Buren Beattie Feathers ason of profession  ARDS RUSH Player 2022 Josh J Derrict 2021 Dalvin 021 *Jonat	, PhiladeÍphia , Chi. Bears al football. NOTE: N ING IN A GAM Team, Opponent acobs, Las Vegas v . Henry, Tennessee Cook, Minnesota v nan Taylor, Indianap	lumeral in supersco IE s. Seattlevs. Houstons. S. Pittsburghsolois vs. Jacksonv	ript indicates seas	208 217 119 on numbe Att. 33 32 27 30	1,008 1,004	4.6 8.4 nplished feat. Yards 229 219 205 253	45	13 8 TD 2 2 2 2 2
1947 \$ 1934 * *First sea*  200 Y/Date Nov. 27, Dec. 9, 2 Jan. 3, 2 Jan. 3, 2	Steve Van Buren Beattie Feathers ason of profession  ARDS RUSH Player 2022 Josh J Derrick 2021 Dalvin 021 *Jonat 021 Derrick	, PhiladeÍphia , Chi. Bears al football. NOTE: N ING IN A GAN Team, Opponent acobs, Las Vegas v Henry, Tennessee Cook, Minnesota vs ann Taylor, Indianap, Henry, Tennessee	Jumeral in supersco IE  s. Seattle vs. Houston so Pittsburgh solits vs. Jacksonv vs. Hou. Texans	ript indicates seas	208 217 119 fon numbe Att. 33 32 27 30 34	1,008 1,004	4.6 8.4 applished feat. Yards 229 219 205	45	13 8 TE 2 2 2 2
1947 \$ 1934 * *First sea*  200 Y/Date Nov. 27, Dec. 9, 2 Jan. 3, 2 Jan. 3, 2	Steve Van Buren 'Beattie Feathers ason of profession  ARDS RUSH Player 2022 Josh J Derrick 2021 Dalvin 021 *Jonat 021 Derrick 2020 Derrick 2020 Derrick	, PhiladeÍphia , Chi. Bears al football. NOTE: N ING IN A GAM Team, Opponent acobs, Las Vegas v . Henry, Tennessee Cook, Minnesota v nan Taylor, Indianap	s. Seattle	ript indicates seas	208 217 119 on numbe Att. 33 32 27 30 34	1,008 1,004	4.6 8.4 nplished feat. Yards 229 219 205 253 250	45	13 8 TE
1947 \$ 1934 **First sea*  200 Y/ Date Nov. 27, Dec. 9, 2 Jan. 3, 2 Jan. 3, 2 Dec. 13, Oct. 18,	Steve Van Buren Beattie Feathers ason of profession  ARDS RUSH Player 2022 Josh J Derricl 2021 Dalvin 021 Derricl 2020 Derricl 2020 Derricl	, Philadelphia, Chi. Bears	ILE  s. Seattle vs. Houston s. Pittsburgh volis vs. Jacksonv vs. Jacksonville vs. Hou. Texans vs. Jacksonville	ipt indicates seas	208 217 119 on numbe Att. 33 32 27 30 34 26	1,008 1,004	4.6 8.4 nplished feat. Yards 229 219 205 253 250 215	45	13 8 TE 2 2 2 2 2 2 2 2 2 2 2 2 2 2 2 2 2 2
1947 \$ 1934 **First sea*  200 Y/ Date Nov. 27, Dec. 9, 2 Jan. 3, 2 Jan. 3, 2 Dec. 13, Oct. 18, Nov. 8, 2	Steve Van Buren Beattie Feathers ason of profession  ARDS RUSH Player 2022 Josh J Derricl 2021 John J 021 *Jonat 021 Derricl 2020 Derricl 2020 Derricl 2020 Dalvin	, Philadelphia , Chi. Bears	Iumeral in superscript s. Seattles. Pittsburgh solis vs. Jacksonv vs. Hou. Texans vs. Jacksonville vs. Hou. Texans s. Detroits.	ipt indicates seas	208 217 119 on numbe Att. 33 32 27 30 34 26 22	1,008 1,004	4.6 8.4 nplished feat. Yards 229 219 205 253 250 215 212	45	13 8 TE
1947 \$ 1934 * *First sea*  200 Y/Date Nov. 27,  Dec. 9, 2 Jan. 3, 2 Jan. 3, 2 Dec. 13, Oct. 18, Nov. 8, 2 Dec. 29,	Steve Van Buren Beatitie Feathers ason of profession  ARDS RUSH Player 2022 Josh J Derrict 2021 Dalvin 021 "Jonat 021 "Jonat 021 Derrict 2020 Derrict 2020 Derrict 2020 Dalvin 2019 Derrict 2019 Derrict 2019 Derrict	, PhiladeÍphia , Chi. Bears	s. Seattle	ript indicates seas	208217119 on numbe  Att33322730342622222222222232	1,008 1,004	4.6 8.4 applished feat. Yards 229 219 205 253 250 215 212 206	45	13 8 TE
1947 \$ 1934 **First sea*  200 Y/Date Nov. 27,  Dec. 9, 2 Jan. 3, 2 Jan. 3, 2 Dec. 13, Nov. 8, 2 Dec. 29, Sept. 29	Steve Van Buren 'Beatite Feathers ason of profession  ARDS RUSH Player 2022 Josh J Derrick 2021 Dalvin 021 Jonat 021 Jonat 021 Jonat 021 Derrick 2020 Derrick 2020 Derrick 2020 Dalvin 2019 Derrick 2019 Leona	, Philadelphia, Chi. Bears	s. Seattle	ript indicates seas	208 217 119 on numbe Att. 33 32 27 30 34 26 22 22	1,008 1,004	4.6 8.4 applished feat. Yards 229 219 205 253 250 215 212 206 211	45	13 8 TE
1947 \$ 1934 **First sea*  200 Y/Date Nov. 27,  Dec. 9, 2 Jan. 3, 2 Jan. 3, 2 Dec. 13, Oct. 18, Nov. 8, 2 Dec. 29, Sept. 29, Dec. 6, 2	Steve Van Buren Beatite Feathers ason of profession  ARDS RUSH Player 2022 Josh J Derrict 2021 Dalvin 021 Derrict 2020 Derrict 2020 Derrict 2020 Derrict 2020 Derrict 2020 Derrict 2020 Derrict 2020 Derrict 2020 Derrict 2020 Derrict 2021 Derrict 2020 Derrict 2020 Derrict 2021 Derrict 2020 Derrict 2021 Der	, Philadelphia, chi. Bears	ILE  S. Seattle  Vs. Houston  S. Pittsburgh  Vs. Hou. Texans  Vs. Jacksonville  Vs. Hou. Texans  S. Detroit  S. Detroit  Vs. Jacksonville  Vs. Hou. Texans  S. Detroit  Vs. Jacksonville	ript indicates seas	208 217 119 oon numbee Att. 33 32 27 30 34 26 22 22 32 32	1,008 1,004	4.6 8.4 nplished feat. Yards 229 219 205 253 250 215 212 206 211 225	45	13 8 TE
1947 5 1934 7 *First sea 200 Y/ Date Nov. 27, Dec. 9, 2 Jan. 3, 2 Jec. 13, Oct. 18, Nov. 8, 2 Dec. 29, Sept. 29, Dec. 6, 2 Oct. 14, Oct. 7, 2	Steve Van Buren	, Philadelphia, Chi. Bears	s. Seattle	ript indicates seas	208217119 on numbee  Att33273027302426222222222229172815	1,008 1,004	4.6 8.4 nplished feat. Yards 229 219 205 253 250 215 212 206 211 225 238 208 219	45	13 8 TE
1947 1934 *First sea 200 Y/Date Nov. 27, Dec. 9, 2 Jan. 3, 2 Dec. 13, Oct. 18, Nov. 8, 2 Dec. 29, Sept. 29 Dec. 6, 2 Oct. 14, Oct. 7, 2 Dec. 24,	Steve Van Buren 'Beatite Feathers ason of profession  ARDS RUSH Player 2022 Josh J Derricl 2021 Dalvin 021 "Jonat 021 Derricl 2020 Derricl 2020 Derricl 2020 Dalvin 2019 Derricl 2019 Derricl 2019 Leona 1018 Derricl 1018 Isaiah 2016 Jay Aji	, PhiladeÍphia, chi. Bears	s. Seattle	ript indicates seas	208217119 on numbee  Att33322730342622222222291728291532	1,008 1,004	4.6 8.4 applished feat. Yards 229 219 205 253 250 215 212 206 211 225 238 208 219 206	45	13 8 TE
1947 3 1934 3 4 First sea 200 Y/Date Nov. 27, Dec. 9, 2 Jan. 3, 2 Dec. 13, Oct. 18, Nov. 8, 2 Dec. 29, Sept. 29, Dec. 6, 2 Oct. 14, Oct. 7, 2 Dec. 21, Dec. 21, Dec. 21,	Steve Van Buren Beatite Feathers ason of profession  ARDS RUSH Player 2022 Josh J Derrict 2021 Dalvin 021 Derrict 2020 Derrict 2020 Derrict 2020 Derrict 2020 Derrict 2020 Derrict 2020 Derrict 2020 Derrict 2019 Derrict 2018 Derrict 2018 Todd C	, Philadelphia, Chi. Bears	ILL S. Seattle	ript indicates seas	208217119 on numbee  Att333232342622273034262232291728153232	1,008 1,004	4.6 8.4 applished feat. Yards 229 219 205 253 250 215 212 206 211 225 238 208 219 206 236	45	13 8 TE
1947 3 1934 5 *First sea 200 Y/ Date Nov. 27, Dec. 9, 2 Jan. 3, 2 Dec. 13, Oct. 18, Nov. 8, 2 Dec. 29, Sept. 29, Dec. 4, Oct. 7, 2 Dec. 24, Dec. 24, Dec. 13, Oct. 24,	Steve Van Buren Beattie Feathers ason of profession  ARDS RUSH Player 2022 Josh J Derrick 2021 Dalvin 021 "Jonat 021 Derrick 2020 Derrick 2020 Dalvin 2020 Dalvin 2020 Derrick 2020 Dalvin 2019 Derrick 2020 Dalvin 2019 Derrick 2019 Derrick 2010 Derrick 2010 Derrick 2020 Dalvin 2019 Leona 2018 Jerrick 2016 Jay Aji 2016 LerVec 2016 Jay Aji 2016 LerVec 2016 Jay Aji 2016 LerVec 2016 Jay Aji 2016 LerVec 2016 Jay Aji	, PhiladeÍphia , Chi. Bears , Chi. Bears , In Gin A GAM Team, Opponent acobs, Las Vegas v Henry, Tennessee Cook, Minnesota v henry, Tennessee Henry, Tennessee Henry, Tennessee Henry, Tennessee dok, Minnesota v Henry, Tennessee Henry, Tennessee Henry, Tennessee Henry, Tennessee Growel, In Y. Jets v Henry, Tennessee Burley, L.A. Rams v Crowell, N.Y. Jets v Henry,	Is. Seattle	ript indicates seas	208217119 on numbe  Att333227303426223227291728153828	1,008 1,004	4.6 8.4 applished feat. Yards 229 219 205 253 250 215 212 206 211 225 238 208 219 206 211	45	13 8 TE
1947 3 1934 3 *First sea 200 V/ Date Nov. 27, Dec. 9, 2 Jan. 3, 2 Jan. 3, 2 Dec. 13, Oct. 18, Nov. 8, 2 Dec. 29, Sept. 29, Dec. 4, Oct. 7, 2 Dec. 24, Dec. 23, Oct. 16,	Steve Van Buren Beatitle Feathers ason of profession  ARDS RUSH Player 2022 Josh J Derricl 2021 Dalvin 0221 Derricl 2020 Derricl 2020 Derricl 2020 Derricl 2020 Derricl 2020 Derricl 2019 Derricl 2019 Leona 2019 Leona 2018 Dedricl 2016 Jay Aji 2016 Jay Aji 2016 Jay Aji 2016 Jay Aji 2016 Jay Aji 2016 Jay Aji 2016 Jay Aji 2016 Jay Aji 2016 Jay Aji 2016 Jay Aji	, Philadelphia, Chi. Bears	s. Seattle	ript indicates seas	208217119 on numbe  Att333227303426222917153232322917282828	1,008 1,004	4.6 8.4 nplished feat. Yards 229 219 205 253 250 215 212 206 211 225 238 208 219 206 236 236 236	45	100 8 8 TUD
1947 3 1934 3 2 200 Y/Date Nov. 27, Dec. 9, 2 Jan. 3, 2 Dec. 13, Oct. 18, Nov. 8, 2 Dec. 29, Sept. 29 Dec. 6, 2 Oct. 14, Oct. 2, Oct. 10, Oct. 23, Oct. 16, Nov. 22,	Steve Van Buren 'Beatite Feathers ason of profession  ARDS RUSH Player 2022 Josh J Derricl 2021 Dalvin 021 Derricl 2020 Derricl 2020 Derricl 2020 Derricl 2020 Derlicl 2020 Derlicl 2019 Derricl 2019 Derricl 2019 Derricl 2019 Leona 2018 Derricl 2018 Todd C 2018 Jay Aj 2016 Le Vec 2016 Jay Aj 2016 Jay Aj 2016 Jay Aj 2016 Jay Aj 2016 Doug I	, PhiladeÍphia, chi. Bears	s. Seattle	ript indicates seas	208217119 on numbee  Att33323234262222222217281538282917282917	1,008 1,004	4.6 8.4 aplished feat. Yards 229 219 205 253 250 215 212 206 211 225 238 208 219 206 211 225 238 208 219 206 211 225 238 208 219 206 211 225 238 238 249 249 249 249 250 211 225 238 249 249 249 249 250 260 270 270 270 270 270 270 270 27	45	100 8
1947 3 1934 3 2 200 Y/Date Nov. 27, Dec. 9, 2 Jan. 3, 2 Dec. 13, Oct. 18, Nov. 8, 2 Dec. 29, Sept. 29, Dec. 6, 2 Oct. 14, Oct. 7, 2 Dec. 24, Dec. 11, Oct. 23, Oct. 16, Nov. 22, Nov. 22, Nov. 22, Nov. 22, Nov. 22,	Steve Van Buren Beatitie Feathers ason of profession  ARDS RUSH Player 2022 Josh J 2021 Darlvin 2021 Derrict 2020 Derrict 2020 Derrict 2020 Derrict 2020 Derrict 2020 Derrict 2020 Derrict 2020 Derrict 2020 Derrict 2019 Derrict 2018 Derrict 2018 Josh J 2018 Jay Aj 2016 Le-Vec 2016 Jay Aj 2016 Jay Aj 2016 Jay Aj 2016 Jay Aj 2016 Jay Aj 2016 Jay Aj 2016 Jay Aj 2016 Jay Aj 2016 Jay Aj 2015 Doug I	, PhiladeÍphia, Chi. Bears	Is. Seattle	ille (OT)	20821711911913332273034262222222222231728153238282930	1,008 1,004	4.6 8.4 aplished feat. Yards 229 219 205 253 250 215 212 206 211 225 238 208 219 206 236 214 204 235 209	45	100 8 8 TEE
1947 3 1934 3 *First sea Nov. 27, Dec. 9, 2 Jan. 3, 2 Jan. 3, 2 Jec. 13, Oct. 18, Nov. 8, 2 Dec. 29, Sept. 29 Dec. 6, 2 Oct. 14, Oct. 7, 2 Dec. 24, Dec. 11, Oct. 16, Nov. 22, Nov. 22, Nov. 22, Nov. 22,	Steve Van Buren Beatitie Feathers ason of profession  ARDS RUSH Player 2022 Josh J 2021 Dalvin 2021 "Jonat 2021 Derrici 2020 Derrici 2020 Derrici 2020 Derrici 2020 Derrici 2020 Derrici 2019 Derrici 2019 Derrici 2019 Derrici 2019 Leona 2019 Leona 2018 Todd C 2018 Todd C 2018 Jay Aj 2016 Jay Aj 2016 Jay Aj 2016 Jay Aj 2015 "Thom	, PhiladeÍphia	s. Seattle	ript indicates seas	208217119 on numbe  Att3332273034262232273128153228291728153230342621303031	1,008 1,004	4.6 8.4 nplished feat. Yards 229 219 205 253 250 215 212 206 211 225 238 208 219 206 236 214 204 235 209 203	45	133 8 8 TO 2 2 2 2 2 2 2 2 2 2 2 2 2 2 2 2 2 2
1947 3 1934 3 *First sea 200 Y/ Date Nov. 27, Dec. 9, 2 Jan. 3, 2 Dec. 13, Oct. 18, Nov. 8, 2 Dec. 29, Sept. 29 Dec. 6, 2 Oct. 7, 2 Dec. 24, Dec. 11, Oct. 23, Oct. 16, Nov. 22, Nov. 22, Nov. 21, Nov. 21, Nov. 21, Nov. 22, Nov. 21, Nov. 21, Nov. 21, Nov. 22, Nov. 21, Nov. 21, Nov. 21, Nov. 21, Nov. 22, Nov. 21, Nov. 21, Nov. 21, Nov. 22, Nov. 21, Nov. 21, Nov. 21, Nov. 22, Nov. 21, Nov. 21, Nov. 21, Nov. 22, Nov. 21, Nov. 21, Nov. 21, Nov. 21, Nov. 22, Nov. 21, Nov. 21, Nov. 21, Nov. 21, Nov. 21, Nov. 22, Nov. 21, Nov. 21, Nov. 21, Nov. 21, Nov. 21, Nov. 21, Nov. 22, Nov. 21, Nov. 21, Nov. 21, Nov. 21, Nov. 21, Nov. 21, Nov. 21, Nov. 22, Nov. 21, Nov. 2	Steve Van Buren	, PhiladeÍphia , Chi. Bears  Al foolball. NOTE: N  ING IN A GAN  Team, Opponent  acobs, Las Vegas v  Henry, Tennessee  Cook, Minnesota v:  Henry, Tennessee  Cook, Minnesota v:  Henry, Tennessee  Growell, N.Y. Jets v  tyi, Miami vs. Buffal  yi,	s. Seattle	ille(OT)	208217119 on numbee  Att3332273034262229172815323229172828252730282527	1,008 1,004	4.6 8.4 nplished feat. Yards 229 219 205 253 250 215 212 206 211 225 238 208 219 206 236 214 204 235 209 204	45	100 8 8 TUE
1947 3 1934 9 2 200 Y/Date Nov. 27, Dec. 9, 2 Jan. 3, 2 Jec. 18, Nov. 8, 2 Dec. 18, Nov. 8, 2 Dec. 29, Sept. 29 Dec. 6, 2 Oct. 14, Oct. 23, Oct. 16, Nov. 22, Nov. 15, Nov. 17, Nov. 16,	Steve Van Buren	, Philadelphia, Chi. Bears	s. Seattle	ille	208217119 on numbee  Att3332273034262222222917283232291728313233333333	1,008 1,004	4.6 8.4 applished feat. Yards 229 219 205 253 250 215 212 206 211 225 238 208 219 206 236 214 204 235 209 203 204 201	45	100 8 8 TOO 100 100 100 100 100 100 100 100 100 1
1947 3 1934 3 7 1934 3 7 1934 3 7 1934 3 7 1934 3 1934 1934 1934 1934 1934 1934 19	Steve Van Buren Beatite Feathers ason of profession  ARDS RUSH Player 2022 Josh J 2021 Dalvin 021 Derricl 2020 Derricl 2020 Derricl 2020 Derricl 2020 Derricl 2020 Derricl 2020 Derricl 2019 Derricl 2018 Derricl 2018 Derricl 2018 Derricl 2018 Derricl 2018 Derricl 2019 Derricl 2019 Derricl 2019 Derricl 2019 Derricl 2019 Derricl 2019 Derricl 2019 Derricl 2019 Derricl 2019 Derricl 2019 Derricl 2019 Derricl 2019 Derricl 2019 Derricl 2019 Derricl 2011 Derricl 2011 Jay Aji 2016 Le'Vec 2015 Doug I 2015 Thom 2015 Adrian 2014 Jonas 2014 Jonas	, Philadelphia , Chi. Bears , Chi. Bears , Chi. Bears , Al football. NOTE: N  ING IN A GAM Team, Opponent acobs, Las Vegas v Henry, Tennessee Cook, Minnesota v nan Taylor, Indianar Henry, Tennessee Henry, Tennessee Henry, Tennessee Henry, Tennessee Henry, Tennessee Henry, Tennessee Henry, Tennessee Henry, Tennessee Henry, Tennessee Henry, Tennessee Henry, Tennessee Jurley, L.A. Rams v Crowell, N.Y. Jets Crowell, N.Y. Jets Juj, Miami vs. Buffal	Is. Seattle	ille (OT)	2082171191191193332273034262222222222	1,008 1,004	4.6 8.4 nplished feat. Yards 229 219 205 253 250 215 212 206 211 225 238 208 219 206 236 214 204 235 209 203 204 205 215 217	45	100 8 8 TEE
1947 3 1934 3 *First sea Nov. 27, Dec. 9, 2 Jan. 3, 2 Jan. 3, 2 Jec. 13, Oct. 18, Nov. 8, 2 Dec. 29, Sept. 29 Dec. 6, 2 Oct. 14, Oct. 7, 2 Dec. 24, Dec. 11, Oct. 22, Nov. 22, Nov. 15, Nov. 16, Dec. 19, Dec. 16, 2 Dec. 24,	Steve Van Buren	, PhiladeÍphia	s. Seattle	(OT)(OT)	208217119 on numbe  Att3332273034262232273229172815322929322932293232373838383837303031	1,008 1,004	4.6 8.4 nplished feat. Yards 229 219 205 253 250 215 212 206 211 225 238 208 219 206 236 214 204 235 209 203 204 201 217 217	45	100 8 8 8 8 8 8 8 8 8 8 8 8 8 8 8 8 8 8
1947 3 1934 7 1934 7 1934 7 1934 9 1935 1935 1935 1935 1935 1935 1935 19	Steve Van Buren	, Philadelphia , Chi. Bears al foolball. NOTE: N  ING IN A GAN Team, Opponent acobs, Las Vegas v Henry, Tennessee Cook, Minnesota v Henry, Tennessee Henry, Tennessee Cook, Minnesota v Henry, Tennessee Henry, Tennessee Gook, Minnesota v Henry, Tennessee Growell, Ninnesota v Henry, Tennessee Jenry, Tennessee Henry, Tennessee	s. Seattle	ille	208217119 on numbee  Att33322730342622291728153232291728282527302825273028252730	1,008 1,004	4.6 8.4 nplished feat. Yards 229 219 205 253 250 215 212 206 211 225 238 208 219 206 236 214 204 235 209 204 201 217 225 238	45	100 8 8 8 TUU
1947 3 1934 3 2 2 2 2 2 2 2 2 2 2 2 2 2 2 2 2 2 2	Steve Van Buren	, PhiladeÍphia, Chi. Bears	s. Seattle	ille	208217119 on numbee  Att333227303426222229172838282915323129372930262730262931293132	1,008 1,004	4.6 8.4 nplished feat.  Yards 229 219 205 253 250 2115 212 206 211 225 238 208 219 206 236 214 204 235 209 203 204 201 217 211 224 210	45	100 8 8 8 TUU 2 2 2 2 2 2 2 2 2 2 2 2 2 2 2 2 2 2
1947 3 1934 3 4 First sea 200 Y/Date Nov. 27, Dec. 9, 2 Jan. 3, 2 Dec. 13, Oct. 18, Nov. 8, 2 Dec. 29, Sept. 29, Dec. 6, 2 Oct. 14, Oct. 7, 2 Dec. 24, Dec. 11, Oct. 23, Oct. 16, Nov. 22, Nov. 22, Nov. 15, Nov. 16, Dec. 8, 2 Dec. 8, 2 Dec. 24, Dec. 30, Dec	Steve Van Buren	, Philadelphia	s. Seattle	(OT) (OT) (OT) (OT) (OT) (OT) (OT) (OT)	208217119 on numbee  Att333227303426222222321728153229302633293026332730282930	1,008 1,004	4.6 8.4 Applished feat.  Yards 229 219 205 253 250 215 212 206 211 225 238 208 219 206 236 214 204 235 209 203 204 201 217 211 224 210 200	45	100 E E E E E E E E E E E E E E E E E E
1947 3 1934 3 4 First sea 200 V Date Nov. 27, Dec. 9, 2 Jan. 3, 2 Jan. 3, 2 Jan. 3, 2 Dec. 13, Oct. 18, Nov. 8, 2 Dec. 29, Sept. 29 Dec. 6, 2 Oct. 14, Oct. 7, 2 Dec. 21, Nov. 22, Nov. 22, Nov. 22, Nov. 15, Nov. 16, Dec. 8, 2 Dec. 1, 2 Nov. 24, Dec. 30, Dec. 30, Dec. 23, Oct. 23, Oct. 23, Oct. 24, Oct. 25, Nov. 26, Nov. 26, Nov. 26, Nov. 26, Nov. 26, Nov. 26, Nov. 27, Nov. 27, Nov. 28, Nov. 29, No	Steve Van Buren   Beatite Feathers   ason of profession	, PhiladeÍphia	s. Seattle	(OT)	208217119 on numbee  Att33322730342622322917281532293825273038282930293721	1,008 1,004	4.6 8.4 nplished feat.  Yards 229 219 205 253 250 2115 212 206 211 225 238 208 219 206 236 214 204 235 209 203 204 201 217 211 224 210	45	100 8 8 8 TO TO TO TO TO TO TO TO TO TO TO TO TO
1947 3 1934 7 1934 7 1934 7 1934 9 1934 1934 1934 1934 1934 1934 19	Steve Van Buren	, Philadelphia	s. Seattle	ille	208217119 on numbee  Att3332273034262229172829153229172828273029312133	1,008 1,004	4.6 8.4 nplished feat.  Yards 229 219 205 253 250 215 212 206 211 225 238 208 219 206 236 214 204 235 209 203 204 201 217 211 224 210 200 226 212	45	100 8 8 8 TUU
1947 3 1934 3 2 1947 1934 5 2 2 1 2 1 2 1 2 1 2 1 2 1 2 1 2 1 2 1	Steve Van Buren	, Philadelphia , Chi. Bears al foolball. NOTE: N  ING IN A GAN Team, Opponent acobs, Las Vegas v Henry, Tennessee Cook, Minnesota v Henry, Tennessee Cook, Minnesota v Henry, Tennessee Henry, Tennessee Cook, Minnesota v Henry, Tennessee Henry, Tennessee Gook, Minnesota v Henry, Tennessee Jenry, Tennessee Henry, Tennessee Jenry, Tennessee Henry, Tennessee Jenry, Tennessee Henry, Tennessee Jenry, Tennessee Henry, Tennessee Jenry, Tennessee Henry, Tennessee	s. Seattle	(OT) (OT) (OT) (OT) (SS) (SS)	20821711911911933322730342622222222231728153238282930263329302633273026332133	1,008 1,004	4.6 8.4 Applished feat.  Yards 229 219 205 253 250 215 212 206 211 225 238 208 219 206 236 214 204 235 209 203 204 201 217 211 224 210 200 226 212 210	45	133 8 8 8 8 8 8 8 8 8 8 8 8 8 8 8 8 8 8
1947 3 1934 3 1947 1934 3 1947 1934 3 1948 1948 1948 1948 1948 1948 1948 1948	Steve Van Buren	, Philadelphia, Chi. Bears	s. Seattle	(OT) (OT) (OT) (OT) (OT) (OT) (OT) (OT)	208217119 on numbe  Att333227303426222232291532293828293038293930213329332933	1,008 1,004	4.6 8.4 nplished feat.  Yards 229 219 205 253 250 215 212 206 211 225 238 208 219 206 236 214 204 235 209 203 204 201 217 211 224 210 200 226 212	45	133 8 8 8 8 8 8 8 8 8 8 8 8 8 8 8 8 8 8
1947 3 1934 7 1934 7 1934 7 1934 7 1934 9 1934 1934 1934 1934 1934 1934 19	Steve Van Buren   Beatite Feathers   ason of profession	, PhiladeÍphia	s. Seattle	(OT)	208217119 on numbee  Att3332273034262232272829172825273038392939	1,008 1,004	4.6 8.4 nplished feat.  Yards 229 219 205 253 250 215 212 206 211 225 238 208 219 206 236 214 204 235 209 203 204 201 217 211 224 210 200 226 212 210 251	45	133 88  TDD 2 2 2 2 2 2 2 2 2 2 2 2 2 2 2 2 2 2 2
1947 1934 193	Steve Van Buren	, PhiladeÍphia , Chi. Bears , Chi. Bears , al foolball. NOTE: N  ING IN A GAN Team, Opponent acobs, Las Vegas v Henry, Tennessee Cook, Minnessola v Henry, Tennessee Henry, Tennessee Henry, Tennessee Henry, Tennessee Henry, Tennessee Henry, Tennessee Gook, Minnesola v Henry, Tennessee Henry, Tennessee Growell, Namer See Henry, Tennessee Henry, Tennessee Jenry, Tennessee Henry, Tennessee	s. Seattle	(OT)	208217119 on numbe  Att3332273034262222222222231728153229302633213026332730263321313232313233223322332233222421253325	1,008 1,004	4.6 8.4 nplished feat.  Yards 229 219 205 253 250 215 212 206 211 225 238 208 219 206 236 214 204 235 209 203 204 201 217 211 217 211 224 210 200 226 212 210 200	45	13 8 TD





OUTST	ANDING PERFORMERS			
Date	Player, Team, Opponent	Att.	Yards	TD
Nov. 27, 2011	Beanie Wells, Arizona vs. St.L. Rams		228	1
Oct. 23, 2011	*DeMarco Murray, Dal. Cowboys vs. St.L. Rams		253	i
Oct. 2, 2011	Matt Forté, Chi. Bears vs. Carolina		205	i
Sept. 12, 2010	Arian Foster, Hou. Texans vs. Indianapolis		231	3
Jan. 3, 2010	Jamaal Charles, Kansas City vs. Denver		259	2
Jan. 3, 2010	Fred Jackson, Buffalo vs. Indianapolis		212	0
Dec. 27, 2009	Jonathan Stewart, Carolina vs. N.Y. Giants		206	1
Dec. 20, 2009	Jerome Harrison, Cle. Browns vs. Kansas City		286	3
Nov. 1, 2009	Chris Johnson, Tennessee vs. Jacksonville		228	2
Oct. 18, 2009	Thomas Jones, N.Y. Jets vs. Buffalo (OT)	22	210	1
Sept. 20, 2009	Frank Gore, San Francisco vs. Seattle	16	207	2
Dec. 28, 2008	Michael Turner, Atlanta vs. St.L. Rams	25	208	1
Dec. 21, 2008	Derrick Ward, N.Y. Giants vs. Carolina (OT)	15	215	0
Sept. 7, 2008	Michael Turner, Atlanta vs. Detroit	22	220	2
Nov. 4, 2007	*Adrian Peterson, Minnesota vs. S.D. Chargers	30	296	3
Oct. 14, 2007	*Adrian Peterson, Minnesota vs. Chi. Bears	20	224	3
Sept. 16, 2007	Jamal Lewis, Cle. Browns vs. Cincinnati	27	216	1
Dec. 30, 2006	Tiki Barber, N.Y. Giants vs. Washington	23	234	3
Dec. 7, 2006	Willie Parker, Pittsburgh vs. Cle. Browns	32	223	1
Nov. 27, 2006	Shaun Alexander, Seattle vs. Green Bay	40	201	0
Nov. 19, 2006	Frank Gore, San Francisco vs. Seattle	24	212	0
Nov. 12, 2006	Willie Parker, Pittsburgh vs. New Orleans	22	213	2
Jan. 1, 2006	Larry Johnson, Kansas City vs. Cincinnati	26	201	3
Dec. 31, 2005	Tiki Barber, N.Y. Giants vs. Oak. Raiders	28	203	1
Dec. 17, 2005	Tiki Barber, N.Y. Giants vs. Kansas City	29	220	2
Nov. 20, 2005	Larry Johnson, Kansas City vs. Hou. Texans	36	211	2
Oct. 30, 2005	Tiki Barber, N.Y. Giants vs. Washington	24	206	1
Nov. 28, 2004	Rudi Johnson, Cincinnati vs. Cle. Browns	26	202	2
Nov. 21, 2004	Edgerrin James, Indianapolis vs. Chi. Bears	23	204	1
Dec. 28, 2003	Ahman Green, Green Bay vs. Denver		218	2
Dec. 28, 2003	LaDainian Tomlinson, S.D. Chargers vs. Oak. Raiders	31	243	2
Dec. 21, 2003	Jamal Lewis, Bal. Ravens vs. Cle. Browns	22	205	2
Dec. 7, 2003	Clinton Portis, Denver vs. Kansas City		218	5
Oct. 19, 2003	LaDainian Tomlinson, S.D. Chargers vs. Cle. Browns		200	1
Sept. 14, 2003	Jamal Lewis, Bal. Ravens vs. Cle. Browns		295	2
Dec. 29, 2002	*Clinton Portis, Denver vs. Arizona		228	2
Dec. 28, 2002	Tiki Barber, N.Y. Giants vs. Philadelphia		203	0
Dec. 9, 2002	Ricky Williams, Miami vs. Chi. Bears		216	2
Dec. 1, 2002	LaDainian Tomlinson, S.D. Chargers vs. Denver		220	3
Dec. 1, 2002	Ricky Williams, Miami vs. Buffalo		228	2
Sept. 29, 2002	LaDainian Tomlinson, S.D. Chargers vs. New England		217	2
Dec. 23, 2001	Marshall Faulk, St.L. Rams vs. Carolina		202	2
Nov. 11, 2001	Shaun Alexander, Seattle vs. Oak. Raiders		266	3
Dec. 24, 2000	Marshall Faulk, St.L. Rams vs. New Orleans		220	2
Dec. 3, 2000	Corey Dillon, Cincinnati vs. Arizona		216	1
Dec. 3, 2000	Warrick Dunn, Tampa Bay vs. Dal. Cowboys		210	2
Dec. 3, 2000	*Mike Anderson, Denver vs. New Orleans		251	4
Dec. 3, 2000	Curtis Martin, N.Y. Jets vs. Indianapolis		203	1
Nov. 19, 2000	Fred Taylor, Jacksonville vs. Pittsburgh		234	3
Oct. 22, 2000	Corey Dillon, Cincinnati vs. Denver		278	2
Oct. 15, 2000	Marshall Faulk, St.L. Rams vs. Atlanta		208	1
Oct. 15, 2000	Edgerrin James, Indianapolis vs. Seattle		219	3
Sept. 24, 2000	Charlie Garner, San Francisco vs. Dal. Cowboys		201	1
Sept. 3, 2000	Duce Staley, Philadelphia vs. Dal. Cowboys		201	1
Nov. 22, 1998	Priest Holmes, Bal. Ravens vs. Cincinnati		227	 
Oct. 11, 1998	Terrell Davis, Denver vs. Seattle		208	1
Dec. 4, 1997	*Corey Dillon, Cincinnati vs. Tennessee Barry Sanders, Detroit vs. Indianapolis		246	4
Nov. 23, 1997	Terrell Davis, Denver vs. Buffalo (OT)		216	2
Oct. 26, 1997	Napoleon Kaufman, Oak. Raiders vs. Denver		207	1 1
Oct. 19, 1997 Oct. 12, 1997	Barry Sanders, Detroit vs. Tampa Bay	∠0 2/I	227 215	2
Sept. 21, 1997	Terrell Davis, Denver vs. Cincinnati	4 77	215	1
Aug. 31, 1997	Eddie George, Tennessee vs. Oak. Raiders (OT)		216	1
Sept. 22, 1996	LeShon Johnson, Arizona vs. New Orleans		216	2
Nov. 13, 1994 Dec. 12, 1993	Barry Sanders, Detroit vs. Tampa Bay*  *Jerome Bettis, L.A. Rams vs. New Orleans		237 212	0
			237	1
Oct. 31, 1993	Emmitt Smith, Dal. Cowboys vs. Philadelphia			4
Nov. 24, 1991	Barry Sanders, Detroit vs. Minnesota		220	1
Dec. 23, 1990 Oct. 14, 1990	James Brooks, Cincinnati vs. Hou. Oilers Barry Word, Kansas City vs. Detroit		201 200	2
Sept. 24, 1990	Thurman Thomas. Buffalo vs. N.Y. Jets		214	0
Dec. 24, 1989	Greg Bell, L.A. Rams vs. New England		214	1
200. ZT, 1707	5.09 Doil, Eat. Rails vo. 1909 England		210	1





		OUTSTANDING PERFORMERS				
Date	Player, Team, Opponent	Att.	Yards	TD		
Sept. 24, 1989	Greg Bell, L.A. Rams vs. Green Bay		221	2		
Sept. 17, 1989	Gerald Riggs, Washington vs. Philadelphia		221	1		
Dec. 18, 1988	Gary Anderson, S.D. Chargers vs. Kansas City		217	i		
Nov. 30, 1987	*Bo Jackson, L.A. Raiders vs. Seattle		221	2		
Nov. 15, 1987	Charles White, L.A. Rams vs. St.L. Cardinals		213	1		
Dec. 7, 1986	Rueben Mayes, New Orleans vs. Miami		203	2		
Oct. 5, 1986	Eric Dickerson, L.A. Rams vs. Tampa Bay (OT)		207	2		
Dec. 21, 1985	George Rogers, Washington vs. St.L. Cardinals		206	1		
Dec. 21, 1985	Joe Morris, N.Y. Giants vs. Pittsburgh		202	3		
Dec. 9, 1984	Eric Dickerson, L.A. Rams vs. Hou. Oilers		215	2		
Nov. 18, 1984	*Greg Bell, Buffalo vs. Dal. Cowboys		206	1		
Nov. 4, 1984	Eric Dickerson, L.A. Rams vs. St.L. Cardinals		208	0		
Sept. 2. 1984	Gerald Riggs, Atlanta vs. New Orleans		202	2		
Nov. 27, 1983	*Curt Warner, Seattle vs. Kansas City (OT)		207	3		
Nov. 6, 1983	James Wilder, Tampa Bay vs. Minnesota		219	1		
Sept. 18, 1983	Tony Collins, New England vs. N.Y. Jets		212	3		
	George Rogers, New Orleans vs. St.L. Cardinals		206	2		
Sept. 4, 1983			203	1		
Dec. 21, 1980	Earl Campbell, Hou. Oilers vs. Minnesota		206	0		
Nov. 16, 1980	Earl Campbell, Hou. Oilers vs. Chi. Bears		200	2		
Oct. 26, 1980	Earl Campbell, Hou. Oilers vs. Cincinnati					
Oct. 19, 1980	Earl Campbell, Hou. Oilers vs. Tampa Bay		203	0		
Nov. 26, 1978	*Terry Miller, Buffalo vs. N.Y. Giants		208	2		
Dec. 4, 1977	*Tony Dorsett, Dal. Cowboys vs. Philadelphia		206	2		
Nov. 20, 1977	Walter Payton, Chi. Bears vs. Minnesota	40	275	1		
Oct. 30, 1977	Walter Payton, Chi. Bears vs. Green Bay	23	205	2		
Dec. 5, 1976	O.J. Simpson, Buffalo vs. Miami		203	1		
Nov. 25, 1976	O.J. Simpson, Buffalo vs. Detroit		273	2		
Oct. 24, 1976	Chuck Foreman, Minnesota vs. Philadelphia		200	2		
Dec. 14, 1975	Greg Pruitt, Cle. Browns vs. Kansas City		214	3		
Sept. 28, 1975	O.J. Simpson, Buffalo vs. Pittsburgh		227	1		
Dec. 16, 1973	O.J. Simpson, Buffalo vs. N.Y. Jets		200	1		
Dec. 9, 1973	O.J. Simpson, Buffalo vs. New England		219	1		
Sept. 16, 1973	O.J. Simpson, Buffalo vs. New England		250	2		
Dec. 5, 1971	Willie Ellison, L.A. Rams vs. New Orleans		247	1		
Dec. 20, 1970	John (Frenchy) Fuqua, Pittsburgh vs. Philadelphia		218	2		
Nov. 3, 1968	Gale Sayers, Chi. Bears vs. Green Bay		205	0		
Oct. 30, 1966	Jim Nance, Boston vs. Oak. Raiders		208	2		
Oct. 10, 1964	John Henry Johnson, Pittsburgh vs. Cle. Browns		200	3		
Dec. 8, 1963	Cookie Gilchrist, Buffalo vs. N.Y. Jets		243	5		
Nov. 3, 1963	Jim Brown, Cle. Browns vs. Philadelphia		223	1		
Oct. 20, 1963	Clem Daniels, Oak. Raiders vs. N.Y. Jets		200	2		
Sept. 22, 1963	Jim Brown, Cle. Browns vs. Dal. Cowboys		232	2		
Dec. 10, 1961	Billy Cannon, Hou. Oilers vs. N.Y. Titans	25	216	3		
Nov. 19, 1961	Jim Brown, Cle. Browns vs. Philadelphia	34	237	4		
Dec. 18, 1960	John David Crow, St.L. Cardinals vs. Pittsburgh	24	203	0		
Nov. 15, 1959	Bobby Mitchell, Cle. Browns vs. Washington	14	232	3C		
Nov. 24, 1957	*Jim Brown, Cle. Browns vs. L.A. Rams	31	237	4		
Dec. 16, 1956	*Tom Wilson, L.A. Rams vs. Green Bay	23	223	0		
Nov. 22, 1953	Dan Towler, L.A. Rams vs. Bal. Colts	14	205	1		
Nov. 12, 1950	Gene Roberts, N.Y. Giants vs. Chi. Cardinals	26	218	2		
Nov. 27, 1949	Steve Van Buren, Philadelphia vs. Pittsburgh		205	0		
Oct. 8, 1933	Cliff Battles, Bos. Redskins vs. N.Y. Giants		215	1		
	professional football.					

# TIMES 200 OR MORE

159 times by 98 players: Henry, Peterson, Simpson 6; Barber 5; Brown, Campbell, Sanders, Tomlinson 4; Ajayi, Bell, Charles, T.Davis, Dickerson, Dillon, Faulk, Lewis 3; Alexander, Bell, Cook, Gore, James, L.Johnson, Martin, Parker, Payton, Portis, Riggs, Rogers, Turner, R.Williams 2.

4,000	YAF	เบร	PASSING	IN A	SEASON
	D.I.	-			

Year	Player, Team	Att.	Comp.	Pct.	Yards	TD	Int.
2022	Patrick Mahomes, Kansas City <sup>5</sup>	648	435	67.1	5,250	41	12
	Justin Herbert, L.A. Chargers <sup>3</sup>	699	477	68.2	4,739	25	10
	Tom Brady, Tampa Bay14	733	490	66.8	4,694	25	9
	Kirk Cousins, Minnesota <sup>7</sup>	643	424	65.9	4,547	29	14
	Joe Burrow, Cincinnati <sup>2</sup>	606	414	68.3	4,475	35	12
	Jared Goff, Detroit <sup>3</sup>	587	382	65.1	4,438	29	7
	Josh Allen, Buffalo <sup>3</sup>	567	359	63.3	4,283	35	14
	Geno Smith, Seattle	572	399	69.8	4,282	30	11
	Trevor Lawrence, Jacksonville	584	387	66.3	4,113	25	8
2021	Tom Brady, Tampa Bay <sup>13</sup>	719	485	67.5	5,316	43	12
	Justin Herbert, L.A. Chargers <sup>2</sup>	672	443	65.9	5,014	38	15





	JTSTANDING PERFORMER	.5					
	Matthew Stafford, L.A. Rams <sup>9</sup>		404	67.2	4,886	41	1
	Patrick Mahomes, Kansas City <sup>4</sup>		436	66.3	4,839	37	1
	Derek Carr, Las Vegas <sup>3</sup>		428	68.4	4,804	23	1
	Joe Burrow, Cincinnati Dak Prescott, Dal. Cowboys <sup>4</sup>		366 410	70.4 68.8	4,611 4,449	34 37	1 1
	Josh Allen, Buffalo <sup>2</sup>		409	63.3	4,449	36	1
	Kirk Cousins, Minnesota <sup>6</sup>		372	66.3	4,407	33	
	Aaron Rodgers, Green Bay <sup>10</sup>		366	68.9	4,115	37	
020	Deshaun Watson, Hou. Texans <sup>2</sup>		382	70.2	4,823	33	
	Patrick Mahomes. Kansas City <sup>3</sup>		390	66.3	4,740	38	
	Tom Brady, Tampa Bay <sup>12</sup>		401	65.7	4,633	40	
	Matt Ryan, Atlanta <sup>10</sup>		407	65.0	4,581	26	
	Josh Allen, Buffalo	572	396	69.2	4,544	37	
	*Justin Herbert, L.A. Chargers	595	396	66.6	4,336	31	
	Aaron Rodgers, Green Bay <sup>o</sup>	526	372	70.7	4,299	48	
	Kirk Cousins, Minnesota <sup>5</sup>	516	349	67.6	4,265	35	
	Russell Wilson, Seattle <sup>4</sup>		384	68.8	4,212	40	
	Philip Rivers, Indianapolis <sup>12</sup>	543	369	68.0	4,169	24	
	Derek Carr, Las Vegas <sup>3</sup>		348	67.3	4,103	27	
	Matthew Stafford, Detroit <sup>8</sup>		339	64.2	4,084	26	
)19	Jameis Winston, Tampa Bay <sup>3</sup>		380	60.7	5,109	33	
	Dak Prescott, Dal. Cowboys		388	65.1	4,902	30	
	Jared Goff, L.A. Rams <sup>2</sup>		394	62.9	4,638	22	
	Philip Rivers, L.A. Chargers <sup>11</sup>		390	66.0	4,615	23	
	Matt Ryan, Atlanta <sup>9</sup>		408	66.2	4,466	26	
	Russell Wilson, Seattle <sup>3</sup>		341	66.1	4,110	31	
	Tom Brady, New England <sup>11</sup>		373	60.8	4,057	24	
	Derek Carr, Oak. Raiders <sup>2</sup>		361	70.4	4,054	21	
	Carson Wentz, Philadelphia		388	63.9	4,039	27	
	Patrick Mahomes, Kansas City <sup>2</sup>		319	65.9	4,031	26 26	
110			353	62.0	4,002	34	
)18	Ben Roethlisberger, Plttsburgh <sup>6</sup>		452	67.0	5,129		
	Patrick Mahomes, Kansas City		383 422	66.0 69.4	5,097	50 35	
	Matt Ryan, Atlanta <sup>8</sup> Jared Goff, L.A. Rams		364	64.9	4,924 4.688	32	
			430	67.3	4,593	39	
	Andrew Luck, Indianapolis <sup>4</sup> Aaron Rodgers, Green Bay <sup>7</sup>		372	62.3	4,393	25	
	Tom Brady, New England <sup>10</sup>		375	65.8	4,442	29	
	Philip Rivers, L.A. Chargers <sup>10</sup>	508	347	68.3	4,308	32	
	Eli Manning, N.Y. Giants <sup>7</sup>		380	66.0	4,299	21	
	Kirk Cousins, Minnesota <sup>4</sup>		425	70.1	4,298	30	
	Deshaun Watson, Hou. Texans		345	68.3	4,165	26	
	Derek Carr, Oak. Raiders		381	68.9	4,049	19	
017	Tom Brady, New England <sup>9</sup>		385	66.3	4,577	32	
	Philip Rivers, L.A. Chargers <sup>o</sup>		360	62.6	4,515	28	
	Matthew Stafford, Detroit <sup>7</sup>		371	65.7	4,446	29	
	Drew Brees, New Orleans <sup>12</sup>	536	386	72.0	4,334	23	
	Ben Roethlisberger, Pittsburgh <sup>5</sup>		360	64.2	4,251	28	
	Matt Ryan, Atlanta <sup>7</sup>		342	64.7	4,095	20	
	Kirk Cousins, Washington <sup>3</sup>	540	347	64.3	4,093	27	
	Alex Smith, Kansas City	505	341	67.5	4,042	26	
16	Drew Brees, New Orleans <sup>11</sup>	673	471	70.0	5,208	37	
	Matt Ryan, Atlanta6	534	373	69.9	4,944	38	
	Kirk Cousins, Washington <sup>2</sup>	606	406	67.0	4,917	25	
	Aaron Rodgers, Green Bay <sup>6</sup>		401	65.7	4,428	40	
	Philip Rivers, S.D. Chargers <sup>8</sup>		349	60.4	4,386	33	
	Matthew Stafford, Detroit6		388	65.3	4,327	24	
	Joe Flacco, Bal. Ravens		436	64.9	4,317	20	
	Andrew Luck, Indianapolis <sup>3</sup>		346	63.5	4,240	31	
	Carson Palmer, Arizona <sup>6</sup>		364	61.0	4,233	26	
	Russell Wilson, Seattle <sup>2</sup>		353	64.7	4,219	21	
	Andy Dalton, Cincinnati <sup>2</sup>		364	64.7	4,206	18	
	Jameis Winston, Tampa Bay <sup>2</sup>		345	60.8	4,090	28	
11 -	Eli Manning, N.Y. Giants <sup>6</sup>		377	63.0	4,027	26	
)15	Drew Brees, New Orleans <sup>10</sup>		428	68.3	4,870	32	
	Philip Rivers, S.D. Chargers <sup>7</sup>		437	66.1	4,792	29	
	Tom Brady, New England <sup>8</sup>		402	64.4	4,770	36	
	Carson Palmer, Arizona <sup>5</sup>		342	63.7	4,671	35	
	Matt Ryan, Atlanta <sup>5</sup>		407	66.3	4,591	21	
	Eli Manning, N.Y. Giants <sup>5</sup>		387	62.6	4,432	35	
	Blake Bortles, Jacksonville		355	58.6	4,428	35	
	Matthew Stafford, Detroit <sup>5</sup>	FAA	398	67.2	4,262	32	







	OU.	TST	TANDI	IG PE	RFOF	RME	RS
Year	Player, Team	Att.	Comp.	Pct.	Yards	TD	lr
	Kirk Cousins, Washington	.543	379	69.8	4,166	29	
	*Jamies Winston, Tampa Bay	.535	312	58.3	4,042	22	1
	Russell Wilson, Seattle	.483	329	68.1	4,024	34	
014	Drew Brees, New Orleans <sup>9</sup>		456	69.2	4,952	33	
	Ben Roethlisberger, Pittsburgh <sup>4</sup>		408	67.1	4,952	32	
	Andrew Luck, Indianapolis <sup>2</sup>		380	61.7	4,761	40	
	Peyton Manning, Denver <sup>14</sup>		395	66.2	4,727	39	
	Matt Ryan, Atlanta <sup>4</sup>		415	66.1	4,694	28	
	Eli Manning, N.Y. Giants <sup>4</sup>		379	63.1	4,410	30 38	
	Aaron Rodgers, Green Bay <sup>s</sup> Philip Rivers, S.D. Chargers <sup>e</sup>		341 379	65.6 66.5	4,381 4,286	38 31	
	Matthew Stafford, Detroit <sup>4</sup>		363	60.3	4,257	22	
	Tom Brady, New England <sup>7</sup>		373	64.1	4.109	33	
	Ryan Tannehill, Miami		392	66.4	4.045	27	
013	Peyton Manning, Denver <sup>13</sup>		450	68.3	5,477	55	
	Drew Brees, New Orleans8		446	68.6	5,162	39	
	Matthew Stafford, Detroit <sup>3</sup>		371	58.5	4,650	29	
	Matt Ryan, Atlanta <sup>3</sup>		439	67.4	4,515	26	
	Philip Rivers, S.D. Chargers <sup>5</sup>		378	69.5	4,478	32	
	Tom Brady, New England6	.628	380	60.5	4,343	25	
	Andy Dalton, Cincinnati	.586	363	61.9	4,293	33	
	Carson Palmer, Arizona <sup>4</sup>		362	63.3	4,274	24	
	Ben Roethlisberger, Pittsburgh <sup>3</sup>		375	64.2	4,261	28	
012	Drew Brees, New Orleans <sup>7</sup>		422	63.0	5,177	43	
	Matthew Stafford, Detroit <sup>2</sup>		435	59.8	4,967	20	
	Tony Romo, Dal. Cowboys <sup>4</sup>		425	65.6	4,903	28	
	Tom Brady, New England <sup>5</sup>		401	63.0	4,827	34	
	Matt Ryan, Atlanta <sup>2</sup>		422	68.6	4,719	32	
	Peyton Manning, Denver <sup>12</sup>		400	68.6	4,659	37	
	*Andrew Luck, Indianapolis		339	54.1	4,374	23	
	Aaron Rodgers, Green Bay <sup>4</sup>		371	67.2	4,295	39	
	Josh Freeman, Tampa Bay		306	54.8	4,065	27	
	Carson Palmer, Oak. Raiders <sup>3</sup>		345	61.1	4,018	22	
011	Matt Schaub, Hou. Texans <sup>3</sup>		350	64.3	4,008	22	
011	Drew Brees, New Orleans <sup>6</sup>		468 401	71.2	5,476	46 39	
	Tom Brady, New England <sup>4</sup>		421	65.6 63.5	5,235 5,038	39 41	
	Eli Manning, N.Y. Giants <sup>3</sup>		359	61.0	4,933	29	
	Aaron Rodgers, Green Bay <sup>3</sup>		343	68.3	4,643	45	
	Philip Rivers, S.D. Chargers <sup>4</sup>		366	62.9	4,624	27	
	Tony Romo, Dal. Cowboys <sup>3</sup>		346	66.3	4,184	31	
	Matt Ryan, Atlanta		347	61.3	4,177	29	
	Ben Roethlisberger, Pittsburgh <sup>2</sup>		324	63.2	4,077	21	
	*Cam Newton, Carolina		310	60.0	4.051	21	
010	Philip Rivers, S.D. Chargers <sup>3</sup>		357	66.0	4,710	30	
	Peyton Manning, Indianapolis <sup>11</sup>		450	66.3	4,700	33	
	Drew Brees, New Orleans <sup>5</sup>		448	68.1	4,620	33	
	Matt Schaub, Hou. Texans <sup>2</sup>	574	365	63.6	4,370	24	
	Eli Manning, N.Y. Giants <sup>2</sup>	539	339	62.9	4,002	31	
009	Matt Schaub, Hou. Texans		396	67.9	4,770	29	
	Peyton Manning, Indianapolis <sup>10</sup>	.571	393	68.8	4,500	33	
	Tony Romo, Dal. Cowboys <sup>2</sup>	.550	347	63.1	4,483	26	
	Aaron Rodgers, Green Bay <sup>2</sup>		350	64.7	4,434	30	
	Tom Brady, New England <sup>3</sup>		371	65.7	4,398	28	
	Drew Brees, New Orleans <sup>4</sup>		363	70.6	4,388	34	
	Ben Roethlisberger, Pittsburgh		337	66.6	4,328	26	
	Philip Rivers, S.D. Chargers <sup>2</sup>		317	65.2	4,254	28	
	Brett Favre, Minnesota <sup>6</sup>		363	68.4	4,202	33	
308	Eli Manning, N.Y. Giants		317	62.3	4,021	27	
JU8	Drew Brees, New Orleans <sup>3</sup>		413	65.0 47.1	5,069	34	
	Jay Cutler, Denver		401 204	67.1 62.3	4,583	30 25	
	Aaron Rodgers, Green Bay		384 341	62.3	4,526 4,038	25 28	
	Philip Rivers, S.D. Chargers		312	65.3	4,038	28 34	
	Peyton Manning, Indianapolis <sup>9</sup>		371	66.8	4,009	34 27	
007	Tom Brady, New England <sup>2</sup>		371	68.9	4,002	50	
UU /	Drew Brees, New Orleans <sup>2</sup>		398 440	67.5	4,806	28	
	Tony Romo, Dal. Cowboys		335	64.4	4,423	36	
	Brett Favre, Green Bay <sup>s</sup>		356	66.5	4,211	28	
	Carson Palmer, Cincinnati <sup>2</sup>		373	64.9	4,133	26	
			355	63.3	4,131	18	
	Jon Kitna, Detroit <sup>2</sup>	561					





/ear	Player, Team	Att.	Comp.	Pct.	Yards	TD	Ir
2006	Drew Brees, New Orleans	554	356	64.3	4,418	26	
	Peyton Manning, Indianapolis <sup>7</sup>		362	65.0	4,397	31	
	Marc Bulger, St.L. Rams		370	62.9	4,301	24	
	Jon Kitna, Detroit		372	62.4	4,208	21	4
	Carson Palmer, Cincinnati		324	62.3	4,035	28	
005	Tom Brady, New England		334	63.0	4,110	26	
004	Trent Green, Kansas City <sup>3</sup> Daunte Culpepper, Minnesota		317 379	62.5 69.2	4,014 4,717	17 39	
004	Trent Green, Kansas City <sup>2</sup>		369	66.4	4,717	27	
	Peyton Manning, Indianapolis <sup>6</sup>		336	67.6	4,557	49	
	Jake Plummer, Denver		303	58.2	4,089	27	
	Brett Favre, Green Bay4		346	64.1	4,088	30	
003	Peyton Manning, Indianapolis <sup>5</sup>	566	379	67.0	4,267	29	
	Trent Green, Kansas City		330	63.1	4,039	24	
002	Rich Gannon, Oak. Raiders	618	418	67.6	4,689	26	
	Drew Bledsoe, Buffalo <sup>3</sup>		375	61.5	4,359	24	
	Peyton Manning, Indianapolis <sup>4</sup>		392	66.3	4,200	27	
	Kerry Collins, N.Y. Giants		335	61.5	4,073	19	
001	Kurt Warner, St.L. Rams <sup>2</sup>		375	68.7	4,830	36	
000	Peyton Manning, Indianapolis <sup>2</sup>		343	62.7	4,131	26 33	
JUU	Peyton Manning, Indianapolis <sup>2</sup> Jeff Garcia. San Francisco		357 355	62.5 63.3	4,413 4,278	33 31	
	Elvis Grbac, Kansas City		326	59.6	4,276	28	
999	Steve Beuerlein, Carolina		343	60.1	4,109	36	
777	Kurt Warner, St.L. Rams		325	65.1	4,450	41	
	Peyton Manning, Indianapolis		331	62.1	4.135	26	
	Brett Favre, Green Bay <sup>3</sup>		341	57.3	4,091	22	
	Brad Johnson, Washington		316	60.9	4,005	24	
998	Brett Favre, Green Bay2		347	63.0	4,212	31	
	Steve Young, San Francisco <sup>2</sup>	517	322	62.3	4,170	36	
996	Mark Brunell, Jacksonville		353	63.4	4,367	19	
	Vinny Testaverde, Bal. Ravens		325	59.2	4,177	33	
	Drew Bledsoe, New England <sup>2</sup>		373	59.9	4,086	27	
995	Brett Favre, Green Bay		359	63.0	4,413	38	
	Scott Mitchell, Detroit		346	59.3	4,338	32	
	Warren Moon, Minnesota <sup>4</sup>		377 336	62.2 60.3	4,228 4.143	33 24	
994	Jeff George, Atlanta Drew Bledsoe, New England		400	57.9	4,143	25	
774	Dan Marino, Miami <sup>6</sup>		385	62.6	4,453	30	
	Warren Moon, Minnesota <sup>3</sup>		371	61.7	4.264	18	
993	John Elway, Denver		348	63.2	4.030	25	
	Steve Young, San Francisco		314	68.0	4,023	29	
992	Dan Marino, Miami <sup>5</sup>		330	59.6	4,116	24	
991	Warren Moon, Hou. Oilers <sup>2</sup>	655	404	61.7	4,690	23	
990	Warren Moon, Hou. Oilers		362	62.0	4,689	33	
989	Don Majkowski, Green Bay	599	353	58.9	4,318	27	
	Jim Everett, L.A. Rams	518	304	58.7	4,310	29	
988	Dan Marino, Miami <sup>4</sup>		354	58.4	4,434	28	
986	Dan Marino, Miami <sup>3</sup>		378	60.7	4,746	44	
205	Jay Schroeder, Washington		276	51.0	4,109	22	
985	Dan Marino, Miami <sup>2</sup>		336	59.3	4,137	30	
984	Dan Marino, Miami		362	64.2	5,084	48	
	Neil Lomax, St.L. Cardinals Phil Simms, N.Y. Giants		345 286	61.6 53.7	4,614 4.044	28 22	
083							
983	Lynn Dickey, Green Bay Bill Kenney, Kansas City		289 346	59.7 57.4	4,458 4,348	32 24	
981	Dan Fouts, S.D. Chargers <sup>3</sup>		360	59.1	4,802	33	
980	Dan Fouts, S.D. Chargers <sup>2</sup>		348	59.1	4,715	30	
	Brian Sipe, Cle. Browns		337	60.8	4,132	30	
979	Dan Fouts, S.D. Chargers		332	62.6	4,082	24	
967	Joe Namath, N.Y. Jets		258	52.5	4,007	26	
	season of professional football. NOTE: Numeral in superscript	inuicates season numb	er piayer acci	omplished fe	eat.		
<b>00</b> ' ate	YARDS PASSING IN A GAME Player, Team, Opponent	Att.	Co	mp.	Yards		
	, 2023 Tom Brady, Tampa Bay vs. Carolina			34	432		
	17, 2022 Kirk Cousins, Minnesota vs. Indianapolis (OT).			34	460		
	I1, 2022 Kirk Cousins, Minnesota vs. Detroit	41		31	425		
	5, 2022 Patrick Mahomes, Kansas City vs. Tennessee			43	446		
	<ol><li>2022 Patrick Mahomes, Kansas City vs. San Francis</li></ol>			25	423		
	3, 2022 Joe Burrow, Cincinnati vs. Atlanta			34	481		
	, 2022 Josh Allen, Buffalo vs. Pittsburgh	31		20	424		







Sept 25, 2022   Josh Alen, Buffalo vs. Mam   Att   Comp.   Yerds   Comp.   Comp.   Yerds   Comp.   Comp.   Yerds   Comp.   Comp.   Yerds   Comp.   Comp.   Yerds   Comp.   Yerds   Comp.   Yerds   Comp.   Yerds   Y			OUTST	ANDING D	EDEODM	EDC
Sept J. S. 2022         Josh Allen, Buffaliv S. Marm.         63         42         400         2           Sept J. B. 2022         Jun. 2, 2022         Tom Brady, Tampa Bay vs. NY. Jets.         50         36         469         6         36         499         6         469         6         36         499         6         20         20         20         20         20         20         34         410         3         3         460         34         410         3         3         46         40         20						
Sept 18, 2022   Tuo Tagoravilao, Mamin's Bailtimore						
Jan 2, 2022   Jone Bridy, Tampa Bay vs. NY. Jets   50   34   410   3   3   3   2   2   2   2   2   2   2						
Jan. 2, 2022 Joe Burrow, Cincinnali' vs. Kansas City. 99 30 446 4 Dec. 16, 2021 Patrick Mahomes, Kansas City vs. LA. Chargers (71) 47 31 410 3 Dec. 26, 2021 Patrick Mahomes, Kansas City vs. La. Chargers (71) 47 31 410 3 Dec. 26, 2021 Patrick Mahomes, Kansas City vs. La. Chargers (71) 47 31 410 3 Dec. 27, 2021						
Dec. 26, 2021  Dec. 16, 2021  Peer 16, 2021  Peer 16, 2021  Partick Mahomes, Kanasa Cily vs. Las Vegas  50  35  406  5   7  7  7  7  7  7  7  7  7  7  7  7  7						
Dec. 16, 2021 Partick Mahomes, Karass Cilly vs. LA. Chargers (37). 47 31 410 3 Avon. 14, 2021 Avon. 14, 2021 Dec. 12, 2021 Dec.						
Nov. 14, 2021 Nov. 14, 2021 Nike While, N. 7 yets vs. Cincinnal ii 45 Oct. 24, 2021 Joe Burrow, Cincinnal ii 81 Ravens. 38 Oct. 24, 2021 Joe Burrow, Cincinnal ii 81 Ravens. 38 Oct. 24, 2021 Joe Burrow, Cincinnal ii 81 Ravens. 38 Oct. 24, 2021 Oct. 11, 2021 Dak Prescott, Dat. Coveboys vs. New England (OT). 43 Oct. 11, 2021 Cot. 11, 2021 Cot. 10, 2021 Cot. 10, 2021 Tom Brady, Tampa Bay vs. Miami. Joe Burrow, Cincinnal iii 81 Ravens (OT). 35 Oct. 13, 2021 Daniel Jones, NY, Gienks vs. New Orleans (OT). 43 Oct. 13, 2021 Joe Burrow, Cincinnal iii 81 Ravens (OT). 35 Oct. 13, 2021 Tom Brady, Tampa Bay vs. Miami. Joe Burrow, Cincinnal iii 81 Oct. 13, 2021 Joe Burrow, Cincinnal iii 82 Oct. 13, 2021 Joe Burrow, Cincinnal iii 82 Oct. 14, 2021 Tom Brady, Tampa Bay vs. Miami. Joe Burrow, Cincinnal iii 83 Oct. 14, 2021 Tom Brady, Tampa Bay vs. Miami. Joe Burrow, Cincinnal iii 83 Oct. 14, 2021 Tom Brady, Tampa Bay vs. Miami. Joe Burrow, Cincinnal iii 84 Oct. 14, 2021 Tom Brady, Tampa Bay vs. La Rams. Sopt. 13, 2021 Deek Cart. Las Vagas vs. Bal Ravens (OT). Joe Burrow, Cincinnal vs. Miami. Joe Burrow, Cincinnal iii 84 Oct. 6, 2020 All Prescott, Dat. Covotory vs. Tampa Bay All St. 2021 Nov. 29, 2020 Nov. 29, 2020 Nov. 29, 2020 Nov. 29, 2020 Nov. 29, 2020 Nov. 29, 2020 Dark Prescott, Dat. Octobrol vs. Cartopas St. Covotory vs. Cartopas St. Aven. Joe Burrow, Cincinnal vs. Cell Browns. All St. 2020 Oct. 4, 2020 Dark Prescott, Dat. Covotory vs. Cell Browns. App. 20, 2020 Dark Prescott, Dat. Covotory vs. Cell Browns. App. 20, 2020 Dark Prescott, Dat. Covotory vs. Cell Browns. App. 20, 2020 Dark Prescott, Dat. Covotory vs. Cell Browns. App. 20, 2020 Dark Prescott, Dat. Covotory vs. Cell Browns. App. 20, 2020 Dark Prescott, Dat. Covotory vs. Cell Browns. App. 20, 2020 Dark Prescott, Dat. Covotory vs. Cell Browns. App. 20, 2020 Dark Prescott, Dat. Covotory vs. Cell Browns. App. 20, 2020 Dark Prescott, Dat. Covotory vs. Cell Browns. App. 20, 2020 Dark Prescott, Dat. Covotory vs. Cell Browns. App. 20						
Oct. 31, 2021 Miles White, N.Y. Jets vs. Cincinnal						
Cct. 17, 2021						
Oct. 17, 2021						
Oct. 11, 2021						
Oct. 11, 2021		Lamar Jackson Bal Ravens vs. Indiananolis (OT)	43			
Oct. 1, 2021						
Oct. 3, 2021 Daniel Jones, N.Y. Giants vs. New Orleans (OT)						
Sept 1, 26, 2021         Tom Brady, Tampa Bay ys. L.A. Rams         55         41         432         42         90         40         3         Sept 13, 2021         Derek Carr, Las Vegas vs. Bal. Ravens (OT)         56         34         435         2         400         3         25, 202         20         202         202         202         202         202         202         202         202         202         202         202         202         406         3         2         405         3         2         405         3         2         406         3         2         406         3         2         405         3         405         3         405         3         405         3         405         3         406         3         406         3         406         3         406         3         406         3         406         3         406         3         406         3         406         3         406         3         406         3         406         42         402         3         406         3         406         42         402         3         406         42         41         402         406         42         402         402						
Sept 19, 2021         Kyler Murray, Arizona vs. Minnesota         36         29         400         3         3         Sept 19, 2021         Deek Carr. Las Vegas vs. Ball Ravens (OT)         56         34         435         2         Sept 19, 2021         Dak Prescotl, Dal Cowboys vs. Tampa Bay         58         42         403         3         3         2         405         3         3         2         405         3         3         3         2         405         3         3         2         405         3         3         2         405         3         3         2         406         3         2         406         3         2         2         406         3         2         402         3         3         405         2         40         3         3         415         3         3         415         3         3         415         3         406         3         442         27         402         3         40         3         406         3         445         30         402         3         40         3         416         40         20         20         20         20         20         20         20         20         20         20<						
Sept 13, 2021         Derek Carr, Las Vegas vs. Bal. Ravens (OT)         56         34         435         2           Sept 19, 2021         Dak Prescolt, Dal. Cowboys vs. Sampa Bay         58         42         403         3           Jan. 3, 2021         Kirk Cousins, Minnesola vs. Deltroil         40         28         405         3           Dec. 20, 2020         Matthew Stafford, Detroil vs. Chi. Bears.         42         27         406         3           Nov. 8, 2020         Matthew Stafford, Detroil vs. Chi. Bears.         42         27         402         3           Nov. 1, 2020         Janish G. Patrick Mahomes, Kanasas City vs. Nr. Jets.         42         31         416         5           Oct. 25, 2020         Josa Malen, Buffalo vs. Seattle         38         31         415         3           Oct. 4, 2020         Jack Perscott, Dal. Cowboys vs. Cle Browns.         47         35         406         3           Sep. 20, 2020         Dak Prescott, Dal. Cowboys vs. Cle Browns.         58         41         502         44         502           Sep. 20, 2020         Dak Prescott, Dal. Cowboys vs. Cle Browns.         58         41         502         44         51         52         411         520         44         54         54						
Sept. 9, 2021   Dak Prescott, Dal. Cowboys vs. Tampa Bay						
Jan. 3, 2021 Kirk Cousins, Minnesola vs. Deltroit						
Dec. 2, 0200   Xyler Murray, Arizona vs. Philadelphia.						
Dec. 6, 2020						
Nov. 8, 2020						
Nov. 8, 2020 Josh Allen, Buffalor s. Seattle. 38 31 415 3 3 415 5 3 5 406 3 3 416 5 5 2020 2 2020 Patrick Mahomes, Kansas Cily s. N.Y. Jets. 42 31 416 5 5 406 3 3 406 3 2 2 2 2 3 2 2 2 2 2 2 2 2 2 2 2 2 2						3
Nov. 1, 2020 Patrick Mahomes, Kansas City vs. NY. Jets. 42 31 416 5 5 Cot. 25, 2020 Joe Burrow, Cincinnal vs. Cel. Browns. 47 35 406 3 3 Oct. 4, 2020 Dak Prescott, Dal. Cowboys vs. Cle. Browns. 58 41 502 4 8 Joe 20, 2020 Josh Allen, Buffallo vs. Miami. 35 7 472 3 3 4 450 1 Josh Allen, Buffallo vs. Miami. 35 24 415 4 Josh Allen, Buffallo vs. Miami. 35 24 415 4 Josh Allen, Buffallo vs. Miami. 35 24 415 4 Josh Allen, Buffallo vs. Miami. 35 24 415 4 Josh Allen, Buffallo vs. Miami. 35 24 415 4 Josh Allen, Buffallo vs. Miami. 36 2 Josh Allen, Buffallo vs. Miami. 36 2 Josh Allen, Buffallo vs. Miami. 36 2 Josh Allen, Buffallo vs. Miami. 37 44 4 50 1 Josh Allen, Buffallo vs. Miami. 36 2 Josh Allen, Buffallo vs. Miami. 36 2 Josh Allen, Buffallo vs. Miami. 37 4 Josh Allen, Buffallo vs. Miami. 37 4 Josh Allen, Buffallo vs. Miami. 37 4 Josh Allen, Buffallo vs. Miami. 37 4 Josh Allen, Buffallo vs. Miami. 37 4 Josh Allen, Buffallo vs. Miami. 37 4 Josh Allen, Buffallo vs. Miami. 37 4 Josh Allen, Buffallo vs. Miami. 37 4 Josh Allen, Buffallo vs. Miami. 37 4 Josh Allen, Buffallo vs. Miami. 38 4 Josh Allen, Buffallo vs. Miami. 38 4 Josh Allen, Buffallo vs. Miami. 38 4 Josh Allen, Buffallo vs. Buffallo vs. Miami. 38 4 Josh Allen, Buffallo vs. Buffallo vs. Miami. 38 4 Josh Allen, Buffallo vs. Buffallo vs. Miami. 38 4 Josh Allen, Buffallo vs. B						3
Oct. 25, 2020         "Joe Burrow, Cincinnal" vs. Cle. Browns.         47         35         406         3           Cott. 4, 2020         Dak Prescott, Dal. Cowboys vs. Cle. Browns.         58         41         502         4           Sep. 27, 2020         Dak Prescott, Dal. Cowboys vs. Seattle.         57         37         472         3           Sep. 20, 2020         Josh Allen, Buffalo vs. Milami.         35         24         415         4           Sep. 13, 2020         Malt Ryan, Allanta vs. Seattle.         54         37         450         2           Dec. 2, 2019         Ryan Fitzpatrick, Miami vs. Cincinnali (0T).         52         31         419         4           Dec. 1, 2019         Jameis Winston, Tampa Bay vs. Detroit         42         28         458         4           Dec. 1, 2019         Jameid Soffiston, Tampa Bay vs. Indianapolis.         45         33         456         4           Nov. 17, 2019         Jamer Goff, L.A. Rams vs. Arizona.         43         32         424         42           Nov. 17, 2019         Jamer Sorgopolo, San Francisco vs. Arizona.         45         34         424         4           Nov. 10, 2019         Patric Mahomes, Kansas Cily vs. Tennessee.         50         36         446         33 <td></td> <td></td> <td></td> <td></td> <td></td> <td></td>						
Oct. 4, 2020         Dak Prescott. Dal. Cowboys vs. Seletle.         57         37         472         3           Sep. 20, 2020         Josh Allen, Buffalo vs. Mlaml.         35         24         415         4           Sep. 20, 2020         Josh Allen, Buffalo vs. Mlaml.         35         24         415         4           Sep. 20, 2020         Bak Prescott. Dal. Cowboys vs. Atlanta.         47         34         450         1           Dec. 22, 2019         Pape Aller Scott. Dal. Cowboys vs. Atlanta.         47         34         450         1           Dec. 12, 2019         Pape Aller Scott. Dal. Cowboys vs. Atlanta.         47         34         450         1           Dec. 12, 2019         Pape Aller Scott. Dal. Cowboys vs. Detroit.         42         28         458         4           Dec. 12, 2019         Jameis Winston, Tampa Bay vs. Detroit.         45         33         456         4         4         14         14         42         28         458         4         44         4         14         14         40         17, 2019         Jameis Winston, Tampa Bay vs. Carloins.         45         33         456         4         4         14         10         10         12         14         14         14						
Sep. 27, 2020         Dak Prescott, Dal. Cowbo'ys vs. Seattle         57         37         472         3           Sep. 20, 2020         Josh Allen, Buffalo vs. Mlami         35         24         415         4           Sep. 13, 2020         Dak Prescott, Dal. Cowboys vs. Allanla         47         34         450         1           Sep. 13, 2020         Dak Prescott, Dal. Cowboys vs. Allanla         47         34         450         1           Sep. 13, 2020         Bud Riversout, Dal. Cowboys vs. Sallanla         47         34         450         1           Dec. 1, 2019         Jameis Winston, Tampa Bay vs. Deltoit         42         28         458         4           Dec. 1, 2019         Jameis Winston, Tampa Bay vs. Indianapolis         45         33         456         4           Dec. 1, 2019         Jameis Goff, L.A. Rams vs. Arizona         43         32         424         2         2           Nov. 17, 2019         Jarcel Goff, L.A. Rams vs. Arizona         43         32         424         2           Nov. 17, 2019         Jarcel Goff, L.A. Rams vs. Arizona         43         34         424         4           Nov. 10, 2019         Patrick Mahomes, Kansas City vs. Delroit.         46         29         444         33						
Sep. 20, 2020         Josh Allen, Buffalo vs. Mlami         35         24         415         4           Sep. 20, 2020         Dak Prescott. Dal. Cowboys vs. Allanta         47         34         450         1           Sep. 13, 2020         Malt Ryan, Allanta vs. Seattle         47         34         450         2           Dec. 2, 2019         Jameis Winston, Tampa Bay vs. Detroit         42         28         458         4           Dec. 8, 2019         Jameis Winston, Tampa Bay vs. Detroit         42         28         458         4           Dec. 1, 2019         Jameis Winston, Tampa Bay vs. Detroit         42         28         458         4           Jov. 17, 2019         Jared Goff, L.A. Rams vs. Arizona         45         33         456         4           Nov. 17, 2019         Jameis Winston, Tampa Bay vs. Carolina         45         34         424         4           Nov. 10, 2019         Patrick Mahomes, Kansas City vs. Tennessee         50         36         446         3           Nov. 2, 2019         Aron Rodgers, Green Bay vs. Carolina         52         39         400         1           Oct. 2, 2019         Aron Rodgers, Green Bay vs. Carolina         54         30         400         1           Oct. 4,						
Sep. 20, 2020         Dak Prescott, Dal. Cowboys vs. Atlanta         47         34         450         1           Sep. 13, 2020         Matt Ryan, Atlanta vs. Seattle         54         37         450         2           Dec. 22, 2019         Agan Fitzpatrick, Miami vs. Cincinnat (OT)         52         31         419         4           Dec. 15, 2019         Jameis Winston, Tampa Bay vs. Detorit         42         28         458         4           Dec. 1, 2019         Jameid Goff, LA. Rams vs. Arizona         43         32         424         2           Nov. 17, 2019         Jameid Goff, LA. Rams vs. Arizona         43         32         424         4           Nov. 10, 2019         Jameid Swinston, Tampa Bay vs. Carizona         45         34         424         4           Nov. 10, 2019         Dak Prescott, Dal. Cowboys vs. Detroit         46         29         444         3           Nov. 3, 2019         Mattlew Stafford, Detroit vs. Oak. Raiders         50         36         446         3           Oct. 20, 2019         Mattlew Stafford, Detroit vs. Oak. Raiders         41         26         406         3           Oct. 20, 2019         Mattle Schaub, Allanta vs. Seattlle         52         39         400         1						
Sep 13, 2020         Matt Ryan, Atlanta vs. Seattle.         54         37         450         2           Dec. 22, 2019         Ryan Fitzpatrick, Miami vs. Cincinnati (OT).         52         31         419         4           Dec. 8, 2019         Jameis Winston, Tampa Bay vs. Detroit.         42         28         458         4           Dec. 1, 2019         Jameis Winston, Tampa Bay vs. Indianapolis.         45         33         456         4           Dec. 1, 2019         Jamei Goff, L.A. Rams vs. Arizona.         43         32         424         4           Alov. 17, 2019         Jimmy Garoppolo, San Francisco ovs. Arizona.         45         34         424         4           Nov. 17, 2019         Dak Prescott, Dal. Cowboys vs. Detroit.         46         29         444         3           Nov. 17, 2019         Patrick Mahomes, Kansas City vs. Tennessee.         50         36         446         3           Nov. 10, 2019         Alatic Schaub, Allaria vs. Seattle.         52         39         460         1           Oct. 2, 72019         Matte Schaub, Allaria vs. Seattle.         52         39         460         1           Oct. 3, 2019         Jameis Winston, Tampa Bay vs. Carolina.         54         30         40         1 <td></td> <td></td> <td></td> <td></td> <td></td> <td></td>						
Dec. 22, 2019         Ryan Fitzpatrick, Miami vs. Cincinnati (OT).         52         31         419         4           Dec. 15, 2019         Jameis Winston, Tampa Bay vs. Detroit.         42         28         458         4           Dec. 1, 2019         Jameis Winston, Tampa Bay vs. Indianapolis.         45         33         456         4           Nov. 17, 2019         Jarde Goff, L.A. Rams vs. Arizona.         43         32         424         4           Nov. 17, 2019         Jameis Grappolo, San Francisco vs. Arizona.         45         34         424         4           Nov. 10, 2019         Patrick Mahomes, Kansas City vs. Fennessee.         50         36         446         29         444         3           Nov. 3, 2019         Patrick Mahomes, Kansas City vs. Fennessee.         50         36         446         3           Nov. 3, 2019         Matthew Stafford, Detroit vs. Oak. Raiders         41         26         406         3           Oct. 20, 2019         Matthew Stafford, Detroit vs. Oak. Raiders         41         26         406         3           Oct. 2, 2019         Aaron Rodgers, Green Bay vs. Oak. Raiders         31         25         39         460         1           Oct. 2, 2019         Aaron Rodgers, Green Bay vs. Patrick Mahome						
Dec. 15, 2019         Jámeis Winston, Tampa Bay vs. Indianapolis.         45         33         456         4           Dec. 1, 2019         Jameis Winston, Tampa Bay vs. Indianapolis.         45         33         456         4           Dec. 1, 2019         Jamed Goff, L.A. Rams vs. Arizona.         43         32         424         2           Nov. 17, 2019         Jamed Goff, L.A. Rams vs. Arizona.         45         34         424         4           Nov. 10, 2019         Patrick Madromes, Kansas Cily vs. Tennessee.         50         36         446         3           Nov. 3, 2019         Matthew Stafford, Detroit vs. Oak. Raiders         41         26         406         3           Oct. 27, 2019         Matt Schaub, Altanta vs. Seattle.         52         39         460         1           Oct. 2, 2019         Aaron Rodgers, Green Bay vs. Oak. Raiders         31         25         429         5           Oct. 13, 2019         Jameis Winston, Tampa Bay vs. Carolina.         54         30         400         1         1         0ct. 6, 2019         Abk Prescott, Dal. Cowboys vs. Green Bay.         44         27         463         2         2         429         5           Oct. 6, 2019         Dak Prescott, Dal. Cowboys vs. Philadelphia.         53<						
Dec. 8, 2019         Jamels Winston, Tampa Baý vs. Indianapolis.         45         33         456         4           Dec. 1, 2019         Jared Goff, L.A. Rams vs. Arizona.         .43         32         424         2           Nov. 17, 2019         Jimmy Garoppolo, San Francisco vs. Arizona.         .45         34         424         4           Nov. 17, 2019         Dak Prescotl, Dal. Cowboys vs. Detroit.         .46         29         444         3           Nov. 3, 2019         Patrick Mahomes, Kansas Cily vs. Tennessee.         .50         36         446         3           Nov. 3, 2019         Matt Schauk, Allanta vs. Seattle.         .52         39         460         1           Oct. 20, 2019         Aaron Rodgers, Green Bay vs. Oak, Raiders.         .31         25         429         5           Oct. 6, 2019         Dak Prescott, Dal. Cowboys vs. Green Bay         .64         27         463         2           Oct. 6, 2019         Deshaun Watson, Hou. Texans vs. Allanta.         .33         28         426         5           Sept. 26, 2019         Jaron Rodgers, Green Bay vs. Philadelphia.         .53         34         422         2           Sept. 18, 2019         Aaron Rodgers, Green Bay vs. Philadelphia.         .53         34         422 <td></td> <td></td> <td></td> <td></td> <td></td> <td></td>						
Dec. 1, 2019						
Nov. 17, 2019   Jimmy Garoppolo, San Francisco vs. Arizona						
Nov. 17, 2019						
Nov. 10, 2019         Patrick Mahomes, Kansas City vs. Tennessee.         50         36         446         3           Nov. 3, 2019         Matthew Stafford, Detroit vs. Oak. Raiders.         41         26         406         3           Oct. 27, 2019         Matt Schaub, Allanta vs. Seattle.         52         39         460         1           Oct. 13, 2019         Jameis Winston, Tampa Bay vs. Oak. Raiders.         31         25         429         5           Oct. 13, 2019         Jameis Winston, Tampa Bay vs. Carolina         .54         30         400         1           Oct. 6, 2019         Dak Prescott, Dal. Cowboys vs. Green Bay         .44         27         463         2           Oct. 6, 2019         Deshaun Watson, Hou. Texans vs. Allanta         .33         28         426         5           Sept. 26, 2019         Jared Goff, L.A. Rams vs. Tampa Bay.         .68         45         517         2           Sept. 22, 2019         Jared Goff, L.A. Rams vs. Tampa Bay.         .68         45         517         2           Sept. 26, 2019         Auron Rodgers, Green Bay vs. Philadelphia         .53         34         422         2           Sept. 15, 2019         Patrick Mahomes, Kansas City vs. Oak. Raiders         .44         30         443						
Nov. 3, 2019         Matthew Stafford, Detroit vs. Óak, Raiders         41         26         406         3           Oct. 27, 2019         Matt Schaub, Atlanta vs. Seattle.         52         39         460         1           Oct. 20, 2019         Aaron Rodgers, Green Bay vs. Oak. Raiders.         31         25         429         5           Oct. 13, 2019         Jameis Winston, Tampa Bay vs. Carolina         54         30         400         1           Oct. 6, 2019         Dak Prescott, Dal. Cowboys vs. Green Bay         44         27         463         2           Sept. 22, 2019         Deshaun Watson, Hou. Texans vs. Atlanta         33         28         426         5           Sept. 22, 2019         Jared Goff, L.A. Rams vs. Tampa Bay.         68         45         517         2           Sept. 22, 2019         Auson Rodgers, Green Bay vs. Philadelphia         53         34         422         2           Sept. 22, 2019         Patrick Mahomes, Kansas City vs. Oak. Raiders         44         30         443         4           Sept. 18, 2019         Patrick Mahomes, Kansas City vs. Oak. Raiders         44         30         443         4           Sept. 18, 2019         Dak Prescott, Dal. Cowboys vs. N.Y. Giants         32         25         405 <td></td> <td></td> <td></td> <td></td> <td></td> <td></td>						
Oct. 27, 2019         Matt Schaub, Atlanta vs. Seattle.         52         39         460         1           Oct. 20, 2019         Aaron Rodgers, Green Bay vs. Oak. Raiders.         31         25         429         5           Oct. 6, 2019         Dak Prescott, Dal. Cowboys vs. Green Bay         44         27         463         2           Oct. 6, 2019         Dak Prescott, Dal. Cowboys vs. Green Bay         44         27         463         2           Sept. 29, 2019         Jared Goff, L.A. Rams vs. Atlanta.         33         28         426         5           Sept. 26, 2019         Jaren Rodgers, Green Bay vs. Philadelphia.         53         34         422         2           Sept. 15, 2019         Patrick Mahomes, Kansas City vs. Oak. Raiders.         50         32         406         2           Sept. 15, 2019         Patrick Mahomes, Kansas City vs. Oak. Raiders.         44         30         443         4           Sept. 18, 2019         Dak Prescott, Dal. Cowboys vs. N. Y. Giants         32         25         405         4           Sept. 8, 2019         Andy Dalton, Cincinnati vs. Seattle.         51         35         418         2           Dec. 23, 2018         Nick Foles, Philadelphia vs. Hou. Texans         49         35         471						
Oct. 20, 2019         Aaron Rodgers, Green Bay vs. Oak. Raiders         31         25         429         5           Oct. 13, 2019         Dak Prescott, Dal. Cowboys vs. Green Bay         44         27         463         2           Oct. 6, 2019         Deshaun Watson, Hou. Texans vs. Atlanta         33         28         426         5           Sept. 29, 2019         Jared Goff, L.A. Rams vs. Tampa Bay         68         45         517         2           Sept. 29, 2019         Jared Goff, L.A. Rams vs. Tampa Bay         68         45         517         2           Sept. 22, 2019         Aaron Rodgers, Green Bay vs. Philadelphia         53         34         422         2           Sept. 22, 2019         Russell Wilson, Seattle vs. New Orleans         50         32         406         2           Sept. 8, 2019         Dak Prescott, Dal. Cowboys vs. N.Y. Giants         32         25         405         4           Sept. 8, 2019         Andy Dalton, Cincinnati vs. Seattle         51         35         418         2           Dec. 23, 2018         Nick Foles, Philadelphia vs. Hou. Texans         49         35         471         4           Dec. 23, 2018         Dak Prescott, Dal. Cowboys vs. Philadelphia (OT)         54         42         455						
Oct. 13, 2019         Jameis Winston, Tampa Báy vs. Carolina         54         30         400         1           Oct. 6, 2019         Dak Prescott, Dal. Cowboys vs. Green Bay         44         27         463         2           Oct. 6, 2019         Deshaun Walson, Hou. Texans vs. Atlanta         33         28         426         5           Sept. 29, 2019         Jared Goff, L.A. Rams vs. Tampa Bay         68         45         517         2           Sept. 22, 2019         Aaron Rodgers, Green Bay vs. Philadelphia         53         34         422         2           Sept. 22, 2019         Russell Wilson, Seattle vs. New Orleans         50         32         406         2           Sept. 8, 2019         Patrick Mahomes, Kansas City vs. Oak. Raiders         44         30         443         4           Sept. 8, 2019         Patrick Mahomes, Kansas City vs. Oak. Raiders         44         30         443         4           Sept. 8, 2019         Patrick Mahomes, Kansas City vs. Oak. Raiders         44         30         443         4           Sept. 8, 2019         Andy Dalton, Cincinnati vs. Seattle         51         35         418         4         51         462         418         40         462         418         40         413						
Oct. 6, 2019         Dak Prescott, Dal. Cowboys vs. Green Bay         44         27         463         2           Oct. 6, 2019         Deshaun Walson, Hou. Texans vs. Aldanla         33         28         426         5           Sept. 29, 2019         Jared Goff, L. A. Rams vs. Tampa Bay         68         45         517         2           Sept. 26, 2019         Aaron Rodgers, Green Bay vs. Philadelphia         53         34         422         2           Sept. 15, 2019         Patrick Mahomes, Kansas City vs. Oak. Raiders         44         30         443         4           Sept. 15, 2019         Patrick Mahomes, Kansas City vs. Oak. Raiders         44         30         443         4           Sept. 18, 2019         Dak Prescott, Dal. Cowboys vs. N.Y. Giants         32         25         405         4           Sept. 8, 2019         Andy Dalton, Cincinnati vs. Seattle         51         35         418         2           Dec. 23, 2018         Nick Foles, Philadelphia vs. Hou. Texans         49         35         471         4           Dec. 22, 2018         Nick Foles, Philadelphia vs. Hou. Texans         49         35         471         4           Dec. 23, 2018         Dak Prescott, Dal. Cowboys vs. Philadelphia (OT)         54         42						
Oct. 6, 2019         Deshaun Watson, Hou. Texans vs. Atlanta         33         28         426         5           Sept. 29, 2019         Jared Goff, L.A. Rams vs. Tampa Bay         68         45         517         2           Sept. 26, 2019         Aaron Rodgers, Green Bay vs. Philadelphia         53         34         422         2           Sept. 22, 2019         Russell Wilson, Seattle vs. New Orleans         50         32         406         2           Sept. 15, 2019         Patrick Mahomes, Kansas City vs. Oak. Raiders         44         30         443         4           Sept. 8, 2019         Dak Prescott, Dal. Cowboys vs. N.Y. Giants         32         25         405         4           Sept. 8, 2019         Andry Dalton, Cincinnati vs. Seattle         51         35         418         2           Dec. 23, 2018         Nick Foles, Philadelphia vs. Hou. Texans         49         35         471         4           Dec. 29, 2018         Dak Prescott, Dal. Cowboys vs. Philadelphia (OT)         54         42         455         33           Dec. 9, 2018         Dak Prescott, Dal. Cowboys vs. Philadelphia (OT)         54         42         455         33           Nov. 19, 2018         Dak Prescott, Dal. Cowboys vs. Philadelphia (OT)         54         42						
Sept. 29, 2019         Jared Goff, L.A. Rams vs. Tampa Bay.         .68         45         517         2           Sept. 22, 62, 2019         Aaron Rodgers, Green Bay vs. Philadelphia         .53         34         422         2           Sept. 22, 2019         Russell Wilson, Seattle vs. New Orleans.         .50         32         406         2           Sept. 15, 2019         Patrick Mahomes, Kansas City vs. Oak. Raiders.         .44         30         .443         .4           Sept. 8, 2019         Dak Prescott, Dal. Cowboys vs. N.Y. Giants         .32         .25         .405         .4           Sept. 8, 2019         Andy Dalton, Cincinnati vs. Seattle.         .51         .35         .418         .2           Dec. 23, 2018         Nick Foles, Philadelphia vs. Hou. Texans.         .49         .35         .471         .4           Dec. 23, 2018         Aaron Rodgers, Green Bay vs. N.Y. Jets (OT)         .55         .37         .442         .2           Dec. 2, 2018         Dak Prescott, Dal. Cowboys vs. Philadelphia (OT)         .54         .42         .455         .3           Dec. 2, 2018         Pak Prescott, Dal. Cowboys vs. Philadelphia (OT)         .54         .42         .455         .3           Nov. 19, 2018         Pak Prescott, Dal. Cowboys vs. Philadelphia (OT)						
Sept. 26, 2019         Aaron Rodgers, Green Bay vs. Philadelphia         .53         34         422         2           Sept. 15, 2019         Russell Wilson, Seattle vs. New Orleans         .50         32         406         2           Sept. 15, 2019         Patrick Mahomes, Kansas City vs. Oak. Raiders         .44         30         443         4           Sept. 8, 2019         Dak Prescott, Dal. Cowboys vs. N.Y. Giants         .32         25         405         4           Sept. 8, 2019         Andy Dalton, Cincinnati vs. Seattle         .51         .35         418         2           Dec. 23, 2018         Nick Foles, Philadelphia vs. Hou. Texans         .49         35         471         4           Dec. 23, 2018         Aaron Rodgers, Green Bay vs. N.Y. Jets (OT)         .55         37         442         2           Dec. 9, 2018         Dak Prescott, Dal. Cowboys vs. Philadelphia (OT)         .54         42         455         3           Dec. 2, 2018         Nick Mullens, San Francisco vs. Seattle         .48         30         414         2           Nov. 25, 2018         Ben Roethlisberger, Pittsburgh vs. Denver         .56         41         462         1           Nov. 19, 2018         Patrick Mahomes, Kansas City vs. L.A. Rams         .46         33 <td></td> <td></td> <td></td> <td></td> <td></td> <td></td>						
Sept. 22, 2019         Russell Wilson, Seattle vs. New Orleans.         .50         32         406         2           Sept. 15, 2019         Patrick Mahomes, Kansas City vs. Oak. Raiders.         .44         30         .43         .4           Sept. 8, 2019         Dak Prescott, Dal. Cowboys vs. N.Y. Giants.         .32         .25         .405         .4           Sept. 8, 2019         Andy Dalton, Cincinnati vs. Seattle.         .51         .35         .418         .2           Dec. 23, 2018         Nick Foles, Philadelphia vs. Hou. Texans.         .49         .35         .471         .4           Dec. 23, 2018         Nick Foles, Philadelphia vs. Hou. Texans.         .49         .35         .471         .4           Dec. 29, 2018         Dak Prescott, Dal. Cowboys vs. Philadelphia (OT)         .54         .42         .455         .3           Dec. 2, 2018         Nick Mullens, San Francisco vs. Seattle.         .48         .30         .414         .2           Nov. 19, 2018         Patrick Mahomes, Kansas City vs. La. Rams         .46         .33         .478         .6           Nov. 19, 2018         Jared Goff, L.A. Rams vs. Kansas City vs. La. Rams         .46         .33         .478         .6           Nov. 18, 2018         Philip Rivers, L.A. Chargers vs. Denver						
Sept. 15, 2019         Patrick Mahomes, Kansas City vs. Oak. Raiders        44         30         443         4           Sept. 8, 2019         Dak Prescott, Dal. Cowboys vs. N.Y. Giants        32        25        405        4           Sept. 8, 2019         Andy Dalton, Cincinnati vs. Seattle        51        35        418        2           Dec. 23, 2018         Nick Foles, Philadelphia vs. Hou. Texans        49        35        471        4           Dec. 23, 2018         Aaron Rodgers, Green Bay vs. N.Y. Jets (OT)        55        37        42        2           Dec. 9, 2018         Dak Prescott, Dal. Cowboys vs. Philadelphia (OT)        54        42        45        48        30        414        22           Dec. 2, 2018         Nick Mullens, San Francisco vs. Seattle        48        30        414        22        22        22        48        30        414        22        22        22        48        30        414        22        22        42        42        45        42        45        44        40        41        42        42        42        42						
Sept. 8, 2019         Dak Prescott, Dal. Cowboys vs. N.Y. Giants         .32         25         405         4           Sept. 8, 2019         Andy Dalton, Cincinnati vs. Seattle         .51         .35         .418         2           Dec. 23, 2018         Nick Foles, Philadelphia vs. Hou. Texans         .49         .35         .471         .4           Dec. 23, 2018         Aaron Rodgers, Green Bay vs. N.Y. Jets (OT)         .55         .37         .442         .2           Dec. 9, 2018         Dak Prescott, Dal. Cowboys vs. Philadelphia (OT)         .54         .42         .455         .3           Dec. 2, 2018         Nick Mullens, San Francisco vs. Seattle         .48         .30         .414         .2           Nov. 25, 2018         Ben Roethlisberger, Pittsburgh vs. Denver         .56         .41         .462         .1           Nov. 19, 2018         Patrick Mahomes, Kansas City vs. L.A. Rams         .46         .33         .478         .6           Nov. 19, 2018         Patrick Mahomes, Kansas City vs. L.A. Rams vs. Kansas City         .49         .31         .413         .4           Nov. 19, 2018         Philip Rivers, L.A. Chargers vs. Denver         .43         .28         .401         .2           Nov. 11, 2018         Ryan Fitzpatrick, Tampa Bay vs. Washington						
Sept. 8, 2019         Andy Dalton, Cincinnati vs. Seattle         .51         35         418         2           Dec. 23, 2018         Nick Foles, Philadelphia vs. Hou. Texans         .49         35         .471         .4           Dec. 23, 2018         Nick Foles, Philadelphia vs. Hou. Texans         .49         .35         .471         .4           Dec. 2, 2018         Dak Prescott, Dal. Cowboys vs. Philadelphia (OT)         .54         .42         .455         .3           Dec. 2, 2018         Nick Mullens, San Francisco vs. Seattle         .48         .30         .414         .2           Nov. 25, 2018         Ben Roethlisberger, Pittsburgh vs. Denver         .56         .41         .462         .1           Nov. 19, 2018         Patrick Mahomes, Kansas City vs. LA. Rams         .46         .33         .478         .6           Nov. 19, 2018         Jared Goff, L.A. Rams vs. Kansas City         .49         .31         .413         .4           Nov. 18, 2018         Philip Rivers, L.A. Chargers vs. Denver         .43         .28         .401         .2           Nov. 11, 2018         Ryan Fitzpatrick, Tampa Bay vs. Washington         .41         .29         .406         .0           Oct. 7, 2018         Blake Bortles, Jacksonville vs. Kansas City         .61						
Dec. 23, 2018         Nick Foles, Philadelphia vs. Hou. Texans.						
Dec. 23, 2018         Aaron Rodgers, Green Bay vs. N.Y. Jets (OT)						
Dec. 9, 2018         Dak Prescott, Dal. Cowboys vs. Philadelphia (OT)         .54         42         455         3           Dec. 2, 2018         Nick Mullens, San Francisco vs. Seattle         .48         30         .414         2           Nov. 25, 2018         Ben Roethlisberger, Pittsburgh vs. Denver         .56         .41         .462         .1           Nov. 19, 2018         Patrick Mahomes, Kansas City vs. L.A. Rams         .46         .33         .478         .6           Nov. 19, 2018         Jared Goff, L.A. Rams vs. Kansas City         .49         .31         .413         .4           Nov. 19, 2018         Philip Rivers, L.A. Chargers vs. Denver         .43         .28         .401         .2           Nov. 11, 2018         Ryan Fitzpatrick, Tampa Bay vs. Washington         .41         .29         .406         .0           Oct. 15, 2018         Aaron Rodgers, Green Bay vs. San Francisco         .46         .25         .425         .2           Oct. 7, 2018         Blake Bortles, Jacksonville vs. Kansas City         .61         .33         .430         .1           Oct. 7, 2018         Blake Bortles, Jacksonville vs. Kansas City         .61         .33         .430         .1           Sept. 30, 2018         Matt Ryan, Atlanta vs. Cincinnati         .39						
Dec. 2, 2018         Nick Mullens, San Francisco vs. Seattle.         .48         30         414         2           Nov. 25, 2018         Ben Roethlisberger, Pittsburgh vs. Denver         .56         41         .462         1           Nov. 19, 2018         Patrick Mahomes, Kansas City vs. L.A. Rams         .46         .33         .478         .6           Nov. 19, 2018         Jared Goff, L.A. Rams vs. Kansas City         .49         .31         .413         .4           Nov. 18, 2018         Philip Rivers, L.A. Chargers vs. Denver         .43         .28         .401         .2           Nov. 11, 2018         Ryan Fitzpatrick, Tampa Bay vs. Washington         .41         .29         .406         .0           Oct. 15, 2018         Aaron Rodgers, Green Bay vs. San Francisco         .46         .25         .425         .2           Oct. 7, 2018         Blake Bortles, Jacksonville vs. Kansas City         .61         .33         .430         .1           Oct. 7, 2018         Blake Bortles, Jacksonville vs. Kansas City         .61         .33         .430         .1           Oct. 7, 2018         Matr Ryan, Atlanta vs. Cincinnati         .39         .29         .419         .3           Sept. 30, 2018         Matr Ryan, Atlanta vs. Cincinnati         .39         .29 <td></td> <td></td> <td></td> <td></td> <td></td> <td>3</td>						3
Nov. 25, 2018         Ben Roethlisberger, Pittsburgh vs. Denver						
Nov. 19, 2018         Patrick Mahomes, Kansas City vs. L.A. Rams         .46         33         478         6           Nov. 19, 2018         Jared Goff, L.A. Rams vs. Kansas City         .49         31         413         4           Nov. 18, 2018         Philip Rivers, L.A. Chargers vs. Denver         .43         28         401         2           Nov. 11, 2018         Ryan Fitzpatrick, Tampa Bay vs. Washington         .41         29         406         0           Oct. 15, 2018         Aaron Rodgers, Green Bay vs. San Francisco         .46         25         425         2           Oct. 7, 2018         Blake Bortles, Jacksonville vs. Kansas City         .61         33         430         1           Oct. 7, 2018         Aaron Rodgers, Green Bay vs. Detroit         .52         32         442         3           Sept. 30, 2018         Matt Ryan, Atlanta vs. Cincinnati         .39         29         419         3           Sept. 30, 2018         Derek Carr, Oak. Raiders vs. Cle. Browns (OT)         .58         35         437         4           Sept. 27, 2018         Ardrew Luck, Indianapolis vs. Hou. Texans (OT)         .62         40         464         4           Sept. 27, 2018         Kirk Cousins, Minnesota vs. LA. Rams         .50         36						1
Nov. 19, 2018         Jared Goff, L.A. Rams vs. Kansas City         .49         31         413         4           Nov. 18, 2018         Philip Rivers, L.A. Chargers vs. Denver         .43         28         401         2           Nov. 11, 2018         Ryan Filzpatrick, Tampa Bay vs. Washington         .41         29         406         0           Nov. 15, 2018         Aaron Rodgers, Green Bay vs. San Francisco         .46         25         425         2           Oct. 7, 2018         Blake Bortles, Jacksonville vs. Kansas City         .61         33         430         1           Oct. 7, 2018         Aaron Rodgers, Green Bay vs. Detroit         .52         32         442         3           Sept. 30, 2018         Matt Ryan, Atlanta vs. Cincinnati         .39         29         419         3           Sept. 30, 2018         Derek Carr, Oak. Raiders vs. Cle. Browns (OT)         .58         35         437         4           Sept. 30, 2018         Andrew Luck, Indianapolis vs. Hou. Texans (OT)         .62         40         464         4           Sept. 27, 2018         Jared Goff, L.A. Rams vs. Minnesota         .33         26         465         5           Sept. 24, 2018         Ryan Fitzpatrick, Tampa Bay vs. Pittsburgh         .50         30		Patrick Mahamas Vansas City vs. L.A. Pams				6
Nov. 18, 2018         Philip Rivers, L.A. Chargers vs. Denvér         .43         28         401         2           Nov. 11, 2018         Ryan Fitzpatrick, Tampa Bay vs. Washington         .41         29         406         0           Oct. 15, 2018         Aaron Rodgers, Green Bay vs. San Francisco         .46         25         425         2           Oct. 7, 2018         Blake Bortles, Jacksonville vs. Kansas City         .61         33         430         1           Oct. 7, 2018         Aaron Rodgers, Green Bay vs. Detroit         .52         32         442         3           Sept. 30, 2018         Matt Ryan, Atlanta vs. Cincinnati         .39         29         419         3           Sept. 30, 2018         Matt Ryan, Atlanta vs. Cincinnati         .39         29         419         3           Sept. 30, 2018         Matt Ryan, Atlanta vs. Cincinnati         .39         29         419         3           Sept. 30, 2018         Marck Carr, Cak. Raiders vs. Cle. Browns (OT)         .58         35         437         4           Sept. 27, 2018         Kirk Cousins, Minnesota vs. L.A. Rams         .50         36         422         3           Sept. 27, 2018         Kirk Cousins, Minnesota vs. Minnesota         .33         26         465 <t< td=""><td></td><td></td><td></td><td></td><td></td><td></td></t<>						
Nov. 11, 2018         Ryan Fitzpatrick, Tampa Bay vs. Washington.         .41         29         406         0           Oct. 15, 2018         Aaron Rodgers, Green Bay vs. San Francisco.         .46         25         .425         .2           Oct. 7, 2018         Blake Bortles, Jacksonville vs. Kansas City.         .61         .33         .430         .1           Oct. 7, 2018         Aaron Rodgers, Green Bay vs. Detroit.         .52         .32         .442         .3           Sept. 30, 2018         Matt Ryan, Atlanta vs. Cincinnati.         .39         .29         .419         .3           Sept. 30, 2018         Derek Carr, Oak. Raiders vs. Cle. Browns (OT).         .58         .35         .437         .4           Sept. 30, 2018         Andrew Luck, Indianapolis vs. Hou. Texans (OT).         .62         .40         .464         .4           Sept. 27, 2018         Kirk Cousins, Minnesota vs. LA. Rams.         .50         .36         .422         .3           Sept. 27, 2018         Jared Goff, L.A. Rams vs. Minnesota.         .33         .26         .465         .5           Sept. 24, 2018         Ryan Fitzpatrick, Tampa Bay vs. Pittsburgh         .50         .30         .411         .3           Sept. 16, 2018         Kirk Cousins, Minnesota vs. Green Bay (OT)         .4						
Oct. 15, 2018         Aáron Rödgers, Green Bay vs. San Francisco.         .46         25         425         2           Oct. 7, 2018         Blake Bortles, Jacksonville vs. Kansas City.         .61         33         430         1           Oct. 7, 2018         Aaron Rödgers, Green Bay vs. Detroit.         .52         32         442         3           Sept. 30, 2018         Matt Ryan, Atlanta vs. Cincinnati.         .39         29         419         3           Sept. 30, 2018         Derek Carr, Oak. Raiders vs. Cle. Browns (OT).         .58         35         437         4           Sept. 30, 2018         Andrew Luck, Indianapolis vs. Hou. Texans (OT).         .62         40         464         4           Sept. 27, 2018         Kirk Cousins, Minnesota vs. LA. Rams.         .50         36         422         3           Sept. 27, 2018         Jared Goff, LA. Rams vs. Minnesota.         .33         26         465         5           Sept. 24, 2018         Ryan Fitzpatrick, Tampa Bay vs. Pittsburgh.         .50         30         411         3           Sept. 16, 2018         Kirk Cousins, Minnesota vs. Green Bay (OT).         .48         35         425         4           Sept. 16, 2018         Ryan Fitzpatrick, Tampa Bay vs. Pittsburgh vs. Kansas City.         .60						
Oct. 7, 2018         Blake Borlles, Jacksonville vs. Kansas City         .61         33         430         1           Oct. 7, 2018         Aaron Rodgers, Green Bay vs. Detroit         .52         32         442         3           Sept. 30, 2018         Matt Ryan, Atlanta vs. Cincinnati         .39         29         419         3           Sept. 30, 2018         Derek Carr, Oak. Raiders vs. Cle. Browns (OT)         .58         35         437         4           Sept. 30, 2018         Andrew Luck, Indianapolis vs. Hou. Texans (OT)         .62         40         464         4           Sept. 27, 2018         Kirk Cousins, Minnesota vs. L.A. Rams.         .50         36         422         3           Sept. 27, 2018         Jared Goff, L.A. Rams vs. Minnesota         .33         26         465         5           Sept. 24, 2018         Ryan Fitzpatrick, Tampa Bay vs. Pittsburgh         .50         30         411         3           Sept. 16, 2018         Kirk Cousins, Minnesota vs. Green Bay (OT)         .48         35         425         4           Sept. 16, 2018         Ryan Fitzpatrick, Tampa Bay vs. Pittsburgh vs. Kansas City         .60         39         452         3           Sept. 16, 2018         Ben Roethlisberger, Pittsburgh vs. Kansas City         .60						
Oct. 7, 2018         Aaron Rodgers, Green Bay vs. Detroit        52         32        42         3           Sept. 30, 2018         Matt Ryan, Atlanta vs. Cincinnati        39         29        419        33           Sept. 30, 2018         Derek Carr, Oak. Raiders vs. Cle. Browns (OT)        58        35        437        4           Sept. 30, 2018         Andrew Luck, Indianapolis vs. Hou. Texans (OT)        62        40        464        4           Sept. 27, 2018         Kirk Cousins, Minnesota vs. L.A. Rams        50        36        422        3           Sept. 27, 2018         Jared Goff, L.A. Rams vs. Minnesota        33        26        465        5           Sept. 24, 2018         Ryan Fitzpatrick, Tampa Bay vs. Pittsburgh        50        30        411        3           Sept. 16, 2018         Kirk Cousins, Minnesota vs. Green Bay (OT)        48        35        425        425           Sept. 16, 2018         Ryan Fitzpatrick, Tampa Bay vs. Philadelphia        33        27        402        4           Sept. 16, 2018         Ben Roethlisberger, Pittsburgh vs. Kansas City        60        39        452        3           Sept. 9, 2018 <td></td> <td></td> <td></td> <td></td> <td></td> <td></td>						
Sept. 30, 2018       Matt Ryan, Atlanta vs. Cincinnati						
Sept. 30, 2018         Derek Ćarr, Oak. Raiders vs. Cle. Browns (OT)        58         35         437         4           Sept. 30, 2018         Andrew Luck, Indianapolis vs. Hou. Texans (OT)        62         40         464         4           Sept. 27, 2018         Kirk Cousins, Minnesota vs. L.A. Rams        50         36         422         3           Sept. 27, 2018         Jared Goff, L.A. Rams vs. Minnesota        33         26         465         5           Sept. 24, 2018         Ryan Fitzpatrick, Tampa Bay vs. Pittsburgh        50         30         411         3           Sept. 16, 2018         Kirk Cousins, Minnesota vs. Green Bay (OT)        48         35         425         4           Sept. 16, 2018         Ryan Fitzpatrick, Tampa Bay vs. Philadelphia        33         27         402         4           Sept. 16, 2018         Ben Roethlisberger, Pittsburgh vs. Kansas City        60         39         452         3           Sept. 9, 2018         Ryan Fitzpatrick, Tampa Bay vs. New Orleans        28         21         417         4						
Sept. 30, 2018     Andrew Luck, Indianapolis vs. Hou. Texans (OT)     .62     40     464     4       Sept. 27, 2018     Kirk Cousins, Minnesota vs. L.A. Rams.     .50     36     422     3       Sept. 27, 2018     Jared Goff, L.A. Rams vs. Minnesota     .33     26     465     5       Sept. 24, 2018     Ryan Fitzpatrick, Tampa Bay vs. Pittsburgh     .50     30     411     3       Sept. 16, 2018     Kirk Cousins, Minnesota vs. Green Bay (OT)     .48     35     425     4       Sept. 16, 2018     Ryan Fitzpatrick, Tampa Bay vs. Philadelphia     .33     27     402     4       Sept. 16, 2018     Ben Roethlisberger, Pittsburgh vs. Kansas City     .60     39     452     3       Sept. 9, 2018     Ryan Fitzpatrick, Tampa Bay vs. New Orleans     .28     21     417     4						
Sept. 27, 2018         Kirk Cousins, Minnesota vs. L.A. Rams         50         36         422         3           Sept. 27, 2018         Jared Goff, L.A. Rams vs. Minnesota						
Sept. 27, 2018     Jared Goff, L.A. Rams vs. Minnesota						
Sept. 24, 2018     Ryan Fitzpatrick, Tampa Bay vs. Pittsburgh    50     30     411     3       Sept. 16, 2018     Kirk Cousins, Minnesota vs. Green Bay (OT)    48     35     425     4       Sept. 16, 2018     Ryan Fitzpatrick, Tampa Bay vs. Philadelphia    33     27     402     4       Sept. 16, 2018     Ben Roethlisberger, Pittsburgh vs. Kansas City    60     39     452     3       Sept. 9, 2018     Ryan Fitzpatrick, Tampa Bay vs. New Orleans    28     21     417     4						
Sept. 16, 2018         Kírk Cousins, Minnesota vs. Green Bay (ÖT).        48         35         425         4           Sept. 16, 2018         Ryan Fitzpatrick, Tampa Bay vs. Philadelphia.        33         27         402         4           Sept. 16, 2018         Ben Roethlisberger, Pittsburgh vs. Kansas City        60         39         452         3           Sept. 9, 2018         Ryan Fitzpatrick, Tampa Bay vs. New Orleans        28         21         417         4						
Sept. 16, 2018         Ryan Fitzpatrick, Tampa Bay vs. Philadelphia						
Sept. 16, 2018         Ben Roethlisberger, Pittsburgh vs. Kansas City						
Sept. 9, 2018         Ryan Fitzpatrick, Tampa Bay vs. New Orleans28         21         417         4						
Sept. 9, 2018 Philip Rivers, L.A. Chargers vs. Kansas City51 34 424 3						
	3ept. 9, 2018	Fillip Kivers, L.A. Chargers VS. Karisas City		34	424	3





OUTST	ANDING PERFORMERS				
	Player, Team, Opponent	Att.	Comp	Vardo	TD
Date	3		Comp.	Yards 439	TD
Sept. 9, 2018	Drew Brees, New Orleans vs. Tampa Bay		37		3
Dec. 17, 2017	Eli Manning, N.Y. Giants vs. Philadelphia		37 44	434	3 2
Dec. 10, 2017	Ben Roethlisberger, Pittsburgh vs. Bal. Ravens			506	
Nov. 23, 2017	Philip Rivers, L.A. Chargers vs. Dal. Cowboys		27	434	3
Oct. 29, 2017	Matthew Stafford, Detroit vs. Pittsburgh		27	423	0
Oct. 29, 2017	*Deshaun Watson, Hou. Texans vs. Seattle		19	402	4
Oct. 29, 2017	Russell Wilson, Seattle vs. Hou. Texans		26	452	4
Oct. 19, 2017	Derek Carr, Oak. Raiders vs. Kansas City		29	417	3
Sept. 17, 2017	Tom Brady, New England vs. New Orleans		30	447	3
Dec. 12, 2016	Tom Brady, New England vs. Bal. Ravens		25	406	3
Nov. 24, 2016	Kirk Cousins, Washington vs. Dal. Cowboys		41	449	3
Nov. 13, 2016	Ben Roethlisberger, Pittsburgh vs. Dal. Cowboys		37	408	3
Oct. 30, 2016	Derek Carr, Oak. Raiders vs. Tampa Bay (OT)		40	513	4
Oct. 30, 2016	Kirk Cousins, Washington vs. Cincinnati (OT)		38	458	2
Oct. 16, 2016	Eli Manning, N.Y. Giants vs. Bal. Ravens		32	403	3
Oct. 16, 2016	Drew Brees, New Orleans vs. Carolina	49	34	465	4
Oct. 9, 2016	Tom Brady, New England vs. Cle. Browns	40	28	406	3
Oct. 2, 2016	Matt Ryan, Atlanta vs. Carolina	37	28	503	4
Sept. 25, 2016	Jameis Winston, Tampa Bay vs. L.A. Rams	58	36	405	3
Sept. 11, 2016	Drew Brees, New Orleans vs. Oak. Raiders	42	28	423	4
Jan. 3, 2016	Kellen Moore, Dal. Cowboys vs. Washington	48	33	435	3
Dec. 27, 2015	Drew Brees, New Orleans vs. Jacksonville		25	412	3
Nov. 29, 2015	Ben Roethlisberger, Pittsburgh vs. Seattle		36	456	1
Nov. 1, 2015	Drew Brees, New Orleans vs. N.Y. Giants		39	505	7
Oct. 18, 2015	Philip Rivers, S.D. Chargers vs. Green Bay		43	503	2
Oct. 18, 2015	Carson Palmer, Arizona vs. Pittsburgh		29	421	1
Oct. 18, 2015	Matthew Stafford, Detroit vs. Chi. Bears (OT)		27	405	4
Oct. 11, 2015	Eli Manning, N.Y. Giants vs. San Francisco		41	441	3
Oct. 11, 2015	Josh McCown, Cle. Browns vs. Baltmore (OT)		36	457	2
2 11 11 11 11 11 11	Tom Brady, New England vs. Buffalo		38	466	3
Sept. 20, 2015			34		2
Sept. 13, 2015	Philip Rivers, S.D. Chargers vs. Detroit		28	403	
Dec. 28, 2014	Eli Manning, N.Y. Giants vs. Philadelphia			429	1
Nov. 30, 2014	Ben Roethlisberger, Pittsburgh vs. New Orleans		32	435	2
Nov. 24, 2014	Drew Brees, New Orleans vs. Bal. Rave s		35	420	3
Nov. 2, 2014	Peyton Manning, Denver vs. New England		34	438	2
Oct. 26, 2014	Nick Foles, Philadelphia vs. Arizona		36	411	2
Oct. 26, 2014	Andrew Luck, Indianapolis vs. Pittsburgh		26	400	3
Oct. 26, 2014	Aaron Rodgers, Green Bay vs. New Orleans		28	418	1
Oct. 26, 2014	Ben Roethlisberger, Pittsburgh vs. Indianapolis		40	522	6
Oct. 5, 2014	Peyton Manning, Denver vs. Arizona		31	479	4
Sept. 21, 2014	Kirk Cousins, Washington vs. Philadelphia		30	427	3
Sept. 7, 2014	Matt Ryan, Atlanta vs. New Orleans (OT)		31	448	3
Dec. 29, 2013	Carson Palmer, Arizona vs. San Francisco		28	407	2
Dec. 22, 2013	Peyton Manning, Denver vs. Hou. Texans		32	400	4
Dec. 15, 2013	Ryan Fitzpatrick, Tennessee vs. Arizona (OT)	58	36	402	4
Dec. 15, 2013	Nick Foles, Philadelphia vs. Minnesota	48	30	428	3
Dec. 8, 2013	Tom Brady, New England vs. Cle. Browns	52	32	418	2
Dec. 1, 2013	Peyton Manning, Denver vs. Kansas City	35	22	403	5
Nov. 17, 2013	Carson Palmer, Arizona vs. Jacksonville	42	30	419	2
Nov. 3, 2013	Nick Foles, Philadelphia vs. Oak. Raiders	28	22	406	7
Nov. 3, 2013	Ben Roethlisberger, Pittsburgh vs. New England	48	28	400	4
Nov. 3, 2013	Tom Brady, New England vs. Pittsburgh	33	23	432	4
Oct. 27, 2013	Matthew Stafford, Detroit vs. Dal. Cowboys		33	488	1
Oct. 6, 2013	Tony Romo, Dal. Cowboys vs. Denver		25	506	5
Oct. 6, 2013	Peyton Manning, Denver vs. Dal. Cowboys		33	414	4
Oct. 6, 2013	Philip Rivers, S.D. Chargers vs. Oak. Raiders		35	411	2
Sept. 30, 2013	Drew Brees, New Orleans vs. Miami		30	413	4
Sept. 29, 2013	Philip Rivers, S.D. Chargers vs. Dal. Cowboys		35	401	3
Sept. 29, 2013	Matt Ryan, Atlanta vs. New England		34	421	2
Sept. 22, 2013	Ben Roethlisberger, Pittsburgh vs. Chi. Bears		26	406	2
Sept. 15, 2013	Aaron Rodgers, Green Bay vs. Washington		34	480	4
Sept. 15, 2013	Philip Rivers, S.D. Chargers vs. Philadelphia		36	419	3
Sept. 15, 2013	Michael Vick, Philadelphia vs. S.D. Chargers		23	428	2
Sept. 13, 2013	Eli Manning, N.Y. Giants vs. Dal. Cowboys		23 27	450	4
			27		3
Sept. 8, 2013	Colin Kaepernick, San Francisco vs. Green Bay			412	3 7
Sept. 5, 2013	Peyton Manning, Denver vs. Bal. Ravens		27 27	462	3
Dec. 23, 2012	Drew Brees, New Orleans vs. Dal. Cowboys (OT)		37 26	446 416	
Dec. 23, 2012	Tony Romo, Dal. Cowboys vs. New Orleans (OT)		26	416	4
Dec. 22, 2012	Matthew Stafford, Detroit vs. Atlanta		37	443	0
Dec. 16, 2012	Tom Brady, New England vs. San Francisco		36	443	1
Nov. 22, 2012	Tony Romo, Dal. Cowboys vs. Washington		37	441	3
Nov. 22, 2012	Matthew Stafford, Detroit vs. Hou. Texans (OT)	01	31	441	2





		OUTSTA	NDING P	ERFORM	ERS
Date	Player, Team, Opponent	Att.		Yards	TD
Nov. 18, 2012	Matt Schaub, Hou. Texans vs. Jacksonville (OT)		Comp. 43	527	5
Nov. 11, 2012	Matt Ryan, Atlanta vs. New Orleans		34	411	3
Nov. 4, 2012	*Andrew Luck, Indianapolis vs. Miami		30	433	2
Nov. 4, 2012 Nov. 4, 2012	Carson Palmer, Oak. Raiders vs. Tampa Bay		39	414	4
Oct. 28, 2012	Tony Romo, Dal. Cowboys vs. N.Y. Giants		36	437	1
Oct. 21, 2012	Josh Freeman, Tampa Bay vs. New Orleans		24	420	3
Sept. 30, 2012	Drew Brees, New Orleans vs. Green Bay		35	446	3
Sept. 30, 2012	*Ryan Tannehill, Miami vs. Arizona (OT)		26	431	1
Sept. 16, 2012	Eli Manning, N.Y. Giants vs. Tampa Bay		31	510	3
Jan. 1, 2012	Carson Palmer, Oak. Raiders vs. S.D. Chargers		28	417	2
Jan. 1, 2012	Matthew Stafford, Detroit vs. Green Bay		36	520	5
Jan. 1, 2012	Matt Flynn, Green Bay vs. Detroit		31	480	6
Dec. 18, 2011	Drew Brees, New Orleans vs. Minnesota		32	412	5
Dec. 11, 2011	Eli Manning, N.Y. Giants vs. Dal. Cowboys		27	400	2
Dec. 4, 2011	Matthew Stafford, Detroit vs. New Orleans		31	408	1
Nov. 28, 2011	Eli Manning, N.Y. Giants vs. New Orleans		33	406	2
Nov. 27, 2011	Vince Young, Philadelphia vs. New England		26	400	1
Oct. 9, 2011	Eli Manning, N.Y. Giants vs. Seattle		24	420	3
Oct. 9, 2011	Matt Schaub, Hou. Texans vs. Oak. Raiders		24	416	2
Oct. 2, 2011	Aaron Rodgers, Green Bay vs. Denver		29	408	4
Oct. 2, 2011	Michael Vick, Philadelphia vs. San Francisco		30	416	2
Sept. 18, 2011	Tom Brady, New England vs. S.D. Chargers		31	423	3
Sept. 18, 2011	*Cam Newton, Carolina vs. Green Bay		28	432	1
Sept. 10, 2011 Sept. 12, 2011	Chad Henne, Miami vs. New England		30	416	2
Sept. 12, 2011	Tom Brady, New England vs. Miami		32	517	4
Sept. 12, 2011	*Cam Newton, Carolina vs. Arizona		24	422	2
Sept. 8, 2011	Drew Brees, New Orleans vs. Green Bay		32	419	3
Dec. 26, 2010	Aaron Rodgers, Green Bay vs. N.Y. Giants		25	404	4
Nov. 14, 2010	Matt Cassel, Kansas City vs. Denver		33	469	4
Nov. 7, 2010	Brett Favre, Minnesota vs. Arizona (OT)		36	446	2
			36		3
Oct. 24, 2010	Carson Palmer, Cincinnati vs. Atlanta		31	412 406	3
Oct. 10, 2010 Oct. 10, 2010	Tony Romo, Dal. Cowboys vs. Tennessee		27		2
	Philip Rivers, S.D. Chargers vs. Oak. Raiders		37	431 476	1
Sept. 26, 2010	Kyle Orton, Denver vs. Indianapolis		29		2
Sept. 26, 2010	Philip Rivers, S.D. Chargers vs. Seattle		38	455 497	3
Sept. 19, 2010 Sept. 19, 2010	Donovan McNabb, Washington vs. Hou. Texans (OT		28	426	3 1
Sept. 19, 2010 Sept. 12, 2010	Peyton Manning, Indianapolis vs. Hou. Texans		40	433	3
			32		1
Jan. 3, 2010	Kyle Orton, Denver vs. Kansas City		32 29	431	3
Dec. 20, 2009 Dec. 6, 2009	Ben Roethlisberger, Pittsburgh vs. Green Bay		35	503 419	2
	Drew Brees, New Orleans vs. Washington (OT)				5
Nov. 22, 2009	Matthew Stafford, Detroit vs. Cle. Browns		26 35	422	
Nov. 15, 2009	Donovan McNabb, Philadelphia vs. S.D. Chargers			450	2
Oct. 18, 2009	Ben Roethlisberger, Pittsburgh vs. Cle. Browns		23	417	2
Sept. 20, 2009	Philip Rivers, S.D. Chargers vs. Bal. Ravens		25	436	2
Dec. 7, 2008	Matt Schaub, Hou. Texans vs. Green Bay		28	414	2
Nov. 23, 2008	Matt Cassel, New England vs. Miami		30	415	3
Nov. 13, 2008	Matt Cassel, New England vs. N.Y. Jets (OT)		30	400	3
Nov. 9, 2008	Drew Brees, New Orleans vs. Atlanta		31	422	2
Nov. 6, 2008	Jay Cutler, Denver vs. Cle. Browns		24	447	3
Sept. 28, 2008	Kurt Warner, Arizona vs. N.Y. Jets		40	472	2
Sept. 21, 2008	Drew Brees, New Orleans vs. Denver		39	421	1
Sept. 21, 2008	Brian Griese, Tampa Bay vs. Chi. Bears (OT)		38	407	2
Nov. 25, 2007	Kurt Warner, Arizona vs. San Francisco (OT)	48	34	484	2
Nov. 4, 2007	Drew Brees, New Orleans vs. Jacksonville		35	445	3
Sept. 23, 2007	Jon Kitna, Detroit vs. Philadelphia		29	446	2
Sept. 16, 2007	Carson Palmer, Cincinnati vs. Cle. Browns		33	401	6
Dec. 10, 2006	Chris Weinke, Carolina vs. N.Y. Giants		34	423	1
Nov. 26, 2006	Matt Leinart, Arizona vs. Minnesota		31	405	1
Nov. 19, 2006	Drew Brees, New Orleans vs. Cincinnati		37	510	2
Nov. 12, 2006	Carson Palmer, Cincinnati vs. S.D. Chargers		31	440	3
Nov. 5, 2006	Ben Roethlisberger, Pittsburgh vs. Denver		38	433	1
Oct. 22, 2006	Joey Harrington, Miami vs. Green Bay		33	414	2
Sept. 17, 2006	Peyton Manning, Indianapolis vs. Hou. Texans		26	400	3
Oct. 2, 2005	Marc Bulger, St.L. Rams vs. N.Y. Giants		40	442	2
Jan. 2, 2005	Marc Bulger, St.L. Rams vs. N.Y. Jets (OT)		29	450	3
D 10 2004	Daunte Culpepper, Minnesota vs. Detroit	35	25	404	3
Dec. 19, 2004	Billy Volek, Tennessee vs. Oak. Raiders	60	40	492	4
Dec. 19, 2004 Dec. 19, 2004	billy voick, letinessee vs. Oak. Raiders				
	Billy Volek, Tennessee vs. Kansas City	43	29	426	4
Dec. 19, 2004 Dec. 13, 2004 Dec. 6, 2004	Billy Volek, Tennessee vs. Kansas City Matt Hasselbeck, Seattle vs. Dal. Cowboys	43 40	29 28	426 414	3
Dec. 19, 2004 Dec. 13, 2004	Billy Volek, Tennessee vs. Kansas City	43 40 33			





	ANDING PERFORMERS				
ate	Player, Team, Opponent	Att.	Comp.	Yards	Т
lov. 29, 2004	Marc Bulger, St.L. Rams vs. Green Bay		35	448	
lov. 28, 2004	Kelly Holcomb, Cle. Browns vs. Cincinnati		30	413	
oct. 31, 2004	Peyton Manning, Indianapolis vs. Kansas City		25	472	
oct. 31, 2004	Jake Plummer, Denver vs. Atlanta		31	499	
oct. 17, 2004	Daunte Culpepper, Minnesota vs. New Orleans		26	425	
oct. 10. 2004	Tim Rattay, San Francisco vs. Arizona (OT)		38	417	
lov. 16, 2003	Peyton Manning, Indianapolis vs. N.Y. Jets		27	401	
ct. 12, 2003	Trent Green, Kansas City vs. Green Bay (OT)		27	400	
ct. 12, 2003	Steve McNair, Tennessee vs. Hou. Texans		18	421	
ec. 29, 2002	Matt Hasselbeck, Seattle vs. S.D. Chargers (OT)		36	449	
ec. 1, 2002	Matt Hasselbeck, Seattle vs. San Francisco		30	427	
lov. 10, 2002	Marc Bulger, St.L. Rams vs. S.D. Chargers		36	453	
lov. 10, 2002	Tommy Maddox, Pittsburgh vs. Atlanta (OT)		28	473	
ct. 6, 2002	Drew Bledsoe, Buffalo vs. Oak. Raiders		32	417	
ept. 22, 2002	Tom Brady, New England vs. Kansas City (OT)	54	39	410	
ept. 15, 2002	Drew Bledsoe, Buffalo vs. Minnesota (OT)	49	35	463	
ept. 15, 2002	Rich Gannon, Oak. Raiders vs. Pittsburgh	64	43	403	
ec. 30, 2001	Jon Kitna, Cincinnati vs. Pittsburgh	68	35	411	
ec. 23, 2001	Chris Chandler, Atlanta vs. Buffalo	40	28	431	
lov. 18, 2001	Charlie Batch, Detroit vs. Arizona	62	36	436	
lov. 18, 2001	Kurt Warner, St.L. Rams vs. New England		30	401	
ept. 23, 2001	Peyton Manning, Indianapolis vs. Buffalo		23	421	
ec. 24, 2000	Vinny Testaverde, N.Y. Jets vs. Bal. Ravens		36	481	
ec. 17, 2000	Jeff Garcia, San Francisco vs. Chi. Bears		36	402	
ec. 17, 2000 ec. 3, 2000	Aaron Brooks, New Orleans vs. Denver		30	441	
	Gus Frerotte, Denver vs. S.D. Chargers		36	462	
ov. 19, 2000			39		
lov. 5, 2000	Elvis Grbac, Kansas City vs. Oak. Raiders			504	
ov. 5, 2000	Trent Green, St.L. Rams vs. Carolina		29	431	
ept. 25, 2000	Peyton Manning, Indianapolis vs. Jacksonville		23	440	
ept. 4, 2000	Kurt Warner, St.L. Rams vs. Denver		25	441	
ec. 26, 1999	Brad Johnson, Washington vs. San Francisco (OT)		32	471	
ec. 5, 1999	Jeff Garcia, San Francisco vs. Cincinnati		33	437	
lov. 28, 1999	Jim Harbaugh, S.D. Chargers vs. Minnesota	39	25	404	
lov. 14, 1999	Jim Miller, Chi. Bears vs. Minnesota (OT)	48	34	422	
ept. 26, 1999	Peyton Manning, Indianapolis vs. S.D. Chargers	54	29	404	
ec. 6, 1998	Vinny Testaverde, N.Y. Jets vs. Seattle	63	42	418	
ec. 6, 1998	John Elway, Denver vs. Kansas City	32	22	400	
ov. 26, 1998	Troy Aikman, Dal. Cowboys vs. Minnesota		34	455	
ov. 23, 1998	Drew Bledsoe, New England vs. Miami		28	423	
ov. 15, 1998	Jake Plummer, Arizona vs. Dal. Cowboys		31	465	
ct. 5, 1998	Randall Cunningham, Minnesota vs. Green Bay		20	442	
ept. 6, 1998	Glenn Foley, N.Y. Jets vs. San Francisco (OT)		30	415	
ov. 2, 1997	Tony Banks, St.L. Rams vs. Atlanta		23	401	
ct. 26, 1997	Warren Moon, Seattle vs. Oak. Raiders		28	409	
ov. 10, 1996			35	522	
	Boomer Esiason, Arizona vs. Washington (OT)		30	419	
ov. 3, 1996	Drew Bledsoe, New England vs. Miami				
ct. 27, 1996	Vinny Testaverde, Bal. Ravens vs. St.L. Rams (OT)		31	429	
ct. 20, 1996	Mark Brunell, Jacksonville vs. St.L. Rams		37	421	
ept. 22, 1996	Mark Brunell, Jacksonville vs. New England (OT)		23	432	
ec. 18, 1995	Steve Young, San Francisco vs. Minnesota		30	425	
ov. 26, 1995	Dave Krieg, Arizona vs. Atlanta (OT)		27	413	
ov. 23, 1995	Scott Mitchell, Detroit vs. Minnesota	45	30	410	
ct. 1, 1995	Dan Marino, Miami vs. Cincinnati	48	33	450	
ov. 20, 1994	Warren Moon, Minnesota vs. N.Y. Jets	50	33	400	
ov. 13, 1994	Drew Bledsoe, New England vs. Minnesota (OT)		45	426	
ov. 6, 1994	Warren Moon, Minnesota vs. New Orleans	57	33	420	
ept. 25, 1994	Dan Marino, Miami vs. Minnesota		29	431	
ept. 4. 1994	Dan Marino, Miami vs. New England (OT)		23	473	
ept. 4, 1994	Drew Bledsoe, New England vs. Miami (OT)		32	421	
ec. 19, 1993	Steve Beuerlein, Phoenix vs. Seattle		34	431	
ec. 5, 1993	Brett Favre, Green Bay vs. Chi. Bears		36	402	
ov. 28, 1993	Steve Young, San Francisco vs. L.A. Rams		26	462	
ct. 31, 1993	Jeff Hostetler, L.A. Raiders vs. S.D. Chargers		20	424	
ept. 13, 1992	Steve Young, San Francisco vs. Buffalo		26	449	
ept. 13, 1992	Jim Kelly, Buffalo vs. San Francisco		22	403	
ov. 10, 1991	Warren Moon, Hou. Oilers vs. Dal. Cowboys (OT)		41	432	
ov. 10, 1991	Mark Rypien, Washington vs. Atlanta		16	442	
ct. 13, 1991	Warren Moon, Hou. Oilers vs. N.Y. Jets	50	35	423	
ec. 16, 1990	Warren Moon, Hou. Oilers vs. Kansas City	45	27	527	
ov. 4, 1990	Joe Montana, San Francisco vs. Green Bay		25	411	
	Joe Montana, San Francisco vs. Atlanta		32	476	
ct. 14, 1990					







		OUTSTA	NDING P	ERFORM	ERS
Date	Player, Team, Opponent	Att.	Comp.	Yards	TI
Dec. 23, 1989	Warren Moon, Hou. Oilers vs. Cle. Browns		32	414	
Dec. 11, 1989	Joe Montana, San Francisco vs. L.A. Rams		30	458	
			29	454	
Nov. 26, 1989	Jim Everett, L.A. Rams vs. New Orleans (OT)		30		
Nov. 26, 1989	Mark Rypien, Washington vs. Chi. Bears			401	4
Oct. 2, 1989	Randall Cunningham, Philadelphia vs. Chi. Bears		32	401	
Sept. 24, 1989	Joe Montana, San Francisco vs. Philadelphia		25	428	į
Sept. 24, 1989	Dan Marino, Miami vs. N.Y. Jets	55	33	427	
Sept. 17, 1989	Randall Cunningham, Philadelphia vs. Washington	46	34	447	į
Dec. 18, 1988	Dave Krieg, Seattle vs. L.A. Raiders	32	19	410	4
Dec. 12, 1988	Dan Marino, Miami vs. Cle. Browns		30	404	
Oct. 23, 1988	Dan Marino, Miami vs. N.Y. Jets		35	521	
Oct. 16, 1988	Vinny Testaverde, Tampa Bay vs. Indianapolis		25	469	
Sept. 11, 1988	Doug Williams, Washington vs. Pittsburgh		30	430	2
Nov. 29, 1987	Tom Ramsey, New England vs. Philadelphia		34	402	
Nov. 22, 1987	Boomer Esiason, Cincinnati vs. Pittsburgh		30	409	(
Sept. 20, 1987	Neil Lomax, St.L. Cardinals vs. S.D. Chargers	61	32	457	
Dec. 21, 1986	Boomer Esiason, Cincinnati vs. N.Y. Jets	30	23	425	į
Dec. 14, 1986	Dan Marino, Miami vs. L.A. Rams (OT)	46	29	403	į
Nov. 23, 1986	Bernie Kosar, Cle. Browns vs. Pittsburgh (OT)		28	414	2
Nov. 17, 1986	Joe Montana, San Francisco vs. Washington		33	441	(
Nov. 16, 1986	Dan Marino, Miami vs. Buffalo		39	404	4
Nov. 10, 1986	Bernie Kosar, Cle. Browns vs. Miami		32	401	(
Nov. 2, 1986	Tommy Kramer, Minnesota vs. Washington (OT)		20	490	4
Nov. 2, 1986	Ken O'Brien, N.Y. Jets vs. Seattle	32	26	431	4
Oct. 27, 1986	Jay Schroeder, Washington vs. N.Y. Giants	40	22	420	
Oct. 12, 1986	Steve Grogan, New England vs. N.Y. Jets	42	23	401	
Sept. 21, 1986	Ken O'Brien, N.Y. Jets vs. Miami (OT)		29	479	4
Sept. 21, 1986	Dan Marino, Miami vs. N.Y. Jets (OT)		30	448	(
Sept. 21, 1766	Tony Eason, New England vs. Seattle		26	414	
			24		
Dec. 20, 1985	John Elway, Denver vs. Seattle			432	
Nov. 10, 1985	Dan Fouts, S.D. Chargers vs. L.A. Raiders (OT)		26	436	4
Oct. 13, 1985	Phil Simms, N.Y. Giants vs. Cincinnati		40	513	•
Oct. 13, 1985	Dave Krieg, Seattle vs. Atlanta	51	33	405	4
Oct. 6, 1985	Phil Simms, N.Y. Giants vs. Dal. Cowboys	36	18	432	(
Oct. 6, 1985	Joe Montana, San Francisco vs. Atlanta	57	37	429	į
Sept. 19, 1985	Tommy Kramer, Minnesota vs. Chi. Bears		28	436	
Sept. 15, 1985	Dan Fouts, S.D. Chargers vs. Seattle		29	440	
Dec. 16, 1984	Neil Lomax, St.L. Rams vs. Washington		37	468	2
Dec. 9, 1984	Dan Marino, Miami vs. Indianapolis		29	404	-
			35		
Dec. 2, 1984	Dan Marino, Miami vs. L.A. Raiders			470	
Nov. 25, 1984	Dave Krieg, Seattle vs. Denver		30	406	
Nov. 4, 1984	Dan Marino, Miami vs. N.Y. Jets		23	422	2
Oct. 21, 1984	Dan Fouts, S.D. Chargers vs. L.A. Raiders		24	410	
Sept. 30, 1984	Dan Marino, Miami vs. St.L. Cardinals	36	24	429	
Sept. 2, 1984	Phil Simms, N.Y. Giants vs. Philadelphia	30	23	409	4
Dec. 11, 1983	Bill Kenney, Kansas City vs. S.D. Chargers		31	411	
Nov. 20, 1983	Dave Krieg, Seattle vs. Denver		31	418	
Oct. 9, 1983	Joe Ferguson, Buffalo vs. Miami (OT)		38	419	į
Oct. 2, 1983	Joe Theismann, Washington vs. L.A. Raiders		23	417	
Sept. 25, 1983	Richard Todd, N.Y. Jets vs. L.A. Rams (OT)		37	446	-
Dec. 26, 1982	Vince Ferragamo, L.A. Rams vs. Chi. Bears		30	509	
Dec. 20, 1982	Dan Fouts, S.D. Chargers vs. Cincinnati		25	435	•
Dec. 20, 1982	Ken Anderson, Cincinnati vs. S.D. Chargers	56	40	416	- 2
Dec. 11, 1982	Dan Fouts, S.D. Chargers vs. San Francisco	48	33	444	!
Nov. 21, 1982	Joe Montana, San Francisco vs. St.L. Cardinals		26	408	
Nov. 15, 1981	Steve Bartkowski, Atlanta vs. Pittsburgh		33	416	
Oct. 25, 1981	Brian Sipe, Cle. Browns vs. Bal. Colts		30	444	
Oct. 25, 1981	David Woodley, Miami vs. Dal. Cowboys		21		
				408	
Oct. 11, 1981	Tommy Kramer, Minnesota vs. S.D. Chargers		27	444	
Dec. 14, 1980	Tommy Kramer, Minnesota vs. Cle. Browns		38	456	
Nov. 16, 1980	Doug Williams, Tampa Bay vs. Minnesota		30	486	
Oct. 19, 1980	Dan Fouts, S.D. Chargers vs. N.Y. Giants	41	26	444	:
Oct. 12, 1980	Lynn Dickey, Green Bay vs. Tampa Bay (OT)	51	35	418	
Sept. 21, 1980	Richard Todd, N.Y. Jets vs. San Francisco		42	447	
Oct. 3, 1976	James Harris, L.A. Rams vs. Miami		17	436	
Nov. 17, 1975	Ken Anderson, Cincinnati vs. Buffalo		30	447	
Nov. 18, 1974	Charley Johnson, Denver vs. Kansas City		28	445	
Dec. 11, 1972	Joe Namath, N.Y. Jets vs. Oak. Raiders		25	403	
Sept. 24, 1972	Joe Namath, N.Y. Jets vs. Bal. Colts		15	496	(
	Don Horn, Green Bay vs. St.L. Cardinals	31	22	410	Į
Dec. 21, 1969					
Dec. 21, 1969 Sept. 28, 1969	Joe Kapp, Minnesota vs. Bal. Colts		28	449	





OUTST	ANDING PERFORMERS				
Date	Player, Team, Opponent	Att.	Comp.	Yards	TD
Nov. 26, 1967	Sonny Jurgensen, Washington vs. Cle. Browns	50	32	418	3
Oct. 1, 1967	Joe Namath, N.Y. Jets vs. Miami		23	415	3
Sept. 17, 1967	Johnny Unitas, Bal. Colts vs. Atlanta	32	22	401	2
Nov. 13, 1966	Don Meredith, Dal. Cowboys vs. Washington	29	21	406	2
Nov. 28, 1965	Sonny Jurgensen, Washington vs. Dal. Cowboys	43	26	411	3
Oct. 24, 1965	Fran Tarkenton, Minnesota vs. San Francisco	35	21	407	3
Nov. 1, 1964	Len Dawson, Kansas City vs. Denver	38	23	435	6
Oct. 25, 1964	Cotton Davidson, Oak. Raiders vs. Denver	36	23	427	5
Oct. 16, 1964	Babe Parilli, Bos. Patriots vs. Oak. Raiders		25	422	4
Dec. 22, 1963	Tom Flores, Oak. Raiders vs. Hou. Oilers	29	17	407	6
Nov. 17, 1963	Norm Snead, Washington vs. Pittsburgh		23	424	2
Nov. 10, 1963	Don Meredith, Dal. Cowboys vs. San Francisco	48	30	460	3
Oct. 13, 1963	Charley Johnson, St.L. Cardinals vs. Pittsburgh	41	20	428	2
Dec. 16, 1962	Sonny Jurgensen, Philadelphia vs. St.L. Cardinals	34	15	419	5
Nov. 18, 1962	Bill Wade, Chi. Bears vs. Dal. Cowboys	46	28	466	2
Oct. 28, 1962	Y.A. Tittle, N.Y. Giants vs. Washington	39	27	505	7
Sept. 15, 1962	Frank Tripucka, Denver vs. Buffalo	56	29	447	2
Dec. 17, 1961	Sonny Jurgensen, Philadelphia vs. Detroit	42	27	403	3
Nov. 19, 1961	George Blanda, Hou. Oilers vs. N.Y. Titans	32	20	418	7
Oct. 29, 1961	George Blanda, Hou. Oilers vs. Buffalo	32	18	464	4
Oct. 29, 1961	Sonny Jurgensen, Philadelphia vs. Washington	41	27	436	3
Oct. 13, 1961	Jacky Lee, Hou. Oilers vs. Bos. Patriots		27	457	2
Dec. 13, 1958	Bobby Layne, Pittsburgh vs. Chi. Cardinals	49	23	409	2
Nov. 8, 1953	Bobby Thomason, Philadelphia vs. N.Y. Giants	44	22	437	4
Oct. 4, 1952	Otto Graham, Cle. Browns vs. Pittsburgh	49	21	401	3
Sept. 28, 1951	Norm Van Brocklin, L.A. Rams vs. N.Y. Yanks	41	27	554	5
Dec. 11, 1949	Johnny Lujack, Chi. Bears vs. Chi. Cardinals	39	24	468	6
Oct. 31, 1948	Sammy Baugh, Washington vs. Bos. Yanks	24	17	446	4
Oct. 31, 1948	Jim Hardy, L.A. Rams vs. Chi. Cardinals	53	28	406	3
Nov. 14, 1943	Sid Luckman, Chi. Bears vs. N.Y. Giants		21	433	7
*First season of p	orofessional football.				

### **TIMES 400 OR MORE**

397 times by 145 players...Brees 16; Brady, P.Manning 14; Marino 13; Roethlisberger 12; Rivers 11; Stafford 10; Mahomes, E.Manning, Prescott, Rodgers 9; Cousins, Palmer 8; Montana, Moon 7; Bledsoe, Fitzpatrick, Fouts, Ryan 6; Burrow, Jurgensen, Krieg, Romo, Schaub 5; Allen, Bulger, Carr, Esiason, Foles, Goff, Kramer, Testaverde, Warner, Winston 4; Cassel, Cunningham, Hasselbeck, Luck, McNabb, Namath, Simms, Young 3; Anderson, Blanda, Brunell, Culpepper, Elway, Favre, Garcia, Green, C.Johnson, Kitna, Kosar, Lomax, Meredith, Murray, Newton, O'Brien, Orton, Plummer, Rypien, Todd, Vick, Volek, Watson, D.Williams, Wilson 2.

100	PASS RECEPTIONS IN A SEASON				
Year	Player, Team No.	Yards	Avg.	Long	TD
2022	Justin Jefferson, Minnesota <sup>2</sup> 128	1,809	14.1	64	8
	Tyreek Hill, Miami <sup>2</sup> 119	1,710	14.4	64	7
	Travis Kelce, Kansas City <sup>3</sup> 110	1,338	12.2	52	12
	Stefon Diggs, Buffalo <sup>4</sup>	1,429	13.2	53	11
	Austin Ekeler, L.A. Chargers107	722	6.7	23	5
	CeeDee Lamb, Dallas	1,359	12.7	39	9
	Amon-Ra St. Brown, Detroit	1,161	11.0	49	6
	Chris Godwin, Tampa Bay104	1,023	9.8	44	3
	Davante Adams, Las Vegas <sup>4</sup> 100	1,516	15.2	60	14
2021	Cooper Kupp, L.A. Rams	1,947	13.4	59	16
	Davante Adams, Green Bay <sup>3</sup> 123	1,553	12.6	59	11
	Tyreek Hill, Kansas City111	1,239	11.2	75	9
	Justin Jefferson, Minnesota108	1,616	15.0	56	10
	Mark Andrews, Bal. Ravens	1,361	12.7	43	9
	Diontae Johnson, Pittsburgh	1,161	10.9	50	8
	Keenan Allen, L.A. Chargers <sup>4</sup> 106	1,138	10.7	42	6
	*Jaylen Waddle, Miami104	1,015	9.8	57	6
	Stefon Diggs, Buffalo <sup>3</sup> 103	1,225	11.9	61	10
	Hunter Renfrow, Las Vegas103	1,038	10.1	54	9
2020	Stefon Diggs, Buffalo <sup>2</sup> 127	1,535	12.1	55	8
	Davante Adams, Green Bay <sup>2</sup> 115	1,374	11.9	56	18
	DeAndre Hopkins, Arizona 115	1,407	12.2	60	6
	Darren Waller, Las Vegas107	1,196	11.2	38	9
	Travis Kelce, Kansas Čity <sup>2</sup> 105	1,416	13.5	45	11
	Allen Robinson, Chi. Bears	1,250	12.3	42	6
	Keenan Allen, L.A. Chargers <sup>3</sup> 100	992	9.9	28	8
	Tyler Lockett, Seattle	1,054	10.5	47	10
2019	Michael Thomas, New Orleans <sup>3</sup> 149	1,725	11.6	49	9
	Christian McCaffrey, Carolina <sup>2</sup> 116	1,005	8.7	28	4
	Keenan Allen, L.A. Chargers <sup>2</sup> 104	1,199	11.5	45	6





		OUTST	ANDIN	G PERI	ORME	RS
Year	Player, Team	No.	Yards	Avg.	Long	TD
	DeÄndre Hopkins, Hou. Texans <sup>3</sup>		1,165	11.2	43	7
	Julian Edelman, New England <sup>2</sup>		1,117	11.2	44	6
2018	Michael Thomas, New Orleans <sup>2</sup>		1,405	11.2	72	9
	Zach Ertz, Philadelphia		1,163	10.0	34	8
	DeAndre Hopkins, Hou. Texans <sup>2</sup>		1,572	13.7 14.8	49	11 8
	Julio Jones, Atlanta <sup>3</sup> Adam Thielen, Minnesota		1,677 1,373	14.0	58 68	9
	JuJu Smith-Schuster, Pittsburgh		1,426	12.8	97	7
	Davante Adams, Green Bay		1,386	12.5	57	13
	Christian McCaffrey, Carolina		867	8.1	38	6
	Antonio Brown, Pittsburgh6	104	1,297	12.5	78	15
	Travis Kelce, Kansas City	103	1,336	13.0	43	10
	Stefon Diggs, Minnesota		1,021	10.0	75	9
2017	Jarvis Landry, Miami <sup>2</sup>		987	8.8	49	9
	Larry Fitzgerald, Arizona <sup>5</sup>		1,156	10.6	37	6
	Michael Thomas, New Orleans		1,245	12.0	43	5
	Keenan Allen, L.A. Chargers		1,393 1,533	13.7 15.2	51 57	6
2016	Antonio Brown, Pittsburgh <sup>5</sup> Larry Fitzgerald, Arizona <sup>4</sup>		1,023	9.6	32	6
2010	Antonio Brown, Pittsburgh <sup>4</sup>		1,023	12.1	51	12
	Odell Beckham Jr., N.Y. Giants		1,367	13.5	75	10
2015	Antonio Brown, Pittsburgh <sup>3</sup>		1,834	13.5	59	10
_0.0	Julio Jones, Atlanta <sup>2</sup>		1,871	13.8	70	8
	DeAndre Hopkins, Hou. Texans		1,521	13.7	61	11
	Jarvis Landry, Miami		1,157	10.5	50	4
	Larry Fitzgerald, Arizona <sup>3</sup>	109	1,215	11.1	44	9
	Brandon Marshall, N.Y. Jets <sup>6</sup>		1,502	13.8	69	14
	Demaryius Thomas, Denver <sup>2</sup>		1,304	12.4	72	6
2014	Antonio Brown, Pittsburgh <sup>2</sup>		1,698	13.2	63	13
	Demaryius Thomas, Denver		1,619	14.6	86	11
	Julio Jones, Atlanta		1,593	15.3	79	6
	Matt Forté, Chi. Bears Emmanuel Sanders, Denver		808 1,404	7.9 13.9	56 48	4
2013	Pierre Garcon, Washington		1,404	11.9	53	5
2013	Antonio Brown, Pittsburgh		1,499	13.6	56	8
	Andre Johnson, Hou. Texans <sup>5</sup>		1,407	12.9	62	5
	Julian Edelman, New England		1,056	10.1	44	6
	Brandon Marshall, Chi. Bears <sup>5</sup>		1,295	13.0	44	12
2012	Calvin Johnson, Detroit		1,964	16.1	53	5
	Brandon Marshall, Chi. Bears4		1,508	12.8	56	11
	Wes Welker, New England <sup>5</sup>		1,354	11.5	59	6
	Andre Johnson, Hou. Texans4		1,598	14.3	60	4
	Jason Witten, Dal. Cowboys		1,039	9.4	36	3
0044	Reggie Wayne, Indianapolis4		1,355	12.8	33	5
2011	Wes Welker, New England <sup>4</sup>		1,569	12.9	99	9
2010	Roddy White, Atlanta <sup>2</sup>		1,296	13.0	43	8
2010	Roddy White, Atlanta		1,389 1,355	12.1 12.2	46 50	10 6
2009	Reggie Wayne, Indianapolis <sup>3</sup> Wes Welker, New England <sup>3</sup>		1,333	11.0	58	4
2007	Steve Smith, N.Y. Giants		1,220	11.4	51	7
	Andre Johnson, Hou. Texans <sup>3</sup>		1.569	15.5	72	9
	Brandon Marshall, Denver <sup>3</sup>		1,120	11.1	75	10
	Dallas Clark, Indianapolis		1,106	11.1	80	10
	Reggie Wayne, Indianapolis <sup>2</sup>	100	1,264	12.6	65	10
2008	Andre Johnson, Hou. Texans <sup>2</sup>	115	1,575	13.7	65	8
	Wes Welker, New England <sup>2</sup>		1,165	10.5	64	3
	Brandon Marshall, Denver <sup>2</sup>		1,265	12.2	47	6
2007	T.J. Houshmandzadeh, Cincinnati		1,143	10.2	42	12
	Wes Welker, New England		1,175	10.5	42	8
	Reggie Wayne, Indianapolis		1,510	14.5	64	10
	Derrick Mason, Bal. Ravens		1,087	10.6	79	5
	Brandon Marshall, Denver		1,325	13.0	68	7 10
2006	Larry Fitzgerald, Arizona <sup>2</sup> Andre Johnson, Hou. Texans		1,409 1,147	14.1 11.1	48 53	5
2005	Larry Fitzgerald, Arizona		1,147	13.7	47	10
2000	Steve Smith, Carolina		1,563	15.7	80	12
	Anguan Boldin, Arizona <sup>2</sup>		1,402	13.7	54	7
	Torry Holt, St.L. Rams <sup>2</sup>		1,331	13.0	44	9
2004	Tony Gonzalez, Kansas City		1,258	12.3	32	7
2003	Torry Holt, St.L. Rams		1,696	14.5	48	12
2000	Randy Moss, Minnesota <sup>2</sup>	111	1,632	14.7	72	17





LaGanian Tominson, S.D. Chargess	Οl	JTSTANDING PERFORMERS					
Marvin Harrison, Indianapolis	Year					Long	TD
Hines Ward, Piltsburgh.	2002					73	4
Randy Moss, Minnesota	2002						11 12
Eric Mouts, Buffalo						60	7
Terrell Ovens, San Francisco						70	10
Jimmy Smith, Jacksonville' 112 1,373 12.3 33 Marvin Harrison, Indinapolis' 109 1,524 14.0 6 Keyshawn Johnson, Tampa Bay 106 1,266 11.9 44 1709 Marvin Harrison, Indinapolis' 109 1,504 14.0 106 1,266 11.9 44 1709 Marvin Mary Booker, Chi, Bears 100 1,071 10.7 66 100 Marvin Harrison, Indinapolis' 102 1,413 13.9 9 Muhsin Muhammad, Carolina 102 1,183 11.6 33 12.6 14 10.2 11.8 11.6 33 11.6 12.1 11.8 11.8 11.6 12.1 11.8 11.8 11.6 12.1 11.8 11.8 11.6 12.1 11.8 11.8 11.8 11.8 11.8 11.8 11.8						76	13
Marvin Harrison, Indianapolis' 109 1,524 14,0 68 Keyshaw Johnson, Tampa Bay 106 1,266 11.9 11.9 11.9 11.9 11.9 11.9 11.9 11	2001				11.9	65	11
Keyshawn Johnson, Tampa Bay				1,373	12.3	35	8
Troy Brown, New England. 101 1,199 11.9 66 Marty Booker, Chi, Bears 100 1,071 10.7 co. 2000 Marty Booker, Chi, Bears 100 1,071 10.7 co. 2000 Marty Booker, Chi, Bears 100 1,071 10.7 co. 2000 Marvin Harrison, Indianapolis 102 1,183 11.6 Ed. McCaffrey, Deriver 100 1,183 11.6 Ed. McCaffrey, Deriver 100 1,602 16.0 doi: 10.1 1,183 11.6 Ed. McCaffrey, Deriver 100 1,602 16.0 doi: 10.1 1,183 11.6 Ed. McCaffrey, Deriver 100 1,602 16.0 doi: 10.1 1.6 doi: 10		Marvin Harrison, Indianapolis <sup>3</sup>	109	1,524	14.0	68	15
Mariy Booker, Chi. Bears						47	1
Mayor Harrison, Indianapolis'   102				.,		60	5
Muhsin Muhammad, Carolina	2000						8
Ed McCaffrey, Denver   101   1,317   13.0   61   Rod Smith, Denver   100   1,602   16.0   45   Rod Smith, Denver   100   1,602   16.0   45   Rod Smith, Denver   100   1,603   14.1   6.6   Marvin Harrison, Indianapolis   115   16.63   14.5   Marvin Harrison, Indianapolis   115   16.63   14.5   Marvin Harrison, Indianapolis   115   16.63   14.5   Marvin Harrison, Indianapolis   115   16.63   14.5   Marvin Harrison, Indianapolis   115   16.63   14.5   Marvin Harrison, Indianapolis   115   16.63   14.5   Marvin Harrison, Indianapolis   115   16.63   14.5   Marvin Harrison, Indianapolis   115   16.63   14.5   Marvin Harrison, Indianapolis   115   16.63   14.5   Marvin Harrison, Indianapolis   115   16.63   14.5   Marvin Harrison, Indianapolis   11.60   12.93   12.4   Marvin Harrison, Indianapolis   12.4   17.6   Merman Moore, Detroit   100   1,80   118   118   Marvin Harrison, Indianapolis   12.2   1,80   13.7   Merman Moore, Detroit   12.2   1,848   15.1   81   Cris Carler, Minnesota'   12.2   1,371   11.2   60   Marvin Harrison, Indianapolis   11.60   14.88   13.8   Marvin Michael Irvin, Dal. Cowboys   111   1,603   14.4   50   Morth Sert Harrison, Company   11.60   14.88   13.8   Marvin Harrison, Marvin Harrison, Indianapolis   14.4   50   Morth Sert Harrison, Marvin Harrison, Indianapolis   14.4   18.9   Marvin Harrison, Indianapolis   11.60   14.49   14.7   99   Marvin Harrison, Indianapolis   12.2   12.55   10.3   Marvin Harrison, Marvin Harrison, Indianapolis   14.4   18.9   Marvin Harrison, Marvin Harrison, Indianapolis   12.2   12.55   10.3   Marvin Harrison, Marvin Harrison, Indianapolis   12.2   12.5   10.3   Marvin Harrison, Marvin Harrison, Indianapolis   12.2   12.5   10.3   Marvin Harrison, Marvin Harrison, Indianapolis   12.2   12.7   11.4   Marvin Harrison, Marvin Harrison, Indianapolis   12.2   12.7   11.4   Marvin Harrison, Marvin Harrison, Indianapolis   12.2   12.2   Marvin Harrison, Marvin Harrison, Indianapolis   12.2   12.2   Marvin Harrison, Marvin Harrison, Indianapolis   12.2   12.2   Ma	2000						14
Rod Smith, Denver   100   1,602   16.0   1999   Jimmy Smith, Jackson/Wile   116   16.35   14.1   6.6   Marvin Harrison, Indianapolis   115   16.63   14.1   6.6   Marvin Harrison, Indianapolis   115   16.63   14.1   6.6   Marvin Harrison, Indianapolis   115   16.63   14.5   5.7   175							6
Jimmy Smith, Jacksonville.							8
Marvin Harrison, Indianapolis.	1000						6
1997   Tim Brown, Oak Raiders   104   1,408   13.5   15.5   15.5   14.5   14.5   14.5   14.5   15.5   14.5   15.5   14.5   15.	1///					57	12
Herman Moore, Detroit	1997					59	5
Herman Moore, Detroit					12.4	79	8
Carl Pickens, Cincinnali. 100 1,180 11.8   61   915   Herman Moore, Detroit. 123 1,686 13.7   66   65   127   128   138   151   181   151   181   151   181   151   181   151   181   151   181   151   181   151   181   151	1996				11.6	39	8
Herman Moore, Detroit.		Herman Moore, Detroit <sup>2</sup>	106		12.2	50	9
Lerry Rice, San Francisco*   122   1,347   11.2   60				1,180	11.8	61	12
Cris Carter, Minnesota* 122 1,371 11.2 66 Isaac Bruce, St.L. Rams 1119 1,781 15.0 72 Michael Irvin, Dal. Cowboys 1111 1,603 14.4 55 Brett Perriman, Detroit. 108 1,488 13.8 97 Eric Metcalf, Altanta. 104 1,189 11.4 66 Robert Brooks, Green Bay 102 1,497 14.7 99 Larry Centers, Arizona. 1010 962 9.5 32 Larry Centers, Arizona. 1011 962 9.5 32 Jerry Rice, San Francisco* 112 1,499 13.4 66 Jerry Rice, San Francisco* 112 1,499 13.4 66 Jerry Rice, San Francisco* 1112 1,499 13.4 66 Jerry Rice, Malhis, Altanta 111 1,342 12.1 81 Jerry Sterling Sharpe, Green Bay* 1112 1,274 11.4 54 Jerry Rice, San Francisco* 100 1,112 1,499 13.4 66 Jerry Rice, San Francisco* 100 1,112 1,499 13.4 66 Jerry Rice, San Francisco* 100 1,112 1,499 13.4 66 Jerry Rice, San Francisco* 100 1,112 1,274 11.4 54 Jerry Rice, San Francisco 100 1,111 1,546 13.5 76 Jerry Rice, San Francisco 100 1,181 11.8 44 Jerry Rice, San Francisco 100 1,181 11.8 44 Jerry Rice, San Francisco 100 1,150 15.0 64 Charlie Hennigan, Hou. Oilers. 100 1,176 11.8 54 Jerry Rice, San Francisco 100 1,176 11.8 55 Jerry Rice, San Francisco 100 1,176 11.8 55 Jerry Rice, San Francisco 100 1,176 11.8 55 Jerry Rice, San Francisco 100 1,176 11.8 55 Jerry Rice, San Francisco 100 1,176 11.8 55 Jerry Rice, San Francisco 100 1,176 11.8 55 Jerry Rice, San Francisco 100 1,176 11.8 55 Jerry Rice, San Francisco 100 1,176 11.8 55 Jerry Rice, San Francisco 100 1,176 11.8 55 Jerry Rice, San Francisco 100 1,176 11.8 55 Jerry Rice, San Francisco 100 1,176 11.8 55 Jerry Rice, San Francisco 100 1,176 11.8 55 Jerry Rice, San Francisco 100 1,176 11.8 55 Jerry Rice, San Francisco 100 1,176 11.8 55 Jerry Rice, San Francisco 100 1,176 11.8 50 Jerry Rice, San Francisco 100 1,176 11.8 50 Jerry Rice, San Francisco 100 1,176 11.8 50 Jerry Rice, San Francisco 100 1,176 11.8 50 Jerry Rice, San Francisco 100 1,176 11.8 50 Jerry Rice, San Francisco 100 1,176 11.8 50 Jerry Rice, San Francisco 100 1,176 11.8 50 Jerry Rice, San Francisco 100 1,176 11.8 50 Jerry Rice, San Francisco 100 1,176 11.8 50 Jerry Rice, San Francisco	1995					69	14
Isaac Bruce, St.L. Rams						81	15
Michael Irvin, Dal. Cowboys.						60	17
Brett Perriman, Detroit							13
Eric Metcalf, Allanta							10 9
Robert Brooks, Green Bay							8
Larry Centers, Arizona						99	13
1994   Cris Carter, Minnesota   122   1,256   10.3   65     Jerry Rice, San Francisco <sup>2</sup>   112   1,499   13.4   66     Terance Mathis, Atlanta   111   1,342   12.1   81     1993   Sterling Sharpe, Green Bay <sup>2</sup>   1.12   1,274   11.4   54     1992   Sterling Sharpe, Green Bay   108   1,461   13.5   76     1991   Haywood Jeffires, Hou. Oilers   100   1,181   11.8   44     1990   Jerry Rice, San Francisco   100   1,502   15.0   64     1994   Art Monk, Washington   106   1,372   12.9   72     1964   Charlie Hennigan, Hou. Oilers   101   1,546   15.3   55     1961   Lionel Taylor, Denver   100   1,176   11.8   52     1961   Lionel Taylor, Denver   100   1,176   11.8   52     1976   Stering Sharpe and the stering of professional football. NOTE: Numeral in superscript indicates season number player accomplished feat.  1,000 YARDS PASS RECEIVING IN A SEASON     1,000 YARDS PASS R							2
Jerry Rice, San Francisco <sup>2</sup>   112   1,499   13.4   665	1994					65	7
Terance Mathis, Atlanta	. , , .					69	13
1992   Sterling Sharpe, Green Bay   108				1,342	12.1	81	11
Haywood Jeffires, Hou. Oilers	1993	Sterling Sharpe, Green Bay <sup>2</sup>	112	1,274	11.4	54	11
1990   Jerry Rice, San Francisco   100   1,502   15.0   64     1984   Art Monk, Washington   106   1,372   12.9   77.     1964   Charlie Hennigan, Hou. Oilers   101   1,546   15.3   53.     1961   Lionel Taylor, Denver   100   1,176   11.8   52.     1776   1776   178   1776   178   1776     1776   1776   178   1777   1777   178   178     1776   1777   1777   1777   1777   178   178     1777   1777   1777   1777   1777   178   178     1777   1777   1777   1777   178   178     1778   1779   1777   1777   1777   178   178     1779   1777   1777   1777   178   178     1770   1777   1777   178   178     1770   1777   178   178   178     1770   1777   178   178     1770   1777   178   178     1770   179   178   178     1770   179   178   178     1770   179   177   178     1770   178   178   178     1770   178   178   178     1770   178   178   178     1770   178   178   178     1770   178   178   178     1770   178   178   178     1770   178	1992	Sterling Sharpe, Green Bay	108	1,461	13.5	76	13
1984		Haywood Jeffires, Hou. Oilers	100	1,181		44	7
1964   Charlie Hennigan, Hou. Oilers.						64	13
1961   Lionel Taylor, Denver   100   1,176   11.8   52						72	7
*First season of professional football. NOTE: Numeral in superscript indicates season number player accomplished feat.           1,000 YARDS PASS RECEIVING IN A SEASON           Year         Player, Team         Yards         No.         Avg.         Long           2022         Justin Jefferson, Minnesota³.         1,809         128         14.1         64           Tyreek Hill, Miami³         1,710         119         14.4         64           Davante Adams, Las Vegas⁴         1,516         100         15.2         60           A.J. Brown, Philadelphia³         1,496         88         17.0         78           Stefon Diggs, Buffalo⁵         1,429         108         13.2         53           CeeDee Lamb, Dallas³         1,359         107         12.7         35           Jaylen Waddle, Miami³         1,356         75         18.1         84           Travis Kelce, Kansas City³         1,338         110         12.2         52           DeVonta Smith, Philadelphia         1,196         95         12.6         45           Terry McLaurin, Washington³         1,191         77         15.5         52           Amon-Ra St. Brown, Detroit         1,161         106         78         14.9						53	8
1,000 YARDS PASS RECEIVING IN A SEASON   Year   Player, Team   Yards   No.   Avg.   Long   2022   Justin Jefferson, Minnesota <sup>3</sup>   1,809   128   14.1   64   Tyreek Hill, Miami <sup>8</sup>   1,710   119   14.4   64   Davante Adams, Las Vegas <sup>4</sup>   1,516   100   15.2   66   A.J. Brown, Philadelphia <sup>3</sup>   1,496   88   17.0   78   Stefon Diggs, Buffalo <sup>5</sup>   1,429   108   13.2   53   CeeDee Lamb, Dallas <sup>2</sup>   1,359   107   12.7   35   Jaylen Waddle, Miami <sup>2</sup>   1,356   75   18.1   84   Travis Kelce, Kansas City <sup>3</sup>   1,338   110   12.2   52   DeVonta Smith, Philadelphia   1,196   95   12.6   45   Terry McLaurin, Washington <sup>3</sup>   1,191   77   15.5   52   Amon-Ra St. Brown, Detroit   1,161   106   11.0   49   Amari Cooper, Cleveland <sup>6</sup>   1,160   78   14.9   55   Mike Evans, Tampa Bay <sup>3</sup>   1,124   77   14.6   63   Christian Kirk, Jacksonville   1,108   84   13.2   46   46   Terry Woltania, Scattle <sup>2</sup>   1,048   90   11.6   54   47   47   47   47   47   47   47						52	4
Year         Player, Team         Yards         No.         Avg.         Long           2022         Justin Jefferson, Minnesota³         1,809         128         14.1         64           Tyreek Hill, Miami³         1,710         119         14.4         64           Davante Adams, Las Vegas⁴         1,516         100         15.2         66           A.J. Brown, Philadelphia³         1,496         88         17.0         78           Stefon Diggs, Buffalo⁵         1,429         108         13.2         53           CeeDee Lamb, Dallas²         1,359         107         12.7         39           Jaylen Waddle, Miami²         1,356         75         18.1         88           Travis Kelce, Kansas City³         1,338         110         12.2         52           DeVonta Smith, Philadelphia         1,196         95         12.6         45           Terry McLaurin, Washington³         1,196         95         12.6         45           Terry McLaurin, Washington³         1,191         77         15.5         52           Amon-Ra St. Brown, Detroit         1,161         106         11.0         49           Amari Cooper, Cleveland⁵         1,160         78				7 - 3 7			
Tyreek Hill, Miami³         1,710         119         14.4         64           Davanle Adams, Las Vegas⁴         1,516         100         15.2         66           A.J. Brown, Philadelphia³         1,496         88         17.0         78           Stefon Diggs, Buffalo⁵         1,429         108         13.2         55           CeeDee Lamb, Dallas²         1,359         107         12.7         38           Jaylen Waddle, Miami³         1,356         75         18.1         84           Travis Kelce, Kansas City³         1,338         110         12.2         52           DeVonta Smith, Philadelphia         1,196         95         12.6         45           Terry McLaurin, Washington³         1,191         77         15.5         52           Amon-Ra St. Brown, Detroit         1,161         106         11.0         49           Amari Cooper, Cleveland⁵         1,161         106         11.0         49           Mike Evans, Tampa Bay³         1,124         77         14.6         63           Christian Kirk, Jacksonville         1,108         84         13.2         49           *Garrett Wilson, N.Y. Jets.         1,01         80         11.6         54			Yards	No.	Avg.	Long	TD
Davante Adams, Las Vegas*         1,516         100         15.2         60           A.J. Brown, Philadelphia*         1,496         88         17.0         78           Stefon Diggs, Buffalo*         1,496         88         17.0         78           Stefon Diggs, Buffalo*         1,359         107         12.7         35           Jaylen Waddle, Miami*         1,356         75         18.1         84           Travis Kelce, Kansas City*         1,338         110         12.2         52           DeVonta Smith, Philadelphia         1,196         95         12.6         44           Terry McLaurin, Washington*         1,191         77         15.5         52           Amon-Ra St. Brown, Detroit         1,161         106         11.0         49           Amari Cooper, Cleveland*         1,160         78         14.9         55           Mike Evans, Tampa Bay*         1,124         77         14.6         65           Christian Kirk, Jacksonville         1,108         84         13.2         45           "Garrett Wilson, N.Y. Jets         1,103         83         13.3         60           DK Metcalf, Seattle*         1,048         90         11.6         54	2022		1,809	128		64	8
A.J. Brown, Philadelphia <sup>3</sup>		Tyreek Hill, Miami <sup>5</sup>	1,710	119	14.4	64	7
Stefon Diggs, Buffalo <sup>5</sup> .         1,429         108         13.2         53           CeeDee Lamb, Dallas <sup>2</sup> 1,359         107         12.7         35           Jaylen Waddle, Miami <sup>2</sup> 1,356         75         18.1         84           Travis Kelce, Kansas City <sup>2</sup> 1,338         110         12.2         52           DeVonta Smith, Philadelphia         1,196         95         12.6         45           Terry McLaurin, Washington <sup>3</sup> 1,191         77         15.5         52           Amon-Ra St. Brown, Detroit         1,161         106         11.0         49           Amari Cooper, Cleveland <sup>6</sup> 1,160         78         14.9         55           Mike Evans, Tampa Bay <sup>6</sup> 1,124         77         14.6         63           Christian Kirk, Jacksonville         1,108         84         13.2         49           "Garrett Wilson, N.Y. Jets         1,103         83         13.3         60           DK Metcalf, Seattle <sup>2</sup> 1,048         90         11.6         54           Ja'Marr Chase, Cincinnati <sup>2</sup> 1,046         87         12.0         60           "Chris Olave, New Orleans         1,042         72         14.5		Davante Adams, Las Vegas <sup>4</sup>	1,516			60	14
CeeDee Lamb, Dallas²         1,359         107         12.7         35           Jaylen Waddle, Miami²         1,356         75         18.1         84           Travis Kelce, Kansas City²         1,388         110         12.2         52           DeVonta Smith, Philadelphia         1,196         95         12.6         45           Terry McLaurin, Washington³         1,191         77         15.5         52           Amon-Ra St. Brown, Detroit         1,161         106         11.0         49           Amari Cooper, Cleveland³         1,160         78         14.9         55           Mike Evans, Tampa Bay³         1,124         77         14.6         63           Christian Kirk, Jacksonville         1,108         84         13.2         49           "Garrett Wilson, N.Y. Jets         1,108         84         13.2         49           "Garrett Wilson, N.Y. Jets         1,048         90         11.6         54           Ja'Marr Chase, Cincinnati²         1,048         90         11.6         54           Ja'Marr Chase, Cincinnati²         1,046         87         12.0         60           "Chris Olave, New Orleans         1,042         72         14.5         5						78	11
Jaylen Waddle, Miami²       1,356       75       18.1       84         Travis Kelce, Kansas Civ³       1,338       110       12.2       52         DeVonta Smith, Philadelphia       1,196       95       12.6       45         Terry McLaurin, Washington³       1,191       77       15.5       52         Amon-Ra St. Brown, Detroit       1,161       106       11.0       49         Amari Cooper, Cleveland⁵       1,160       78       14.9       55         Mike Evans, Tampa Bay³       1,124       77       14.6       63         Christian Kirk, Jacksonville       1,103       84       13.2       45         "Garrett Wilson, N.Y. Jets       1,103       83       13.3       60         DK Metcalf, Seattle²       1,048       90       11.6       54         Ja'Warr Chase, Cincinnati²       1,046       87       12.0       60         "Chris Olave, New Orleans       1,042       72       14.5       53         Tyler Lockett, Seattle⁴       1,033       84       12.3       44         Tee Higgins, Cincinnati²       1,029       74       13.9       59         Chris Godwin, Tampa Bay³       1,023       104       9.8       44						53	11
Trávis Kelce, Kansas City*         1,338         110         12.2         52           DeVonta Smith, Philadelphia         1,196         95         12.6         45           Terry McLaurin, Washington*         1,191         77         15.5         52           Amon-Ra St. Brown, Detroit         1,161         106         11.0         49           Amari Cooper, Cleveland*         1,160         78         14.9         55           Mike Evans, Tampa Bay*         1,124         77         14.6         63           Christian Kirk, Jacksonville         1,108         84         13.2         49           *Garrett Wilson, N.Y. Jets         1,103         83         13.3         66           DK Metcalf, Seattle²         1,048         90         11.6         54           Ja*Marr Chase, Cincinnati²         1,046         87         12.0         66           *Chris Olave, New Orleans         1,042         72         14.5         53           Tyler Lockett, Seattle⁴         1,033         84         12.3         44           Tee Higgins, Cincinnati²         1,029         74         13.9         59           Chris Godwin, Tampa Bay³         1,029         74         13.9         59 </td <td></td> <td></td> <td></td> <td></td> <td></td> <td>39</td> <td>9</td>						39	9
DeVonta Smith, Philadelphia         1,196         95         12.6         45           Terry McLaurin, Washington³         1,191         77         15.5         52           Amon-Ra St. Brown, Detroit         1,161         106         11.0         49           Amari Cooper, Cleveland⁴         1,160         78         14.9         55           Mike Evans, Tampa Bay³         1,124         77         14.6         63           Christian Kirk, Jacksonville         1,108         84         13.2         49           "Garrett Wilson, N.Y. Jets         1,103         83         13.3         66           DK Metcalf, Seattle²         1,048         90         11.6         54           Ja'Marr Chase, Cincinnati²         1,046         87         12.0         66           "Chris Olave, New Orleans         1,042         72         14.5         53           Tyler Lockett, Seattle⁴         1,033         84         12.3         44           Tee Higgins, Cincinnati²         1,029         74         13.9         55           Chris Godwin, Tampa Bay³         1,029         74         13.9         55           Chris Godwin, Tampa Bay³         1,023         104         9.8         44		Jaylen Waddle, Miami²	1,356				8
Terry McLaurin, Washington <sup>3</sup> 1,191 77 15.5 52 Amon-Ra St. Brown, Detroit 1,161 106 11.0 49 Amari Cooper, Cleveland <sup>6</sup> 1,160 78 14.9 55 Mike Evans, Tampa Bay <sup>6</sup> 1,124 77 14.6 63 Christian Kirk, Jacksonville 1,108 84 13.2 49 "Garrett Wilson, N.Y. Jets. 1,108 83 13.3 60 DK Metcalf, Seattle <sup>2</sup> 1,1048 90 11.6 54 Ja'Marr Chase, Cincinnati <sup>2</sup> 1,046 87 12.0 60 "Chris Olave, New Orleans 1,042 72 14.5 55 Tyler Lockett, Seattle <sup>4</sup> 1,33 84 12.3 40 Tee Higgins, Cincinnati <sup>2</sup> 1,029 74 13.9 55 Chris Godwin, Tampa Bay <sup>3</sup> 1,023 104 9.8 44 Brandon Alyuk, San Francisco 1,015 78 13.0 54 Brandon Alyuk, San Francisco 1,015 78 13.0 54 Justin Jefferson, Minnesota <sup>2</sup> 1,1616 108 15.0 56							12
Amon-Ra St. Brown, Detroit.       1,161       106       11.0       49         Amari Cooper, Clevelandé       1,160       78       14.9       55         Mike Evans, Tampa Bayé       1,108       84       13.2       49         Christian Kirk, Jacksonville       1,108       84       13.2       49         "Garrett Wilson, N.Y. Jets       1,103       83       13.3       60         DK Metcalf, Seattle²       1,048       90       11.6       54         Ja'Marr Chase, Cincinnati²       1,046       87       12.0       60         "Chris Olave, New Orleans       1,046       87       12.0       60         "Chris Clave, Seattle²       1,033       84       12.3       44         Tee Higgins, Cincinnati²       1,029       74       13.9       59         Chris Godwin, Tampa Bay³       1,029       74       13.9       59         Chris Godwin, Tampa Bay³       1,023       104       9.8       44         Brandon Aiyuk, San Francisco       1,015       78       13.0       54         2021       Cooper Kupp, L.A. Rams²       1,947       145       13.4       55         Justin Jefferson, Minnesota²       1,616       108 <t< td=""><td></td><td></td><td></td><td></td><td></td><td>45</td><td>/</td></t<>						45	/
Amari Cooper, Clevelandé       1,160       78       14.9       55         Mike Evans, Tampa Bay³       1,124       77       14.6       63         Christian Kirk, Jacksonville       1,108       84       13.2       49         *Garrett Wilson, N.Y. Jets       1,103       83       13.3       66         DK Metcalf, Seattle²       1,048       90       11.6       54         Ja'Marr Chase, Cincinnati²       1,046       87       12.0       66         *Chris Olave, New Orleans       1,042       72       14.5       53         Tyler Lockett, Seattle⁴       1,033       84       12.3       44         Tee Higgins, Cincinnati²       1,029       74       13.9       59         Chris Godwin, Tampa Bay³       1,023       104       9.8       44         Brandon Alyuk, San Francisco       1,015       78       13.0       54         2021       Cooper Kupp, L.A. Rams²       1,947       145       13.4       59         Justin Jefferson, Minnesota²       1,616       108       15.0       56							5
Mike Evans, Tampa Bay*       1,124       77       14.6       63         Christian Kirk, Jacksonville       1,108       84       13.2       45         'Garrett Wilson, N.Y. Jets       1,103       83       13.3       60         DK Metcalf, Seattle*       1,048       90       11.6       54         Ja'Marr Chase, Cincinnati*       1,046       87       12.0       60         *Chris Olave, New Orleans       1,042       72       14.5       55         Tyler Lockett, Seattle*       1,033       84       12.3       40         Tee Higgins, Cincinnati*       1,029       74       13.9       55         Chris Godwin, Tampa Bay*       1,023       104       9.8       44         Brandon Alyuk, San Francisco       1,015       78       13.0       54         2021       Cooper Kupp, L.A. Rams*       1,947       145       13.4       59         Justin Jefferson, Minnesota*       1,616       108       15.0       56							6
Christian Kirk, Jacksonville         1,108         84         13.2         45           "Garrett Wilson, N.Y. Jets         1,103         83         13.3         60           DK Metcalf, Seattle <sup>2</sup> 1,048         90         11.6         54           Ja'Marr Chase, Cincinnati <sup>2</sup> 1,046         87         12.0         60           *Chris Olave, New Orleans         1,042         72         14.5         53           Tyler Lockett, Seattle <sup>4</sup> 1,033         84         12.3         40           Tee Higgins, Cincinnati <sup>2</sup> 1,029         74         13.9         55           Chris Godwin, Tampa Bay <sup>3</sup> 1,023         104         9.8         44           Brandon Alyuk, San Francisco         1,015         78         13.0         54           2021         Cooper Kupp, L.A. Rams <sup>2</sup> 1,947         145         13.4         59           Justin Jefferson, Minnesota <sup>2</sup> 1,616         108         15.0         56							6
*Garrett Wilson, N.Y. Jets							8
DK Metcalf, Seattle²     1,048     90     11.6     54       Ja'Marr Chase, Cincinnati²     1,046     87     12.0     66       *Chris Olave, New Orleans     1,042     72     14.5     53       Tyler Lockett, Seattle⁴     1,033     84     12.3     44       Tee Higgins, Cincinnati²     1,029     74     13.9     59       Chris Godwin, Tampa Bay³     1,023     104     9.8     44       Brandon Alyuk, San Francisco     1,015     78     13.0     54       2021     Cooper Kupp, L.A. Rams²     1,947     145     13.4     59       Justin Jefferson, Minnesota²     1,616     108     15.0     56						60	4
Ja'Marr Chase, Cincinnati²     1,046     87     12.0     60       *Chris Olave, New Orleans     1,042     72     14.5     52       Tyler Lockett, Seattle⁴     1,033     84     12.3     40       Tee Higgins, Cincinnati⁴     1,029     74     13.9     55       Chris Godwin, Tampa Bay³     1,023     104     9.8     44       Brandon Alyuk, San Francisco     1,015     78     13.0     54       2021     Cooper Kupp, L.A. Rams²     1,947     145     13.4     59       Justin Jefferson, Minnesota²     1,616     108     15.0     56						54	6
*Chris Olave, New Orleans       1,042       72       14.5       53         Tyler Lockett, Seattle <sup>4</sup> 1,033       84       12.3       40         Tee Higgins, Cincinnati <sup>2</sup> 1,029       74       13.9       55         Chris Godwin, Tampa Bay <sup>3</sup> 1,023       104       9.8       44         Brandon Aiyuk, San Francisco       1,015       78       13.0       54         2021       Cooper Kupp, LA. Rams <sup>2</sup> 1,947       145       13.4       55         Justin Jefferson, Minnesota <sup>2</sup> 1,616       108       15.0       56						60	9
Tyler Lockett, Seattle <sup>4</sup>		*Chris Olave, New Orleans	1,042			53	4
Chris Godwin, Tampa Bay³         1,023         104         9.8         44           Brandon Alyuk, San Francisco         1,015         78         13.0         54           2021 Cooper Kupp, L.A. Rams²         1,947         145         13.4         59           Justin Jefferson, Minnesota³         1,616         108         15.0         56						40	9
Brandon Aiyuk, San Francisco         1,015         78         13.0         54           2021 Cooper Kupp, L.A. Rams²         1,947         145         13.4         59           Justin Jefferson, Minnesota²         1,616         108         15.0         56						59	7
2021 Cooper Kupp, L.A. Rams²						44	3
Justin Jefferson, Minnesota <sup>2</sup>						54	8
	2021					59	16
Davante Adams, Green Bay <sup>3</sup>						56	10
						59	11
						82 83	13 6





		OUTST	ANDING	G PERF	ORME	RS
Year	Player, Team	Yards	No.	Avg.	Long	TD
Itai	Mark Andrews, Bal. Ravens		107	12.7	43	9
	Tyreek Hill, Kansas City <sup>4</sup>		111	11.2	75	9
	Stefon Diggs, Buffalo4		103	11.9	61	10
	Tyler Lockett, Seattle <sup>3</sup>		73	16.1	69	8
	Diontae Johnson, Pittsburgh		107	10.9	50	8
	D.J. Moore, Carolina <sup>3</sup>		93	12.4	64	4
	Mike Williams, L.A. Chargers <sup>2</sup> Keenan Allen, L.A. Chargers <sup>5</sup>		76 106	15.1 10.7	72 42	6
	Travis Kelce, Kansas City <sup>6</sup>		92	12.2	69	9
	Chris Godwin, Tampa Bay <sup>2</sup>		98	11.3	44	5
	CeeDee Lamb, Dal. Cowboys		79	13.9	49	6
	Tee Higgins, Cincinnati		74	14.7	54	6
	Michael Pittman, Indianapolis		88	12.3	57	6
	Darnell Mooney, Chi. Bears		81	13.0	64	4
	Terry McLaurin, Washington <sup>2</sup> Hunter Renfrow, Las Vegas		77 103	13.7 10.1	46 54	5 9
	Brandin Cooks, Hou. Texans <sup>6</sup>		90	11.5	54 52	6
	Mike Evans, Tampa Bay <sup>8</sup>		74	14.0	46	14
	*Kyle Pitts, Atlanta		68	15.1	61	1
	*Jaylen Waddle, Miami		104	9.8	57	6
	Marquise Brown, Bal. Ravens		91	11.1	49	6
2020	Stefon Diggs, Buffalo <sup>3</sup>		127	12.1	55	8
	Travis Kelce, Kansas City <sup>5</sup>		105	13.5	45	11
	DeAndre Hopkins, Arizona <sup>6</sup>		115	12.2	60	6
	*Justin Jefferson, Minnesota Davante Adams, Green Bay <sup>2</sup>		88 115	15.9 11.9	71 56	7 18
	Calvin Ridley, Atlanta		90	15.3	63	9
	DK Metcalf, Seattle		83	15.7	62	10
	Tyreek Hill, Kansas City <sup>3</sup>		87	14.7	75	15
	Allen Robinson, Chi. Bears <sup>3</sup>		102	12.3	42	6
	Darren Waller, Las Vegas <sup>2</sup>		107	11.2	38	9
	D.J. Moore, Carolina <sup>2</sup>		66	18.1	74	4
	Brandin Cooks, Hou. Texans <sup>5</sup>		81	14.2	57	6
	Terry McLaurin, Washington Amari Cooper, Dal. Cowboys <sup>5</sup>		87 92	12.9 12.1	68 69	4 5
	Robby Anderson, Carolina		95	11.5	75	3
	A.J. Brown, Tennessee <sup>2</sup>		70	15.4	73	11
	Tyler Lockett, Seattle <sup>2</sup>		100	10.5	47	10
	Mike Evans, Tampa Bay <sup>7</sup>		70	14.4	50	13
2019	Michael Thomas, New Orleans <sup>4</sup>		149	11.6	49	9
	Julio Jones, Atlanta <sup>7</sup>		99	14.1	54	6
	Chris Godwin, Tampa Bay		86 97	15.5	71	9
	Travis Kelce, Kansas City <sup>4</sup> DeVante Parker, Miami		72	12.7 16.7	47 51	5 9
	Keenan Allen, L.A. Chargers <sup>4</sup>		104	11.5	45	6
	Kenny Golladay, Detroit <sup>2</sup>		65	18.3	75	11
	Amari Cooper, Dal. Cowboys4		79	15.1	53	8
	D.J. Moore, Carolina		87	13.5	52	4
	Jarvis Landry, Cle. Browns <sup>3</sup>		83	14.1	65	6
	DeAndre Hopkins, Hou. Texans <sup>5</sup>		104	11.2	43	7
	Cooper Kupp, L.A. Rams		94 67	12.4 17.3	66 67	10 8
	Mike Evans, Tampa Bay <sup>6</sup> Allen Robinson, Chi. Bears <sup>2</sup>		98	11.7	49	7
	Darren Waller, Oak, Raiders		90	12.7	75	3
	Robert Woods, L.A. Rams <sup>2</sup>	1.134	90	12.6	48	2
	Stefon Diggs, Minnesota <sup>2</sup>		63	17.9	66	6
	Julian Edelman, New England <sup>3</sup>		100	11.2	44	6
	Courtland Sutton, Denver		72	15.4	70	6
	Michael Gallup, Dal. Cowboys		66	16.8	62	6
	John Brown, Buffalo <sup>2</sup> Tyler Lockett, Seattle		72 82	14.7 12.9	53 44	6 8
	George Kittle, San Francisco <sup>2</sup>		82 85	12.9	61	5
	*A.J. Brown, Tennessee		52	20.2	91	8
	Tyler Boyd, Cincinnati <sup>2</sup>	1.046	90	11.6	47	5
	Odell Beckham Jr., Cle. Browns <sup>5</sup>		74	14.0	89	4
	DJ Chark, Jacksonville		73	13.8	69	8
	Christian McCaffrey, Carolina		116	8.7	28	4
2012	Mike Williams, L.A. Chargers		49	20.4	56	2
2018	Julio Jones, Atlanta <sup>6</sup>		113	14.8	58	8
	DeAndre Hopkins, Hou. Texans <sup>4</sup> Mike Evans, Tampa Bay <sup>5</sup>		115 86	13.7 17.7	49 72	11 8
	wiike ∟valis, tallipa bay	I,JZ4	OU	17.7	12	Ø
	Tyreek Hill, Kansas City <sup>2</sup>	1 479	87	17.0	75	12





ear	Player, Team	Yards	No.	Avg.	Long	Т
	Michael Thomas, New Orleans <sup>3</sup>		125	11.2	72	
	Davante Adams, Green Bay		111	12.5	57	
	George Kittle, San Francisco		88	15.6	85	
	Adam Thielen, Minnesota <sup>2</sup>		113	12.2	68	
	Travis Kelce, Kansas City <sup>3</sup>		103 104	13.0	43	
	Antonio Brown, PIttsburgh <sup>7</sup> T.Y. Hilton, Indianapolis <sup>5</sup>		76	12.5 16.7	78 68	
	Robert Woods, L.A. Rams		86	14.2	39	
	Brandin Cooks, L.A. Rams <sup>4</sup>		80	15.1	57	
	Keenan Allen, L.A. Chargers <sup>3</sup>		97	12.3	54	
	Zach Ertz, Philadelphia		116	10.0	34	
	Kenny Golladay, Detroit	1,063	70	15.2	60	
	Odell Beckham Jr., N.Y. Giants <sup>4</sup>		77	13.7	51	
	Tyler Boyd, Cincinnati		76	13.5	49	
	Stefon Diggs, Minnesota		102	10.0	75	
117	Amari Cooper, Oak. Raiders-Dal. Cowboys <sup>3</sup>		75 101	13.4	90	
)17	Antonio Brown, Pittsburgh <sup>6</sup>		101	15.2	57	
	Julio Jones, Atlanta <sup>5</sup> Keenan Allen, L.A. Chargers <sup>2</sup>		88 102	16.4 13.7	53 51	
	DeAndre Hopkins, Hou. Texans <sup>3</sup>		96	14.4	72	
	Adam Thielen, Minnesota		91	14.0	65	
	Michael Thomas, New Orleans <sup>2</sup>		104	12.0	43	
	Tyreek Hill, Kansas City		75	15.8	79	
	Larry Fitzgerald, Arizona <sup>9</sup>		109	10.6	37	
	Marvin Jones, Detroit	1,101	61	18.0	58	
	Rob Gronkowski, New England4	1,084	69	15.7	53	
	Brandin Cooks, New England <sup>3</sup>		65	16.6	64	
	A.J. Green, Cincinnati <sup>6</sup>		75	14.4	77	
	Travis Kelce, Kansas City <sup>2</sup>		83	12.5	44	
	Golden Tate, Detroit <sup>3</sup>		92	10.9	71	
0017	Mike Evans, Tampa Bay4		71 91	14.1	42	
)16	T.Y. Hilton, Indianapolis <sup>4</sup>		83	15.9 17.0	63 75	
	Odell Beckham Jr., N.Y. Giants <sup>3</sup>		101	13.5	75 75	
	Mike Evans, Tampa Bay <sup>3</sup>		96	13.8	45	
	Antonio Brown, Pittsburgh <sup>5</sup>		106	12.1	51	
	Jordy Nelson, Green Bay4		97	13.0	60	
	Brandin Cooks, New Orleans <sup>2</sup>		78	15.0	98	
	Amari Cooper, Oak. Raiders <sup>2</sup>	1,153	83	13.9	64	
	*Michael Thomas, New Orleans		92	12.4	46	
	Jarvis Landry, Miami <sup>2</sup>		94	12.1	71	
	Doug Baldwin, Seattle <sup>2</sup>		94	12.0	59	
	Travis Kelce, Kansas City		85	13.2	80	
	Julian Edelman, New England <sup>2</sup>		98	11.3	77	
	Demaryius Thomas, Denver <sup>5</sup>		90	12.0	55	
	Golden Tate, Detroit <sup>2</sup>		91 80	11.8 13.4	67 78	
	Greg Olsen, Carolina <sup>3</sup> Tyrell Williams, S.D. Chargers		69	15.4	76 51	
	Pierre Garcon, Washington <sup>2</sup>		79	13.2	70	
	Emmanuel Sanders, Denver <sup>3</sup>		79	13.1	64	
	Larry Fitzgerald, Arizona <sup>8</sup>		107	9.6	32	
	Mike Wallace, Bal. Ravens <sup>3</sup>		72	14.1	95	
	Terrelle Pryor, Cle. Browns	1,007	77	13.1	54	
	DeSean Jackson, Washington <sup>5</sup>		56	17.9	80	
	Michael Crabtree, Oak. Raiders <sup>2</sup>		89	11.3	56	
	Kenny Britt, L.A. Rams		68	14.7	66	
)15	Julio Jones, Atlanta <sup>3</sup>		136	13.8	70	
	Antonio Brown, Pittsburgh <sup>4</sup>		136	13.5	59	
	DeAndre Hopkins, Hou. Texans <sup>2</sup>		111	13.7	61	
	Brandon Marshall, N.Y. Jets <sup>8</sup>		109	13.8	69	
	Odell Beckham Jr., N.Y. Giants <sup>2</sup>		96 80	15.1 17.5	87 90	
	Demaryius Thomas, Denver		105	17.5	70 72	
	A.J. Green, Cincinnati <sup>5</sup>		86	15.1	80	
	Larry Fitzgerald, Arizona <sup>7</sup>		109	11.1	44	
	Calvin Johnson, Detroit <sup>7</sup>		88	13.8	57	
	Mike Evans, Tampa Bay <sup>2</sup>		74	16.3	68	
	Rob Gronkowski, New England <sup>3</sup>		72	16.3	76	
	Jarvis Landry, Miami		110	10.5	50	
	Brandin Cooks, New Orleans		84	13.5	71	
	Emmanuel Sanders, Denver <sup>2</sup>		76	14.9	75	
	T.Y. Hilton, Indianapolis <sup>3</sup>	1 124	69	16.3	87	





		OUTST	ANDING	G PERI	ORME	RS
Year	Player, Team	Yards	No.	Avg.	Long	TD
roui	Greg Olsen, Carolina <sup>2</sup>		77	14.3	52	7
	Jeremy Maclin, Kansas City <sup>2</sup>		87	12.5	61	8
	Delanie Walker, Tennessee		94	11.6	61	6
	*Amari Cooper, Oak. Raiders	1,070	72	14.9	68	6
	Doug Baldwin, Seattle		78	13.7	80	14
	Sammy Watkins, Buffalo		60	17.5	63	9
	Gary Barnidge, Cle. Browns		79	13.2	40	9
	Allen Hurns, Jacksonville		64	16.1	80	10
	Eric Decker, N.Y. Jets <sup>3</sup>		80	12.8	35	12
2014	John Brown, Arizona		65 120	15.4	68	7
2014	Antonio Brown, Pittsburgh <sup>3</sup> Demaryius Thomas, Denver <sup>3</sup>		129 111	13.2 14.6	63 86	13 11
	Julio Jones, Atlanta <sup>2</sup>		104	15.3	79	6
	Jordy Nelson, Green Bay <sup>3</sup>		98	15.5	80	13
	Emmanuel Sanders, Denver		101	13.9	48	9
	T.Y. Hilton, Indianapolis <sup>2</sup>		82	16.4	73	7
	Golden Tate, Detroit		99	13.4	73	4
	Dez Bryant, Dal. Cowboys <sup>3</sup>		88	15.0	68	16
	Jeremy Maclin, Philadelphia		85	15.5	72	10
	*Odell Beckham Jr., N.Y. Giants		91	14.3	80	12
	Randall Cobb, Green Bay		91	14.1	70	12
	DeAndre Hopkins, Hou. Texans		76	15.9	76	6
	DeSean Jackson, Washington <sup>4</sup>	1,169	56	20.9	81	6
	Alshon Jeffery, Chi. Bears <sup>2</sup>	1,133	85	13.3	74	10
	Rob Gronkowski, New England <sup>2</sup>		82	13.7	46	12
	Calvin Johnson, Detroit <sup>6</sup>		71	15.2	67	8
	Steve Smith, Bal. Ravens <sup>8</sup>		79	13.5	80	6
	Anquan Boldin, San Francisco <sup>7</sup>		83	12.8	76	.5
	*Mike Evans, Tampa Bay		68	15.5	56	12
	A.J. Green, Cincinnati <sup>4</sup>		69	15.1	81	6
	*Kelvin Benjamin, Carolina		73	13.8	51	9
	Greg Olsen, Carolina		84 70	12.0 14.3	38 50	6 2
2013	Vincent Jackson, Tampa Bay <sup>6</sup>		87	18.9	95	9
2013	Antonio Brown, Pittsburgh <sup>2</sup>		110	13.6	56	8
	Calvin Johnson, Detroit⁵		84	17.8	87	12
	Demaryius Thomas, Denver <sup>2</sup>		92	15.5	78	14
	A.J. Green, Cincinnati <sup>3</sup>		98	14.6	82	11
	Alshon Jeffery, Chi. Bears		89	16.0	80	7
	Andre Johnson, Hou. Texans <sup>7</sup>		109	12.9	62	5
	Pierre Garcon, Washington		113	11.9	53	5
	DeSean Jackson, Philadelphia <sup>3</sup>		82	16.2	61	9
	Jordy Nelson, Green Bay <sup>2</sup>	1,314	85	15.5	76	8
	Brandon Marshall, Chi. Bears <sup>7</sup>		100	13.0	44	12
	Eric Decker, Denver <sup>2</sup>		87	14.8	61	11
	Dez Bryant, Dal. Cowboys <sup>2</sup>		93	13.3	79	13
	Vincent Jackson, Tampa Bay <sup>5</sup>	1,224	78	15.7	60	7
	Jimmy Graham, New Orleans <sup>2</sup>		86	14.1	56	16
	Anquan Boldin, San Francisco <sup>6</sup>		85 65	13.9 17.4	63 74	7 4
	Torrey Smith, Bal. Ravens T.Y. Hilton, Indianapolis		82	17.4	73	5
	Kendall Wright, Tennessee		94	11.5	45	2
	Harry Douglas, Atlanta		85	12.6	80	2
	Julian Edelman, New England		105	10.1	44	6
	*Keenan Allen, S.D. Chargers	1 046	71	14.7	43	8
	Michael Floyd, Arizona		65	16.0	91	5
	Brian Hartline, Miami <sup>2</sup>		76	13.4	50	4
2012	Calvin Johnson, Detroit <sup>4</sup>		122	16.1	53	5
	Andre Johnson, Hou. Texans <sup>6</sup>		112	14.3	60	4
	Brandon Marshall, Chi. Bears <sup>6</sup>	1,508	118	12.8	56	11
	Demaryius Thomas, Denver	1,434	94	15.3	71	10
	Vincent Jackson, Tampa Bay4		72	19.2	95	8
	Dez Bryant, Dal. Cowboys		92	15.0	85	12
	Reggie Wayne, Indianapolis <sup>8</sup>		106	12.8	33	5
	Wes Welker, New England <sup>5</sup>		118	11.5	59	6
	Roddy White, Atlanta6		92	14.7	59	7
	A.J. Green, Cincinnati <sup>2</sup>		97	13.9	73	11
	Julio Jones, Atlanta		79	15.2	80	10
	Steve Smith, Carolina <sup>7</sup>		73	16.1	66	4
	Marques Colston, New Orleans <sup>6</sup>		83 95	13.9	60	10 9
	Michael Crabtree, San Francisco Victor Cruz, N.Y. Giants <sup>2</sup>		85 86	13.0 12.7	49 80	10





ear	Player, Team	Yards	No.	Avg.	Long	TD
	Brian Hartline, Miami	1,083	74	14.6	80	1
	Eric Decker, Denver	1,064	85	12.5	55	13
	Steve Johnson, Buffalo <sup>3</sup>		79	13.2	63	6
	Lance Moore, New Orleans		65	16.0	51	6
011	Jason Witten, Dal. Cowboys <sup>4</sup>		110	9.4	36	3
2011	Calvin Johnson, Detroit <sup>3</sup>		96	17.5	73	16
	Wes Welker, New England <sup>4</sup>		122	12.9	99 99	(
	Victor Cruz, N.Y. Giants Larry Fitzgerald, Arizona <sup>6</sup>		82 80	18.7 17.6	73	?
	Steve Smith, Carolina <sup>6</sup>		79	17.6	77	-
	Rob Gronkowski, New England		90	14.7	52	1
	Jimmy Graham, New Orleans		99	13.2	59	1
	Roddy White, Atlanta <sup>5</sup>		100	13.0	43	
	Jordy Nelson, Green Bay		68	18.6	93	1.
	Brandon Marshall, Miamis	1,214	81	15.0	65	
	Mike Wallace, Pittsburgh <sup>2</sup>	1,193	72	16.6	95	
	Hakeem Nicks, N.Y. Giants <sup>2</sup>	1,192	76	15.7	68	
	Dwayne Bowe, Kansas City <sup>3</sup>		81	14.3	52	
	Marques Colston, New Orleans <sup>5</sup>	1,143	80	14.3	50	
	Antonio Brown, Pittsburgh		69	16.1	79	
	Vincent Jackson, S.D. Chargers <sup>3</sup>		60	18.4	58	
	*A.J. Green, Cincinnati		65	16.3	58	
	Nate Washington, Tennessee		74	13.8	57	
	Steve Johnson, Buffalo <sup>2</sup>		76	13.2	55	
010	Brandon Lloyd, Denver		77	18.8	71	1
	Roddy White, Atlanta <sup>4</sup>		115	12.1	46	1
	Reggie Wayne, Indianapolis <sup>7</sup>		111	12.2	50	1
	Greg Jennings, Green Bay <sup>3</sup>		76	16.6	86	1
	Mike Wallace, Pittsburgh Andre Johnson, Hou. Texans <sup>5</sup>		60 86	20.9 14.1	56 60	1
	Dwayne Bowe, Kansas City <sup>2</sup>		72	16.1	75	1
	Larry Fitzgerald, Arizona <sup>5</sup>		90	12.6	41	
	Calvin Johnson, Detroit <sup>2</sup>		70 77	14.6	87	1
	Santana Moss, Washington <sup>4</sup>		93	12.0	56	
	Steve Johnson, Buffalo		82	13.1	45	1
	DeSean Jackson, Philadelphia <sup>2</sup>		47	22.5	91	
	Hakeem Nicks, N.Y. Giants		79	13.3	46	1
	Miles Austin, Dal. Cowboys <sup>2</sup>		69	15.1	69	
	Margues Colston, New Orleans4		84	12.2	43	
	Brandon Marshall, Miami <sup>4</sup>	1,014	86	11.8	46	
	Jason Witten, Dal. Cowboys <sup>3</sup>	1,002	94	10.7	33	
09	Andre Johnson, Hou. Texans <sup>4</sup>	1,569	101	15.5	72	
	Wes Welker, New England <sup>3</sup>	1,348	123	11.0	58	
	Miles Austin, Dal. Cowboys	1,320	81	16.3	60	1
	Sidney Rice, Minnesota		83	15.8	63	
	Randy Moss, New England <sup>10</sup>		83	15.2	71	1
	Reggie Wayne, Indianapolis6		100	12.6	65	1
	Santonio Holmes, Pittsburgh		79	15.8	57	
	Steve Smith, N.Y. Giants		107	11.4	51	
	Vincent Jackson, S.D. Chargers <sup>2</sup>		68	17.2	55	
	Hines Ward, Pittsburgh <sup>6</sup>		95	12.3	54	
	Antonio Gates, S.D. Chargers <sup>2</sup>		79	14.6	56	
	DeSean Jackson, Philadelphia		62	18.6	71	
	Roddy White, Atlanta <sup>3</sup>		85	13.6	90	1
	Brandon Marshall, Denver <sup>3</sup>		101	11.1	75	1
	Greg Jennings, Green Bay <sup>2</sup>		68	16.4	83	1
	Dallas Clark, Indianapolis		100 97	11.1	80	1
	Larry Fitzgerald, Arizona <sup>4</sup> Marques Colston, New Orleans <sup>3</sup>		70	11.3	34	1
	Donald Driver, Green Bay <sup>7</sup>		70 70	15.3 15.2	68 71	
	Chad Johnson, Cincinnati <sup>7</sup>		70 72	14.5	50	
	Jason Witten, Dal. Cowboys <sup>2</sup>		94	11.0	69	
	Derrick Mason, Bal. Ravens <sup>e</sup>		73	14.1	72	
	Anquan Boldin, Arizona <sup>5</sup>		73 84	12.2	72 44	
800	Andre Johnson, Hou. Texans <sup>3</sup>		115	13.7	65	
500	Larry Fitzgerald, Arizona <sup>3</sup>		96	14.9	78	1
	Steve Smith, Carolina <sup>5</sup>		70 78	18.2	65	
	Roddy White, Atlanta <sup>2</sup>		88	15.7	70	
	Calvin Johnson, Detroit		78	17.1	96	1
	Greg Jennings, Green Bay		80	16.1	63	
	Brandon Marshall, Denver <sup>2</sup>		104	12.2	47	
	Dranaon Marshall, Donvol	1,203	83	15.0	71	





Year		OUTST		<b>J</b> . L.\.		
rear	Dlavor Toom	Vardo	No	Δια	Long	
	Player, Team Wes Welker, New England <sup>2</sup>	Yards	No. 111	<b>Avg</b> . 10.5	Long 64	TD 3
	Reggie Wayne, Indianapolis <sup>5</sup>		82	14.0	65	6
	Vincent Jackson, S.D. Chargers		59	18.6	60	7
	Tony Gonzalez, Kansas City <sup>4</sup>		96	11.0	35	10
	Terrell Owens, Dal. Cowboys <sup>9</sup>	1,052	69	15.2	75	10
	Santana Moss, Washington <sup>3</sup>		79	13.2	67	6
	Hines Ward, Pittsburgh <sup>5</sup>		81	12.9	49	7
	Anquan Boldin, Arizona <sup>4</sup>		89	11.7	79	11
	Derrick Mason, Bal. Ravens <sup>7</sup>		80	13.0	54	5
	Dwayne Bowe, Kansas City		86	11.9	36	7
	Lee Evans, Buffalo <sup>2</sup>		63 74	16.1 13.7	87 71	3
	Randy Moss, New England <sup>9</sup>		69	14.6	76	11
	Steve Breaston, Arizona		77	13.1	58	3
2007	Reggie Wayne, Indianapolis <sup>4</sup>		104	14.5	64	10
	Randy Moss, New England <sup>8</sup>		98	15.2	65	23
	Chad Johnson, Cincinnati <sup>6</sup>		93	15.5	70	8
	Larry Fitzgerald, Arizona <sup>2</sup>	1,409	100	14.1	48	10
	Terrell Owens, Dal. Cowboys8	1,355	81	16.7	52	15
	Brandon Marshall, Denver		102	13.0	68	7
	Braylon Edwards, Cle. Browns		80	16.1	78	16
	Roddy White, Atlanta		83	14.5	69	6
	Marques Colston, New Orleans <sup>2</sup>		98	12.3	45	11
	Torry Holt, St.L. Rams <sup>8</sup>		93	12.8	40	7
	Wes Welker, New England		112 99	10.5	42	8
	Tony Gonzalez, Kansas City <sup>3</sup>		99 94	11.8 12.2	31 49	5 6
	Jason Witten, Dal. Cowboys		96	11.9	53	7
	T.J. Houshmandzadeh, Cincinnati <sup>2</sup>		112	10.2	42	12
	Jerricho Cotchery, N.Y. Jets		82	13.8	50	2
	Kevin Curtis, Philadelphia		77	14.4	75	6
	Kellen Winslow, Cle. Browns		82	13.5	49	5
	Derrick Mason, Bal. Ravens <sup>6</sup>	1,087	103	10.6	79	5
	Donald Driver, Green Bay <sup>5</sup>	1,048	82	12.8	47	2
	Plaxico Burress, N.Y. Giants <sup>4</sup>		70	14.6	60	12
	Joey Galloway, Tampa Bay <sup>6</sup>		57	17.8	69	6
	Steve Smith, Carolina4		87	11.5	74	7
2006	Chad Johnson, Cincinnati <sup>5</sup>		87	15.7	74	7
	Marvin Harrison, Indianapolis <sup>8</sup>		95	14.4	68	12
	Reggie Wayne, Indianapolis <sup>3</sup>		86	15.2	51	9
	Roy Williams, Detroit Donald Driver, Green Bay <sup>4</sup>		82 92	16.0 14.1	60 82	7 8
	Lee Evans, Buffalo		82	15.8	83	8
	Anguan Boldin, Arizona <sup>3</sup>		83	14.5	64	4
	Torry Holt, St.L. Rams <sup>7</sup>		93	12.8	67	10
	Terrell Owens, Dal. Cowboys <sup>7</sup>		85	13.9	56	13
	Steve Smith, Carolina <sup>3</sup>		83	14.1	72	8
	Andre Johnson, Hou. Texans <sup>2</sup>		103	11.1	53	5
	Isaac Bruce, St.L. Rams <sup>8</sup>	1,098	74	14.8	45	3
	Laveranues Coles, N.Y. Jets <sup>2</sup>	1,098	91	12.1	58	6
	Mike Furrey, Detroit		98	11.1	31	6
	Javon Walker, Denver <sup>2</sup>		69	15.7	83	8
	T.J. Houshmandzadeh, Cincinnati		90	12.0	40	9
	Joey Galloway, Tampa Bays		62	17.1	64	7
	Terry Glenn, Dal. Cowboys4		70	15.0	54	6
2005	*Marques Colston, New Orleans		70	14.8	86	12
2005	Steve Smith, Carolina <sup>2</sup> Santana Moss, Washington <sup>2</sup>		103 84	15.2 17.7	80 78	12 9
	Chad Johnson, Cincinnati <sup>4</sup>		97	14.8	70 70	9
	Larry Fitzgerald, Arizona		103	13.7	47	10
	Anguan Boldin, Arizona <sup>2</sup>		102	13.7	54	7
	Torry Holt, St.L. Rams <sup>6</sup>		102	13.0	44	9
	Joey Galloway, Tampa Bay4		83	15.5	80	10
	Donald Driver, Green Bay <sup>3</sup>		86	14.2	59	5
	Plaxico Burress, N.Y. Giants <sup>3</sup>		76	16.0	78	7
	Marvin Harrison, Indianapolis <sup>7</sup>		82	14.0	80	12
	Terry Glenn, Dal. Cowboys <sup>3</sup>	1,136	62	18.3	71	7
	Chris Chambers, Miami	1,118	82	13.6	77	11
				400	70	
	Rod Smith, Denver <sup>®</sup>		85	13.0	72	
		1,102	85 68 89	13.0 16.2 12.4	72 55 38	6 5 10





ear	Player, Team	Yards	No.	Avg.	Long	Т
	Reggie Wayne, Indianapolis <sup>2</sup>	1,055	83	12.7	66	
	Jimmy Smith, Jacksonville <sup>9</sup>		70	14.6	45	
	Antonio Bryant, Cle. Browns		69	14.6	54	
	Randy Moss, Oak. Raiders <sup>7</sup>		60	16.8	79	
004	Muhsin Muhammad, Carolina <sup>3</sup>		93	15.1	51	
	Joe Horn, New Orleans <sup>4</sup>		94	14.9	57	
	Javon Walker, Green Bay		89 94	15.5	79 75	
	Torry Holt, St.L. Rams <sup>5</sup>		94 89	14.6 14.5	56	
	Chad Johnson, Cincinnati <sup>3</sup>		95	13.4	53	
	Tony Gonzalez, Kansas City <sup>2</sup>		102	12.3	32	
	Drew Bennett, Tennessee		80	15.6	48	
	Reggie Wayne, Indianapolis		77	15.7	71	
	Donald Driver, Green Bay <sup>2</sup>		84	14.4	50	
	Terrell Owens, Philadelphia6		77	15.6	59	
	Darrell Jackson, Seattle <sup>3</sup>	1,199	87	13.8	56	
	*Michael Clayton, Tampa Bay	1,193	80	14.9	75	
	Jimmy Smith, Jacksonville8	1,172	74	15.8	65	
	Derrick Mason, Tennessee <sup>4</sup>		96	12.2	37	
	Rod Smith, Denver <sup>7</sup>		79	14.5	85	
	Andre Johnson, Hou. Texans		79	14.5	54	
	Marvin Harrison, Indianapolis <sup>6</sup>		86	12.9	59	
	Eddie Kennison, Kansas City		62	17.5	70	
	Ashley Lelie, Denver		54	20.1	58	
	Brandon Stokley, Indianapolis		68	15.8	69	
	Eric Moulds, Buffalo <sup>4</sup> Nate Burleson, Minnesota		88 68	11.9 14.8	49 68	
	Hines Ward, Pittsburgh <sup>4</sup>		80	12.6	58	
003	Torry Holt, St.L. Rams <sup>4</sup>		117	14.5	48	
103	Randy Moss, Minnesota <sup>6</sup>		111	14.7	72	
	*Anguan Boldin, Arizona		101	13.6	71	
	Chad Johnson, Cincinnati <sup>2</sup>		90	15.1	82	
	Derrick Mason, Tennessee <sup>3</sup>		95	13.7	50	
	Marvin Harrison, Indianapolis <sup>5</sup>		94	13.5	79	
	Laveranues Coles, Washington <sup>2</sup>		82	14.7	64	
	Keenan McCardell, Tampa Bay <sup>5</sup>	1,174	84	14.0	76	
	Hines Ward, Pittsburgh <sup>3</sup>	1,163	95	12.2	50	
	Darrell Jackson, Seattle <sup>2</sup>		68	16.7	80	
	Steve Smith, Carolina		88	12.6	67	
	Santana Moss, N.Y. Jets		74	14.9	65	
	Terrell Owens, San Francisco <sup>5</sup>		80	13.8	75	
100	Amani Toomer, N.Y. Giants <sup>5</sup>		63	16.8	77	
002	Marvin Harrison, Indianapolis <sup>4</sup>		143	12.0	69	
	Randy Moss, Minnesota <sup>5</sup>	1,347	106 82	12.7	60 82	
	Amani Toomer, N.Y. Giants <sup>4</sup> Hines Ward, Pittsburgh <sup>2</sup>		82 112	16.4 11.9	82 72	
	Plaxico Burress, Pittsburgh <sup>2</sup>		78	17.0	62	
	Joe Horn, New Orleans <sup>3</sup>		88	14.9	63	
	Torry Holt, St.L. Rams <sup>3</sup>		91	14.3	58	
	Terrell Owens, San Francisco <sup>4</sup>		100	13.0	76	
	Eric Moulds, Buffalo <sup>3</sup>		100	12.9	70	
	Laveranues Coles, N.Y. Jets		89	14.2	43	
	Peerless Price, Buffalo	1,252	94	13.3	73	
	Koren Robinson, Seattle		78	15.9	83	
	Jerry Rice, Oak. Raiders <sup>14</sup>		92	13.2	75	
	Marty Booker, Chi. Bears <sup>2</sup>	1,189	97	12.3	54	
	Chad Johnson, Cincinnati		69	16.9	72	
	Keyshawn Johnson, Tampa Bay4		76	14.3	76	
	Isaac Bruce, St.L. Rams <sup>6</sup>		79	13.6	34	
	Donald Driver, Green Bay		70	15.2	85	
	Jimmy Smith, Jacksonville <sup>7</sup>		80	12.8	47	
	Rod Smith, Denver		89	11.5	46	
	Derrick Mason, Tennessee <sup>2</sup>		79 71	12.8	40	
)   1	Rod Gardner, Washington		71 00	14.2	43 61	
001	David Boston, Arizona <sup>2</sup>		98 100	16.3	61	
	Marvin Harrison, Indianapolis <sup>3</sup> Terrell Owens, San Francisco <sup>3</sup>		109 93	14.0 15.2	68 60	
	Jimmy Smith, Jacksonville <sup>6</sup>		112	12.3	35	
	Torry Holt, St.L. Rams <sup>2</sup>		81	16.8	51	
	Rod Smith, Denver <sup>5</sup>		113	11.9	65	
	Keyshawn Johnson, Tampa Bay <sup>3</sup>		106	11.9	65 47	
	Joe Horn, New Orleans <sup>2</sup>		83	15.2	56	







		OUTST	ANDING	S PERF	ORME	RS
Year	Player, Team	Yards	No.	Avg.	Long	TD
icai	Randy Moss, Minnesota <sup>4</sup>		82	15.0	73	10
	Troy Brown, New England		101	11.9	60	5
	Tim Brown, Oak. Raiders <sup>o</sup>		91	12.8	46	9
	Johnnie Morton, Detroit <sup>4</sup>		77	15.0	76	4
	Jerry Rice, Oak. Raiders <sup>13</sup>		83	13.7	40	9
	Derrick Mason, Tennessee		73	15.5	71	9
	Curtis Conway, S.D. Chargers <sup>3</sup>		71	15.8	72	6
	Keenan McCardell, Jacksonville <sup>4</sup>		93	11.9	45	6
	Isaac Bruce, St.L. Rams <sup>5</sup>	1,106	64	17.3	51	6
	Kevin Johnson, Cle. Browns		84	13.1	55	9
	Darrell Jackson, Seattle	1,081	70	15.4	64	8
	Marty Booker, Chi. Bears	1,071	100	10.7	66	8
	Qadry Ismail, Bal. Ravens <sup>2</sup>	1,059	74	14.3	77	7
	Amani Toomer, N.Y. Giants <sup>3</sup>		72	14.6	60	5
	Willie Jackson, New Orleans		81	12.9	63	5
	Plaxico Burress, Pittsburgh		66	15.3	43	6
	Hines Ward, Pittsburgh		94	10.7	34	4
2000	Torry Holt, St.L. Rams		82	19.9	85	6
2000	Rod Smith, Denver <sup>4</sup>		100	16.0	49	8
	Isaac Bruce, St.L. Rams <sup>4</sup>		87	16.9	78	9
	Terrell Owens, San Francisco <sup>2</sup>		97	15.0	69	13
			97 77	18.7	78	15
	Randy Moss, Minnesota <sup>3</sup>					
	Marvin Harrison, Indianapolis <sup>2</sup>		102	13.9	78	14
	Derrick Alexander, Kansas City <sup>3</sup>		78	17.8	81	10
	Joe Horn, New Orleans		94	14.3	52	8
	Eric Moulds, Buffalo <sup>2</sup>		94	14.1	52	5
	Ed McCaffrey, Denver <sup>3</sup>		101	13.0	61	9
	Cris Carter, Minnesota <sup>8</sup>		96	13.3	53	9
	Jimmy Smith, Jacksonville <sup>5</sup>	1,213	91	13.3	65	8
	Keenan McCardell, Jacksonville <sup>3</sup>	1,207	94	12.8	67	5
	Tony Gonzalez, Kansas City		93	12.9	39	9
	Muhsin Muhammad, Carolina <sup>2</sup>		102	11.6	36	6
	David Boston, Arizona		71	16.3	70	7
	Tim Brown, Oak. Raiders <sup>8</sup>		76	14.8	45	11
	Amani Toomer, N.Y. Giants <sup>2</sup>		78	14.0	54	7
1999	Marvin Harrison, Indianapolis		115	14.5	57	12
.,,,	Jimmy Smith, Jacksonville <sup>4</sup>		116	14.1	62	6
	Randy Moss, Minnesota <sup>2</sup>		80	17.7	67	11
	Marcus Robinson, Chi. Bears		84	16.7	80	9
	Tim Brown, Oak. Raiders <sup>7</sup>		90	14.9	47	6
	Germane Crowell, Detroit		81	16.5	77	7
	Muhsin Muhammad, Carolina		96	13.1	60	8
	Cris Carter, Minnesota <sup>7</sup>		90	13.8	68	13
	Michael Westbrook, Washington		65	18.3	65	9
	Amani Toomer, N.Y. Giants		79	15.0	80	6
	Keyshawn Johnson, N.Y. Jets <sup>2</sup>		89	13.2	65	8
	Isaac Bruce, St.L. Rams <sup>3</sup>	1,165	70	15.1	60	12
	Terry Glenn, New England <sup>2</sup>	1,147	69	16.6	67	4
	Albert Connell, Washington	1,132	62	18.3	62	7
	Johnnie Morton, Detroit <sup>3</sup>	1,129	80	14.1	48	5
	Qadry Ismail, Bal. Ravens	1,105	68	16.3	76	6
	Raghib Ismail, Dal. Cowboys <sup>2</sup>	1,097	80	13.7	76	6
	Patrick Jeffers, Carolina		63	17.2	88	12
	Antonio Freeman, Green Bay <sup>3</sup>		74	14.5	51	6
	Bill Schroeder, Green Bay		74	14.2	51	5
	Marshall Faulk, St.L. Rams		87	12.1	57	5
	Tony Martin, Miami <sup>4</sup>		67	15.5	69	5
	•		68		76	7
	Darnay Scott, Cincinnati		79	15.0		
	Rod Smith, Denver <sup>3</sup>			12.9	71	4
	Ed McCaffrey, Denver <sup>2</sup>		71	14.3	78 52	7
1000	Terance Mathis, Atlanta <sup>4</sup>		81	12.5	52	6
1998	Antonio Freeman, Green Bay <sup>2</sup>		84	17.0	84	14
	Eric Moulds, Buffalo		67	20.4	84	9
	*Randy Moss, Minnesota		69	19.0	61	17
	Rod Smith, Denver <sup>2</sup>		86	14.2	58	6
	Jimmy Smith, Jacksonville <sup>3</sup>	1,182	78	15.2	72	8
	Tony Martin, Atlanta <sup>3</sup>		66	17.9	62	6
	Jerry Rice, San Francisco <sup>12</sup>		82	14.1	75	9
	Frank Sanders, Arizona <sup>2</sup>		89	12.9	42	3
	Terance Mathis, Atlanta <sup>3</sup>		64	17.8	78	11
			UT	17.0	70	
			Q2	12.6	//1	10
	Keyshawn Johnson, N.Y. Jets Terrell Owens, San Francisco	1,131	82 67	13.6 16.4	41 79	10 14





/ear	Player, Team Wayne Chrebet, N.Y. Jets Michael Irvin, Dal. Cowboys <sup>7</sup> Ed McCaffrey, Denver. O.J. McDuffle, Miami Joey Galloway, Seattle <sup>3</sup> Johnnie Morton, Detroit <sup>2</sup> Raghib Ismail, Carolina Carl Pickens, Cincinnati <sup>4</sup> Tim Brown, Oak. Raiders <sup>6</sup> Cris Carter, Minnesota <sup>8</sup> Rob Moore, Arizona <sup>3</sup>	1,057 1,053 1,050 1,047 1,024 1,024 1,023 1,012	No. 75 74 64 90 65 69	Avg. 14.4 14.3 16.5 11.7 16.1	Long 63 51 48 61	<b>TD</b> 8 1 10
997	Michael Irvin, Dal. Cowboys <sup>7</sup>	1,057 1,053 1,050 1,047 1,024 1,024 1,023 1,012	74 64 90 65 69	14.3 16.5 11.7 16.1	51 48	1
997	Ed McCaffrey, Denver O.J. McDuffie, Miami Joey Galloway, Seattle <sup>3</sup> Johnnie Morton, Detroit <sup>2</sup> Raghib Ismail, Carolina Carl Pickens, Cincinnatl <sup>4</sup> Tim Brown, Oak. Raiders <sup>6</sup> Cris Carter, Minnesota <sup>6</sup> Rob Moore, Arizona <sup>3</sup> .	1,053 1,050 1,047 1,028 1,028 1,024 1,023	64 90 65 69	16.5 11.7 16.1	48	
997	O.J. McDuffie, Miami Joey Galloway, Seattle <sup>1</sup> Johnnie Morton, Detroit <sup>2</sup> Raghib Ismail, Carolina Carl Pickens, Cincinnatt <sup>4</sup> Tim Brown, Oak, Raiders <sup>6</sup> Cris Carter, Minnesota <sup>6</sup> Rob Moore, Arizona <sup>3</sup>		90 65 69	11.7 16.1		10
997	Joey Galloway, Seattle <sup>3</sup> Johnnie Morton, Detroit <sup>2</sup> Raghib Ismail, Carolina Carl Pickens, Cincinnati <sup>4</sup> Tim Brown, Oak. Raiders <sup>6</sup> Cris Carter, Minnesota <sup>8</sup> Rob Moore, Arizona <sup>3</sup>		65 69	16.1	01	
997	Johnnie Morton, Detroit <sup>2</sup> Raghib Ismail, Carolina Carl Pickens, Cincinnati <sup>4</sup> Tim Brown, Oak. Raiders <sup>6</sup> Cris Carter, Minnesota <sup>8</sup> Rob Moore, Arizona <sup>3</sup>	1,028 1,024 1,023 1,012	69		81	10
997	Raghib Ismail, Carolina Carl Pickens, Cincinnati <sup>4</sup> Tim Brown, Oak. Raiders <sup>6</sup> Cris Carter, Minnesota <sup>6</sup> Rob Moore, Arizona <sup>3</sup>	1,024 1,023 1,012		14.9	98	2
997	Carl Pickens, Cincinnati <sup>4</sup> Tim Brown, Oak, Raiders <sup>6</sup> Cris Carter, Minnesota <sup>6</sup> Rob Moore, Arizona <sup>3</sup>	1,023 1,012	0,	14.8	62	8
997	Tim Brown, Oak. Raiders <sup>6</sup>	1,012	82	12.5	67	į
997	Rob Moore, Arizona <sup>3</sup>		81	12.5	49	(
1997		1,011	78	13.0	54	1:
			97	16.3	47	
	Tim Brown, Oak. Raiders <sup>5</sup>		104	13.5	59	
	Yancey Thigpen, Pittsburgh <sup>2</sup>		79	17.7	69	
	Jimmy Smith, Jacksonville <sup>2</sup>		82	16.1	75	
	Irving Fryar, Philadelphia <sup>5</sup>		86 104	15.3 12.4	72 79	
	Herman Moore, Detroit <sup>4</sup> Antonio Freeman, Green Bay		81	15.3	58	1
	Michael Irvin, Dal. Cowboys <sup>6</sup>		75	15.7	55	
	Rod Smith, Denver		73 70	16.9	78	1
	Keenan McCardell, Jacksonville <sup>2</sup>		85	13.7	60	
	Jake Reed, Minnesota <sup>4</sup>		68	16.7	56	
	Shannon Sharpe, Denver <sup>3</sup>		72	15.4	68	
	Andre Rison, Kansas City <sup>5</sup>	1,092	72	15.2	45	
	Cris Carter, Minnesota <sup>5</sup>	1,069	89	12.0	43	1
	Johnnie Morton, Detroit		80	13.2	73	
	Joey Galloway, Seattle <sup>2</sup>		72	14.6	53	1
	Frank Sanders, Arizona		75	13.6	70	
	Robert Brooks, Green Bay <sup>2</sup>		60	16.8	48	
996	Derrick Alexander, Bal. Ravens <sup>2</sup> Isaac Bruce. St.L. Rams <sup>2</sup>		65 84	15.5 15.9	92 70	
990	Jake Reed, Minnesota <sup>3</sup>		72	18.3	82	
	Herman Moore, Detroit <sup>3</sup>		106	12.2	50	
	Jerry Rice, San Francisco <sup>11</sup>		108	11.6	39	
	Jimmy Smith, Jacksonville		83	15.0	62	
	Michael Jackson, Bal. Ravens		76	15.8	86	1
	Irving Fryar, Philadelphia4		88	13.6	42	1
	Carl Pickens, Cincinnati <sup>3</sup>		100	11.8	61	1
	Tony Martin, S.D. Chargers 2	1,171	85	13.8	55	1
	Cris Carter, Minnesota <sup>4</sup>		96	12.1	43	1
	*Terry Glenn, New England		90	12.6	37	
	Keenan McCardell, Jacksonville		85	13.3	52	
	Tim Brown, Oak. Raiders <sup>4</sup>		90	12.3	42	
	Derrick Alexander, Bal. Ravens		62	17.7	64	
	Shannon Sharpe, Denver <sup>2</sup>		80 81	13.3 13.0	51 58	1
	Curtis Conway, Chi. Bears <sup>2</sup> Andre Reed, Buffalo <sup>4</sup>		66	15.7	67	
	Brett Perriman, Detroit <sup>2</sup>		94	10.9	44	
	Rob Moore, Arizona <sup>2</sup>		58	17.5	69	
	Henry Ellard, Washington <sup>7</sup>		52	19.5	51	
	Charles Johnson, Pittsburgh		60	16.8	70	
995	Jerry Rice, San Francisco <sup>10</sup>		122	15.1	81	1
	Isaac Bruce, St.L. Rams	1,781	119	15.0	72	1
	Herman Moore, Detroit <sup>2</sup>		123	13.7	69	1
	Michael Irvin, Dal. Cowboys <sup>5</sup>		111	14.4	50	1
	Robert Brooks, Green Bay		102	14.7	99	1
	Brett Perriman, Detroit		108	13.8	91	
	Cris Carter, Minnesota <sup>3</sup>		122	11.2	60	1
	Tim Brown, Oak. Raiders <sup>3</sup>		89	15.1	80	1
	Jeff Graham, Chi. Bears		85 82	15.4 15.9	43 51	
	Carl Pickens, Cincinnati <sup>2</sup>		99	12.5	68	
	Tony Martin, S.D. Chargers		90	13.6	51	
	Eric Metcalf, Atlanta		104	11.4	62	
	Jake Reed, Minnesota <sup>2</sup>		72	16.2	55	
	Quinn Early, New Orleans		81	13.4	70	
	Anthony Miller, Denver <sup>5</sup>		59	18.3	62	
	*Joey Galloway, Seattle		67	15.5	59	
	Bert Emanuel, Atlanta		74	14.0	52	
	Terance Mathis, Atlanta <sup>2</sup>		78	13.3	54	
	Curtis Conway, Chi. Bears	1,037	62	16.7	76	1
	Henry Ellard, Washington <sup>6</sup>		56	17.9	59	
	Mark Carrier, Carolina <sup>2</sup>		66 77	15.2 13.0	66 49	





		OUTS1	ANDIN	G PERI	FORME	RS
'ear	Player, Team	Yards	No.	Avg.	Long	-
994	Jerry Rice, San Francisco <sup>9</sup>	1,499	112	13.4	69	
	Henry Ellard, Washington <sup>5</sup>	1,397	74	18.9	73	
	Terance Mathis, Atlanta	1,342	111	12.1	81	
	Tim Brown, L.A. Raiders <sup>2</sup>	1,309	89	14.7	77	
	Andre Reed, Buffalo <sup>2</sup>	1,303	90	14.5	83	
	Irving Fryar, Miami <sup>3</sup>	1,270	73	17.4	54	
	Cris Carter, Minnesota <sup>2</sup>	1,256	122	10.3	65	
	Michael Irvin, Dal. Cowboys4	1,241	79	15.7	65	
	Jake Reed, Minnesota		85	13.8	59	
	Ben Coates, New England		96	12.2	62	
	Herman Moore, Detroit		72	16.3	51	
	Fred Barnett, Philadelphia <sup>2</sup>		78	14.4	54	
	Carl Pickens, Cincinnati		71	15.9	70	
	Sterling Sharpe, Green Bay <sup>4</sup>		94	11.9	49	
	Anthony Miller, Denver <sup>4</sup>		60	18.5	76	
	Andre Rison, Atlanta <sup>3</sup>		81	13.4	69	
	Brian Blades, Seattle <sup>3</sup>		81	13.4	45	
	Rob Moore, N.Y. Jets		78	12.9	41	
	Shannon Sharpe, Denver		87	11.6	44	
993	Jerry Rice, San Francisco <sup>8</sup>		98	15.3	80	
	Michael Irvin, Dal. Cowboys <sup>3</sup>		88	15.1	61	
	Sterling Sharpe, Green Bay4		112	11.4	54	
	Andre Rison, Atlanta <sup>3</sup>		86	14.4	53	
	Tim Brown, L.A. Raiders	1,180	80	14.8	71	
	Anthony Miller, S.D. Chargers <sup>3</sup>	1,162	84	13.8	66	
	Cris Carter, Minnesota	1,071	86	12.5	58	
	Reggie Langhorne, Indianapolis	1,038	85	12.2	72	
	Irving Fryar, Miami <sup>2</sup>		64	15.8	65	
992	Sterling Sharpe, Green Bay <sup>3</sup>		108	13.5	76	
	Michael Irvin, Dal. Cowboys <sup>2</sup>	1 396	78	17.9	87	
	Jerry Rice, San Francisco <sup>7</sup>		84	14.3	80	
	Andre Rison, Atlanta <sup>2</sup>		93	12.0	71	
	Fred Barnett, Philadelphia		67	16.2	71	
	Anthony Miller, S.D. Chargers <sup>2</sup>		72	14.7	67	
	Eric Martin, New Orleans <sup>3</sup>		68	15.3	52	
991	Michael Irvin, Dal. Cowboys		93	16.4	66	
	Gary Clark, Washington <sup>5</sup>		70	19.1	82	
	Jerry Rice, San Francisco <sup>6</sup>		80	15.1	73	
	Haywood Jeffires, Hou. Oilers <sup>2</sup>	1,181	100	11.8	44	
	Michael Haynes, Atlanta	1,122	50	22.4	80	
	Andre Reed, Buffalo <sup>2</sup>	1,113	81	13.7	55	
	Drew Hill, Hou. Oilers <sup>5</sup>	1,109	90	12.3	61	
	Mark Duper, Miami4	1.085	70	15.5	43	
	James Lofton, Buffalo6		57	18.8	77	
	Mark Clayton, Miami⁵		70	15.0	43	
	Henry Ellard, L.A. Rams <sup>4</sup>		64	16.4	38	
	Art Monk, Washington <sup>5</sup>		71	14.8	64	
	Irving Fryar, New England		68	14.9	56	
	John Taylor, San Francisco <sup>2</sup>		64	15.8	97	
	Brian Blades, Seattle <sup>2</sup>		70	14.3	52	
990			100		64	
770	Jerry Rice, San Francisco <sup>5</sup>			15.0 17.0		
	Henry Ellard, L.A. Rams <sup>3</sup>		76	17.0	50	
	Andre Rison, Atlanta		82	14.7	75	
	Gary Clark, Washington <sup>4</sup>		75	14.8	53	
	Sterling Sharpe, Green Bay <sup>2</sup>		67	16.5	76	
	Flipper Anderson, L.A. Rams <sup>2</sup>		51	21.5	55	
	Haywood Jeffires, Hou. Oilers	1,048	74	14.2	87	
	Stephone Paige, Kansas City	1,021	65	15.7	86	
	Drew Hill, Hou. Oilers4	1,019	74	13.8	57	
	Anthony Carter, Minnesota <sup>3</sup>		70	14.4	56	
989	Jerry Rice, San Francisco <sup>4</sup>		82	18.1	68	
	Sterling Sharpe, Green Bay		90	15.8	79	
	Mark Carrier, Tampa Bay		86	16.5	78	
	Henry Ellard, L.A. Rams <sup>2</sup>		70	19.7	53	
	Andre Reed, Buffalo		88	14.9	78	
	Anthony Miller, S.D. Chargers		75	16.7	69	
	Webster Slaughter, Cle. Browns		65	19.0	97	
	Gary Clark, Washington <sup>3</sup>		79	15.6	80	
	Tim McGee, Cincinnati		65	18.6	74	
	Art Monk, Washington4	1,186	86	13.8	60	
	Flipper Anderson, L.A. Rams	1,146	44	26.0	78	
		1,138	80	14.2	68	





ear	Player, Team	Yards	No.	Avg.	Long	Т
	Vance Johnson, Denver		76	14.4	69	
	Richard Johnson, Detroit		70	15.6	75	
	Eric Martin, New Orleans <sup>2</sup>		68	16.0	53	
	John Taylor, San Francisco		60 57	18.0 18.8	95 75	
	Mervyn Fernandez, L.A. Raiders Anthony Carter, Minnesota <sup>2</sup>		65	16.4	50	
	Brian Blades, Seattle		77	13.8	60	
	Mark Clayton, Miami <sup>4</sup>		64	15.8	78	
988	Henry Ellard, L.A. Rams		86	16.4	68	
	Jerry Rice, San Francisco <sup>3</sup>		64	20.4	96	
	Eddie Brown, Cincinnati	1,273	53	24.0	86	
	Anthony Carter, Minnesota	1,225	72	17.0	67	
	Ricky Sanders, Washington		73	15.7	55	
	Drew Hill, Hou. Oilers <sup>3</sup>		72	15.8	57	
	Mark Clayton, Miami <sup>3</sup>		86	13.1	45	
	Roy Green, Phoenix <sup>3</sup>		68	16.1	52	
	Eric Martin, New Orleans		85	12.7	40	
	Al Toon, N.Y. Jets <sup>2</sup>		93 58	11.5	42 42	
	Bruce Hill, Tampa Bay Lionel Manuel, N.Y. Giants		58 65	17.9 15.8	42 46	
987	J.T. Smith. St.L. Cardinals <sup>2</sup>		91	12.3	38	
707	Jerry Rice, San Francisco <sup>2</sup>	· ·	65	16.6	57	
	Gary Clark, Washington <sup>2</sup>		56	19.0	84	
	Carlos Carson, Kansas City <sup>3</sup>		55	19.0	81	
986	Jerry Rice, San Francisco		86	18.3	66	
	Stanley Morgan, New England <sup>3</sup>	1,491	84	17.8	44	
	Mark Duper, Miami <sup>3</sup>	1,313	67	19.6	85	
	Gary Clark, Washington	1,265	74	17.1	55	
	Al Toon, N.Y. Jets		85	13.8	62	
	Todd Christensen, L.A. Raiders <sup>3</sup>		95	12.1	35	
	Mark Clayton, Miami <sup>2</sup>		60	19.2	68	
	*Bill Brooks, Indianapolis		65	17.4	84	
	Drew Hill, Hou. Oilers <sup>2</sup>		65 70	17.1 15.3	81 38	
	Steve Largent, Seattle <sup>8</sup> Art Monk, Washington <sup>3</sup>		73	14.6	50 69	
	*Ernest Givins, Hou. Oilers		61	17.4	60	
	Cris Collinsworth, Cincinnati <sup>4</sup>		62	16.5	46	
	Wesley Walker, N.Y. Jets <sup>2</sup>		49	20.7	83	
	J.T. Smith, St.L. Cardinals		80	12.7	45	
	Mark Bavaro, N.Y. Giants		66	15.2	41	
985	Steve Largent, Seattle <sup>7</sup>		79	16.3	43	
	Mike Quick, Philadelphia <sup>3</sup>		73	17.1	99	
	Art Monk, Washington <sup>2</sup>		91	13.5	53	
	Wes Chandler, S.D. Chargers <sup>4</sup>		67	17.9	75	
	Drew Hill, Hou. Oilers		64	18.3	57	
	James Lofton, Green Bays		69	16.7	56	
	Louis Lipps, Pittsburgh		59	19.2	51	
	Cris Collinsworth, Cincinnati <sup>3</sup>		65	17.3	71	
	Tony Hill, Dal. Cowboys <sup>3</sup>		74 86	15.0 11.9	53 67	
	Lionel James, S.D. Chargers Roger Craig, San Francisco		92	11.7	73	
984	Roy Green, St.L. Cardinals <sup>2</sup>		72 78	19.9	83	
704	John Stallworth, Pittsburgh <sup>3</sup>		80	17.4	51	
	Mark Clayton, Miami		73	19.0	65	
	Art Monk, Washington	1.372	106	12.9	72	
	James Lofton, Green Bay <sup>4</sup>		62	22.0	79	
	Mark Duper, Miami <sup>2</sup>		71	18.4	80	
	Steve Watson, Denver <sup>3</sup>	1,170	69	17.0	73	
	Steve Largent, Seattle <sup>6</sup>	1,164	74	15.7	65	
	Tim Smith, Hou. Oilers <sup>2</sup>		69	16.5	75	
	Stacey Bailey, Atlanta		67	17.0	61	
	Carlos Carson, Kansas City <sup>2</sup>		57	18.9	57	
	Mike Quick, Philadelphia <sup>2</sup>		61	17.2	90	
	Todd Christensen, L.A. Raiders <sup>2</sup>		80	12.6	38	
	Kevin House, Tampa Bay <sup>2</sup>		76	13.2	55	
າດາ	Ozzie Newsome, Cle. Browns <sup>2</sup>		89	11.2	52	
983	Mike Quick, Philadelphia		69	20.4	83	
	Carlos Carson, Kansas City		80	16.9	50	
	James Lofton, Green Bay <sup>3</sup>		58 02	22.4	74 45	
	Todd Christensen, L.A. Raiders		92 70	13.6	45 71	
	Roy Green, St.L. Cardinals Charlie Brown, Washington		78 78	15.7 15.7	71 75	





		OUTSTA	ANDIN	G PERI	FORME	RS
Year	Player, Team	Yards	No.	Avg.	Long	TD
	Tim Smith, Hou. Oilers	1,176	83	14.2	47	6
	Kellen Winslow, S.D. Chargers <sup>3</sup>	1,172	88	13.3	46	8
	Earnest Gray, N.Y. Giants		78	14.6	62	5
	Steve Watson, Denver <sup>2</sup>		59	19.2	78	5
	Cris Collinsworth, Cincinnati <sup>2</sup>		66	17.1	63	5
	Steve Largent, Seattle <sup>5</sup>		72	14.9	46	11
1000	Mark Duper, Miami		51	19.7	85	10
1982	Wes Chandler, S.D. Chargers <sup>3</sup>		49	21.1	66	9
1981	Alfred Jenkins, Atlanta <sup>2</sup>		70 71	19.4 18.2	67	13
	James Lofton, Green Bay <sup>2</sup> Steve Watson, Denver		71 60	20.7	75 95	8 13
	Frank Lewis, Buffalo <sup>2</sup>		70	17.8	33	4
	Steve Largent, Seattle <sup>4</sup>		75	16.3	57	9
	Charlie Joiner, S.D. Chargers <sup>4</sup>		70	17.0	57 57	7
	Kevin House, Tampa Bay		56	21.0	84	9
	Wes Chandler, New Orleans/S.D. Chargers <sup>2</sup>		69	16.6	51	6
	Dwight Clark, San Francisco		85	13.0	78	4
	John Stallworth, Pittsburgh <sup>2</sup>		63	17.4	55	5
	Kellen Winslow, S.D. Chargers <sup>2</sup>		88	12.2	67	10
	Pat Tilley, St.L. Cardinals		66	15.8	75	3
	Stanley Morgan, New England <sup>2</sup>		44	23.4	75 76	6
	Harold Carmichael, Philadelphia <sup>3</sup>		61	16.9	85	6
	Freddie Scott, Detroit		53	19.3	48	5
	*Cris Collinsworth, Cincinnati		67	15.1	74	8
	Joe Senser, Minnesota		79	12.7	53	8
	Ozzie Newsome. Cle. Browns		69	14.5	62	6
	Sammy White, Minnesota		66	15.2	53	3
1980	John Jefferson, S.D. Chargers <sup>3</sup>		82	16.3	58	13
1900	Kellen Winslow, S.D. Chargers		89	14.5	65	9
	James Lofton, Green Bay		71	17.3	47	4
	Charlie Joiner, S.D. Chargers <sup>3</sup>	1,220	71	15.9	51	4
	Ahmad Rashad, Minnesota <sup>2</sup>		69	15.9	76	5
	Steve Largent, Seattle <sup>3</sup>		66	16.1	67	6
	Tony Hill, Dal. Cowboys <sup>2</sup>		60	17.6	58	8
	Alfred Jenkins, Atlanta		57	18.0	57	6
1979	Steve Largent, Seattle <sup>2</sup>		66	18.7	55	9
19/9	John Stallworth, Pittsburgh		70	16.7	65	8
	Ahmad Rashad, Minnesota		80	14.5	52	9
			61	17.9	65	10
	John Jefferson, S.D. Chargers <sup>2</sup> Frank Lewis, Buffalo		54	20.0	55	2
	Wes Chandler, New Orleans		65	16.4	85	
	Tony Hill, Dal. Cowboys		60	17.7	75	6 10
	Drew Pearson, Dal. Cowboys <sup>2</sup>		55	17.7	75 56	
						8
	Wallace Francis, Atlanta		74	13.7	42 59	8
	Harold Jackson, New England <sup>3</sup>		45 72	22.5 14.0	39	7
	Charlie Joiner, S.D. Chargers <sup>2</sup>					4
1070	Stanley Morgan, New England		44	22.8	63	12
1978	Wesley Walker, N.Y. Jets		48	24.4	77	8
	Steve Largent, Seattle		71 55	16.5	57 56	8
	Harold Carmichael, Philadelphia <sup>2</sup>			19.5		8
107/	*John Jefferson, S.D. Chargers		56	17.9	46	13
1976	Roger Carr, Bal. Colts		43	25.9	79	11
	Cliff Branch, Oak. Raiders <sup>2</sup>		46	24.2	88	12
1075	Charlie Joiner, S.D. Chargers		50	21.1	81	7
1975	Ken Burrough, Hou. Oilers	1,063	53	20.1	77	8
1074	Cliff Decret Col. Delder	1.000		10.0	/7	10
1974	Cliff Branch, Oak. Raiders		60	18.2	67	13
1072	Drew Pearson, Dal. Cowboys		62	17.5	50	2
1973	Harold Carmichael, Philadelphia		67	16.7	73	9
1972	Harold Jackson, Philadelphia <sup>2</sup>		62	16.9	77	4
1071	John Gilliam, Minnesota		47	22.0	66	7
1971	Otis Taylor, Kansas City <sup>2</sup>		57	19.5	82	7
1970	Gene Washington, San Francisco		53 57	20.8	79	12
	Marlin Briscoe, Buffalo		57 71	18.2	48	12
	Dick Gordon, Chi. Bears		71	14.5	69	13
10/0	Gary Garrison, S.D. Chargers <sup>2</sup>		44	22.9	67	12
1969	Warren Wells, Oak. Raiders <sup>2</sup>		47	26.8	80	14
	Harold Jackson, Philadelphia		65	17.2	65	9
	Roy Jefferson, Pittsburgh <sup>2</sup>		67	16.1	63	9
	Dan Abramowicz, New Orleans		73	13.9	49	7
10/0	Lance Alworth, S.D. Chargers <sup>7</sup>		64	15.7	76	4
1968	Lance Alworth, S.D. Chargers <sup>6</sup>		68	19.3	80	10
	Don Maynard, N.Y. Jets <sup>5</sup>	1,297	57	22.8	87	10





ear	Player, Team	Yards	No.	Avg.	Long	-
	George Sauer, N.Y. Jets <sup>3</sup>	1,141	66	17.3	43	
	Warren Wells, Oak. Raiders	1,137	53	21.5	94	
	Gary Garrison, S.D. Chargers	1,103	52	21.2	84	
	Roy Jefferson, Pittsburgh		58	18.5	62	
	Paul Warfield, Cle. Browns		50	21.3	65	
	Homer Jones, N.Y. Giants <sup>3</sup>		45	23.5	84	
	Fred Biletnikoff, Oak. Raiders		61	17.0	82	
	Lance Rentzel, Dal. Cowboys		54	18.7	65	
967	Don Maynard, N.Y. Jets <sup>4</sup>		71	20.2	75	
	Ben Hawkins, Philadelphia		59	21.4	87	
	Homer Jones, N.Y. Giants <sup>2</sup>		49	24.7	70	
	Jackie Smith, St.L. Cardinals		56	21.5	76	
	George Sauer, N.Y. Jets <sup>2</sup>		75	15.9	61	
	Lance Alworth, S.D. Chargers <sup>5</sup>		52	19.4	71	
66	Lance Alworth, S.D. Chargers <sup>4</sup>		73	18.9	78	
	Otis Taylor, Kansas City		58	22.4	89	
	Pat Studstill, Detroit		67	18.9	99	
	Bob Hayes, Dal. Cowboys <sup>2</sup>		64	19.3	95	
	Charlie Frazier, Hou. Oilers		57	19.8	79	
	Charley Taylor, Washington		72	15.5	86	
	George Sauer, N.Y. Jets		63	17.2	77	
	Homer Jones, N.Y. Giants		48	21.8	98	
	Art Powell, Oak. Raiders <sup>5</sup>		53	19.4	46	
65	Lance Alworth, S.D. Chargers <sup>3</sup>		69	23.2	85	
	Dave Parks, San Francisco		80	16.8	53	
	Don Maynard, N.Y. Jets <sup>3</sup>		68	17.9	56	
	Pete Retzlaff, Philadelphia		66	18.0	78	
	Lionel Taylor, Denver4	1,131	85	13.3	63	
	Tommy McDonald, L.A. Rams <sup>3</sup>	1,036	67	15.5	51	
	*Bob Hayes, Dal. Cowboys	1,003	46	21.8	82	
64	Charlie Hennigan, Hou. Oilers <sup>3</sup>	1,546	101	15.3	53	
	Art Powell, Oak. Raiders4	1,361	76	17.9	77	
	Lance Alworth, S.D. Chargers <sup>2</sup>	1,235	61	20.2	82	
	Johnny Morris, Chi. Bears	1,200	93	12.9	63	
	Elbert Dubenion, Buffalo	1,139	42	27.1	72	
	Terry Barr, Detroit <sup>2</sup>	1,030	57	18.1	58	
963	Bobby Mitchell, Washington <sup>2</sup>	1,436	69	20.8	99	
	Art Powell, Oak. Raiders <sup>3</sup>		73	17.9	85	
	Buddy Dial, Pittsburgh <sup>2</sup>	1,295	60	21.6	83	
	Lance Alworth, S.D. Chargers	1,205	61	19.8	85	
	Del Shofner, N.Y. Giants <sup>4</sup>		64	18.5	70	
	Lionel Taylor, Denver <sup>3</sup>	1,101	78	14.1	72	
	Terry Barr, Detroit	1,086	66	16.5	75	
	Charlie Hennigan, Hou. Oilers <sup>2</sup>	1,051	61	17.2	83	
	Sonny Randle, St.L. Cardinals <sup>2</sup>	1,014	51	19.9	68	
	Bake Turner, N.Y. Jets	1,009	71	14.2	53	
62	Bobby Mitchell, Washington	1,384	72	19.2	81	
	Sonny Randle, St.L. Cardinals	1,158	63	18.4	86	
	Tommy McDonald, Philadelphia <sup>2</sup>	1,146	58	19.8	60	
	Del Shofner, N.Y. Giants <sup>3</sup>		53	21.4	69	
	Art Powell, N.Y. Titans <sup>2</sup>	1,130	64	17.7	80	
	Frank Clarke, Dal. Cowboys	1,043	47	22.2	66	
	Don Maynard, N.Y. Titans <sup>2</sup>		56	18.6	86	
61	Charlie Hennigan, Hou. Oilers		82	21.3	80	
	Lionel Taylor, Denver <sup>2</sup>	1.176	100	11.8	52	
	Bill Groman, Hou. Oilers <sup>2</sup>		50	23.5	80	
	Tommy McDonald, Philadelphia		64	17.9	66	
	Del Shofner, N.Y. Giants <sup>2</sup>		68	16.5	46	
	Jim Phillips, L.A. Rams		78	14.0	69	
	*Mike Ditka, Chi. Bears		56	19.2	76	
	Dave Kocourek, S.D. Chargers		55	19.2	76	
	Buddy Dial, Pittsburgh		53	19.8	88	
	R.C. Owens, San Francisco		55	18.8	54	
60	*Bill Groman, Hou. Oilers		72	20.5	92	
55	Raymond Berry, Bal. Colts		74	17.5	70	
	Don Maynard, N.Y. Titans		72	17.6	65	
	Lionel Taylor, Denver		92	13.4	80	
	Art Powell, N.Y. Titans		69	16.9	76	
)E0	Del Shofner, L.A. Rams		51	21.5	76 92	
958	Bill Howton, Green Bay <sup>2</sup>		51 55	21.5	92 66	
956						





TST	ANDING			
		DEB	FORME	PS
				TD
				6
				12
				10
				13 17
				7
				11
				4
				9
				8
				17
,∠II n numh			13	17
11 Hullio	er player accomplis	neu reat.		
No.		Yards		TD
11		266		3
13		269		3
12		253		2
12		300		1
17		284		0
11		259		1
10		261		2
14		329		1
		273		1
		253		1
		250		2
11		265		2
11		260		2
				2
				1
15				3
				3
				3
				2
				1
				3
				3
				2
				2
				4
				1
				1
				1
				2
				4
10		303		1
		,212 53 ,124 45 ,049 63 ,231 53 ,495 66 ,116 84 ,009 50 ,014 66 ,013 77 ,067 45 ,211 74  n number player accomplis  No1113121111	,212 53 22.9 ,124 45 25.0 ,049 63 16.7 ,231 53 23.2 ,495 66 22.7 ,116 84 13.3 ,009 50 20.2 ,014 66 15.4 ,013 77 13.2 ,067 45 23.7 ,211 74 16.4 ,n number player accomplished feat.  No. Yards	,212 53 22.9 80 ,124 45 25.0 76 ,049 63 16.7 59 ,231 53 23.2 90 ,495 66 22.7 91 ,116 84 13.3 53 ,009 50 20.2 82 ,014 66 15.4 64 ,013 77 13.2 51 ,067 45 23.7 84 ,211 74 16.4 73 n number player accomplished feat.  No. Yards11 26613 26912 25312 30017 28411 25914 32914 27312 25310 25011 26511 26615 2916 2584 28911 28615 33615 261

\*First season of professional football.





,000	O COMBINED NET YARDS GAIN	ED IN A SEAS	SON				
,00	3 3 3 3 3 3 3 3 3 3 3 3 3 3 3 3 3 3 3	Rushing	Pass	Punt	Kickoff	Fum.	To
ear	Player, Team	AttYds.	Rec.	Ret.	Ret.	Ret.	Y
022	Josh Jacobs, Las Vegas		53-400	0-0	0-0	0-0	393-2,0
)21	Jonathan Taylor, Indianapolis		40-360	0-0	0-0	3-0	375-2,1
)20	Derrick Henry, Tennessee		19-114	0-0	0-0	1-0	398-2,
)19	Christian McCaffrey, Carolina		116-1,005	0-0	0-0	0-0	403-2,
)18	*Saquon Barkley, N.Y. Giants		91-721	0-0	0-0	0-0	352-2,
	Ezekiel Elliott, Dal. Cowboys		77-567	0-0	0-0	1-0	382-2,
)17	Todd Gurley, L.A. Rams		64-788	0-0	0-0	1-0	344-2,
)16	David Johnson, Arizona		80-879	0-0	0-0	1-0	374-2,
)15	Antonio Brown, Pittsburgh <sup>3</sup>		136-1,834	22-212	0-0	1-0	162-2,
)14	DeMarco Murray, Dal. Cowboys		57-416	0-0	0-0	2-0	451-2,
	Le'Veon Bell, Pittsburgh		83-854	0-0	0-0	0-0	373-2,
	Antonio Brown, Pittsburgh <sup>2</sup>		129-1,698	30-319	1-0	0-0	164-2,
)13	LeSean McCoy, Philadelphia	314-1,607	52-539	0-0	0-0	0-0	366-2,
	*Cordarrelle Patterson, Minnesota	12-158	45-469	0-0	43-1,393	0-0	100-2,
)12	Randall Cobb, Green Bay	10-132	80-954	31-292	38-964	3-0	162-2,
	Adrian Peterson, Minnesota <sup>2</sup>	348-2,097	40-217	0-0	0-0	0-0	388-2,
)11	Darren Sproles, New Orleans <sup>4</sup>	87-603	86-710	29-294	40-1,089	0-0	242-2,
	Antonio Brown, Pittsburgh	7-41	69-1,108	30-325	27-737	0-0	133-2,
	Ray Rice, Bal. Ravens <sup>2</sup>	291-1,364	76-704	0-0	0-0	0-0	367-2,
10	Danny Amendola, St.L. Rams <sup>2</sup>	7-81	85-689	40-452	50-1,142	0-0	182-2,
	Arian Foster, Hou. Texans	327-1,616	66-604	0-0	0-0	1-0	394-2,
	Darren Sproles, S.D. Chargers <sup>3</sup>	50-267	59-520	24-166	51-1,257	0-0	184-2,
009	Fred Jackson, Buffalo	237-1,062	46-371	6-69	41-1,014	0-0	330-2,
	Josh Cribbs, Cle. Browns <sup>2</sup>	55-381	20-135	38-452	56-1,542	2-0	171-2,
	Chris Johnson, Tennessee	358-2,006	50-503	0-0	0-0	1-0	409-2,
	Jamaal Charles, Kansas City	190-1.120	40-297	0-0	36-925	3-0	269-2,
	Darren Sproles, S.D. Chargers <sup>2</sup>		45-497	26-183	54-1.300	1-0	219-2,
	Danny Amendola, St.L. Rams		43-326	31-360	66-1,618	1-0	144-2,
	*Percy Harvin, Minnesota		60-790	0-0	42-1,156	0-0	117-2,
	Ray Rice, Bal. Ravens		78-702	0-0	0-0	1-2	333-2,
800	Leon Washington, N.Y. Jets <sup>2</sup>		47-355	29-303	48-1,231	4-(-5)	204-2,
,00	Darren Sproles, S.D. Chargers		29-342	22-249	53-1,376	1-(-2)	166-2,
	Jerious Norwood, Atlanta <sup>2</sup>		36-338	0-0	51-1,311	0-0	182-2,
007	Josh Cribbs, Cle. Browns		3-37	30-405	59-1,809	2-0	103-2,
,01	Jerious Norwood, Atlanta		28-277	0-0	52-1,317	0-0	183-2,
	Brian Westbrook, Philadelphia		90-771	4-79	0-0	0-0	372-2,
	*Ted Ginn Jr., Miami		34-420	24-230	63-1,433	2-(-9)	127-2,
	Leon Washington, N.Y. Jets		36-213	20-183	47-1,291	1-0	175-2,
	*Adrian Peterson, Minnesota		19-268	0-0	16-412	3-0	276-2,
	Maurice Jones-Drew, Jacksonville <sup>2</sup>		40-407	3-28	31-811	0-0	241-2,
006	Steven Jackson, St.L. Rams		90.806	0-0	0-0	2-0	438-2,
100	LaDainian Tomlinson, S.D. Chargers <sup>3</sup>		56-508	0-0	0-0	1-0	436-2, 405-2,
			46-436	1-13	31-860	0-0	
	*Maurice Jones-Drew, Jacksonville		40-430	0-0	0-0	1-0	244-2,
	Larry Johnson, Kansas City <sup>2</sup>						458-2,
	Frank Gore, San Francisco		61-485	0-0	0-0	0-0	373-2,
	Wes Welker, Miami <sup>2</sup>		67-687	41-378	48-1,064	1-0	157-2,
	Tiki Barber, N.Y. Giants <sup>4</sup>		58-465	0-0	0-0	1-0	386-2,
ΛΓ	Chris Carr, Oak. Raiders		0-0	35-216	69-1,762	1-0	106-2,
05	Tiki Barber, N.Y. Giants <sup>3</sup>		54-530	0-0	0-0	1-0	412-2,
	Dante Hall, Kansas City <sup>4</sup>		34-436	42-276	65-1,560	2-0	150-2,
	Wes Welker, Miami		29-434	43-390	61-1,379	4-0	138-2,
	Larry Johnson, Kansas City	336-1,750	33-343	0-0	0-0	3-0	372-2,
04	Dante Hall, Kansas City <sup>3</sup>		25-230	23-232	68-1,718	0-0	124-2,
	Tiki Barber, N.Y. Giants <sup>2</sup>		52-578	0-0	0-0	2-0	376-2,
	Edgerrin James, Indianapolis <sup>3</sup>		51-483	0-0	0-0	1-0	386-2,
03	Dante Hall, Kansas City <sup>2</sup>		40-423	29-472	57-1,478	0-0	142-2,
	LaDainian Tomlinson, S.D. Chargers <sup>2</sup>		100-725	0-0	0-0	2-0	415-2,
	Jamal Lewis, Bal. Ravens		26-205	0-0	0-0	1-0	414-2,
	Ahman Green, Green Bay		50-367	0-0	0-0	2-0	407-2,
	Deuce McAllister, New Orleans		69-516	0-0	0-0	3-(-3)	423-2,
	Priest Holmes, Kansas City <sup>3</sup>		74-690	0-0	0-0	0-0	394-2,
02	Michael Lewis, New Orleans		8-200	44-625	70-1,807	2-0	125-2,
	Priest Holmes, Kansas City <sup>2</sup>		70-672	0-0	0-0	0-0	383-2,
	Ricky Williams, Miami		47-363	0-0	0-0	1-0	431-2,
	LaDainian Tomlinson, S.D. Chargers		79-489	0-0	0-0	0-0	451-2,
	Dante Hall, Kansas City		20-322	29-390	57-1,354	1-0	118-2,
01	Priest Holmes, Kansas City		62-614	0-0	0-0	0-0	389-2,
	Marshall Faulk, St.L. Rams <sup>4</sup>		83-765	0-0	0-0	2-0	345-2,
				0 0		2 0	0 TU Z,





			OUTS	STAND	ING PE	RFOR	MERS
,	Dia T	Rushing	Pass	Punt	Kickoff	Fum.	Tota
Year	Player, Team	AttYds.	Rec.	Ret.	Ret.	Ret.	Yd:
2000	Derrick Mason, Tennessee MarTay Jenkins, Arizona		63-895 17-219	51-662 1-1	42-1,132 82-2,186	1-0 0-0	158-2,69 101-2,40
	Edgerrin James, Indianapolis <sup>2</sup>		63-594	0-0	02-2,100	0-0	450-2,30
	Marshall Faulk, St.L. Rams <sup>3</sup>		81-830	0-0	1-18	2-0	337-2,20
	Tiki Barber, N.Y. Giants		70-719	39-332	1-28	5-0	328-2,08
1999	Marshall Faulk, St.L. Rams <sup>2</sup>		87-1,048	0-0	0-0	0-0	340-2,42
	*Edgerrin James, Indianapolis		62-586	0-0	0-0	2-0	433-2,13
	*Terrence Wilkins, Indianapolis		42-565	41-388	51-1,134	1-0	136-2,08
1998	Glyn Milburn, Chi. Bears <sup>2</sup>		20-151	30-346	61-1,426	2-0	129-2,02
1998	Brian Mitchell, Washington <sup>4</sup> Marshall Faulk, Indianapolis		44-306 86-908	44-506 0-0	59-1,337 0-0	0-0 2-13	186-2,35 412-2,24
	Terrell Davis, Denver <sup>2</sup>		25-217	0-0	0-0	1-0	418-2,22
	Jamal Anderson, Atlanta		27-319	0-0	0-0	1-0	438-2,16
	Garrison Hearst, San Francisco		39-535	0-0	0-0	1-0	350-2,10
997	Barry Sanders, Detroit <sup>2</sup>	335-2,053	33-305	0-0	0-0	1-0	369-2,35
	Kevin Williams, Arizona		20-273	40-462	59-1,458	1-0	121-2,19
	Brian Mitchell, Washington <sup>3</sup>		36-438	38-442	47-1,094	0-0	144-2,08
	Terrell Davis, Denver		42-287	0-0	0-0	2-(-7)	413-2,03
1995	Jermaine Lewis, Bal. Ravens Brian Mitchell, Washington <sup>2</sup>		42-648 38-324	28-437 25-315	41-905 55-1,408	2-0 0-0	116-2,02 164-2,34
773	Emmitt Smith, Dal. Cowboys <sup>2</sup>		62-375	0-0	0-0	0-0	439-2,14
	Glyn Milburn, Denver		22-191	31-354	47-1,269	0-0	149-2,08
	Ernie Mills, Pittsburgh		39-679	0-0	54-1,306	0-0	98-2,02
994	Brian Mitchell, Washington		26-236	32-452	58-1,478	0-0	194-2,47
	Barry Sanders, Detroit		44-283	0-0	0-0	0-0	375-2,16
992	Thurman Thomas, Buffalo <sup>2</sup>		58-626	0-0	0-0	1-0	371-2,1
	Emmitt Smith, Dal. Cowboys		59-335	0-0	0-0	1-0	433-2,0
991	Barry Foster, Pittsburgh		36-344	0-0	0-0	2-(-20)	428-2,0
990	Thurman Thomas, Buffalo Herschel Walker, Minnesota <sup>2</sup>		62-631 35-315	0-0 0-0	0-0 44-966	0-0 4-0	350-2,0 267-2,0
988	*Tim Brown, L.A. Raiders		43-725	49-444	41-1,098	7-0	154-2,3
700	Roger Craig, San Francisco <sup>2</sup>		76-534	0-0	2-32	2-0	390-2,0
	Eric Dickerson, Indianapolis4		36-377	0-0	0-0	1-0	425-2,03
	Herschel Walker, Dal. Cowboys		53-505	0-0	0-0	3-0	417-2,01
1986	Eric Dickerson, L.A. Rams <sup>3</sup>		26-205	0-0	0-0	2-0	432-2,02
1005	Gary Anderson, S.D. Chargers		80-871	25-227	24-482	2-0	258-2,02
985	Lionel James, S.D. Chargers		86-1,027	25-213	36-779	1-0	253-2,5
	Marcus Allen, L.A. Raiders Roger Craig, San Francisco		67-555 92-1,016	0-0 0-0	0-0 0-0	2-(-6) 0-0	449-2,3 306-2,0
	Walter Payton, Chi. Bears <sup>4</sup>		49-483	0-0	0-0	1-0	374-2,0
984	Eric Dickerson, L.A. Rams <sup>2</sup>		21-139	0-0	0-0	4-15	404-2,2
	James Wilder, Tampa Bay		85-685	0-0	0-0	4-0	496-2,2
	Walter Payton, Chi. Bears3		45-368	0-0	0-0	1-0	427-2,0
983	*Eric Dickerson, L.A. Rams		51-404	0-0	0-0	1-0	442-2,2
	William Andrews, Atlanta <sup>2</sup>		59-609	0-0	0-0	2-0	392-2,1
001	Walter Payton, Chi. Bears <sup>2</sup>		53-607	0-0	0-0	2-0	369-2,0
981	*James Brooks, S.D. Chargers William Andrews, Atlanta		46-329 81-735	22-290 0-0	40-949 0-0	2-0 0-0	219-2,0 370-2,0
980	Bruce Harper, N.Y. Jets <sup>2</sup>		50-634	28-242	49-1.070	3-0	175-2,0
979	Wilbert Montgomery, Philadelphia		41-494	0-0	1-6	2-0	382-2,0
978	Bruce Harper, N.Y. Jets		13-196	30-378	55-1,280	1-0	157-2,1
977	Walter Payton, Chi. Bears		27-269	0-0	2-95	5-0	373-2,2
	Terry Metcalf, St.L. Cardinals <sup>3</sup>	149-739	34-403	14-108	32-772	1-0	230-2,0
975	Terry Metcalf, St.L. Cardinals <sup>2</sup>		43-378	23-285	35-960	2-23	268-2,4
	O.J. Simpson, Buffalo <sup>2</sup>		28-426	0-0	0-0	1-0	358-2,2
974	Mack Herron, New England		38-474	35-517	28-629	3-0	335-2,4
	Otis Armstrong, Denver Terry Metcalf, St.L. Cardinals		38-405 50-377	0-0	16-386	1-0 7-0	318-2,1
973	O.J. Simpson, Buffalo		6-70	26-340 0-0	20-623 0-0	0-0	255-2,0 338-2,0
966	Gale Sayers, Chi. Bears <sup>2</sup>		34-447	6-44	23-718	3-0	295-2,4
700	Leroy Kelly, Cle. Browns		32-366	13-104	19-403	0-0	273-2,0
965	*Gale Sayers, Chi. Bears		29-507	16-238	21-660	4-0	236-2,2
963	Timmy Brown, Philadelphia <sup>2</sup>	192-841	36-487	16-152	33-945	2-3	279-2,4
	Jim Brown, Cle. Browns	291-1,863	24-268	0-0	0-0	0-0	315-2,1
962	Timmy Brown, Philadelphia	137-545	52-849	6-81	30-831	4-0	229-2,3
٥,,	Dick Christy, N.Y. Titans		62-538	15-250	38-824	2-0	231-2,1
961	Billy Cannon, Hou. Oilers		43-586	9-70	18-439	2-0	272-2,0
1960	*Abner Haynes, Dal. Texans	156-8/E	55-576	14-215	19-434	4-0	248-2,10





## **OUTSTANDING PERFORMERS** 300 COMBINED NET YARDS GAINED IN A GAME Player, Team, Opponent Yards Josh Jacobs, Las Vegas vs. Seattle (OT)......39 Nov. 27, 2022 303 Oct. 2, 2016 300 Nov. 8, 2015 306 0 Dec. 29, 2013 LeGarrette Blount, New England vs. Buffalo ......26 334 2 \*Tavon Austin, St.L. Rams vs. Indianapolis ......9 Nov. 10, 2013 314 3 Oct. 27, 2013 Dec. 9, 2012 Calvin Johnson, Detroit vs. Dal. Cowboys......14 329 \*David Wilson, N.Y. Giants vs. New Orleans......17 327 3 Nov. 28, 2010 \*Jacoby Ford, Oak. Raiders vs. Miami ......12 329 Jacoby Ford, Oak. Raiders vs. Kansas City (OT) 10 Josh Cribbs, Cle. Browns vs. Kansas City 14 Domenik Hixon, N.Y. Giants vs. New Orleans 12 Nov. 7, 2010 306 1 Dec. 20, 2009 316 2 0 Oct. 18, 2009 303 Sept. 28, 2008 324 0 Sept. 14, 2008 317 2 0 Nov. 18, 2007 309 Nov. 4, 2007 315 3 Oct. 14, 2007 \*Adrian Peterson, Minnesota vs. Chi. Bears......25 1 Sept. 30, 2007 317 Dec. 10, 2006 303 3 0 Dec. 14, 2003 302 Nov. 16, 2003 Jonathan Carter, N.Y. Jets vs. Indianapolis......7 304 2 3 Dec. 8, 2002 313 Nov. 24, 2002 307 3 2 Oct. 13, 2002 356 Dec. 24, 1999 Jason Tucker, Dal. Cowboys vs. New Orleans......13 331 Dec. 7, 1997 Jermaine Lewis, Bal. Ravens vs. Seattle......10 3 Kevin Williams, Dal. Cowboys vs. Arizona......16 2 Dec. 25, 1995 307 Dec. 10, 1995 0 404 Oct. 23, 1994 Tyrone Hughes, New Orleans vs. L.A. Rams ......11 347 Dec. 11, 1989 321 Nov. 26, 1989 336 1 Nov. 28, 1988 306 Dec. 22, 1985 309 0 Nov. 10. 1985 345 Sept. 22, 1985 316 2 Dec. 21, 1975 300 Nov. 23, 1975 304 Nov. 1, 1970 Oct. 4, 1970 303 2 Jerry LeVias, Hou. Oilers vs. N.Y. Jets......18 329 Dec. 6, 1969 Nov. 2, 1969 Travis Williams, Green Bay vs. Pittsburgh......11 314 2 Dec. 18, 1966 Dec. 12, 1965 336 6 2 2 Gary Ballman, Pittsburgh vs. Washington ......12 Nov. 17, 1963 320 Dec. 16, 1962 Timmy Brown, Philadelphia vs. St.L. Cardinals......19 341 | Billy Cannon, Hou. Oilers vs. N.Y. Titans. | 32 | | Jim Brown, Cle. Browns vs. Philadelphia | 38 | | Cloyce Box, Detroit vs. Bal. Colts | 13 | Dec. 10, 1961 Nov. 19, 1961 313 4 Dec. 3, 1950 302 Wally Triplett, Detroit vs. L.A. Rams......11 Oct. 29, 1950 331 Jim Benton, Cle. Rams vs. Detroit......10 Nov. 22, 1945 \*First season of professional football. 2,000 SCRIMMAGE YARDS GAINED IN A SEASON Rushing Receiving Scrimm. Year Player, Team Att Yards Receptions Yards Yards 2022 1.653 400 2.053 2021 1,811 40 360 2,171 2020 2,027 19 114 2,141 2019 1 387 116 1 005 2 392 2018 1,307 91 721 2,028 1,434 77 567 2,001 2017 Todd Gurley, L.A. Rams......279 1.305 64 788 2.093 David Johnson, Arizona. 293 DeMarco Murray, Dal. Cowboys. 392 2016 1.239 80 879 2,118 1 845 57 2.261 2014 416 Le'Veon Bell, Pittsburgh ......373 1,361 83 854 2,215 LeSean McCoy, Philadelphia 314 Adrian Peterson, Minnesota 348 2013 1,607 52 539 2,146 2,097 217 2.314 2012 40 1,364 2,068 2011 Ray Rice, Bal. Ravens<sup>2</sup>.....291 76 704 2010 1,616 66 604 2,220 2009 2,006 50 503 2,509 1.339 78 702 2.041 2007 771 2 104 1 333





Ste   Lal   Lan	ayer, Team even Jackson, St.L. Rams Dainian Tomlinson, S.D. Chargers³ rry Johnson, Kansas City³. ank Gore, San Francisco ki Barber, N.Y. Giants³ rry Johnson, Kansas City. ark Johnson, Kansas City. bi Barber, N.Y. Giants³ rry Johnson, Kansas City. di Barber, N.Y. Giants gerrin James, Indianapolis³ Dainian Tomlinson, S.D. Chargers² mal Lewis, Bal. Ravens man Green, Green Bay. euce McAllister, New Orleans eiest Holmes, Kansas City³ biest Holmes, Kansas City³ biest Holmes, Kansas City² biest Holmes, Mantansas City² biest Holme	348 416 416 312 327 357 356 336 322 334 313 387 355 351 320 260 387 253 253 253 369 324 392 410 310 315 335 369 369 377 373 373 373 373 373 373 373 373 37	Yards 1,528 1,815 1,789 1,695 1,662 1,860 1,750 1,518 1,548 1,645 2,066 1,883 1,641 1,420 1,615 1,883 1,555 1,382 1,709 1,359 1,359 1,351 1,553 1,319 2,008 1,846 1,570 2,053 1,750 1,773 1,883 1,487 1,773 1,883 1,487 1,713	Receptions  90 56 41 58 54 43 33 52 51 100 26 50 69 74 77 79 62 83 63 81 87 62 86 25 27 39 33 42 62 44 58 59	Receiving Yards  806 508 410 485 508 440 485 530 343 578 483 725 205 367 516 690 672 363 363 489 614 765 594 830 1,048 586 908 217 319 535 305 287 375 283 626 3355	Yards 2,334 2,323 2,199 2,180 2,127 2,390 2,093 2,096 2,031 2,370 2,271 2,250 2,157 2,110 2,287 2,216 2,172 2,169 2,147 2,303 2,189 2,427 2,225 2,105 2,358 2,037 2,118 2,113 2,285 2,105 2,358 2,037 2,148 2,166 2,113 2,048 2,048
Lal	Dainian Tomlinson, S.D. Chargers³ rry Johnson, Kansas City²	348 416 416 312 327 357 356 336 322 334 313 387 355 351 320 260 387 253 253 324 392 410 310 315 335 369 369 377 373 373 373 373 373 373 373 373 37	1,815 1,789 1,695 1,662 1,860 1,750 1.518 1,548 1,645 2,066 1,883 1,641 1,420 1,615 1,853 1,683 1,555 1,382 1,709 1,359 1,381 1,553 1,319 2,008 1,846 1,570 2,053 1,750 1,773 1,883 1,487 1,773 1,883 1,487 1,713 1,690	56 41 61 58 54 33 52 51 100 26 50 74 70 47 79 62 83 83 63 81 87 62 86 25 27 39 33 42 62 44 58 59	508 410 485 465 530 343 578 483 725 205 367 516 690 672 363 489 614 765 594 830 1,048 586 908 217 319 535 305 287 375 283	2,323 2,199 2,180 2,127 2,390 2,093 2,093 2,271 2,250 2,157 2,110 2,287 2,216 2,147 2,216 2,147 2,389 2,429 2,139 2,429 2,225 2,165 2,105
Lai   Fra	rry Johnson, Kansas City².  ank Gore, San Francisco di Barber, N.Y. Giants³ di Barber, N.Y. Giants³ rry Johnson, Kansas City di Barber, N.Y. Giants¹ gerrin James, Indianapolis³ Dainian Tomlinson, S.D. Chargers² mal Lewis, Bal. Ravens man Green, Green Bay euce McAllister, New Orleans lest Holmes, Kansas City³ lest Holmes, Kansas City³ lest Holmes, Kansas City³ lest Holmes, Kansas City³ lest Holmes, Kansas City³ lest Holmes, Kansas City² lest Holmes, Kansas City³ lest Holmes, Kansas City larshall Faulk, St.L. Rams⁴ legerrin James, Indianapolis² larshall Faulk, St.L. Rams³ larshall Faulk, Indianapolis. larshall Faulk, Indi		1,789 1,695 1,662 1,860 1,750 1,518 1,548 1,645 2,066 1,883 1,641 1,420 1,615 1,853 1,683 1,555 1,382 1,709 1,359 1,381 1,553 1,319 2,008 1,846 1,570 2,053 1,750 1,773 1,883 1,487 1,773 1,883 1,487 1,713	41 61 58 54 33 52 51 100 26 50 69 74 70 47 79 62 83 63 81 87 62 86 52 27 39 33 34 42 62 44 45 86 59	410 485 465 530 343 578 483 725 205 367 516 690 672 363 489 614 765 594 483 1,048 586 908 217 319 535 305 287 375 283 363 363 363 363 363 363 363 3	2,199 2,180 2,127 2,390 2,093 2,096 2,031 2,370 2,271 2,250 2,157 2,110 2,287 2,216 2,172 2,169 2,147 2,303 2,189 2,429 2,139 2,227 2,225 2,165 2,105 2,358 2,037 2,148 2,166 2,113 2,148 2,166 2,113 2,148 2,166 2,113 2,148 2,166 2,113 2,048
Frz Tik	ank Gore, San Francisco it Barber, N.Y. Giants³ it Barber, N.Y. Giants³ it Barber, N.Y. Giants² rry Johnson, Kansas City it Barber, N.Y. Giants it Barber, N.Y. Giants it Barber, N.Y. Giants gerrin James, Indianapolis³ Dainian Tomlinson, S.D. Chargers² mal Lewis, Bal. Ravens man Green, Green Bay uce McAllister, New Orleans iest Holmes, Kansas City³ iest Holmes, Kansas City³ cky Williams, Miami Dainian Tomlinson, S.D. Chargers iest Holmes, Kansas City* schy Williams, Miami Dainian Tomlinson, S.D. Chargers iest Holmes, Kansas City* schy Williams, Miami Dainian Tomlinson, S.D. Chargers iest Holmes, Kansas City* schy Williams, Miami Dainian Tomlinson, S.D. Chargers iest Holmes, Kansas City* schy Williams, Miami Dainian Tomlinson, S.D. Chargers iest Holmes, Kansas City* schy Williams, Miami Dainian Tomlinson, S.D. Chargers iest Holmes, Kansas City* schy Williams, Miami  Dainian Tomlinson, S.D. Chargers iest Holmes, Kansas City* schy Williams, Miami  Dainian Tomlinson, S.D. Chargers iest Holmes, Kansas City*	312 327 357 336 322 334 338 387 355 351 313 383 372 260 387 253 369 324 392 313 335 337 355 313 313 313 313 313 313 313	1,695 1,662 1,860 1,750 1.518 1,548 1,645 2,066 1,883 1,641 1,420 1,615 1,853 1,683 1,555 1,382 1,709 1,359 1,359 1,359 1,359 1,359 1,359 1,359 1,359 1,359 1,359 1,359 1,359 1,359 1,359 1,377 1,773 1,883 1,487 1,773 1,883	61 58 54 33 52 51 100 26 50 69 74 77 79 62 83 83 63 81 87 62 86 25 27 39 33 42 62 44 45 88 59	485 445 530 343 578 483 725 205 367 516 690 672 363 489 614 765 594 830 1,048 586 908 217 319 535 305 287 375 283 363 363 363 363 363 363 363 363 363 3	2,180 2,127 2,390 2,093 2,096 2,031 2,370 2,271 2,250 2,157 2,110 2,287 2,216 2,172 2,147 2,303 2,188 2,429 2,139 2,227 2,225 2,165 2,105 2,303 2,188 2,189 2,227 2,227 2,225 2,165 2,105 2,188 2,189 2,189 2,199
Tik 2005 Tik Lai 2004 Tik Ed 2003 Lai 2004 Tik Ed 2003 Lai 2006 Ric 2002 Pri- Ric Lai 2001 Pri Pri Ric Lai 2001 Pri Pri Ric Lai 2001 Pri Pri Ric Lai 2001 Pri Pri Ric Lai 2001 Pri Pri Ric Lai 2001 Pri Pri Ric Lai 2001 Pri Pri Ric Lai 2001 Pri Pri Ric Lai 2001 Pri Pri Ric Ed Ric Ga Ric He 1985 Ro Eri He 1986 Eri He 1986 Eri He 1986 Eri He 1985 Ro Ro Wa 1984 Lai 1985 Ro Ro Wa 1984 Lai 1985 Ro Ro Wa 1984 Lai 1985 Ro Ro Wa 1984 Lai 1985 Ro Ro Wa 1988 Lai 1988 Lai 1989 Lai 1989 Lai 1980 Lai	di Barber, N.Y. Giants³ di Barber, N.Y. Giants³ di Barber, N.Y. Giants² rry Johnson, Kansas City di Barber, N.Y. Giants gerrin James, Indianapolis³ Dainian Tomlinson, S.D. Chargers³ man Green, Green Bay guce McAllister, New Orleans diest Holmes, Kansas City³ diest Holmes, Kansas City³ diest Holmes, Kansas City² dky Williams, Miami Dainian Tomlinson, S.D. Chargers dest Holmes, Kansas City² dry Williams, Miami Dainian Tomlinson, S.D. Chargers dest Holmes, Kansas City³ arshall Faulk, S.L.L. Rams⁴ dgerrin James, Indianapolis² arshall Faulk, S.L. Rams⁴ dgerrin James, Indianapolis arshall Faulk, S.L. Rams² dgerrin James, Indianapolis arshall Faulk, Indianapolis arshall Faulk, Indianapolis arshall Faulk, Indianapolis arshall Faulk, Davier² mal Anderson, Atlanta. arrison Hearst, San Francisco urry Sanders, Detroit² rrell Davis, Denver mritt Smith, Dal. Cowboys² urry Sanders, Detroit urman Thomas, Buffalo³ mritt Smith, Dal. Cowboys urry Foster, Pittsburgh. urman Thomas, Buffalo	327 357 357 369 322 334 313 387 355 351 320 320 320 327 260 387 253 369 324 392 392 313 335 337 337 347 357 369 319 319 319 310 310 311 311 311 311 311 311	1,662 1,860 1,750 1,518 1,548 1,645 2,066 1,883 1,641 1,420 1,615 1,853 1,683 1,683 1,709 1,359 1,359 1,359 1,359 1,359 1,359 1,359 1,359 1,359 1,359 1,553 1,553 1,553 1,570 2,008 1,570 2,053 1,773 1,883 1,487 1,750 1,773 1,883 1,487 1,773 1,883 1,487 1,773 1,883 1,487 1,773 1,883 1,487 1,773 1,883 1,487	58 54 33 52 51 100 26 50 69 74 70 47 79 62 83 83 81 87 62 86 25 27 39 33 42 62 44 58 59 69 69 69 69 69 69 69 69 69 6	465 530 343 578 483 725 205 367 516 690 672 363 489 614 765 594 830 1,048 586 908 217 319 535 305 287 375 283 363	2,127 2,390 2,093 2,096 2,031 2,370 2,271 2,250 2,157 2,110 2,287 2,216 2,147 2,303 2,189 2,429 2,139 2,225 2,165 2,105 2,105 2,105 2,139 2,225 2,146 2,105 2,148 2,216 2,105
2005 Tik Lar Lar Lar Lar Lar Lar Lar Lar Lar Lar	di Barber, N.Y. Giants² rry Johnson, Kansas City	357 336 332 334 313 387 355 351 320 260 387 253 253 253 329 410 310 315 329 329 327 327 327 327 327 327 327 327 327 327	1,860 1,750 1.518 1,548 1,645 2,066 1,883 1,641 1,420 1,615 1,853 1,683 1,555 1,382 1,709 1,381 1,553 1,319 2,008 1,846 1,570 2,053 1,773 1,883 1,487 1,750 1,773 1,883 1,487 1,773 1,883 1,487	54 33 52 51 100 26 50 69 74 70 47 79 62 83 63 81 87 62 86 25 27 39 33 42 62 44 58 59	530 343 578 483 725 205 367 516 690 672 363 489 614 765 594 830 1,048 586 908 217 319 535 305 287 375 283	2,390 2,093 2,096 2,031 2,370 2,271 2,250 2,157 2,110 2,287 2,216 2,172 2,169 2,147 2,39 2,429 2,139 2,225 2,165 2,105 2,139 2,225 2,145 2,147 2,225 2,169 2,143 2,225 2,169 2,143 2,225 2,169 2,174 2,275 2
Lai Lai Lai Lai Lai Lai Lai Lai Lai Lai	rry Johnson, Kansas City is Barber, N.Y. Giants igerrin James, Indianapolis³ Dainian Tomlinson, S.D. Chargers² mal Lewis, Bal. Ravens man Green, Green Bay euce McAllister, New Orleans eiest Holmes, Kansas City³ eiest Holmes, Kansas City³ eiest Holmes, Kansas City³ eiest Holmes, Kansas City³ eiest Holmes, Kansas City³ eiest Holmes, Kansas City arshall Faulk, S.L. Rams⁴ eigerrin James, Indianapolis² arshall Faulk, St.L. Rams³ arshall Faulk, St.L. Rams³ arshall Faulk, Indianapolis arshall Faulk, Indianapolis mrell Davis, Denver² mal Anderson, Atlanta arrison Hearst, San Francisco erry Sanders, Detroit² erry Sanders, Detroit² erry Sanders, Detroit erry Sanders, Detroit erry Sanders, Detroit erry Sanders, Detroit erry Sanders, Detroit erry Sanders, Detroit erry Sanders, Detroit erry Sanders, Detroit erry Sanders, Detroit erry Foster, Pittsburgh erry Foster, Pittsburgh erry Foster, Pittsburgh erry Foster, Pittsburgh erry Foster, Pittsburgh erry Foster, Pittsburgh erry Foster, Pittsburgh erry Foster, Pittsburgh erry Foster, Pittsburgh erry Foster, Pittsburgh	336 322 334 313 387 355 351 320 313 383 383 383 382 327 260 387 253 369 324 410 310 330 335 337 331 312 312 323 373 373 373 373 373 379 288	1,750 1,518 1,548 1,645 2,066 1,883 1,641 1,420 1,615 1,853 1,555 1,382 1,709 1,359 1,381 1,553 1,319 2,008 1,846 1,570 2,053 1,750 1,773 1,883 1,487 1,713 1,690	33 52 51 100 26 50 69 74 70 47 79 62 83 63 81 87 62 86 25 27 39 33 34 42 62 44 45 88 59	343 578 483 725 205 367 516 690 672 363 489 614 765 594 830 1,048 586 908 217 319 535 305 287 375 283 363	2,093 2,096 2,031 2,377 2,271 2,250 2,157 2,110 2,287 2,147 2,169 2,147 2,303 2,189 2,429 2,139 2,227 2,225 2,165 2,105 2,303 2,189 2,142 2,105
2004 Tik Ed. 2003 Lall Jara Ah. De Prin 2002 Prin 2002 Prin 2002 Prin 2009 Ed. Ma 2000 Ed.	di Barber, N.Y. Giants	322 334 313 387 355 351 313 383 320 313 383 372 260 387 253 369 324 392 392 313 313 313 313 313 313 313 31	1,548 1,645 2,066 1,883 1,641 1,420 1,615 1,853 1,683 1,555 1,382 1,709 1,359 1,381 1,553 1,319 2,008 1,846 1,570 2,053 1,773 1,883 1,487 1,773 1,883	51 100 26 50 69 74 70 47 79 62 83 81 87 62 25 27 39 33 42 62 44 58	483 725 205 367 516 690 672 363 489 614 765 594 830 1,048 586 908 217 319 535 305 287 375 283 363	2,031 2,370 2,271 2,255 2,157 2,110 2,287 2,216 2,147 2,303 2,189 2,429 2,139 2,227 2,105 2,105 2,105 2,105 2,138 2,227 2,166 2,105 2,168 2,105 2,168 2,105 2,168 2,105 2,168 2,105 2,168 2,105 2,168 2,105 2,168 2,105 2,168 2,105 2,168 2,105
2003 Lal     Jar     Ahn     De     Pri     Ricc     Lal     2001 Pri     Ma     2000 Ed     Ma     1999 Mar     Ter     Jar     Jar     1997 Bal     1997 Bal     1994 Er     1994 Ter     1998 Fer     1998 Fer     1994 Er     1995 Er     1994 Er     1995 Er     1994 Er     1984 Er     1985 Mar     1981 Ro     80 Er     1985 Mar     1981 Will     1984 Fr     1985 Mar     1981 Will     1984 Will     1984 Will     1987 Will     1988 Wi	Ďainian Tomlinson, S.D. Chargers² mal Lewis, Bal. Ravens man Green, Green Bay.  uuce McAllister, New Orleans iest Holmes, Kansas City³ iest Holmes, Kansas City³ iest Holmes, Kansas City³ iest Holmes, Kansas City² iest Holmes, Kansas City² iest Holmes, Kansas City² iest Holmes, Kansas City arshall Faulk, St.L. Rams⁴ igerrin James, Indianapolis² arshall Faulk, St.L. Rams³ arshall Faulk, St.L. Rams³ arshall Faulk, St.L. Rams³ irshall Faulk, Indianapolis irrell Davis, Denver² mal Anderson, Atlanta irrison Hearst, San Francisco irry Sanders, Detroit³ irrell Davis, Denver irrell Davis, Denver irrell Davis, Denver irrell Davis, Denver irrell Davis, Denver irrell Tavis, Denver irr	313 387 355 351 320 320 313 383 372 327 260 387 253 253 253 253 369 310 310 310 313 313 313 313 314 315 316 317 317 318 318 319 319 319 319 319 319 319 319	1,645 2,066 1,883 1,641 1,420 1,615 1,853 1,555 1,382 1,709 1,359 1,381 1,553 1,319 2,008 1,846 1,570 2,053 1,750 1,773 1,883 1,487 1,713 1,690	100 26 50 69 74 70 47 79 62 83 63 81 87 62 25 27 39 33 42 62 44 58 59	725 205 367 516 690 672 363 489 614 765 594 830 1,048 586 908 217 319 535 305 287 375 283 363	2,370 2,271 2,250 2,157 2,110 2,287 2,216 2,172 2,169 2,147 2,303 2,189 2,429 2,139 2,227 2,225 2,165 2,105 2,388 2,037 2,148 2,166 2,113 2,166 2,166 2,176
Jar Ah Ah Per Ah Ah Ah Ah Ah Ah Ah Ah Ah Ah Ah Ah Ah	mal Lewis, Bal. Ravens  man Green, Green Bay.  euce McAllister, New Orleans lest Holmes, Kansas City³.  lest Holmes, Kansas City³.  lest Holmes, Kansas City³.  lest Holmes, Kansas City³.  lest Holmes, Kansas City.  arshall Faulk, St.L. Rams⁴.  Igerrin James, Indianapolis²  arshall Faulk, St.L. Rams³.  arshall Faulk, St.L. Rams³.  dgerrin James, Indianapolis.  arshall Faulk, Indianapolis.  arshall Faulk, Indianapolis.  arrell Davis, Denver².  mal Anderson, Atlanta  arrison Hearst, San Francisco.  arry Sanders, Detroit²  arrell Davis, Denver  mnitt Smith, Dal. Cowboys²  arry Sanders, Detroit  murman Thomas, Buffalo³  mnitt Smith, Dal. Cowboys.  mry Foster, Pittsburgh.  uurman Thomas, Buffalo.	387 355 351 320 313 383 383 372 260 387 253 253 253 369 324 410 310 335 335 337 311 312 327 327 327 327 329 329 329 329 330 340 340 340 340 340 340 340	2,066 1,883 1,641 1,420 1,615 1,853 1,683 1,555 1,382 1,709 1,359 1,381 1,553 1,319 2,008 1,846 1,570 2,053 1,773 1,883 1,487 1,713 1,690	26 50 69 74 70 47 79 62 83 83 83 81 87 62 86 25 27 39 33 42 62 44 45 88 59	205 367 516 690 672 363 489 614 765 594 830 1,048 586 908 217 319 535 305 287 375 283 626 335	2,271 2,250 2,157 2,110 2,287 2,172 2,169 2,147 2,303 2,189 2,429 2,139 2,227 2,225 2,165 2,105 2,358 2,038 2,148 2,143 2,148 2,152 2,166 2,173 2,148 2,166 2,113 2,166 2,113 2,166 2,113 2,166 2,113 2,166 2,113 2,166 2,113 2,166 2,169 2,169 2,169 2,173
Ah De Pri	man Green, Green Bay	355 351 320 313 383 372 260 387 253 369 324 392 392 310 310 335 369 377 311 312 373 373 373 374 375 385 387 387 387 387 387 387 387 387	1,883 1,641 1,420 1,615 1,853 1,683 1,555 1,382 1,709 1,359 1,381 1,553 1,319 2,008 1,846 1,570 2,053 1,773 1,883 1,487 1,773 1,883 1,487 1,713	50 69 74 70 47 79 62 83 83 81 87 62 86 25 27 39 33 42 62 44 58	367 516 690 672 363 489 614 765 594 830 1,048 586 908 217 319 535 305 287 375 283 626 335	2,250 2,157 2,110 2,287 2,216 2,172 2,169 2,147 2,303 2,189 2,429 2,139 2,227 2,225 2,165 2,105 2,303 2,148 2,214 2,166 2,113 2,166 2,113 2,048
De Pri   Pri	euce McAllister, New Orleans lest Holmes, Kansas City² lest Holmes, Kansas City² lest Holmes, Kansas City² lest Holmes, Mansas City² lest Holmes, Mansas City² lest Holmes, Kansas City lest Holmes, Kansas City lest Holmes, Kansas City lest Holmes, Kansas City lest Holmes, Indianapolis² lest Holmes, Indianapolis² lest Haulk, St.L. Rams³ lest Haulk, St.L. Rams³ legerrin James, Indianapolis legerrin James, Indianapolis legerrin James, Indianapolis legerrin James, Indianapolis legerrin James, Indianapolis legerrin James, Indianapolis legerrin James, Indianapolis legerrin James, Indianapolis legerrin James, Denver² legerrin James, Jenvier² legerrin Je	351 320 313 383 372 260 387 253 253 369 324 392 410 310 335 369 377 331 312 373 373 373 373 373 373 373 373 374 375 377 377 377 377 377 377 377 377 377	1,641 1,420 1,615 1,853 1,683 1,555 1,382 1,709 1,359 1,381 1,553 1,319 2,008 1,846 1,570 2,053 1,750 1,773 1,883 1,487 1,713 1,690	69 74 70 47 79 62 83 81 87 62 25 27 39 33 42 62 44 58	516 690 672 363 489 614 765 594 830 1,048 586 908 217 319 535 305 287 375 283 626 335	2,157 2,110 2,287 2,216 2,172 2,169 2,147 2,303 2,189 2,429 2,139 2,227 2,105 2,105 2,105 2,105 2,138 2,148 2,105 2,139 2,148 2,105 2,148 2,166 2,113 2,166 2,113 2,166 2,113 2,166 2,113 2,166 2,113 2,166 2,172 2,166 2,172
Pri- 2002 Pri- Ric Lal 2001 Pri- Ma 2000 Ed Min Pri- Ma 2000 Ed Min Pri- Ma 2000 Ed Min Pri- Ma 2000 Ed Min Pri- Min Pri	iest Holmes, Kansas City³ iest Holmes, Kansas City² cky Williams, Miami Dainian Tomlinson, S.D. Chargers iest Holmes, Kansas City iest Holmes, Kansas City iest Holmes, Kansas City iest Holmes, Kansas City iest Holmes, Kansas City iest Holmes, Indianapolis² iest Holmes, Indianapolis² iestall Faulk, St.L. Rams³ iestall Faulk, St.L. Rams² iestall Faulk, Indianapolis iestall Faulk, Indianapolis iertell Davis, Denver² imal Anderson, Atlanta iertell Davis, Denver iertell Davis iertell Davis iertell Davis	320 313 383 372 260 253 253 369 310 310 335 337 331 312 373 390 288	1,420 1,615 1,853 1,683 1,555 1,382 1,709 1,381 1,553 1,319 2,008 1,846 1,570 2,053 1,750 1,773 1,883 1,487 1,713	74 70 47 79 62 83 63 81 87 62 25 27 39 33 42 62 44 58	690 672 363 489 614 765 594 830 1,048 586 908 217 319 535 305 287 375 283 626 335	2,110 2,287 2,216 2,177 2,169 2,144 2,303 2,188 2,429 2,225 2,105
2002 Pri Ric Lal Lal Lal Lal Lal Lal Lal Lal Lal Lal	iest Holmes, Kansas City²	313 383 383 372 327 260 387 253 253 253 369 324 410 310 330 335 337 331 312 312 373 373 390 288	1,615 1,853 1,683 1,555 1,382 1,709 1,359 1,381 1,553 1,319 2,008 1,846 1,570 2,053 1,750 1,773 1,883 1,487 1,487 1,713	70 47 79 62 83 63 81 87 62 86 25 27 39 33 42 62 44 58 59	672 363 489 614 765 594 830 1,048 586 908 217 319 535 305 287 375 283 626 335	2,287 2,117 2,175 2,166 2,144 2,303 2,188 2,429 2,133 2,227 2,225 2,165 2,105 2,358 2,037 2,148 2,166 2,113 2,146 2,113 2,146 2,113 2,146 2,113 2,146 2,113 2,147 2,147 2,147 2,157
Lal 2001 Pri Ma 2000 Ed Ma 1999 Mar 1999 Mar 1999 Mar 1999 Mar 1995 Em 1995 Em 1994 Bal 1992 Thi 1998 Ro Wa 1984 Eri 1985 Mar 1984 Eri 1985 Mar 1984 Eri 1985 Mar 1984 Eri 1987 Wa 1987 Wa 1988 Wa 1988 Wa 1988 Wa 1988 Wa 1988 Wa 1988 Wa 1988 Wa 1989 Wa 198 Wa 1989 Wa 1989 Wa 1989 Wa 1989 Wa 1989 Wa 1989 Wa 1989 Wa 1989	Dáinian Tomlinson, S.D. Chargers lest Holmes, Kansas City arshall Faulk, St.L. Rams <sup>4</sup> Igerrin James, Indianapolis <sup>2</sup> arshall Faulk, St.L. Rams <sup>3</sup> arshall Faulk, St.L. Rams <sup>2</sup> dgerrin James, Indianapolis. arshall Faulk, Indianapolis. arshall Faulk, Indianapolis. arshall Faulk, Indianapolis. arrell Davis, Denver <sup>2</sup> mal Anderson, Atlanta arrison Hearst, San Francisco arry Sanders, Detroit <sup>2</sup> arrell Davis, Denver arritt Smith, Dal. Cowboys <sup>2</sup> arry Sanders, Detroit arran Thomas, Buffalo <sup>2</sup> arritt Smith, Dal. Cowboys arry Foster, Pittsburgh. arry Foster, Pittsburgh. arry Foster, Pittsburgh. arry Foster, Pittsburgh. arry Hoster, Pittsburgh. arry Foster, Pittsburgh.	372 327 260 387 253 253 369 324 392 410 310 335 369 369 377 331 312 373 373 373 373 373 373 373 379 379 379	1,683 1,555 1,382 1,709 1,359 1,381 1,553 1,319 2,008 1,846 1,570 2,053 1,750 1,773 1,883 1,487 1,713 1,690	79 62 83 63 81 87 62 86 25 27 39 33 42 62 44 58	489 614 765 594 830 1,048 586 908 217 319 535 305 287 375 283 626 335	2,172 2,169 2,147 2,303 2,189 2,429 2,139 2,227 2,165 2,105 2,358 2,037 2,148 2,166 2,113 2,048
2001 Pri Ma 2000 Edi Malana 1999 Ma *EC 1998 Ma Ter Jar Ga 1997 Bai 1994 Bai 1992 Thi 1994 He Em Bai 1991 Thi 1988 Ro Eri He 1986 Eri 1985 Malana 1981 Will Wa 1981 Will 1981 Will 1987 Will 1987 Will 1987 Wa 1987 Wa 1988 Will 1988 Ro O	iest Holmes, Kansas City	327 260 387 253 253 369 310 310 310 335 369 377 331 312 373 373 390 288	1,555 1,382 1,709 1,389 1,381 1,553 1,319 2,008 1,846 1,570 2,053 1,750 1,773 1,883 1,487 1,487 1,713	62 83 63 81 87 62 86 25 27 39 33 42 62 44 58	614 765 594 830 1,048 586 908 217 319 535 305 287 375 283 626	2,169 2,147 2,303 2,189 2,429 2,139 2,227 2,255 2,165 2,105 2,105 2,358 2,037 2,148 2,166 2,1113 2,048
Made	arshall Faulk, St.L. Rams <sup>4</sup> (gerrin James, Indianapolis <sup>2</sup> arshall Faulk, St.L. Rams <sup>3</sup> arshall Faulk, St.L. Rams <sup>3</sup> dgerrin James, Indianapolis arshall Faulk, Indianapolis arshall Faulk, Indianapolis arrell Davis, Denver <sup>2</sup> mal Anderson, Atlanta arrison Hearst, San Francisco arry Sanders, Detroit <sup>2</sup> arrell Davis, Denver mnitt Smith, Dal. Cowboys <sup>2</sup> arry Sanders, Detroit arry Sanders, Detroit arry Sanders, Detroit arry Sanders, Detroit arry Sanders, Detroit arry Sanders, Detroit arry Sanders, Detroit arry Sanders, Detroit arry Sanders, Detroit arry Sanders, Detroit arry Foster, Pittsburgh. arry Foster, Pittsburgh. arry Foster, Pittsburgh. arry Foster, Pittsburgh. arry Foster, Pittsburgh. arry Foster, Pittsburgh. arry Foster, Pittsburgh.		1,382 1,709 1,359 1,381 1,553 1,319 2,008 1,846 1,570 2,053 1,750 1,773 1,883 1,487 1,713	83 63 81 87 62 86 25 27 39 33 42 62 44 58	765 594 830 1,048 586 908 217 319 535 305 287 375 283 626 335	2,147 2,303 2,189 2,429 2,139 2,227 2,105 2,105 2,358 2,037 2,148 2,166 2,113
2000 Edi Ma 1999 Malan 1997 Palan 1997 Err 1995 Err 1994 Bal 1992 Thir 2007 Palan 1994 Bal 1994 Bal 1994 Bal 1994 Bal 1994 Bal 1995 Err 1986 Erri 1988 Ro Erri 1985 Maa Ro Wa 1984 Erri 1985 Wal 1983 *Er Will Will 1997 Will 1997 Will 1997 Will 1997 Will	Igerrin James, Indianapolis² arshall Faulk, St.L. Rams³ arshall Faulk, St.L. Rams² dgerrin James, Indianapolis. arshall Faulk, Indianapolis. arshall Faulk, Indianapolis arrell Davis, Denver² mal Anderson, Atlanta. arrison Hearst, San Francisco arry Sanders, Detroit² arrell Davis, Denver mmitt Smith, Dal. Cowboys² arry Sanders, Detroit aurman Thomas, Buffalo³ amritt Smith, Dal. Cowboys arry Foster, Pittsburgh. arry Foster, Pittsburgh. arry Foster, Pittsburgh. arry Foster, Pittsburgh. arry Foster, Pittsburgh. arry Foster, Pittsburgh. arry Foster, Pittsburgh. arry Foster, Pittsburgh. arry Foster, Pittsburgh. arry Foster, Pittsburgh. arry Foster, Pittsburgh. arry Foster, Pittsburgh. arry Foster, Pittsburgh. arry Foster, Pittsburgh. arry Foster, Pittsburgh.	387 253 253 369 324 392 310 310 335 369 377 331 312 373 373 373 373 373 379 288	1,709 1,359 1,381 1,553 1,319 2,008 1,846 1,570 2,053 1,750 1,773 1,883 1,487 1,713 1,690	63 81 87 62 86 25 27 39 33 42 62 44 58 59	594 830 1,048 586 908 217 319 535 305 287 375 283 626 335	2,303 2,189 2,429 2,139 2,227 2,225 2,165 2,358 2,037 2,148 2,166 2,113 2,048
Manus Manus	arshall Faulk, St.L. Rams³ arshall Faulk, St.L. Rams² dgerrin James, Indianapolis arshall Faulk, Indianapolis arshall Faulk, Indianapolis arrell Davis, Denver² mal Anderson, Atlanta arrison Hearst, San Francisco arry Sanders, Detroit² arrell Davis, Denver amitt Smith, Dal. Cowboys² arry Sanders, Detroit arran Thomas, Buffalo² annut Smith, Dal. Cowboys array Sanders, Detroit array Sanders, Detroit array Sanders, Detroit array Sanders, Detroit array Sanders, Detroit array Sanders, Detroit array Sanders, Detroit array Sanders, Detroit array Sanders, Detroit array Sanders, Detroit array Sanders, Detroit array Sanders, Detroit array Sanders, Detroit	253 253 369 324 392 410 310 335 369 369 377 331 312 373 373 373 373 379 288	1,359 1,381 1,553 1,319 2,008 1,846 1,570 2,053 1,750 1,773 1,883 1,487 1,713 1,690	81 87 62 86 25 27 39 33 42 62 44 58	830 1,048 586 908 217 319 535 305 287 375 283 626 335	2,189 2,429 2,139 2,227 2,225 2,165 2,105 2,358 2,037 2,148 2,166 2,113 2,048
1999 Ma *Ect 1998 Ma Ter Jar Ga 1997 Bai 1997 Err 1995 Err 1994 Bar 1992 Thir 20 Err 1988 Ro Err 1988 Ro Wa 1981 Erri 1985 Mar 1984 Fari Wa 1988 Will 1989 W	arshall Faulk, St.L. Rams² dgerrin James, Indianapolis. arshall Faulk, Indianapolis. arshall Faulk, Indianapolis. arrell Davis, Denver² mal Anderson, Atlanta. arrison Hearst, San Francisco arry Sanders, Detroit² arrell Davis, Denver armitt Smith, Dal. Cowboys² arry Sanders, Detroit aurman Thomas, Buffalo² arry Foster, Pittsburgh. arry Foster, Pittsburgh. arry Foster, Pittsburgh. arry Foster, Pittsburgh. arry Foster, Pittsburgh. arry Foster, Pittsburgh. arry Foster, Pittsburgh.	253 369 324 392 410 310 310 335 369 377 331 312 312 373 390 288	1,381 1,553 1,319 2,008 1,846 1,570 2,053 1,750 1,773 1,883 1,487 1,713 1,690	87 62 86 25 27 39 33 42 62 44 58 59	1,048 586 908 217 319 535 305 287 375 283 626 335	2,429 2,139 2,227 2,225 2,165 2,105 2,358 2,037 2,148 2,166 2,113 2,048
**Ec   1998   Mar   1997   Mar   1997   Mar   1998   Mar   1992   Mar   1994   Mar   1998   Mar   1998   Mar   1998   Mar   Ma	dgerrin James, Indianapolis	369 324 410 310 335 335 369 377 331 312 373 390 288	1,553 1,319 2,008 1,846 1,570 2,053 1,750 1,773 1,883 1,487 1,773 1,690	62 86 25 27 39 33 42 62 44 58	586 908 217 319 535 305 287 375 283 626 335	2,139 2,227 2,225 2,165 2,105 2,358 2,037 2,148 2,166 2,113 2,048
1998 Ma Ter Jar Jar Ga Ga 1997 Bal Ter 1995 Em 1994 Bal 1992 Thi Em Bal 1992 Thi 1988 Ro Eri He 1986 Eri 1985 Ma Ro Wa 1984 Eri Jar Wa 1984 Wi 1983 *Er Wa 1981 Wil 1987 Wi 1987 Wi 1987 O	arshall Faulk, Indianapolis. rrell Davis, Denver²	324 392 410 310 335 369 377 331 312 312 373 390 288	1,319 2,008 1,846 1,570 2,053 1,750 1,773 1,883 1,487 1,713 1,690	86 25 27 39 33 42 62 44 58	908 217 319 535 305 287 375 283 626 335	2,227 2,225 2,165 2,105 2,358 2,037 2,148 2,166 2,113 2,048
Ter Jar Ga Ga Ga Ga Ga Ga Ga Ga Ga Ga Ga Ga Ga	rrell Davis, Denver <sup>2</sup> mal Anderson, Atlanta arrison Hearst, San Francisco irry Sanders, Detroit <sup>2</sup> . rrell Davis, Denver nmitt Smith, Dal. Cowboys <sup>2</sup> irry Sanders, Detroit irry Sanders, Detroit irry Santin, Dal. Cowboys irry Foster, Pittsburgh irry Foster, Pittsburgh irry Foster, Pittsburgh irry Foster, Pittsburgh irry Foster, Pittsburgh irry Foster, Pittsburgh	392 410 310 335 369 377 331 312 373 390 288	2,008 1,846 1,570 2,053 1,750 1,773 1,883 1,487 1,713 1,690	25 27 39 33 42 62 44 58 59	217 319 535 305 287 375 283 626 335	2,225 2,165 2,105 2,358 2,037 2,148 2,166 2,113 2,048
Jar Ga Ga Ga Ga Ga Ga Ga Ga Ga Ga Ga Ga Ga	mal Anderson, Atlanta		1,846 1,570 2,053 1,750 1,773 1,883 1,487 1,713 1,690	27 39 33 42 62 44 58 59	319 535 305 287 375 283 626 335	2,165 2,105 2,358 2,037 2,148 2,166 2,113 2,048
1997 Bai Ter 1995 Em 1994 Bai 1992 Thi Em Bai 1991 Thi 1988 Ro Eri He 1986 Eri 1985 Ma Ro Wa 1984 Eri Wii 1983 *Er Wii 1987 Wii 1987 Wii	ury Sanders, Detroit <sup>2</sup> rrell Davis, Denver nmitt Smith, Dal. Cowboys <sup>2</sup> rry Sanders, Detroit urman Thomas, Buffalo <sup>2</sup> nmitt Smith, Dal. Cowboys urry Foster, Pittsburgh. urman Thomas, Buffalo	335 369 377 331 312 373 390 288	2,053 1,750 1,773 1,883 1,487 1,713	33 42 62 44 58 59	305 287 375 283 626 335	2,358 2,037 2,148 2,166 2,113 2,048
Ter 1995 Err 1994 Bai 1992 Thi 1992 Thi 1998 Ro Eri 1985 Mar 1981 Err War 1984 Err War 1983 "Err War 1984 Err War 1983 "Err War 1984 Will 1997 Will 1997 Will 1997 Will 1997 War 1997 W	rréll Davis, Denver nmitt Smith, Dal. Cowboys² urman Thomas, Buffalo² nritt Smith, Dal. Cowboys ury Foster, Pittsburgh urman Thomas, Buffalo		1,750 1,773 1,883 1,487 1,713 1,690	42 62 44 58 59	287 375 283 626 335	2,037 2,148 2,166 2,113 2,048
1995 Em 1994 Bal 1992 Thi Em 1991 Thi 1988 Ro Eri 1986 Eri 1985 Mark Ro Wa 1984 Eri Wil Wil 1984 Will 1984 Will 1987 Wil 1987 Wil 1987 Will 1987 Will 1989 Will 1980 W	nmitt Smith, Dal. Cowboys <sup>2</sup>	377 331 312 373 390 288	1,773 1,883 1,487 1,713 1,690	62 44 58 59	375 283 626 335	2,148 2,166 2,113 2,048
1994 Bai 1992 Thi Em Bai 1991 Thi 1988 Ro Eri Hel 1986 Eri 1985 Ma Ro Wa 1984 Eri Jar Wa 1983 *Er Wa 1983 Will 1997 Will 19979 Will 19979 O.	urry Sanders, Detroit	331 312 373 390 288	1,883 1,487 1,713 1,690	44 58 59	283 626 335	2,166 2,113 2,048
1992 Thin Err Bail 1991 Thin 1988 Ro Eri He 1986 Eri 1985 Ma Ro Wa 1984 Eri Jar Wa 1981 *Er William Wa 1981 William Wi	urman Thomas, Buffalo²nnitt Smith, Dal. Cowboys	312 373 390 288	1,487 1,713 1,690	58 59	626 335	2,113 2,048
Em Bai   B	nmitt Smith, Dal. Cowboysry Foster, Pittsburghury Foster, Pittsburghurman Thomas, Buffalo	373 390 288	1,713 1,690	59	335	2,048
Bai	ırry Foster, Pittsburghurman Thomas, Buffalo	390 288	1,690			
1991 Thi 1988 Ro Eri- Hel 1986 Eri- 1985 Man Ro Wa 1984 Eri- Jar Wa 1983 *Er Wil 1979 Wil 1977 Wa 1977 O.	urman Thomas, Buffalo	288				
1988 Ro Eri He 1986 Eri He 1986 Eri He 1985 Ma Ro Wa 1984 Eri Jar Wa 1983 *Er Wa 1981 Will 1981 Will 1987 Will 1987 Will 1987 Wal 1987 O			1.407	62	344 631	2,034
Eri. He 1986 Eri 1985 Ma Roo Wa 1984 Eri. Jar Wa 1983 Eri. Wii Wa 1987 Wii 1987 Wii 1997 Wii 1977 Wa 1977 Wa		310	1,502	76	534	2,036
Hele Hele Friedren Hele Friedr	ic Dickerson, Indianapolis <sup>4</sup>		1,659	36	377	2,036
1985 Ma Ro Wa 1984 Eri Jar Wa 1983 *Er Wil Wa 1981 Wil 1979 Wil 1977 Wa 1975 O	erschel Walker, Dal. Cowboys		1,514	53	505	2,019
Ro Wa 1984 Erid Jar Wa 1983 *Er Will Wa 1981 Will 1979 Will 1977 Wa 1975 O	ic Dickerson, L.A. Rams <sup>3</sup>	404	1,821	26	205	2,026
Wa 1984 Eri  Jar  Wa 1983 *Er  Wil  Wa 1981 Wil 1979 Wil 1977 Wa 1975 O.	arcus Allen, L.A. Raiders		1,759	67	555	2,314
1984 Eri Jar Wa 1983 *Er Wil Wa 1981 Wil 1979 Wil 1977 Wa 1975 O.	oger Craig, San Francisco		1,050	92	1,016	2,066
Jar Wa 1983 *Er Wil Wa 1981 Wil 1979 Wil 1977 Wa 1975 O.	alter Payton, Chi. Bears <sup>4</sup> ic Dickerson, L. A. Rams <sup>2</sup>		1,551	49 21	483 139	2,034 2,244
Wa 1983 *Er Wil Wa 1981 Wil 1979 Wil 1977 Wa 1975 O	mes Wilder, Tampa Bay		2,105 1,544	85	685	2,244
1983 *Er Wil Wa 1981 Wil 1979 Wil 1977 Wa 1975 O	alter Payton, Chi. Bears <sup>3</sup>		1,684	45	368	2,052
Wil Wa 1981 Wil 1979 Wil 1977 Wa 1975 O	ric Dickerson, L.A. Rams		1.808	51	404	2,212
Wa 1981 Wil 1979 Wil 1977 Wa 1975 O	illiam Andrews, Atlanta <sup>2</sup>		1,567	59	609	2.176
1979 Wil 1977 Wa 1975 O.,	alter Payton, Chi. Bears <sup>2</sup>		1,421	53	607	2,028
1977 Wa 1975 O	illiam Andrews, Atlanta	289	1,301	81	735	2,036
1975 O.J	ilbert Montgomery, Philadelphia		1,512	41	494	2,006
	alter Payton, Chi. Bears		1,852	27	269	2,121
	J. Simpson, Buffalo <sup>2</sup>		1,817	28	426	2,243
	J. Simpson, Buffalo		2,003	6	70	2,073
	n Brown, Cle. Brownson of professional football. NOTE: Numeral in superscript inc		1,863 umber player a	24 accomplished fea	268 nt.	2,131
300 SCF	RIMMAGE YARDS GAINED IN A GAME					
Date	Player, Team, Opponent	At		Yards		TD
Nov. 27, 20				303		2
Oct. 2, 201				300		1
Nov. 8, 201				306		0
Oct. 27, 20 Nov. 4, 200				329 315		3
Nov. 4, 200 Nov. 24, 20				307		3
Nov. 24, 20 Nov. 26, 19				336		ა 1
Dec. 22, 19				309		2
Dec. 22, 17 Dec. 10, 19	985 Stephone Paige, Kansas City vs. S.D. Charneres	3	0	330		5
Dec. 3, 195				302		4
Nov. 22, 19 *First seaso	961 Billy Cannon, Hou. Oilers vs. N.Y. Titans		0	303		1





## **OUTSTANDING PERFORMERS** TOP 20 LEADERS IN PASSES COMPLETED TOP 20 LEADERS IN TOUCHDOWN PASSES Drew Brees......571 3 Brett Favre......6,300 Peyton Manning.....539 Brett Favre......508 Peyton Manning......6,125 5 Aaron Rodgers .......475 Ben Roethlisberger.....5,440 Philip Rivers......421 8 Ben Roethlisberger......418 9 10. 10. Eli Manning......366 11 Fran Tarkenton......342 Matthew Stafford......333 12 12 13. 13. Russell Wilson......308 14 Carson Palmer......3.941 14 John Elway .......300 15 15 16. Drew Bledsoe .......3,839 Warren Moon......291 Johnny Unitas......290 17 Vinny Testaverde ......3,787 17 18 Fran Tarkenton......3,686 18 Vinny Testaverde ......275 19. Joe Montana......273 20 Joe Montana......3,409 Dave Krieg......261 TOP 20 LEADERS IN PASSING YARDS **TOP 20 LEADERS IN RECEIVING YARDS** Tom Brady ......89,214 Jerry Rice ......22,895 2. Larry Fitzgerald......17,492 Peyton Manning......71,940 Brett Favre......71,838 5. Ben Roethlisberger......64,088 Philip Rivers......63,440 7 Tim Brown.......14,934 8 Dan Marino ......61,361 Steve Smith ......14,731 Aaron Rodgers ......59,055 Marvin Harrison ......14,580 10 Reggie Wayne ......14,345 Matthew Stafford......52,082 Andre Johnson ......14,185 John Elway ......51,475 James Lofton ......14,004 12 12 13 Warren Moon .......49,325 13. 14. Fran Tarkenton......47.003 Anguan Boldin ......13,779 14 Henry Ellard......13,777 15. Carson Palmer......46,247 15. 16. 16. Drew Bledsoe......44,611 17 17 18. 19. Joe Flacco .......42,320 19 20. 20 Jason Witten......13,046 **TOP 20 SCORERS** TD FG PAT Player Years TP 0 599 874 2,673 565 849 2.544 3. Gary Anderson ......23 538 820 2,434 4 Jason Hanson ......21 495 665 2.150 5 John Carney ......23 478 628 2,062 471 591 2.004 6. 335 943 2,002 8 Jason Elam ......17 0 436 675 1.983 John Kasay ......20 461 587 1 970 Robbie Gould ......18 447 620 1,961 10 11. 395 733 1,918 Sebastian Janikowski ......18 436 605 1.913 12. 699 13 302 1,875 Phil Dawson ......20 441 518 1.847 14. 397 15 567 1,758 638 366 1,736 Λ 16. 17 386 563 1,721 383 562 1,711 18 373 580 1,699 361 604 1.687





1. Journal of the state of the	or Touchdown scorers  erry Rice mmitt Smith Dainian Tomlinson andy Moss errell Owens larcus Allen larshall Faulk erris Carter larvin Harrison m Brown drian Peterson lalter Payton erry Fitzgerald ntonio Gates obn Riggins enny Moore haun Alexander ony Gonzalez erry Sanders m Brown on Hutson  ORUSHERS  mmitt Smith lalter Payton latter Payton erry Sanders m Brown on Hutson  ORUSHERS  mmitt Smith lalter Payton erank Gore emmitt Smith lalter Payton erank Gore	Years 		Rush 10 164 145 0 3 123 100 0 0 106 120 110 0 0 104 63 100 0 99 1 3  Yards	Rec. 197 11 17 156 153 21 36 130 128 20 6 15 121 116 12 48 12 111 10 100 99	Returns  1 0 0 1 0 1 0 1 0 0 1 0 0 0 0 0 0 0 0	T 200 177 166 159 159 159 159 159 159 159 159 159 159
2. E 3. Li 4. R 6. C 1. C 1. C 1. C 1. C 1. C 1. C 1. C	mmitt Smith	Years 		164 145 0 3 123 100 0 0 106 120 110 0 0 104 63 100 0 99	11 17 156 153 21 36 130 128 20 6 15 121 116 12 48 12 111 10 100 99	0 0 1 0 1 0 0 0 0 0 0 0 0 0 0 0 0 0 0 0	177 166 199 199 144 133 122 122 122 121 111 111 111 100 100
3. Li 4. R 5. Te 6. Te 7. M 8. C 7. M 10. Ji 11. Li 11. Li 11. Li 11. T 12. Li 11. Li	aDainian Tomlinson	Years		145 0 3 123 100 0 0 106 120 110 0 0 104 63 100 0 99 1 3	17 156 153 21 36 130 128 20 6 15 121 116 12 48 12 111 10 100 99	0 1 0 1 0 0 0 0 0 0 0 0 0 0 0 0 0 0 0 0	160 189 189 144 133 133 132 132 132 132 131 131 141 141 151 161 161 161
4. R 5. Te 6. M 7. C 6. M 7. C 7. M 7. M 7. M 7. M 7. M 7. M 7	andy Moss surrell Owens larcus Allen larshall Faulk ris Carter larvin Harrison m Brown drian Peterson lalter Payton larry Fitzgerald lantonio Gates lantonio	Years 		0 3 123 100 0 0 106 120 110 0 0 104 63 100 0 99 1 3	156 153 21 36 130 128 20 6 15 121 116 12 48 12 111 10 100 99	1 0 1 0 1 0 0 0 0 0 0 0 0 0 0 0 0 0 0 0	18 19 14 13 13 13 12 12 12 17 17 17 17 17 11 10 10 10 10 11 11 11 11 11 11 11 11
5. Te 6. MM   7. MM   8. C   10. Ji   11. A   12. W   13. L: 13. L: 14. A   14. A   15. T   16. Le 17. S   17. S   18. Tr   19. B   10. Trop 2   12. W   13. Tr   15. Tr   16. Le 20. Ti   17. S   18. Tr   18. Tr   19. B   18. Tr   19. B   19. S	errell Owens arcus Allen arcus Allen arshall Faulk ris Carter larvin Harrison m Brown drian Peterson lafter Payton arry Fitzgerald ntonio Gates ohn Riggins enny Moore haun Alexander ony Gonzalez arry Sanders m Brown on Hutson  O RUSHERS  mmitt Smith /alter Payton	Years 		3 123 100 0 0 106 120 110 0 0 104 63 100 0 99 1 3	153 21 36 130 128 20 6 15 121 116 12 48 12 111 10 100 99	0 1 0 1 0 0 0 0 0 0 0 0 0 0 0 0 0 0 0 0	19 14 13 13 12 12 12 13 17 17 17 10 10
6. M 7. M 8. C 9. M 10. Ji 13. Li 14. A 14. A 16. Li 17. S 18. Ti 19. B 20. Ti D	larcus Allen arshall Faulk ris Carter arvin Harrison m Brown drian Peterson //alter Payton arry Fitzgerald ntonio Gates sohn Riggins enny Moore haun Alexander ony Gonzalez arry Sanders m Brown on Hutson  O RUSHERS  mmitt Smith //alter Payton	Years 		123 100 0 0 106 120 110 0 0 104 63 100 0 99	21 36 130 128 20 6 15 121 116 12 48 12 111 10 100 99	1 0 1 0 0 0 0 0 0 0 0 0 0 0 0 0 0 0 0 0	14 1; 1; 1; 1; 1; 1; 1; 1; 1; 1, 1, 1, 1, 1, 1, 1, 1, 1, 1, 1, 1, 1,
7. M 8. C 9. M 10. Ji 12. W 13. Li 14. A Jo 16. Lo 17. S 18. To D D FOP 2: Dayer 1. E 2. W 3. Fi	larshall Faulk ris Carter larvin Harrison m Brown drian Peterson latter Payton arry Fitzgerald ntonio Gates ohn Riggins enny Moore haun Alexander ony Gonzalez arry Sanders m Brown on Hutson  O RUSHERS  mmitt Smith larvin Isarvin Isarvin larvin Isarvin Isarvin larvin Isarvin Isarvin larvin I	Years 		100 0 0 106 120 110 0 0 104 63 100 0 99 1	36 130 128 20 6 15 121 116 12 48 12 111 10 100 99	0 1 0 0 0 0 0 0 0 0 0 0 0 0 0 0 0 0 0 0	1: 1: 1: 1: 1: 1: 1: 1: 1: 1: 1: 1:
8. C 9. M 10. Ji 12. W 13. L 13. L 14. A 16. S 19. B 19. B 20. Ti D   TOP 2 Player 1. E 2. W 3. Fi	ris Carter arvin Harrison m Brown drian Peterson /alter Payton arry Flizgerald ntonio Gates ohn Riggins enny Moore haun Alexander ony Gonzalez arry Sanders m Brown on Hutson  O RUSHERS  mmitt Smith /alter Payton	Years 		0 0 106 120 110 0 0 104 63 100 0 99 1 3	130 128 20 6 15 121 116 12 48 12 111 10 100 99	1 0 0 0 0 0 0 0 0 0 0 0 0 0 0 0 0 0 0 0	1 1 1 1 1 1 1 1 1 1
9. M 10. Ji 12. W 13. Li 14. A Jo 16. Lo 17. S 18. To 19. B 20. Ti D	larvin Harrison	Years 		0 106 120 110 0 0 104 63 100 0 99 1	128 20 6 15 121 116 12 48 12 111 10 100 99	0 0 0 0 0 0 0 0 0 0 0 0 0 0 0 0 0 0 0	1 1 1 1 1 1 1 1 1 1
10. Ji A 12. W 13. La 14. A Ja 16. La 17. S 18. Ta 19. B 20. Ti D   TOP 2  Player  1. E 2. W 3. Fi	m Brown drian Peterson //alter Payton arry Fitzgerald ntonio Gates shn Riggins enny Moore haun Alexander ony Gonzalez arry Sanders m Brown on Hutson  O RUSHERS  mmitt Smith //alter Payton	Years 	9 15 17 17 16 11 11 11 Att.	106 120 110 0 0 104 63 100 0 99 1	20 6 15 121 116 12 48 12 111 10 100 99	0 0 0 0 0 0 0 0 0 0 0 0 0 0 0 0 0 0 0	1 1 1 1 1 1 1 1 1
12. W 13. Li 14. A 16. Li 17. S 18. To 19. B 20. Ti D 10. D 10. D 11. E 2. W 3. Fi	/alter Payton arry Filtzgerald ntonio Gates bhn Riggins enny Moore haun Alexander ony Gonzalez arry Sanders m Brown on Hutson  O RUSHERS  mmitt Smith /alter Payton	Years		110 0 0 104 63 100 0 99 1 3	15 121 116 12 48 12 111 10 100 99	0 0 0 0 2 0 0 0 0 4 3	1 1 1 1 1 1 1
13. Lá 14. A Jo 16. Lé 17. S 18. To 19. B 20. Ti D TOP 2 Dayer 1. E 2. W 3. Fi	arry Fitzgerald	Years 		0 0 104 63 100 0 99 1	121 116 12 48 12 111 10 100 99	0 0 0 2 0 0 0 0 4 3	1 1 1 1 1 1 1
14. A Jd 16. Le 17. S 18. To 19. B 20. Ti D  TOP 2: layer 1. E 2. W 3. Fi	ntónio Gates  ha Riggins  enny Moore  haun Alexander  ony Gonzalez  arry Sanders  m Brown  on Hutson  O RUSHERS  mmitt Smith  /alter Payton	Years 		0 104 63 100 0 99 1	116 12 48 12 111 10 100 99	0 0 2 0 0 0 4 3	1 1 1 1 1 1
John John John John John John John John	ohn Riggins  enny Moore  haun Alexander  ony Gonzalez  arry Sanders  m Brown  on Hutson  O RUSHERS  mmitt Smith  /alter Payton	Years 15 13		104 63 100 0 99 1	12 48 12 111 10 100 99	0 2 0 0 0 4 3	1 1 1 1 1
16. Le 17. S 18. To 19. B 20. Ti D TOP 2 layer 1. E 2. W 3. Fi	enny Moore	Years	12 9 17 10 17 11	63 100 0 99 1 3	48 12 111 10 100 99	2 0 0 0 4 3	1 1 1 1 1
17. S 18. To 19. B 20. Ti D TOP 2 layer 1. E 2. W 3. Fi	haun Alexander ony Gonzalez arry Sanders m Brown on Hutson  O RUSHERS  mmitt Smith /alter Payton	Years 15 13	917101711	100 0 99 1 3	12 111 10 100 99	0 0 0 4 3	1 1 1
18. To 19. B 20. Ti D OP 2: layer 1. E 2. W 3. Fi	ony Gonzalez	Years 	17 10 17 11	0 99 1 3	111 10 100 99	0 0 4 3	1 1 1
19. B 20. Ti D TOP 2 layer 1. E 2. W 3. Fi	arry Sanders m Brown on Hutson  O RUSHERS mmitt Smith /alter Payton	Years 15 13	101711 Att.	99 1 3	10 100 99	0 4 3	1 1 1
20. Ti D TOP 2: layer 1. E 2. W 3. Fi	m Brown	Years1513	17 11 Att.	1 3	100 99	4 3	1 1
OP 2 layer 1. E 2. W 3. Fi	on Hutson  O RUSHERS  mmitt Smith	Years 15 13	11 Att.	3	99	3	1
OP 2 layer 1. E 2. W 3. Fi	O RUSHERS mmitt Smith/alter Payton	Years 15 13	Att.	-			
ayer 1. E 2. W 3. Fi	mmitt Smith/alter Payton	15 13		Yards	Ava	_	
1. E 2. W 3. Fi	/alter Payton	15 13				Long	
2. W 3. Fi	/alter Payton	13		18,355	4.2	75	1
3. Fi	,		3,838	16.726	4.4	76	1
		16	3,735	16,000	4.3	80	
<ol><li>B</li></ol>	arry Sanders		3,062	15,269	5.0	85	
5. A	drian Peterson	15	3,230	14,918	4.6	90	1
6. C	urtis Martin	11	3,518	14,101	4.0	70	
	aDainian Tomlinson		3,174	13,684	4.3	85	1
	erome Bettis		3,479	13,662	3.9	71	
	ric Dickerson		2,996	13,259	4.4	85	
	ony Dorsett		2,936	12,739	4.3	99	_
	m Brown		2,359	12,312	5.2	80	1
	larshall Faulk		2,836	12,279	4.3	71 72	1
	dgerrin James arcus Allen		3,028 3,022	12,246 12,243	4.0 4.1	61	1
	ranco Harris		2,949	12,243	4.1	75	
	hurman Thomas		2,877	12,074	4.2	80	
	red Taylor		2,534	11,695	4.6	80	
	teven Jackson		2,764	11,438	4.1	59	
	ohn Riggins		2,916	11,352	3.9	66	1
	orey Dillon		2,618	11,241	4.3	96	
OP 2	0 PASS RECEIVERS						
layer		Years	No.	Yards	Avg.	Long	
	erry Rice		1,549	22,895	14.8	96	1
	arry Fitzgerald		1,432	17,492	12.2	80	1
	ony Gonzalez		1,325	15,127	11.4	73	
	ason Witten arvin Harrison		1,228	13,046	10.6	69	1
			1,102	14,580	13.2	80 80	1
	ris Carter m Brown		1,101 1,094	13,899 14,934	12.6 13.7	80	1
	errell Owens		1,074	15,934	14.8	98	1
	nguan Boldin		1,076	13,779	12.8	79	
	eggie Wayne		1,070	14,345	13.4	80	
	ndre Johnson		1,062	14,185	13.4	77	
	teve Smith		1,031	14,731	14.3	80	
	aac Bruce		1,024	15,208	14.9	80	
14. H	ines Ward	14	1,000	12,083	12.1	85	
	andy Moss		982	15,292	15.6	82	1
	randon Marshall		970	12,351	12.7	75	
	ntonio Gates		955	11,841	12.4	72	1
	ndre Reed		951	13,198	13.9	83	
	errick Mason		943	12,061	12.8	79	
20. A	rt Monk	16	940	12,721	13.5	79	



	20 INTERCEPTORS							
aye 1.	Paul Krause	Years 16	<b>No</b> . 81	Yar 1.1		<b>Avg</b> . 14.6	Long 81	-
2.	Emlen Tunnell		79	1,2		16.2	55	
3.	Rod Woodson		71	1,4		20.9	98	
1.	Dick (Night Train) Lane		68	1,2		17.8	80	
	Ken Riley		65		96	9.2	66	
١.	Charles Woodson		65		66	14.9	62	
7.	Ed Reed		64	1,5		24.8	107	
3.	Ronnie Lott		63		30	11.6	83	
٠.	Darren Sharper		63	1,4		22.4	99	
1	Dave Brown		62		98	11.3	90	
٠.	Dick LeBeau		62		62	12.3	70	
)	Emmitt Thomas		58		37	16.2	73	
3.	Mel Blount		57		36	12.9	52	
٠.	Bobby Boyd		57		94	17.4	74	
	Eugene Robinson		57		52	13.4	49	
	Johnny Robinson		57		41	13.4	57	
	Everson Walls		57		)4	8.8	40	
)	Lem Barney		56	1.0		19.2	71	
).	Pat Fischer		56		41	16.8	69	
).	Aeneas Williams		55		07	14.7	65	
١.	Aerieas Williams	14	33	0	J1	14.7	03	
P ye	20 PUNTERS (MINIMUM 250 PUNTS	) Years	No.	Yar	de	Avg.	Long	E
ye	Michael Dickson		362	17.2		47.57	69	
)	Shane Lechler		1,444	68,6		47.56	80	
3.			379	17,8		47.19	69	
	Cameron Johnston		339	15,9		47.19	72	
ļ.	Logan Cooke						72 79	
).	Tress Way		653	30,6		46.98		
).	Johnny Hekker		808	37,8		46.88	78	
7.	Marquette King		446	20,8		46.69	72	
3.	Brandon Fields		604	28,1	-	46.68	74	
9.	Andy Lee		1,466	68,4		46.66	82	
).	Bryan Anger		784	36,5		46.59	83	
1.	Thomas Morstead		798	37,1		46.54	70	
2.	Pat McAfee	8	575	26,6	69	46.38	74	
3.	Sam Martin	10	650	30,0	29	46.20	72	
4.	Corey Bojorquez	5	279	12,8	49	46.05	82	
5.	Brett Kern	15	1,006	46,1	36	45.86	79	
Ď.	Riley Dixon	7	512	23,4	31	45.76	71	
7.	Lachlan Edwards	5	376	17,1	89	45.72	70	
3.	Matt Bosher	9	489	22,3	46	45.70	69	
₹.	Britton Colquitt	11	834	37,9	03	45.45	79	
).	Donnie Jones	15	1,157	52,4	90	45.37	80	
םו	20 COMBINED YARDS GAINED				Int.	Punt	Kickoff	Fum
ye		Tot.	Rush.	Rec.	Ret.	Ret.	Ret.	F
	Jerry Rice20	23,546	645	22,895	0	0	6	
2.		23,330	1,967	2,336	0	4,999	14,014	
١.	Walter Payton13	21,803	16,726	4,538	0	0	539	
ŀ.	Emmitt Smith15	21,564	18,355	3,224	0	0	0	
).	Frank Gore16	19,992	16,000	3,985	0	0	0	
١.	Darren Sproles14	19,696	3,552	4,840	Ō	2,961	8,352	
	Tim Brown	19,682	190	14,934	0	3,320	1,235	
	Marshall Faulk	19,190	12,279	6,875	0	0	18	
). ).	Steve Smith	19,180	387	14.731	0	1,684	2,371	
'. ).	LaDainian Tomlinson	18,456	13,684	4,772	0	0	2,371	
	Barry Sanders		15,064	2,921	0	0	118	
	Herschel Walker12	18,308 18,168			0	0		
		18,168	8,225	4,859			5,084	
	Adrian Peterson15	17,808	14,918	2,474	0	0	428	
l. <u>2</u> . 3.	Maraua Allan	17,648	12,243	5,411	0	0	0	
1. <u>2</u> . 3.	Marcus Allen		68	17,492	0	0	0	
]. 3. 3. 1.	Larry Fitzgerald17	17,560	1 4 1 0 1	3,329	0	0	0	
1. 2. 3. 1. 5.	Larry Fitzgerald17 Curtis Martin11	17,421	14,101					
1. 2. 3. 4. 5. 7.	Larry Fitzgerald         17           Curtis Martin         11           Tiki Barber         10	17,421 17,359	10,449	5,183	0	1,181	544	
1. 2. 3. 1. 5. 7.	Larry Fitzgerald       17         Curtis Martin       11         Tiki Barber       10         Eric Metcalf       13	17,421 17,359 17,230	10,449 2,392	5,183 5,572	0	3,453	5,813	
1. 2. 33. 44. 55. 56.	Larry Fitzgerald         17           Curtis Martin         11           Tiki Barber         10	17,421 17,359	10,449	5,183	0			



## **OUTSTANDING PERFORMERS**

5.1

4.5

4.9

4.4

128

183

211

3.1

2.2

2.5

2.0

93.7

93.6

93.5

92.8

Playe	r		Years	Sc	rimmage Ya	rds	Rus	hing Yard	ls	Receivi	ing Yards
1.	Jerry Rice		20		23,	540		64	15		22,895
2.	Emmitt Smith		15		21,	579		18,35	55		3,224
3.	Walter Payton		13		21,	264		16,72	26		4,538
4.	Frank Gore				19,	985		16,00	00		3,985
5.	Marshall Faulk		12		19,	154		12,27	19		6,875
6.	LaDainian Tomlinson		11		18,	456		13,68	34		4,772
7.	Barry Sanders		10		18,	190		15,26	59		2,921
8.	Marcus Allen		16		17,	654		12,24	13		5,411
9.	Larry Fitzgerald		17		17,	560		$\epsilon$	8		17,492
10.	Curtis Martin		11		17,	430		14,10	)1		3,329
11.	Adrian Peterson		15		17,	392		14,91	18		2,474
12.	Thurman Thomas		13		16,	532		12,07	74		4,458
13.	Tony Dorsett		12		16,	293		12,73	39		3,554
14.	Terrell Owens		15		16,	185		25	51		15,934
15.	Tiki Barber		10		15,	632		10,44	19		5,183
16.	Edgerrin James		11		15,	610		12,24	16		3,364
17.	Randy Moss		16		15,			15			15,292
18.	Eric Dickerson				15,			13,25			2,137
19.	Isaac Bruce		16		15,	347		13	39		15,208
20.	Warrick Dunn		12		15,	306		10,96	57		4,339
ГОР	20 PASSERS			Pct.		Avg.		Pct.		Pct.	
	Player Years	Att.	Comp.	Comp.	Yards	Gain	TD	TD	Int.	Int.	Rating
1.	Patrick Mahomes6	2,993	1,985	66.3	24,241	8.10	192	6.4	49	1.6	105.7
2.	Aaron Rodgers18	7,660	5,001	65.3	59,055	7.71	475	6.2	105	1.4	103.6
3.	Deshaun Watson5	1,918	1,285	67.0	15,641	8.15	111	5.8	41	2.1	102.3
4.	Joe Burrow3	1,530	1,044	68.2	11,774	7.70	82	5.4	31	2.0	100.4
5.	Russell Wilson11	5,218	3,371	64.6	40,583	7.78	308	5.9	98	1.9	100.2
6.	Jimmy Garoppolo9	1,726	1,167	67.6	14,289	8.28	87	5.0	42	2.4	99.6
7.	Drew Brees20	10,551	7,142	67.7	80,358	7.62	571	5.4	243	2.3	98.7
8.	Dak Prescott7	3,283	2,185	66.6	24,943	7.60	166	5.1	65	2.0	97.8
9.	Kirk Cousins11	4,866	3,249	66.8	37,140	7.63	252	5.2	105	2.2	97.8
10.	Tom Brady23	12,050	7,753	64.3	89,214	7.40	649	5.4	212	1.8	97.2
11.	Tony Romo13	4,335	2,829	65.0	34,183	7.89	248	5.7	117	2.7	97.1
12.	Steve Young15	4,149	2,667	64.0	33,124	7.98	232	5.6	107	2.6	96.8
13.	Lamar Jackson5	1,655	1,055	63.7	12,209	7.38	101	6.1	38	2.3	96.7
14.	Peyton Manning17	9,380	6,125	65.0	71,940	7.67	539	5.7	251	2.7	96.5
15.	Justin Herbert3	1,966	1,316	66.9	14,089	7.17	94	4.8	35	1.8	96.2
					4.5 4.4()	7 00	421				
16. 17	Philip Rivers17	8,134	5,277	64.9 66.0	63,440	7.80	208	5.2 5.1	209	2.6	95.2 93.7

1,500-or-more attempts. The passer ratings are based on performance standards established for completion percentage, interception percentage, touchdown percentage, and average gain.

66.0

65.6

64.4

64.2

32,344

62,792

64,088

25,854

7.95

7.42

7.59

7.38

208

381

418

155



18.

19.

20.

Jared Goff.....

Kurt Warner.....12

Matt Ryan .....15

Ben Roethlisberger..18

4,070

8,464

8,443

3,502

2,666

5,551

5,440

2,250



laye	20 KICKOFF RETURNERS (	Years	No.	Yards	Avg.	Long	Т
1.	Gale Sayers		91	2,781	30.6	103	
2.	Lynn Chandnois	7	92	2,720	29.6	93	
3.	Cordarrelle Patterson	10	266	7,836	29.5	109	
4.	Joe McKnight		79	2,270	28.7	107	
5.	Abe Woodson		193	5,538	28.7	105	
6.	Buddy Young		90	2,514	27.9	104	
7. 8.	Travis Williams Joe Arenas		102 139	2,801 3,798	27.5 27.3	105 96	
o. 9.	Clifton Smith		75	2.038	27.3	90 97	
0.	Percy Harvin		152	4,127	27.2	105	
1.	Clarence Davis		79	2,140	27.1	76	
2.	Jacoby Jones		183	4,940	27.0	108	
3.	Steve Van Buren	8	76	2,030	26.7	98	
4.	Lenny Lyles	12	81	2,161	26.7	103	
5.	Quintin Demps		110	2,931	26.6	100	
6.	Mercury Morris		111	2,947	26.5	105	
7.	Ellis Hobbs		141	3,739	26.5	108	
8. 9.	Bobby Jancik		158 85	4,185	26.5 26.4	61 100	
9. 0.	Mel Renfro Bobby Mitchell		102	2,246 2,690	26.4	98	
U.	BODDY WITCHEIL	II	102	2,090	20.4	90	
	20 PUNT RETURNERS (MIN						
aye		Years	No.	Yards	Avg.	Long	
1.	George McAfee		112	1,431	12.8	74	
2.	Jack Christiansen		85 110	1,084	12.8	89	
3.	Claude Gibson		110	1,381	12.6	85 04	
4. 5.	Bill Dudley		124 248	1,515 3,008	12.2 12.1	96 92	
5. 6.	Rick Upchurch Desmond Howard		244	2,895	11.9	95	
7.	Billy Johnson		282	3,317	11.8	87	
7. 8.	Devin Hester		315	3,695	11.7	89	
9.	Mack Herron		84	982	11.7	66	
0.	Roscoe Parrish		165	1,920	11.6	82	
1.	Bill Thompson		157	1,814	11.6	60	
2.	Darrien Gordon	9	314	3,601	11.5	94	
3.	Tyreek Hill	7	88	1,005	11.4	95	
4.	Nyheim Hines	5	89	1,015	11.4	84	
5.	Henry Ellard		135	1,527	11.3	83	
6.	Rodger Bird		94	1,063	11.3	78	
7.	Bosh Pritchard		95	1,072	11.3	81	
8. n	Julian Edelman		177	1,986	11.2	94	
9. 0.	Jeremy Ross Terry Metcalf		78 84	874 936	11.2 11.1	58 69	
Ο.	Terry Weteam		04	750	11.1	07	
	20 LEADERS IN SACKS	*\/	N-				
а <b>у</b> е 1.	Bruce Smith	*Years	<b>No</b> . 200.0				
2.	Reggie White		198.0				
3.	Kevin Greene		160.0				
4.	Julius Peppers		159.5				
5.	Chris Doleman		150.5				
6.	Michael Strahan	15	141.5				
7.	Jason Taylor	15	139.5				
8.	Terrell Suggs	17	139.0				
9.	DeMarcus Ware		138.5				
0.	Richard Dent		137.5				
_	John Randle		137.5				
2.	Jared Allen		136.0				
3.	John Abraham		133.5				
4.			132.5 132.5				
6.	Lawrence Taylor		132.5				
o. 7.	Derrick Thomas		126.5				
8.	Dwight Freeney		125.5				
9.	Von Miller		123.5				
	Robert Mathis		123.0				





		Υ	EARLY STATIS	STICAL LE	ADERS
	UAL SCORING LEADERS				
Year	Player, Team	TD	FG	PAT	TP
2022	Jason Myers, Seattle, NFC Justin Tucker, Bal. Ravens, AFC		34 37	41 31	143 142
2021	Daniel Carlson, Las Vegas, AFC		40	30	150
	Nick Folk, New England, AFC	0	36	42	150
2020	Matt Gay, L.A. Rams, NFC		32	48	144
2020	Daniel Carlson, Las Vegas, AFC		33 36	45 36	144 144
	Younghoe Koo, Atlanta, NFC	0	37	33	144
2019	Harrison Butker, Kansas City, AFC		34	45	147
2018	Wil Lutz, New Orleans, NFC Ka'imi Fairbairn, Hou. Texans, AFC	ال 0	32 37	48 39	144 150
2010	Wil Lutz, New Orleans, NFC	0	28	52	136
2017	Greg Zuerlein, L.A. Rams, NFC		38	44	158
2016	Stephen Gostkowski, New England, AFC		37 34	45 56	156 158
2010	Justin Tucker, Bal. Ravens, AFC		38	27	141
2015	Stephen Gostkowski, New England, AFC	0	33	52	151
2014	Graham Gano, Carolina, NFC		30	56 51	146
2014	Stephen Gostkowski, New England, AFC* *Cody Parkey, Philadelphia, NFC*		35 32	51 54	156 150
2013	Stephen Gostkowski, New England, AFC	0	38	44	158
2012	Steven Hauschka, Seattle, NFC		33	44	143
2012	Stephen Gostkowski, New England, AFC Lawrence Tynes, N.Y. Giants, NFC		29 33	66 46	153 145
2011	David Akers, San Francisco, NFC		44	34	166
0040	Stephen Gostkowski, New England, AFC		28	59	143
2010	David Akers, Philadelphia, NFCSebastian Janikowski, Oak. Raiders, AFC		32 33	47 43	143 142
2009	Nate Kaeding, S.D. Chargers, AFC		32	50	146
	David Akers, Philadelphia, NFC	0	32	43	139
2008	Stephen Gostkowski, New England, AFC		36	40	148
2007	David Akers, Philadelphia, NFC* Mason Crosby, Green Bay, NFC*		33 31	45 48	144 141
2007	Randy Moss, New England, AFC		0	0	138
2006	LaDainian Tomlinson, AFC	31	0	0	186
2005	Robbie Gould, Chi. Bears, NFC	0 20	32 0	47 0	143 168
2000	Shayne Graham, Cincinnati, AFC		28	47	131
2004	Adam Vinatieri, New England, AFC	0	31	48	141
2002	David Akers, Philadelphia, NFC Jeff Wilkins, St.L. Rams, NFC		27 39	41 46	122
2003	Priest Holmes, Kansas City, AFC	27	0	0	163 162
2002	Priest Holmes, Kansas City, AFC	24	0	0	144
2001	Jay Feely, Atlanta, NFC	0	32	42	138
2001	Marshall Faulk, St.L. Rams, NFCMike Vanderjagt, Indianapolis, AFC		0 28	0 41	#128 125
2000	Marshall Faulk, St.L. Rams, NFC		0	0	##160
4000	Matt Stover, Bal. Ravens, AFC		35	30	135
1999	Mike Vanderjagt, Indianapolis, AFC Jeff Wilkins, St.L. Rams, NFC	0 n	34 20	43 64	145 124
1998	Gary Anderson, Minnesota, NFC	0	35	59	164
	Steve Christie, Buffalo, AFC	0	33	41	140
1997	Mike Hollis, Jacksonville, AFC		31 34	41	134
1996	Richie Cunningham, Dal. Cowboys, NFC John Kasay, Carolina, NFC		34 37	24 34	126 145
	Cary Blanchard, Indianapolis, AFC	0	36	27	135
1995	Emmitt Smith, Dal. Cowboys, NFC		0	0	150
1994	Norm Johnson, Pittsburgh, AFC John Carney, S.D. Chargers, AFC		34 34	39 33	141 135
1,,,4	Fuad Reveiz, Minnesota, NFC		34	30	132
1993	Jeff Jaeger, L.A. Raiders, AFC		35	27	132
1992	Jason Hanson, Detroit, NFC		34 30	28 34	130 124
1772	Pete Stoyanovich, Miami, AFC Morten Andersen, New Orleans, NFC		29	33	124
	Chip Lohmiller, Washington, NFC	0	30	30	120
1991	Chip Lohmiller, Washington, NFC	0	31	56	149
1990	Pete Stoyanovich, Miami, AFCNick Lowery, Kansas City, AFC		31 34	28 37	121 139
1770	Chip Lohmiller, Washington, NFC		30	41	131
1989	Mike Cofer, San Francisco, NFC	0	29	49	136
1988	*David Treadwell, Denver, AFC Scott Norwood. Buffalo. AFC		27 32	39 33	120
1700	Mike Cofer, San Francisco, NFC		32 27	33 40	129 121
1987	Jerry Rice, San Francisco, NFC	23	0	0	138
	Jim Breech, Cincinnati, AFC	0	24	25	97





Year         Player, Team         TD         FG         PAT         TP           1986         Tony Franklin, New England, AFC         0         32         44         140           1995         Kewn Buller, Chi Bears, NFC         0         28         36         120           1995         Yekem Buller, Chi Bears, NFC         0         23         55         144           1998         Ray Wenstring, San Francisco, NC         0         24         45         117           1988         Ray Wenstring, San Francisco, Ch         0         24         45         117           1982         Mark Mosekey Washinghin, NC         0         33         62         161           1982         Metrous Maller, L. R. Radies, APC         0         0         77         38         119           1982         Metrous Septien, Dal. Cowloys, CR         0         27         38         119           1982         Metrous Septien, Dal. Cowloys, CR         0         27         40         12           1983         Jahr Septien, Dal. Cowloys, CR         0         27         40         12           1984         Frank Corpital, ARC         0         26         37         115 <td< th=""><th>V</th><th></th><th></th><th></th><th></th></td<>	V				
1986	Y	EARLY STATISTICAL LEADERS			
Kewin Butler, Chil Bears, NFC					
Gary Anderson, Pilsburgh, AFC		Kevin Butler, Chi. Bears, NFC	28	36	
1984 Ray Wersching, San Frâncisco, NFC	1985				
1983   Mark Moseley, Washingfon, NFC	1984	Ray Wersching, San Francisco, NFC	25	56	131
Gary Andersón, Pitsburgh, AFC	1983				
Wendell Tyler LA, Rams, NFC.		Gary Anderson, Pittsburgh, AFC	27	38	119
1891 Ed Murray, Detroit, NFC	1982				
Jim Breech, Cincinnal, AFC	1981	Ed Murray, Detroit, NFC	25	46	121
Nick Lowery, Kansas City, AFC 0 26 51 129 180 John Smith, New England, AFC 0 26 51 129 180 John Smith, New England, AFC 0 27 35 16 180 John Smith, New England, AFC 0 23 46 115 Mark Moseley, Washington, NFC 0 23 46 115 Mark Moseley, Washington, NFC 0 29 31 118 Parl Leahy, NY, Jels, AFC 0 29 31 118 Parl Leahy, NY, Jels, AFC 0 29 31 118 Parl Leahy, NY, Jels, AFC 0 20 39 999 Walter Payton, Chi, Bears, NFC 16 0 0 99 99 Walter Payton, Chi, Bears, NFC 16 0 0 99 99 Walter Payton, Chi, Bears, NFC 16 0 0 99 99 Walter Payton, Chi, Bears, NFC 16 0 0 99 109 Mark Moseley, Washington, NFC 23 0 0 138 Chuck Foreman, Minnesota, NFC 23 0 0 138 Chuck Foreman, Minnesota, NFC 25 0 0 122 1974 Chester Marcot, Green Bay, NFC 0 25 19 934 Roy Gerela, Philsburgh, AFC 0 25 19 934 Roy Gerela, Philsburgh, AFC 0 30 40 133 Roy Gerela, Philsburgh, AFC 0 30 13 120 Roy Gerela, Philsburgh, AFC 0 30 13 120 Roy Roy Roy Roy Roy Roy Roy Roy Roy Roy					
Fed Murray Detroit, NPC. 0 27 35 116  Part Strank, New England, AFC. 0 23 46 115  Mark Moseley, Washington, NFC. 0 25 39 114  Part Leahy, N.Y. Jets, AFC. 0 29 31 188  Pat Leahy, N.Y. Jets, AFC. 0 29 31 188  Pat Leahy, N.Y. Jets, AFC. 0 20 29 31 188  Pat Leahy, N.Y. Jets, AFC. 0 20 39 99 99  Walter Payton, Chi, Bears, NFC. 1 6 0 0 99 99  Walter Payton, Chi, Bears, NFC. 1 6 0 0 99 99  Walter Payton, Chi, Bears, NFC. 1 16 0 0 99 99  Walter Payton, Chi, Bears, NFC. 1 0 20 49 109  Mark Moseley, Washington, NFC. 0 22 31 97  1975 O. J. Simpson, Buffalo, AFC. 23 0 0 138  Chuck Foreman, Minnesola, NFC. 22 0 0 0 133  1974 Chester Marcol, Green Bay, NFC. 0 25 19 94  Roy Gerela, Pittsburgh, AFC. 0 0 20 33 93 93  Roy Gerela, Pittsburgh, AFC. 0 0 20 33 93 93  Roy Gerela, Pittsburgh, AFC. 0 0 20 33 93 93  Roy Gerela, Pittsburgh, AFC. 0 27 40 121  Patr Chester Marcol, Green Bay, NFC. 0 27 40 121  Part Good, Minnesola, NFC. 0 27 40 121  Part Good, Minnesola, NFC. 0 27 40 121  Part Good, Minnesola, NFC. 0 29 33 177  Curl Knight, Washington, NFC. 0 29 33 177  Fred Cook, Minnesola, NFC. 0 29 37 117  Fred Cook, Minnesola, NFC. 0 29 37 117  Fred Cook, Minnesola, NFC. 0 29 37 117  Fred Cook, Minnesola, NFC. 0 29 37 117  George Bland, Oak, Raiders, AFL. 0 34 43 129  Part Cook, Minnesola, NFC. 0 27 36 117  Part Cook, Minnesola, NFC. 0 27 36 117  Part Gook, Minnesola, NFC. 0 29 27 117  Part Gook, Minnesola, NFC. 0 29 27 119  Part Gook, Minnesola, NFC. 0 29 27 119  Part Gook, Minnesola, NFC. 0 29 27 119  Part Gook, Minnesola, NFC. 0 29 27 119  Part Gook, Minnesola, NFC. 0 29 27 119  Part Gook, Minnesola, NFC. 0 29 27 119  Part Gook, Minnesola, NFC. 0 29 27 119  Part Gook, Minnesola, NFC. 0 29 29 27 119  Part Gook, Minnesola, NFC. 0 29 29 27 119  Part Gook, Minnesola, NFC. 0 29 29 27 119  Part Gook, Minnesola, NFC. 0 29 29 27 119  Part Gook,	4000	Nick Lowery, Kansas City, AFC	26	37	115
1979   John Smith, New England, AFC   0   23   46   115     Mark Moseley, Washington, N°C   0   25   39   31   118     1978   Frank Corral, LA, Rams, N°C   0   29   31   118     Pat Learly, NY, Jets, AFC   0   0   22   41   107     1977   Errol Mann, Oak, Raiders, AFC   0   0   20   39   39   39     Walter Paylon, C.H. Bears, N°C   16   0   0   0   96     Walter Paylon, C.H. Bears, N°C   0   20   49   109     Mark Moseley, Washington, N°C   0   22   31   97     Toni Linhart, Bal, Colts, AFC   0   20   49   109     Mark Moseley, Washington, N°C   23   0   0   133     Chuck Foreman, Minnesota, N°C   22   0   0   132     Chester Marcol, Green Bay, N°C   0   25   19   94     Roy Gerela, Pittishurgh, AFC   0   20   33   39     1973   David Ray, L.A, Rams, N°C   0   30   40   130     Roy Gerela, Pittishurgh, AFC   0   29   36   123     1972   C'hester Marcol, Green Bay, N°C   0   37   40   121     Bobby Howfield, N. J. Les, AFC   0   29   36   123     Bobby Howfield, N. J. Les, AFC   0   28   33   117     1976   Garo Yepremian, Mami, AFC   0   28   33   117     1977   Fred Cox, Minnesota, N°C   0   30   35   125     Jan Steenard, Kansas City, AFC   0   30   35   125     Jan Steenard, Kansas City, AFC   0   30   35   125     Jan Steenard, Kansas City, AFC   0   30   36   117     1978   Jim Turner, N. Y. Jets, AFC   0   34   43   145     Jan Steenard, Kansas City, AFC   0   30   35   127     Fred Cox, Minnesota, N°C   0   30   35   127     Jan Steenard, Kansas City, AFC   0   30   35   127     Jan Steenard, Kansas City, AFC   0   30   35   127     Jan Steenard, Kansas City, AFC   0   30   35   127     Jan Steenard, Kansas City, AFC   0   30   35   127     Jan Steenard, Kansas City, AFC   0   30   35   127     Jan Steenard, Kansas City, AFC   0   30   35   127     Jan Steenard, Kansas City, AFC   0   30   35   127     Jan Steenard, Kansas City, AFC   0   30   35   127     Jan Steenard, Kansas City, AFC   0   30   35   127     Jan Steenard, Kansas City, AFC   0   30   35   127     Jan Steenard, Kansas City, AFC   0   3	1980				
Frank Corral_LA, Raris, NFC	1979	John Smith, New England, AFC	23	46	115
Pat Leahy, N.Y. Jets, AFC	1978				
Walter Paylon, Chi. Bears, NFC.         16         0         0         96           1970         Toll Linhard, Bal. Colts, AFC.         0         22         31         97           1975         O.J. Singson, Buffalo, AFC.         23         0         0         138           1975         O.J. Singson, Buffalo, AFC.         22         0         0         132           1974         Chester Marcol, Green Bay, NFC.         0         25         19         94           1972         Chester Marcol, Green Bay, HFC.         0         20         33         93           1973         David Ray, LA, Rams, MFC.         0         30         40         130           1972         Chester Marcol, Green Bay, HFC.         0         30         40         133           1972         Chester Marcol, Green Bay, HFC.         0         33         29         122           1971         Grav Syeremian, Mami, AFC.         0         27         40         122           1971         Crit Kinghi, Washington, NFC.         0         29         27         114           1975         Fred Cox, Minnesola, NFC.         0         30         35         125           1976         Jim Turner, NY, J		Pat Leahy, N.Y. Jets, AFC	22	41	107
1976   Toni Linhart, Bal. Colts, AFC   0   20   49   109	1977				
1975 O.J. Simpson. Buffalo, AFC.   23   0   0   138	1976	Toni Linhart, Bal. Colts, AFC	20	49	109
Chuck Fóreman, Minnesola, NFC	1075				
Roy Gerela, Pittsburgh, AFC	1973				
1973 David Ray, L.A. Ramis, NFC.	1974				
Roy Gerela, Pittsburgh, AFC	1973				
Bobby Howlield, N.Y. Jets, ÄFC. 0 27 40 121 1971 Garo Vepremian, Miamia, AFC. 0 28 33 117 Curt Knight, Washington, NFC. 0 29 27 114 1970 Fred Cox, Minnesota, NFC. 0 30 35 125 Jan Stenerud, Kansas City, AFC. 0 30 35 125 Jan Stenerud, Kansas City, AFC. 0 30 26 116 1969 Jim Turner, N.Y. Jets, AFL. 0 32 33 129 Fred Cox, Minnesota, NFL. 0 26 43 121 1968 Jim Turner, N.Y. Jets, AFL. 0 34 43 145 Leroy Kelly, Cle, Browns, NFL. 20 0 0 0 120 1967 Jim Bakken, St.L. Cardinals, NFL. 0 0 27 36 117 George Blanda, Oak, Raiders, AFL. 0 0 27 36 117 George Blanda, Oak, Raiders, AFL. 0 27 36 117 George Blanda, Oak, Raiders, AFL. 0 29 56 116 1966 Gino Cappelletti, Boston, AFL. 6 16 35 119 1965 'Gale Sayers, Chi. Bears, NFL. 22 0 0 0 32 Gino Cappelletti, Boston, AFL. 7 25 36 4155 Lenny Moore, Bal. Colts, NFL. 20 0 0 132 Gino Cappelletti, Boston, AFL. 7 25 36 4155 Lenny Moore, Bal. Colts, NFL. 20 0 0 120 Gino Cappelletti, Boston, AFL. 7 25 36 4155 Lenny Moore, Bal. Colts, NFL. 20 0 0 120 1963 Gino Cappelletti, Boston, AFL. 27 32 35 113 Don Chandler, NY, Giants, NFL. 20 0 0 120 1964 Gino Cappelletti, Boston, AFL. 27 32 35 113 Don Chandler, NY, Giants, NFL. 20 0 0 120 1976 Gino Cappelletti, Boston, AFL. 37 37 37 38 113 Don Chandler, NY, Giants, NFL. 30 18 52 106 Gene Mingo, Denver, AFL. 4 27 32 137 Jim Taylor, Green Bay, NFL. 19 0 0 114 1961 Gino Cappelletti, Boston, AFL. 8 17 48 147 Paul Hornung, Green Bay, NFL. 19 0 0 114 1963 Jim Brown, Cle. Browns 18 0 0 108 1975 Sam Bake, Washington 1 1 4 29 77 1976 Bobby Layne, Detroit 7 7 9 27 9 67 1978 Bobby Layne, Detroit 7 7 9 27 9 67 1979 Doak Walker, Detroit 7 7 9 27 9 9 17 1970 Doak Walker, Detroit 7 7 9 27 9 9 17 1971 George Roberts, N.Y. Giants 7 7 7 39 102 1971 George Roberts, N.Y. Giants 7 7 7 39 102 1971 George Roberts, N.Y. Giants 7 7 7 39 102 1971 Harder, Chi. Cardinals 8 3 123 1974 Pat Harder, Chi. Cardinals 8 3 128 1974 Pat Harder, Chi. Cardinals 7 7 7 7 7 7 7 7 7 7 7 7 7 7 7 7 7 7 7	1070	Roy Gerela, Pittsburgh, AFC	29		
1971   Garo Yepremian Miami, AFC.   0   28   33   117	1972				
1970   Fred Cox, Minnesolă, NFC   0   30   35   125     Jan Stenerud, Kansas City, AFC   0   30   26   116     1969   Jim Turmer, N.Y. Jets, AFL   0   32   33   129     Fred Cox, Minnesota, NFL   0   26   43   121     1984   Jim Turmer, N.Y. Jets, AFL   0   34   43   145     Leroy Kelly, Cle, Browns, NFL   20   0   0   120     1974   Jim Bakken, SLL, Cardinals, NFL   0   27   36   117     George Blanda, Oak, Raiders, AFL   0   27   36   116     Gino Cappelletti, Boston, AFL   6   16   35   119     Bruce Gossett, LA, Rams, NFL   0   28   29   113     1965   Gale Sayers, Chi, Bears, NFL   22   0   0   32     Gino Cappelletti, Boston, AFL   7   25   36   ≠155     Lenny Moore, Bal. Colts, NFL   20   0   0   0   120     1963   Gino Cappelletti, Boston, AFL   20   0   0   0   120     1963   Gino Cappelletti, Boston, AFL   20   0   0   0   120     1964   Gino Cappelletti, Boston, AFL   20   0   0   0   120     1965   Gale Sayers, Chi, Bears, NFL   22   22   35   113     1966   Gono Cappelletti, Boston, AFL   27   25   36   ≠155     Lenny Moore, Bal. Colts, NFL   20   0   0   0   120     1963   Gino Cappelletti, Boston, AFL   2   2   22   35   113     1964   Gino Cappelletti, Boston, AFL   2   2   22   35   113     1965   Gene Mingo, Denver, AFL   4   27   32   137     1976   Gino Cappelletti, Boston, AFL   19   0   0   114     1961   Gino Cappelletti, Boston, AFL   8   17   48   147     1961   Gino Cappelletti, Boston, AFL   8   17   48   147     1962   Gene Mingo, Denver, AFL   8   17   48   147     1963   Gino Cappelletti, Boston, AFL   19   0   0   114     1964   Gino Cappelletti, Boston, AFL   19   0   0   114     1965   Gono Cappelletti, Boston, AFL   19   0   0   0     1965   Gono Cappelletti, Boston, AFL   19   0   0   0     1966   Gene Mingo, Denver, AFL   4   27   32   33     1976   Gono Cappelletti, Boston, AFL   19   0   0   0     1976   Gino Cappelletti, Boston, AFL   19   0   0   0     1977   Green Bay, NFL   19   0   0   0   114     1978   Jim Taylor, Green Bay, NFL   19   0   0   0     1979   Gene Ba	1971	Garo Yepremian, Miami, AFC	28	33	117
Jan Stenerud, Kansas City, AFC. 0 30 26 116 1969 Jim Turner, N.Y. Jets, AFL 0 32 33 129 Fred Cox, Minnesota, NFL 0 26 43 121 1968 Jim Turner, N.Y. Jets, AFL 0 34 43 145 Leroy Kelly, Cle, Browns, NFL 0 0 0 0 120 1967 Jim Bakken, St.L. Cardinals, NFL 0 0 27 36 117 George Blanda, Oak, Raiders, AFL 0 0 27 36 116 1966 Gino Cappelletti, Boston, AFL 6 16 35 119 Bruce Gossett, L.A. Rams, NFL 0 28 29 113 1965 'Gale Sayers, Chi. Bears, NFL 22 0 0 0 132 Gino Cappelletti, Boston, AFL 9 17 27 132 Gino Cappelletti, Boston, AFL 7 25 36 #155 Lenny Moore, Bal. Colts, NFL 20 0 0 0 120 Gino Cappelletti, Boston, AFL 7 25 36 #155 Lenny Moore, Bal. Colts, NFL 20 0 0 0 120 1963 Gino Cappelletti, Boston, AFL 7 25 36 #155 Lenny Moore, Bal. Colts, NFL 20 0 0 0 120 1963 Gino Cappelletti, Boston, AFL 2 2 2 3 5 113 Don Chandler, NY, Giants, NFL 0 18 52 106 1964 Gene Mingo, Denver, AFL 4 27 32 137 Jim Taylor, Green Bay, NFL 19 0 0 0 114 1961 Gino Cappelletti, Boston, AFL 19 0 0 0 114 1961 Gino Cappelletti, Boston, AFL 19 0 0 0 114 1961 Gino Cappelletti, Boston, AFL 19 0 0 0 114 1962 Gene Mingo, Denver, AFL 19 0 0 0 114 1963 Gene Mingo, Denver, AFL 19 0 0 0 114 1964 Gene Mingo, Denver, AFL 19 0 0 0 114 1965 Gene Mingo, Denver, AFL 19 0 0 0 114 1967 Gene Mingo, Denver, AFL 19 0 0 0 114 1968 Paul Hornung, Green Bay, NFL 10 15 41 146 1969 Paul Hornung, Green Bay, NFL 15 15 15 41 176 1969 Paul Hornung, Green Bay, NFL 15 15 15 41 176 1969 Paul Hornung, Green Bay, NFL 15 15 15 41 176 1969 Paul Hornung, Green Bay, NFL 15 15 15 41 176 1979 Paul Hornung, Green Bay, NFL 15 15 15 15 15 11 1979 Paul Hornung, Green Bay, NFL 15 15 15 15 11 1979 Paul Hornung, Green Bay, NFL 10 0 0 108 1975 Sam Baker, Washington 1 14 29 77 1976 Bobby Uayne, Detroit 1 1 4 36 114 1979 Paul Hornung, Green Bay, NFL 11 1 1 4 36 114 1970 Green Bay, NFL 11 1 1 4 36 114 1971 Green Bay, NFL 11 1 1 4 36 114 1971 Green Bay 11 1 1 4 36 114 1971 Green Bay 11 1 1 4 36 114 1971 Green Bay 11 1 1 1 4 36 114 1971 Green Bay 11 1 1 1 1 1 1 1 1 1 1 1 1 1 1 1 1 1	1970				
Fred Cox, Minnesota, NFL		Jan Stenerud, Kansas City, AFC	30	26	116
1968   Jim Turner, N.Y. Jels, AFL	1969				
1967   Jim Bakken, St.L. Cardinals, NFL   0   27   36   117	1968	Jim Turner, N.Y. Jets, AFL	34	43	145
George Blanda, Oak, Ralders, AFL         0         20         56         116           1966         Gino Cappelletti, Boston, AFL         6         16         35         119           1965         "Gale Sayers, Chi, Bears, NFL         0         28         29         113           1965         "Gale Sayers, Chi, Bears, NFL         .22         0         0         0         132           Gino Cappelletti, Boston, AFL         .7         .25         36         #155         Lenny Moore, Bal, Colts, NFL         .20         0         0         120           1963         Gino Cappelletti, Boston, AFL         .20         0         0         120           1963         Gino Cappelletti, Boston, AFL         .20         22         35         113           Don Chandler, N.Y. Giants, NFL         .0         18         52         106           1962         Gene Mingo, Denver, AFL         .4         27         32         137           Jim Taylor, Green Bay, NFL         .19         0         0         114           1961         Gino Cappelletti, Boston, AFL         .8         17         48         147           Paul Horrung, Green Bay, NFL         .10         .15         41         146 <td>1967</td> <td></td> <td></td> <td></td> <td></td>	1967				
Bruce Gössett, LA. Rams, NFL		George Blanda, Oak. Raiders, AFL	20	56	116
1965   "Gale Sayers, Chi, Bears, NFL	1966				
1964         Gino Cappelletti, Boston, AFL         7         25         36         #155           Lenny Moore, Bal. Colts, NFL         20         0         0         120           1963         Gino Cappelletti, Boston, AFL         2         2         22         35         113           Don Chandler, N.Y. Giants, NFL         0         18         52         106           1962         Gene Mingo, Denver, AFL         4         27         32         137           Jim Taylor, Green Bay, NFL         19         0         0         114           1961         Gino Cappelletti, Boston, AFL         8         17         48         147           Paul Hornung, Green Bay, NFL         10         15         41         146           1960         Paul Hornung, Green Bay, NFL         15         15         41         176           *Gene Mingo, Derver, AFL         6         18         33         123           1959         Paul Hornung, Green Bay         7         7         7         31         94           1958         Jim Brown, Cle. Browns         18         0         0         108         195         141         126         29         77         7         31	1965			0	
Lenny Moore, Bal. Colls, NFL	1044	Gino Cappelletti, Boston, AFL	17		
Don Chandler, N.Y. Giants, NFL         0         18         52         106           1962         Gene Mingo, Denver, AFL         4         27         32         137           Jim Taylor, Green Bay, NFL         19         0         0         114           1961         Gino Cappelletti, Boston, AFL         8         17         48         147           Paul Hornung, Green Bay, NFL         10         15         41         146           1960         Paul Hornung, Green Bay, NFL         15         15         41         176           "Gene Mingo, Denver, AFL         6         18         33         123           1959         Paul Hornung, Green Bay         7         7         7         31         94           1958         Jim Brown, Cle. Browns         18         0         0         108         195         18         0         0         108         195         18         0         0         108         195         195         18         0         0         108         195         18         0         0         108         195         196         196         196         196         196         196         196         196         198 <t< td=""><td>1904</td><td>Lenny Moore, Bal. Colts, NFL</td><td>0</td><td></td><td></td></t<>	1904	Lenny Moore, Bal. Colts, NFL	0		
1962         Gene Mingo, Denver, AFL         4         27         32         137           Jim Taylor, Green Bay, NFL         19         0         0         114           1961         Gino Cappelletti, Boston, AFL         8         17         48         147           Paul Hornung, Green Bay, NFL         10         15         41         146           1960         Paul Hornung, Green Bay, NFL         15         15         41         176           "Gene Mingo, Denver, AFL         6         18         33         123           1959         Paul Hornung, Green Bay         7         7         7         31         94           1958         Jim Brown, Cle. Browns         18         0         0         108           1957         Sam Baker, Washington         1         14         29         77           Lou Groza, Cle. Browns         18         0         0         0         108           1958         Jam Baker, Washington         1         14         29         77           1956         Bobby Layne, Detroit         5         12         33         99           1955         Doak Walker, Detroit         7         9         27         96 <td>1963</td> <td></td> <td></td> <td></td> <td></td>	1963				
Jim Taylor, Green Bay, NFL         .19         0         0         114           1961 Gino Cappelletti, Boston, AFL         .8         17         48         147           Paul Hornung, Green Bay, NFL         .10         15         41         146           1960 Paul Hornung, Green Bay, NFL         .15         .15         41         .176           "Gene Mingo, Denver, AFL         .6         .18         .33         .123           1959 Paul Hornung, Green Bay         .7         .7         .31         .94           1958 Jim Brown, Cle. Browns         .18         .0         .0         .00         .108           1957 Sam Baker, Washington         .1         .1         .14         .29         .77           Lou Groza, Cle. Browns         .0         .15         .32         .77           1956 Bobby Layne, Detroit         .5         .12         .33         .99           1955 Doak Walker, Detroit         .7         .9         .27         .96           1954 Bobby Walston, Philadelphia         .11         .4         .36         .114           1952 Gordy Soltau, San Francisco         .6         .10         .48         .114           1952 Gordy Soltau, San Francisco         .7	1962				
Paul Hornung, Green Bay, NFL         10         15         41         146           1960         Paul Hornung, Green Bay, NFL         15         15         41         176           "Gene Mingo, Denver, AFL         6         18         33         123           1959         Paul Hornung, Green Bay.         7         7         7         31         94           1958         Jim Brown, Cle. Browns         18         0         0         108           1957         Sam Baker, Washington         1         14         29         77           Lou Groza, Cle. Browns         0         15         32         77           1956         Bobby Layne, Detroit         5         12         33         99           1955         Doak Walker, Detroit         7         9         27         96           1954         Bobby Walston, Philadelphia         11         4         36         114           1953         Gordy Soltau, San Francisco         6         10         48         114           1952         Gordy Soltau, San Francisco         7         6         34         94           1951         Elroy (Crazylegs) Hirsch, L.A. Rams.         17         0         0 <td>10/1</td> <td>Jim Taylor, Green Bay, NFL19</td> <td>0</td> <td></td> <td></td>	10/1	Jim Taylor, Green Bay, NFL19	0		
1960         Paul Hornung, Green Bay, NFL         .15         15         41         176           "Gene Mingo, Denver, AFL         .6         18         33         123           1959         Paul Hornung, Green Bay         .7         7         7         31         .94           1958         Jim Brown, Cle. Browns         .18         0         0         .00         .108           1957         Sam Baker, Washington         .1         14         29         .77           Lou Groza, Cle. Browns         .0         .15         32         .77           1956         Bobby Layne, Detroit         .5         12         .33         .99           1955         Doak Walker, Detroit         .7         .9         .27         .96           1954         Bobby Walston, Philadelphia         .11         .4         .36         .114           1953         Gordy Soltau, San Francisco         .6         .10         .48         .114           1952         Gordy Soltau, San Francisco         .7         .6         .34         .94           1951         Elroy (Crazylegs) Hirsch, L.A. Rams         .17         .0         .0         .102           1950         *bak Walker, Detr	1961				
1959         Paul Hornung, Green Bay         .7         7         31         .94           1958         Jim Brown, Cle. Browns         .18         0         0         108           1957         Sam Baker, Washington         .1         14         29         .77           Lou Groza, Cle. Browns         .0         15         32         .77           1956         Bobby Layne, Detroit         .5         12         33         .99           1955         Doak Walker, Detroit         .7         9         .27         .96           1954         Bobby Walston, Philadelphia         .11         4         .36         .114           1953         Gordy Soltau, San Francisco         .6         10         .48         .114           1953         Gordy Soltau, San Francisco         .7         6         .34         .94           1951         Elroy (Crazylegs) Hirsch, L.A. Rams.         .17         0         0         .102           1950         *Doak Walker, Detroit.         .11         8         .38         .128           1949         Pat Harder, Chi. Cardinals.         .8         .3         .45         .102           Gene Roberts, N.Y. Giants         .17         0	1960	Paul Hornung, Green Bay, NFL15	15		
1988         Jim Brown, Cle. Browns         18         0         0         108           1957         Sam Baker, Washington         1         14         29         77           1956         Bobby Layne, Detroit         5         12         33         99           1955         Doak Walker, Detroit         7         9         27         96           1954         Bobby Walston, Philadelphia         11         4         36         114           1953         Gordy Soltau, San Francisco         6         10         48         114           1952         Gordy Soltau, San Francisco         7         6         34         94           1951         Elroy (Crazylegs) Hirsch, L.A. Rams.         17         0         0         102           1950         *Doak Walker, Detroit.         11         8         38         128           1949         Pat Harder, Chi. Cardinals.         8         3         45         102           Gene Roberts, N.Y. Giants         17         0         0         102           1948         Pat Harder, Chi. Cardinals.         6         7         53         110           1947         Pat Harder, Chi. Cardinals.         7         7	1959		18	0.4	0.4
Lou Groza, Cle. Browns         0         15         32         77           1956         Bobby Layne, Detroit         5         12         33         99           1955         Doak Walker, Detroit         7         9         27         96           1954         Bobby Walston, Philadelphia         11         4         36         114           1953         Gordy Soltau, San Francisco         6         10         48         114           1952         Gordy Soltau, San Francisco         7         6         34         94           1951         Elroy (Crazylegs) Hirsch, L.A. Rams.         17         0         0         102           1950         'Doak Walker, Detroit.         11         8         38         128           1949         Pat Harder, Chi. Cardinals.         8         3         45         102           Gene Roberts, N.Y. Giants.         17         0         0         102           1948         Pat Harder, Chi. Cardinals.         6         7         53         110           1947         Pat Harder, Chi. Cardinals.         7         7         39         102           1946         Ted Fritsch, Green Bay.         10         9	1958	Jim Brown, Cle. Browns18		0	108
1956         Bobby Layne, Detroit         5         12         33         99           1955         Doak Walker, Detroit         7         9         27         96           1954         Bobby Walston, Philadelphia         .11         4         36         114           1953         Gordy Soltau, San Francisco         .6         10         48         114           1952         Gordy Soltau, San Francisco         .7         6         34         94           1951         Elroy (Crazylegs) Hirsch, L.A. Rams.         .17         0         0         102           1950         *Doak Walker, Detroit.         .11         8         38         128           1949         Pat Harder, Chi. Cardinals.         .8         3         45         102           Gene Roberts, N.Y. Giants         .17         0         0         102           1948         Pat Harder, Chi. Cardinals.         .6         7         53         110           1947         Pat Harder, Chi. Cardinals.         .7         7         39         102           1946         Ted Fritsch, Green Bay.         .10         9         13         100           1945         Steve Van Buren, Philadelphia	1957				
1954         Bobby Walston, Philadelphia         .11         4         36         .114           1953         Gordy Soltau, San Francisco         .6         10         48         .114           1952         Gordy Soltau, San Francisco         .7         6         .34         .94           1951         Elroy (Crazylegs) Hirsch, L.A. Rams         .17         0         0         .02           1950         *Doak Walker, Detroit         .11         8         .38         .128           1949         Pat Harder, Chi. Cardinals         .8         3         .45         .102           Gene Roberts, N.Y. Giants         .17         0         0         .102           1948         Pat Harder, Chi. Cardinals         .6         7         53         .110           1947         Pat Harder, Chi. Cardinals         .7         7         39         .102           1946         Ted Fritsch, Green Bay         .10         9         13         .100           1945         Steve Van Buren, Philadelphia         .18         0         .2         .110           1944         Don Hutson, Green Bay         .9         0         .31         .85           1943         Don Hutson, Green Bay <td></td> <td>Bobby Layne, Detroit</td> <td>12</td> <td>33</td> <td>99</td>		Bobby Layne, Detroit	12	33	99
1953         Gordý Soltau, Šan Francisco         6         10         48         114           1952         Gordy Soltau, San Francisco         7         6         34         94           1951         Elroy (Crazylegs) Hirsch, L.A. Rams.         17         0         0         102           1950         'Doak Walker, Detroit.         11         8         38         128           1949         Pat Harder, Chi. Cardinals.         8         3         45         102           Gene Roberts, N.Y. Giants.         17         0         0         102           1948         Pat Harder, Chi. Cardinals.         6         7         53         110           1947         Pat Harder, Chi. Cardinals.         7         7         39         102           1946         Ted Fritsch, Green Bay.         10         9         13         100           1945         Steve Van Buren, Philadelphia         18         0         2         110           1944         Don Hutson, Green Bay.         9         0         31         85           1943         Don Hutson, Green Bay.         12         3         36         117					
1951         Elroy (Crazylegs) Hirsch, L.A. Rams.         17         0         0         102           1950         *Doak Walker, Detroit.         11         8         38         128           1949         Pat Harder, Chi. Cardinals.         8         3         45         102           Gene Roberts, N.Y. Giants         17         0         0         102           1948         Pat Harder, Chi. Cardinals.         6         7         53         110           1947         Pat Harder, Chi. Cardinals.         7         7         39         102           1946         Ted Fritsch, Green Bay.         10         9         13         100           1945         Steve Van Buren, Philadelphia         18         0         2         110           1944         Don Hutson, Green Bay.         9         0         31         85           1943         Don Hutson, Green Bay.         12         3         36         117	1953	Gordy Soltau, San Francisco	10	48	114
1950     *Doák Walker, Detroit     11     8     38     128       1949     Pat Harder, Chi. Cardinals     8     3     45     102       Gene Roberts, N.Y. Giants     17     0     0     102       1948     Pat Harder, Chi. Cardinals     6     7     53     110       1947     Pat Harder, Chi. Cardinals     7     7     39     102       1946     Ted Fritsch, Green Bay     10     9     13     100       1945     Steve Van Buren, Philadelphia     18     0     2     110       1944     Don Hutson, Green Bay     9     0     31     85       1943     Don Hutson, Green Bay     12     3     36     117					
Gene Roberts, N.Y. Giants         .17         0         0         102           1948         Pat Harder, Chi. Cardinals.         .6         7         53         110           1947         Pat Harder, Chi. Cardinals.         .7         7         39         102           1946         Ted Fritsch, Green Bay.         .10         9         13         100           1945         Steve Van Buren, Philadelphia         18         0         2         110           1944         Don Hutson, Green Bay.         9         0         31         85           1943         Don Hutson, Green Bay.         .12         3         36         117	1950	*Doak Walker, Detroit11	8		
1948     Pat Harder, Chi. Cardinals.     6     7     53     110       1947     Pat Harder, Chi. Cardinals.     7     7     39     102       1946     Ted Frilsch, Green Bay.     10     9     13     100       1945     Steve Van Buren, Philadelphia     18     0     2     110       1944     Don Hutson, Green Bay.     9     0     31     85       1943     Don Hutson, Green Bay.     12     3     36     117	1949	Pat Harder, Chi. Cardinals	3		
1946         Ted Fritsch, Green Bay.         .10         9         13         100           1945         Steve Van Buren, Philadelphia         18         0         2         110           1944         Don Hutson, Green Bay.         .9         0         31         85           1943         Don Hutson, Green Bay.         .12         3         36         117	1948		7		
1945         Steve Van Buren, Philádelphia         .18         0         2         .110           1944         Don Hutson, Green Bay         .9         0         31         .85           1943         Don Hutson, Green Bay         .12         3         36         .117					
1944       Don Hutson, Green Bay       9       0       31       85         1943       Don Hutson, Green Bay       12       3       36       117					
	1944	Don Hutson, Green Bay	0	31	85
	1943 1942	Don Hutson, Green Bay12 Don Hutson, Green Bay17		36 33	117 138

628



		Y	EARLY STATI	ISTICAL LE	ADERS			
Year	Player, Team	TD	FG	PAT	TP			
1941	Don Hutson, Green Bay		1	20	95			
1940	Don Hutson, Green Bay			15	57			
1939 1938	Andy Farkas, WashingtonClarke Hinkle, Green Bay		0	2 7	68 58			
1937	Jack Manders, Chi. Bears		8	15	69			
1936	Earl (Dutch) Clark, Detroit		4	19	73			
1935	Earl (Dutch) Clark, Detroit			16	55			
1934	Jack Manders, Chi. Bears			31	79			
1933	Ken Strong, N.Y. Giants			13 10	64 64			
1932	Earl (Dutch) Clark, Portsmouth		3	10	55			
	season of professional football.	0	3	10	00			
	pelletti's total and Faulk's total in 2001 include a two-point co	nvers	sion					
##FaL	lk's total in 2000 includes 2 two-point conversions.							
	UAL TOUCHDOWN LEADERS		5 .					
Year	Player, Team	TD	Rush	Pass	Ret.			
2022	Austin Ekeler, L.A. Chargers, AFC Jamaal Williams, Detroit, NFC		13 17	5 0	0			
2021	Austin Ekeler, L.A. Chargers, AFC			8	0			
LUL.	Jonathan Taylor, Indianapolis, AFC			2	0			
	James Conner, Arizona, NFC	18	15	3	0			
2020	Alvin Kamara, New Orleans, NFC		16	5	0			
	Derrick Henry, Tennessee, AFC	1/	17	0	0			
2019	Tyreek Hill, Kansas City, AFC	1 /	2 16	15 3	0			
2017	Christian McCaffrey, Carolina, NFC		15	4	0			
	Derrick Henry, Tennessee, AFC		16	2	0			
2018	Todd Gurley, L.A. Rams, NFC		17	4	0			
	Antonio Brown, Pittsburgh, AFC	15	0	15	0			
2017	Todd Gurley, L.A. Rams, NFC		13	6	0			
2016	DeAndre Hopkins, Hou. Texans, AFC David Johnson, Arizona, NFC		0 16	13 4	0			
2010	LeGarrette Blount, New England, AFC		18	0	0			
2015	Brandon Marshall, N.Y. Jets, AFC		0	14	0			
	Allen Robinson, Jacksonville, AFC		0	14	0			
	Doug Baldwin, Seattle, NFC	14	0	14 3	0			
2014	Devonta Freeman, Atlanta, NFC		11 13	3 4	0			
2014	Antonio Brown, Pittsburgh, AFC	14	0	13	1			
	Jamaal Charles, Kansas City, AFC	14	9	5	0			
2013	Jamaal Charles, Kansas City, AFC		12	7	0			
2012	Jimmy Graham, New Orleans, NFC		0	16	0			
2012	Arian Foster, Hou. Texans, AFCJames Jones, Green Bay, NFC		15 0	2 14	0			
2011	LeSean McCoy, Philadelphia, NFC		17	3	0			
	Rob Gronkowski, New England, AFC		1	17	0			
2010	Arian Foster, Hou. Texans, AFC		16	2	0			
2000	Adrian Peterson, Minnesota, NFC		12	1	0			
2009	Adrian Peterson, Minnesota, NFC Chris Johnson, Tennessee, AFC		18 14	0 2	0			
	Maurice Jones-Drew, Jacksonville, AFC	16	15	1	0			
2008	DeAngelo Williams, Carolina, NFC			2	Ö			
	Thomas Jones, N.Y. Jets, AFC	15	13	2	0			
	LenDale White, Tennessee, AFC		15	0	0			
2007	Randy Moss, New England, AFC	23	0	23	0			
2006	Terrell Owens, Dal. Cowboys, NFC LaDainian Tomlinson, S.D. Chargers, AFC		0 28	15 3	0			
2000	Marion Barber, Dal. Cowboys, NFC		14	2	0			
	Steven Jackson, St.L. Rams, NFC		13	3	0			
2005	Shaun Alexander, Seattle, NFC		27	1	0			
2004	Larry Johnson, Kansas City, AFC		20	1	0			
2004	Shaun Alexander, Seattle, NFC		16	4 1	0			
2003	LaDainian Tomlinson, S.D. Chargers, AFC Priest Holmes, Kansas City, AFC		17 27	0	0			
2000	Ahman Green, Green Bay, NFC		15	5	0			
2002	Priest Holmes Kansas City AFC	24	21	3	0			
	Shaun Alexander, Seattle, NFC	18	16	2	0			
2001	Marshall Faulk, St.L. Rams, NFC		12	9	0			
2000	Shaun Alexander, Seattle, AFC		14 18	2 8	0			
2000	Edgerrin James, Indianapolis, AFC			8 5	0			
1999	Stephen Davis, Washington, NFC		17	0	0			
	*Edgerrin James, Indianapolis, AFC	17	13	4	0			
1998	Terrell Davis, Denver, AFC	23	21	2	0			





Year	YE	EARLY STATISTICAL LEADE	ERS			
1997   Karlim Abdul-Jabber, Miemin, AFC   16   16   18   19   20   20   10   10   10   10   10   10	Year	Player, Team	TD	Rush	Pass	Ret.
Barry Sanders, Detroit, NFC						
1996   Terry Allen, Washington, NFC	1997					
Emmil Smith, Dal. Cowboys, NFC   25   25   0   0   0   Carl Pickers, Cincinnal, AFC   17   0   17   0   0   0   Carl Pickers, Cincinnal, AFC   17   0   17   0   0   0   0   0   0   0   0   0	1996	Terry Allen, Washington, NFC	21			
Carl Pickers, Cincinnal, AFC  179 deministrib, Dal. Cowboys, NFC  22  21  1  0  Marshall Faulk, Indianapolis, AFC  12  11  11  0  Narshall Faulk, Indianapolis, AFC  12  12  0  0  0  Marshall Faulk, Indianapolis, AFC  12  12  0  0  0  Marchall Reans, S.D. Charges, AFC  15  16  17  18  18  19  Marchall, Kansas Os, AFC  18  19  Marchall, San Francisco, NFC  17  Marchall, Cowboys, NFC  17  Marchall, Cowboys, NFC  17  Mark Clayton, Marn, AFC  18  Marchall, AFC  19  Marchall, AFC  19  Marchall, AFC  10  Marchall, AFC  11  Marchall, AFC  11  Marchall, AFC  11  Marchall, AFC  11  Marchall, AFC  11  Marchall, AFC  12  Marchall, AFC  13  Marchall, AFC  14  Marchall, AFC  14  Marchall, AFC  14  Marchall, AFC  15  Marchall, AFC  16  Marchall, AFC  17  Marchall, AFC  17  Marchall, AFC  18  Marchall, AFC  19  Marchall, AFC  19  Marchall, AFC  19  Marchall, AFC  19  Marchall, AFC  10  Marchall, AFC  11  Marchall, AFC  11  Marchall, AFC  14  Marchall, AFC  15  Marchall, AFC  17  Marchall, A	1005					
Emmit Smith, Dal. Cowboys, NFC	1995					
Natrone Means, S.D. Chiargers, AFC   12   12   0   0	1994	Emmitt Smith, Dal. Cowboys, NFC	22	21	1	0
1993   Jerry Rice, San Francisco, NFC.   16   1   15   2   3   0						
1992   Emmitt Smith, Dal. Covoloys, NFC   19   18   1   0	1993				-	
Thurman Thomas, Buffalo, AFC	1000					
1991 Barry Sanders, Detroil, NFC	1992					
Thurman Thomas, Buffalo, AFC	1991	Barry Sanders, Detroit, NFC	17	16	1	0
1990   Barry Sanders, Detroit, NFC   16   13   3   0     Derrick Fenner, Sealtle, AFC   15   14   1   0     Derrick Fenner, Sealtle, AFC   15   14   1   0     Other Stephener, Sealtle, AFC   12   12   0   0     Thurman Thomas, Buffalo, AFC   12   12   0   0     Thurman Thomas, Buffalo, AFC   12   12   0   0     Thurman Thomas, Buffalo, AFC   12   12   0   0     Thurman Thomas, Buffalo, AFC   15   16   2   0     Eric Dickerson, Indianapolis, AFC   15   14   1   0     Eric Dickerson, Indianapolis, AFC   15   15   0   0     Jerry Rice, San Francisco, NFC   23   1   22   0     Johnny Hector, NY, Jefs, AFC   11   11   0   0     Jerry Rice, San Francisco, NFC   23   1   22   0     Johnny Hector, NY, Jefs, AFC   11   11   0   0     Sammy Winder, Derver, AFC   14   9   5   0     Sammy Winder, Derver, AFC   14   9   5   0     John Wins, NY, Giants, NFC   21   21   21   0   0     Job Morris, NY, Giants, NFC   21   21   21   0   0     Jous Lipps, Pittsburgh, AFC   18   13   5   0     Marcus, Allen, LA, Raiders, AFC   18   18   13   5   0     Marcus, Allen, LA, Raiders, AFC   18   10   18   0     Eric Dickerson, LA, Rams, NFC   14   14   10   0   0     John Winson, Main, AFC   14   14   10   0   0     John Winson, Main, AFC   14   14   10   0   0     John Winson, Main, AFC   14   14   10   0   0     John Winson, Main, AFC   14   14   10   0   0     Wendell Piyer, LA, Rams, NFC   14   11   13   0     Wendell Piyer, LA, Rams, NFC   14   11   13   0     Wendell Piyer, LA, Rams, NFC   14   11   13   0     Wendell Piyer, LA, Rams, NFC   19   19   0   0   0     Wendell Piyer, LA, Rams, NFC   17   12   5   0     Wendell Piyer, LA, Rams, NFC   17   12   5   0     Wendell Piyer, LA, Rams, NFC   17   12   5   0     Wendell Piyer, LA, Rams, NFC   17   12   5   0     Wendell Piyer, LA, Rams, NFC   17   12   5   0     Wendell Piyer, LA, Rams, NFC   17   12   5   0     Wendell Piyer, LA, Rams, NFC   17   12   5   0     Wendell Piyer, LA, Rams, NFC   17   12   5   0     Wendell Piyer, LA, Rams, NFC   17   19   19   0   0   0     Wendel						
Derrick Fenner, Seattle, AFC   15	1990					
Christian Okoye, Kansas Cily, AFC. 12 12 0 0 0 1   Thurman Thomas, Buffelo, AFC. 12 6 6 0 0   Greg Bell, L.A. Rams, NFC. 18 16 2 0 0   Fic Dickey Woods, Cincinnali, AFC. 15 15 14 1 0 0   Tekey Woods, Cincinnali, AFC. 15 15 10 0 0 0   Jeys Jerry Roc, San Francisco, NFC. 15 15 10 0 0 0   Jeys Jerry Roc, San Francisco, NFC. 11 1 11 0 0 0 0   Sammy Windar, Derwer, AFC. 11 1 11 0 0 0 0   Sammy Windar, Derwer, AFC. 14 9 5 0 0 0   Sammy Windar, Derwer, AFC. 14 9 5 0 0 0 0   Jeys Joe Morts, NY, Clants, NFC. 14 9 5 0 0 0 0   Jeys Joe Morts, NY, Clants, NFC. 14 9 5 0 0 0 0 0   Jeys Joe Morts, NY, Clants, NFC. 14 1 1 1 1 1 1 1 1 1 1 1 1 1 1 1 1 1 1	4000	Derrick Fenner, Seattle, AFC	15			
Thurman Thomas, Buffalo, AFC	1989					
Eric Dickerson, Indianapolis, AFC   15   14   1   0   1/skey Woods, Cincinnalit, AFC   1.5   1.5   0   0   0   1.5   1.5   0   0   0   1.5   1.5   1.5   0   0   0   1.5   1.5   1.5   1.5   0   0   0   1.5   1					-	
"ickey Woods, Cincinnatil, AFC         15         15         0         0           1987 Jerry Rice, San Francisco, NFC         23         1         22         0           Johnny Hector, NY, Jels, AFC         11         11         0         0           John Jerge, Roger, Washington, NFC	1988					
1987   Jerry Rice, San Francisco, NFC.   23   1   22   0     John Phetor, NY, Jels, AFC.   11   11   0   0     George Rogers, Washington, NFC.						
1986   George Rogers, Washington, NFC   18   18   0   0   0   Sammy Winder, Denver AFC   14   9   5   0   0   0   1985   Joe Morris, N.Y. Giants, NFC   21   21   1   0   0   0   1985   Joe Morris, N.Y. Giants, NFC   21   21   1   1   2   2   1994   Martica, Milen, L.A. Raiders, AFC   18   13   5   0   0   0   18   0   18   0   18   0   18   0   18   0   18   0   18   0   18   0   18   0   18   0   18   0   19   0   0   0   0   0   0   0   0   0	1987	Jerry Rice, San Francisco, NFC	23	1	22	0
Sammy Winder, Deriver, AFC. 14 9 5 0 0 1985 Joe Morris, NY, Giants, NFC. 21 21 0 0 0 0 Louis Lipps, Pittsburgh, AFC. 15 1 12 2 2 1 0 0 0 0 Experiments of the property of the	1004	Johnny Hector, N.Y. Jets, AFC	11			
1985   Joe Mórris, NY, Giants, NFC   21   21   0   0   0     Louis Lipps, PitSburph, AFC   15   1   12   2   2     1984   Marcus Allen, LA, Raiders, AFC   18   0   18   0   0     Mark Clayton, Miami, AFC   18   0   18   0   0     Eric Dickerson, LA, Rams, NFC   14   14   0   0   0     John Rigglins, Washington, NFC   14   14   0   0   0     John Rigglins, Washington, NFC   24   24   0   0   0     Pete, Johnson, Cincinnali, AFC   14   14   0   0   0     Pete, Johnson, Cincinnali, AFC   14   13   1   0   0     Warraus, Staller, AFC   14   13   1   0   0     Wendell Tyler, LA, Rams, NFC   14   11   3   0   0     Wendell Tyler, LA, Rams, NFC   13   9   4   0   0     Wendell Tyler, LA, Rams, NFC   17   12   5   0   0     Wendell Tyler, LA, Rams, NFC   17   12   5   0   0     Pally Sims, Detroit, NFC   16   13   3   0   0   0     Fall Campbell, Hou Cilers, AFC   13   11   2   0   0     Gurdin Diers, AFC   13   11   2   0   0   0     Walter Payton, Chi, Bears, NFC   16   13   3   0   0   0     Walter Payton, Chi, Bears, NFC   16   14   2   0   0   0     Walter Payton, Chi, Bears, NFC   16   14   2   0   0   0     Walter Payton, Chi, Bears, NFC   16   14   2   0   0   0     Walter Payton, Chi, Bears, NFC   16   14   2   0   0   0     Walter Payton, Chi, Bears, NFC   16   14   2   0   0   0   0     Walter Payton, Chi, Bears, NFC   16   14   2   0   0   0   0   0     Walter Payton, Chi, Bears, NFC   16   14   2   0   0   0   0   0   0   0   0   0	1900	Sammy Winder, Denver, AFC	10			
1984   Marcus Állen, L.A. Ráiders, AFC   18	1985	Joe Morris, N.Y. Giants, NFC	21			
Mark Claylon, Miami, AFC.	1084					
John Riggins, Washington, NFC   14   14   0   0   0   0   0   1983   John Riggins, Washington, NFC   24   24   24   0   0   0   0   0   0   0   0   0	1704					
1983   John Riggins, Washington, NFC		Eric Dickerson, L.A. Rams, NFC	14			
Pete Joffnson, Cincimati, AFC.	1983					
1982   *Marcus Allen, L.A. Raiders, AFC.	1700	Pete Johnson, Cincinnati, AFC	14	14	0	0
Wendell Tyler, LA, Rams, NFC	1002				·	
Wendell Tyler, L.A. Rams, NFC.	1702					
1980   *Billy Sims, Detroit, NFC   16   13   3   3   0   0	1981					
Earl Campbell, Hou. Oilers, AFC	1980					
John Jefferson, S.D. Chargers, AFC	1700	Earl Campbell, Hou. Oilers, AFC	13	13	0	0
1979   Earl Campbell, Hou. Oilers, AFC   19   19   0   0   0   Walter Paylon, Chi. Bears, NFC   16   14   2   0   0   178   David Sims, Seattle, AFC   15   14   1   1   0   197   Walter Paylon, Chi. Bears, NFC   12   11   1   1   0   197   Walter Paylon, Chi. Bears, NFC   16   14   2   0   0   Nat Moore, Miami, AFC   13   1   12   0   0   1976   Chuck Foreman, Minnesota, NFC   14   13   1   10   1976   Chuck Foreman, Minnesota, NFC   14   14   14   0   0   0   1975   O.J. Simpson, Buffalo, AFC   23   16   7   0   0   1975   Chuck Foreman, Minnesota, NFC   22   13   9   0   0   1974   Chuck Foreman, Minnesota, NFC   22   13   9   0   0   1974   Chuck Foreman, Minnesota, NFC   15   9   6   0   0   0   1974   Chuck Foreman, Minnesota, NFC   15   9   6   0   0   0   13   0   1973   Larry Brown, Washington, NFC   14   8   6   0   0   13   0   1974   Emerson Boozer, N.Y. Jets, AFC   13   12   1   0   1972   Emerson Boozer, N.Y. Jets, AFC   14   9   5   0   1971   Duane Thomas, Dal. Cowboys, NFC   13   11   2   0   1970   Dick Gordon, Chi. Bears, NFC   13   11   2   0   0   1970   Dick Gordon, Chi. Bears, NFC   13   11   2   0   0   1979   Dick Gordon, Chi. Bears, NFC   13   11   2   0   0   1979   Diane Thomas, Dal. Cowboys, NFC   13   11   2   0   0   1979   Diane Thomas, Dal. Cowboys, NFC   13   11   2   0   0   1979   Diane Thomas, Dal. Cowboys, NFC   13   11   2   0   0   1979   Diane Thomas, Dal. Cowboys, NFC   13   11   2   0   0   1979   Diane Thomas, Dal. Cowboys, NFC   13   11   2   0   0   1979   Diane Thomas, Dal. Cowboys, NFC   13   11   2   0   0   1979   Diane Thomas, Dal. Cowboys, NFC   13   11   2   0   0   1979   Diane Thomas, Dal. Cowboys, NFC   13   11   2   0   0   1979   Diane Thomas, Dal. Cowboys, NFC   13   11   2   0   0   1979   Diane Thomas, Dal. Cowboys, NFC   13   11   2   0   1979   Diane Thomas, Dal. Cowboys, NFC   13   11   2   0   1979   Diane Thomas, Dal. Cowboys, NFC   13   11   11   12   11   11   11   11						
Walter Payton, Chi. Bears, NFC         .16         14         2         0           1978 David Sims, Seattle, AFC         .15         14         1         0           Terdell Middleton, Green Bay, NFC         .12         11         1         0           1977 Walter Payton, Chi. Bears, NFC         .16         14         2         0           Nat Moore, Miami, AFC         .13         1         12         0           1976 Chuck Foreman, Minnesota, NFC         .14         13         1         1         0           1976 Chuck Foreman, Minnesota, NFC         .14         14         0         0         0           1975 O.J. Simpson, Buffalo, AFC         .23         16         7         0	1979					
Terdell Middleton, Green Bay, NFC		Walter Payton, Chi. Bears, NFC	16			
1977       Walter Payton, Chi. Bears, ÑFC.       .16       14       2       0         Nat Moore, Miami, AFC.       .13       1       12       0         1976       Chuck Foreman, Minnesota, NFC.       .14       13       1       0         1975       O.J. Simpson, Buffalo, AFC.       .23       16       7       0         Chuck Foreman, Minnesota, NFC.       .22       13       9       0         1974       Chuck Foreman, Minnesota, NFC.       .15       9       6       0         Cliff Branch, Oak. Raiders, AFC.       .13       0       13       0         1973       Larry Brown, Washington, NFC.       .14       8       6       0         Floyd Little, Denver, AFC.       .13       12       1       0         1972       Emerson Boozer, N.Y. Jets, AFC.       .14       11       3       0         1971       Duane Thomas, Dal. Cowboys, NFC.       .14       11       3       0         1971       Duane Thomas, Dal. Cowboys, NFC.       .13       11       2       0         1970       Dick Gordon, Chi. Bears, NFC       .13       11       2       0         1970       Dick Gordon, Chi. Bears, NFC       .13	19/8				·	
1976         Chuck Foreman, Minnesota, NFC.         .14         13         1         0           Franco Harris, Pittsburgh, AFC.         .14         14         0         0           1975         O.J. Simpson, Buffalo, AFC.         .23         16         7         0           Chuck Foreman, Minnesota, NFC.         .22         13         9         0           1974         Chuck Foreman, Minnesota, NFC.         .15         9         6         0           Cliff Branch, Oak. Raiders, AFC.         .15         9         6         0           Cliff Branch, Oak. Raiders, AFC.         .13         0         13         0           1973         Larry Brown, Washington, NFC.         .14         8         6         0           Floyd Little, Denver, AFC.         .13         12         1         0           1973         Larry Brown, Washington, NFC.         .14         8         6         0           1972         Emerson Boozer, N.Y. Jets, AFC.         .14         11         3         0           1972         Emerson Bozer, N.Y. Jets, AFC.         .14         11         3         0           1972         Emerson Bozer, N.Y. Jets, AFC.         .13         .11         2	1977					
Franco Harris, Pittsburgh, AFC	107/					
1975         O.J. Simpson, Buffalo, ÄFC.         .23         16         7         0           Chuck Foreman, Minnesota, NFC.         .22         13         9         0           1974         Chuck Foreman, Minnesota, NFC.         .15         9         6         0           1973         Larry Brown, Washington, NFC.         .13         0         13         0           1973         Larry Brown, Washington, NFC.         .14         8         6         0           Floyd Little, Denver, AFC.         .13         12         1         0           1972         Emerson Boozer, N.Y. Jets, AFC         .14         11         3         0           Ron Johnson, N.Y. Giants, NFC         .14         11         3         0           1971         Duane Thomas, Dal. Cowboys, NFC         .13         11         2         0           1971         Duane Thomas, Dal. Cowboys, NFC         .13         11         2         0           1970         Dick Gordon, Chi. Bears, NFC         .13         11         2         0           1970         Dick Gordon, Chi. Bears, NFC         .13         0         13         0           1970         Dick Gordon, Chi. Bears, NFC         .13 <t< td=""><td>1970</td><td></td><td></td><td></td><td></td><td></td></t<>	1970					
1974         Chuck Foreman, Minnesota, NFC         .15         9         6         0           Cliff Branch, Oak, Raiders, AFC         .13         0         13         0           1973         Larry Brown, Washington, NFC         .14         8         6         0           Floyd Little, Denver, AFC         .13         12         1         0           1972         Emerson Boozer, N.Y. Jets, AFC         .14         11         3         0           Ron Johnson, N.Y. Giants, NFC         .14         9         5         0           1971         Duane Thomas, Dal. Cowboys, NFC         .13         11         2         0           1970         Dick Gordon, Chi. Bears, NFC         .12         10         2         0           1970         Dick Gordon, Chi. Bears, NFC         .13         0         13         0           MacArthur Lane, St.L. Cardinals, NFC         .13         11         2         0           Gary Garrison, S.D. Chargers, AFC         .12         0         12         0           1969         Warren Wells, Oak. Raiders, AFL         .14         0         14         0           1969         Warren Wells, Oak. Raiders, AFL         .13         11         2	1975	O.J. Simpson, Buffalo, AFC	23	16	7	0
Cliff Branch, Oak. Raiders, ÄFC         .13         0         13         0           1973 Larry Brown, Washington, NFC         .14         8         6         0           Floyd Little, Denver, AFC         .13         12         1         0           1972 Emerson Boozer, N.Y. Jets, AFC         .14         11         3         0           Ron Johnson, N.Y. Giants, NFC         .14         9         5         0           1971 Duane Thomas, Dal. Cowboys, NFC         .13         11         2         0           1970 Leroy Kelly, Cle. Browns, AFC         .12         10         2         0           1970 Dick Gordon, Chi. Bears, NFC         .13         0         13         0         13         0           1970 Dick Gordon, Chi. Bears, NFC         .13         0         13         0         13         0         13         0           MacArthur Lane, St.L. Cardinals, NFC         .13         11         2         0         0         2         0         0         13         0         13         0         13         0         13         0         12         0         12         0         12         0         12         0         12         0         12	107/			_	:	0
Floyd Little, Denver, ĂFC.	17/4			·		0
1972         Emerson Boozer, N.Y. Jets, AFC         .14         11         3         0           Ron Johnson, N.Y. Giants, NFC         .14         9         5         0           1971         Duane Thomas, Dal. Cowboys, NFC         .13         11         2         0           1970         Dick Gordon, Chi. Bears, NFC         .12         10         2         0           1970         Dick Gordon, Chi. Bears, NFC         .13         0         13         0           MacArthur Lane, St.L. Cardinals, NFC         .13         11         2         0           Gary Garrison, S.D. Chargers, AFC         .12         0         12         0           1969         Warren Wells, Oak. Raiders, AFL         .14         0         14         0           1969         Warren Wells, Oak. Raiders, AFL         .13         11         2         0           1969         Leroy Kelly, Cle. Browns, NFL         .13         0         12         1           1968         Leroy Kelly, Cle. Browns, NFL         .20         16         4         0           Warren Wells, Oak. Raiders, AFL         .12         1         11         0           1969         Homer Jones, N.Y. Giants, NFL         .14	1973					
Ron Johnson, N.Y. Giants, NFC	1972					
Leroy Kelly, Cle. Browns, AFC     .12     10     2       1970     Dick Gordon, Chi. Bears, NFC     .13     0     13     0       MacArthur Lane, St.L. Cardinals, NFC     .13     11     2     0       Gary Garrison, S.D. Chargers, AFC     .12     0     12     0       1969     Warren Wells, Oak. Raiders, AFL     .14     0     14     0       Tom Matte, Bal. Colts, NFL     .13     11     2     0       Lance Rentzel, Dal. Cowboys, NFL     .13     0     12     1       1968     Leroy Kelly, Cle. Browns, NFL     .20     16     4     0       Warren Wells, Oak. Raiders, AFL     .12     1     11     0       1967     Homer Jones, N.Y. Giants, NFL     .12     1     11     0       Emerson Boozer, N.Y. Jets, AFL     .13     10     3     0       1966     Leroy Kelly, Cle. Browns, NFL     .16     15     1     0	1772	Ron Johnson, N.Y. Giants, NFC	14		5	
1970         Dick Gordón, Chi. Bears, NFC         .13         0         13         0           MacArthur Lane, St.L. Cardinals, NFC         .13         11         2         0           Gary Garrison, S.D. Chargers, AFC         .12         0         12         0           1969         Warren Wells, Oak. Raiders, AFL         .14         0         14         0           Tom Matte, Bal. Colts, NFL         .13         11         2         0           Lance Rentzel, Dal. Cowboys, NFL         .13         0         12         1           1968         Leroy Kelly, Cle. Browns, NFL         .20         16         4         0           Warren Wells, Oak. Raiders, AFL         .12         1         11         0           1967         Homer Jones, N.Y. Giants, NFL         .14         1         13         0           Emerson Boozer, N.Y. Jets, AFL         .13         10         3         0           1966         Leroy Kelly, Cle. Browns, NFL         .16         15         1         0	1971					
MacArthur Lane, St.L. Cardinals, NFC     .13     11     2     0       Gary Garrison, S.D. Chargers, AFC     .12     0     12     0       1969     Warren Wells, Oak. Raiders, AFL     .14     0     14     0       Tom Matte, Bal. Colts, NFL     .13     11     2     0       Lance Rentzel, Dal. Cowboys, NFL     .13     0     12     1       1968     Leroy Kelly, Cle. Browns, NFL     .20     16     4     0       Warren Wells, Oak. Raiders, AFL     .12     1     11     0       1967     Homer Jones, N.Y. Giants, NFL     .14     1     13     0       Emerson Boozer, N.Y. Jets, AFL     .13     10     3     0       1966     Leroy Kelly, Cle. Browns, NFL     .16     15     1     0	1970	Dick Gordon, Chi. Bears. NFC	12			
1969     Warren Wells, Oak. Raiders, AFL     .14     0     14     0       Tom Matte, Bal. Colts, NFL     .13     11     2     0       Lance Rentzel, Dal. Cowboys, NFL     .13     0     12     1       1968     Leroy Kelly, Cle. Browns, NFL     .20     16     4     0       Warren Wells, Oak. Raiders, AFL     .12     1     11     0       1967     Homer Jones, N.Y. Glants, NFL     .14     1     13     0       Emerson Boozer, N.Y. Jets, AFL     .13     10     3     0       1966     Leroy Kelly, Cle. Browns, NFL     .16     15     1     0		MacArthur Lane, St.L. Cardinals, NFC	13	11	2	0
Tom Matte, Bal. Colts, NFL	1040					
Lance Rentzel, Dal. Cowboys, NFL     .13     0     12     1       1968     Leroy Kelly, Cle. Browns, NFL     .20     16     4     0       Warren Wells, Oak. Raiders, AFL     .12     1     11     0       1967     Homer Jones, N.Y. Giants, NFL     .14     1     13     0       Emerson Boozer, N.Y. Jets, AFL     .13     10     3     0       1966     Leroy Kelly, Cle. Browns, NFL     .16     15     1     0	1709					
Warren Wells, Oak. Raiders, AFL     .12     1     11     0       1967 Homer Jones, N.Y. Giants, NFL     .14     1     13     0       Emerson Boozer, N.Y. Jets, AFL     .13     10     3     0       1966 Leroy Kelly, Cle. Browns, NFL     .16     15     1     0	45:-	Lance Rentzel, Dal. Cowboys, NFL	13	0	12	1
1967     Homer Jones, N.Y. Giants, NFL     14     1     13     0       Emerson Boozer, N.Y. Jets, AFL     13     10     3     0       1966     Leroy Kelly, Cle. Browns, NFL     16     15     1     0	1968	Leroy Kelly, Cle. Browns, NFLWarren Wells, Oak, Raiders, AFI	20 12			
Emerson Boozer, N.Y. Jets, AFL         13         10         3         0           1966         Leroy Kelly, Cle. Browns, NFL         16         15         1         0	1967	Homer Jones, N.Y. Giants, NFL	14	·		
	10//					
	1966			15	8	





		YEAI	RLY STATI	ISTICAL LE	ADERS
Year	Player, Team	TD	Rush	Pass	Ret.
rcui	Lance Alworth, S.D. Chargers, AFL		0	13	0
1965	*Gale Sayers, Chi. Bears, NFL		14	6	2
	Lance Alworth, S.D. Chargers, AFL		0	14	C
	Don Maynard, N.Y. Jets, AFL		0	14	C
1964	Lenny Moore, Bal. Colts, NFL	20	16	3	1
	Lance Alworth, S.D. Chargers, AFL	15	2	13	0
1963	Art Powell, Oak. Raiders, AFL	16	0	16	0
	Jim Brown, Cle. Browns, NFL	15	12	3	0
1962	Abner Haynes, Dal. Texans, AFL	19	13	6	0
	Jim Taylor, Green Bay, NFL	19	19	0	0
1961	Bill Groman, Hou. Oilers, AFL		1	17	0
	Jim Taylor, Green Bay, NFL		15	1	0
1960	Paul Hornung, Green Bay, NFL		13	2	0
	Sonny Randle, St.L. Cardinals, NFL		0	15	C
	Art Powell, N.Y. Titans, AFL		0	14	C
1959	Raymond Berry, Bal. Colts		0	14	0
	Jim Brown, Cle. Browns		14	0	0
1958	Jim Brown, Cle. Browns		17	1	0
1957	Lenny Moore, Bal. Colts		3	7	1
1956	Rick Casares, Chi. Bears		12	2	0
1955	*Alan Ameche, Bal. Colts		9	0	C
	Harlon Hill, Chi. Bears		0	9	C
1954	*Harlon Hill, Chi. Bears		0	12	(
1953	Joseph Perry, San Francisco		10	3	(
1952	Cloyce Box, Detroit		0	15	(
1951	Elroy (Crazylegs) Hirsch, L.A. Rams		0	17	C
1950	Bob Shaw, Chi. Cardinals		0	12	C
1949	Gene Roberts, N.Y. Giants		9	8	0
1948	Mal Kutner, Chi. Cardinals		1	14	0
1947	Steve Van Buren, Philadelphia		13	0	1
1946	Ted Fritsch, Green Bay		9	1	C
1945	Steve Van Buren, Philadelphia		15	2	1
1944	Don Hutson, Green Bay		0	9	0
	Bill Paschal, N.Y. Giants		9	0	C
1943	Don Hutson, Green Bay		0	11	1
	*Bill Paschal, N.Y. Giants		10	2	0
1942	Don Hutson, Green Bay		0	17	0
1941	Don Hutson, Green Bay		2	10	0
	George McAfee, Chi. Bears		6	3	3
1940	John Drake, Cle. Rams		9	0	0
4000	Richard Todd, Washington		4	4	1
1939	Andrew Farkas, Washington		5	5	1
1938	Don Hutson, Green Bay		0	9	Ç
1937	Cliff Battles, Washington		5	1	1
	Clarke Hinkle, Green Bay		5	2	0
	Don Hutson, Green Bay	/	0	7	0
1936	Don Hutson, Green Bay	9	0	8	]
1935	*Don Hutson, Green Bay		0	6	1
1934	*Beattie Feathers, Chi. Bears		8	1	C
1933	*Charlie (Buckets) Goldenberg, Green Bay		4	1	2
	John (Shipwreck) Kelly, Brooklyn		2	3	2
1000	*Elvin (Kink) Richards, N.Y. Giants		4	3	(
1932	Earl (Dutch) Clark, Portsmouth		3	3	0
*F5. 7	Red Grange, Chi. Bears	6	3	3	C
rırst :	season of professional football.				
ANN	IUAL LEADERS—MOST FIELD GOALS	MADE	A++	Mode	D-1
Year 2022	Player, Team		Att.	Made	Pct.
<b>LUZZ</b>	Justin Tucker, Bal. Ravens, AFC			37	86.0
วกวา	Jason Myers, Seattle, NFC			34 40	91.9
2021	Daniel Carlson, Las Vegas, AFCGreg Joseph. Minnesota. NFC				93.0
ากวก				33 37	86.8
2020	Younghoe Koo, Atlanta, NFC				94.9
2019				36 24	92.3
1017	Harrison Butker, Kansas City, AFC Wil Lutz, New Orleans, NFC			34	89.5
0010				32 27	88.9
2018	Ka'imi Fairbairn, Hou. Texans, AFC			37	88.7
0017	Robbie Gould, San Francisco, NFC			33	97.1
2017	Robbie Gould, San Francisco, NFC			39	95.1
	*Harrison Butker, Kansas City, AFC			38	90.5
0017				38	97.4
2016	Justin Tucker, Bal. Ravens, AFC		4.4		
	Caleb Sturgis, Philadelphia, NFC			35	
	Caleb Sturgis, Philadelphia, NFCBlair Walsh, Minnesota, NFC		39	34	87.2
	Caleb Sturgis, Philadelphia, NFCBlair Walsh, Minnesota, NFCStephen Gostkowski, New England, AFC		39 36	34 33	87.2 91.7
2016 2015 2014	Caleb Sturgis, Philadelphia, NFCBlair Walsh, Minnesota, NFC		39 36 40	34	85.4 87.2 91.7 82.5 94.6





YE	EARLY STATISTICAL LEADERS	5		
Year	Player, Team	Att.	Made	Pct.
2013	*Cody Parkey, Philadelphia, NFCStephen Gostkowski, New England, AFC	36	32 38	88.9 92.7
2010	Justin Tucker, Bal. Ravens, AFC	41	38	92.7
	Steven Hauschka, Seattle, NFC		33 33	94.3 89.2
2012	*Blair Walsh Minnesota NEC	38	35	92.1
	Sebastian Janikowski, Oak. Raiders, AFC	34	31	91.2
2011	Shayne Graham, Hou. Texans, AFC David Akers, San Francisco, NFC	38 52	31 44	81.6 84.6
	Mike Nugent, Cincinnati, AFC	38	33	86.8
2010	Josh Brown, St.L. Rams, NFC Sebastian Janikowski, Oak. Raiders, AFC	39	33 33	84.6 80.5
2009	Nate Kaeding, S.D. Chargers, AFC		32	91.4
	David Akers, Philadelphia, NFC	37	32	86.5
2008	Stephen Gostkowski, New England, AFC John Carney, N.Y. Giants, NFC		36 35	90.0 92.1
2007	Rob Bironas, Tennessee, AFC	39	35	89.7
	*Mason Crosby, Green Bay, NFC		31	79.5
2006	Robbie Gould, Chi. Bears, NFCRobbie Gould, Chi. Bears, NFC		31 32	86.1 88.9
2000	Jeff Wilkins, St.L. Rams, NFC	37	32	86.5
2005	Matt Stover, Bal. Ravens, AFC Neil Rackers, Arizona, NFC		28 40	93.3 95.2
2003	Matt Stover, Bal. Ravens, AFC		30	88.2
2004	Adam Vinatieri, New England, AFC	33	31	93.9
2003	David Akers, Philadelphia, NFC Jeff Wilkins, St.L. Rams, NFC		27 39	84.4 92.9
2003	Mike Vanderjagt, Indianapolis, AFC		37	100.0
2002	Jay Feely, Atlanta, NFC	40	32	80.0
	Martín Gramatica, Tampa Bay, NFCAdam Vinatieri, New England, AFC		32 27	82.1 90.0
2001	Jason Elam, Denver, AFC	36	31	86.1
	*Jay Feely, Atlanta, NFC	37	29	78.4
2000	Matt Stover, Bal. Ravens, AFC Ryan Longwell, Green Bay, NFC		35 33	89.7 86.8
1999	Olindo Mare, Miami, AFC	46	39	84.8
1000	*Martin Gramatica, Tampa Bay, NFC	32	27	84.4
1998	Al Del Greco, Tennessee, AFC		36 35	92.3 100.0
1997	Richie Cunningham, Dal. Cowboys, NFC	37	34	91.9
1996	Cary Blanchard, Indianapolis, AFC		32 37	78.1 82.2
1990	Cary Blanchard, Indianapolis, AFC		36	90.0
1995	Norm Johnson, Pittsburgh, AFC	41	34	82.9
1994	Morten Andersen, Atlanta, NFC John Carney, S.D. Chargers, AFC	37	31 34	83.8 89.5
1777	Fuad Reveiz, Minnesota, NFC	39	34	87.2
1993	Jeff Jaeger, L.A. Raiders, AFC		35	79.5
1992	Jason Hanson, Detroit, NFC Pete Stoyanovich, Miami, AFC		34 30	79.1 81.1
	Chip Lohmiller, Washington, NFC	40	30	75.0
1991	Pete Stoyanovich, Miami, AFC	37	31 31	83.8
1990	Chip Lohmiller, Washington, NFC Nick Lowery, Kansas City, AFC		34	72.1 91.9
	Chip Lohmiller, Washington, NFC	40	30	75.0
1989	Rich Karlis, Minnesota, NFC* *David Treadwell, Denver, AFC*		31 27	79.5 81.8
1988	Scott Norwood, Buffalo, AFC		32	86.5
4007	Mike Cofer, San Francisco, NFC		27	71.1
1987	Morten Andersen, New Orleans, NFC Dean Biasucci, Indianapolis, AFC	36	28 24	77.8 88.9
	Jim Breech, Cincinnati, AFC		24	80.0
1986	Tony Franklin, New England, AFC		32	78.0
1985	Kevin Butler, Chi. Bears, NFC		28 33	68.3 78.6
.,,,,,	Morten Andersen, New Örleans, NFC	35	31	88.6
1004	*Kevin Butler, Chi. Bears, NFC		31	83.8
1984	*Paul McFadden, Philadelphia, NFC Gary Anderson, Pittsburgh, AFC		30 24	81.1 75.0
	Matt Bahr, Cle. Browns, AFC	32	24	75.0
1983	*Ali-Haji-Sheikh, N.Y. Giants, NFC		35	83.3
1982	*Raul Allegre, Bal. Colts, AFC Mark Moseley, Washington, NFC		30 20	85.7 95.2
	Nick Lowery, Kansas City, AFC	24	19	79.2
1981	Rafael Septien, Dal. Cowboys, NFC	35	27	77.1
1				



	Υ	EARLY STATI	ISTICAL LE	ADERS
Year	Player, Team	Att.	Made	Pct.
roui	Nick Lowery, Kansas City, AFC		26	72.2
1980	*Ed Murray, Detroit, NFC		27	64.3
	John Smith, New England, AFC		26	76.5
	Fred Steinfort, Denver, AFC		26	76.5
1979	Mark Moseley, Washington, NFC		25	75.8
1070	John Smith, New England, AFC		23	69.7
1978	*Frank Corral, L.A. Rams, NFC		29	67.4
1977	Pat Leahy, N.Y. Jets, AFC		22 21	73.3 56.8
19//	Mark Moseley, Washington, NFC Errol Mann, Oak. Raiders, AFC		20	71.4
1976	Mark Moseley, Washington, NFC		22	64.7
1770	Jan Stenerud, Kansas City, AFC		21	55.3
1975	Jan Stenerud, Kansas City, AFC		22	68.8
.,,,	Toni Fritsch, Dal. Cowboys, NFC		22	62.9
1974	Chester Marcol, Green Bay, NFC		25	64.1
	Roy Gerela, Pittsburgh, AFC		20	69.0
1973	David Ray, L.A. Rams, NFC		30	63.8
	Roy Gerela, Pittsburgh, AFC		29	67.4
1972	*Chester Marcol, Green Bay, NFC	48	33	68.8
	Roy Gerela, Pittsburgh, AFC		28	68.3
1971	Curt Knight, Washington, NFC		29	59.2
40=-	Garo Yepremian, Miami, AFC		28	70.0
1970	Jan Stenerud, Kansas City, AFC		30	71.4
4010	Fred Cox, Minnesota, NFC		30	65.2
1969	Jim Turner, N.Y. Jets, AFL		32	68.1
10/0	Fred Cox, Minnesota, NFL		26	70.3
1968	Jim Turner, N.Y. Jets, AFL		34	73.9
1967	Mac Percival, Chi. Bears, NFL		25 27	69.4
1907	Jim Bakken, St.L. Cardinals, NFL Jan Stenerud, Kansas City, AFL		21	69.2 58.3
1966	Bruce Gossett, L.A. Rams, NFL		28	50.3 57.1
1700	Mike Mercer, Oak. Raiders-Kansas City, AFL		21	70.0
1965	Pete Gogolak, Buffalo, AFL		28	60.9
1703	Fred Cox. Minnesota. NFL		23	65.7
1964	Jim Bakken, St.L. Cardinals, NFL		25	65.8
.,	Gino Cappelletti, Boston, AFL		25	64.1
1963	Jim Martin, Bal. Colts, NFL		24	61.5
	Gino Cappelletti, Boston, AFL		22	57.9
1962	Gene Mingo, Denver, AFL	39	27	69.2
	Lou Michaels, Pittsburgh, NFL	42	26	61.9
1961	Steve Myhra, Bal. Colts, NFL		21	53.8
	Gino Cappelletti, Boston, AFL		17	53.1
1960	Tommy Davis, San Francisco, NFL		19	59.4
1050	*Gene Mingo, Denver, AFL		18	64.3
1959	Pat Summerall, N.Y. Giants		20	69.0
1958	Paige Cothren, L.A. Rams		14	56.0
1957	*Tom Miner, Pittsburgh		14 15	50.0
	Lou Groza, Cle. Browns		17	68.2
1956 1955	Fred Cone, Green Bay		16	68.0 66.7
1954	Lou Groza, Cle. Browns		16	66.7
1953	Lou Groza, Cle. Browns		23	88.5
1952	Lou Groza, Cle. Browns		19	57.6
1951	Bob Waterfield, L.A. Rams		13	56.5
1950	Lou Groza, Cle. Browns		13	68.4
1949	Cliff Patton, Philadelphia		9	50.0
	Bob Waterfield, L.A. Rams		9	56.3
1948	Cliff Patton, Philadelphia		8	66.7
1947	Ward Cuff, Green Bay		7	43.8
	Pat Harder, Chi. Cardinals		7	70.0
	Bob Waterfield, L.A. Rams		7	43.8
1946	Ted Fritsch, Green Bay		9	52.9
1945	Joe Aguirre, Washington		7	53.8
1944	Ken Strong, N.Y. Giants		6	50.0
1943	Ward Cuff, N.Y. Giants		3	33.3
1040	Don Hutson, Green Bay		3	60.0
1942	Bill Daddio, Chi. Cardinals		5	50.0
1941	Clarke Hinkle, Green Bay		6	42.9
1940	Clarke Hinkle, Green Bay		9	64.3
1939	Ward Cuff, N.Y. Giants		7	43.8
1938	Ward Cuff, N.Y. Giants		5	55.6
1007	Ralph Kercheval, Brooklyn		5	38.5
1937	Jack Manders, Chi. Bears		8	
1936	Jack Manders, Chi. Bears		7	
4005	Armand Niccolai, Pittsburgh Armand Niccolai, Pittsburgh		7 6	
1935			h	





7/1					
Y	EARLY STATISTICAL L	EADERS			
	Bill Smith, Chi. Cardinals			6	
1934 1933	Jack Manders, Chi. Bears*  *Jack Manders, Chi. Bears*			10 6	
	Glenn Presnell, Portsmouth			6	
1932 *First	Earl (Dutch) Clark, Portsmouthseason of professional football.			3	
	,				
Year	IUAL RUSHING LEADERS Player, Team	Att.	Yards	Avg.	TD
2022	Josh Jacobs, Las Vegas, AFC	340	1,653	4.9	12
2021	Saquon Barkley, N.Y. Giants, NFC Jonathan Taylor, Indianapolis, AFC		1,312 1,811	4.4 5.5	10 18
	Dalvin Cook, Minnesota, NFC		1,159	4.7	6
2020	Derrick Henry, Tennessee, AFC		2,027	5.4	17
2019	Dalvin Cook, Minnesota, NFC Derrick Henry, Tennessee, AFC		1,557 1,540	5.0 5.1	16 16
0010	Christian McCaffrey, Carolina, NFC	287	1,387	4.8	15
2018	Ezekiel Elliott, Dal. Cowboys, NFC Joe Mixon, Cincinnati, AFC		1,434 1,168	4.7 4.9	6 8
2017	*Kareem Hunt, Kansas City, AFC	272	1,327	4.9	8
2016	Todd Gurley, L.A. Rams, NFC* *Ezekiel Elliott, Dal. Cowboys, NFC		1,305 1,631	4.7 5.1	13 15
2010	DeMarco Murray, Tennessee, AFC		1,287	4.4	9
2015	Adrian Peterson, Minnesota, NFC	327	1,485	4.5	11
2014	Chris Ivory, N.Y. Jets, AFC DeMarco Murray, Dal. Cowboys, NFC	247	1,070 1,845	4.3 4.7	7 13
	Le'Veon Bell, Pittsburgh, AFC	290	1,361	4.7	8
2013	LeSean McCoy, Philadelphia, NFC Jamaal Charles, Kansas City, AFC		1,607 1,287	5.1 5.0	9 12
2012	Adrian Peterson, Minnesota, NFC	348	2,097	6.0	12
2011	Jamaal Charles, Kansas City, AFC		1,509	5.3	5
2011	Maurice Jones-Drew, Jacksonville, AFC Michael Turner, Atlanta, NFC		1,606 1,340	4.7 4.5	8 11
2010	Arian Foster, Hou. Texans, AFC	327	1,616	4.9	16
2009	Michael Turner, Atlanta, NFC Chris Johnson, Tennessee, AFC		1,371 2,006	4.1 5.6	12 14
	Steven Jackson, St.L. Rams, NFC	324	1,416	4.4	4
2008	Adrian Peterson, Minnesota, NFC Thomas Jones, N.Y. Jets, AFC		1,760 1.312	4.9 4.5	10 13
2007	LaDainian Tomlinson, S.D. Chargers, AFC		1,474	4.7	15
2006	*Adrian Peterson, Minnesota, NFC LaDainian Tomlinson, S.D. Chargers, AFC		1,341 1,815	5.6 5.2	12 28
2000	Frank Gore, San Francisco, NFC		1,695	5.4	8
2005	Shaun Alexander, Seattle, NFC		1,880	5.1	27
2004	Larry Johnson, Kansas City, AFC Curtis Martin, N.Y. Jets, AFC		1,750 1,697	5.2 4.6	20 12
	Shaun Alexander, Seattle, NFC	353	1,696	4.8	16
2003	Jamal Lewis, Bal. Ravens, AFC Ahman Green, Green Bay, NFC		2,066 1,883	5.3 5.3	14 15
2002	Ricky Williams, Miami, AFC	383	1,853	4.8	16
2001	Deuce McAllister, New Orleans, NFC		1,388 1,555	4.3 4.8	13 8
2001	Priest Holmes, Kansas City, AFC Stephen Davis, Washington, NFC		1,333	4.0	5
2000	Edgerrin James, Indianapolis, AFC	387	1,709	4.4	13
1999	Robert Smith, Minnesota, NFC* *Edgerrin James, Indianapolis, AFC		1,521 1,553	5.2 4.2	7 13
	Stephen Davis, Washington, NFC	290	1,405	4.8	17
1998	Terrell Davis, Denver, AFC Jamal Anderson, Atlanta, NFC	392 410	2,008	5.1 4.5	21 14
1997	Barry Sanders, Detroit, NFC	335	1,846 2,053	6.1	11
100/	Terréll Davis, Denver, AFC	369	1,750	4.7	15
1996	Barry Sanders, Detroit, NFC Terrell Davis, Denver, AFC	307	1,553 1,538	5.1 4.5	11 13
1995	Emmitt Smith, Dal. Cowboys, NFC	377	1,773	4.7	25
1994	*Curtis Martin, New England, AFC Barry Sanders, Detroit, NFC		1,487 1,883	4.0 5.7	14 7
	Chris Warren, Seattle, AFC	333	1,545	4.6	9
1993	Emmitt Smith, Dal. Cowboys, NFC Thurman Thomas, Buffalo, AFC		1,486 1,315	5.3 3.7	9 6
1992	Emmitt Smith, Dal. Cowboys, NFC	373	1,713	4.6	18
1001	Barry Foster, Pittsburgh, AFC	390	1,690	4.3	11
1991	Emmitt Smith, Dal. Cowboys, NFC Thurman Thomas, Buffalo, AFC		1,563 1,407	4.3 4.9	12 7
1990	Barry Sanders Detroit NEC	255	1,304	5.1	13
1989	Thurman Thomas, Buffalo, AFC Christian Okoye, Kansas City, AFC	2/1 370	1,297 1,480	4.8 4.0	11 12
.,,,,	*Barry Sanders, Detroit, NFC		1,470	5.3	14
				·	







		YEA	RLY STAT	ISTICAL LE	ADERS
Year	Player, Team	Att.	Yards	Avg.	TD
1988	Eric Dickerson, Indianapolis, AFC		1,659	4.3	14
1007	Herschel Walker, Dal. Cowboys, NFC		1,514	4.2	5
1987	Charles White, L.A. Rams, NFC Eric Dickerson, Indianapolis, AFC		1,374 1,011	4.2 4.5	11 5
1986	Eric Dickerson, L.A. Rams, NFC		1,821	4.5	11
1700	Curt Warner, Seattle, AFC		1,481	4.6	13
1985	Marcus Allen, L.A. Raiders, AFC	380	1,759	4.6	11
4004	Gerald Riggs, Atlanta, NFC		1,719	4.3	10
1984	Eric Dickerson, L.A. Rams, NFC		2,105 1,179	5.6 4.0	14
1983	Earnest Jackson, S.D. Chargers, AFC *Eric Dickerson, L.A. Rams, NFC		1,179	4.6	8 18
1700	*Curt Warner, Seattle, AFC		1,449	4.3	13
1982	Freeman McNeil, N.Y. Jets, AFC		786	5.2	6
	Tony Dorsett, Dal. Cowboys, NFC	177	745	4.2	5
1981	*George Rogers, New Orleans, NFC		1,674	4.4	13
1000	Earl Campbell, Hou. Oilers, AFC		1,376	3.8	10
1980	Earl Campbell, Hou. Oilers, AFCWalter Payton, Chi. Bears, NFC		1,934 1,460	5.2 4.6	13 6
1979	Earl Campbell, Hou. Oilers, AFC	368	1,697	4.6	19
1777	Walter Payton, Chi. Bears, NFC	369	1,610	4.4	14
1978	*Earl Campbell, Hou. Oilers, AFC		1,450	4.8	13
	Walter Payton, Chi. Bears, NFC		1,395	4.2	11
1977	Walter Payton, Chi. Bears, NFC		1,852	5.5	14
1976	Mark van Eeghen, Oak. Raiders, AFC		1,273	3.9	7 8
1970	O.J. Simpson, Buffalo, AFCWalter Payton, Chi. Bears, NFC		1,503 1,390	5.2 4.5	13
1975	O.J. Simpson, Buffalo, AFC		1,817	5.5	16
.,,,	Jim Otis, St.L. Cardinals, NFC		1,076	4.0	5
1974	Otis Armstrong, Denver, AFC		1,407	5.3	9
	Lawrence McCutcheon, L.A. Rams, NFC		1,109	4.7	3
1973	O.J. Simpson, Buffalo, AFC		2,003	6.0	12
1972	John Brockington, Green Bay, NFC		1,144 1.251	4.3	3
1972	O.J. Simpson, Buffalo, AFC Larry Brown, Washington, NFC		1,216	4.3 4.3	6 8
1971	Floyd Little, Denver, AFC		1,133	4.0	6
.,,,	*John Brockington, Green Bay, NFC		1,105	5.1	4
1970	Larry Brown, Washington, NFC	237	1,125	4.7	5
	Floyd Little, Denver, AFC		901	4.3	3
1969	Gale Sayers, Chi. Bears, NFL		1,032	4.4	8
1968	Dickie Post, S.D. Chargers, AFL Leroy Kelly, Cle. Browns, NFL		873 1,239	4.8 5.0	6 16
1700	*Paul Robinson, Cincinnati, AFL		1,023	4.3	8
1967	Jim Nance, Boston, AFL		1,216	4.5	7
	Leroy Kelly, Cle. Browns, NFL		1,205	5.1	11
1966	Jim Nance, Boston, AFL		1,458	4.9	11
40/5	Gale Sayers, Chi. Bears, NFL		1,231	5.4	8
1965	Jim Brown, Cle. Browns, NFL		1,544	5.3	17
1964	Paul Lowe, S.D. Chargers, AFL Jim Brown, Cle. Browns, NFL		1,121 1.446	5.0 5.2	7 7
1704	Cookie Gilchrist, Buffalo, AFL		981	4.3	6
1963	Jim Brown, Cle. Browns, NFL		1,863	6.4	12
	Clem Daniels, Oak. Raiders, AFL		1,099	5.1	3
1962	Jim Taylor, Green Bay, NFL		1,474	5.4	19
10/1	Cookie Gilchrist, Buffalo, AFL		1,096	5.1	13
1961	Jim Brown, Cle. Browns, NFL		1,408 948	4.6	8
1960	Billy Cannon, Hou. Oilers, AFL Jim Brown, Cle. Browns, NFL		1,257	4.7 5.8	6
1700	*Abner Haynes, Dal. Texans, AFL		875	5.8 5.6	9
1959	Jim Brown, Cle. Browns		1,329	4.6	14
1958	Jim Brown, Cle. Browns		1,527	5.9	17
1957	*Jim Brown, Cle. Browns	202	942	4.7	9
1956	Rick Casares, Chi. Bears		1,126	4.8	12
1955	*Alan Ameche, Bal. Colts		961	4.5	9
1954 1953	Joe Perry, San Francisco Joe Perry, San Francisco		1,049 1.018	6.1 5.3	8 10
1953	Dan Towler, L.A. Rams		894	5.3 5.7	10
1951	Eddie Price, N.Y. Giants		971	3.6	7
1950	Marion Motley, Cle. Browns	140	810	5.8	3
1949	Steve Van Buren, Philadelphia		1,146	4.4	11
1948	Steve Van Buren, Philadelphia		945	4.7	10
1947	Steve Van Buren, Philadelphia		1,008	4.6	13
1946 1945	Bill Dudley, Pittsburgh Steve Van Buren, Philadelphia		604 832	4.1 5.8	3 15
1945	Bill Paschal, N.Y. Giants		737	3.8	13
	*Bill Paschal, N.Y. Giants		572	3.9	10
1943					





	EARLY STATISTICAL LEA	ADEKS					
ear/	Player, Team	Att.	Yard	ls	Avg.		TE
941	Clarence (Pug) Manders, Brooklyn	111	48	36	4.4		Į
940	Byron (Whizzer) White, Detroit		51	4	3.5		Į
939	*Bill Osmanski, Chi. Bears		69	9	5.8		-
938	*Byron (Whizzer) White, Pittsburgh		56		3.7		4
937	Cliff Battles, Washington		87		4.0		Ę
936	*Alphonse (Tuffy) Leemans, N.Y. Giants	206	83		4.0		4
935	Doug Russell, Chi. Cardinals		49		3.6		(
934	*Beattie Feathers, Chi. Bears		1,00		8.4		8
933	Jim Musick, Boston		80		4.7		į
932 First s	*Cliff Battles, Boston season of professional football.	148	57	6	3.9		3
NNA	UAL PASSING LEADERS						
Curre	nt rating system implemented in 1973)						
'ear	Player, Team	Att.	Comp.	Yards	TD	Int.	Rating
022	Tua Tagovailoa, Miami, AFC	400	259	3,548	25	8	105.5
	Jimmy Garoppolo, San Francisco, NFC		207	2,437	16	4	103.0
2021	Aaron Rodgers, Green Bay, NFC		366	4,115	37	4	111.9
	Joe Burrow, Cincinnati, AFC		366	4,611	34	14	108.3
020	Aaron Rodgers, Green Bay, NFC		372	4,299	48	5	121.5
	Deshaun Watson, Hou. Texans, AFC		382	4,823	33	7	112.4
019	Ryan Tannehill, Tennessee, AFC		201	2,742	22	6	117.
	Drew Brees, New Orleans, NFC		281	2,979	27	4	116.
018	Drew Brees, New Orleans, NFC		364	3,992	32	5	115.
	Patrick Mahomes, Kansas City, AFC		383	5,097	50	12	113.8
)17	Alex Smith, Kansas City, AFC	<u>5</u> 05	341	4,042	26	5	104.
	Drew Brees, New Orleans, NFC		386	4,334	23	8	103.
016	Matt Ryan, Atlanta, NFC		373	4,944	38	7	117.
	Tom Brady, New England, AFC		291	3,554	28	2	112.2
)15	Russell Wilson, Seattle, NFC		329	4,024	34	8	110.
	Andy Dalton, Cincinnati, AFC		255	3,250	25	7	106.
)14	Tony Romo, Dal. Cowboys, NFC	435	304	3,705	34	9	113
	Ben Roethlisberger, Pittsburgh, AFC	608	408	4,952	32	9	103.3
)13	Nick Foles, Philadelphia, NFC	317	203	2,891	27	2	119.2
	Peyton Manning, Denver, AFC	659	450	5,477	55	10	115.
012	Aaron Rodgers, Green Bay, NFC	552	371	4,295	39	8	108.0
	Peyton Manning, Denver, AFC		400	4,659	37	11	105.8
011	Aaron Rodgers, Green Bay, NFC		343	4,643	45	6	122.5
	Tom Brady, New England, AFC		401	5,235	39	12	105.6
010	Tom Brady, New England, AFC		324	3,900	36	4	111.0
	Aaron Rodgers, Green Bay, NFC		312	3,922	28	11	101.2
009	Drew Brees, New Orleans, NFC		363	4,388	34	11	109.6
	Philip Rivers, San Diego, AFC		317	4,254	28	9	104.4
800	Philip Rivers, S.D. Chargers, AFC		312	4,009	34	11	105.
	Kurt Warner, Arizona, NFC		401	4,583	30	14	96.
007	Tom Brady, New England, AFC		398	4,806	50	8	117.
	Tony Romo, Dal. Cowboys, NFC	520	335	4,211	36	19	97.
006	Peyton Manning, Indianapolis, AFC		362	4,397	31	9	101.
	Drew Brees, New Orleans, NFC	554	356	4.418	26	11	96.
005	Peyton Manning, Indianapolis, AFC	453	305	3,747	28	10	104.
,00	Matt Hasselbeck, Seattle, NFC	110	294	3,459	24	9	98.2
004	Peyton Manning, Indianapolis, AFC		336	4,557	49	10	121.
JU-1	Daunte Culpepper, Minnesota, NFC		379	4,717	39	11	110.
003	Steve McNair, Tennessee, AFC		250	3,215	24	7	100.
,00	Daunte Culpepper, Minnesota, NFC		295	3,479	24 25	11	96.
002	Chad Pennington, N.Y. Jets, AFC	200	295 275	3,479	25 22	6	104.2
102			004	0 0 10	0.0		
101	Brad Johnson, Tampa Bay, NFC		281	3,049	22	6	92.9
001	Kurt Warner, St.L. Rams, NFC		375	4,830	36	22	101.
200	Rich Gannon, Oak. Raiders, AFC		361	3,828	27	9	95.
000	Brian Griese, Denver, AFC		216	2,688	19	4	102.
200	Trent Green, St.L. Rams, NFC		145	2,063	16	5	101.
199	Kurt Warner, St.L. Rams, NFC	499	325	4,353	41	13	109.
000	Peyton Manning, Indianapolis, AFC	533	331	4,135	26	15	90.
998	Randall Cunningham, Minnesota, NFC		259	3,704	34	10	106.
	Vinny Testaverde, N.Y. Jets, AFC		259	3,256	29	7	101.
997	Steve Young, San Francisco, NFC		241	3,029	19	6	104.
	Mark Brunell, Jacksonville, AFC		264	3,281	18	7	91
996	Steve Young, San Francisco NFC		214	2,410	14	6	97
	John Elway, Denver, AFC		287	3,328	26	14	89
995	Jim Harbaugh, Indianapolis, AFC		200	2,575	17	5	100.
	Brett Favre, Green Bay, NFC	570	359	4,413	38	13	99.
994	Steve Young, San Francisco, NFC		324	3,969	35	10	112.
	Dan Marino, Miami, AFC		385	4,453	30	17	89.2
	Steve Young, San Francisco, NFC		314	4,023	29	16	101.
993	Sieve Tourig, Sail Halicisco, Ni C	402					





		YE	ARLY S	TATIST	ΓICAL	LEAD	DERS
Year	Player, Team	Att.	Comp.	Yards	TD	Int.	Rating
1992	Steve Young, San Francisco, NFC		268	3,465	25	7	107.0
1991	Warren Moon, Hou. Oilers, AFC		224 180	2,521	18 17	12 8	89.3
1991	Steve Young, San Francisco, NFCJim Kelly, Buffalo, AFC		304	2,517 3,844	33	8 17	101.8 97.6
1990	Jim Kelly, Buffalo, AFC	346	219	2,829	24	9	101.2
1989	Phil Simms, N.Y. Giants, NFC Joe Montana, San Francisco, NFC		184 271	2,284 3,521	15 26	4 8	92.7 112.4
1707	Boomer Esiason, Cincinnati, AFC		258	3,525	28	11	92.1
1988	Boomer Esiason, Cincinnati, AFC	388	223	3,572	28	14	97.4
1987	Wade Wilson, Minnesota, NFC		204	2,746	15	9 13	91.5
1907	Joe Montana, San Francisco, NFC Bernie Kosar, Cle. Browns, AFC		266 241	3,054 3,033	31 22	9	102.1 95.4
1986	Tommy Kramer, Minnesota, NFC	372	208	3,000	24	10	92.6
1005	Dan Marino, Miami, AFC		378	4,746	44	23	92.5
1985	Ken O'Brien, N.Y. Jets, AFCJoe Montana, San Francisco, NFC		297 303	3,888 3,653	25 27	8 13	96.2 91.3
1984	Dan Marino, Miami, AFC		362	5,084	48	17	108.9
4000	Joe Montana, San Francisco, NFC		279	3,630	28	10	102.9
1983	Steve Bartkowski, Atlanta, NFC* *Dan Marino, Miami, AFC		274 173	3,167 2,210	22 20	5 6	97.6 96.0
1982	Ken Anderson, Cincinnati, AFC		218	2,495	12	9	95.3
.,02	Joe Theismann, Washington, NFC	252	161	2,033	13	9	91.3
1981	Ken Anderson, Cincinnati, AFC	479	300	3,754	29	10	98.4
1980	Joe Montana, San Francisco, NFC Brian Sipe, Cle. Browns, AFC		311 337	3,565 4,132	19 30	12 14	88.4 91.4
1700	Ron Jaworski, Philadelphia, NFC		257	3,529	27	12	91.0
1979	Roger Staubach, Dal. Cowboys, NFC		267	3,586	27	11	92.3
1978	Dan Fouts, San Diego, AFC Roger Staubach, Dal. Cowboys, NFC		332 231	4,082 3,190	24 25	24 16	82.6 84.9
1770	Terry Bradshaw, Pittsburgh, AFC		207	2,915	28	20	84.7
1977	Bob Griese, Miami, AFC	307	180	2,252	22	13	87.8
1976	Roger Staubach, Dal. Cowboys, NFC Ken Stabler. Oak. Raiders. AFC	361	210 194	2,620	18	9 17	87.0
1970	James Harris, L.A. Rams, NFC		91	2,737 1,460	27 8	6	103.4 89.6
1975	Ken Anderson, Cincinnati, AFC		228	3,169	21	11	93.9
1074	Fran Tarkenton, Minnesota, NFC		273	2,994	25	13	91.8
1974	Ken Anderson, Cincinnati, AFC Sonny Jurgensen, Washington, NFC		213 107	2,667 1,185	18 11	10 5	95.7 94.5
1973	Roger Staubach, Dal. Cowboys, NFC	286	179	2,428	23	15	94.6
1070	Ken Stabler, Oak. Raiders, AFC	260	163	1,997	14	10	88.3
1972	Norm Snead, N.Y. Giants, NFC Earl Morrall, Miami, AFC		196 83	2,307 1,360	17 11	12 7	
1971	Roger Staubach, Dal. Cowboys, NFC		126	1,882	15	4	
4070	Bob Griese, Miami, AFC		145	2,089	19	9	
1970	John Brodie, San Francisco, NFC Daryle Lamonica, Oak. Raiders, AFC		223 179	2,941 2.516	24 22	10 15	
1969	Sonny Jurgensen, Washington, NFL		274	3,102	22	15	
	*Greg Cook, Cincinnati, AFL	197	106	1,854	15	11	
1968	Len Dawson, Kansas City, AFL		131	2,109 2,909	17	9 17	
1967	Earl Morrall, Bal. Colts, NFLSonny Jurgensen, Washington, NFL		182 288	3,747	26 31	16	
	Daryle Lamonica, Oak. Raiders, AFL	425	220	3,228	30	20	
1966	Bart Starr, Green Bay, NFL	251	156	2,257	14 26	3 10	
1965	Len Dawson, Kansas City, AFLRudy Bukich, Chi. Bears, NFL		159 176	2,527 2,641	20	9	
	John Hadl, S.D. Chargers, AFL	348	174	2,798	20	21	
1964	Len Dawson, Kansas City, AFL		199	2,879	30	18	
1963	Bart Starr, Green Bay, NFL Y.A. Tittle, N.Y. Giants, NFL		163 221	2,144 3,145	15 36	4 14	
1700	Tobin Rote, S.D. Chargers, AFL		170	2,510	20	17	
1962	Len Dawson, Dal. Texans, AFL		189	2,759	29	17	
1041	Bart Starr, Green Bay, NFL		178	2,438	12	9	
1961	George Blanda, Hou. Oilers, AFLMilt Plum, Cle. Browns, NFL		187 177	3,330 2,416	36 18	22 10	
1960	Milt Plum, Cle. Browns, NFL	250	151	2,297	21	5	
1050	Jack Kemp, L.A. Chargers, AFL		211	3,018	20	25	
1959 1958	Charlie Conerly, N.Y. Giants Eddie LeBaron, Washington		113 79	1,706 1,365	14 11	4 10	
1957	Tommy O'Connell, Cle. Browns	110	63	1,229	9	8	
1956	Ed Brown, Chi. Bears		96	1,667	11	12	
1955 1954	Otto Graham, Cle. Browns Norm Van Brocklin, L.A. Rams		98 139	1,721 2,637	15 13	8 21	
1953	Otto Graham, Cle. Browns	258	167	2,722	11	9	
1952	Norm Van Brocklin, L.A. Rams		113	1,736	14	17	







	DI -	-		_				
'ear	Player, Team	Att		Comp.	Yards	TD	Int.	Ratir
951	Bob Waterfield, L.A. Rams Norm Van Brocklin, L.A. Rams			88	1,566	13	10	
950 949	Sammy Baugh, Washington			127 145	2,061 1,903	18 18	14 14	
948	Tommy Thompson, Philadelphia			143	1,965	25	11	
947	Sammy Baugh, Washington			210	2,938	25	15	
946	Bob Waterfield, L.A. Rams.			127	1,747	18	17	
945	Sammy Baugh, Washington			128	1,669	11	4	
	Sid Luckman, Chi. Bears			117	1,725	14	10	
944	Frank Filchock, Washington			84	1,139	13	9	
943 942	Sammy Baugh, Washington Cecil Isbell, Green Bay			133 146	1,754 2,021	23 24	19 14	
941	Cecil Isbell, Green Bay			117	1,479	15	11	
940	Sammy Baugh, Washington			111	1,367	12	10	
939	*Parker Hall, Cle. Rams			106	1,227	9	13	
938	Ed Danowski, N.Y. Giants			70	848	7	8	
937	*Sammy Baugh, Washington			81	1,127	8	14	
936	Arnie Herber, Green Bay			77	1,239	11	13	
935	Ed Danowski, N.Y. Giants			57	794	10	9	
934	Arnie Herber, Green Bay			42	799	8	12	
933	*Harry Newman, N.Y. Giants Arnie Herber, Green Bay			53 37	973 639	11 9	17 9	
	season of professional football.	101		31	007	7	7	
	IUAL PASSING TOUCHDOWN LE		Year	Dlavor To	am			
ear	Player, Team	TD	2001	Player, Te	er, St.L. Rams	NEC		
)22	Patrick Mahomes, Kansas City, AFCGeno Smith, Seattle, NFC		2001		non, Oak. Raid			
21	Tom Brady, Tampa Bay, NFC		2000		ulpepper, Minn			
121	Justin Herbert, L.A. Chargers, AFC		2000		anning, Indiana			
20	Aaron Rodgers, Green Bay, NFC		1999		er, St.L. Rams			
	Patrick Mahomes, Kansas City, AFC				anning, Indiana			
)19	Lamar Jackson, Bal. Ravens, AFC		1998		ing, San Franc			
	Jameis Winston, Tampa Bay, NFC		1007	Vinny les	taverde, N.Y. J	ets, AFC		
)18	Patrick Mahomes, Kansas City, AFC		1997		e, Green Bay,			
	Matt Ryan, Atlanta, NFC Russell Wilson, Seattle, NFC		1996		ge, Oak. Raide e, Green Bay,			
)17	Russell Wilson, Seattle, NFC		1770		taverde, Bal. R			
, , ,	Tom Brady, New England, AFC		1995	Brett Favr	e, Green Bay,	NFC		
)16	Aaron Rodgers, Green Bay, NFC			Jeff Blake	, Cincinnati, Al	C		
	Philip Rivers, S.D. Chargers, AFC		1994		ing, San Franc			
)15	Tom Brady, New England, AFC	36			no, Miami, AFC			
	Eli Manning, N.Y. Giants, NFC	35	1993		ing, San Franc			
	Cam Newton, Carolina, NFC		1000		y, Denver, AF			
111	Carson Palmer, Arizona, NFC		1992		ıng, San Franc no, Miami, AFC			
)14	Andrew Luck, Indianapolis, AFC		1991		Buffalo, AFC			
)13	Aaron Rodgers, Green Bay, NFC Peyton Manning, Denver, AFC	55 55	1771		ien, Washingto			
	Drew Brees, New Orleans, NFC	39	1990		oon, Hou. Oile			
)12	Drew Brees, New Orleans, NFC				unningham, Pl			
	Peyton Manning, Denver, AFC	37	1989		tt, L.A. Rams,			
)11	Drew Brees, New Orleans, NFC	46	1000		siason, Cincin			
110	Tom Brady, New England, AFC		1988	Jim Evere	tt, L.A. Rams,	NFC		
)10	Tom Brady, New England, AFC			Boomer E	siason, Cincin no, Miami, AFC	iali, AFC		
009	Drew Brees, New Orleans, NFC Drew Brees, New Orleans, NFC	33	1987		io, iviiami, afc ana. San Franc			
U7	Peyton Manning, Indianapolis, AFC		1707		no, Miami, AFC			
800	Drew Brees, New Orleans, NFC		1986		no, Miami, AFC			
	Philip Rivers, San Diego, AFC	34		Tommy Kr	amer, Minneso	ota, NFC		
07	Tom Brady, New England, AFC	50	1985		no, Miami, AFC			
006	Tony Romo, Dal. Cowboys, NFC Peyton Manning, Indianapolis, AFC		1984	Dan Marir	ana, San Franc no, Miami, AFC	ISCU, INFC		
,00	Drew Brees, New Orleans, NFC				ıx, St.L. Cardin			
005	Carson Palmer, Cincinnati, AFC				ana, San Franc			
	Jake Delhomme, Carolina, NFC	24	1983	Lynn Dick	ey, Green Bay	NFC		
	Matt Hasselbeck, Seattle, NFC	24		Joe Fergu	ison, Buffalo, A	.FC		
	Eli Manning, N.Y. Giants, NFC		1000	Brian Sipe	e, Cle. Browns,	AFC		
004	Peyton Manning, Indianapolis, AFC		1982	Ierry Brad	Ishaw, Pittsbur	gn, AFC		
າດາ	Daunte Culpepper, Minnesota, NFC				s, S.D. Charge ana, San Franc			
003	Brett Favre, Green Bay, NFC Peyton Manning, Indianapolis, AFC	32	1981		ana, San Franc s, S.D. Charge			
002	Tom Brady, New England, AFC		1701		tkowski, Atlant			
	ioni biauy, ivevi Engialiu, Al C	20	1980		tkowski, Atlant			
702	Aaron Brooks, New Orleans, NFC		1700					
702	Aaron Brooks, New Orleans, NFC Brett Favre, Green Bay, NFC		1700	Dan Fouts	s, S.D. Charge	rs, AFC		





		١	<b>YEA</b> I	RLY STAT	ISTICAL	LEADERS
Year	Player, Team	TD	Year	Player, Team		TD
Tour	riayor, ream	10	1962	YA Tittle N Y Gi	ants NFI	33
1979	Steve Grogan, New England, AFC	28	.,,			29
	Brian Sipe, Cle. Browns, AFC	28	1961			36
	Roger Staubach, Dal. Cowboys, NFC					32
1978	Terry Bradshaw, Pittsburgh, AFC		1960			26
	Roger Staubach, Dal. Cowboys, NFCFran Tarkenton, Minnesota, NFC		1959	Johnny Unitas, Ba	al. Colts, NFL	25
1977	Bob Griese, Miami, AFC		1958			19
.,,,,	Ron Jaworski, Philadelphia, NFC		1957			24
	Roger Staubach, Dal. Cowboys, NFC		1956			18
1976	Ken Stabler, Oak. Raiders, AFC		1955			17
1075	Jim Hart, St.L. Cardinals, NFC	18	1054			17
1975	Joe Ferguson, Buffalo, AFCFran Tarkenton, Minnesota, NFC	25	1954 1953			23 21
1974	Ken Stabler, Oak. Raiders, AFC		1952			20
1774	Jim Hart, St.L. Cardinals, NFC		1752			20
1973	Roman Gabriel, Philadelphia, NFC	23	1951			26
	Roger Staubach, Dal. Cowboys, NFC	23	1950			22
	Charley Johnson, Denver, AFC	20	1949			23
1972	Billy Kilmer, Washington, NFC		1948			25
1971	Joe Namath, N.Y. Jets, AFC John Hadl, S.D. Chargers, AFC	19 21	1947 1946	Sammy Baugn, W	/asnington	25 17
19/1	John Brodie, San Francisco, NFC		1940			17 17
1970	John Brodie, San Francisco, NFC		1945			14
.,,,	John Hadl, S.D. Chargers, AFC		.,,,			14
	Daryle Lamonica, Oak. Raiders, AFC		1944			13
1969	Daryle Lamonica, Oak. Raiders, AFL		1943			28
10/0	Roman Gabriel, L.A. Rams, NFL	24	1942			24
1968	John Hadl, S.D. Chargers, AFL		1941 1940			15
1967	Earl Morrall, Bal. Colts, NFLSonny Jurgensen, Washington, NFL		1940			12 11
1707	Daryle Lamonica, Oak. Raiders, AFL		1938			9
1966	Frank Ryan, Cle. Browns, NFL		1937			9
	Len Dawson, Kansas City, AFL		1936	Arnie Herber, Gre	en Bay	11
1965	John Brodie, San Francisco, NFL		1935			10
10/4	Len Dawson, Kansas City, AFL		1934			8
1964	Babe Parilli, Boston, AFLFrank Ryan, Cle. Browns, NFL		1933 1932			11
1963	Y.A. Tittle, N.Y. Giants, NFL			season of profession	nal foothall	
1700	Len Dawson, Kansas City, AFL		1 "31 5	cason or professio	narrootban.	
	•					
	IUAL PASS RECEIVING LEADERS	RECEPT		Vordo	Δ.,σ	Tr
Year 2022	Player, Team Justin Jefferson, Minnesota, NFC			<b>Yards</b> 1,809	<b>Avg</b> 14.1	
2022	Tyreek Hill, Miami, AFC			1,710	14.4	
2021	Cooper Kupp, L.A. Rams, NFC			1,947	13.4	
	Tyreek Hill, Kansas City, AFC			1,239	11.2	<u>)</u>
2020	Stefon Diggs, Buffalo, AFC			1,535	12.1	
	Davante Adams, Green Bay, NFC			1,374	11.9	
2010	DeAndre Hopkins, Arizona, NFC			1,407	12.2	
2019	Michael Thomas, New Orleans, NFC Keenan Allen, L.A. Chargers, AFC			1,725 1,199	11. <i>6</i> 11.5	
	DeAndre Hopkins, Hou. Texans, AFC			1,165	11.2	
2018	Michael Thomas, New Orleans, NFC	12	5	1,405	11.2	
	DeAndre Hopkins, Hou. Texans, AFC	11	5	1,572	13.7	
2017	Jarvis Landry, Miami, AFC	11	2	987	8.8	3
004/	Larry Fitzgerald, Arizona, NFC	10	9	1,156	10.6	
2016	Larry Fitzgerald, Arizona, NFC			1,023	9.6	
2015	Antonio Brown, Pittsburgh, AFCAntonio Brown, Pittsburgh, AFC			1,284 1,834	12.1 13.5	
2013	Julio Jones, Atlanta, NFC			1,871	13.8	
2014	Antonio Brown, Pittsburgh, AFC	12	9	1,698	13.2	
	Julio Jones, Atlanta, NFC	10	4	1,593	15.3	
2013	Pierre Garcon, Washington, NFC	11	3	1,346	11.9	
2012	Antonio Brown, Pittsburgh, AFC			1,499	13.6	
2012	Calvin Johnson, Detroit, NFC			1,964	16.1	
2011	Wes Welker, New England, AFC Wes Welker, New England, AFC	II 12	2	1,354 1,569	11.5 12.9	
2011	Roddy White Atlanta NEC	10	0	1,296	13.0	
2010	Roddy White, Atlanta, NFC	11	5	1,389	12.1	
	Reggie Wayne, Indianapolis, AFC	11	1	1,355	12.2	2 6
2009	Wes Welker, New England, AFC			1,348	11.0	
2000	Steve Smith, N.Y. Giants, NFC			1,220 1,575	11.4	
2008	Andre Johnson, Hou. Texans, AFC Larry Fitzgerald, Arizona, NFC			1,575 1,431	13.7 14.9	
1	Early r negotata, reneona, tvi C		U	1,401	14.7	, 12





	EARLY STATISTICAL LEA				
ear	Player, Team	No.	Yards	Avg.	1
007	T.J. Houshmandzadeh, Cincinnati, AFC		1,143	10.2	
	Wes Welker, New England, AFC	112	1,175	10.5	
	Larry Fitzgerald, Arizona, NFC		1,409	14.1	
006	Andre Johnson, Hou. Texans, AFC		1,147	11.1	
	Mike Furrey, Detroit, NFC		1,086	11.1	
005	Steve Smith, Carolina, NFC		1,563	15.2	
	Larry Fitzgerald, Arizona, NFC	103	1,409	13.7	
	Chad Johnson, Cincinnati, AFC		1,432	14.8	
004	Tony Gonzalez, Kansas City, AFC		1,258	12.3	
	Joe Horn, New Orleans, NFC		1,399	14.9	
002	Torry Holt, St. Louis, NFC Torry Holt, St.L. Rams, NFC	94	1,372	14.6	
003	LaDainian Tomlinson, S.D. Chargers, AFC		1,696 725	14.5 7.3	
002			1.722	7.3 12.0	
102	Marvin Harrison, Indianapolis, AFCRandy Moss, Minnesota, NFC		1,722	12.7	
01			1,347	11.9	
JU I	Rod Smith, Denver, AFC Keyshawn Johnson, Tampa Bay, NFC	104	1,266	11.9	
000	Marvin Harrison, Indianapolis, AFC	100	1,413	13.9	
JUU				11.6	
99	Muhsin Muhammad, Carolina, NFC		1,183 1,636	14.1	
99	Jimmy Smith, Jacksonville, AFC				
98	Muhsin Muhammad, Carolina, NFC		1,253 1,050	13.1 11.7	
70	O.J. McDuffie, Miami, AFC Frank Sanders, Arizona, NFC		1,145	12.9	
97	Tim Brown, Oak. Raiders, AFC		1,145	13.5	
71	Herman Moore, Detroit, NFC			12.4	
96	Jerry Rice, San Francisco, NFC	104 108	1,293 1,254	12.4	
70	Carl Pickens, Cincinnati, AFC		1,180	11.8	
95	Herman Moore, Detroit, NFC		1,686	13.7	
73	Carl Pickens. Cincinnati. AFC		1,234	12.5	
1994	Cris Carter, Minnesota, NFC		1,256	10.3	
74	Ben Coates, New England, AFC	96	1,174	12.2	
93	Sterling Sharpe, Green Bay, NFC		1,274	11.4	
73	Reggie Langhorne, Indianapolis, AFC		1,038	12.2	
92	Sterling Sharpe, Green Bay, NFC		1,461	13.5	
72	Haywood Jeffires, Hou. Oilers, AFC	100	913	10.1	
91	Haywood Jeffires, Hou. Oilers, AFC		1,181	11.8	
771	Michael Irvin, Dal. Cowboys, NFC		1,523	16.4	
990	Jerry Rice, San Francisco, NFC		1,502	15.0	
70	Haywood Jeffires, Hou. Oilers, AFC		1,048	14.2	
	Drew Hill, Hou. Oilers, AFC	7/	1,019	13.8	
989	Sterling Sharpe, Green Bay, NFC	90	1,423	15.8	
,0,	Andre Reed, Buffalo, AFC	88	1,312	14.9	
88	Al Toon, N.Y. Jets, AFC		1,067	11.5	
00	Henry Ellard, L.A. Rams, NFC		1,414	16.4	
987	J.T. Smith, St.L. Cardinals, NFC		1,117	12.3	
101	Al Toon, N.Y. Jets, AFC		976	14.4	
986	Todd Christensen, L.A. Raiders, AFC		1.153	12.1	
00	Jerry Rice, San Francisco, NFC	86	1,570	18.3	
985	Roger Craig, San Francisco, NFC	92	1,016	11.0	
50	Lionel James, S.D. Chargers, AFC		1,010	11.9	
84	Art Monk, Washington, NFC		1,372	12.9	
J f	Ozzie Newsome, Cle. Browns, AFC		1,001	11.2	
83	Todd Christensen, L.A. Raiders, AFC		1,247	13.6	
-55	Roy Green, St.L. Cardinals, NFC	78	1,227	15.7	
	Charlie Brown, Washington, NFC		1,225	15.7	
	Earnest Gray, N.Y. Giants, NFC		1,139	14.6	
82	Dwight Clark, San Francisco, NFC		913	15.2	
J_	Kellen Winslow, S.D. Chargers, AFC		721	13.4	
81	Kellen Winslow, S.D. Chargers, AFC		1,075	12.2	
٠,	Dwight Clark, San Francisco, NFC		1,105	13.0	
80	Kellen Winslow, S.D. Chargers, AFC	89	1,290	14.5	
20	*Earl Cooper, San Francisco, NFC		567	6.8	
79	Joe Washington, Bal. Colts, AFC		750	9.1	
	Ahmad Rashad, Minnesota, NFC		1,156	14.5	
78	Rickey Young, Minnesota, NFC		704	8.0	
	Steve Largent, Seattle, AFC		1,168	16.5	
77	Lydell Mitchell, Bal. Colts, AFC		620	8.7	
, ,	Ahmad Rashad, Minnesota, NFC		681	13.4	
76	MacArthur Lane, Kansas City, AFC		686	10.4	
70	Drew Pearson, Dal. Cowboys, NFC		806	13.9	
75	Chuck Foreman, Minnesota, NFC	72	691	9.5	
13			770	9.5 12.8	
	Reggie Rucker, Cle. Browns, AFC Lydell Mitchell, Bal. Colts, AFC		770 544	12.8 9.1	
74	Lydell Mitchell, Bal. Colts, AFC		544 544	7.6	
	Charles Young, Philadelphia, NFC	I Z	J44	7.0	





Year         Player, Team         No.         Yards         Avg.         TT           1973         Harold Carmicheel, Philadelpha, NFC.         67         1,116         16.7         65           1972         Harold Jackson, Philadelpha, NFC.         57         377         6.5         5           1972         Harold Jackson, Philadelpha, NFC.         52         10.88         16.9         16.5           1973         Harold Jackson, Philadelpha, NFC.         52         10.88         16.9         16.9         17.9           1974         Fred Belindell, Clask Radies, AFC.         61         62         99         15.2         80         16.0         16.0         16.0         16.0         16.0         16.0         16.0         16.0         16.0         17.0         17.0         17.0         17.0         17.0         17.0         17.0         17.0         17.0         18.2			YEA	RLY STATIS	ΓICAL LEAI	DERS
1973   Hardu Carmichael, Philadelphia, NFC.   67   1,116   16.7   57   Fred Wills, Buo, Dilers, AFC.   5.7   371   6.5   5   1972   Hardu Jackson, Philadelphia, NFC.   6.2   1,048   16.9   16.9   17.9   17.9   18.1   17.9   18.1   17.9   18.1   17.9   18.1   18.1   19.1   19.1   18.1   19.1   19.1   18.1   19.1	Voar	Dlaver Team			_	
Fred Wills, Hou, Oilers, AFC						9
Freed Belemikoff, Oak, Raidlers, AFC		Fred Willis, Hou. Oilers, AFC	57			1
1971 Fred Bilelmikoff, Oak, Raiders, AFC	19/2					4
Bob Tucker, N.Y. Glaris, NFC. 99 771 13.4 1.7 10.5 14.5 17.7 10.5 18.5 17.7 10.5 18.5 18.2 18.5 19.5 19.5 19.5 19.5 19.5 19.5 19.5 19	1971					9
Marlin Briscoe, Buffalo, AFC		Bob Tucker, N.Y. Giants, NFC	59	791	13.4	4
1969   Dan Ahramowicz, New Orleans, NFL	1970					13
Lance Alworth, S.D. Chargers, AFL	1969					7
Lance Alworth, S.D. Chargers, AFL	1707					4
1967   Coarge Sauer, NY, Jels, ÄFL	1968					7
Charley Taylor, Washington, NFL	1067					10
1966   Lance Alworth, S.D. Chargers, AFL   73   1,383   18 9   1.	1707					9
1965   Lionel Taylor, Denver, AFL   85   1,131   13.3   Dave Parks, San Francisco, NFL   80   1,344   16.8   12   1964   Charlle Henolgan, Hou, Ollers, AFL   101   1,546   15.3   15.	1966	Lance Alworth, S.D. Chargers, AFL	73			13
Dave Parks. San Francisco. NFL	10/E					12
1964   Charlie Henigan, Hou, Oilers, AFL	1965					6 12
1963   Lionel Taylor, Denver, AFL   78	1964					8
Bobby Jéc Cornad, St.L. Cardinals, NFL 73 967 13.2 10						10
1962   Lionel Taylor, Denwer, AFL   77   908   11.8	1963					10
Bobby Michell, Washington, NFL	1962					4
Jim (Red) Phillips, LA. Rams, NFL.						11
1960   Lionel Taylor, Denver, AFL   92   1.235   13.4   12.	1961					4
Raymond Berry, Bal. Colts. NFL	1060					5 12
1959   Raymond Berry Bal Colts	1700					10
Pefe Retzlaff, Philadelphia	1959					14
1956   Billy Wilson, San Francisco   52   757   14.6   64     1958   Billy Wilson, San Francisco   60   889   14.8   54     1955   Pete Pihos, Philadelphia   62   864   13.9   7     1954   Pete Pihos, Philadelphia   60   872   14.5   10     1951   Pete Pihos, Philadelphia   60   872   14.5   10     1952   Mac Speedie, Cile, Browns   60   830   13.8   5     1953   Pete Pihos, Philadelphia   63   1,049   16.7   10     1954   Mac Speedie, Cile, Browns   62   911   14.7   5     1952   Mac Speedie, Cile, Browns   62   911   14.7   5     1951   Elroy (Crazylegs) Hirsch, LA, Rams   66   1,495   22.7   1.7     1951   Tom Fears, LA, Rams   84   1,116   13.3   13.2   10     1949   Tom Fears, LA, Rams   77   1,013   13.2   10     1948   Tom Fears, LA, Rams   77   1,013   13.2   10     1949   Tom Fears, LA, Rams   64   910   14.2   10     1940   Jim Benton, LA, Rams   63   981   15.6   60     1941   Jim Benton, LA, Rams   63   981   15.6   60     1945   Don Hulson, Green Bay   47   776   16.5   11     1942   Don Hulson, Green Bay   47   776   16.5   11     1943   Don Hulson, Green Bay   47   776   16.5   11     1944   Don Hulson, Green Bay   44   1,211   16.4   17     1940   Don Loney, Philadelphia   58   738   12.7   10     1940   Don Hulson, Green Bay   47   776   16.5   11     1941   Don Hulson, Green Bay   41   510   12.6   11     1943   Don Hulson, Green Bay   41   516   12.6   11     1944   Don Hulson, Green Bay   41   516   12.6   11     1945   Don Hulson, Green Bay   41   516   12.6   11     1946   Don Hulson, Green Bay   41   516   12.6   11     1947   Don Hulson, Green Bay   41   516   12.6   11     1948   Don Hulson, Green Bay   41   516   12.6   11     1949   Don Hulson, Green Bay   41   516   12.6   11     1940   Don Hulson, Green Bay   41   516   12.6   11     1941   Don Hulson, Green Bay   41   516   12.6   11     1942   Don Hulson, Green Bay   41   516   12.6   11     1943   Don Hulson, Green Bay   41   516   12.6   11     1944   Don Hulson, Green Bay   41   516   12.6   11     1945   Don Hulson, Green Ba	1958					9
1956   Billý Wilson, San Francisco   60   889   14.8   5.	1057					2
1955   Pele Phos, Philadelphia   62   864   13,9   7   1954   Pele Phos, Philadelphia   60   872   14,5   11   14,7   14   15   11   14,7   15   15   11   14,7   15   15   15   15   16,7   16,7   16   17   16,7   17   17   1951   Elroy (Crazylegs) Hirsch, L.A. Rams   66   1,495   22,7   17   1951   Elroy (Crazylegs) Hirsch, L.A. Rams   84   1,116   13,3   17   1951   Tom Fears, L.A. Rams   84   1,116   13,3   17   1951   Tom Fears, L.A. Rams   84   1,116   13,3   17   1951   Tom Fears, L.A. Rams   77   1,013   13,2   1949   Tom Fears, L.A. Rams   77   1,013   13,2   1949   Tom Fears, L.A. Rams   77   1,013   13,2   1949   Tom Fears, L.A. Rams   64   910   14,2   10   14,2   10   14,4   10   14,4   10   14,4   10   14,5   16   16   16   16   16   16   16   1						5
Billy Wilson, San Fráncisco	1955				13.9	7
1952   Peic Pilnos, Philadelphia.   63   1,049   16.7   11.952   Mac Speedie, Cle. Browns   62   911   14.7   5.9   14.7   15.9   15.7   15.	1954					10
1952   Mac Speedie, Cle. Browns   62   911   14.7   55	1053					5 10
1951   Elroy (Crazylegs) Hirsch, L.A. Rams.						5
1949   Tom Fears, L.A. Rams.   77   1,013   13.2   5.5     1948   Tom Fears, L.A. Rams.   51   698   13.7   2.7     1947   Jim Keane, Chi. Bears.   64   910   14.2   10.5     1946   Jim Benton, L.A. Rams.   63   981   15.6   6.6     1945   Don Hutson, Green Bay   47   834   17.7   5.6     1944   Don Hutson, Green Bay   58   866   14.9   5.6     1943   Don Hutson, Green Bay   47   776   16.5   11.5     1942   Don Hutson, Green Bay   47   776   16.5   11.5     1941   Don Hutson, Green Bay   74   1,211   16.4   17.8     1941   Don Hutson, Green Bay   58   738   12.7   10.7     1940   Ton Looney, Philadelphia   58   707   12.2   2.6     1939   Don Hutson, Green Bay   34   846   24.9   6.6     1938   Gaynell Tinsley, Chi. Cardinals   41   516   12.6   1.7     1937   Don Hutson, Green Bay   41   552   13.5   1.7     1938   Don Hutson, Green Bay   41   552   13.5   1.7     1939   Don Hutson, Green Bay   41   552   13.5   1.7     1930   Don Hutson, Green Bay   41   552   13.5   1.7     1931   Don Hutson, Green Bay   41   552   13.5   1.7     1932   Don Hutson, Green Bay   41   552   13.5   1.7     1933   Don Hutson, Green Bay   41   552   13.5   1.7     1934   Doc Carter, Philadelphia   16   238   14.9   4.7     1934   Joc Carter, Philadelphia   16   238   14.9   4.7     1932   Ray Flaherty, N.Y. Giants   2.6   432   16.6   4.7     1933   John (Shipwreck) Kelly, Brooklyn   22   246   11.2   3.7     1932   Ray Flaherty, N.Y. Giants   2.1   350   16.7      2021   Jusin Jefferson, Minnesota, NFC   145   1,947   13.4   16     1934   Joc Carder, Philadelphia   1.4   1.7     1935   Tod Cooper Kupp, L.A. Rams, NFC   145   1,947   13.4   16     1934   Joc Carder, Philadelphia   1.4   1.7     1935   Pondrie Hopkins, Aizona, NFC   119   1,710   14.4     2021   Cooper Kupp, L.A. Rams, NFC   145   1,947   13.4   16     1935   Todon Hutson, Revo Orleans, NFC   115   1,407   12.2     2019   Michael Thomas, New Orleans, NFC   115   1,407   12.2     2019   Julio Jones, Allanta, NFC   115   1,572   13.7     2017   Antonio Brown, Pitt		Elroy (Crazylegs) Hirsch, L.A. Rams	66			17
1948   "Tom Fears, L.A. Rams   51   698   13.7   74   1947   Jim Keane, Chi. Bears   64   910   14.2   10   1494   Jim Benton, L.A. Rams   63   981   15.6   66   61   64   77   62   64   77   63   64   77   64   77   65   66   64   77   77   65   66   77   77   65   77   77						7
1947   Jim Keane, Chi. Bears.						4
1945   Don Hutson, Green Bay						10
1944   Don Hutson, Green Bay   58   866   14.9   1943   Don Hutson, Green Bay   47   776   16.5   11   1942   Don Hutson, Green Bay   74   1,211   16.4   17   1941   Don Hutson, Green Bay   58   738   12.7   10   10   10   10   10   10   10   1						6
1943   Don Hutson, Green Bay						9
1942   Don Hutson, Green Bay						11
1940 *Don Looney, Philadelphia   58		Don Hutson, Green Bay	74			17
1939   Don Hutson, Green Bay.						10
1938   Gaynell Tinsley, Chi. Cardinals						6
1936   Don Hutson, Green Bay   34   536   15.8   88   1935   *Tod Goodwin, N.Y. Giants   26   432   16.6   432   432   432   434   434   448						1
1935 *Tod Goodwin, N.Y. Giánts						7
1934   Joe Carter, Philadelphia   16   238   14.9   Morris (Red) Badgro, N.Y. Glants   16   206   12.9   17   1933   John (Shipwreck) Kelly, Brooklyn   22   246   11.2   1932   Ray Flaherty, N.Y. Glants   21   350   16.7   35   350   16.7   35   350						8
Morris (Red) Badgró, N.Y. Giants						4
1932 Ray Flaherty, N.Y. Glants		Morris (Red) Badgro, N.Y. Giants	16			1
*First season of professional football.  ANNUAL PASS RECEIVING LEADERS (YARDS) Year Player, Team No. Yards Avg. TE 2022 Justin Jefferson, Minnesota, NFC. 128 1,809 14.1 8 Tyreek Hill, Kansas City, AFC. 119 1,710 14.4 7 2021 Cooper Kupp, L.A. Rams, NFC. 145 1,947 13.4 16 *Jal'Marr Chase, Cincinnati, AFC. 81 1,455 18.0 13. 2020 Stefon Diggs, Buffalo, AFC. 127 1,535 12.1 8 DeAndre Hopkins, Arizona, NFC. 115 1,407 12.2 6 2019 Michael Thomas, New Orleans, NFC. 149 1,725 11.6 9 Travis Kelce, Kansas City, AFC 97 1,229 12.7 5 2018 Julio Jones, Atlanta, NFC. 115 1,572 13.7 11 2017 Antonio Brown, Pittsburgh, AFC. 101 1,533 15.2 15 Julio Jones, Atlanta, NFC 88 1,444 16.4						3
ANNUAL PASS RECEIVING LEADERS (YARDS)           Year         Player, Team         No.         Yards         Avg.         TE           2022         Justin Jefferson, Minnesota, NFC         128         1,809         14.1         82           Tyreek Hill, Kansas City, AFC         119         1,710         14.4         7           2021         Cooper Kupp, L.A. Rams, NFC         145         1,947         13.4         16           3'a'Marr Chase, Cincinnati, AFC         81         1,455         18.0         13           2020         Stefon Diggs, Buffalo, AFC         127         1,535         12.1         8           2020         Stefon Diggs, Buffalo, AFC         115         1,407         12.2         6           2019         Michael Thomas, New Orleans, NFC         115         1,407         12.2         6           2019         Michael Thomas, New Orleans, NFC         149         1,725         11.6         5           Travis Kelce, Kansas City, AFC         97         1,229         12.7         5           2018         Julio Jones, Atlanta, NFC         113         1,677         14.8         6           DeAndre Hopkins, Hou. Texans, AFC         115         1,572         13.7 <t< td=""><td></td><td></td><td>21</td><td>350</td><td>16.7</td><td>3</td></t<>			21	350	16.7	3
Year         Player, Team         No.         Yards         Avg.         TE           2022         Justin Jefferson, Minnesota, NFC         128         1,809         14.1         8           Tyreek Hill, Kansas City, AFC         119         1,710         14.4         7           2021         Cooper Kupp, L.A. Rams, NFC         145         1,947         13.4         16           *Ja*Marr Chase, Cincinnati, AFC         81         1,455         18.0         13           2020         Stefon Diggs, Buffalo, AFC         127         1,535         12.1         8           DeAndre Hopkins, Arizona, NFC         115         1,407         12.2         6           2019         Michael Thomas, New Orleans, NFC         149         1,725         11.6         9           Travis Kelce, Kansas City, AFC         97         1,229         12.7         5           2018         Julio Jones, Altanta, NFC         113         1,677         14.8         8           DeAndre Hopkins, Hou. Texans, AFC         115         1,572         13.7         11           2017         Antonio Brown, Pittsburgh, AFC         101         1,533         15.2         9           Julio Jones, Atlanta, NFC         88         1,44	1 1130	season of professional rootball.				
2022       Justin Jefferson, Minnesota, NFC       128       1,809       14.1       8         Tyreek Hill, Kansas City, AFC       119       1,710       14.4       7         2021       Cooper Kupp, L.A. Rams, NFC       145       1,947       13.4       16         *Ja'Marr Chase, Cincinnati, AFC       81       1,455       18.0       13         2020       Stefon Diggs, Buffalo, AFC       127       1,535       12.1       8         DeAndre Hopkins, Arizona, NFC       115       1,407       12.2       6         2019       Michael Thomas, New Orleans, NFC       149       1,725       11.6       9         Travis Kelce, Kansas City, AFC       97       1,229       12.7       5         2018       Julio Jones, Atlanta, NFC       113       1,677       14.8       8         DeAndre Hopkins, Hou. Texans, AFC       115       1,572       13.7       11         2017       Antonio Brown, Pittsburgh, AFC       101       1,533       15.2       9         Julio Jones, Atlanta, NFC       88       1,444       16.4       3						
Tyreek Hill, Kansas City, AFC. 119 1,710 14.4 7. 2021 Cooper Kupp, L.A. Rams, NFC. 145 1,947 13.4 16.  *Ja'Marr Chase, Cincinnati, AFC. 81 1,455 18.0 13. 2020 Stefon Diggs, Buffalo, AFC. 127 1,535 12.1 8.  DeAndre Hopkins, Arizona, NFC. 115 1,407 12.2 6. 2019 Michael Thomas, New Orleans, NFC. 149 1,725 11.6 9. Travis Kelce, Kansas City, AFC 97 1,229 12.7 9. 2018 Julio Jones, Atlanta, NFC 113 1,677 14.8 8. DeAndre Hopkins, Hou. Texans, AFC 115 1,572 13.7 17. 2017 Antonio Brown, Pittsburgh, AFC 101 1,533 15.2 9. Julio Jones, Atlanta, NFC 88 1,444 16.4						TD 8
2021         Cóoper Kupp, L.A. Rams, NFC         145         1,947         13.4         16           "Ja"/Marr Chase, Cincinati, AFC         .81         1,455         18.0         13           2020         Stefon Diggs, Buffalo, AFC         .127         1,535         12.1         8           DeAndre Hopkins, Arizona, NFC         .115         1,407         12.2         6           2019         Michael Thomas, New Orleans, NFC         .149         1,725         11.6         9           Travis Kelce, Kansas City, AFC         .97         1,229         12.7         5           2018         Julio Jones, Atlanta, NFC         .113         1,677         14.8         8           DeAndre Hopkins, Hou. Texans, AFC         .115         1,572         13.7         11           2017         Antonio Brown, Pittsburgh, AFC         .101         1,533         15.2         9           Julio Jones, Atlanta, NFC         .88         1,444         16.4         3	2022					7
2020     Stefon Diggs, Buffalo, AFC.     127     1,535     12.1     8       DeAndre Hopkins, Arizona, NFC.     115     1,407     12.2     6       2019     Michael Thomas, New Orleans, NFC.     149     1,725     11.6     9       Travis Kelce, Kansas City, AFC     97     1,229     12.7     9       2018     Julio Jones, Atlanta, NFC     113     1,677     14.8     8       DeAndre Hopkins, Hou. Texans, AFC     115     1,572     13.7     11       2017     Antonio Brown, Pittsburgh, AFC     101     1,533     15.2     9       Julio Jones, Atlanta, NFC     88     1,444     16.4     3	2021	Cooper Kupp, L.A. Rams, NFC	145	1,947	13.4	16
DeAndre Hopkins, Arizona, NFC	2020					13
2019     Michael Thomas, New Orleans, NFC     149     1,725     11.6     9       Travis Kelce, Kansas City, AFC     .97     1,229     12.7     5       2018     Julio Jones, Atlanta, NFC     .113     1,677     14.8     8       DeAndre Hopkins, Hou. Texans, AFC     .115     1,572     13.7     11       2017     Antonio Brown, Pittsburgh, AFC     .101     1,533     15.2     9       Julio Jones, Atlanta, NFC     .88     1,444     16.4     3	2020					8
Travis Kelce, Kansas City, AFC     97     1,229     12.7     5       2018 Julio Jones, Atlanta, NFC     113     1,677     14.8     8       DeAndre Hopkins, Hou. Texans, AFC     115     1,572     13.7     11       2017 Antonio Brown, Pittsburgh, AFC     101     1,533     15.2     9       Julio Jones, Atlanta, NFC     88     1,444     16.4     3	2019					9
DeAndre Hopkins, Hou. Texans, AFC       115       1,572       13.7       11         2017 Antonio Brown, Pittsburgh, AFC       101       1,533       15.2       9         Julio Jones, Atlanta, NFC       88       1,444       16.4       3		Travis Kelce, Kansas City, AFC	97	1,229	12.7	5
2017 Antonio Brown, Pittsburgh, AFC       101       1,533       15.2       9         Julio Jones, Atlanta, NFC       88       1,444       16.4       3	2018					8
Julio Jones, Atlanta, NFC88 1,444 16.4	2017					11 9
2016 T.Y. Hilton, Indianapolis, AFC91 1,448 15.9	2017	Julio Jones, Atlanta, NFC	88			3
	2016	T.Y. Hilton, Indianapolis, AFC	91			6





YE	EARLY STATISTICAL LEA	ADERS			
Year	Player, Team	No.	Yards	Avg.	TD
2015	Julio Jones, Atlanta, NFC		1,409	17.0	6
2015	Julio Jones, Atlanta, NFCAntonio Brown, Pittsburgh, AFC		1,871 1,834	13.8 13.5	8 10
2014	Antonio Brown, Pittsburgh, AFC		1,698	13.2	13
	Julio Jones, Atlanta, NFC		1,593	15.3	6
2013	Josh Gordon, Cle. Browns, AFC		1,646	18.9	9 12
2012	Calvin Johnson, Detroit, NFCCalvin Johnson, Detroit, NFC		1,492 1,964	17.8 16.1	5
2012	Andre Johnson, Hou. Texans, AFC	112	1,598	14.3	4
2011	Calvin Johnson, Detroit, NFC	96	1,681	17.5	16
2010	Wes Welker, New England, AFC		1,569	12.9	9
2010	Brandon Lloyd, Denver, AFC Roddy White, Atlanta, NFC		1,448 1,389	18.8 12.1	11 10
2009	Andre Johnson, Hou. Texans, AFC		1,569	15.5	9
	Miles Austin, Dal. Cowboys, NFC	81	1,320	16.3	11
2008	Andre Johnson, Hou. Texans, AFC		1,575	13.7	8
2007	Larry Fitzgerald, Arizona, NFC Reggie Wayne, Indianapolis, AFC		1,431 1,510	14.9 14.5	12 10
2007	Larry Fitzgerald, Arizona, NFC		1,409	14.1	10
2006	Chad Johnson, Cincinnati, AFC		1,369	15.7	7
	Roy Williams, Detroit, NFC		1,310	16.0	7
2005	Steve Smith, Carolina, NFC	103	1,563	15.2	12
2004	Chad Johnson, Cincinnati, AFC Muhsin Muhammad, Carolina, NFC		1,432 1,405	14.8 15.1	9 16
2004	Chad Johnson, Cincinnati, AFC		1,274	13.4	9
2003	Torry Holt, St.L. Rams, NFC	117	1,696	14.5	12
	Chad Johnson, Cincinnati, AFC		1,355	15.1	10
2002	Marvin Harrison, Indianapolis, AFC		1,722	12.0	11
2001	Randy Moss, Minnesota, NFC David Boston, Arizona, NFC	106	1,347 1,598	12.7 16.3	7 8
_001	Marvin Harrison, Indianapolis, AFC		1,524	14.0	15
2000	Torry Holt, St.L. Rams, NFC	82	1,635	19.9	6
1000	Rod Smith, Denver, AFC		1,602	16.0	8
1999	Marvin Harrison, Indianapolis, AFC Randy Moss, Minnesota, NFC		1,663 1,413	14.5 17.7	12 11
1998	Antonio Freeman, Green Bay, NFC		1,424	17.0	14
	Eric Moulds, Buffalo, AFC		1,368	20.4	9
1997	Rob Moore, Arizona, NFC		1,584	16.3	8
1996	Tim Brown, Oak. Raiders, AFC		1,408 1,338	13.5 15.9	5 7
1990	Jimmy Smith, Jacksonville, AFC		1,244	15.0	7
1995	Jerry Rice, San Francisco, NFC		1,848	15.1	15
	Tim Brown, Oak. Raiders, AFC		1,342	15.1	10
1994	Jerry Rice, San Francisco, NFC		1,499	13.4	13
1993	Tim Brown, L.A. Raiders, AFC Jerry Rice, San Francisco, NFC	89 08	1,309 1,503	14.7 15.3	9 15
1775	Tim Brown, L.A. Raiders, AFC		1,180	14.8	7
1992	Sterling Sharpe, Green Bay, NFC	108	1,461	13.5	13
1001	Anthony Miller, S.D. Chargers, AFC		1,060	14.7	7
1991	Michael Irvin, Dal. Cowboys, NFC Haywood Jeffires, Hou. Oilers, AFC		1,523 1,181	16.4 11.8	8 7
1990	Jerry Rice, San Francisco, NFC		1,502	15.0	13
.,,,	Haywood Jeffires, Hou. Oilers, AFC	74	1,048	14.2	8
1989	Jerry Rice, San Francisco, NFC	82	1,483	18.1	17
1000	Andre Reed, Buffalo, AFC	88	1,312	14.9	9
1988	Henry Ellard, L.A. Rams, NFC Eddie Brown, Cincinnati, AFC		1,414 1,273	16.4 24.0	10 9
1987	J.T. Smith, St.L. Cardinals, NFC		1,273	12.3	8
. , . ,	Carlos Carson, Kansas City, AFC	55	1,044	19.0	7
1986	Jerry Rice, San Francisco, NFC		1,570	18.3	15
1005	Stanley Morgan, New England, AFC		1,491	17.8	10
1985	Steve Largent, Seattle, AFCMike Quick, Philadelphia, NFC		1,287 1,247	16.3 17.1	6 11
1984	Roy Green, St.L. Cardinals, NFC		1,555	19.9	12
	John Stallworth, Pittsburgh, AFC	80	1,395	17.4	11
1983	Mike Quick, Philadelphia, NFC		1,409	20.4	13
1002	Carlos Carson, Kansas City, AFC		1,351	16.9	7
1982	Wes Chandler, S.D. Chargers, AFC Dwight Clark, San Francisco, NFC		1,032 913	21.1 15.2	5
1981	Alfred Jenkins, Atlanta, NFC		1,358	19.4	13
	Frank Lewis, Buffalo, AFC	70	1,244	17.8	4
1000	Steve Watson, Denver, AFC		1,244	20.7	13
1980	John Jefferson, S.D. Chargers, AFC James Lofton, Green Bay, NFC		1,340 1,226	16.3 17.3	13 4
1979	Steve Largent, Seattle, AFC		1,237	18.7	9
,			.,201		,





		VEA	DIV STATI	STICAL LEAD	EDC
		YEA	KLY SIAII	STICAL LEAD	EK2
Year	Player, Team	No.	Yards	Avg.	TD
4070	Ahmad Rashad, Minnesota, NFC		1,156	14.5	9
1978	Wesley Walker, N.Y. Jets, AFC		1,169	24.4	8
1977	Harold Carmichael, Philadelphia, NFC Drew Pearson, Dal. Cowboys, NFC		1,072 870	19.5 18.1	8 2
1977	Ken Burrough, Hou. Oilers, AFC		816	19.0	8
1976	Roger Carr, Bal. Colts, AFC		1,112	25.9	11
.,,,	*Sammy White, Minnesota, NFC		906	17.8	10
1975	Ken Burrough, Hou. Oilers, AFC		1,063	20.1	8
	Mel Gray, St.L. Cardinals, NFC		926	19.3	11
1974	Cliff Branch, Oak. Raiders, AFC		1,092	18.2	13
	Drew Pearson, Dal. Cowboys, NFC		1,087	17.5	2
1973	Harold Carmichael, Philadelphia, NFC		1,116	16.7	9
1070	*Isaac Curtis, Cincinnati, AFC		843	18.7	9
1972	Harold Jackson, Philadelphia, NFC		1,048	16.9	4
1971	Rich Caster, N.Y. Jets, AFC		833	21.4	10
19/1	Otis Taylor, Kansas City, AFCGene Washington, San Francisco, NFC		1,110 884	19.5 19.2	7 4
1970	Gene Washington, San Francisco, NFC		1,100	20.8	12
1770	Marlin Briscoe, Buffalo, AFC		1,036	18.2	8
1969	Warren Wells, Oak. Raiders, AFL		1,260	26.8	14
,	Harold Jackson, Philadelphia, NFL		1,116	17.2	9
1968	Lance Alworth, S.D. Chargers, AFL		1,312	19.3	10
	Roy Jefferson, Pittsburgh, NFL		1,074	18.5	11
1967	Don Maynard, N.Y. Jets, AFL	71	1,434	20.3	10
	Ben Hawkins, Philadelphia, NFL	59	1,265	21.4	10
1966	Lance Alworth, S.D. Chargers, AFL	73	1,383	18.9	13
40/5	Pat Studstill, Detroit, NFL		1,266	18.9	5
1965	Lance Alworth, S.D. Chargers, AFL		1,602	23.2	14
1964	Dave Parks, San Francisco, NFL		1,344	16.8	12
1904	Charlie Hennigan, Hou. Oilers, AFL Johnny Morris, Chi. Bears, NFL		1,546 1,200	15.3 12.9	8 10
1963	Bobby Mitchell, Washington, NFL		1,436	20.8	7
1703	Art Powell, Oak. Raiders, AFL		1,304	17.8	16
1962	Bobby Mitchell, Washington, NFL		1,384	19.2	11
1702	Art Powell, N.Y. Titans, AFL		1,130	17.6	8
1961	Charlie Hennigan, Hou. Oilers, AFL	82	1,746	21.3	12
	Tommy McDonald, Philadelphia, NFL	64	1,144	17.9	13
1960	*Bill Groman, Hou. Oilers, AFL		1,473	20.5	12
	Raymond Berry, Bal. Colts, NFL		1,298	17.5	10
1959	Raymond Berry, Bal. Colts		959	14.5	14
1958	Del Shofner, L.A. Rams		1,097	21.5	8
1957	Raymond Berry, Bal. Colts		800	17.0	6
1956 1955	Billy Howton, Green Bay Pete Pihos, Philadelphia		1,188 864	21.6 13.9	12 7
1954	Bob Boyd, L.A. Rams		1,212	22.9	6
1953	Pete Pihos, Philadelphia		1,049	16.7	10
1952	*Billy Howton, Green Bay		1,231	23.2	13
1951	Elroy (Crazylegs) Hirsch, L.A. Rams		1,495	22.7	17
1950	Tom Fears, L.A. Rams		1,116	13.3	7
1949	Bob Mann, Detroit		1,014	15.4	4
1948	Mal Kutner, Chi. Cardinals		943	23.0	14
1947	Mal Kutner, Chi. Cardinals		944	21.9	7
1946	Jim Benton, L.A. Rams		981	15.5	6
1945	Jim Benton, Cle. Rams		1,067	23.7	8
1944	Don Hutson, Green Bay		866	14.6	9
1943 1942	Don Hutson, Green Bay		776 1,211	16.5 16.4	11 17
1942	Don Hutson, Green Bay Don Hutson, Green Bay		738	12.7	17
1941	*Don Looney, Philadelphia		738 707	12.7	4
1939	Don Hutson, Green Bay		846	24.9	6
1938	Don Hutson, Green Bay		548	17.1	9
1937	*Gaynell Tinsley, Chi. Cardinals		675	18.8	5
1936	Don Hutson, Green Bay		526	15.5	8
1935	Charley Malone, Boston	22	433	19.7	2
1934	Harry Ébding, Detroit		257	28.6	2
1933	*Paul Moss, Pittsburgh		283	21.8	2
1932 *First	Johnny (Blood) McNally, Green Bay season of professional football.	19	326	17.2	3
1	IUAL PUNT RETURN LEADERS		V. I		
Year	Player, Team	No.	Yards	Avg. Long	TD
2022	Avery Williams, Atlanta, NFC		292	16.2 56	0
2021	Marcus Jones, New England, AFC		362 360	12.5 84 13.8 42	1
2021	Devin Duvernay, Bal. Ravens, AFCJakeem Grant, Chi. Bears, NFC		360 309	13.8 42 11.9 97	1
2020	Gunner Olszewski, New England, AFC		346	17.3 70	1
2020	Same Olozowski, New England, Ni O	20	0.10		'





V	EARLY STATISTICAL LEADE	De				
			Vordo	Δισ	Long	TD
Year	Player, Team Jabrill Peppers, N.Y. Giants, NFC	No. 15	<b>Yards</b> 187	<b>Avg</b> . 12.5	Long 42	<b>TD</b> 0
2019	Diontae Johnson, Pittsburgh, AFC		248	12.4	85	1
	Deonte Harris, New Orleans, NFC		338	9.4	53	1
2018	Andre Roberts, N.Y. Jets, AFC		324	14.1	78	1
2017	Tarek Cohen, Chi. Bears, NFC*  *Jamal Agnew, Detroit, NFC*		411 447	12.5 15.4	44 88	0 2
2017	Michael Campanaro, Bal. Ravens, AFC	27	291	10.8	77	1
2016	*Tyreek Hill, Kansas City, AFC	39	592	15.2	95	2
0045	Marcus Sherels, Minnesota, NFC		292	13.9	79	2
2015	*Rashad Greene, Jacksonville, AFC		301 446	16.7 11.7	73 89	1 2
2014	Darren Sproles, Philadelphia, NFC Darren Sproles, Philadelphia, NFC		506	11.7	89 82	2
2011	Adam Jones, Cincinnati, AFC		265	12.0	47	0
2013	Tandon Doss, Bal. Ravens, AFC		359	15.6	82	1
2012	Marcus Sherels, Minnesota, NFC	22	335	15.2	86	1
2012	Leodis McKelvin, Buffalo, AFC Dwayne Harris, Dal. Cowboys, NFC		431 354	18.7 16.1	88 78	2
2011	Devin Hester, Chi. Bears, NFC	22	454	16.2	82	2
	Javier Arenas, Kansas City, AFC		410	12.8	37	0
2010	Devin Hester, Chi. Bears, NFC		564	17.1	89	3
2000	Julian Edelman, New England, AFC		321	15.3	94	1
2009	DeSean Jackson, Philadelphia, NFC Wes Welker, New England, AFC		441 338	15.2 12.5	85 69	2
2008	Roscoe Parrish, Buffalo, AFC		322	15.3	63	1
2000	*Clifton Smith, Tampa Bay, NFC		324	14.1	70	i
2007	Roscoe Parrish, Buffalo, AFC		440	16.3	74	1
2007	Devin Hester, Chi. Bears, NFC		651	15.5	89	4
2006	Adam Jones, Tennessee, AFC* Devin Hester, Chi. Bears, NFC		440 600	12.9 12.8	90 84	3
2005	Reno Mahe, Philadelphia, NFC		269	12.8	44	0
	B.J. Sams, Bal. Ravens, AFC		401	12.2	51	0
2004	Eddie Drummond, Detroit, NFC		316	13.2	83	2
2002	Dennis Northcutt, Cle. Browns, AFC		432	12.0	44	0
2003	Dante Hall, Kansas City, AFC Brian Westbrook, Philadelphia, NFC		472 306	16.3 15.3	93 84	2
2002	Jimmy Williams, San Francisco, NFC		336	16.8	89	1
	Santana Moss, N.Y. Jets, AFC		413	16.5	63	2
2001	Troy Brown, New England, AFC		413	14.2	85	2
2000	Darrien Gordon, Atlanta, NFC		437 578	14.1	74 89	0 2
2000	Jermaine Lewis, Bal. Ravens, AFC Az-Zahir Hakim, St.L. Rams, NFC		489	16.1 15.3	86	1
1999	*Charlie Rogers, Seattle, AFC		318	14.5	94	i
	*Mac Cody. Arizona. NFC	32	373	11.7	31	0
1998	Deion Sanders, Dal. Cowboys, NFC	24	375	15.6	69	2
1997	Reggie Barlow, Jacksonville, AFC Jermaine Lewis, Bal. Ravens, AFC	43	555 437	12.9 15.6	85 89	1 2
1997	David Palmer, Minnesota, NFC		444	13.1	57	0
1996	Desmond Howard, Green Bay, NFC		875	15.1	92	3
	Darrien Gordon, S.D. Chargers, AFC	36	537	14.9	81	1
1995	David Palmer, Minnesota, NFC		342	13.2	74	1
1994	Andre Coleman, S.D. Chargers, AFC		326 452	11.6 14.1	88 78	1 2
1994	Brian Mitchell, Washington, NFC Darrien Gordon, S.D. Chargers, AFC	32 36	452 475	13.2	76 90	2
1993	*Tyrone Hughes, New Orleans, NFC		503	13.6	83	2
	Eric Metcalf, Cle. Browns, AFC	36	464	12.9	91	2
1992	Johnny Bailey, Phoenix, NFC		263	13.2	65	0
1001	Rod Woodson, Pittsburgh, AFC		364	11.4	80	1
1991	Mel Gray, Detroit, NFC Rod Woodson, Pittsburgh, AFC		385 320	15.4 11.4	78 40	1
1990	Clarence Verdin, Indianapolis, AFC		396	12.8	36	0
.,,,	*Johnny Bailey, Chi. Bears, NFC	36	399	11.1	95	1
1989	Walter Stanley, Detroit, NFC	36	496	13.8	74	0
1000	Clarence Verdin, Indianapolis, AFC		296	12.9	49	1
1988	John Taylor, San Francisco, NFC JoJo Townsell, N.Y. Jets, AFC		556 409	12.6 11.7	95 59	2
1987	Mel Gray, New Orleans, NFC		409 352	11.7	80	0
	Bobby Joe Edmonds, Seattle, AFC	20	251	12.6	40	0
1986	*Bobby Joe Edmonds, Seattle, AFC	34	419	12.3	75	1
4.5	*Vai Sikahema, St.L. Cardinals, NFC	43	522	12.1	71	2
1985	Irving Fryar, New England, AFC		520 501	14.1	85	2
1984	Henry Ellard, L.A. Rams, NFCMike Martin, Cincinnati, AFC		501 376	13.5 15.7	80 55	1 0
1704	Henry Ellard, L.A. Rams, NFC		403	13.7	83	2
1983	*Henry Ellard, L.A. Rams, NFC		217	13.6	72	1
40	Kirk Springs, N.Y. Jets, AFC	23	287	12.5	76	1
1982	Rick Üpchurch, Denver, AFC	15	242	16.1	78	2





		VF.	ARLY STA	TISTICA	LIFADI	FRS
Year	Player, Team	No.	Yards	Avg.	Long	TD
Icai	Billy Johnson, Atlanta, NFC		273	11.4	71	0
1981	LeŘoy Irvin, L.A. Rams, NFC	46	615	13.4	84	3
1000	*James Brooks, S.D. Chargers, AFC		290	13.2	42	0
1980	J.T. Smith, Kansas City, AFC* Kenny Johnson, Atlanta, NFC		581 281	14.5 12.2	75 56	2
1979	John Sciarra, Philadelphia, NFC		182	11.4	38	0
	*Tony Nathan, Miami, AFC	28	306	10.9	86	1
1978	Rick Upchurch, Denver, AFC Jackie Wallace, L.A. Rams, NFC		493 618	13.7 11.9	75 58	1
1977	Billy Johnson, Hou. Oilers, AFC		539	15.4	87	2
	Larry Marshall, Philadelphia, NFC	46	489	10.6	48	0
1976	Rick Upchurch, Denver, AFC		536	13.7	92	4
1975	Eddie Brown, Washington, NFC Billy Johnson, Hou. Oilers, AFC		646 612	13.5 15.3	71 83	1
17/3	Terry Metcalf, St.L. Cardinals, NFC		285	12.4	69	1
1974	Lemar Parrish, Cincinnati, AFC	18	338	18.8	90	2
1070	Dick Jauron, Detroit, NFC		286	16.8	58	0
1973	Bruce Taylor, San Francisco, NFC Ron Smith, S.D. Chargers, AFC		207 352	13.8 13.0	61 84	0
1972	Ken Ellis, Green Bay, NFC		215	15.4	80	1
	Chris Farasopoulos, N.Y. Jets, AFC	17	179	10.5	65	1
1971	Les (Speedy) Duncan, Washington, NFC		233	10.6	33	0
1970	Leroy Kelly, Cle. Browns, AFC Ed Podolak, Kansas City, AFC		292 311	9.7 13.5	74 60	0
1770	*Bruce Taylor, San Francisco, NFC	43	516	12.0	76	0
1969	Alvin Haymond, L.A. Rams, NFL		435	13.2	52	0
10/0	*Bill Thompson, Denver, AFL		288	11.5	40	0
1968	Bob Hayes, Dal. Cowboys, NFLNoland Smith, Kansas City, AFL		312 270	20.8 15.0	90 80	2 1
1967	Floyd Little, Denver, AFL		270	16.9	72	i
	Ben Davis, Cle. Browns, NFL		229	12.7	52	1
1966	Les (Speedy) Duncan, S.D. Chargers, AFL	18	238	13.2	81	1
1965	Johnny Roland, St.L. Cardinals, NFL Leroy Kelly, Cle. Browns, NFL		221 265	11.1 15.6	86 67	1 2
1700	Les (Speedy) Duncan, S.D. Chargers, AFL		464	15.5	66	2
1964	Bobby Jancik, Hou. Oilers, AFL	12	220	18.3	82	1
1963	Tommy Watkins, Detroit, NFL		238 214	14.9 13.4	68 39	2
1703	Dick James, Washington, NFL Claude (Hoot) Gibson, Oak. Raiders, AFL		307	11.8	85	2
1962	Dick Christy, N.Y. Titans, AFL		250	16.7	73	2
10/1	Pat Studstill, Detroit, NFL		457	15.8	44	0
1961	Dick Christy, N.Y. Titans, AFLWillie Wood, Green Bay, NFL		383 225	21.3 16.1	70 72	2
1960	*Abner Haynes, Dal. Texans, AFL		215	15.4	46	0
	Abe Woodson, San Francisco, NFL	13	174	13.4	48	0
1959	Johnny Morris, Chi. Bears		171	12.2	78 50	1
1958 1957	Jon Arnett, L.A. Rams Bert Zagers, Washington		223 217	12.4 15.5	58 76	0
1956	Ken Konz, Cle. Browns		187	14.4	65	1
1955	Ollie Matson, Chi. Cardinals		245	18.8	78	2
1954 1953	*Veryl Switzer, Green Bay Charley Trippi, Chi. Cardinals		306 239	12.8 11.4	93 38	1
1952	Jack Christiansen, Detroit		322	21.5	79	2
1951	Claude (Buddy) Young, N.Y. Yanks	12	231	19.3	79	1
1950	*Herb Rich, Bal. Colts		276	23.0	86	1
1949 1948	Verda (Vitamin T) Smith, L.A. Rams George McAfee, Chi. Bears		427 417	15.8 13.9	85 60	1
1947	*Walt Slater, Pittsburgh		435	15.5	33	0
1946	Bill Dudley, Pittsburgh	27	385	14.3	52	0
1945	*Dave Ryan, Detroit		220	14.7	56 55	0
1944 1943	*Steve Van Buren, Philadelphia Andy Farkas, Washington		230 168	15.3 11.2	33	0
1942	Merlyn Condit, Brooklyn	21	210	10.0	23	0
1941 *First	Byron (Whizzer) White, Detroitseason of professional football.	19	262	13.8	64	0
	UAL KICKOFF RETURN LEADERS					
Year	Player, Team	No.	Yards	Avg.	Long	TD
2022	Dallis Flowers, Indianapolis, AFC	23	715	31.1	89	0
2024	Keisean Nixon, Green Bay, NFC		1,009	28.8	105	1
2021	Braxton Berrios, N.Y. Jets, AFC DeAndre Carter, Washington, NFC		852 904	30.4 25.1	102 101	1 1
2020	Andre Roberts, Buffalo, AFC		961	30.0	60	0
	Cordarrelle Patterson, Chi. Bears, NFC	35	1,017	29.1	104	1
2019	Brandon Wilson, Cincinnati, AFC	20	625	31.3	92	1





YE	EARLY STATISTICAL LEA	ADERS				
/ear	Player, Team	No.	Yards	Avg.	Long	TD
0010	Cordarrelle Patterson, Chi. Bears, NFC		825	29.5	102	1
2018	Darius Jennings, Tennessee, AFC Corey Coleman, N.Y. Giants, NFC		698 598	31.7 26.0	94 51	1
2017	Pharoh Cooper, L.A. Rams Rams, NFC		932	27.4	103	1
-0.,	Dion Lewis, New England, AFC		570	24.8	103	1
2016	Cordarrelle Patterson, Minnesota, NFC		792	31.7	104	1
0015	*Alex Erickson, Cincinnati, AFC		810	27.9	84	C
2015	Cordarrelle Patterson, Minnesota, NFC Quan Bray, Indianapolis, AFC		1,019 570	31.8 27.1	101 60	2
2014	Adam Jones, Cincinnati, AFC		844	31.3	97	(
	Benny Cunningham, St.L. Rams, NFC		963	27.5	75	Ċ
2013	*Cordarrelle Patterson, Minnesota, NFC		1,393	32.4	109	2
011	Quintin Demps, Kansas City, AFC		992	30.1	95 100	
012	Jacoby Jones, Bal. Ravens, AFC Leon Washington, Seattle, NFC		1,167 784	30.7 29.0	108 98	:
011	Joe McKnight, N.Y. Jets, AFC		1,073	31.6	107	
	*Randall Cobb, Green Bay, NFC	34	941	27.7	108	
010	*David Reed, Bal. Ravens, AFC		616	29.3	103	
000	Eric Weems, Atlanta, NFC		1,100	27.5	102	
009	Clifton Smith, Tampa Bay, NFCJosh Cribbs, Cle. Browns, AFC		902 1,542	29.1 27.5	83 103	
800	Danieal Manning, Chi. Bears, NFC		1,070	29.7	83	
	Ellis Hobbs, New England, AFC		1,281	28.5	95	
007	Josh Cribbs, Cle. Browns, AFC		1,809	30.7	100	
007	*Aundrae Allison, Minnesota, NFC		574	28.7	104	
006	Justin Miller, N.Y. Jets, AFC* Devin Hester, Chi. Bears, NFC*		1,304 528	28.3 26.4	103 96	
005	Terrence McGee, Buffalo, AFC		1,391	30.2	99	
	Koren Robinson, Minnesota, NFC		1,221	26.0	86	
004	Willie Ponder, N.Y. Giants, NFC		967	26.9	91	
202	Terrence McGee, Buffalo, AFC		1,370	26.3	104	
003	Jerry Azumah, Chi. Bears, NFC* *Bethel Johnson, New England, AFC		1,191 847	29.0 28.2	89 92	
002	MarTay Jenkins, Arizona, NFC		559	28.0	95	
002	Kevin Faulk, New England, AFC		725	27.9	87	
001	Ronney Jenkins, S.D. Chargers, AFC		1,541	26.6	93	
000	*Steve Smith, Carolina, NFC	56	1,431	25.6	99	
000	*Darrick Vaughn, Atlanta, NFC Derrick Mason, Tennessee, AFC		1,082 1,132	27.7 27.0	100 66	
999	Tony Horne, St.L. Rams, NFC		892	29.7	101	
	Tremain Mack, Cincinnati, AFC		1,382	27.1	99	
998	*Terry Fair, Detroit, NFC	51	1,428	28.0	105	
007	Corey Harris, Bal. Ravens, AFC		965	27.6	95	
997	Michael Bates, Carolina, NFC Aaron Glenn, N.Y. Jets, AFC		1,281 741	27.3 26.5	56 96	
996	Michael Bates, Carolina, NFC		998	30.2	93	
,,,	Tamarick Vanover, Kansas City, AFC		854	25.9	97	
995	Ron Carpenter, N.Y. Jets, AFC	20	553	27.7	58	
	Brian Mitchell, Washington, NFC		1,408	25.6	59	
994	Mel Gray, Detroit, NFCRandy Baldwin, Cle. Browns, AFC		1,276	28.4 26.9	102	
993	Robert Brooks, Green Bay, NFC	2p 28	753 611	26.6	85 95	
,,,	*Raghib Ismail, L.A. Raiders, AFC		605	24.2	66	
992	Jon Vaughn, New England, AFC	20	564	28.2	100	
	Deion Sanders, Atlanta, NFC	40	1,067	26.7	99	
991	Mel Gray, Detroit, NFC	3b	929	25.8	71	
990	Nate Lewis, S.D. Chargers, AFCKevin Clark, Denver, AFC	23 2h	578 505	25.1 25.3	95 75	
,,,	David Meggett, N.Y. Giants, NFC		492	23.4	58	
989	Rod Woodson, Pittsburgh, AFC	36	982	27.3	84	
	Mel Gray, Detroit, NFC		640	26.7	57	
988	*Tim Brown, L.A. Raiders, AFC		1,098	26.8	97	
987	Donnie Elder, Tampa Bay, NFCSylvester Stamps, Atlanta, NFC		772 660	22.7 27.5	51 97	
701	Paul Palmer, Kansas City, AFC		923	24.3	97 95	
986	Dennis Gentry, Chi. Bears, NFC		576	28.8	91	
	Lupe Sanchez, Pittsburgh, AFC	25	591	23.6	64	
985	Ron Brown, L.A. Rams, NFC	28	918	32.8	98	
	Glen Young, Cle. Browns, AFC	35	898	25.7	63	
984	*Bobby Humphery, N.Y. Jets, AFC	212	675 520	30.7	97 40	
983	Barry Redden, L.A. Rams, NFC Fulton Walker, Miami, AFC		530 962	23.0 26.7	40 78	
	Darrin Nelson, Minnesota, NFC		445	24.7	50	
703	Dallili Neisuli, iviililesula. NFC	ID	447		30	
982	*Mike Mosley, Buffalo, AFC Alvin Hall, Detroit, NFC	18	487	27.1	66	







			V	ΈΔΙ	DIV ST	ATISTICAL	ΙΕΔΓ	)FP	S
Year	Player, Team		No.		Yards	Avg.	Long	LI	TD
1981	Mike Nelms, Washington, NFC				1,099	29.7	84		0
1701	Carl Roaches, Hou. Oilers, AFC				769	27.5	96		1
1980	Horace Ivory, New England, AFC				992	27.6	98		1
1070	Rich Mauti, New Orleans, NFC		31	,	798	25.7	52		0
1979	Larry Brunson, Oak. Raiders, AFC Jimmy Edwards, Minnesota, NFC				441 1.103	25.9 25.1	89 83		0
1978	Steve Odom, Green Bay, NFC				677	27.1	95		1
	*Keith Wright, Cle. Browns, AFC		30	)	789	26.3	86		0
1977	*Raymond Clayborn, New England, AFC				869	31.0	101		3
1976	*Wilbert Montgomery, Philadelphia, NFC				619 559	26.9 32.9	99 69		1
1970	*Duriel Harris, Miami, AFC Cullen Bryant, L.A. Rams, NFC				459	28.7	90		1
1975	*Walter Payton, Chi. Bears, NFC		14		444	31.7	70		0
	Harold Hart, Oak. Raiders, AFC		17	'	518	30.5	102		1
1974	Terry Metcalf, St.L. Cardinals, NFC				623	31.2	94		1
1973	Greg Pruitt, Cle. Browns, AFC				606 486	27.5 30.4	88 67		1
1973	Carl Garrett, Chi. Bears, NFC*Wallace Francis, Buffalo, AFC				687	29.9	101		2
1972	Ron Smith, Chi. Bears, NFC				924	30.8	94		1
	*Bruce Laird, Bal. Colts, AFC		29	1	843	29.1	73		0
1971	Travis Williams, L.A. Rams, NFC				743	29.7	105		1
1970	Eugene (Mercury) Morris, Miami, AFC Jim Duncan, Bal. Colts, AFC				423 707	28.2 35.4	94 99		1
1970	Cecil Turner, Chi. Bears, NFC				752	32.7	99 96		4
1969	Bobby Williams, Detroit, NFL				563	33.1	96		1
	*Bill Thompson, Denver, AFL		18	;	513	28.5	63		0
1968	Preston Pearson, Bal. Colts, NFL				527	35.1	102		2
1967	*George Atkinson, Oak. Raiders, AFL* Travis Williams, Green Bay, NFL				802 739	25.1 41.1	60 104		0
1707	*Zeke Moore, Hou. Oilers, AFL				405	28.9	92		1
1966	Gale Sayers, Chi. Bears, NFL				718	31.2	93		2
	*Goldie Sellers, Denver, AFL				541	28.5	100		2
1965	Tommy Watkins, Detroit, NFL				584	34.4	94		0
1964	Abner Haynes, Denver, AFL* *Clarence Childs, N.Y. Giants, NFL*				901 987	26.5 29.0	60 100		0
1704	Bo Roberson, Oak. Raiders, AFL				975	27.1	59		0
1963	Abe Woodson, San Francisco, NFL				935	32.2	103		3
	Bobby Jancik, Hou. Oilers, AFL				1,317	29.3	53		0
1962	Abe Woodson, San Francisco, NFL				1,157	31.3	79		0
1961	*Bobby Jancik, Hou. Oilers, AFL Dick Bass, L.A. Rams, NFL		24		826 698	30.3 30.3	61 64		0
1701	*Dave Grayson, Dall. Texans, AFL		23	,	453	28.3	73		0
1960	*Tom Moore, Green Bay, NFL				397	33.1	84		0
	Ken Hall, Hou. Oilers, AFL				594	31.3	104		1
1959	Abe Woodson, San Francisco				382	29.4	105		1
1958 1957	Ollie Matson, Chi. Cardinals*  *Jon Arnett, L.A. Rams				497 504	35.5 28.0	101 98		2
1956	*Tom Wilson, L.A. Rams				477	31.8	103		1
1955	Al Carmichael, Green Bay				418	29.9	100		1
1954	Billy Reynolds, Cle. Browns		14		413	29.5	51		0
1953	Joe Arenas, San Francisco				551	34.4	82		0
1952 1951	Lynn Chandnois, Pittsburgh Lynn Chandnois, Pittsburgh				599 390	35.2 32.5	93 55		2
1950	Verda (Vitamin T) Smith, L.A. Rams				742	33.7	97		3
1949	*Don Doll, Detroit				536	25.5	56		0
1948	*Joe Scott, N.Y. Giants				569	28.5	99		1
1947	Eddie Saenz, Washington				797	27.5	94		2
1946 1945	Abe Karnofsky, BostonSteve Van Buren, Philadelphia				599 373	28.5 28.7	97 98		1
1945	Bob Thurbon, CardPitt				373 291	28.7	98 55		0
1943	Ken Heineman, Brooklyn				444	27.8	69		0
1942	Marshall Goldberg, Chi. Cardinals		15		393	26.2	95		1
1941	Marshall Goldberg, Chi. Cardinals				290	24.2	41		0
^FIrst	season of professional football								
ANIN	UAL INTERCEPTION LEADERS								
Year	Player, Team No. Y	ards	TD	Year	Player, Team		Nο	Yards	TD
2022	Minkah Fitzpatrick, Pittsburgh, AFC6	94	1	2019		ore, New England, Al		126	2
	Justin Simmons, Denver, AFC6	51	0	2017		hite, Buffalo, AFC		57	0
	Chauncey Gardner-Johnson, Philadelphia, NFC6	54	0		Anthony Harris	s, Minnesota, NFC	6	42	1
2021	*Tariq Woolen, Seattle, NFC	47	1	2018		d, Miami, AFC		52	0
2021	Trevon Diggs, Dal. Cowboys, NFC11 J.C. Jackson, New England, AFC8	142 92	2 1			zee, Atlanta, NFC		54 52	0
2020	Xavien Howard, Miami, AFC10	77	0	2017		ii. Bears, NFC ennessee, AFC		52 130	0
2323	Harrison Smith, Minnesota, NFC5	33	0	2017		etroit, NFC		73	0
	Quandre Diggs, Seattle, NFC5	57	0	2016	Casey Haywar	d, S.D. Chargers, Al	EC	102	1





YE	EARLY STATISTICAL LE	EAD	ER:	S			
Year	Player, Team No.	Yards	TD	Year	Player, Team No.	Yards	TD
	Dominique Rodgers-Cromartie, N.Y. Giants, NFC6	28	0		Tim McKyer, Atlanta, NFC6	24	0
2015	Reggie Nelson, Cincinnati, AFC8	115	0	1990	*Mark Carrier, Chi. Bears, NFC10	39	0
	*Marcus Peters, Kansas City, AFC8	280	2 1	1989	Richard Johnson, Hou. Oilers, AFC8 Felix Wright, Cle. Browns, AFC9	100 91	1 1
	Kurt Coleman, Carolina, NFC7 Trumaine Johnson, St.L. Rams, NFC7	89 136	1	1909	Eric Allen, Philadelphia, NFC8	38	0
2014	Glover Quin, Detroit, NFC7	117	ò	1988	Scott Case, Atlanta, NFC10	47	Ö
	Tashaun Gipson, Cle. Browns, AFC6	158	1		Erik McMillan, N.Y. Jets, AFC8	168	2
2013	Richard Sherman, Seattle, NFC8	125	1	1987	Barry Wilburn, Washington, NFC9	135	1
	Tashaun Gipson, Cle. Browns, AFC5 *Logan Ryan, New England, AFC5	143 82	1 1		Mike Prior, Indianapolis, AFC6  Mark Kelso, Buffalo, AFC6	57 25	0
	Alterraun Verner, Tennessee, AFC5	68	i		Keith Bostic, Hou. Oilers, AFC	-14	0
2012	Tim Jennings, Chi. Bears, NFC9	105	1	1986	Ronnie Lott, San Francisco, NFC10	134	1
	Jairus Byrd, Buffalo, AFC5	81	0		Deron Cherry, Kansas City, AFC9	150	0
2011	Devin McCourty, New England, AFC5	53	0	1985	Everson Walls, Dal. Cowboys, NFC9	31	0
2011	Kyle Arrington, New England, AFC7 Eric Weddle, S.D. Chargers, AFC7	92 89	0		Albert Lewis, Kansas City, AFC8 Eugene Daniel, Indianapolis, AFC8	59 53	0
	Charles Woodson, Green Bay, NFC7	63	1	1984	Ken Easley, Seattle, AFC10	126	2
2010	Ed Reed, Bal. Ravens, AFC8	183	0		*Tom Flynn, Green Bay, NFC9	106	0
2000	Asante Samuel, Philadelphia, NFC7	70	0	1983	Mark Murphy, Washington, NFC9	127	0
2009	*Jairus Byrd, Buffalo, AFC9 Asante Samuel, Philadelphia, NFC9	118 117	0		Ken Riley, Cincinnati, AFC8 Vann McElroy, L.A. Raiders, AFC8	89 68	2
	Darren Sharper, New Orleans, NFC9	376	3	1982	Everson Walls, Dal. Cowboys, NFC7	61	0
	Charles Woodson, Green Bay, NFC9	179	3		Ken Riley, Cincinnati, AFC5	88	1
2008	Ed Reed, Bal. Ravens, AFC9	264	2		Bobby Jackson, N.Y. Jets, AFC5	84	1
	Nick Collins, Green Bay, NFC	295 169	3 2		Dwayne Woodruff, Pittsburgh, AFC5  Donnie Shell, Pittsburgh, AFC5	53 27	0
2007	Antonio Cromartie, S.D. Chargers, AFC10	144	1	1981	*Everson Walls, Dal. Cowboys, NFC11	133	0
	O.J. Atogwe, St.L. Rams, NFC8	125	1		John Harris, Seattle, AFC10	155	2
2006	Champ Bailey, Denver, AFC10	162	1	1980	Lester Hayes, Oak. Raiders, AFC13	273	1
	Asante Samuel, New England, AFC10	120	0	1070	Nolan Cromwell, L.A. Rams, NFC8	140	1
	Walt Harris, San Francisco, NFC8 Charles Woodson, Green Bay, NFC8	84 61	1 1	1979	Mike Reinfeldt, Hou. Oilers, AFC12 Lemar Parrish, Washington, NFC9	205 65	0
2005	Ty Law, N.Y. Jets, AFC10	195	i	1978	Thom Darden, Cle. Browns, AFC10	200	0
	Deltha O'Neal, Cincinnati, AFC10	103	0		Ken Stone, St.L. Cardinals, NFC9	139	0
2004	Darren Sharper, Minnesota, NFC9	276	2	1077	Willie Buchanon, Green Bay, NFC9	93	1
2004	Ed Reed, Bal. Ravens, AFC9 Ken Lucas, Seattle, NFC6	358 46	1 1	1977	Lyle Blackwood, Bal. Colts, AFC10 Rolland Lawrence, Atlanta, NFC7	163 138	0
	*Chris Gamble, Carolina, NFC6	15	Ó	1976	Monte Jackson, L.A. Rams, NFC10	173	3
2003	Tony Parrish, San Francisco, NFC9	202	0		Ken Riley, Cincinnati, AFC9	141	1
	Brian Russell, Minnesota, NFC9	185	0	1975	Mel Blount, Pittsburgh, AFC11	121	0
	Ed Reed, Bal. Ravens, AFC7  Marcus Coleman, Hou. Texans, AFC7	132 95	1	1974	Paul Krause, Minnesota, NFC	201 214	0 2
	Patrick Surtain, Miami, AFC7	59	0	1774	Ray Brown, Atlanta, NFC8	164	1
2002	Rod Woodson, Oak. Raiders, AFC8	225	2	1973	Dick Anderson, Miami, AFC8	163	2
0004	Brian Kelly, Tampa Bay, NFC8	68	0		Mike Wagner, Pittsburgh, AFC8	134	0
2001	*Anthony Henry, Cle. Browns, AFC10	177 86	1 1	1972	Bobby Bryant, Minnesota, NFC	105 73	1 0
2000	Ronde Barber, Tampa Bay, NFC10 Darren Sharper, Green Bay, NFC9	109	0	17/2	Mike Sensibaugh, Kansas City, AFC8	65	0
2000	Samari Rolle, Tennessee, AFC7	140	1	1971	Bill Bradley, Philadelphia, NFC11	248	Ö
	Brian Walker, Miami, AFC7	80	0		Ken Houston, Hou. Oilers, AFC9	220	4
1999	Rod Woodson, Bal. Ravens, AFC	195	2	1970	Johnny Robinson, Kansas City, AFC10	155	0
	Sam Madison, Miami, AFC7  James Hasty, Kansas City, AFC7	164 98	1 2	1969	Dick LeBeau, Detroit, NFC9  Mel Renfro, Dal. Cowboys, NFL10	96 118	0
	Donnie Abraham, Tampa Bay, NFC7	115	2	.,,,,	Emmitt Thomas, Kansas City, AFL9	146	1
	Troy Vincent, Philadelphia, NFC7	91	0	1968	Dave Grayson, Oak. Raiders, AFL10	195	1
1998	Ty Law, New England, AFC9	133	1	10/7	Willie Williams, N.Y. Giants, NFL10	103	0
1997	Kwamie Lassiter, Arizona, NFC8  Ryan McNeil, St.L. Rams, NFC9	80 127	0 1	1967	Miller Farr, Hou. Oilers, AFL	264 232	3
1/7/	Mark McMillian, Kansas City, AFC8	274	3		Tom Janik, Buffalo, AFL10	222	2
	Darryl Williams, Seattle, AFC8	172	1		Dave Whitsell, New Orleans, NFL10	178	2
1996	Tyrone Braxton, Denver, AFC9	128	1	10//	Dick Westmoreland, Miami, AFL10	127	1
1995	Keith Lyle, St.L. Rams, NFC9 *Orlando Thomas, Minnesota, NFC9	152 108	0 1	1966	Larry Wilson, St.L. Cardinals, NFL10 Johnny Robinson, Kansas City, AFL10	180 136	2 1
1773	Willie Williams, Pittsburgh, AFC7	122	i		Bobby Hunt, Kansas City, AFL10	113	Ó
1994	Eric Turner, Cle. Browns, AFC9	199	1	1965	W.K. Hicks, Hou. Oilers, AFL9	156	0
	Aeneas Williams, Arizona, NFC9	89	0		Bobby Boyd, Bal. Colts, NFL9	78	1
1993	Eugene Robinson, Seattle, AFC9	80	0	1964	Dainard Paulson, N.Y. Jets, AFL12	157	1
	Nate Odomes, Buffalo, AFC9 Deion Sanders, Atlanta, NFC7	65 91	0	1963	*Paul Krause, Washington, NFL12 Fred Glick, Hou. Oilers, AFL12	140 180	1 1
1992	Henry Jones, Buffalo, AFC8		2	1,703	Dick Lynch, N.Y. Giants, NFL9	251	3
	Audray McMillian, Minnesota, NFC8	157	2		Roosevelt Taylor, Chi. Bears, NFL9	172	1
1991	Ronnie Lott, L.A. Raiders, AFC8		0	1962	Lee Riley, N.Y. Titans, AFL11	122	0
	Ray Crockett, Detroit, NFC	141 119	1 1	1961	Willie Wood, Green Bay, NFL9 Billy Atkins, Buffalo, AFL10	132 158	0
	*Aeneas Williams, Phoenix, NFC6		0	1701	Dick Lynch, N.Y. Giants, NFL9	60	0
				1			







			,	YEAI	RLY STATISTICAL LEA	DEI	RS
Year	Player, Team No.	Yards	TD	Year	Player, Team No.	Avg.	Long
1960	*Austin (Goose) Gonsoulin, Denver, AFL11	98	0	2002	Todd Sauerbrun, Carolina, NFC	45.5	67
	Dave Baker, San Francisco, NFL10  Jerry Norton, St.L. Cardinals, NFL10	96 96	0	2001	Chris Hanson, Jacksonville, AFC81 Todd Sauerbrun, Carolina, NFC93	44.2 47.5	
1959	Dean Derby, Pittsburgh7	127	0		Shane Lechler, Oak. Raiders, AFC73	46.2	65
	Milt Davis, Bal. Colts	119	1	2000	Darren Bennett, S.D. Chargers, AFC92	46.2	
1958	Don Shinnick, Bal. Colts7 Jim Patton, N.Y. Giants11	70 183	0	1999	Mitch Berger, Minnesota, NFC62 Tom Rouen, Denver, AFC84	44.7 46.5	
1957	Milt Davis, Bal. Colts10	219	2		Mitch Berger, Minnesota, NFC61	45.4	75
	Jack Christiansen, Detroit	137	1	1998	Craig Hentrich, Tennessee, AFC69	47.2	
1956	Jack Butler, Pittsburgh10 Linden Crow, Chi. Cardinals11	85 170	0	1997	Mark Royals, New Orleans, NFC88 Mark Royals, New Orleans, NFC88	45.6 45.9	
1955	Will Sherman, L.A. Rams11	101	Ö	'''	Tom Tupa, New England, AFC78	45.8	
1954	Dick (Night Train) Lane, Chi. Cardinals10	181	0	1996	John Kidd, Miami, AFC78	46.3	
1953 1952	Jack Christiansen, Detroit12 *Dick (Night Train) Lane, L.A. Rams14	238 298	1	1995	Matt Turk, Washington, NFC	45.1 45.0	
1951	Otto Schnellbacher, N.Y. Giants11	194	2	1770	Sean Landeta, St.L. Rams, NFC83	44.3	
1950	Orban (Spec) Sanders, N.Y. Yanks13	199	0	1994	Sean Landeta, L.A. Rams, NFC78	44.8	
1949 1948	Bob Nussbaumer, Chi. Cardinals12 *Dan Sandifer, Washington13	157 258	0 2	1993	Jeff Gossett, L.A. Raiders, AFC77 Greg Montgomery, Hou. Oilers, AFC54	43.9 45.6	
1947	Frank Reagan, N.Y. Giants10	203	0	1773	Jim Arnold, Detroit, NFC72	44.5	
4044	Frank Seno, Boston10	100	0	1992	Greg Montgomery, Hou. Oilers, AFC53	46.9	
1946 1945	Bill Dudley, Pittsburgh10 Roy Zimmerman, Philadelphia7	242 90	1	1991	Harry Newsome, Minnesota, NFC72 Reggie Roby, Miami, AFC54	45.0 45.7	
1944	*Howard Livingston, N.Y. Giants9	172	1	1771	Harry Newsome, Minnesota, AFC68	45.5	
1943	Sammy Baugh, Washington11	112	0	1990	Mike Horan, Denver, AFC58	44.4	67
1942 1941	Clyde (Bulldog) Turner, Chi. Bears8  Marshall Goldberg, Chi. Cardinals7	96	1	1000	Sean Landeta, N.Y. Giants, NFC	44.1	67
1941	*Art Jones, Pittsburgh7	54 35	0	1989	Rich Camarillo, Phoenix, NFC	43.4 43.3	
1940	Clarence (Ace) Parker, Brooklyn6		1	1988	Harry Newsome, Pittsburgh, AFC65	45.4	
	Kent Ryan, Detroit	65	0	1007	Jim Arnold, Detroit, NFC97	42.4	69
*First	Don Hutson, Green Bay6 season of professional football.	24	0	1987	Rick Donnelly, Atlanta, NFC61 Ralf Mojsiejenko, S.D. Chargers, AFC67	44.0 42.9	
1 11 31 3	season of professional rootball.			1986	Rohn Stark, Indianapolis, AFC76	45.2	
	UAL PUNTING LEADERS			4005	Sean Landeta, N.Y. Giants, NFC79	44.8	
<b>Year</b> 2022	Player, Team No. *Ryan Stonehouse, Tennessee, AFC90	Avg. L 53.1	ong. 74	1985	Rohn Stark, Indianapolis, AFC78 *Rick Donnelly, Atlanta, NFC59	45.9 43.6	
2022	*Jake Camarda, Tampa Bay, NFC79	48.8	74	1984	Jim Arnold, Kansas City, AFC98	44.9	
2021	A.J. Cole, Las Vegas, AFC64	50.0	71	1000	*Brian Hansen, New Orleans, NFC69	43.8	
2020	Jack Fox, Detroit, NFC65 Corey Bojorguez, Buffalo, AFC41	49.2 50.8	70 72	1983	Rohn Stark, Bal. Colts, AFC91 Frank Garcia, Tampa Bay, NFC95	45.3 42.2	
2020	Michael Dickson, Seattle, NFC61	49.6	67	1982	Luke Prestridge, Denver, AFC45	45.0	
2019	Tress Way, Washington, NFC79	49.6	79	4004	Carl Birdsong, St.L. Cardinals, NFC54	43.8	
2018	Brett Kern, Tennessee, AFC78 Andy Lee, Arizona, NFC94	47.1 48.6	70 64	1981	Pat McInally, Cincinnati, AFC72 Tom Skladany, Detroit, NFC64	45.4 43.5	
2010	Sam Koch, Bal. Ravens, AFC60	47.4	65	1980	Dave Jennings, N.Y. Giants, NFC94	44.8	
2017	Brett Kern, Tennessee, AFC75	49.7	74		Luke Prestridge, Denver, AFC70	43.9	57
2016	Johnny Hekker, L.A. Rams, NFC65 Pat McAfee, Indianapolis, AFC55	47.9 49.3	70 74	1979	*Bob Grupp, Kansas City, AFC89 Dave Jennings, N.Y. Giants, NFC104	43.6 42.7	
2010	Sam Martin, Detroit, NFC	48.5	63	1978	Pat McInally, Cincinnati, AFC91	43.1	65
2015	Johnny Hekker, St.L. Rams, NFC96	47.9	68		*Tom Skladany, Detroit, NFC86	42.5	63
2014	Pat McAfee, Indianapolis, AFC85	47.7	63	1977	Ray Guy, Oak. Raiders, AFC	43.3	
2014	*Tress Way, Washington, NFC77 Bryan Anger, Jacksonville, AFC94	47.5 47.5	77 69	1976	Tom Blanchard, New Orleans, NFC82 Marv Bateman, Buffalo, AFC86	42.4 42.8	
2013	Marquette King, Oak. Raiders, AFC84	48.9	66		John James, Atlanta, NFC101	42.1	67
2012	Andy Lee, San Francisco, NFC79	48.2	62	1975	Ray Guy, Oak. Raiders, AFC68	43.8	
2012	Brandon Fields, Miami, AFC74 Thomas Morstead, New Orleans, NFC74	50.2 50.1	67 70	1974	Herman Weaver, Detroit, NFC80 Ray Guy, Oak. Raiders, AFC74	42.0 42.2	
2011	Andy Lee, San Francisco, NFC78	50.9	68	'''	Tom Blanchard, New Orleans, NFC88	42.1	
0010	Shane Lechler, Oak. Raiders, AFC78	50.8	80	1973	Jerrel Wilson, Kansas City, AFC80	45.5	
2010	Mat McBriar, Dal. Cowboys, NFC65 Shane Lechler, Oak. Raiders, AFC77	47.9 47.0	65 68	1972	*Tom Wittum, San Francisco, NFC79  Jerrel Wilson, Kansas City, AFC66	43.7 44.8	
2009	Shane Lechler, Oak. Raiders, AFC96	51.1	70	17/2	Dave Chapple, L.A. Rams, NFC53	44.2	
	Andy Lee, San Francisco, NFC99	47.6	64	1971	Dave Lewis, Cincinnati, AFC72	44.8	
2008	Donnie Jones, St.L. Rams, NFC82	50.0 48.8	68 70	1970	Tom McNeill, Philadelphia, NFC73	42.0 46.2	
2007	Shane Lechler, Oak. Raiders, AFC90 Shane Lechler, Oak. Raiders, AFC73	49.1	70	1970	Dave Lewis, Cincinnati, AFC79 *Julian Fagan, New Orleans, NFC77	40.2	
	Andy Lee, San Francisco, NFC105	47.3	74	1969	David Lee, Bal. Colts, NFL57	45.3	66
2006	Mat McBriar, Dal. Cowboys, NFC56	48.2	75	10/0	Dennis Partee, S.D. Chargers, AFL71	44.6	
2005	Shane Lechler, Oak. Raiders, AFC77 Brian Moorman, Buffalo, AFC71	47.5 45.7	67 68	1968	Jerrel Wilson, Kansas City, AFL63 Billy Lothridge, Atlanta, NFL75	45.1 44.3	70 70
	Josh Bidwell, Tampa Bay, NFC90	45.6	61	1967	Bob Scarpitto, Denver, AFL105	44.9	
2004	Shane Lechler, Oak. Raiders, AFC73	46.7	67	10//	Billy Lothridge, Atlanta, NFL87	43.7	62
2003	Tom Tupa, Washington, NFC103 Shane Lechler, Oak. Raiders, AFC96	44.1 46.9	61 73	1966	Bob Scarpitto, Denver, AFL76 *David Lee, Bal. Colts, NFL49	45.8 45.6	
2000	Todd Sauerbrun, Carolina, NFC77	44.6	64	1965	Gary Collins, Cle. Browns, NFL65	46.7	
		-		1			





YE	EARLY STATISTICAL I	. E	EAC	DER!	S		
Year			-	Long	Year	Player, Team	Sacks
10/4	Jerrel Wilson, Kansas City, AFL		45.4	64		Adewale Ogunleye, Miami, AFC	15.0
1964	Bobby Walden, Minnesota, NFL		46.4 44.2	73 67	2002	Jason Taylor, Miami, AFC	
1963	Yale Lary, Detroit, NFL		48.9	73	2001	Simeon Rice, Tampa Bay, NFC Michael Strahan, N.Y. Giants, NFC	
	Jim Fraser, Denver, AFL		44.4	66	2001	Peter Boulware, Bal. Ravens, AFC	
1962	Tommy Davis, San Francisco, NFL4	8	45.6	82	2000	La'Roi Glover, New Orleans, NFC	17.0
10/1	Jim Fraser, Denver, AFL		43.6	75		Trace Armstrong, Miami, AFC	
1961	Yale Lary, Detroit, NFL		48.4	71	1999	Kevin Carter, St.L. Rams, NFC	
1960	Billy Atkins, Buffalo, AFL		44.5 45.6	70 62	1998	*Jevon Kearse, Tennessee, AFC Michael Sinclair, Seattle, AFC	
1700	*Paul Maguire, L.A. Chargers, AFL4		40.5	61	1770	Reggie White, Green Bay, NFC	
1959	Yale Lary, Detroit4		47.1	67	1997	John Randle, Minnesota, NFC	
1958	Sam Baker, Washington4	8	45.4	64		Bruce Smith, Buffalo, AFC	14.0
1957	Don Chandler, N.Y. Giants		44.6	61	1996	Kevin Greene, Carolina, NFC	
1956 1955	Norm Van Brocklin, L.A. Rams4  Norm Van Brocklin, L.A. Rams		43.1	72 41		Michael McCrary, Seattle, AFC	
1953	Pat Brady, Pittsburgh6		44.6 43.2	61 72	1995	Bruce Smith, Buffalo, AFC Bryce Paup, Buffalo, AFC	
1953	Pat Brady, Pittsburgh		46.9	64	1773	William Fuller, Philadelphia, NFC	
1952	Horace Gillom, Cle. Browns		45.7	73		Wayne Martin, New Orleans, NFC	
1951	Horace Gillom, Cle. Browns		45.5	66	1994	Kevin Greene, Pittsburgh, AFC	14.0
1950	*Fred (Curly) Morrison, Chi. Bears		43.3	65		Ken Harvey, Washington, NFC	
1949	*Mike Boyda, N.Y. Bulldogs		44.2	61	1000	John Randle, Minnesota, NFC	
1948 1947	Joe Muha, Philadelphia5  Jack Jacobs, Green Bay5		47.3 43.5	82 74	1993	Neil Smith, Kansas City, AFC Renaldo Turnbull, New Orleans, NFC	
1946	Roy McKay, Green Bay		42.7	64		Reggie White, Green Bay, NFC	
1945	Roy McKay, Green Bay4		41.2	73	1992	Clyde Simmons, Philadelphia, NFC	
1944	Frank Sinkwich, Detroit4	5	41.0	73		Leslie O'Neal, S.D. Chargers, AFC	
1943	Sammy Baugh, Washington		45.9	81	1991	Pat Swilling, New Orleans, NFC	
1942	Sammy Baugh, Washington		48.2	74	1000	William Fuller, Hou. Oilers, AFC	
1941 1940	Sammy Baugh, Washington		48.7 51.4	75 85	1990	Derrick Thomas, Kansas City, AFC	
1939	*Parker Hall, Cle. Rams		40.8	80	1989	Charles Haley, San Francisco, NFC Chris Doleman, Minnesota, NFC	
	season of professional football.		10.0	00	1707	Lee Williams, S.D. Chargers, AFC	
					1988	Reggie White, Philadelphia, NFC	
	UAL LEADERS IN SACKS (SIN	CE				Greg Townsend, L.A. Raiders, AFC	
Year	Player, Team			Sacks	1987	Reggie White, Philadelphia, NFC	
2022	Nick Bosa, San Francisco, NFC Myles Garrett, Cle. Browns, AFC				1007	Andre Tippett, New England, AFC	12.5
2021	T.J. Watt, Pittsburgh, AFC				1986	Lawrence Taylor, N.Y. Giants, NFC Sean Jones, L.A. Raiders, AFC	
2021	Robert Quinn, Chi. Bears, NFC			18.5	1985	Richard Dent, Chi. Bears, NFC	
2020	T.J. Watt, Pittsburgh, AFC			15.0		Andre Tippett, New England, AFC	16.5
	Aaron Donald, L.A. Rams, NFC				1984	Mark Gastineau, N.Y. Jets, AFC	
2010	Trey Hendrickson, New Orleans, NFC				4000	Richard Dent, Chi. Bears, NFC	
2019	Shaquil Barrett, Tampa Bay, NFC				1983	Mark Gastineau, N.Y. Jets, AFC	
2018	T.J. Watt, Pittsburgh, AFC Aaron Donald, L.A. Rams, NFC				1982	Fred Dean, San Francisco, NFC Doug Martin, Minnesota, NFC	
2010	J.J. Watt, Hou. Texans, AFC				1702	Jesse Baker, Hou. Oilers, AFC	
2017	Chandler Jones, Arizona, NFC			17.0	*First s	season of professional football.	
	Calais Campbell, Jacksonville, AFC					•	
2016	Vic Beasley, Atlanta, NFC					ITS SCORED	
2015	Von Miller, Denver, AFC				Year 2022	Team Kansas City, AFC	Points
2013	Ezekiel Ansah, Detroit, NFC				2022	Philadelphia, NFC	
2014	Justin Houston, Kansas City, AFC			22.0	2021	Dal. Cowboys, NFC	
	Connor Barwin, Philadelphia, NFC					Buffalo, AFĆ	483
2013	Robert Mathis, Indianapolis, AFC				2020	Green Bay, NFC	509
0040	Robert Quinn, St.L. Rams, NFC					Buffalo, AFC	
2012	J.J. Watt, Hou. Texans, AFCAldon Smith, San Francisco, NFC				2019	Bal. Ravens, AFC	
2011	Jared Allen, Minnesota, NFC			19.5 22.0	2018	San Francisco, NFC Kansas City, AFC	479
2011	Terrell Suggs, Bal. Ravens, AFC			14 0	2010	L.A. Rams, NFC	
2010	DeMarcus Ware, Dal. Cowboys, NFC			15.5	2017	L.A. Rams, NFC	
	Tamba Hali, Kansas City, AFC			14.5	2017	New England, AFC	
2009	Elvis Dumervil, Denver, AFC				2016	Atlanta, NFC	540
	Jared Allen, Minnesota, NFC					New England, AFC	
2008	DeMarcus Ware, Dal. Cowboys, NFC			20.0	2015	Carolina, NFC	
2007	Joey Porter, Miami, AFC Jared Allen, Kansas City, AFC			17.5 15.5	2014	New England, AFC	
2007	Patrick Kerney, Seattle, NFC				2014	Green Bay, NFC Denver, AFC	
2006	Shawne Merriman, S.D. Chargers, AFC				2013	Denver, AFC	
	Aaron Kampman, Green Bay, NFC			15.5	2310	Chi. Bears, NFC	
2005	Derrick Burgess, Oak. Raiders, AFC			16.0	2012	New England, AFC	557
	Osi Umenyiora, N.Y. Giants, NFC					New Orleans, NFC	
2004	Dwight Freeney, Indianapolis, AFC				2011	Green Bay, NFC	
2003	Bertrand Berry, Arizona, NFC Michael Strahan, N.Y. Giants, NFC					New England, AFC	513
2000	IVIIOTIACI JUANAN, IV. I. GIAND, IVI C			1 U. U	1		





Year   Year   Year   Year   Year   Team   Points			`	YEAI	RLY STATISTICA	L LEADERS
2010 New England, AFC	Voar	Team	Dointe	Voar	Team	Points
Denney AFC   354   200   800 Orleans, NFC   355   356   200   800 Orleans, NFC   454   351   200   800 Orleans, NFC   459   450   800 Orleans, NFC   459   450   200   800 Orleans, NFC   450   450   200   800 Orleans, NFC   450   450   200   800 Orleans, NFC   450   450   200   800 Orleans, NFC   450   450   200   800 Orleans, NFC   450   450   200   800 Orleans, NFC   450   450   200   800 Orleans, NFC   450   450   200   800 Orleans, NFC   450						
S.D. Chargers, AFC	20.0			.,,,		
2008 New Orleans, NFC	2009			1972		
S. D. Chargers, AFC. 439 Oak. Raiders, AFC. 344 Ook Raiders, AFC. 345 Ook Nover England, AFC. 559 Dal. Cowboys, NTC. 455 Bal. Colls, AFC. 327 Oak Raiders, AFL. 377 Oak Raiders, AFL. 377 Oak Raiders, AFL. 377 Oak Raiders, AFL. 377 Oak Raiders, AFL. 377 Oak Raiders, AFL. 377 Oak Raiders, AFL. 377 Oak Raiders, AFL. 377 Oak Raiders, AFL. 377 Oak Raiders, AFL. 377 Oak Raiders, AFL. 377 Oak Raiders, AFL. 378 Oak Raiders, AFL. 379 Oak Raiders, AFL. 379 Oak Raiders, AFL. 379 Oak Raiders, AFL. 379 Oak Raiders, AFL. 379 Oak Raiders, AFL. 379 Oak Raiders, AFL. 379 Oak Raiders, AFL. 379 Oak Raiders, AFL. 379 Oak Raiders, AFL. 379 Oak Raiders, AFL. 379 Oak Raiders, AFL. 379 Oak Raiders, AFL. 379 Oak Raiders, AFL. 379 Oak Raiders, AFL. 379 Oak Raiders, AFL. 379 Oak Raiders, AFL. 379 Oak Raiders, AFC. 379 Oak Raiders, AFC. 379 Oak Raiders, AFC. 379 Oak Raiders, AFC. 379 Oak Raiders, AFC. 379 Oak Raiders, AFC. 379 Oak Raiders,	2000			1071		
2007   New England, AFC   599   1970   San Francisco, NFC   352	2008			19/1		
Dal. Cowboys, NFC	2007			1970		
Chi Bears NFC				.,,,		
2005   Seattle, NFC	2006			1969		
Indianapolis, AFC	2005			10/0		
2004   Indianapolis, AFC   522   1967   Oak Raider's, AFL   468	2005			1968		
Green Bay, NFC. 424 203 Karasas City, AFC. 484 SLL Rams, NFC. 447 New Orleans, NFC. 447 New Orleans, NFC. 432 New Orleans, NFC. 432 New Orleans, NFC. 432 New Orleans, NFC. 433 Indianapolis, AFC. 431 Indianapolis, AFC. 436 1999 SLL Rams, NFC. 436 1990 SLL Rams, NFC. 436 1991 Mimrestot, NFC. 436 1992 Green Bay, NFC. 437 1997 Leven Arc. 439 1998 Mimrestot, NFC. 439 1999 SLL Rams, NFC. 430 1999 SLL Rams, NFC. 430 1999 SLL Rams, NFC. 430 1990 Mimrestot, NFC. 430 1990 Mimrestot, NFC. 430 1991 Mimrestot, NFC. 430 1992 Green Bay, NFC. 430 1994 Mimrestot, NFC. 430 1995 Mimrestot, NFC. 430 1996 Mimrestot, NFC. 430 1997 Mimrestot, NFC. 430 1997 Mimrestot, NFC. 430 1998 Mimrestot, NFC. 430 1999 SLL Rams, NFC. 430 1999 Mimrestot, NFC. 430 1999 Mimrestot, NFC. 430 1990 Mimrestot, NFC. 430 1990 Mimrestot, NFC. 430 1991 Hou, Ollers, AFL. 330 1991 Hou, Ollers, AFL. 330 1992 Mimrestot, NFC. 431 1995 La Colles, AFL. 330 1993 San Francisco, NFC. 437 1995 La Rams. 330 1993 San Francisco, NFC. 437 1994 Mimrestot, NFC. 437 1995 La Rams. 330 1993 San Francisco, NFC. 431 1995 La Rams. 349 1998 Mimrestot, NFC. 331 1993 San Francisco, NFC. 431 1994 Mimrestot, NFC. 431 1995 La Rams. 349 1998 Mimrestot, NFC. 343 1995 La Rams. 349 1998 Mimrestot, NFC. 348 1999 Mimrestot, NFC. 348 1999 Mimrestot, NFC. 349 1999 M	2004			1967		
2003   Karnas Cily, AFC   484   1966   Karnass Cily, AFC   448   1966   Karnass Cily, AFC   447   1965   San Francisco, NFL   412   2001   St.L. Rams, NFC   503   1964   Bal Colts, NFL   428   2010   St.L. Rams, NFC   503   1964   Bal Colts, NFL   428   2010   St.L. Rams, NFC   540   1963   NY. Glants, NFL   488   2010   St.L. Rams, NFC   455   1962   St.L. Rams, NFC   455   1963   NY. Glants, NFL   488   2010   AFL   488   AFL   488   2010   AFL   488	2001			.,,,,		
2002   Karsas City, AFC   467   1965   San Francisco, NFL   421	2003			1966	Kansas City, AFL	448
New Orleans, NFC				10/5		
Stl. Rams, NFC	2002			1965		
Indianapolis, AFC	2001			1964		
2000   SLL Rams, NFC   540   1963   N.Y. Giants, NFL   448	2001			1704		
1999   St.L. Rams, NFC   526   1962   Green Bay, NFL   415	2000			1963		
Indianapolis, AFC						
1998   Minnesola, NFC   556   Denver, AFC   551   Green Bay, NFC   313   1997   Denver, AFC   422   1960   N.Y. Titans, AFL   3392   1998   Green Bay, NFC   425   1950   Bal. Colts   3382   1998   San Francisco, NFC   477   1975   LA. Rams   307   1978	1999			1962		
Denver, AFC	1000			1061		
1997   Denver, AFC	1770			1701		
1996   Green Bay NFC	1997			1960	N.Y. Titans, AFL	382
New England, AFC						
1995   San Francisco, NFC	1996					
Piltsburgh, AFC	1005					
1994   San Francisco, NFC   396   1955   Cle. Browns.   349   Miami, AFC   371   1954   Detroit   337   1954   Detroit   337   1954   Detroit   337   1952   LA. Rams.   349   1952   San Francisco, NFC   3431   1951   LA. Rams.   349   1952   San Francisco, NFC   3431   1951   LA. Rams.   349   1970   Machington, NFC   3451   1950   LA. Rams.   346   1970   Machington, NFC   3451   1970   Machington, NFC   345	1773					
1993   San Francisco, NFC	1994					
Denver, AFC						
1992   San Francisco, NFC	1993					
Buffalo, AFC	1002					
1991   Washington, NFC	1772					
1990   Buffalo, AFC	1991					
Philadelphia, NFC.   396   1946   Chi. Bears   289     1989   San Francisco, NFC   442   1945   Philadelphia   272     1988   Cincinnati, AFC.   448   1943   Chi. Bears   303     L. A. Rams, NFC.   407   1944   Chi. Bears   303     L. A. Rams, NFC.   459   1941   Chi. Bears   376     Cle. Browns, AFC   390   1940   Washington   245     1986   Milami, AFC   430   1939   Chi. Bears   298     Milami, AFC   398   1938   Green Bay   223     1985   S. D. Chargers, AFC   467   1937   Green Bay   220     Chi. Bears, NFC   456   1936   Green Bay   220     Chi. Bears, NFC   456   1935   Green Bay   220     San Francisco, NFC   475   1934   Chi. Bears   298     Milami, AFC   513   1935   Chi. Bears   298     Mashington, NFC   475   1934   Chi. Bears   298     1983   Washington, NFC   475   1934   Chi. Bears   298     1984   Milami, AFC   511   1935   Chi. Bears   298     1985   S. D. Chargers, AFC   447   1935   Chi. Bears   298     1988   Washington, NFC   475   1934   Chi. Bears   298     1989   Washington, NFC   475   1934   Chi. Bears   298     1980   Dal. Cowboys, NFC   226   Green Bay, NFC   226   Chi. Bears   298     1981   S. D. Chargers, AFC   442   1932   Chi. Bears   298     1981   S. D. Chargers, AFC   442   1932   Chi. Bears   298     1981   S. D. Chargers, AFC   442   1932   Chi. Bears   298     1981   S. D. Chargers, AFC   445   246   246     1980   Dal. Cowboys, NFC   226   Chi. Bears   298   Chi. Bears   298     1981   S. D. Chargers, AFC   447   248						
1989   San Francisco, NFC   442   1945   Philadelphia   272	1990					
Buffalo, AFC	1000					
1988   Cincinnati, AFC	1707					
1987   San Francisco, NFC	1988					
Cle. Browns, ÄFC         .390         1940         Washington         .245           1986         Miami, AFC         .430         1939         Chi. Bears         .298           Minnesota, NFC         .398         1938         Green Bay         .223           1985         S.D. Chargers, AFC         .467         1937         Green Bay         .220           Chi. Bears, NFC         .456         1936         Green Bay         .248           1984         Miami, AFC         .513         1935         Chi. Bears         .192           San Francisco, NFC         .475         1934         Chi. Bears         .286           1983         Washington, NFC         .541         1933         N.Y. Giants         .284           1982         S.D. Chargers, AFC         .442         1932         Chi. Bears         .660           1982         S.D. Chargers, AFC         .424         1932         Chi. Bears         .660           1981         S.D. Chargers, AFC         .226         Year         Team         Yards           1981         S.D. Chargers, AFC         .226         Year         Team         Yards           1981         S.D. Chargers, AFC         .226         Year         <						
1986   Miami, AFC	1987					
Minnesota, NFC.   398	1006					
1985   S.D. Chargers, AFC	1700					
1984         Miami, AFC         513         1935         Chi. Bears         192           San Francisco, NFC         475         1934         Chi. Bears         286           1983         Washington, NFC         244         1932         Chi. Bears         160           1982         S.D. Chargers, AFC         288         1932         Chi. Bears         160           1981         S.D. Chargers, AFC         226         Coreen Bay, NFC         226         Year         Team         Yards           1981         S.D. Chargers, AFC         478         2022         Kansas City, AFC         7,032           Allanta, NFC         426         Philadelphia, NFC         6,614           1980         Dal. Cowboys, NFC         454         2021         Dal. Cowboys, NFC         6,914           New England, AFC         441         Kansas City, AFC         6,746           1979         Pittsburgh, AFC         416         2020         Kansas City, AFC         6,653           Dal. Cowboys, NFC         3371         Minnesota, NFC         6,523           1978         Dal. Cowboys, NFC         3374         2019         Dal. Cowboys, NFC         6,521           1970         Oak Raiders, AFC         351	1985					
San Francisco, NFC         .475         1934         Chi. Bears         .286           1983 Washington, NFC         .541         1932         Chi. Bears         .244           L A. Raiders, AFC         .442         1932         Chi. Bears         .244           1982 S.D. Chargers, AFC         .288         .286         .286         .287         .288         .282         .288         .288         .282         .288						
1983         Washington, NFC         .541         1933         N.Y. Giants         .244           L.A. Raiders, AFC         .442         1932         Chi. Bears         .160           1982         S.D. Chargers, AFC         .288         Dal. Cowboys, NFC         .226           Green Bay, NFC         .226         TOTAL YARDS GAINED           1981         S.D. Chargers, AFC         .226         Year         Team         Yards           1981         S.D. Chargers, AFC         .478         2022         Kansas City, AFC         .6,614           1980         Dal. Cowboys, NFC         .454         2021         Dal. Cowboys, NFC         .6,614           1980         Dal. Cowboys, NFC         .454         2021         Dal. Cowboys, NFC         .6,919           New England, AFC         .441         Kansas City, AFC         .6,746           1979         Pittsburgh, AFC         .416         2020         Kansas City, AFC         .6,651           Dal. Cowboys, NFC         .3371         Minnesota, NFC         .6,292           1978         Dal. Cowboys, NFC         .3384         2019         Dal. Cowboys, NFC         .6,292           1977         Oak, Raiders, AFC         .3351         Bal. Ravens, AFC         .6	1984					
L.A. Raiders, AFC	1002					
1982   S.D. Chargers, AFC   226   Green Bay, NFC   226   S.D. Chargers, AFC   226   Green Bay, NFC   226   S.D. Chargers, AFC   478   2022   Kansas City, AFC   7,032   Atlanta, NFC   426   Philadelphia, NFC   6,614   1980   Dal. Cowboys, NFC   454   2021   Dal. Cowboys, NFC   6,919   New England, AFC   416   2020   Kansas City, AFC   6,746   1979   Pittsburgh, AFC   416   2020   Kansas City, AFC   6,653   Dal. Cowboys, NFC   371   Minnesota, NFC   6,904   Miami, AFC   372   Bal. Ravens, AFC   6,521   1977   Oak. Raiders, AFC   351   2018   Kansas City, AFC   6,810   Dal. Cowboys, NFC   3351   L.A. Rams, NFC   6,307   L.A. Rams, NFC   351   New England, AFC   6,307   New England, AFC   6,307   New England, AFC   6,307   New Orleans, NFC   6,259   1975   Buffalo, AFC   420   Minnesota, NFC   6,259   New Orleans, NFC   6,259   New Orleans, NFC   6,533   New Orleans, NFC   6	1903					
Dal. Cowboys, NFC   226   Green Bay, NFC   226   Green Bay, NFC   226   Stansas City, AFC   2020   Stansas City, AFC   2021   Stansas City, AFC   2022   Stansas City, AFC   2022   Stansas City, AFC   2022   Stansas City, AFC   2023   Stansas City, AFC   2024   Stansas City, AFC   2024   Stansas City, AFC   2025   Stansas City, AFC   2026   Stansas City, AFC   2026   Stansas City, AFC   2027   Stansas City, AFC   2028   Stansas City, AFC   2029   S	1982			1702	One Board	
1981 S.D. Chargers, AFC				TOT	AL YARDS GAINED	
Atlanta, NFC						
1980         Dal. Cowboys, NFC         .454         2021         Dal. Cowboys, NFC         6,919           New England, AFC         .441         Kansas City, AFC         5,746           1979         Pittsburgh, AFC         .416         2020         Kansas City, AFC         6,653           Dal. Cowboys, NFC         .371         Minnesota, NFC         6,292           1978         Dal. Cowboys, NFC         .384         2019         Dal. Cowboys, NFC         6,904           Miami, AFC         .372         Bal. Ravens, AFC         6,521           1977         Oak. Raiders, AFC         .351         Cults         Kansas City, AFC         6,810           Dal. Cowboys, NFC         .345         L.A. Rams, NFC         6,738           1976         Bal. Colts, AFC         .417         2017         New England, AFC         6,307           L.A. Rams, NFC         .351         New Orleans, NFC         6,259           1975         Buffalo, AFC         .420         New Orleans, NFC         6,810           Minnesota, NFC         .377         New England, AFC         6,810           Minnesota, NFC         .377         New England, AFC         6,810           Oak. Raiders, AFC         .355         2015	1981			2022		
New England, AFC	1000			2021		
1979         Pittsburgh, AFC         .416         2020         Kansas Citý, AFC         .6,653           Dal. Cowboys, NFC         .371         Minnesota, NFC         .6,292           1978         Dal. Cowboys, NFC         .384         2019         Dal. Cowboys, NFC         .6,904           Miami, AFC         .372         Bal. Ravens, AFC         .6,521           1970         Oak. Raiders, AFC         .351         2018         Kansas City, AFC         .6,810           Dal. Cowboys, NFC         .345         L.A. Rams, NFC         .6,730           1976         Bal. Colts, AFC         .417         2017         New England, AFC         .6,307           L.A. Rams, NFC         .351         New Orleans, NFC         .6,259           1975         Buffalo, AFC         .420         New Orleans, NFC         .6,816           Minnesota, NFC         .377         New England, AFC         .6,816           Minnesota, NFC         .351         New Grleans, NFC         .6,816           Minnesota, NFC         .355         2015         Arizona, NFC         .6,533	1700			2021		
Dal. Cowboys, NFC         .371         Minnesota, NFC         6,292           1978 Dal. Cowboys, NFC         .384         2019 Dal. Cowboys, NFC         6,904           Miami, AFC         .372         Bal. Ravens, AFC         6,521           1977 Oak. Raiders, AFC         .351         2018 Kansas City, AFC         6,810           Dal. Cowboys, NFC         .345         L.A. Rams, NFC         6,738           1976 Bal. Colts, AFC         .417         2017 New England, AFC         6,307           L.A. Rams, NFC         .351         New Orleans, NFC         6,259           1975 Buffalo, AFC         .420         2016 New Orleans, NFC         6,810           Minnesota, NFC         .377         New England, AFC         6,180           1974 Oak. Raiders, AFC         .355         2015 Arizona, NFC         6,533	1979			2020		
Miami, AFC		Dal. Cowboys, NFC	371		Minnesota, NFC	6,292
1977         Oak. Raiders, AFC.         .351         2018         Kansas City, AFC.         .6,810           Dal. Cowboys, NFC         .345         L.A. Rams, NFC.         .6,738           1976         Bal. Colts, AFC         .417         2017         New England, AFC         .6,307           L.A. Rams, NFC.         .351         New Orleans, NFC.         .6,259           1975         Buffalo, AFC.         .420         2016         New Orleans, NFC.         .6,816           Minnesota, NFC.         .377         New England, AFC         .6,180           1974         Oak. Raiders, AFC.         .355         2015         Arizona, NFC.         .6,533	1978			2019		
Dal. Cowboys, NFC         .345         L.A. Rams, NFC         6,738           1976         Bal. Colts, AFC         .417         2017         New England, AFC         6,307           L.A. Rams, NFC         .351         New Orleans, NFC         6,259           1975         Buffalo, AFC         .420         2016         New Orleans, NFC         6,816           Minnesota, NFC         .377         New England, AFC         6,180           1974         Oak. Raiders, AFC         .355         2015         Arizona, NFC         6,533	1077			2010		
1976     Bal. Colts, ÁFC     .417     2017     New England, AFC     .6,307       LA. Rams, NFC     .351     New Orleans, NFC     .6,259       1975     Buffalo, AFC     .420     2016     New Orleans, NFC     .6,816       Minnesota, NFC     .377     New England, AFC     .6,180       1974     Oak. Raiders, AFC     .355     2015     Arizona, NFC     .6,533	19//	Dal Cowhoys NEC	351 2 <i>1</i> 15	2018		
L.A. Rams, NFC.     .351     New Orleans, NFC.     6,259       1975     Buffalo, AFC.     .420     2016     New Orleans, NFC.     6,816       Minnesota, NFC.     .377     New England, AFC     6,180       1974     Oak. Raiders, AFC.     .355     2015     Arizona, NFC.     6,533	1976			2017		
1975     Buffalo, AFC     420     2016     New Orleans, NFC     6,816       Minnesota, NFC     377     New England, AFC     6,180       1974     Oak. Raiders, AFC     355     2015     Arizona, NFC     6,533	.,,			-517		
1974 Oak Raiders, AFC	1975	Buffalo, AFC	420	2016	New Orleans, NFC	6,816
	1071			0015		
vvasimigiori, ivi C	19/4			2015		
		washington, tvi G	320		i ittaburgii, Ai O	





ear	Team	Yards	Year	Team	Yar
014	New Orleans, NFC		1977	Dal. Cowboys, NFC	
	Pittsburgh, AFC			Oak. Raiders, AFC	
013	Denver, AFC		1976	Bal. Colts, AFC	
	Philadelphia, NFC			St.L. Cardinals, NFC	
012	New England, AFC		1975	Buffalo, AFC	
011	New Orleans, NFC		4074	Dal. Cowboys, NFC	
011	New Orleans, NFC		1974	Dal. Cowboys, NFC	
010	New England, AFC		1070	Oak. Raiders, AFC	
010	S.D. Chargers, AFC		1973	L.A. Rams, NFC	
200	Philadelphia, NFC		1070	Oak. Raiders, AFC	
009	New Orleans, NFC		1972	Miami, AFC	
200	New England, AFC		1071	N.Y. Giants, NFC	
800	New Orleans, NFC		1971	Dal. Cowboys, NFC	
	Denver, AFC		1070	S.D. Chargers, AFC	
007	New England, AFC		1970	Oak. Raiders, AFC	
	Green Bay, NFC		10/0	San Francisco, NFC	
006	New Orleans, NFC		1969	Dal. Cowboys, NFL	
	Indianapolis, AFC		10/0	Oak. Raiders, AFL	
005	Kansas City, AFC		1968	Oak. Raiders, AFL	
Λ.4	Seattle, NFC		10/7	Dal. Cowboys, NFL	
004	Kansas City, AFC		1967	N.Y. Jets, AFL	
າດາ	Green Bay, NFC		10//	Bal. Colts, NFL	
003	Minnesota, NFC		1966	Dal. Cowboys, NFL	
100	Kansas City, AFC		10/5	Kansas City, AFL	
002	Oak. Raiders, AFC		1965	San Francisco, NFL	
101	Minnesota, NFC		1044	S.D. Chargers, AFL	
001	St.L. Rams, NFC		1964	Buffalo, AFL	
000	Indianapolis, AFC		10/2	Bal. Colts, NFL	
000	St.L. Rams, NFC		1963	S.D. Chargers, AFL	
999	Denver, AFC		10/2	N.Y. Giants, NFL	
199	St.L. Rams, NFC		1962	N.Y. Giants, NFL	
000	Indianapolis, AFC		10/1	Hou. Oilers, AFL	
98	San Francisco, NFC		1961	Hou. Oilers, AFL	
007	Denver, AFC		10/0	Philadelphia, NFL	
97	Denver, AFC		1960	Hou. Oilers, AFL	
996	Detroit, NFC Denver, AFC		1959	Bal. Colts, NFL	
770	Philadelphia, NFC		1959	Bal. Colts Bal. Colts	
995	Detroit, NFC		1957	L.A. Rams	
773	Denver, AFC		1956	Chi. Bears	
994	Miami, AFC		1955	Chi. Bears	
, , ,	San Francisco, NFC		1954	L.A. Rams	
993	San Francisco, NFC		1953	Philadelphia	
,,,	Miami, AFC		1952	Cle. Browns	
992	San Francisco, NFC		1951	L.A. Rams	
-	Buffalo, AFC		1950	L.A. Rams	
991	Buffalo, AFC		1949	Chi. Bears	
, , ,	San Francisco, NFC		1948	Chi. Cardinals	
990	Hou. Oilers, AFC		1947	Chi. Bears	
	San Francisco, NFC		1946	L.A. Rams	- 1
189	San Francisco, NFC		1945	Washington	
- '	Cincinnati, AFC		1944	Chi. Bears	
88	Cincinnati, AFC		1943	Chi. Bears	
	San Francisco, NFC		1942	Chi. Bears	
87	San Francisco, NFC		1941	Chi. Bears	- 1
	Denver, AFC		1940	Green Bay	
86	Cincinnati, AFC		1939	Chi. Bears	
	San Francisco, NFC		1938	Green Bay	
85	S.D. Chargers, AFC		1937	Green Bay	
	San Francisco, NFC		1936	Detroit	
84	Miami, AFC		1935	Chi. Bears	3.
	San Francisco, NFC		1934	Chi. Bears	3,
83	S.D. Chargers, AFC	6,197	1933	N.Y. Giants	
	Green Bay, NFC	6,172	1932	Chi. Bears	2,
82	S.D. Chargers, AFC	4,048			
	San Francisco, NFC	3,242	YAR	DS RUSHING	
81	S.D. Chargers, AFC		Year	Team	Ya
	Detroit, NFC	5,933	2022	Chi. Bears, NFC	3,
980	S.D. Chargers, AFC			Bal. Ravens, AFC	2,
	L.A. Rams, NFC		2021	Philadelphia, NFC	2,
979	Pittsburgh, AFC			Indianapolis, AFC	
	Dal. Cowboys, NFC	5,968	2020	Bal. Ravens, AFC	
78	New England, AFC			Minnesota, NFC	
	Dal. Cowboys, NFC		2019	Bal. Ravens, AFC	3,2
				San Francisco, NFC	



652





18 SB BB BB BB BB BB BB BB BB BB BB BB BB	Feam Seattle, NFC Sal, Ravens, AFC Jacksonville, AFC Jal, Cowboys, NFC Jal, Cowboys, NFC Jal, Cowboys, NFC Jal, Cowboys, NFC Jal, Cowboys, NFC Jal, Cowboys, NFC Jal, Cowboys, NFC Jarolina, NFC Seattle, NFC N, Y, Jets, AFC Mashington, NFC Jarolina, NFC Ja		1980 1979 1978 1977 1976 1975 1974 1973 1972 1971	Team Kansas City, AFC L.A. Rams, NFC Hou. Oilers, AFC N.Y. Jets, AFC N.Y. Jets, AFC New England, AFC Dal. Cowboys, NFC Chi. Bears, NFC Distriburgh, AFC L.A. Rams, NFC Dal. Cowboys, NFC Dal. Co	2 2 2 2 2 2 2 2 2 2 2 2 2 2 2 2 2 2 2
17 J L C C C C C C C C C C C C C C C C C C	Bal. Ravens, AFC         Jacksonville, AFC         Jal. Cowboys, NFC         Buffalo, AFC         Jal. Cowboys, NFC         Buffalo, AFC         Jal. Cowboys, NFC         Buffalo, AFC         Carolina, NFC         Seattle, NFC         N-Y. Jets, AFC         Philadelphia, NFC         Kansas City, AFC         Denver, AFC         Carolina, NFC         X.Y. Jets, AFC         Philadelphia, NFC         N.Y. Jets, AFC         Barrow, NFC         Jal. Ravens, AFC         Minnesota, NFC         Jacksonville, AFC         Atlanta, NFC         Denver, AFC         Atlanta, NFC         Denver, AFC         Atlanta, NFC         Denver, AFC         Atlanta, NFC         Denver, AFC         Atlanta, NFC		1979 1978 1977 1976 1975 1974 1973 1972	L.A. Rams, NFC. Hou. Oilers, AFC N.Y. Jets, AFC St.L. Cardinals, NFC New England, AFC Dal. Cowboys, NFC Chi. Bears, NFC Oak. Raiders, AFC Pittsburgh, AFC L.A. Rams, NFC Buffalo, AFC Dal. Cowboys, NFC Dal. Cowboys, NFC Pittsburgh, AFC Dal. AFC Dal. Cowboys, NFC Dal. Cowboys, NFC Dal. Cowboys, NFC Dal. Cowboys, NFC Dal. Cowboys, NFC Dal. Cowboys, NFC Dal. Comboys, NFC Dal. Cowboys, NFC Dal	2 2 2 2 2 2 2 2 2 2 2 2 2 2 2 2 2 2 2
17 J C B B C S C S C S C S C S C S C S C S C	lacksonville, AFC Jal. Cowboys, NFC Jal. Cowboys, NFC Juffalo, AFC Dal. Cowboys, NFC Juffalo, AFC Dal. Cowboys, NFC Juffalo, AFC Darolina, NFC Seattle, NFC NY, Jets, AFC Philadelphia, NFC Juffalo, AFC Washington, NFC Washington, NFC Carolina, NFC Carolina, NFC Carolina, NFC Denver, AFC Darolina, NFC Darolina, NFC NY, Jets, AFC Darolina, NFC NY, Jets, AFC Darolina, NFC NY, Jets, AFC Darolina, NFC NY, Jets, AFC Darolina, NFC NY, Gants, NFC Jal. Ravens, AFC Winnesota, NFC Jacksonville, AFC Juffalata, NFC S.D. Chargers, AFC Juffaltata, NFC Denver, AFC Denver, AFC Juffaltata, NFC Denver, AFC Juffaltata, NFC Denver, AFC Juffaltata, NFC Denver, AFC Juffaltata, NFC Denver, AFC Juffaltata, NFC Denver, AFC Juffaltata, NFC Denver, AFC Juffaltata, NFC Denver, AFC Juffaltata, NFC Denver, AFC Juffaltata, NFC Denver, AFC Juffaltata, NFC Denver, AFC Juffaltata, NFC		1979 1978 1977 1976 1975 1974 1973 1972	Hou. Oilers, AFC N.Y. Jets, AFC N.Y. Jets, AFC St.L. Cardinals, NFC New England, AFC Dal. Cowboys, NFC Chi. Bears, NFC Oak. Raiders, AFC Pittsburgh, AFC L.A. Rams, NFC Bulfalo, AFC Dal. Cowboys, NFC Dal. Cowboys, NFC Pittsburgh, AFC Bulfalo, AFC L.A. Rams, NFC Miami, AFC Chi. Bears, NFC Miami, AFC Miami, AFC Miami, AFC Miami, AFC	2 2 2 2 2 2 2 2 2 2 2 2 2 2 2 2 2 2 2
C B B C C C C C C C C C C C C C C C C C	Dal. Cowboys, NFC  Suffalo, AFC  Dal. Cowboys, NFC  Suffalo, AFC  Buffalo, AFC  Seattle, NFC  Seattle, NFC  N.Y. Jets, AFC  Philadelphia, NFC  Suffalo, AFC  Washington, NFC  (ansas City, AFC  Denver, AFC  Carolina, NFC  (ansas City, AFC  Carolina, NFC  N.Y. Jets, AFC  Carolina, NFC  Carolina, NFC  U.Y. Jets, AFC  Carolina, NFC  Suffalo, NFC  Carolina, NFC  Suffalo, NFC  Carolina, NFC  Suffalo, NFC  Suffal	2,170 2,639 2,396 2,2432 2,282 2,282 2,280 2,566 2,307 2,709 2,395 2,632 2,632 2,408 2,567 2,324 2,558 2,324 2,558 2,324 2,756 2,324 2,326 2	1978 1977 1976 1975 1974 1973 1972	N.Y. Jets, AFC.  St.L. Cardinals, NFC  New England, AFC  Dal. Cowboys, NFC  Chi. Bears, NFC.  Oak. Raiders, AFC.  Pittsburgh, AFC.  L.A. Rams, NFC  Buffalo, AFC.  Dal. Cowboys, NFC  Dal. Cowboys, NFC  Dal. Cowboys, NFC  Dal. Cowboys, NFC  Mismi, AFC  L.A. Rams, NFC  Miami, AFC  Chi. Bears, NFC  Miami, AFC	2 2 2 2 2 2 2 2 2 2 2 2 2 2 2 2 2 2 2
16 B C B C B C B C B C B C B C B C B C B	Buffalo, AFĆ. Dal. Cowboys, NFC Dulfalo, AFĆ. Carolina, NFC Seattle, NFC N.Y. Jets, AFC. Philadelphia, NFC Buffalo, AFC. Carolina, NFC Cansas City, AFC Denver, AFC Carolina, NFC Cansas City, AFC Denver, AFC		1978 1977 1976 1975 1974 1973 1972	St.L. Cardinals, NFC New England, AFC Dal. Cowboys, NFC Chi. Bears, NFC Oak. Raiders, AFC Pittsburgh, AFC L.A. Rams, NFC Buffalo, AFC Dal. Cowboys, NFC Dal. Cowboys, NFC Pittsburgh, AFC Buffalo, AFC LA. Rams, NFC Miami, AFC LA. Rams, NFC Miami, AFC Miami, AFC Miami, AFC Miami, AFC	2 3 3 2 2 2 2 2 2 2 2 2 2 2 2 2 2 2 2 2
15 BBC 14 SN 13 PP 15 BBC 17 BBC 18 B	Dal. Cowboys, NFC  Suffalo, AFC  Seattle, NFC  Seattle, NFC  N.Y. Jets, AFC  Philadelphia, NFC  Washington, NFC  Kansas City, AFC  Denver, AFC  Carolina, NFC  Carolina, NFC  Carolina, NFC  NY. Jets, AFC  Denver, AFC  Denver, AFC  Carolina, NFC  NY. Jets, AFC  Denver, AFC  Larolina, NFC  NY. Jets, AFC  Larolina, NFC  NY. Giants, NFC  Jal. Ravens, AFC  Minnesota, NFC  Jacksonville, AFC  Lacksonville, AFC  Atlanta, NFC  S.D. Chargers, AFC  Atlanta, NFC  Denver, AFC  Latlanta, NFC  Denver, AFC  Latlanta, NFC  Denver, AFC  Latlanta, NFC	2,3962,4322,2822,7622,2802,5662,5072,7092,3952,6322,6272,3242,5182,5182,3762,376	1977 1976 1975 1974 1973 1972	New England, AFC Dal. Cowboys, NFC Chi. Bears, NFC Oak. Raiders, AFC Pittsburgh, AFC L.A. Rams, NFC Buffalo, AFC Dal. Cowboys, NFC Dal. Cowboys, NFC Pittsburgh, AFC L.A. Rams, NFC Miami, AFC Miami, AFC Miami, AFC Miami, AFC Miami, AFC	
15 BC C C C C C C C C C C C C C C C C C C	Buffalo, AFĆ. Carolina, NFC. Seattle, NFC. N.Y. Jets, AFC. Philadelphia, NFC. Suffalo, AFC. Washington, NFC. Kansas City, AFC. Denver, AFC. Carolina, NFC. Acansas City, AFC. Philadelphia, NFC. N.Y. Jets, AFC. Carolina, NFC. N.Y. Jets, AFC. Carolina, NFC. N.Y. Giants, NFC. N.Y. Giants, NFC. Sal. Ravens, AFC. Minnesota, NFC. Atlanta, NFC. S.D. Chargers, AFC. Atlanta, NFC. Denver, AFC. Coenver, AFC. Atlanta, NFC. Denver, AFC. Atlanta, NFC.		1977 1976 1975 1974 1973 1972	Dal. Cowboys, NFC Chi. Bears, NFC Oak. Raiders, AFC Pittsburgh, AFC L.A. Rams, NFC Buffalo, AFC Dal. Cowboys, NFC Dal. Cowboys, NFC Dal. Cowboys, NFC Dal. Cowboys, NFC Misburgh, AFC L.A. Rams, NFC Miami, AFC Chi. Bears, NFC Miami, AFC Miami, AFC	
C C C C C C C C C C C C C C C C C C C	Carolina, NFC Seattle, NFC Seattle, NFC VI, Y Jets, AFC Philadelphia, NFC Suffalo, AFC Washington, NFC Gansas City, AFC Denver, AFC Carolina, NFC Carolina, NFC Carolina, NFC VI, Y Jets, AFC Carolina, NFC Carolina, NFC UY, Jets, AFC Carolina, NFC UY, Giants, NFC Sal. Ravens, AFC Minnesota, NFC Lacksonville, AFC Latlanta, NFC S.D. Chargers, AFC Litlanta, NFC Sonver, AFC Litlanta, NFC Sonver, AFC Litlanta, NFC Sonver, AFC Litlanta, NFC Sonver, AFC Litlanta, NFC Sonver, AFC Litlanta, NFC Sonver, AFC Litlanta, NFC Sonver, AFC Litlanta, NFC Sonver, AFC Litlanta, NFC Sonver, AFC Litlanta, NFC Sonver, AFC Litlanta, NFC Sonver, AFC Litlanta, NFC Sonver, AFC Litlanta, NFC Sonver, AFC Litlanta, NFC Sonver, AFC Litlanta, NFC Litlant		1976 1975 1974 1973 1972 1971	Chi. Bears, NFC Oak. Raiders, AFC Pittsburgh, AFC L.A. Rams, NFC Buffalo, AFC Dal. Cowboys, NFC Dal. Cowboys, NFC Pittsburgh, AFC Buffalo, AFC L.A. Rams, NFC Miami, AFC Chi. Bears, NFC Miami, AFC Miami, AFC Miami, AFC	
14 S N N P S S S P P P P P P P P P P P P P	Seatle, NFC	2,7622,2802,5662,3072,7092,3952,6322,4082,6272,3242,7562,4982,5182,5182,374	1975 1974 1973 1972 1971	Oak. Raiders, AFC Pittsburgh, AFC L.A. Rams, NFC Buffalo, AFC Dal. Cowboys, NFC Dal. Cowboys, NFC Pittsburgh, AFC Buffalo, AFC L.A. Rams, NFC Miami, AFC Chi. Bears, NFC Miami, AFC Miami, AFC Miami, AFC Miami, AFC	
13 PB BB BB BB BB BB BB BB BB BB BB BB BB	Philadelphia, NFC Suffalo, AFC Washington, NFC (Ansas City, AFC Denver, AFC Aansas City, AFC Philadelphia, NFC N.Y. Jets, AFC Carolina, NFC N.Y. Giants, NFC Bal. Ravens, AFC Minnesota, NFC Lacksonville, AFC Latlanta, NFC S.D. Chargers, AFC Litanta, NFC Latlanta, NFC S.D. Chargers, AFC Litanta, NFC Denver, AFC Litanta, NFC Denver, AFC Litanta, NFC Denver, AFC Litanta, NFC Denver, AFC Litanta, NFC Denver, AFC Litanta, NFC Denver, AFC Litanta, NFC Denver, AFC Litanta, NFC Denver, AFC Litanta, NFC Denver, AFC Litanta, NFC Denver, AFC Litanta, NFC Li	2,566 2,307 2,709 2,395 2,632 2,408 2,627 2,324 2,756 2,498 2,518 2,376 2,634 2,376	1975 1974 1973 1972 1971	Pittsburgh, AFC L.A. Rams, NFC Buffalo, AFC Dal. Cowboys, NFC Dal. Cowboys, NFC Pittsburgh, AFC Buffalo, AFC L.A. Rams, NFC Miami, AFC Chi. Bears, NFC Miami, AFC Miami, AFC	
11 C K K K K K K K K K K K K K K K K K K	Buffalo, AFC.  Washington, NFC  Kansas City, AFC  Denver, AFC.  Arolina, NFC  Kansas City, AFC  Arolina, NFC  N.Y. Jets, AFC.  Ball, Ravens, AFC  Winnesota, NFC  Lacksonville, AFC  Latlanta, NFC  Latlanta, NFC  Denver, AFC  Litlanta, NFC	2,307 2,709 2,632 2,632 2,408 2,627 2,756 2,498 2,518 2,376 2,634 2,634	1974 1973 1972 1971	Buffalo, AFC Dal. Cowboys, NFC Dal. Cowboys, NFC Pittsburgh, AFC Buffalo, AFC L.A. Rams, NFC Miami, AFC Chi. Bears, NFC Miami, AFC	
12 V K K K 111 C C K K 111 C C K K K 111 C C K K K 111 C C K 111 C C	Washington, NFC  Kansas City, AFC  Denver, AFC  Carolina, NFC  Ansas City, AFC  Philadelphia, NFC  N.Y. Jets, AFC  Barolina, NFC  NY. Gants, NFC  Minnesota, NFC  Minnesota, NFC  Bal. Ravens, AFC  Minnesota, NFC  Bob. Chargers, AFC  Minnesota, NFC  Bob. Chargers, AFC  Minnesota, NFC  Bob. Chargers, AFC	2,709 2,395 2,632 2,408 2,627 2,324 2,756 2,498 2,518 2,376 2,634 2,391	1974 1973 1972 1971	Dal. Cowboys, NFC Dal. Cowboys, NFC Pittsburgh, AFC Buffalo, AFC L.A. Rams, NFC Miami, AFC Chi. Bears, NFC Miami, AFC Miami, AFC	
K C C C C C C C C C C C C C C C C C C C	Kansas City, AFC Denver, AFC Carolina, NFC Kansas City, AFC Philadelphia, NFC N.Y. Jets, AFC Carolina, NFC N.Y. Giants, NFC N.Y. Giants, NFC N.Y. Giants, NFC Bal. Ravens, AFC Minnesota, NFC Lacksonville, AFC Atlanta, NFC D. D. Chargers, AFC Atlanta, NFC Denver, AFC Atlanta, NFC Denver, AFC Atlanta, NFC Denver, AFC	2,395 2,632 2,408 2,627 2,756 2,498 2,518 2,376 2,634 2,391	1973 1972 1971	Dal. Cowboýs, NFC Pittsburgh, AFC Buffalo, AFC L.A. Rams, NFC Miami, AFC Chi. Bears, NFC Miami, AFC	2 3 2 2
111 CC C C C C C C C C C C C C C C C C	Denver, AFĆ. Carolina, NFC Kansas City, AFC Philadelphia, NFC N.Y. Jets, AFC. Carolina, NFC W.Y. Giants, NFC Bal. Ravens, AFC Minnesota, NFC Lacksonville, AFC Atlanta, NFC S.D. Chargers, AFC Atlanta, NFC Denver, AFC Atlanta, NFC Denver, AFC Atlanta, NFC Denver, AFC Atlanta, NFC Denver, AFC Atlanta, NFC Denver, AFC Atlanta, NFC	2,632 2,408 2,627 2,324 2,756 2,498 2,518 2,376 2,634 2,391	1973 1972 1971	Pittsburgh, ÁFC	2 2 2
C K K K C C C C C C C C C C C C C C C C	Carolina, NFC  (Ansas Cily, AFC  hiladelphia, NFC  N.Y. Jets, AFC  Carolina, NFC  N.Y. Giants, NFC  Bal. Ravens, AFC  Minnesota, NFC  Lacksonville, AFC  Atlanta, NFC  S.D. Chargers, AFC  Atlanta, NFC  Denver, AFC  Lallanta, NFC  Denver, AFC  Lallanta, NFC	2,408 2,627 2,324 2,756 2,498 2,518 2,376 2,634 2,391	1972 1971	Buffalo, AFC L.A. Rams, NFC Miami, AFC Chi. Bears, NFC Miami, AFC	3 2 2
10 K P P P P P P P P P P P P P P P P P P	Kansas City, AFC Philadelphia, NFC N.Y. Jets, AFC Parolina, NFC N.Y. Giants, NFC N.Y. Giants, NFC North Minnesota, NFC Natacksonville, AFC Natlanta, NFC Natlanta, NFC Natlanta, NFC Necessity Neces	2,627 2,324 2,756 2,498 2,518 2,376 2,634 2,391	1972 1971	L.A. Rams, NFC	2 2 2
P P N N C C C C C C C C C C C C C C C C	Philadelphia, NFC N.Y. Jets, AFC Carolina, NFC N.Y. Giants, NFC Sal. Ravens, AFC Minnesota, NFC Atlanta, NFC Atlanta, NFC S.D. Chargers, AFC Atlanta, NFC Denver, AFC Atlanta, NFC Denver, AFC Atlanta, NFC Atlanta, NFC Atlanta, NFC Atlanta, NFC Atlanta, NFC Atlanta, NFC	2,324 2,756 2,498 2,518 2,376 2,634 2,391	1971	Miami, AFC Chi. Bears, NFC Miami, AFC	2 2
09 NC CO CO CO CO CO CO CO CO CO CO CO CO CO	N.Y. Jets, AFC  arolina, NFC  N.Y. Giants, NFC  Bal. Ravens, AFC  Minnesota, NFC  Lacksonville, AFC  Atlanta, NFC  S.D. Chargers, AFC  Atlanta, NFC  Denver, AFC  Atlanta, NFC	2,756 2,498 2,518 2,376 2,634 2,391	1971	Chi. Bears, NFCMiami, AFC	2
08 N N N N N N N N N N N N N N N N N N N	Carolina, NFC N.Y. Giants, NFC Bal. Ravens, AFC Winnesota, NFC lacksonville, AFC Atlanta, NFC S.D. Chargers, AFC Atlanta, NFC Denver, AFC Atlanta, NFC	2,498 2,518 2,376 2,634 2,391		Miami, AFC	
08 N B B B B B B B B B B B B B B B B B B	N.Y. Giants, NFC	2,518 2,376 2,634 2,391			
07 M M M M M M M M M M M M M M M M M M M	Bal. Ravens, AFC  Illinnesota, NFC  Atlanta, NFC  S.D. Chargers, AFC  Atlanta, NFC  Oenver, AFC  Atlanta, NFC	2,376 2,634 2,391	1970		
07 M J J O O O O O O O O O O O O O O O O O	vlinnesota, NFC	2,634 2,391	1970	Detroit, NFC	
J J G G G G G G G G G G G G G G G G G G	Jacksonville, AFC Atlanta, NFC Schargers, AFC Atlanta, NFC Denver, AFC Atlanta, NFC	2,391		Dal. Cowboys, NFC	
06 A S S S S S S S S S S S S S S S S S S	Atlanta, NFC S.D. Chargers, AFC Atlanta, NFC Jenver, AFC Atlanta, NFC			Miami, AFC	
S S S S S S S S S S S S S S S S S S S	S.D. Chargers, AFC Atlanta, NFC Denver, AFC Atlanta, NFC	7 939	1969	Dal. Cowboys, NFL	
05 A C C C C C C C C C C C C C C C C C C	Atlanta, NFC Denver, AFC Atlanta, NFC		1010	Kansas City, AFL	
04 A P P P P P P P P P P P P P P P P P P	Denver, AFCAtlanta, NFC		1968	Chi. Bears, NFL	
04	Atlanta, NFC		40/7	Kansas City, AFL	
P03 B G02 M N01 P S00 C N N09 S S S S S S S S S S S S S S S S S S S			1967	Cle. Browns, NFL	
03 B G G G G G G G G G G G G G G G G G G			10//	Hou. Oilers, AFL	
G02 M M01 PP G00 CC M99 SJ J98 S G097 PC G096 CC W95 K G097 PP G097 PP			1966	Kansas City, AFL	
02 M M 001 P 99 S 99 S D 97 P D 96 D V 95 K	Bal. Ravens, AFC		10/5	Cle. Browns, NFL	
MO1 PR S S S S S S S S S S S S S S S S S S	Green Bay, NFC		1965	Cle. Browns, NFL	
01 PS S S S S S S S S S S S S S S S S S S	Minnesota, NFC		10/4	S.D. Chargers, AFL	
99 S 99 S 98 S 97 P 00 C 95 K 00 C 95 K 00 C	Miami, AFC		1964	Green Bay, NFL	
00 C M 99 S J 98 S D 97 P C C W 95 K D U V 95 K	Pittsburgh, AFC		1963	Buffalo, AFL	
M 999 S J 998 S D 997 P D 096 D W 995 K D 994 P	San Francisco, NFC Dak. Raiders, AFC		1903	Cle. Browns, NFL	
99 S 98 S 60 C 97 P 60 C 99 C 99 K 90 C 91 P 61 C			1962	S.D. Chargers, AFL	
98 S C 97 P C 96 C V 95 K C 95 C	Minnesota, NFCSan Francisco, NFC		1902	Buffalo, AFL	
98 S C 97 P C 96 C 96 C V 95 K C C 94 P	Jacksonville, AFC		1961	Green Bay, NFL Green Bay, NFL	
97 P 96 C 96 C 95 K 95 C	San Francisco, NFC		1701	Dal. Texans, AFL	
97 P C 96 D V 95 K C 94 P	Denver, AFC		1960	St.L. Cardinals, NFL	
96 D V 95 K D 94 P	Pittsburgh, AFC		1700	Oak. Raiders, AFL	
96 D V 95 K D 94 P	Detroit, NFC		1959	Cle. Browns	
95 K 95 C 94 P	Denver, AFC		1958	Cle. Browns	
95 K D 94 P	Vashington, NFC		1957	L.A. Rams	
94 P	Kansas City, AFC		1956	Chi. Bears	
94 P	Dal. Cowboys, NFC		1955	Chi. Bears	
D	Pittsburgh, AFC		1954	San Francisco	
	Detroit, NFC		1953	San Francisco	
93 N	V.Y. Giants, NFC		1952	San Francisco	
	Seattle, AFC		1951	Chi. Bears	
	Buffalo, AFC		1950	N.Y. Giants	
Р	Philadelphia, NFC	2,388	1949	Philadelphia	2
	Buffalo, AFC		1948	Chi. Cardinals	2
N	Minnesota, NFC	2.201	1947	L.A. Rams	
90 P	Philadelphia, NFC	2,556	1946	Green Bay	
S	S.D. Chargers, AFC	2,257	1945	Cle. Rams	
	Cincinnati, AFC		1944	Philadelphia	
	Chi. Bears, NFC		1943	Phil-Pitt.	
88 C	Cincinnati, AFC	2,710	1942	Chi. Bears	
	San Francisco, NFC		1941	Chi. Bears	
	San Francisco, NFC		1940	Chi. Bears	
	.A. Raiders, AFC		1939	Chi. Bears	
	Chi. Bears, NFC		1938	Detroit	
	Cincinnati, AFC		1937	Detroit	
	Chi. Bears, NFC		1936	Detroit	
	ndianapolis, AFC		1935	Chi. Bears	2
			1934	Chi. Bears	2
	Chi. Bears, NFC		1933	Boston	
	N.Y. Jets, AFC		1932	Chi. Bears	1
	N.Y. Jets, AFC Chi. Bears, NFC				
	N.Y. Jets, AFC				
	N.Y. Jets, AFC Chi. Bears, NFC	1,313	1		





AIV.	DS PASSING		Year	Team	Ya
	on net yards since 1952			San Francisco, NFC	
ear	Team	Yards	1985	S.D. Chargers, AFC	
)22	Kansas City, AFC			Dal. Cowboys, NFC	
201	Tampa Bay, NFC		1984	Miami, AFC	
)21	Tampa Bay, NFC		1000	St.L. Cardinals, NFC	
220	L.A. Chargers, AFC		1983	S.D. Chargers, AFC	
020	Kansas City, AFC		1000	Green Bay, NFC	
110	Tampa Bay, NFC		1982	S.D. Chargers, AFC	
)19	Tampa Bay, NFC		1001	San Francisco, NFC	
018	Kansas City, AFC		1981	S.D. Chargers, AFC	
J10	Tampa Bay, NFC		1000	Minnesota, NFC	
017	Pittsburgh, AFC L.A. Chargers, AFC		1980	S.D. Chargers, AFC Minnesota, NFC	
J 1 7	Tampa Bay, NFC		1979	S.D. Chargers, AFC	
016	New Orleans, NFC		17/7	San Francisco, NFC	
310	New England, AFC		1978	S.D. Chargers, AFC	
015	New Orleans, NFC		1770	Minnesota, NFC	
313	Pittsburgh, AFC		1977	Buffalo, AFC	
014	Indianapolis, AFC		17//	St.L. Cardinals, NFC	
717	New Orleans, NFC		1976	Bal. Colts, AFC	
013	Denver, AFC		1770	Minnesota, NFC	
	New Orleans, NFC		1975	Cincinnati, AFC	
012	New Orleans, NFC		17/3	Washington, NFC	
J12	New England, AFC		1974	Washington, NFC	
011	New Orleans, NFC		17/4	Cincinnati, AFC	
J 1 1	New England, AFC		1973	Philadelphia, NFC	
010	Indianapolis, AFC		1773	Denver, AFC	
310	New Orleans, NFC		1972	N.Y. Jets, AFC	
009	Hou. Texans, AFC		17/2	San Francisco. NFC	
307	New Orleans, NFC		1971	S.D. Chargers, AFC	
800	New Orleans, NFC		1771	Dal. Cowboys, NFC	
,00	Denver, AFC		1970	San Francisco, NFC	
007	New England, AFC		1770	Oak. Raiders, AFC	
507	Green Bay, NFC		1969	Oak. Raiders, AFL	
006	New Orleans, NFC		1707	San Francisco, NFL	
	Indianapolis, AFC		1968	S.D. Chargers, AFL	
005	Arizona, NFC		1700	Dal. Cowboys, NFL	
	New England, AFC		1967	N.Y. Jets, AFL	
004	Indianapolis, AFC			Washington, NFL	
	Minnesota, NFC		1966	N.Y. Jets, AFL	
003	Indianapolis, AFC	4,179		Dal. Cowboys, NFL	
	St.L. Rams, NFC	3,961	1965	San Francisco, NFL	
002	Oak. Raiders, AFC			S.D. Chargers, AFL	
	St.L. Rams, NFC		1964	Hou. Oilers, AFL	
001	St.L. Rams, NFC			Chi. Bears, NFL	
	Indianapolis, AFC	3,989	1963	Bal. Colts, NFL	
000	St.L. Rams, NFC	5,232		Hou. Oilers, AFL	
	Indianapolis, AFC	4,282	1962	Denver, AFL	3,
999	St.L. Rams, NFC	4,353		Philadelphia, NFL	3
	Indianapolis, AFC	4,066	1961	Hou. Oilers, AFL	4
998	Minnesota, NFC			Philadelphia, NFL	
	N.Y. Jets, AFC		1960	Hou. Oilers, AFL	
997	Seattle, AFC			Bal. Colts, NFL	
	Green Bay, NFC		1959	Bal. Colts	2
996	Jacksonville, AFC		1958	Pittsburgh	
	Philadelphia, NFC		1957	Bal. Colts	
995	San Francisco, NFC		1956	L.A. Rams	
	Miami, AFC		1955	Philadelphia	
994	New England, AFC		1954	Chi. Bears	
	Minnesota, NFC		1953	Philadelphia	
993	Miami, AFC		1952	Cle. Browns	
	San Francisco, NFC		1951	L.A. Rams	
992	Hou. Oilers, AFC		1950	L.A. Rams	······································
0.5	San Francisco, NFC		1949	Chi. Bears	
991	Hou. Oilers, AFC		1948	Washington	
	San Francisco, NFC		1947	Washington	
990	Hou. Oilers, AFC		1946	L.A. Rams	
200	San Francisco, NFC		1945	Chi. Bears	
989	Washington, NFC		1944	Washington	
200	Miami, AFC		1943	Chi. Bears	
988	Miami, AFC		1942	Green Bay	
	Washington, NFC		1941	Chi. Bears	
	Mami ALC	2 076	1940	Machinaton	1
987	Miami, ÅFC San Francisco, NFC		1939	Washington Chi. Bears	







		YEA	RLY STATISTICAL LEADER	S
/ear Te	eam Yards	S ∣ Year	Team Po	oin
	reen Bay		N.Y. Giants. NFC	
	reen Bay		Pittsburgh, AFC	
	reen Bay		Denver, AFC	
	reen Bay		N.Y. Giants. NFC.	
	.Y. Giants		Chi. Bears, NFC	
	hi. Bears		Buffalo, AFC	
1732 (1	Til. Deal3	1987	Indianapolis, AFC	
EWE	ST POINTS ALLOWED	1707	San Francisco, NFC	
	eam Points	1986	Chi. Bears, NFC	
	an Francisco, NFC27		Seattle, AFC	
	uffalo, AFC		Chi. Bears, NFC	
			N.Y. Jets. AFC	
	uffalo, AFC			
	ew Orleans, NFC335		San Francisco, NFC	
	A. Rams, NFC		Denver, AFC	
	al. Ravens, AFC303		Miami, AFC	
	ew England, AFC225		Detroit, NFC	
	hi. Bears, NFC298			
	hi. Bears, NFC283		Miami, AFC	
	al. Ravens, AFC287		Philadelphia, NFC	
2017 M	linnesota, NFC252		Miami, AFC	2
Ja	acksonville, AFC268	1980	Philadelphia, NFC	
	ew England, AFC250		Hou. Oilers, AFC	
	.Y. Giants, NFC284		Tampa Bay, NFC	
	eattle, NFC277		S.D. Chargers, AFC	
Ci	incinnati, AFC279	1978	Pittsburgh, AFC	1
.014 Se	eattle, NFC254	1	Dal. Cowboys, NFC	2
Ka	ansas City, AFC28°	1977	Atlanta, NFC	1:
.013 Se	eattle, NFC23		Denver, AFC	1
Ci	incinnati. AFC305	1976	Pittsburgh, AFC	
Ka	ansas City, AFC305		Minnesota, NFC	
	eattle, NFC245		L.A. Rams, NFC	
	enver, AFC289		Pittsburgh, AFC	
	ittsburgh, AFC22		L.A. Rams, NFC	
	an Francisco. NFC		Pittsburgh, AFC	
	ittsburgh. AFC		Miami, AFC	
	reen Bay, NFC240		Minnesota, NFC	
	.Y. Jets, AFC236		Miami, AFC	
	al. Cowboys, NFC250		Washington, NFC	
008 Pi	ittsburgh, AFC230	1971	Minnesota, NFC	
	hiladelphia, NFC		Bal. Colts, AFC	
	idianapolis, AFC		Minnesota, NFC	
	ampa Bay, NFC		Miami, AFC	
	al. Ravens, AFC20		Minnesota, NFL	
	hi. Bears, NFC255		Kansas City, AFL	
	hi. Bears, NFC202		Bal. Colts, NFL	
	dianapolis, AFC24		Kansas City, AFL	
	ittsburgh, AFC25		L.A. Rams, NFL	
	hiladelphia, NFC260		Hou. Oilers, AFL	
	ew England, AFC238		Green Bay, NFL	
Da	al. Cowboys, NFC260		Buffalo, AFL	2
002 Ta	ampa Bay, NFC196	1965	Green Bay, NFL	2
	liami, AFĆ30´		Buffalo, AFL	
	hi. Bears, NFC203		Bal. Colts, NFL	
	ittsburgh, AFC212		Buffalo, AFL	
	al. Ravens, AFC165		Chi. Bears, NFL	
	hiladelphia, NFC245		S.D. Chargers, AFL	
	acksonville, AFC217		Green Bay, NFL	
	ampa Bay, NFC235		Dal. Texans, AFL	
	liami, AFC265		S.D. Chargers, AFL	
	al. Cowboys, NFC275		N.Y. Giants, NFL	
			San Francisco, NFL	
	ansas City, AFC232 ampa Bay, NFC263		Dal. Texans, AFL	
	reen Bay, NFC210		N.Y. Giants	
	ittsburgh, AFC25		N.Y. Giants	
	ansas City, AFC		Cle. Browns	
	an Francisco, NFC258		Cle. Browns	
	le. Browns, AFC204		Cle. Browns	
	al. Cowboys, NFC248		Cle. Browns	
	.Y. Giants, NFC205		Cle. Browns	
	ou. Oilers, AFC238		Detroit	
992 No	ew Orleans, NFC202	1951	Cle. Browns	1!
Pi	ittsburgh, AFC225	1950	Philadelphia	14
	ew Orleans, NFC21		Philadelphia	
	enver, AFC235		Chi. Bears	
[](				





ear	Team	Points	Year	Team	Ya
46	Pittsburgh	117	1994	Dal. Cowboys, NFC	4
45	Washington			Pittsburgh, AFC	
44	N.Y. Giants		1993	Minnesota, NFC	
43	Washington		'''	Pittsburgh, AFC	
43 42	Chi. Bears		1992	Dal. Cowboys, NFC	
			1992		
41	N.Y. Giants		4004	Hou. Oilers, AFC	
40	Brooklyn		1991	Philadelphia, NFC	
39	N.Y. Giants	85		Denver, AFC	
38	N.Y. Giants		1990	Pittsburgh, AFC	4
37	Chi. Bears	100		N.Y. Giants, NFC	4
36	Chi. Bears	94	1989	Minnesota, NFC	4
35	Green Bay			Kansas City, AFC	
55	N.Y. Giants		1988	Minnesota, NFC	
2.4			1700		
34	Detroit		1007	Buffalo, AFC	
33	Brooklyn		1987	San Francisco, NFC	
32	Chi. Bears	44		Cle. Browns, AFC	
			1986	Chi. Bears, NFC	4,
ΞW	EST TOTAL YARDS ALLOW	/ED		L.A. Raiders, AFC	4
ar	Team	Yards	1985	Chi. Bears, NFC	
22	San Francisco, NFC			L.A. Raiders, AFC	
	N.Y. Jets, AFC		1984	Chi. Bears, NFC	
21			1704		
21	Buffalo, AFC		1000	Cle. Browns, AFC	
20	Carolina, NFC		1983	Cincinnati, AFC	
20	L.A. Rams, NFC			New Orleans, NFC	
	Pittsburgh, AFC		1982	Miami, AFC	
19	New England, AFC			Tampa Bay, NFC	
	San Francisco, NFC	4,509	1981	Philadelphia, NFC	4
18	Bal. Ravens, AFC			N.Y. Jets, AFC	4
	Chi. Bears, NFC		1980	Buffalo, AFC	
17	Minnesota, NFC		.,00	Philadelphia, NFC	
. /	Jacksonville, AFC		1979		
1 4			19/9	Tampa Bay, NFC	
16	Hou. Texans, AFC		1075	Pittsburgh, AFC	
	Arizona, NFC		1978	L.A. Rams, NFC	
15	Denver, AFC			Pittsburgh, AFC	
	Seattle, NFC	4,668	1977	Dal. Cowboys, NFC	
14	Seattle, NFC	4,274		New England, AFC	
	Denver, AFC		1976	Pittsburgh, AFC	
13	Seattle, NFC		.,,,	San Francisco, NFC	
	Cincinnati, AFC		1975	Minnesota, NFC	
12	Pittsburgh, AFC		1773	Oak. Raiders, AFC	
ıΖ			1074		
1.1	San Francisco, NFC		1974	Pittsburgh, AFC	
11	Pittsburgh, AFC			Washington, NFC	
	San Francisco, NFC		1973	L.A. Rams, NFC	
10	S.D. Chargers, AFC	4,345		Oak. Raiders, AFC	
	New Orleans, NFC		1972	Miami, AFC	
09	N.Y. Jets, AFC			Green Bay, NFC	
,	Green Bay, NFC		1971	Bal. Colts, AFC	
no			19/1		
80	Pittsburgh, AFC		1070	Minnesota, NFC	
	Philadelphia, NFC		1970	Minnesota, NFC	
07	Pittsburgh, AFC			N.Y. Jets, AFC	
	Tampa Bay, NFC	4,454	1969	Minnesota, NFL	2
06	Bal. Ravens, AFC			Kansas City, AFL	
	Chi. Bears, NFC		1968	L.A. Rams. NFL	
05	Tampa Bay, NFC		''	N.Y. Jets, AFL	
JJ			1047		
	Pittsburgh, AFC		1967	Oak. Raiders, AFL	
)4	Pittsburgh, AFC		1	Green Bay, NFL	
		4,281	1966	St.L. Cardinals, NFL	
03	Dal. Cowboys, NFC	4,056		Oak. Raiders, AFL	3,
	Buffalo, AFC		1965	S.D. Chargers, AFL	
)2	Tampa Bay, NFC			Detroit, NFL	
-	Miami, AFC		1964	Green Bay, NFL	
)1			1704		
<i>)</i> I	Pittsburgh, AFC		10/2	Buffalo, AFL	
	St.L. Rams, NFC		1963	Chi. Bears, NFL	
00	Tennessee, AFC			Boston, AFL	
	Washington, NFC	4,474	1962	Detroit, NFL	3,
99	Buffalo, AFC	4,045		Dal. Texans, AFL	3
	Tampa Bay, NFC		1961	S.D. Chargers, AFL	
98	S.D. Chargers, AFC		.,,,,	Bal. Colts, NFL	
, 0	Tampa Bay, NFC		1960	St.L. Cardinals, NFL	
77			1900		
97	San Francisco, NFC		1055	Buffalo, AFL	
	Denver, AFC		1959	N.Y. Giants	
96	Green Bay, NFC		1958	Chi. Bears	3,
	Pittsburgh, AFC		1957	Pittsburgh	
				~ u. y	
95	San Francisco, NFC	V 308	1956	N.Y. Giants	2





				RLY STATISTICAL LE	ADER
ear	Team	Yards	Year	Team	Ya
954 953	Cle. Browns		1998	S.D. Chargers, AFC	
953 952	PhiladelphiaCle. Browns		1997	Atlanta, NFC	
51	N.Y. Giants		1997	Pittsburgh, AFC San Francisco, NFC	
50	Cle. Browns		1996	Denver, AFC	
49	Philadelphia		1770	Green Bay, NFC	
148	Chi. Bears		1995	San Francisco, NFC	
47	Green Bay		1773	Pittsburgh, AFC	
146	Washington		1994	Minnesota, NFC	
945	Philadelphia		1777	S.D. Chargers, AFC	
144	Philadelphia		1993	Hou. Oilers, AFC	
943	Chi. Bears		1770	Minnesota, NFC	
942	Chi. Bears		1992	Dal. Cowboys, NFC	
41	N.Y. Giants			Buffalo, AFC	
40	N.Y. Giants			S.D. Chargers, AFC	
39	Washington		1991	Philadelphia, NFC	
38	N.Y. Giants			N.Y. Jets, AFC	
37	Washington		1990	Philadelphia, NFC	
36	Boston			S.D. Chargers, AFC	
35	Boston	1,996	1989	New Orleans, NFC	
34	Chi. Cardinals			Denver, AFC	
33	Brooklyn		1988	Chi. Bears, NFC	
	n 2022, Buffalo (319.1 yards/game) allowed fewer yards but	played one		Hou. Oilers, AFC	
	fewer game than San Francisco (300.6) and the N.Y.	lets (311.1).	1987	Chi. Bears, NFC	
				Cle. Browns, AFC	
	EST RUSHING YARDS ALLOWED		1986	N.Y. Giants, NFC	
ar	Team	Yards		Denver, AFC	
122	Tennessee, AFC	1,307	1985	Chi. Bears, NFC	1
	San Francisco, NFC			N.Y. Jets, AFC	
21	Bal. Ravens, AFC		1984	Chi. Bears, NFC	
	Tampa Bay, NFC			Pittsburgh, AFC	
20	Tampa Bay, NFC		1983	Washington, NFC	
	Indianapolis, AFC			Cincinnati, AFC	
19	Tampa Bay, NFC		1982	Pittsburgh, AFC	
	N.Y. Jets, AFC			Detroit, NFC	
18	Chi. Bears, NFC		1981	Detroit, NFC	
	Hou. Texans, AFC			Kansas City, AFC	
117	Philadelphia, NFC		1980	Detroit, NFC	
	Tennessee, AFC			Cincinnati, AFC	
116	Dal. Cowboys, NFC		1979	Denver, AFC	
	Tennessee, AFC			Tampa Bay, NFC	
15	Seattle, NFC		1978	Dal. Cowboys, NFC	
	N.Y. Jets, AFC			Pittsburgh, AFC	
114	Detroit, NFC		1977	Denver, AFC	
	Denver, AFC		407/	Dal. Cowboys, NFC	
13	Arizona, NFC		1976	Pittsburgh, AFC	
	N.Y. Jets, AFC			L.A. Rams, NFC	
12	Tampa Bay, NFC		1975	Minnesota, NFC	
	Pittsburgh, AFC			Hou. Oilers, AFC	
11	San Francisco, NFC		1974	L.A. Rams, NFC	
	Bal. Ravens, AFC		4.5	New England, AFC	
10	Pittsburgh, AFC		1973	L.A. Rams, NFC	
	Chi. Bears, NFC		4.5	Oak. Raiders, AFC	
09	Green Bay, NFC		1972	Dal. Cowboys, NFC	
0.5	Pittsburgh, AFC		4.5	Miami, AFC	
80	Minnesota, NFC		1971	Bal. Colts, AFC	
o-	Pittsburgh, AFC		1070	Dal. Cowboys, NFC	
07	Minnesota, NFC		1970	Detroit, NFC	
٠,	Bal. Ravens, AFC		46:-	N.Y. Jets, AFC	
06	Minnesota, NFC		1969	Dal. Cowboys, NFL	
OΓ	Bal. Ravens, AFC		10/0	Kansas City, AFL	
05	San Diego, AFC		1968	Dal. Cowboys, NFL	
0.4	Carolina, NFC		10/7	N.Y. Jets, AFL	1,
04	Pittsburgh, AFC		1967	Dal. Cowboys, NFL	
02	Washington, NFC		10//	Oak. Raiders, AFL	
03	Tennessee, AFC		1966	Buffalo, AFL	
00	Dal. Cowboys, NFC		1015	Dal. Cowboys, NFL	
02	Pittsburgh, AFC		1965	S.D. Chargers, AFL	
	Tampa Bay, NFC		46	L.A. Rams, NFL	
01	Pittsburgh, AFC		1964	Buffalo, AFL	
	Chi. Bears, NFC			L.A. Rams, NFL	
00	Bal. Ravens, AFC		1963	Boston, AFL	
	N.Y. Giants, NFC			Chi. Bears, NFL	
	CH Dama NEC	1 100	10/2	Detroit, NFL	1
999	St.L. Rams, NFC Bal. Ravens, AFC		1962	Dal. Texans, AFL	





### YEARLY STATISTICAL LEADERS Year Team Yarus Boston, AFL 1,041 Pittsburgh, NFL 1,243 St.L. Cardinals, NFL 1,212 Dal. Texans, AFL 1,338 N.Y. Giants 1,261 St. Collection 1,201 1961 1946 1945 Philadelphia ......817 Philadelphia ......558 1960 1944 1943 1959 Chi. Bears .......519 10/12 1958 1941 1957 1940 1956 1939 Chi. Bears ......812 1955 1938 Chi. Bears ......933 1954 1937 1953 1936 Detroit 1,145 N.Y. Giants 913 Detroit 1,367 1952 1935 1951 1934 1950 1933 19/19 1948 1947 FEWEST PASSING YARDS ALLOWED Based on net yards since 1952 Yards Year Team Yards Year Team Yards Year Team Yards 2022 Philadelphia, NFC 3,057 N.Y. Jets, AFC 3,220 2021 Buffalo, AFC 2,771 Chi. Bears, NFC 3,257 2020 L.A. Rams, NFC 3,051 Pittsburgh, AFC 3,110 2019 San Francisco, NFC 2,707 May Fooland, AFC 2,886 Year Team Year Team Yards 1996 Green Bay, NFC 2,740 Pittsburgh, AFC 2,947 1995 N.Y. Jets, AFC 2,740 Philadelphia, NFC 2,816 1994 Dal. Cowboys, NFC 2,752 Hou. Oilers, AFC 2,795 1993 New Orleans, NFC 2,606 Circulati AFC 2,709 Year Team Yards 1970 Minnesota, NFC 1,438 1970 Minnesota, NFC 2,010 1969 Minnesota, NFL 1,631 Kansas City, AFL 2,072 1968 Hou. Oilers, AFL 1,671 Green Bay, NFL 1,796 1967 Green Bay, NFL 1,377 Puffolo AFL 1,925 2020 L.A. Rams, NFC 3,051 Pittsburgh, AFC 3,110 2019 San Francisco, NFC 2,707 New England, AFC 2,886 2018 Buffalo, AFC 2,886 Minnesota, NFC 3,140 2017 Jacksonville, AFC 2,718 Minnesota, NFC 3,140 2016 Denver, AFC 2,972 Minnesota, NFC 3,327 2015 Denver, AFC 3,193 Seattle, NFC 3,327 2015 Denver, AFC 3,193 Seattle, NFC 3,252 2013 Seattle, NFC 2,970 Kansas City, AFC 2,970 Kansas City, AFC 3,252 2013 Seattle, NFC 2,970 San Francisco, NFC 3,203 2012 Pittsburgh, AFC 2,063 San Francisco, NFC 3,203 2011 Pittsburgh, AFC 2,751 St.L. Rams, NFC 3,301 2010 S.D. Chargers, AFC 2,845 New Orleans, NFC 3,103 2009 N.Y. Jets, AFC 2,459 Carolina, NFC 3,056 2008 Pittsburgh, AFC 2,911 Philadelphia, NFC 2,711 Philadelphia, NFC 2,718 1007 Tampa Bay, NFC 2,728 Indianapolis, AFC 2,746 2006 Oak. Raiders, AFC 2,413 New Orleans, NFC 2,680 N.Y. Jets, AFC 2,755 2004 Tampa Bay, NFC 2,755 2004 Tampa Bay, NFC 2,579 Miami, AFC 2,592 2003 Dal. Cowboys, NFC 2,631 Buffalo, AFC 2,791 2001 Miami, AFC 2,829 Philadelphia, NFC 2,829 Philadelphia, NFC 2,831 1998 Philadelphia, NFC 2,871 1999 Buffalo, AFC 2,671 2000 Tampa Bay, NFC 2,621 1999 Buffalo, AFC 2,675 Tampa Bay, NFC 2,631 Buffalo, AFC 2,720 Oak. Raiders, AFC 2,423 Washington, NFC 2,631 1999 Philadelphia, NFC 2,631 1999 Philadelphia, NFC 2,834 1999 Philadelphia, NFC 2,837 1998 Philadelphia, NFC 2,831 1999 Philadelphia, NFC 2,873 1998 Philadelphia, NFC 2,873 1998 Philadelphia, NFC 2,873 1998 Philadelphia, NFC 2,873 1998 Philadelphia, NFC 2,873 1998 Philadelphia, NFC 2,873 1998 Philadelphia, NFC 2,876 1997 Dal. Cowboys, NFC 2,820 Indianapolis, AFC 2,830 1993 New Orleans, NFC 2,606 Cincinnati, AFC 2,798 1992 New Orleans, NFC 2,470 Kansas City, AFC 2,537 1991 Philadelphia, NFC 2,755 1990 Pittsburgh, AFC 2,500 Dal. Cowboys, NFC 2,639 1989 Minnesota, NFC 2,501 Kansas City, AFC 2,527 1988 Kansas City, AFC 2,434 Minnesota, NFC 2,489 1987 San Francisco, NFC 2,484 L.A. Raiders, AFC 2,727 1986 St.L. Cardinals, NFC 2,637 New England, AFC 2,978 1967 Green Bay, NFL 1,377 Buffalo, AFL 1,825 1966 Green Bay, NFL 1,959 Oak, Raiders, AFL 2,118 1965 Green Bay, NFL 1,981 S.D. Chargers, AFL 2,168 1964 Green Bay, NFL 1,647 S.D. Chargers, AFL 2,518 1963 Chi, Bears, NFL 1,734 Oak, Raiders, AFL 2,589 1962 Green Bay, NFL 1,746 Oak, Raiders, AFL 2,306 1961 Bal, Colts, NFL 1,913 1986 St.L. Cardinals, NFC 2,637 New England, AFC 2,978 1985 Washington, NFC 2,746 Pittsburgh, AFC 2,783 1984 New Orleans, NFC 2,656 1983 New Orleans, NFC 2,691 1983 New Orleans, NFC 2,691 Cincinnati, AFC 2,828 1982 Miami, AFC 1,027 Tampa Raw NFC 1 384 1958 Chi. Bears 1,769 1957 Cle. Browns 1,300 1956 Cle. Browns 1,103 1956 Cle. Browns 1,103 1955 Pittsburgh 1,295 1954 Cle. Browns 1,608 1953 Washington 1,751 1952 Washington 1,580 1951 Pittsburgh 1,687 1950 Cle. Browns 1,581 1949 Philadelphia 1,607 1948 Green Bay 1,626 1947 Green Bay 1,790 1946 Pittsburgh 939 1945 Washington 1,121 1944 Chi. Bears 1,052 1943 Chi. Bears 980 1981 Prilladelphia, NFC 2,096 Buffalo, AFC 2,870 1980 Washington, NFC 2,171 Buffalo, AFC 2,282 1979 Tampa Bay, NFC 2,076 Buffalo, AFC 2,530 1978 Buffalo, AFC 1,960 LA. Rams, NFC 2,048 1977 Allanta, NFC 1,384 1943 Chi. Bears ... .980 1942 Washington ... .1,093 1942 Washington 1,993 1941 Pittsburgh 1,168 1940 Philadelphia 1,012 1939 Washington 1,116 1938 Chi. Bears 897 CINCINDAIL, AFC 1,229 1974 Pittsburgh, AFC 1,466 Atlanta, NFC 1,572 1973 Miami, AFC 1,290 Atlanta, NFC 1,430 1972 Minnesota, NFC 1,699 Cle. Browns, AFC 1,736 1937 Detroit 804 1936 Philadelphia 853 1935 Chi. Cardinals .793 1934 Philadelphia .545 1933 Portsmouth .558



Compiled by Elias Sports Bureau Super Bowl I. 1/15/67 Super Bowl II, 1/14/68 Super Bowl III. 1/12/69 Super Bowl IV, 1/11/70 Super Bowl V, 1/17/71 Super Bowl VI, 1/16/72 Super Bowl VII, 1/14/73 Super Bowl VIII, 1/13/74 Super Bowl IX, 1/12/75 Super Bowl X, 1/18/76 Super Bowl XI, 1/9/77 Super Bowl XII, 1/15/78 Super Bowl XIII, 1/21/79 Super Bowl XIV, 1/20/80 Super Bowl XV, 1/25/81 Super Bowl XVI, 1/24/82 Super Bowl XVII, 1/30/83 Super Bowl XVIII, 1/22/84 Super Bowl XIX, 1/20/85 Super Bowl XX, 1/26/86 Super Bowl XXI, 1/25/87 Super Bowl XXII, 1/31/88 Super Bowl XXIII, 1/22/89 Super Bowl XXIV, 1/28/90 Super Bowl XXV, 1/27/91 Super Bowl XXVI, 1/26/92 Super Bowl XXVII, 1/31/93 Super Bowl XXVIII, 1/30/94 Super Bowl XXIX, 1/29/95

Super Bowl XXX, 1/28/96 Super Bowl XXXI, 1/26/97 Super Bowl XXXII. 1/25/98 Super Bowl XXXIII, 1/31/99 Super Bowl XXXIV, 1/30/00 Super Bowl XXXV, 1/28/01 Super Bowl XXXVI, 2/3/02 Super Bowl XXXVII, 1/26/03 Super Bowl XXXVIII, 2/1/04 Super Bowl XXXIX, 2/6/05 Super Bowl XL, 2/5/06 Super Bowl XLI, 2/4/07 Super Bowl XLII, 2/3/08 Super Bowl XLIII, 2/1/09 Super Bowl XLIV, 2/7/10 Super Bowl XLV, 2/6/11 Super Bowl XLVI, 2/5/12 Super Bowl XLVII, 2/3/13 Super Bowl XLVIII, 2/2/14 Super Bowl XLIX, 2/1/15 Super Bowl 50, 2/7/16 Super Bowl LI, 2/5/17 Super Bowl LII, 2/4/18 Super Bowl LIII, 2/3/19 Super Bowl LIV, 2/2/20 Super Bowl LV, 2/7/21 Super Bowl LVI, 2/13/22 Super Bowl LVII, 2/12/23

### INDIVIDUAL RECORDS

### **SERVICE**

### Most Games

- 10 Tom Brady, New England, XXXVI, XXXVIII-XXXIX, XLII, XLVI, XLIX, LI-LIII; Tampa Bay, LV 6 Mike Lodish, Buffalo, XXV-XXVIII; Denver, XXXII-XXXIII
  - Stephen Gostkowski, New England, XLII, XLVI, XLIX, LI-LIII
- Marv Fleming, Green Bay, I-II; Miami, VI-VIII Larry Cole, Dal. Cowboys, V-VI, X, XII-XIII Cliff Harris, Dal. Cowboys, V-VI, X, XII-XIII Charles Haley, San Francisco, XXIII-XXIV; Dal. Cowboys, XXVII-XXVIII, XXX D.D. Lewis, Dal. Cowboys, V-VI, X, XII-XIII
  Preston Pearson, Bal. Colts, III; Pittsburgh, IX;
  Dal. Cowboys, X, XII-XIII

Charlie Waters, Dal. Cowboys, V-VI, X, XII-XIII
Rayfield Wright, Dal. Cowboys, V-VI, X, XII-XIII
Cornelius Bennett, Buffalo, XXV-XXVIII; Atlanta, XXXIII John Elway, Denver, XXI-XXII, XXIV, XXXII-XXXIII Glenn Parker, Buffalo, XXV-XXVIII; N.Y. Giants, XXXV Bill Romanowski, San Francisco, XXIII-XXIV; Denver,

XXXII-XXXIII; Oak. Raiders, XXXVII Adam Vinatieri, New England, XXXI, XXXVI, XXXVIII, XXXIX; Indianapolis, XLI

Tedy Bruschi, New England, XXXI, XXXVI, XXXVIII-XXXIX, XLII

Matt Light, New England, XXXVI, XXXVIII-XXXIX, XLĬI, XLVI

Patrick Chung, New England, XLVI, XLIX, LI-LIII Devin McCourty, New England, XLVI, XLIX, LI-LIII Matthew Slater, New England, XLVI, XLIX, LI-LIII Rob Gronkowski, New England, XLVI, XLIX, LII-LIII; Tampa Bay, LV

### Most Games, Winning Team

- Tom Brady, New England, XXXVI, XXXVIII-XXXIX, XLIX, LI, LIII; Tampa Bay, LV
- 5 Charles Haley, San Francisco, XXIII-XXIV; Dal. Cowboys, XXVII-XXVIII, XXX
- 4 By many players

### Most Games, Coach

- 9 Bill Belichick, New England, XXXVI, XXXVIII-XXXIX, XLII, XLVI, XLIX, ĽI-LIII
- Don Shula, Bal. Colts, III; Miami, VI-VIII, XVII, XIX Tom Landry, Dal. Cowboys, V-VI, X, XII-XIII

- Most Games, Winning Team, Coach
  6 Bill Belichick, New England, XXXVI, XXXVIII-XXXIX, XLIX, LI, LIII
  - 4 Chuck Noll, Pittsburgh, IX-X, XIII-XIV
  - Bill Walsh, San Francisco, XVI, XIX, XXIII Joe Gibbs, Washington, XVII, XXII, XXVI

### Most Games, Losing Team, Coach

- 4 Bud Grant, Minnesota, IV, VIII-IX, XI Don Shula, Bal. Colts, III; Miami, VI, XVII, XIX Marv Levy, Buffalo, XXV-XXVIII
- Dan Reeves, Denver, XXI-XXII, XXIV; Atlanta, XXXIII
  Tom Landry, Dal. Cowboys, V, X, XIII
  Bill Belichick, New England, XLII, XLVI, LII

### **SCORING**

### **POINTS**

### Most Points, Career

- 48 Jerry Rice, San Francisco-Oak. Raiders, 4 games (8-td)
- Adam Vinatieri, New England-Indianapolis, 5 games (7-fg, 13-xp)
  33 Stephen Gostkowski, New England, 6 games
- (7-fg, 12-xp)

### Most Points, Game

- 20 James White, New England vs. Atlanta, LI (3-td, 2-pt) (OT)
- Jalen Hurts, Philadelphia vs. Kansas City, LVII (3-td, 2-pt) 18 Roger Craig, San Francisco vs. Miami, XIX (3-td) Jerry Rice, San Francisco vs. Denver, XXIV (3-td); vs. S.D. Chargers, XXIX (3-td)
  - Ricky Watters, San Francisco vs. S.D. Chargers, XXIX (3-td)
- Terrell Davis, Denver vs. Green Bay, XXXII (3-td)
  15 Don Chandler, Green Bay vs. Oak. Raiders, II (3-pat, 4-fq)

### **TOUCHDOWNS**

### Most Touchdowns, Career

- Jerry Rice, San Francisco-Oak. Raiders, 4 games (8-p)
- Emmitt Smith, Dal. Cowboys, 3 games (5-r) Rob Gronkowski, New England-Tampa Bay, 5 games (5-p)
- Franco Harris, Pittsburgh, 4 games (4-r) Roger Craig, San Francisco, 3 games (2-r, 2-p) Thurman Thomas, Buffalo, 4 games (4-r) John Elway, Denver, 5 games (4-r) James White, New England, 3 games (3-r, 1-p)

### Most Touchdowns, Game

- 3 Roger Craig, San Francisco vs. Miami, XIX (1-r, 2-p) Jerry Rice, San Francisco. vs. Denver, XXIV (3-p); vs. S.D. Chargers, XXIX (3-p)
  - Ricky Watters, San Francisco vs. S.D. Chargers, XXIX (1-72-p)
  - Terrell Davis, Denver vs. Green Bay, XXXII (3-r) James White, New England vs. Atlanta, LI (OT) (2-r, 1-p)
- Jalen Hurts, Philadelphia vs. Kansas City, LVII (3-r)
- Max McGee, Green Bay vs. Kansas City, I (2-p)
  Elijah Pitts, Green Bay vs. Kansas City, I (2-p)
  Bill Miller, Oak. Raiders vs. Green Bay, II (2-p)
  Larry Csonka, Miami vs. Minnesota, VIII (2-r)
  Pete Banaszak, Oak. Raiders vs. Minnesota, XI (2-r)
  Larry Csonka, Miami vs. Minnesota, VIII (2-r)
  Pete Banaszak, Oak. Raiders vs. Minnesota, XI (2-r)
  Larry Csonka, Miami vs. Minnesota, XI (2-r)
  Larry Csonka, Miami vs. Minnesota, XI (2-r) John Stallworth, Pittsburgh vs. Dal. Cowboys, XIII (2-p) Franco Harris, Pittsburgh vs. L.A. Rams, XIV (2-r) Cliff Branch, Oak. Raiders vs. Philadelphia, XV (2-p) Dan Ross, Cincinnati vs. San Francisco, XVI (2-p) Marcus Allen, L.A. Raiders vs. Washington, XVIII (2-r) Jim McMahon, Chi. Bears vs. New England, XX (2-r) Ricky Sanders, Washington vs. Denver, XXII (2-p) Timmy Smith, Washington vs. Denver, XXII (2-r)
  Tom Rathman, San Francisco vs. Denver, XXIV (2-r) Gerald Riggs, Washington vs. Buffalo, XXVI (2-r) Michael Irvin, Dal. Cowboys vs. Buffalo, XXVII (2-p) Emmitt Smith, Dal. Cowboys vs. Buffalo, XXVIII (2-r)



### Emmitt Smith, Dal. Cowboys vs. Pittsburgh, XXX (2-r) Antonio Freeman, Green Bay vs. Denver, XXXII (2-p) Howard Griffith, Denver vs. Atlanta, XXXIII (2-r) Eddie George, Tennessee vs. St.L. Rams, XXXÍV (2-r) Keenan McCardell, Tampa Bay vs. Oak. Raiders, XXXVII (2-r) Dwight Smith, Tampa Bay vs. Oak. Raiders, XXXVII (2-ret) Larry Fitzgerald, Arizona vs. Pittsburgh, XLIII (2-p)

Greg Jennings, Green Bay vs. Pittsburgh, XLV (2-p) Jacoby Jones, Bal. Ravens vs. San Francisco, XLVII (1-r, 1-ret) Rob Gronkowski, New England vs. Philadelphia,

LII (2-p)
Damien Williams, Kansas City vs. San Francisco, LIV (1-r, 1-p)

Rob Gronkowski, Tampa Bay vs. Kansas City, LV (2-p) Tee Higgins, Cincinnati vs. L.A. Rams, LVI (2-p) Cooper Kupp, L.A. Rams vs. Cincinnati, LVI (2-p)

### **POINTS AFTER TOUCHDOWN**

### Most (One-Point) Points After Touchdown, Career

- 13 Adam Vinatieri, New England-Indianapolis, 5 games (13 att)
- Stephen Gostkowski, New England, 6 games (14 att)
- Mike Cofer, San Francisco, 2 games (10 att)

### Harrison Butker, Kansas City, 3 games (9 att) Most (One-Point) Points After Touchdown, Game

- 7 Mike Cofer, San Francisco vs. Denver, XXIV (8 att) Lin Elliott, Dal. Cowboys vs. Buffalo, XXVII (7 att)

  Doug Brien, San Francisco vs. S.D. Chargers, XXIX (7 att)
- Ali Hají-Sheikh, Washington vs. Denver, XXII (6 att) Martín Gramatica, Tampa Bay vs. Oak. Raiders, XXXVII (6 att)
- Don Chandler, Green Bay vs. Kansas City, I (5 att) Roy Gerela, Pittsburgh vs. Dal. Cowboys, XIII (5 att) Chris Bahr, L.A. Raiders vs. Washington, XVIII (5 att) Ray Wersching, San Francisco vs. Miami, XIX (5 att) Kevin Butler, Chi. Bears vs. New England, XX (5 att) Steven Hauschka, Seattle vs. Denver, XLVIII (5 att) Harrison Butker, Kansas City vs. Philadelphia, LVII (5 att)

Most Two-Point Conversions, Game

Mark Seay, S.D. Chargers vs. San Francisco, XXIX Alfred Pupunu, S.D. Chargers vs. San Francisco, XXIX Mark Chmura, Green Bay vs. New England, XXXI Kevin Faulk, New England vs. Carolina, XXXVIII Lance Moore, New Orleans vs. Indianapolis, XLIV Antwaan Randle El, Pittsburgh vs. Green Bay, XLV Wes Welker, Denver vs. Seattle, XLVIII Bennie Fowler, Denver vs. Carolina, 50 Danny Amendola, New England vs. Atlanta, LI (OT) James White, New England vs. Atlanta, LI (OT) Jalen Hurts, Philadelphia vs. Kansas City, LVII

### **FIELD GOALS**

### Field Goals Attempted, Career

- 10 Adam Vinatieri, New England-Indianapolis, 5 games
- Stephen Gostkowski, New England, 6 games
  Jim Turner, N.Y. Jets-Denver, 2 games
  Roy Gerela, Pittsburgh, 3 games Rich Karlis, Denver, 2 games Jeff Wilkins, St.L. Rams, 2 games Harrison Butker, Kansas City, 3 games

### Most Field Goals Attempted, Game

5 Jim Turner, N.Y. Jets vs. Bal. Colts, III Efren Herrera, Dal. Cowboys vs. Denver, XII

Don Chandler, Green Bay vs. Oak. Raiders, II Roy Gerela, Pittsburgh vs. Dal. Cowboys, X Ray Wersching, San Francisco vs. Cincinnati, XVI Rich Karlis, Denver vs. N.Y. Giants, XXI Mike Cofer, San Francisco vs. Cincinnati, XXIII Jason Elam, Denver vs. Atlanta, XXXIII Jeff Wilkins, St.L. Rams vs. Tennessee, XXXIV Adam Vinatieri, Indianapolis vs. Chi. Bears, XLI

### Most Field Goals, Career

- 7 Adam Vinatieri, New England-Indianapolis, 5 games (10 att) Stephen Gostkowski, New England, 6 games (9 att)
- Ray Wersching, San Francisco, 2 games (5 att) Harrison Butker, Kansas City, 3 games (6 att) Jake Elliott, Philadelphia, 2 games (5 att)

### **SUPER BOWL RECORDS**

4 Don Chandler, Green Bay, 2 games (4 att) Jim Turner, N.Y. Jets-Denver, 2 games (6 att) Uwe von Schamann, Miami, 2 games (4 att) Jeff Wilkins, St.L. Rams, 2 games (6 att) Harrison Butker, Kansas City, 2 games (4 att)

### Most Field Goals, Game

- Don Chandler, Green Bay vs. Oak. Raiders, II Ray Wersching, San Francisco vs. Cincinnati, XVI Jim Turner, N.Y. Jets vs. Bal. Colts, III
- Jan Stenerud, Kansas City vs. Minnesota, IV Uwe von Schamann, Miami vs. San Francisco, XIX Kevin Butler, Chi. Bears vs. New England, XX Jim Breech, Cincinnati vs. San Francisco, XXIII Chip Lohmiller, Washington vs. Buffalo, XXVI Eddie Murray, Dal. Cowboys vs. Buffalo, XXVIII Jeff Wilkins, St.L. Rams vs. Tennessee, XXXIV Adam Vinatieri, Indianapolis vs. Chi. Bears, XLI Garrett Hartley, New Orleans vs. Indianapolis, XLIV David Akers, San Francisco vs. Bal. Ravens, XLVII Brandon McManus, Denver vs. Carolina, 50 Jake Elliott, Philadelphia vs. New England, LII Harrison Butker, Kansas City vs. Tampa Bay, LV

### Longest Field Goal

- Steve Christie, Buffalo vs. Dal. Cowboys, XXVIII
- Greg Zuerlein, L.A. Rams vs. New England, LIII
- Harrison Butker, Kansas City vs. Tampa Bay, LV Ryan Succop, Tampa Bay vs. Kansas City, LV

### **SAFETIES**

### Most Safeties, Game

Dwight White, Pittsburgh vs. Minnesota, IX Reggie Harrison, Pittsburgh vs. Dal. Cowboys, X Henry Waechter, Chi. Bears vs. New England, XX George Martin, N.Y. Giants vs. Denver, XXI Bruce Smith, Buffalo vs. N.Y. Giants, XXV Chris Culliver, San Francisco vs. Bal. Ravens, XLVII Cliff Avril, Seattle vs. Denver, XLVIII

### RUSHING

### **ATTEMPTS**

### Most Attempts, Career

- 101 Franco Harris, Pittsburgh, 4 games
- 70 Emmitt Smith, Dal. Cowboys, 3 games

### 64 John Riggins, Washington, 2 games

- Most Attempts, Game
  38 John Riggins, Washington vs. Miami, XVII
  - Franco Harris, Pittsburgh vs. Minnesota, IX
  - 33 Larry Csonka, Miami vs. Minnesota, VIII

### YARDS GAINED

### Most Yards Gained, Career

# 354 Franco Harris, Pittsburgh, 4 games 297 Larry Csonka, Miami, 3 games 289 Emmitt Smith, Dal. Cowboys, 3 games

### Most Yards Gained, Game

- 204 Timmy Smith, Washington vs. Denver, XXII
- 191 Marcus Allen, L.A. Raiders vs. Washington, XVIII166 John Riggins, Washington vs. Miami, XVII

### Longest Run From Scrimmage

- 75 Willie Parker, Pittsburgh vs. Seattle, XL (TD)
- Marcus Allen, L.A. Raiders vs. Washington, XVIII (TD)
  Tom Matte, Bal. Colts vs. N.Y. Jets, III
- Timmy Smith, Washington vs. Denver, XXII (TD)

### **AVERAGE GAIN**

### Highest Average Gain, Career (20 attempts)

- 9.6 Marcus Allen, L.A. Raiders, 1 game (20-191)
  9.3 Timmy Smith, Washington, 1 game (22-204)
  5.4 Dominic Rhodes, Indianapolis, 1 game (21-113)
  Highest Average Gain, Game (10 attempts)

- 10.5 Tom Matte, Bal. Colts vs. N.Y. Jets, III (11-116)9.6 Marcus Allen, L.A. Raiders vs. Washington, XVIII (20-191)
- 9.3 Willie Parker, Pittsburgh vs. Seattle, XL (10-93)



### TOUCHDOWNS

- Most Touchdowns, Career
  5 Emmitt Smith, Dal. Cowboys, 3 games
  - Franco Harris, Pittsburgh, 4 games Thurman Thomas, Buffalo, 4 games John Elway, Denver, 5 games
  - Terrell Davis, Denver, 2 games James White, New England, 2 games Jalen Hurts, Philadelphia, 1 game

- Most Touchdowns, Game
  3 Terrell Davis, Denver vs. Green Bay, XXXII Jalen Hurts, Philadelphia vs. Kansas City, LVII
  - Elijah Pitts, Green Bay vs. Kansas City, I Larry Csonka, Miami vs. Minnesota, VIII Pete Banaszak, Oak. Raiders vs. Minnesota, XI Franco Harris, Pittsburgh vs. L.A. Rams, XIV Marcus Allen, L.A. Raiders vs. Washington, XVIII Jim McMahon, Chi. Bears vs. New England, XX Timmy Smith, Washington vs. Denver, XXII
    Tom Rathman, San Francisco vs. Denver, XXIV
    Gerald Riggs, Washington vs. Buffalo, XXVI
    Emmitt Smith, Dal. Cowboys vs. Buffalo, XXVIII Emmitt Smith, Dal. Cowboys vs. Pittsburgh, XXX Howard Griffith, Denver vs. Atlanta, XXXIII Eddie George, Tennessee vs. St.L. Rams, XXXIV James White, New England vs. Atlanta, LI (OT)

### **PASSING** PASSER RATING

### Highest Passer Rating, Career (40 attempts)

- 127.8 Joe Montana, San Francisco, 4 games
- 122.8 Jim Plunkett, Oak.-L.A. Raiders, 2 games
- 117.4 Russell Wilson, Seattle, 2 games

### **ATTEMPTS**

### Most Passes Attempted, Career

- Tom Brady, New England-Tampa Bay, 10 games Peyton Manning, Indianapolis-Denver, 4 games 421
- 155
- John Elway, Denver, 5 games

### Most Passes Attempted, Game

- 62 Tom Brady, New England vs. Atlanta, LI (OT)
   58 Jim Kelly, Buffalo vs. Washington, XXVI
   51 Donovan McNabb, Philadelphia vs. New England, XXXIX

### COMPLETIONS

### Most Passes Completed, Career

- Tom Brady, New England-Tampa Bay, 10 games
- Peyton Manning, Indianapolis-Denver, 4 games
   Joe Montana, San Francisco, 4 games
   Kurt Warner, St.L. Rams-Arizona, 3 games

### Most Passes Completed, Game

- Tom Brady, New England vs. Atlanta, LI (OT)
   Tom Brady, New England vs. Seattle, XLIX
   Peyton Manning, Denver vs. Seattle, XLVIII

### Most Consecutive Completions, Game

- 16 Tom Brady, New England vs. N.Y. Giants, XLVI Joe Montana, San Francisco vs. Denver, XXIV
- Phil Simms, N.Y. Giants vs. Denver, XXI Troy Aikman, Dal. Cowboys vs. Pittsburgh, XXX
- Kurt Warner, Arizona vs. Pittsburgh, XLIII
  Drew Brees, New Orleans vs. Indianapolis, XLIV Tom Brady, New England vs. Atlanta, LI (OT) Jimmy Garoppolo, San Francisco vs. Kansas City, LIV

### COMPLETION PERCENTAGE

- Highest Completion Percentage, Career (40 attempts)
  70.0 Troy Aikman, Dal. Cowboys, 3 games, (80-56)
  68.0 Joe Montana, San Francisco, 4 games (122-83)
  66.5 Peyton Manning, Indianapolis-Denver, 4 games (155-103)
  Highest Completion Percentage, Game (20 attempts)
  88.0 Phil Simms, N.Y. Giants vs. Deriver, XXI (25-22)
  82.1 Phrew Brees, New Orleans vs. Indianapolis, XI IV (28-32)

- 82.1 Drew Brees, New Orleans vs. Indianapolis, XLIV (39-32)
- 77.8 Patrick Mahomes, Kansas City vs. Philadelphia, LVII (27-21)

### YARDS GAINED

### Most Yards Gained, Career

- 3,039 Tom Brady, New England-Tampa Bay, 10 games
- 1.156 Kurt Warner, St.L. Rams-Arizona, 3 games
- 1,142 Joe Montana, San Francisco, 4 games

### Most Yards Gained, Game

- 505 Tom Brady, New England vs. Philadelphia, LII
- Tom Brady, New England vs. Atlanta, LI (OT)Kurt Warner, St.L. Rams vs. Tennessee, XXXIV Longest Pass Completion
  - Jake Delhomme (to Muhammad), Carolina vs.
     New England, XXXVIII (TD)
     Brett Favre (to Freeman), Green Bay vs.
     New England, XXXI (TD)

  - Jim Plunkett (to King), Oak. Raiders vs. Philadelphia, XV (TD) Doug Williams (to Sanders), Washington vs. Denver,
    - John Elway (to R.Smith), Denver vs. Atlanta, XXXIII (TD)

### **AVERAGE GAIN**

### Highest Average Gain, Career (40 attempts)

- 11.10 Terry Bradshaw, Pittsburgh, 4 games (84-932) 9.85 Russell Wilson, Seattle, 2 games (46-453) 9.62 Bart Starr, Green Bay, 2 games (47-452) Highest Average Gain, Game (20 attempts)

  - 14.71 Terry Bradshaw, Pittsburgh vs. L.A. Rams, XIV (21-309)
    12.80 Jim McMahon, Chi. Bears vs. New England, XX (20-256)
    12.43 Jim Plunkett, Oak. Raiders vs. Philadelphia, XV (21-261)

### **TOUCHDOWNS**

### Most Touchdown Passes, Career

- 21 Tom Brady, New England-Tampa Bay, 10 games
- Joe Montana, San Francisco, 4 games
- Terry Bradshaw, Pittsburgh, 4 games

### Most Touchdown Passes, Game

- Steve Young, San Francisco vs. S.D. Chargers, XXIX Joe Montana, San Francisco vs. Denver, XXIV 6
- Terry Bradshaw, Pittsburgh vs. Dal. Cowboys, XIII Doug Williams, Washington vs. Denver, XXII Troy Aikman, Dal. Cowboys vs. Buffalo, XXVII Tom Brady, New England vs. Seattle, XLIX

### HAD INTERCEPTED

# Lowest Percentage, Passes Had Intercepted, Career (40 attempts) 0.00 Jim Plunkett, Oak.-L.A. Raiders, 2 games (46-0)

- Joe Montana, San Francisco, 4 games (122-0) 1.25 Troy Aikman, Dal. Cowboys, 3 games (80-1)
- 1.35 Eli Manning, N.Y. Giants, 2 games (74-1)

### Most Attempts, Without Interception, Game

- 48 Tom Brady, New England vs. N.Y. Giants, XLII Tom Brady, New England vs. Philadelphia, LII 45 Kurt Warner, St.L. Rams vs. Tennessee, XXXIV 40 Eli Manning, N.Y. Giants vs. New England, XLVI

- Most Passes Had Intercepted, Career

### 8 John Elway, Denver, 5 games

- Craig Morton, Dal. Cowboys-Denver, 2 games Jim Kelly, Buffalo, 4 games Fran Tarkenton, Minnesota, 3 games
- Tom Brady, New England-Tampa Bay, 10 games
- Most Passes Had Intercepted, Game
  - Rich Gannon, Oak. Raiders vs. Tampa Bay, XXXVII Craig Morton, Denver vs. Dal. Cowboys, XII Jim Kelly, Buffalo vs. Washington, XXVI Drew Bledsoe, New England vs. Green Bay, XXXI
  - Kerry Collins, N.Y. Giants vs. Bal. Ravens, XXXV
  - 3 By 11 players

### PASS RECEIVING RECEPTIONS

### Most Receptions, Career

- 33 Jerry Rice, San Francisco-Oak. Raiders, 4 games
- Rob Gronkowski, New England-Tampa Bay, 5 games
- Andre Reed, Buffalo, 4 games



### Most Receptions, Game

- James White, New England vs. Atlanta, LI (OT)
- 13 Demaryius Thomas, Denver vs. Seattle, XLVIII
- 11 Dan Ross, Cincinnati vs. San Francisco, XVI Jerry Rice, San Francisco vs. Cincinnati, XXIII Deion Branch, New England vs. Philadelphia, XXXIX Wes Welker, New England vs. N.Y. Giants, XLII Shane Vereen, New England vs. Seattle, XLIX

### YARDS GAINED

### Most Yards Gained, Career

- 589 Jerry Rice, San Francisco-Oak. Raiders, 4 games
- 364 Lynn Swann, Pittsburgh, 4 games
- Rob Gronkowski, New England-Tampa Bay, 5 games
- Julian Edelman, New England, 4 games

### Most Yards Gained, Game

- 215 Jerry Rice, San Francisco vs. Cincinnati, XXIII
- 193 Ricky Sanders, Washington vs. Denver, XXII
- 162 Isaac Bruce, St.L. Rams vs. Tennessee, XXXIV
- Longest Reception
  - 85 Muhsin Muhammad (from Delhomme), Carolina vs. New England, XXXVIII
  - Antonio Freeman (from Favre), Green Bay vs. New England, XXXI (TD)
  - Kenny King (from Plunkett), Oak. Raiders vs. Philadelphia, XV (TD) Ricky Sanders (from Williams), Washington vs.
    - Denver, XXII (TD)
    - Rod Smith (from Elway), Denver vs. Atlanta, XXXIII

### **AVERAGE GAIN**

- Highest Average Gain, Career (8 receptions)
  24.4 John Stallworth, Pittsburgh, 4 games (11-268)
  23.4 Ricky Sanders, Washington, 2 games (10-234)
  22.8 Lynn Swann, Pittsburgh, 4 games (16-364)

### Highest Average Gain, Game (3 receptions)

- 40.33 John Stallworth, Pittsburgh vs. L.A. Rams, XIV (3-121)
- 40.25 Lynn Swann, Pittsburgh vs. Dal. Cowboys, X (4-161)
- 38.33 John Stallworth, Pittsburgh vs. Dal. Cowboys, XIII (3-115)

### TOUCHDOWNS

### Most Touchdowns, Career

- 8 Jerry Rice, San Francisco-Oak. Raiders, 4 games
- Rob Gronkowski, New England-Tampa Bay, 5 games
- John Stallworth, Pittsburgh, 4 games Lynn Swann, Pittsburgh, 4 games Cliff Branch, Oak.-L.A. Raiders, 3 games Antonio Freeman, Green Bay, 2 games

### Most Touchdowns, Game

- 3 Jerry Rice, San Francisco vs. Denver, XXIV; vs. S.D. Chargers, XXIX
- Max McGee, Green Bay vs. Kansas City, I Bill Miller, Oak. Raiders vs. Green Bay, II John Stallworth, Pittsburgh vs. Dal. Cowboys, XIII Cliff Branch, Oak. Raiders vs. Philadelphia, XV Dan Ross, Cincinnati vs. San Francisco, XVI Roger Craig, San Francisco vs. Miami, XIX Ricky Sanders, Washington vs. Denver, XXII Ricky Sanders, Washington vs. Deniver, Ann Michael Irvin, Dal. Cowboys vs. Buffalo, XXVII Ricky Watters, San Francisco vs. S.D. Chargers, XXIX Antonio Freeman, Green Bay vs. Denver, XXXII Keenan McCardell, Tampa Bay vs. Oak. Raiders, XXXVII Larry Fitzgerald, Arizona vs. Pittsburgh, XLIII Greg Jennings, Green Bay vs. Pittsburgh, XLV Rob Gronkowski, New England vs. Philadelphia, LII Rob Gronkowski, Tampa Bay vs. Kansas City, LV Tee Higgins, Cincinnati vs. L.A. Rams, LVI Cooper Kupp, L.A. Rams vs. Cincinnati, LVI

### INTERCEPTIONS BY

### Most Interceptions By, Career

- Chuck Howley, Dal. Cowboys, 2 games Rod Martin, Oak.-L.A. Raiders, 2 games
- Larry Brown, Dal. Cowboys, 3 games Randy Beverly, N.Y. Jets, 1 game Jake Scott, Miami, 3 games Mike Wagner, Pittsburgh, 3 games Mel Blount, Pittsburgh, 4 games Eric Wright, San Francisco, 4 games Barry Wilburn, Washington, 1 game Brad Edwards, Washington, 1 game Thomas Everett, Dal. Cowboys, 2 games James Washington, Dal. Cowboys, 2 games Darrien Gordon, S.D. Chargers-Denver-Oak. Raiders, 4 games

Dexter Jackson, Tampa Bay, 1 game Dwight Smith, Tampa Bay, 1 game Rodney Harrison, S.D. Chargers-New England, 4 games

### Most Interceptions By, Game

- Rod Martin, Oak. Raiders vs. Philadelphia, XV
- Randy Beverly, N.Y. Jets vs. Bal. Colts, III Chuck Howley, Dal. Cowboys vs. Bal. Colts, V Jake Scott, Miami vs. Washington, VII Barry Wilburn, Washington vs. Denver, XXII
  Brad Edwards, Washington vs. Buffalo, XXVII
  Thomas Everett, Dal. Cowboys vs. Buffalo, XXVII
  Larry Brown, Dal. Cowboys vs. Pittsburgh, XXX
  Darrien Gordon, Denver vs. Atlanta, XXXIII
  Parter Ledger, Targe Boys Cold, Bridger, XXIII Dexter Jackson, Tampa Bay vs. Oak. Raiders, XXXVII Dwight Smith, Tampa Bay vs. Oak. Raiders, XXXVII Rodney Harrison, New England vs. Philadelphia, XXXIX

### YARDS GAINED

### Most Yards Gained, Career

- 108 Darrien Gordon, S.D. Chargers-Denver-Oak. Raiders, 4 games

  Oak. Raiders, 4 games

  James Harrison, Pittsburgh, 2 games

  Owight Smith, Tampa Bay, 1 game

### Most Yards Gained, Game

- 108 Darrien Gordon, Denver vs. Atlanta, XXXIII
- James Harrison, Pittsburgh vs. Arizona, XLIII
- Dwight Smith, Tampa Bay vs. Oak. Raiders, XXXVII Longest Return
  - James Harrison, Pittsburgh vs. Arizona, XLIII (TD)Robert Alford, Atlanta vs. New England, LI (OT) (TD)

  - Kelly Herndon, Seattle vs. Pittsburgh, XL

### **TOUCHDOWNS**

Most Touchdowns, Game

2 Dwight Smith, Tampa Bay vs. Oak. Raiders, XXXVII

1 Herb Adderley, Green Bay vs. Oak. Raiders, II

Willie Brown, Oak. Raiders vs. Minnesota, XI

Jack Squirek, L.A. Raiders vs. Washington, XVIII

Reggie Phillips, Chi. Bears vs. New England, XX

Dunne Starks, Ral Payens vs. N.Y. Giants, XXXV. Duane Starks, Bal. Ravens vs. N.Y. Giants, XXXV Ty Law, New England vs. St.L. Rams, XXXVI Derrick Brooks, Tampa Bay vs. Oak. Raiders, XXXVII Kelvin Hayden, Indianapolis vs. Chi. Bears, XLI James Harrison, Pittsburgh vs. Arizona, XLIII Tracy Porter, New Orleans vs. Indianapolis, XLIV Nick Collins, Green Bay vs. Pittsburgh, XLV Malcolm Smith, Seattle vs. Denver, XLVIII Robert Alford, Atlanta vs. New England, LI (OT)

### **PUNTING**

### Most Punts, Career

- 17 Mike Eischeid, Oak. Raiders-Minnesota, 3 games Mike Horan, Denver-St.L. Rams, 4 games
- Brad Maynard, N.Y. Giants-Chi. Bears, 2 games
- Larry Seiple, Miami, 3 games Johnny Hekker, L.A. Rams, 2 games

### Most Punts, Game

- Brad Maynard, N.Y. Giants vs. Bal. Ravens, XXXV Kyle Richardson, Bal. Ravens vs. N.Y. Giants, XXXV
- Ron Widby, Dal. Cowboys vs. Bal. Colts, V Johnny Hekker, L.A. Rams vs. New England, LIII



### Longest Punt

- Johnny Hekker, L.A. Rams vs. New England, LIIIRyan Allen, New England vs. Seattle, XLIX
- 63 Lee Johnson, Cincinnati vs. San Francisco, XXIII

### **AVERAGE YARDAGE**

- Highest Average, Punting, Career (10 punts) 46.5 Jerrel Wilson, Kansas City, 2 games (11-511) 45.2 Johnny Hekker, L.A. Rams, 2 games (15-678) 44.4 Ryan Allen, New England, 4 games (13-577)

### Highest Average, Punting, Game (4 punts)

- 50.2 Tom Rouen, Seattle vs. Pittsburgh, XL (6-301)
- 49.0 Ryan Allen, New England vs. Seattle, XLIX (4-196)
  48.8 Bryan Wagner, S.D. Chargers vs. San Francisco, XXIX (4-195)

### **PUNT RETURNS**

### Most Punt Returns, Career

- 8 Troy Brown, New England, 3 games Julian Edelman, New England, 4 games
- Julian Edenhan, New England, 4 g Willie Wood, Green Bay, 2 games Jake Scott, Miami, 3 games Theo Bell, Pittsburgh, 2 games Mike Nelms, Washington, 1 game John Taylor, San Francisco, 3 games Desmond Howard, Green Bay, 1 game David Meggett, N.Y. Giants-New England, 2 games Darrien Gordon, S.D. Chargers-Denver-Oak. Raiders, 4 games
- 5 Dana McLemore, San Francisco, 1 game

### Most Punt Returns, Game

- Mike Nelms, Washington vs. Miami, XVII
  Desmond Howard, Green Bay vs. New England, XXXI
- Willie Wood, Green Bay vs. Oak. Raiders, II
- Dana McLemore, San Francisco vs. Miami, XIX 4 By 11 players

### Most Fair Catches, Game

- 4 Jermaine Lewis, Bal. Ravens vs. N.Y. Giants, XXXV
- Karl Williams, Tampa Bay vs. Oak. Raiders, XXXVII Ron Gardin, Bal. Colts vs. Dal. Cowboys, V Roll Galdill, Bal. Colls vs. Dal. Cowboys, V Golden Richards, Dal. Cowboys vs. Pittsburgh, X Greg Pruitt, L.A. Raiders vs. Washington, XVIII Al Edwards, Buffalo vs. N.Y. Giants, XXV David Meggett, N.Y. Giants vs. Buffalo, XXV Lordan Newgood, Deport vs. Carolina, 50 Jordan Norwood, Denver vs. Carolina, 50

### YARDS GAINED

### Most Yards Gained, Career

- 94 John Taylor, San Francisco, 3 games
- Desmond Howard, Green Bay, 1 game Kadarius Toney, Kansas City, 1 game

### Most Yards Gained, Game

- 90 Desmond Howard, Green Bay vs. New England, XXXI
- 77 Kadarius Toney, Kansas City vs. Philadelphia, LVII
- Jordan Norwood, Denver vs. Carolina, 50

### Longest Return

- 65 Kadarius Toney, Kansas City vs. Philadelphia, LVII
- 61 Jordan Norwood, Denver vs. Carolina, 50
- 45 John Taylor, San Francisco vs. Cincinnati, XXIII

### **AVERAGE YARDAGE**

### Highest Average, Career (4 returns)

- 15.7 John Taylor, San Francisco, 3 games (6-94)
  15.0 Desmond Howard, Green Bay, 1 game (6-90)
  11.2 David Meggett, N.Y. Giants-New England, 2 games (6-67) Highest Average, Game (3 returns)
  - 18.7 John Taylor, San Francisco vs. Cincinnati, XXIII (3-56)
  - 15.0 Desmond Howard, Green Bay vs. New England, XXXI (6-90)
  - 14.0 Terrence Wilkins, Indianapolis vs. Chi. Bears, XLI (3-42)

### TOUCHDOWNS

Most Touchdowns, Game None

### KICKOFF RETURNS

### Most Kickoff Returns, Career

- 10 Ken Bell, Denver, 3 games
  - Larry Anderson, Pittsburgh, 2 games Fulton Walker, Miami, 2 games Andre Coleman, S.D. Chargers, 1 game Marcus Knight, Oak. Raiders, 1 game
  - 7 Preston Pearson, Bal. Colts-Pittsburgh-

Dal. Cowboys, 5 games
Stephen Starring, New England, 1 game
David Meggett, N.Y. Giants-New England, 2 games

### Most Kickoff Returns, Game

- 8 Andre Coleman, S.D. Chargers vs. San Francisco, XXIX Marcus Knight, Oak. Raiders vs. Tampa Bay, XXXVII
- Stephen Starring, New England vs. Chi. Bears, XX
- Darren Carrington, Denver vs. San Francisco, XXIV Antonio Freeman, Green Bay vs. Denver, XXXII Ron Dixon, N.Y. Giants vs. Bal. Ravens, XXXV

### YARDS GAINED

### Most Yards Gained, Career

- 283 Fulton Walker, Miami, 2 games
- 244 Andre Coleman, S.D. Chargers, 1 game
- 210 Tim Dwight, Atlanta, 1 game

### Most Yards Gained, Game

- 244 Andre Coleman, S.D. Chargers vs. San Francisco, XXIX
   210 Tim Dwight, Atlanta vs. Denver, XXXIII
- 206 Jacoby Jones, Bal. Ravens vs. San Francisco, XLVII Longest Return
  - 108 Jacoby Jones, Bal. Ravens vs. San Francisco, XLVII (TD)
  - Desmond Howard, Green Bay vs. New England, XXXI (TD)
  - Fulton Walker, Miami vs. Washington, XVII (TD) Andre Coleman, S.D. Chargers vs. San Francisco, XXIX (TD)

### AVERAGE YARDAGE

### Highest Average, Career (4 returns)

- 42.0 Tim Dwight, Atlanta, 1 game (5-210) 41.2 Jacoby Jones, Bal. Ravens, 1 game (5-206)
- 38.5 Desmond Howard, Green Bay, 1 game (4-154)

### Highest Average, Game (3 returns)

- Hart New age, or an external systems of the state of the systems of the

### **TOUCHDOWNS**

### Most Touchdowns, Game

Fulton Walker, Miami vs. Washington, XVII
Stanford Jennings, Cincinnati vs. San Francisco, XXIII
Andre Coleman, S.D. Chargers vs. San Francisco, XXIX
Desmond Howard, Green Bay vs. New England, XXXI
Tim Dwight, Atlanta vs. Denver, XXXIII
Ron Dixon, N.Y. Giants vs. Bal. Ravens, XXXV

Lasting Levis Bal. Pacceptes Jermaine Lewis, Bal. Ravens vs. N.Y. Giants, XXXV Devin Hester, Chi. Bears vs. Indianapolis, XLI Jacoby Jones, Bal. Ravens vs. San Francisco, XLVII Percy Harvin, Seattle vs. Denver, XLVIII

### **FUMBLES**

### Most Fumbles, Career

- 5 Roger Staubach, Dal. Cowboys, 4 games Tom Brady, New England-Tampa Bay, 10 games
- 4 Jim Kelly, Buffalo, 4 games Kurt Warner, St.L. Rams-Arizona, 3 games Peyton Manning, Indianapolis-Denver, 4 games
- Franco Harris, Pittsburgh, 4 games Terry Bradshaw, Pittsburgh, 4 games John Elway, Denver, 5 games Frank Reich, Buffalo, 4 games Thurman Thomas, Buffalo, 4 games







Patrick Mahomes, Kansas City, 3 games

### Most Fumbles, Game

- 3 Roger Staubach, Dal. Cowboys vs. Pittsburgh, X
- Jim Kelly, Buffalo vs. Washington, XXVI
  Frank Reich, Buffalo vs. Dal. Cowboys, XXVII
  Franco Harris, Pittsburgh vs. Minnesota, IX
  Butch Johnson, Dal. Cowboys vs. Denver, XII
  Terry Bradshaw, Pittsburgh vs. Dal. Cowboys, XIII Joe Montana, San Francisco vs. Cincinnati, XXIII John Elway, Denver vs. San Francisco, XXIV Thurman Thomas, Buffalo vs. Dal. Cowboys, XXVIII Rex Grossman, Chi. Bears vs. Indianapolis, XLI Eli Manning, N.Y. Giants vs. New England, XLII Kurt Warner, Arizona vs. Pittsburgh, XLIII Peyton Manning, Denver vs. Carolina, 50 Cam Newton, Carolina vs. Denver, 50 Mike Tolbert, Carolina vs. Denver, 50 Patrick Mahomes, Kansas City vs. San Francisco, LIV

### **RECOVERIES**

### Most Fumbles Recovered, Career

- Jake Scott, Miami, 3 games (1 own, 1 opp)
   Fran Tarkenton, Minnesota, 3 games (2 own)
   Franco Harris, Pittsburgh, 4 games (2 own)
   Roger Staubach, Dal. Cowboys, 4 games (2 own)
   Robby Widdon, Pittsburgh, 2 ownows, 2 ownows Bobby Walden, Pittsburgh, 2 games (2 own) John Fitzgerald, Dal. Cowboys, 4 games (2 own) Randy Hughes, Dal. Cowboys, 3 games (2 opp) Randy Hugnes, Dal. Cowboys, 3 games (2 opp)
  Butch Johnson, Dal. Cowboys, 2 games (2 own)
  Mike Singletary, Chi. Bears, 1 game (2 opp)
  John Elway, Denver, 5 games (2 own)
  Jimmie Jones, Dal. Cowboys, 2 games (2 opp)
  Kenneth Davis, Buffalo, 4 games (2 own)
  Kurt Warner, St.L. Rams-Arizona, 3 games (2 own) Danny Trevathan, Denver 2 games (1 own, 1 opp)

### Most Fumbles Recovered, Game

Jake Scott, Miami vs. Minnesota, VIII (1 own, 1 opp) Roger Staubach, Dal. Cowboys vs. Pittsburgh, X (2 own) Randy Hughes, Dal. Cowboys vs. Denver, XII (2 opp) Mike Singletany, Chi. Bears vs. New England, XX (2 opp)
Jimmie Jones, Dal. Cowboys vs. Benver, XII (2 own)
Mike Singletany, Chi. Bears vs. New England, XX (2 opp)
Jimmie Jones, Dal. Cowboys vs. Buffalo, XXVII (2 opp)
Danny Trevathan, Denver vs. Carolina, 50 (1 own, 1 opp)

### YARDS GAINED

### Most Yards Gained, Game

- Leon Lett, Dal. Cowboys vs. Buffalo, XXVII (opp) Mike Bass, Washington vs. Miami, VII (opp) James Washington, Dal. Cowboys vs. Buffalo, XXVIII (opp) 46 Longest Return
  - Leon Lett, Dal. Cowboys vs. Buffalo, XXVII
     Mike Bass, Washington vs. Miami, VII (TD)

  - 46 James Washington, Dal. Cowboys vs. Buffalo, XXVIII (TD)

### **TOUCHDOWNS**

### Most Touchdowns, Game

Mike Bass, Washington vs. Miami, VII (opp 49 yds) Mike Hegman, Dal. Cowboys vs. Pittsburgh, XIII (opp 37 yds) Jimmie Jones, Dal. Cowboys vs. Buffalo, XXVII (opp 2 yds) Ken Norton, Dal. Cowboys vs. Buffalo, XXVII (opp 9 yds) James Washington, Dal. Cowboys vs. Buffalo, XXVIII (opp 46 yds)

Malik Jackson, Denver vs. Carolina, 50 (opp 0 yds) Nick Bolton, Kansas City vs. Philadelphia, LVII (opp 36 yds)

### **COMBINED NET YARDS GAINED**

(Rushing, receiving, interception returns, punt returns, kickoff returns, and fumble returns)

### **ATTEMPTS**

### Most Attempts, Career

108 Franco Harris, Pittsburgh, 4 games

- Emmitt Smith, Dal. Cowboys, 3 games
- Roger Craig, San Francisco, 3 games Thurman Thomas, Buffalo, 4 games

### Most Attempts, Game

- 39 John Riggins, Washington vs. Miami, XVII
- Franco Harris, Pittsburgh vs. Minnesota, IX Matt Snell, N.Y. Jets vs. Bal. Colts, III
- Emmitt Smith, Dal. Cowboys vs. Buffalo, XXVIII

### YARDS GAINED

### Most Yards Gained, Career

- 604 Jerry Rice, San Francisco-Oak. Raiders, 4 games
- Julian Edelman, New England, 4 games
- 468 Franco Harris, Pittsburgh, 4 games

### Most Yards Gained, Game

- Yards Gallied, Gallie
   290 Jacoby Jones, Bal. Ravens vs. San Francisco, XLVII
   244 Andre Coleman, S.D. Chargers vs. San Francisco, XXIX
   Desmond Howard, Green Bay vs. New England, XXXI
- Ricky Sanders, Washington vs. Denver, XXII

### SACKS

Sacks have been compiled since XVII.

### Most Sacks, Career

- Charles Haley, San Francisco-Dal. Cowboys, 5 games Von Miller, Denver-L.A. Rams, 2 games Justin Tuck, N.Y. Giants, 2 games 4.5
- Danny Stubbs, San Francisco, 2 games Leonard Marshall, N.Y. Giants, 2 games Jeff Wright, Buffalo, 4 games Reggie White, Green Bay, 2 games Willie McGinest, New England, 4 games Tedy Bruschi, New England, 5 games Mike Vrabel, New England, 4 games Darnell Dockett, Arizona, 1 game LaMarr Woodley, Pittsburgh, 2 games Kony Ealy, Carolina, 1 game Grady Jarrett, Atlanta, 1 game Dont'a Hightower, New England, 3 games

### Most Sacks, Game

- 3.0 Reggie White, Green Bay vs. New England, XXXI Darnell Dockett, Arizona vs. Pittsburgh, XLIII Kony Ealy, Carolina vs. Denver 50 Grady Jarrett, Atlanta vs. New England, LI (OT)
- 2.5 Von Miller, Denver vs. Carolina, 50
  Trey Flowers, New England vs. Atlanta, LI (OT)
- 2.0 Dwaine Board, San Francisco vs. Miami, XIX Dennis Owens, New England vs. Chi. Bears, XX Otis Wilson, Chi. Bears vs. New England, XX Leonard Marshall, N.Y. Giants vs. Denver, XXI Alvin Walton, Washington vs. Denver, XXII Charles Haley, San Francisco vs. Cincinnati, XXIII Danny Stubbs, San Francisco vs. Denver, XXIV Darliny Stubus, Sall Francisco Vs. Deriver, XXIV
  Jeff Wright, Buffalo vs. Dal. Cowboys, XXVIII
  Raylee Johnson, S.D. Chargers vs. San Francisco, XXIX
  Chad Hennings, Dal. Cowboys vs. Pittsburgh, XXX
  Tedy Bruschi, New England vs. Green Bay, XXXI
  Michael McCrang Ral, Engages vs. N.Y. Clark Michael McCrary, Bal. Ravens vs. N.Y. Giants, XXXV Simeon Rice, Tampa Bay vs. Oak. Raiders, XXXVII Mike Vrabel, New England vs. Carolina, XXXVIII Adalius Thomas, New England vs. N.Y. Giants, XLII Justin Tuck, N.Y. Giants vs. New England, XLII;

vs. New England, XLVI
LaMarr Woodley, Pittsburgh vs. Arizona, XLIII
Paul Kruger, Bal. Ravens vs. San Francisco, XLVII
DeMarcus Ware, Denver vs. Carolina, 50
Dont'a Hightower, New England vs. L.A. Rams, LIII Aaron Donald, L.A. Rams vs. Cincinnati, LVI Von Miller, L.A. Rams vs. Cincinnati, LVI



### **TEAM RECORDS**

### **GAMES, VICTORIES, DEFEATS**

### Most Games

- New England, XX, XXXI, XXXVI, XXXVIII-XXXIX, XLII, XLVI, XLIX, LI-LIII
   Dal. Cowboys, V-VI, X, XII-XIII, XXVII-XXVIII, XXX
- Pittsburgh, IX-X, XIII-XIV, XXX, XL, XLIII, XLV Denver, XII, XXI-XXII, XXIV, XXXII-XXXIII, XLVIII, 50
- San Francisco, XVI, XIX, XXIII-XXIV, XXIX, XLVII, LIV

### Most Consecutive Games

- Buffalo, XXV-XXVIII Miami, VI-VIII
- 3
  - New England, LI-LIII
- Green Bay, I-II; XXXI-XXXII Dal. Cowboys, V-VI; XII-XIII; XXVII-XXVIII
- Minnesota, VIII-IX
- Pittsburgh, IX-X; XIII-XIV Washington, XVII-XVIII
- Denver, XXI-XXII; XXXII-XXXIII
- San Francisco, XXIII-XXIV New England, XXXVIII-XXXIX
- Seattle, XLIVIII-XLIX Kansas City, LIV-LV

### Most Games Won

- Pittsburgh, IX-X, XIII-XIV, XL, XLIII New England, XXXVI, XXXVIII-XXXIX, XLIX, LI, LIII
- San Francisco, XVI, XIX, XXIII-XXIV, XXIX Dal. Cowboys, VI, XII, XXVII-XXVIII, XXX Green Bay, I-II, XXXI, XLV N.Y. Giants, XXI, XXV, XLII, XLVI

# Most Consecutive Games Won 2 Green Bay, I-II

- - Miami, VII-VIII
  - Pittsburgh, IX-X, XIII-XIV
  - San Francisco, XXIII-XXIV
  - Dal. Cowboys, XXVII-XXVIII Denver, XXXII-XXXIII
  - New England, XXXVIII-XXXIX

### Most Games Lost

- Denver, XII, XXI-XXII, XXIV, XLVIII
- Denver, XII, XXI-XXII, XXIV, XLVIII New England, XX, XXXI, XLII, XLVI, LII Minnesota, IV, VIII-IX, XI Buffalo, XXV-XXVIII Dal, Cowboys, V, X, XIII Miami, VI, XVII, XIX
  - St. Louis/L.A. Rams, XIV, XXXVI, LIII Cincinnati, XVI, XXIII, LVI Philadelphia, XV, XXXIX, LVII
- Most Consecutive Games Lost
  - 4 Buffalo, XXV-XXVIII
  - Minnesota, VIII-IX Denver, XXI-XXII
- **SCORING**

- Most Points, Game
  - San Francisco vs. Denver, XXIV Dal. Cowboys vs. Buffalo, XXVII
- San Francisco vs. S.D. Chargers, XXIX

- Fewest Points, Game
  3 Miami vs. Dal. Cowboys, VI
  L.A. Rams vs. New England, LIII
  6 Minnesola vs. Pittsburgh, IX

  - By five teams
- Most Points, Both Teams, Game
- wost Points, Both Teams, Game
  75 San Francisco (49) vs. S.D. Chargers (26), XXIX
  74 Philadelphia (41) vs. New England (33), LII
  73 Kansas City (38) vs. Philadelphia (35), LVII
  Fewest Points, Both Teams, Game
  16 L.A. Rams (3) vs. New England (13), LIII
  21 Washington (7) vs. Miami (14), VII
  22 Minnesota (6) vs. Pittsburgh (16), IX
  Largest Margin of Victory Game

### Largest Margin of Victory, Game

- San Francisco vs. Denver, XXIV (55-10)
  - Chi. Bears vs. New England, XX (46-10)

Dal. Cowboys vs. Buffalo, XXVII (52-17) Seattle vs. Denver, XLVIII (43-8)

### Most Points, Each Half

- 1st: 35 Washington vs. Denver, XXII
- 2nd: 30 N.Y. Giants vs. Denver, XXI

### Most Points, Each Quarter

- 1st: 14 Miami vs. Minnesota, VIII Oak. Raiders vs. Philadelphia, XV

  - Dal. Cowboys vs. Buffalo, XXVII
    San Francisco vs. S.D. Chargers, XXIX
    New England vs. Green Bay, XXXI
  - Chi. Bears vs. Indianapolis, XLI Green Bay vs. Pittsburgh, XLV
- Washington vs. Denver, XXII 2nd: 35
- 3rd: 21 Chi. Bears vs. New England, XX
- Dal. Cowboys vs. Buffalo, XXVII Kansas City vs. San Francisco, LIV

- Kansas City vs. San Francisco, LIV
  OT: 6 New England vs. Atlanta, LI
  Most Points, Both Teams, Each Half
  1st: 45 Washington (35) vs. Denver (10), XXII
  2nd: 46 Tampa Bay (28) vs. Oak. Raiders (18), XXXVII
  Fewest Points, Both Teams, Each Half
  1st: 2 Minnesota (0) vs. Pittsburgh (2), IX
  2nd: 7 Miami (0) vs. Washington (7), VII

- - Miami (0) vs. Washington (7), VII Denver (0) vs. Washington (7), XXII

### Most Points, Both Teams, Each Quarter

- 1st: 24 New England (14) vs. Green Bay (10), XXXI
- 2nd: 35
- Washington (35) vs. Denver (0), XXII Washington (14) vs. Buffalo (10), XXVI San Francisco (17) vs. Bal. Ravens (7), XLVII 3rd: 24
- 4th: 37 Carolina (19) vs. New England (18), XXXVIII

### **TOUCHDOWNS**

### Most Touchdowns, Game

- San Francisco vs. Denver, XXIV
- Dal. Cowboys vs. Buffalo, XXVII
  Dal. Cowboys vs. Buffalo, XXVII
  San Francisco vs. S.D. Chargers, XXIX
  Washington vs. Denver, XXII
  Tampa Bay vs. Oak. Raiders, XXXVII

### Fewest Touchdowns, Game

- Miami vs. Dal. Cowboys, VI L.A. Rams vs. New England, LIII
- Kansas City vs. Tampa Bay, LV

### By 22 teams Most Touchdowns, Both Teams, Game

- Ouchdowns, Both Teams, Game
  10 San Francisco (7) vs. S.D. Chargers (3), XXIX
  9 Pittsburgh (5) vs. Dal. Cowboys (4), XIII
  San Francisco (8) vs. Denver (1), XXIV
  Dal. Cowboys (7) vs. Buffalo (2), XXVII
  Tampa Bay (6) vs. Oak. Raiders (3), XXXVII
  Philadelphia (5) vs. New England (4), LII
  Kansas City (5) vs. Philadelphia (4), LVII
  8 Carolina (4) vs. New England (4), XXXVIII
- Carolina (4) vs. New England (4), XXXVIII

### Atlanta (4) vs. New England (4), LI (OT)

- Fewest Touchdowns, Both Teams, Game
  - 1 L.A. Rams (0) vs. New England (1), LIII 2 Bal. Colts (1) vs. N.Y. Jets (1), III
  - 3 In seven games

### POINTS AFTER TOUCHDOWN

### Most (One-Point) Points After Touchdown, Game

- San Francisco vs. Denver, XXIV
- Sali Francisco vs. Delivei, XXVII
  Dal. Cowboys vs. Buffalo, XXVII
  San Francisco vs. S.D. Chargers, XXIX
  Washington vs. Denver, XXII
  Tampa Bay vs. Oak. Raiders, XXXVII
  Cropp Bay vs. Margae City J.
- Green Bay vs. Kansas City, I
- Pittsburgh vs. Dal. Cowboys, XIII L.A. Raiders vs. Washington, XVIII San Francisco vs. Miami, XIX Chi. Bears vs. New England, XX Seattle vs. Denver, XLVIII

### Kansas City vs. Philadelphia, LVII

- Most (One-Point) Points After Touchdown, Both Teams, Game
  9 Pittsburgh (5) vs. Dal. Cowboys (4), XIII
  Dal. Cowboys (7) vs. Buffalo (2), XXVII
  8 San Francisco (7) vs. Denver (1), XXIV

San Francisco (7) vs. S.D. Chargers (1), XXIX Kansas City (5) vs. Philadelphia (3), LVII

Washington (6) vs. Denver (1), XXII Washington (4) vs. Buffalo (3), XXVI Denver (4) vs. Green Bay (3), XXXII New England (4) vs. Seattle (3), XLIX

Fewest (One-Point) Points After Touchdown, Both Teams, Game

1 L.A. Rams (0) vs. New England (1), LIII

2 Bal. Colts (1) vs. N.Y. Jets (1), III

Bal. Colts (1) vs. Dal. Cowboys (1), V Minnesota (0) vs. Pittsburgh (2), IX Carolina (1) vs. Denver (1), 50

### Most Two-Point Conversions, Game

S.D. Chargers vs. San Francisco, XXIX New England vs. Atlanta, LI (OT)

### Most Two-Point Conversions, Both Teams, Game

S.D. Chargers (2) vs. San Francisco (0), XXIX New England (2) vs. Atlanta (0), LI (OT)

### FIELD GOALS

# Most Field Goals Attempted, Game 5 N.Y. Jets vs. Bal. Colts, III

Dal. Cowboys vs. Denver, XII

Green Bay vs. Oak. Raiders, II Pittsburgh vs. Dal. Cowboys, XX San Francisco vs. Cincinnati, XVI; XXIII Denver vs. N.Y. Giants, XXI Denver vs. Atlanta, XXXIII St.L. Rams vs. Tennessee, XXXIV Indianapolis vs. Chi. Bears, XLI

### Most Field Goals Attempted, Both Teams, Game

N.Y. Jets (5) vs. Bal. Colts (2), III N.T. Jets (3) Vs. Bdi. Collis (2), III San Francisco (4) vs. Cincinnati (3), XXIII St.L. Rams (4) vs. Tennessee (3), XXXIV Denver (4) vs. Atlanta (3), XXXIII Dal. Cowboys (5) vs. Denver (1), XII New England (3) vs. Philadelphia (3), LII

Green Bay (4) vs. Oak. Raiders (1), II Pittsburgh (4) vs. Dal. Cowboys (1), X Oak. Raiders (3) vs. Philadelphia (2), XV Denver (4) vs. N.Y. Giants (1), XXI Deliver (4) vs. N.Y. Glaffis (1), XAI
Dal. Cowboys (3) vs. Buffalo (2), XXVIII
Indianapolis (4) vs. Chi. Bears (1), XLI
New Orleans (3) vs. Indianapolis (2), XLIV
San Francisco (3) vs. Bal. Ravens (2), XLVII
Deniver (2) Denver (3) vs. Carolina (2), 50 L.A. Rams (2) vs. New England (3), LIII

### Fewest Field Goals Attempted, Both Teams, Game

1 Minnesota (0) vs. Miami (1), VIII San Francisco (0) vs. Denver (1), XXIV Philadelphia (0) vs. New England (1), XXXIX

Philadelphia (0) vs. New England (1), XXXIX
New England (0) vs. N.Y. Giants (1), XLII
New England (0) vs. Seattle (1), XLIX
Green Bay (0) vs. Kansas City (2), I
Miami (1) vs. Washington (1), VII
Minnesota (1) vs. Pittsburgh (1), IX
Dal. Cowboys (1) vs. Pittsburgh (1), XIVII
Dal. Cowboys (1) vs. Buffalo (1), XXVII
S.D. Chargers (1) vs. San Francisco (1), XXIX
Denver (1) vs. Green Bay (1) XXXII Denver (1) vs. Green Bay (1), XXXII Arizona (0) vs. Pittsburgh (2), XLIII Denver (0) vs. Seattle (2), XLVIII Atlanta (0) vs. New England (2), LI (OT)

### Most Field Goals, Game

Green Bay vs. Oak. Raiders, II

San Francisco vs. Cincinnati, XVI N.Y. Jets vs. Bal. Colts, III Kansas City vs. Minnesota, IV Miami vs. San Francisco, XIX Chi. Bears vs. New England, XX Cincinnati vs. San Francisco, XXIII Washington vs. Buffalo, XXVI Dal. Cowboys vs. Buffalo, XXVIII St.L. Rams vs. Tennessee, XXXIV Indianapolis vs. Chi. Bears, XLI New Orleans vs. Indianapolis, XLIV San Francisco vs. Bal. Ravens, XLVII Denver vs. Carolina, 50

Philadelphia vs. New England, LII Kansas City vs. Tampa Bay, LV

### Most Field Goals, Both Teams, Game

Cincinnati (3) vs. San Francisco (2), XXIII Cincinnati (3) vs. San Francisco (2), xXIII
Dal. Cowboys (3) vs. Bulfalo (2), XXVIII
San Francisco (3) vs. Bal. Ravens (2), XLVII
Philadelphia (3) vs. New England (2), LII
Green Bay (4) vs. Oak. Raiders (0), II
San Francisco (4) vs. Cincinnati (0), XVI
Miami (3) vs. San Francisco (1), XIX
Chi Roare (2) vs. New England (1), XY

Chi. Bears (3) vs. New England (1), XX Washington (3) vs. Buffalo (1), XXVI Atlanta (2) vs. Denver (2), XXXIII St.L. Rams (3) vs. Tennessee (1), XXXIV Indianapolis (3) vs. Chi. Bears (1), XLI New Orleans (3) vs. Indianapolis (1), XLIV Denver (3) vs. Carolina (1), 50 Kansas City (3) vs. Tampa Bay (1), LV

3 In 18 games

### Fewest Field Goals, Both Teams, Game

0 Miami vs. Washington, VII Pittsburgh vs. Minnesota, IX

Pittsburgh vs. Minnesota, IX
Green Bay (0) vs. Kansas City (1), I
Minnesota (0) vs. Miami (1), VIII
Pittsburgh (0) vs. Dal. Cowboys (1), XIII
Washington (0) vs. Denver (1), XXII
San Francisco (0) vs. Denver (1), XXIV
San Francisco (0) vs. S. D. Chargers (1), XXIX
Philadelphia (0) vs. New England (1), XXXIX
Pittsburgh (0) vs. Seattle (1), XLI
New England (0) vs. Seattle (1), XLII
New Fonland (0) vs. Seattle (1), XLII
New Fonland (0) vs. Seattle (1), XLII
New Fonland (1) vs. Seattle (1), XLII New England (0) vs. Seattle (1), XLIX

### SAFETIES

### Most Safeties, Game

Pittsburgh vs. Minnesota, IX; vs. Dal. Cowboys, X Chi. Bears vs. New England, XX N.Y. Giants vs. Denver, XXI; vs. New England, XLVI Buffalo vs. N.Y. Giants, XXV Arizona vs. Pittsburgh, XLIII San Francisco vs. Bal. Ravens, XLVII Seattle vs. Denver, XLVIII

### FIRST DOWNS

### Most First Downs, Game

- 37 New England vs. Atlanta, LI (OT)
- San Francisco vs. Miami, XIX
- New England vs. Carolina, XXXVIII New England vs. Philadelphia, LII

### Fewest First Downs, Game

1 First Downs, carrie 9 Minnesota vs. Pittsburgh, IX Miami vs. Washington, XVII 10 Dal. Cowboys vs. Bal. Colts, V Miami vs. Dal. Cowboys, VI 11 Denver vs. Dal. Cowboys, XII

N.Y. Giants vs. Bal. Ravens, XXXV Oak. Raiders vs. Tampa Bay, XXXVII Chi. Bears vs. Indianapolis, XLI Denver vs. Carolina, 50

Denver vs. Carolina, 50

Most First Downs, Both Teams, Game
54 New England (37) vs. Atlanta (17), LI (OT)
New England (29) vs. Philadelphia (25), LII
50 San Francisco (31) vs. Miami (19), XIX
Tennessee (27) vs. St.L. Rams (23), XXXIV
49 Buffalo (25) vs. Washington (24), XXVI

Fewest First Downs, Both Teams, Game

# Dal. Cowboys (10) vs. Bal. Colts (14), V

N.Y. Giants (11) vs. Bal. Ravens (13), XXXV Minnesota (9) vs. Pittsburgh (17), IX

27 Pittsburgh (13) vs. Dal. Cowboys (14), X

### RUSHING

### Most First Downs, Rushing, Game

16 San Francisco vs. Miami, XIX

Dal. Cowboys vs. Miami, VI

Washington vs. Miami, XVII San Francisco vs. Denver, XXIV Denver vs. Green Bay, XXXII



- Fewest First Downs, Rushing, Game

  1 New England vs. Chi. Bears, XX
  St.L. Rams vs. Tennessee, XXXIV Oak. Raiders vs. Tampa Bay, XXXVII New England vs. Seattle, XLIX
  - Minnesota vs. Kansas City, IV; vs. Pittsburgh, IX; vs. Oak. Raiders, XI Pittsburgh vs. Dal. Cowboys, XIII Miami vs. San Francisco, XIX N.Y. Giants vs. Bal. Ravens, XXXV
  - N.T. Gallis V.S. Dal. Rayells, XAXV
    Arizona vs. Pittsburgh, XLIII
    Denver vs. Seattle, XLVIII
    L.A. Rams vs. New England, LIII; vs. Cincinnati, LVI
    Miami vs. Dal. Cowboys, VI
    Billoddelbia vs. Oak, Paiders, VV
  - Philadelphia vs. Oak. Raiders, XV New England vs. Green Bay, XXXI Carolina vs. New England, XXXVIII Chi. Bears vs. Indianapolis, XLII New England vs. N.Y. Giants, XLII New Orleans vs. Indianapolis, XLIV Atlanta vs. New England, LI (OT)

- Most First Downs, Rushing, Both Teams, Game
  21 Washington (14) vs. Miami (7), XVII
  20 Kansas City (12) vs. San Francisco (8), LIV
  19 Washington (13) vs. Denver (6), XXII
  San Francisco (14) vs. Denver (5), XXIV
  Philadelphia (12) vs. Kansas City (7), LVII
  Founds First Downs, Purpling Apt. Torage Camp

### Fewest First Downs, Rushing, Both Teams, Game

- 6 Arizona (2) vs. Pittsburgh (4), XLIII Oak. Raiders (1) vs. Tampa Bay (6), XXXVIII New England (3) vs. N.Y. Giants (4), XLII L.A. Rams (2) vs. Cincinnati (5), LVI
- Bal. Colts (4) vs. Dal. Cowboys (4), V Pittsburgh (2) vs. Dal. Cowboys (6), XIII N.Y. Giants (2) vs. Bal. Ravens (6), XXXV Denver (2) vs. Seattle (6), XLVIII L.A. Rams (2) vs. New England (6), LIII

### **PASSING**

- Most First Downs, Passing, Game
  26 New England vs. Atlanta, LI (OT)
  23 New England vs. Philadelphia, LII
  - 21 New England vs. Seattle, XLIX

### Fewest First Downs, Passing, Game

- Denver vs. Dal. Cowboys, XII
   Miami vs. Washington, XVII
- Miami vs. Minnesota, VIII

- 4 Miami vs. Minnesota, VIII

  Most First Downs, Passing, Both Teams, Game

  42 New England (23) vs. Philadelphia (19), LII

  39 New England (26) vs. Atlanta (13), LI (OT)

  33 N.Y. Giants (18) vs. New England (15), XLVI

  Fewest First Downs, Passing, Both Teams, Game

  9 Denver (1) vs. Dal. Cowboys (8), XII

  10 Minnesota (5) vs. Pittsburgh (5), IX

  11 Dal. Cowboys (5) vs. Bal. Colts (6), V

  Miami (2) vs. Washington (9), XVII

### **PENALTY**

- Most First Downs, Penalty, Game
  6 Tampa Bay vs. Kansas City, LV
  - Bal. Colts vs. Dal. Cowboys, V Miami vs. Minnesota, VIII Cincinnati vs. San Francisco, XVI Buffalo vs. Dal. Cowboys, XXVII St.L. Rams vs. Tennessee, XXXIV Pittsburgh vs. Arizona, XLIII
    New England vs. Atlanta, LI (OT)
    New England vs. L.A. Rams, LIII
    Kansas City vs. Minnesota, IV
    Minnesota vs. Oak. Raiders, XI
    Puffelow, Workington, XVVI
  - Buffalo vs. Washington, XXVI Green Bay vs. Denver, XXXII N.Y. Giants vs. Bal. Ravens, XXXV St.L. Rams vs. New England, XXXVI Tampa Bay vs. Oak. Raiders, XXXVII

New England vs. Carolina, XXXVIII Denver vs. Seattle, XLVIII New England vs. Seattle, XLIX Carolina vs. Denver, 50
Kansas City vs. Tampa Bay, LV
Most First Downs, Penalty, Both Teams, Game

- Tampa Bay (6) vs. Kansas City (3), LV Cincinnati (4) vs. San Francisco (2), XVI
- St.L. Rams (4) vs. Tennessee (2), XXXIV
- Bal. Colts (4) vs. Dal. Cowboys (1), V Miami (4) vs. Minnesota (1), VIII Mlami (4) Vs. Minnesota (1), VIII
  Buffalo (3) vs. Washington (2), XXXVI
  Green Bay (3) vs. Denver (2), XXXVI
  New England (3) vs. Carolina (2), XXXVIII
  Pittsburgh (4) vs. Arizona (1), XLIII
  New England (3) vs. Denver (2), 50
  New England (4) vs. Aflasta (1), LL (CT) New England (4) vs. Atlanta (1), LI (OT)

### L.A. Rams (1) vs. New England (4), LIII Fewest First Downs, Penalty, Both Teams, Game 0 Dal. Cowboys vs. Miami, VI

- Dal. Cowboys vs. Miami, VI
  Miami vs. Washington, VII
  Dal. Cowboys vs. Pittsburgh, X
  Miami vs. San Francisco, XIX
  Pittsburgh vs. Seattle, XL
  Green Bay vs. Pittsburgh, XLV
  Green Bay (0) vs. Kansas City (1), I
  Miami (0) vs. Washington (1), XVII
  Cincinnati (0) vs. San Francisco (1)
- Cincinnati (0) vs. San Francisco (1), XXIII San Francisco (0) vs. Denver (1), XXIV Sain Francisco (U) vs. Deriver (1), XXVIII Dal. Cowboys (0) vs. Buffalo (1), XXVIII Dal. Cowboys (0) vs. Pittsburgh (1), XXX Denver (0) vs. Atlanta (1), XXXIII Chi. Bears (0) vs. Indianapolis (1), XLI New England (0) vs. N.Y. Giants (1), XLVI San Francisco (0) vs. Kansas City (1), LIV

### **NET YARDS GAINED RUSHING AND PASSING**

### Most Yards Gained, Game

- 613 New England vs. Philadelphia, LII
- 602 Washington vs. Denver, XXII 546 New England vs. Atlanta, LI (OT)

### Fewest Yards Gained, Game

- 119 Minnesota vs. Pittsburgh, IX
- 123 New England vs. Chi. Bears, XX
- 152 N.Y. Giants vs. Bal. Ravens, XXXV

- Most Yards Gained, Both Teams, Game 1,151 New England (613) vs. Philadelphia (538), LII

- 1,151 New England (613) vs. Frilladelphila (350), El 929 Washington (602) vs. Denver (327), XXII 890 New England (546) vs. Atlanta (344), LI (OT) Fewest Yards Gained, Both Teams, Game 396 N.Y. Giants (152) vs. Bal. Ravens (244), XXXV 452 Minnesota (119) vs. Pittsburgh (333), IX 481
  - Washington (228) vs. Miami (253), VII Denver (156) vs. Dal. Cowboys (325), XII

### RUSHING ATTEMPTS

### Most Attempts, Game

- 57 Pittsburgh vs. Minnesota, IX53 Miami vs. Minnesota, VIII
- Oak. Raiders vs. Minnesota, XI Washington vs. Miami, XVII

### Fewest Attempts, Game

- Miami vs. San Francisco, XIX
- 11 New England vs. Chi. Bears, XX
  Oak. Raiders vs. Tampa Bay, XXXVII
  12 Arizona vs. Pittsburgh, XLIII
  Most Attempts, Both Teams, Game

- Washington (52) vs. Miami (29), XVII Pittsburgh (57) vs. Minnesota (21), IX Oak. Raiders (52) vs. Minnesota (26), XI
- Miami (53) vs. Minnesota (24), VIII
- Pittsburgh (46) vs. Dal. Cowboys (31), X



### Fewest Attempts, Both Teams, Game

- 36 Green Bay (13) vs. Pittsburgh (23), XLV
- Arizona (12) vs. Pittsburgh (25), XLIII New Orleans (18) vs. Indianapolis (19), XLIV
- 42 New England (16) vs. N.Y. Giants (26), XLII

### YARDS GAINED

### Most Yards Gained, Game

- 280 Washington vs. Denver, XXII
- 276 Washington vs. Miami, XVII
- 266 Oak. Raiders vs. Minnesota, XI Fewest Yards Gained, Game

### 7 New England vs. Chi. Bears, XX

- 17 New England vs. Clin. Bears, XX 17 Minnesota vs. Pittsburgh, IX 19 Oak. Raiders vs. Tampa Bay, XXXVII Most Yards Gained, Both Teams, Game

  - 377 Washington (280) vs. Denver (97), XXII
     372 Washington (276) vs. Miami (96), XVII
     338 N.Y. Giants (172) vs. Buffalo (166), XXV
- Fewest Yards Gained, Both Teams, Game
- 91 Arizona (33) vs. Pittsburgh (58), XLIII
  - 122 L.A. Rams (43) vs. Cincinnati (79), LVI
  - 136 New England (45) vs. N.Y. Giants (91), XLII

### **AVERAGE GAIN**

### Highest Average Gain, Game

- 7.00 L.A. Raiders vs. Washington, XVIII (33-231) Washington vs. Denver, XXII (40-280)
  6.64 Buffalo vs. N.Y. Giants, XXV (25-166)
- 6.41 San Francisco vs. Kansas City, LIV (22-141)
- Lowest Average Gain, Game

  - 0.64 New England vs. Chi. Bears, XX (11-7) 0.81 Minnesota vs. Pittsburgh, IX (21-17) 1.73 Oak. Raiders vs. Tampa Bay, XXXVII (11-19)

### **TOUCHDOWNS**

### Most Touchdowns, Rushing, Game

- Chi. Bears vs. New England, XX
   Denver vs. Green Bay, XXXII
   Green Bay vs. Kansas City, I
- Miami vs. Minnesota, VIII San Francisco vs. Denver, XXIV
  - Denver vs. Atlanta, XXXIII Philadelphia vs. Kansas City, LVII Oak. Raiders vs. Minnesota, XI
- Pittsburgh vs. L.A. Rams, XIV L.A. Raiders vs. Washington, XVIII
  - San Francisco vs. Miami, XIX N.Y. Giants vs. Denver, XXI

  - Washington vs. Denver, XXII; vs. Buffalo, XXVI Buffalo vs. N.Y. Giants, XXV
- Dal. Cowboys vs. Buffalo, XXVIII; vs. Pittsburgh, XXX Tennessee vs. St.L. Rams, XXXIV
- Pittsburgh vs. Seattle, XL
- San Francisco vs. Bal. Ravens, XLVII
- New England vs. Atlanta, LI (OT)
- Kansas City vs. San Francisco, LIV Fewest Touchdowns, Rushing, Game

# 0 By 39 teams Most Touchdowns, Rushing, Both Teams, Game

- 4 Miami (3) vs. Minnesota (1), VIII Chi. Bears (4) vs. New England (0), XX San Francisco (3) vs. Denver (1), XXIV Denver (4) vs. Green Bay (0), XXXII
- Philadelphia (3) vs. Kansas City (1), LVII
- In 11 games

### Fewest Touchdowns, Rushing, Both Teams, Game

- Pittsburgh vs. Dal. Cowboys, X
   Oak. Raiders vs. Philadelphia, XV Cincinnati vs. San Francisco, XXIII Cincinnati vs. L.A. Rams, LVI
- 1 In 21 games

### **PASSING ATTEMPTS**

### Most Passes Attempted, Game

- 63 New England vs. Atlanta, LI (OT)
- 59 Buffalo vs. Washington, XXVI55 S.D. Chargers vs. San Francisco, XXIX

# Fewest Passes Attempted, Game 7 Miami vs. Minnesota, VIII 11 Miami vs. Washington, VII

# 14 Pittsburgh vs. Minnesota, IX Most Passes Attempted, Both Teams, Game

- 93 S.D. Chargers (55) vs. San Francisco (38), XXIX New England (49) vs. Philadelphia (44), LII 92 Buffalo (59) vs. Washington (33), XXVI 86 New England (63) vs. Atlanta (23), LI (OT)

- Fewest Passes Attempted, Both Teams, Game
  35 Miami (7) vs. Minnesota (28), VIII
  39 Miami (11) vs. Washington (28), VII
  40 Pittsburgh (14) vs. Minnesota (26), IX
  Miami (17) vs. Washington (23), XVII

### COMPLETIONS

### Most Passes Completed, Game

- 43 New England vs. Atlanta, LI (OT)
  37 New England vs. Seattle, XLIX
  34 Denver vs. Seattle, XLVIII
  Fewest Passes Completed, Game
  4 Miami vs. Washington, XVII

- Miami vs. Minnesota, VIII
- 8 Miami vs. Washington, VII Denver vs. Dal. Cowboys, XII

### Most Passes Completed, Both Teams, Game

- 63 New Orleans (32) vs. Indianapolis (31), XLIV
  60 New England (43) vs. Atlanta (17), LI (OT)
  57 N.Y. Giants (30) vs. New England (27), XLVI
  Philadelphia (29) vs. New England (28), LII
  Fewest Passes Completed, Both Teams, Game

- 19 Miami (4) vs. Washington (15), XVII
- 20 Pittsburgh (9) vs. Minnesota (11), IX

### 22 Miami (8) vs. Washington (14), VII

### **COMPLETION PERCENTAGE**

# Highest Completion Percentage, Game (20 attempts) 88.0 N.Y. Giants vs. Denver, XXI (25-22)

- New Orleans vs. Indianapolis, XLIV (39-32)
- 77.8 Kansas City vs. Philadelphia, LVII (27-21)

# Lowest Completion Percentage, Game (20 attempts) 32.0 Denver vs. Dal. Cowboys, XII (25-8)

- 37.9 Denver vs. San Francisco, XXIV (29-11)
- Denver vs. Washington, XXII (39-15) N.Y. Giants vs. Bal. Ravens, XXXV (39-15)

### YARDS GAINED

### Most Yards Gained, Game

- 500 New England vs. Philadelphia, LII
- New England vs. Atlanta, LI (OT)
- St.L. Rams vs. Tennessee, XXXIV

# 407 St.L. Rams vs. Iennessee, XXXIV Fewest Yards Gained, Game 35 Denver vs. Dal. Cowboys, XII 63 Miami vs. Minnesota, VIII 69 Miami vs. Washington, VII Most Yards Gained, Both Teams, Game 874 New England (500) vs. Philadelphia (374), LII 422 New England (440) w. Albotta (240) LI (CT)

- 682 New England (442) vs. Atlanta (240), LI (OT) 649 New England (354) vs. Carolina (295), XXXVIII

### Fewest Yards Gained, Both Teams, Game

- 156 Miami (69) vs. Washington (87), VII
- Pittsburgh (84) vs. Minnesota (102), IX Miami (80) vs. Washington (124), XVII



### TIMES SACKED

### Most Times Sacked, Game

- Dal. Cowboys vs. Pittsburgh, X New England vs. Chi. Bears, XX Carolina vs. Denver, 50 Cincinnati vs. L.A. Rams, LVI
- Kansas City vs. Green Bay, I Washington vs. L.A. Raiders, XVIII
- Washington vs. L.A. Raidels, XVIII
  Denver vs. San Francisco, XXIV
  Dal. Cowboys vs. Denver, XII; vs. Pittsburgh, XIII
  Cincinnati vs. San Francisco, XVI; XXIII
  Denver vs. Washington, XXII; vs. Carolina, 50
  Buffalo vs. Washington, XXVI Green Bay vs. New England, XXXI New England vs. Green Bay, XXXI; vs. N.Y. Giants, XLII; vs. Atlanta, LI (OT) Oak. Raiders vs. Tampa Bay, XXXVIII

Atlanta vs. New England, LI (OT)

### Fewest Times Sacked, Game

I Ilmes Sacked, came

O Bal. Colts vs. N.Y. Jets, III; vs. Dal. Cowboys, V
Minnesota vs. Pittsburgh, IX
Pittsburgh vs. L.A. Rams, XIV
Philadelphia vs. Oak. Raiders, XV
Morbitators vs. Pitfals, XVVII Washington vs. Buffalo, XXVI Denver vs. Green Bay, XXXII; vs. Atlanta, XXXIII Tampa Bay vs. Oak. Raiders, XXXVII New England vs. Carolina, XXXVIII Indianapolis vs. New Orleans, XLIV Seattle vs. Denver, XLVIII Philadelphia vs. New England, LII Kansas City vs. Philadelphia, LVII

# 1 By 24 teams Most Times Sacked, Both Teams, Game

- 12 Carolina (7) vs. Denver (5), 50 10 New England (7) vs. Chi. Bears (3), XX Green Bay (5) vs. New England (5), XXXI
- Green Bay (5) vs. New England (5), xAI New England (5) vs. Atlanta (5), LI (OT) Kansas City (6) vs. Green Bay (3), I Dal. Cowboys (7) vs. Pittsburgh (2), X Dal. Cowboys (5) vs. Denver (4), XII Dal. Cowboys (5) vs. Pittsburgh (4), XIII Cincinnati (5) vs. San Francisco (4), XXIII Cincinnati (7) vs. LA Pages (2) LVIII Cincinnati (7) vs. L.A. Rams (2), LVI

### Fewest Times Sacked, Both Teams, Game

- Philadelphia (0) vs. Oak. Raiders (1), XV Denver (0) vs. Green Bay (1), XXXII Indianapolis (0) vs. New Orleans (1), XLIV Seattle (0) vs. Denver (1), XLVIII
- Bealue (J) Vs. Deriver (I), AUVIII

  Bal. Colts (O) vs. N.Y. Jets (2), III

  Bal. Colts (O) vs. Dal. Cowboys (2), V

  Minnesota (O) vs. Pittsburgh (2), IX

  Deniver (V) vs. Atlanta (2), XYVIII Denver (0) vs. Atlanta (2), XXXIII Chi. Bears (1) vs. Indianapolis (1), XLI Kansas City (0) vs. Philadelphia (2), LVII

### **TOUCHDOWNS**

- Most Touchdowns, Passing, Game
  6 San Francisco vs. S.D. Chargers, XXIX
  5 San Francisco vs. Denver, XXIV

  - Pittsburgh vs. Dal. Cowboys, XIII Washington vs. Denver, XXII Dal. Cowboys vs. Buffalo, XXVII New England vs. Seattle, XLIX Philadelphia vs. New England, LII

### Fewest Touchdowns, Passing, Game

0 By 24 teams

- Most Touchdowns, Passing, Both Teams, Game
  7 Pittsburgh (4) vs. Dal. Cowboys (3), XIII
  San Francisco (6) vs. S.D. Chargers (1), XXIX Philadelphia (4) vs. New England (3), LII Carolina (3) vs. New England (3), XXXVIII
  - New England (4) vs. Seattle (2), XLIX

Washington (4) vs. Denver (1), XXII San Francisco (5) vs. Denver (0), XXIV Dal. Cowboys (4) vs. Buffalo (1), XXVII Philadelphia (3) vs. New England (2), XXXIX Green Bay (3) vs. Pittsburgh (2), XLV L.A. Rams (3) vs. Cincinnati (2), LVI

Fewest Touchdowns, Passing, Both Teams, Game 0 N.Y. Jets vs. Bal. Colts, III Miami vs. Minnesota, VIII Buffalo vs. Dal. Cowboys, XXVIII Denver vs. Carolina, 50 L.A. Rams vs. New England, LIII 1 In seven games

### INTERCEPTIONS BY

- Most Interceptions By, Game
  5 Tampa Bay vs. Oak. Raiders, XXXVII
  4 N.Y. Jets vs. Bal. Colts, III
  Dal. Cowboys vs. Denver, XII Washington vs. Buffalo, XXVI Dal. Cowboys vs. Buffalo, XXVII Green Bay vs. New England, XXXI Bal. Ravens vs. N.Y. Giants, XXXV
  - By 13 teams

- Most Interceptions By, Both Teams, Game
  6 Bal. Colts (3) vs. Dal. Cowboys (3), V
  Tampa Bay (5) vs. Oak. Raiders (1), XXXVII
  - Washington (4) vs. Buffalo (1), XXVI In 11 games

# Fewest Interceptions By, Both Teams, Game 0 Buffalo vs. N.Y. Giants, XXV

- St.L. Rams vs. Tennessee, XXXIV Kansas City vs. Philadelphia, LVII
- Oak. Raiders (0) vs. Green Bay (1), II Miami (0) vs. Dal. Cowboys (1), VI Minnesota (0) vs. Miami (1), VIII Minnesota (J) vs. Miami (J), VIII
  N.Y. Giants (D) vs. Denver (1), XXI
  Cincinnati (0) vs. San Francisco (1), XXIII
  New England (0) vs. Carolina (1), XXXVIII
  N.Y. Giants (0) vs. New England (1), XLII
  Indianapolis (0) vs. New Orleans (1), XLIV
  New England (0) vs. N.Y. Giants (1), XLIV
  See England (0) vs. N.Y. Giants (1), XLIV San Francisco (0) vs. Bal. Ravens (1), XLVII New England (0) vs. Atlanta (1), LI (OT) Philadelphia (0) vs. New England (1), LII

### YARDS GAINED

### Most Yards Gained, Game

- Tampa Bay vs. Oak. Raiders, XXXVII Denver vs. Atlanta, XXXIII
- 100 Pittsburgh vs. Arizona, XLIII

### Most Yards Gained, Both Teams, Game

- 184
- 137
- Sadilled, both realis, adhle Tampa Bay (172) vs. Oak. Raiders (12), XXXVII Denver (136) vs. Atlanta (1), XXXIII Seattle (76) vs. Pittsburgh (24), XL Indianapolis (94) vs. Chi. Bears (6), XLI

### **TOUCHDOWNS**

### Most Touchdowns, Game

- Tampa Bay vs. Oak. Raiders, XXXVII Green Bay vs. Oak. Raiders, II Oak. Raiders vs. Minnesota, XI L.A. Raiders vs. Washington, XVIII Chi. Bears vs. New England, XX Bal. Ravens vs. N.Y. Giants, XXXV New England vs. St.L. Rams, XXXVI Indianapolis vs. Chi. Bears, XLI Pittsburgh vs. Arizona, XLIII New Orleans vs. Indianapolis, XLIV Green Bay vs. Pittsburgh, XLV Seattle vs. Denver, XLVIII Atlanta vs. New England, LI



### **PUNTING**

### Most Punts, Game

- N.Y. Giants vs. Bal. Ravens, XXXV
- 10 Bal. Ravens vs. N.Y. Giants, XXXV
- Dal. Cowboys vs. Bal. Colts, V L.A. Rams vs. New England, LIII

### Fewest Punts, Game

- 0 New England vs. Philadelphia, LII
- Atlanta vs. Denver, XXXIII Denver vs. Atlanta, XXXIII Seattle vs. Denver, XLVIII

Philadelphia vs. New England, LII Pittsburgh vs. L.A. Rams, XIV Pittsburgh vs. L.A. Rams, XIV
Denver vs. N.Y. Giants, XXI; vs. Seattle, XLVIII
St.L. Rams vs. Tennessee, XXXIV
Indianapolis vs. New Orleans, XLIV
New Orleans vs. Indianapolis, XLIV
Kansas City vs. San Francisco, LIV
San Francisco vs. Kansas City, LIV
Kansas City vs. Philadelphia, LVII
Philadelphia vs. Kansas City, LVII
S Roth Teams Game

### Most Punts, Both Teams, Game

- 21 N.Y. Giants (11) vs. Bal. Ravens (10), XXXV 15 Washington (8) vs. L.A. Raiders (7), XVIII New England (8) vs. Green Bay (7), XXXI Denver (8) vs. Carolina (7), 50 14 L.A. Rams (9) vs. New England (5), LIII Fewest Punts, Both Teams, Game

- New England (0) vs. Philadelphia (1), LII
   Atlanta (1) vs. Denver (1), XXXIII
   Seattle (1) vs. Denver (2), XLVIII

- AVERAGE YARDAGE
  Highest Average, Game (4 punts)
  50.17 Seattle vs. Pittsburgh, XL (6-301)
  49.00 New England vs. Seattle, XLIX (4-196)
- 48.75 S.D. Chargers vs. San Francisco, XXIX (4-195)

- Lowest Average, Game (4 punts)
  31.00 Tampa Bay vs. Oak. Raiders, XXXVII (5-155)
  31.20 Washington vs. Miami, VII (5-156)

  - 32.38 Washington vs. L.A. Raiders, XVIII (8-259)

### **PUNT RETURNS**

### Most Punt Returns, Game

- 6 Washington vs. Miami, XVII Green Bay vs. New England, XXXI
- 5 By seven teams

### Fewest Punt Returns, Game

Punt Returns, Game
0 Minnesota vs. Miami, VIII
Buffalo vs. N.Y. Giants, XXV
Washington vs. Buffalo, XXVI
Denver vs. Green Bay, XXXII
Green Bay vs. Denver, XXXIII
Atlanta vs. Denver, XXXIII
Denver vs. Atlanta YXVIII Denver vs. Atlanta, XXXIII New England vs. N.Y. Giants, XLVI Seattle vs. Denver, XLVIII New England vs. Philadelphia, LII Philadelphia vs. New England, LII Kansas City vs. San Francisco, LIV Tampa Bay vs. Kansas City, LV

# 1 By 31 teams Most Punt Returns, Both Teams, Game

- 10 Green Bay (6) vs. New England (4), XXXI
- Pittsburgh (5) vs. Minnesota (4), IX

9 Pittsburgh (5) vs. Minnesota (4), IX
8 Green Bay (5) vs. Oak. Raiders (3), II
Bal. Colts (5) vs. Dal. Cowboys (3), V
Washington (6) vs. Miami (2), XVII
N.Y. Giants (5) vs. Bal. Ravens (3), XXXV
Fewest Punt Returns, Both Teams, Game
0 Denver vs. Green Bay, XXXII
Atlanta vs. Denver, XXXIII
New England vs. Philadelphia, LII
1 New England (0) vs. N.Y. Giants (1), XLVI
Seattle (0) vs. Denver (1), XLVIII
Kansas City (0) vs. San Francisco (1), LIV
Tampa Bay (0) vs. Kansas City (1), IV Tampa Bay (0) vs. Kansas City (1), LV

Dal. Cowboys (1) vs. Miami (1), VI Denver (1) vs. N.Y. Giants (1), XXI Buffalo (0) vs. N.Y. Giants (2), XXV Buffalo (1) vs. Dal. Cowboys (1), XXVIII Indianapolis (1) vs. New Orleans (1), XLIV

### YARDS GAINED

- Most Yards Gained, Game 90 Green Bay vs. New England, XXXI
  - 77 Kansas City vs. Philadelphia, LVII61 Denver vs. Carolina, 50

### Fewest Yards Gained, Game

- Dal. Cowboys vs. Miami, VI Tennessee vs. St.L. Rams, XXXIV
- 0 By 23 teams

- Most Yards Gained, Both Teams, Game
  120 Green Bay (90) vs. New England (30), XXXI
  112 Kansas City (77) vs. Philadelphia (35), LVII
  80 N.Y. Giants (46) vs. Bal. Ravens (34), XXXV
  Fewest Yards Gained, Both Teams, Game

### 0 Denver vs. Green Bay, XXXII

Atlanta vs. Denver, XXXIII New England vs. Philadelphia, LII Kansas City vs. San Francisco, LIV Tampa Bay vs. Kansas City, LV Indianapolis (0) vs. New Orleans (4), XLIV Green Bay (0) vs. Pittsburgh (5), XLV

### **AVERAGE RETURN**

### Highest Average, Game (3 returns)

- 18.7 San Francisco vs. Cincinnati, XXIII (3-56)
- 15.0 Green Bay vs. New England, XXXI (6-90)14.0 Indianapolis vs. Chi. Bears, XLI (3-42)

### **TOUCHDOWNS**

### Most Touchdowns, Game

None

### KICKOFF RETURNS

### Most Kickoff Returns, Game

- Denver vs. San Francisco, XXIV Oak. Raiders vs. Tampa Bay, XXXVII
- S.D. Chargers vs. San Francisco, XXIX

# 7 By eight teams Fewest Kickoff Returns, Game

- Nickoff Returns, Game
   Seattle vs. New England, XLIX
   Cincinnati vs. L.A. Rams, LVI
   Kansas City vs. Philadelphia, LVII
   N.Y. Jets vs. Bal. Colts, III
   L.A. Raiders vs. Washington, XVIII
   Washington vs. Buffalo, XXVI
   New England vs. Atlanta, LI (OT) L.A. Rams vs. New England, LIII New England vs. L.A. Řams, LIII L.A. Rams vs. Cincinnati, LVI
  - Philadelphia vs. Kansas City, LVII
- 2 By 13 teams

### Most Kickoff Returns, Both Teams, Game

### 13 Oak. Raiders (9) vs. Tampa Bay (4), XXXVII

- Denver (9) vs. San Francisco (3), XXIV S.D. Chargers (8) vs. San Francisco (4), XXIX L.A. Rams (6) vs. Pittsburgh (5), XIV
- 11 L.A. Rams (6) vs. Pittsburgh (5), XIV
  Miami (7) vs. San Francisco (4), XIX
  New England (7) vs. Chi. Bears (4), XX
  Green Bay (6) vs. Denver (5), XXXII
  Fewest Kickoff Returns, Both Teams, Game
  1 Cincinnati (0) vs. L.A. Rams (1), LVI
  Kansas City (0) vs. Philadelphia (1), LVII
  2 L.A. Rams (1) vs. New England (1), LIII
  3 Seattle (0) vs. New England (3), XLIX

### YARDS GAINED

### Most Yards Gained, Game

- 244 S.D. Chargers vs. San Francisco, XXIX
- Atlanta vs. Denver, XXXIII
- 222 Miami vs. Washington, XVII



### Fewest Yards Gained, Game

Seattle vs. New England, XLIX Cincinnati vs. L.A. Řams, LVI Kansas City vs. Philadelphia, LVII

11 Philadelphia vs. Kansas City, LVII16 Washington vs. Buffalo, XXVI

Most Yards Gained, Both Teams, Game
312 Bal. Ravens (206) vs. San Francisco (106), XLVII
292 S.D. Chargers (244) vs. San Francisco (48), XXIX
289 Green Bay (154) vs. New England (135), XXXI
Fewest Yards Gained, Both Teams, Game

- 11 Kansas City (0) vs. Philadelphia (11), LVII
- Cincinnati (0) vs. L.A. Rams (17), LVI
- Seattle (0) vs. New England (49), XLIX

### **AVERAGE GAIN**

### Highest Average, Game (3 returns)

- 44.0 Cincinnati vs. San Francisco, XXIII (3-132)
- 41.2 Bal. Ravens vs. San Francisco, XLVII (5-206)
- 38.5 Green Bay vs. New England, XXXI (4-154)

### **TOUCHDOWNS**

Most Touchdowns, Game
1 Miami vs. Washington, XVII Cincinnati vs. San Francisco, XXIII S.D. Chargers vs. San Francisco, XXIX Green Bay vs. New England, XXXI Atlanta vs. Denver, XXXIII Bal. Ravens vs. N.Y. Giants, XXXV N.Y. Giants vs. Bal. Ravens, XXXV Chi. Bears vs. Indianapolis, XLI Bal. Ravens vs. San Francisco, XLVII Seattle vs. Denver, XLVIII

### Most Touchdowns, Both Teams, Game

2 Bal. Ravens (1) vs. N.Y. Giants (1), XXXV

### **PENALTIES**

### Most Penalties, Game

- 12 Dal. Cowboys vs. Denver, XII Carolina vs. New England, XXXVIII Carolina vs. Denver, 50 11 Arizona vs. Pittsburgh, XLIII
- Kansas City vs. Tampa Bay, LV
- Dal. Cowboys vs. Bal. Colts, V Seattle vs. Denver, XLVIII

### Fewest Penalties, Game

- 0 Miami vs. Dal. Cowboys, VI Pittsburgh vs. Dal. Cowboys, X Denver vs. San Francisco, XXIV Atlanta vs. Denver, XXXIII Green Bay vs. Oak. Raiders, II
- Miami vs. Minnesota, VIII; vs. San Francisco, XIX Buffalo vs. Dal. Cowboys, XXVIII New England vs. Philadelphia, LII
- 2 By eight teams

### Most Penalties, Both Teams, Game

- 20 Dal. Cowboys (12) vs. Denver (8), XII
- Carolina (12) vs. New England (8), XXXVIII

  Rarizona (11) vs. Pittsburgh (7), XLIII

  Carolina (12) vs. Denver (6), 50

  Cincinnati (8) vs. San Francisco (8), XVI

  Green Bay (9) vs. Denver (7), XXXII

  Carolina (12) vs. Denver (7), XXXII

  Carolina (12) vs. Denver (7), XXXII

- Fewest Penalties, Both Teams, Game
  2 Pittsburgh (0) vs. Dal. Cowboys (2), X
  - Miami (0) vs. Dal. Cowboys (3), VI Miami (1) vs. San Francisco (2), XIX
  - Denver (0) vs. San Francisco (4), XXIV Atlanta (0) vs. Denver (4), XXXIII

### YARDS PENALIZED

### Most Yards Penalized, Game

- 133 Dal. Cowboys vs. Bal. Colts, V
- 122 Pittsburgh vs. Minnesota, IX 120 Kansas City vs. Tampa Bay, LV

- Fewest Yards Penalized, Game 0 Miami vs. Dal. Cowboys, VI Pittsburgh vs. Dal. Cowboys, X Denver vs. San Francisco, XXIV Atlanta vs. Denver, XXXIII
  - Miami vs. Minnesota, VIII
  - New England vs. Philadelphia, LII

### Most Yards Penalized, Both Teams, Game

- Dal. Cowboys (133) vs. Bal. Colts (31), V
   Arizona (106) vs. Pittsburgh (56), XLIII
- 159 Kansas City (120) vs. Tampa Bay (39), LV

# Fewest Yards Penalized, Both Teams, Game 15 Miami (0) vs. Dal. Cowboys (15), VI

- Nilami (10) vs. Dal. Cowboys (20), X Miami (10) vs. Dal. Cowboys (20), X Miami (10) vs. San Francisco (10), XIX 38 Denver (0) vs. San Francisco (38), XXIV

### **FUMBLES**

### Most Fumbles, Game

- 8 Buffalo vs. Dal. Cowboys, XXVII
- Dal. Cowboys vs. Denver, XII Buffalo vs. Washington, XXVI

### 5 Bal. Colts vs. Dal. Cowboys, V

### Fewest Fumbles, Game

0 By 29 teams

### Most Fumbles, Both Teams, Game

- 12 Buffalo (8) vs. Dal. Cowboys (4), XXVII
- 10 Dal. Cowboys (6) vs. Denver (4), XII
  8 Dal. Cowboys (4) vs. Pittsburgh (4), X
  Fewest Fumbles, Both Teams, Game
  0 L.A. Rams vs. Pittsburgh, XIV

- Green Bay vs. New England, XXXI Pittsburgh vs. Seattle, XL Indianapolis vs. New Orleans, XLIV Seattle vs. New England, XLIX Cincinnati vs. L.A. Řams, LVI
- Oak. Raiders (0) vs. Minnesota (1), XI
  Oak. Raiders (0) vs. Philadelphia (1), XV
  Denver (0) vs. Washington (1), XXII
  N.Y. Giants (0) vs. Buffalo (1), XXVII
  Denver (0) vs. Atlanta (1), XXXIII
  Philadelphia (1) vs. May England (1) Philadelphia (0) vs. New England (1), LII

### 2 In 14 games Most Fumbles Lost, Game

- Buffalo vs. Dal. Cowboys, XXVII
- Bal. Colts vs. Dal. Cowboys, V Denver vs. Dal. Cowboys, XII New England vs. Chi. Bears, XX
- Chi. Bears vs. Indianapolis, XLI

# Carolina vs. Denver, 50 Most Fumbles Lost, Both Teams, Game

- Buffalo (5) vs. Dal. Cowboys (2), XXVII
- Denver (4) vs. Dal. Cowboys (2), XII
- New England (4) vs. Chi. Bears (2), XX Bal. Colts (4) vs. Dal. Cowboys (1), V Chi. Bears (3) vs. Indianapolis (2), XLI



### Fewest Fumbles Lost, Both Teams, Game

Green Bay vs. Kansas City, I Dal. Cowboys vs. Pittsburgh, X Los Angeles vs. Pittsburgh, XIV Denver vs. N.Y. Giants, XXI; vs. Washington, XXII Buffalo vs. N.Y. Giants, XXV S.D. Chargers vs. San Francisco, XXIX Dal. Cowboys vs. Pittsburgh, XXX Green Bay vs. New England, XXXI St.L. Rams vs. Tennessee, XXXIV Oak. Raiders vs. Tampa Bay, XXXVII Pittsburgh vs. Seattle, XL Indianapolis vs. New Orleans, XLIV New England vs. N.Y. Giants, XLVI Seattle vs. New England, XLIX L.A. Rams vs. New England, LIII Kansas City vs. San Francisco, LIV Tampa Bay vs. Kansas City, LV Cincinnati vs. L.A. Rams, LVI

- Most Fumbles Recovered, Game 8 Dal. Cowboys vs. Denver, XII (4 own, 4 opp)
  - 6 Dal. Cowboys vs. Buffalo, XXVII (1 own, 5 opp) Chi. Bears vs. New England, XX (1 own, 4 opp) Denver vs. Carolina, 50 (2 own, 3 opp)

### **TURNOVERS**

(Number of times losing the ball on interceptions and fumbles.) Most Turnovers, Game

- 9 Buffalo vs. Dal. Cowboys, XXVII
- Denver vs. Dal. Cowboys, XII
- 7 Bal. Colts vs. Dal. Cowboys, V

### Fewest Turnovers, Game

 Green Bay vs. Oak. Raiders, II Miami vs. Minnesota, VIII Pittsburgh vs. Dal. Cowboys, X Oak. Raiders vs. Minnesota, XI; vs. Philadelphia, XV N.Y. Giants vs. Denver, XXI; vs. Buffalo, XXV San Francisco vs. Denver, XXIV;

vs. S.D. Chargers, XXIX Buffalo vs. N.Y. Giants, XXV Dal. Cowboys vs. Pittsburgh, XXX Green Bay vs. New England, XXXI St.L. Rams vs. Tennessee, XXXIV Tennessee vs. St.L. Rams, XXXIV Bal. Ravens vs. N.Y. Giants, XXXV New England vs. St.L. Rams, XXXVI New Orleans vs. Indianapolis, XLIV Green Bay vs. Pittsburgh, XLV N.Y. Giants vs. New England, XLVI Seattle vs. Denver, XLVĬII Tampa Bay vs. Kansas City, LV Cincinnati vs. L.A. Rams, LVI Kansas City vs. Philadelphia, LVII

# 1 By many teams Most Turnovers, Both Teams, Game

- 11 Bal. Colts (7) vs. Dal. Cowboys (4), V Buffalo (9) vs. Dal. Cowboys (2), XXVII 10 Denver (8) vs. Dal. Cowboys (2), XII
- New England (6) vs. Chi. Bears (2), XX
- Chi. Bears (5) vs. Indianapolis (3), XLI

### Fewest Turnovers, Both Teams, Game

- 0 Buffalo vs. N.Y. Giants, XXV
- St.L. Rams vs. Tennessee, XXXIV N.Y. Giants (0) vs. Denver (1), XXI New Orleans (0) vs. Indianapolis (1), XLIV N.Y. Giants (0) vs. New England (1), XLVI Kansas City (0) vs. Philadelphia (1), LVII
- Green Bay (1) vs. Kansas City (1), I Miami (0) vs. Minnesota (2), VIII Cincinnati (1) vs. San Francisco (1), XXIII Carolina (1) vs. New England (1), XXXVIII
  New England (1) vs. N.Y. Giants (1), XLII
  New England (1) vs. Philadelphia (1), LII L.A. Rams (1) vs. New England (1), LIII Tampa Bay (0) vs. Kansas City (2), LV Cincinnati (0) vs. L.A. Rams (2), LVI



672







Compiled by Elias Sports Bureau

Throughout this all-time postseason record section, the following abbreviations are used to indicate various levels of postseason games:

Super Bowl (1966 to date)

NFC-D

AFC AFC Championship Game (1970 to date) or AFL Championship Game (1960-69)

NFC NFC Championship Game (1970 to date) or NFL

Championship Game (1933-69)

AFC Divisional Playoff Game (1970 to date), AFC Second-AFC-D Round Playoff Game (1982), AFL Inter-Divisional Playoff Game (1969), or special playoff game to break tie for AFL Division Championship (1963, 1968)

NFC Divisional Playoff Game (1970 to date), NFC Second-Round Playoff Game (1982), NFL Conference Champi-

onship Game (1967-69), or special playoff game to break tie for NFL Division or Conference Championship (1941, 1943, 1947, 1950, 1952, 1957, 1958, 1965)

AFC First-Round Playoff Game (1978 to date) NFC First-Round Playoff Game (1978 to date)

Year indicates season in which game took place and does not necessarily reflect calendar vear.

### POSTSEASON GAME COMPOSITE STANDINGS

	W	L	PCT.	PTS.	OP			
New England Patriots*	37	22	.627	1,433	1,249			
San Francisco 49ers	36	23	.610	1,468	1,221			
Green Bay Packers	36	25	.590	1,523	1,311			
Baltimore Ravens	16	12	.571	586	483			
Pittsburgh Steelers	36	27	.571	1,499	1,391			
Las Vegas Raiders**	25	20	.556	1,061	850			
Denver Broncos	23	19	.548	906	1,044			
Dallas Cowboys	36	30	.545	1,537	1,286			
Washington Commanders***	23	20	.535	874	797			
Carolina Panthers	9	8	.529	389	367			
Jacksonville Jaguars	8	8	.500	388	414			
Tampa Bay Buccaneers	11	11	.500	425	433			
Philadelphia Eagles	25	25	.500	1,033	931			
Los Angeles Rams††	26	27	.491	997	1,155			
New York Giants	25	26	.490	916	989			
Kansas City Chiefs#	20	21	.488	922	943			
New York Jets	12	13	.480	510	508			
Indianapolis Colts****	23	25	.479	976	1,030			
Miami Dolphins	20	22	.476	832	939			
Buffalo Bills	18	20	.474	898	872			
Seattle Seahawks	17	19	.472	830	803			
Chicago Bears	17	20	.459	775	763			
New Orleans Saints	10	13	.435	564	619			
Tennessee Titans†††	17	23	.425	716	917			
Atlanta Falcons	10	14	.417	543	592			
Arizona Cardinals†	7	10	.412	373	491			
Minnesota Vikings	21	31	.404	1,015	1,191			
Houston Texans	4	6	.400	194	253			
Los Angeles Chargers++++	12	19	.387	613	715			
Cincinnati Bengals	10	16	.385	499	565			
Cleveland Browns	12	21	.364	694	787			
Detroit Lions	7	13	.350	419	499			
* Two games played when franchise was in Boston (won 26-8, lost 51-10).								

- 12 games played when franchise was in Los Angeles (won 6, lost 6, 268 points scored, 224 points allowed), 32 games played when franchise was in Oakland (won 19, lost 13, 774 points scored, 600 points allowed).
- \*\*\* One game played when franchise was in Boston (lost 21-6).
  \*\*\* 15 games played when franchise was in Baltimore (won 8, lost 7, 264 points scored, 262 points allowed).
- † Two games played when franchise was in Chicago (won 28-21, lost 7-0), three games played when franchise was in St. Louis (lost 30-14, lost 35-23, lost 41-
- †† One game played when franchise was in Cleveland (won 15-14), 10 games played when franchise was in St. Louis (won 6, lost 4, 269 points scored, 247 points allowed).
- ††† '22 games played when franchise was in Houston and known as the Oilers (won 9, lost 13, 371 points scored, 533 points allowed).
- †††† 27 games played when franchise was in San Diego (won 11, lost 16, 516 points allowed, 602 points allowed). # One game played when franchise was Dallas Texans (won 20-17).

### INDIVIDUAL RECORDS

### **SERVICE**

### Most Games, Career

- 48 Tom Brady, New England-Tampa Bay (SB 10, AFC 13, AFC-D 15. AFC-FR 4. NFC 1. NFC-D 2. NFC-FR 3)
- 32 Adam Vinatieri, New England-Indianapolis (SB 5, AFC 6, AFC-D 11, AFC-FR 10)
- 29 Jerry Rice, San Francisco-Oak. Raiders-Seattle (SB 4, NFC 6, AFC 1, NFC-D 11, AFC-D 2, NFC-FR 4, AFC-FR 1) Stephen Gostkowski, New England-Tennessee (SB 6, AFC 10, AFC-D 10, AFC-FR 3)

### Most Games, Head Coach

- 44 Bill Belichick, Cle. Browns-New England
- 38 Andy Reid, Philadelphia-Kansas City
- 36 Tom Landry, Dal. Cowboys Don Shula, Bal. Colts-Miami

### Most Championships Won, Head Coach

- 6 George Halas, Chi. Bears Curly Lambeau, Green Bay
  - Bill Belichick, New England
- 5 Vince Lombardi, Green Bay 4 Guy Chamberlin, Canton Bulldogs-Cle. Bulldogs-
  - Frankford Yellow Jackets Chuck Noll, Pittsburgh

### Most Games Won, Head Coach

- 31 Bill Belichick, Cle. Browns-New England
- Andy Reid, Philadelphia-Kansas City
- 20 Tom Landry, Dal. Cowboys

### Most Games Lost, Head Coach

- 17 Don Shula, Bal. Colts-Miami
- 16 Tom Landry, Dal. Cowboys Andy Reid, Philadelphia-Kansas City
- 13 Bill Belichick, Cle. Browns-New England

### Marty Schottenheimer, Cle. Browns-Kansas City-S.D. Chargers

### **SCORING**

### POINTS

### Most Points, Career

- 238 Adam Vinatieri, New England-Indianapolis, 32 games (70-pat, 56-fg)
- 212 Stephen Gostkowski, New England-Tennessee, 29 games (89-pat, 41-fg)
- 175 David Akers, Philadelphia-San Francisco, 24 games (58-pat, 39-fg)

### Most Points, Game

- 30 Ricky Watters, NFC-D: San Francisco vs. N.Y. Giants, 1993 (5-td)
- 24 LeGarrette Blount, AFC-D: New England vs. Indianapolis,
  - Raheem Mostert, NFC: San Francisco vs. Green Bay, 2019 (4-td) Gabriel Davis, AFC-D: Buffalo vs. Kansas City, 2021 (ot) (4-td)
- 20 James White, SB: New England vs. Atlanta, 2016 (ot) (3-td, 1-2pt)

### Jalen Hurts, SB: Philadelphia vs. Kansas City, 2022 (3-td, 1-2pt)

### Most Consecutive Games Scoring

- 32 Adam Vinatieri, New England-Indianapolis, 1996-98, 2001, 2003-08, 2010, 2012-14, 2018
- Stephen Gostkowski, New England-Tennessee, 2006-07, 2009. 2011-20
- 24 David Akers, Philadelphia-San Francisco, 2000-06, 2008-12

### **TOUCHDOWNS**

### Most Touchdowns, Career

- 22 Jerry Rice, San Francisco-Oak. Raiders-Seattle, 29 games (22-p)
- Thurman Thomas, Buffalo, 21 games (16-r, 5-p) Emmitt Smith, Dal. Cowboys, 17 games (19-r, 2-p)
- 17 Franco Harris, Pittsburgh, 19 games (16-r, 1-p)





### Most Touchdowns, Game

- 5 Ricky Watters, NFC-D: San Francisco vs. N.Y. Giants, 1993 (5-r)
- 4 LeGarrette Blount, AFC-D: New England vs. Indianapolis, 2013 (4-r)

Raheem Mostert, NFC: San Francisco vs. Green Bay, 2019 (4-r) Gabriel Davis, AFC-D: Buffalo vs. Kansas City, 2021 (ot)

3 By many players. Most recent:

Jalen Hurts, SB: Philadelphia vs. Kansas City, 2022 (3-r)

### Most Consecutive Games Scoring Touchdowns

- 9 Thurman Thomas, Buffalo, 1992-98
- 8 John Stallworth, Pittsburgh, 1978-83 Emmitt Smith, Dal. Cowboys, 1993-96
- 7 John Riggins, Washington, 1982-84 Marcus Allen, L.A. Raiders, 1982-85 Terrell Davis, Denver, 1996-98 David Givens, New England, 2003-05 Leonard Fournette, Jacksonville-Tampa Bay, 2017, 2020-21

### POINTS AFTER TOUCHDOWN

### Most (One-Point) Points After Touchdown, Career

- 89 Stephen Gostkowski, New England-Tennessee, 29 games (93 att)
- 70 Adam Vinatieri, New England-Indianapolis, 32 games (71 att) Mason Crosby, Green Bay, 23 games (70 att)
- 58 David Akers, Philadelphia-San Francisco, 24 games (59 att)

### Most (One-Point) Points After Touchdown, Game

- 8 Lou Groza, NFC: Cle. Browns vs. Detroit, 1954 (8 att) Jim Martin, NFC: Detroit vs. Cle. Browns, 1957 (8 att) George Blanda, AFC-D: Oak. Raiders vs. Hou. Oilers, 1969 (8 att) Mike Hollis, AFC-D: Jacksonville vs. Miami, 1999 (8 att)
- 7 Danny Villanueva, NFC-D: Dal. Cowboys vs.

Cle. Browns, 1967 (7 att)

Raul Allegre, NFC-D: N.Y. Giants vs. San Francisco, 1986 (7 att)

Mike Cofer, SB: San Francisco vs. Denver, 1989 (8 att)

Lin Elliott, SB: Dal. Cowboys vs. Buffalo, 1992 (7 att)

Doug Brien, SB: San Francisco vs. S.D. Chargers, 1994 (7 att)

Gary Anderson, NFC-FR: Philadelphia vs. Detroit, 1995 (7 att)

Jeff Wilkins, NFC-D: St.L. Rams vs. Minnesota, 1999 (7 att)

Mike Vanderjagt, AFC-FR: Indianapolis vs. Denver, 2004 (7 att)

6 By many players. Most recent:

### Harrison Butker, AFC-FR: Kansas City vs. Pittsburgh, 2021 (6 att)

### Most (Kicking) Points After Touchdown, No Misses, Career

- 70 Mason Crosby, Green Bay, 23 games
- 57 Gary Anderson, Pittsburgh-Philadelphia-San Francisco-Minnesota-Tennessee, 22 games
- 49 George Blanda, Chi. Bears-Hou. Öilers-Oak. Raiders, 19 games Most Two-Point Conversions, Career
  - 2 Terrell Owens, San Francisco-Philadelphia-Dal. Cowboys, 12 games Kevin Faulk, New England, 19 games

### Most Two-Point Conversions, Game

2 Terrell Owens, NFC-FR: San Francisco vs. N.Y. Giants, 2002

### FIELD GOALS

### Most Field Goals Attempted, Career

- 69 Adam Vinatieri, New England-Indianapolis, 32 games
- 47 David Akers, Philadelphia-San Francisco, 24 games
- 46 Stephen Gostkowski, New England-Tennessee, 29 games

### Most Field Goals Attempted, Game

- 6 George Blanda, AFC: Oak. Raiders vs. Hou. Oilers, 1967 David Ray, NFC-D: L.A. Rams vs. Dal. Cowboys, 1973 Mark Moseley, AFC-D: Cle. Browns vs. N.Y. Jets, 1986 (2 ot) Matt Bahr, NFC: N.Y. Giants vs. San Francisco, 1990 Steve Christie, AFC: Buffalo vs. Miami, 1992 Jeff Wilkins, NFC-D: St.L. Rams vs. Carolina, 2003 (2 ot) Chris Boswell, AFC-D: Pittsburgh vs. Kansas City, 2016 Mike Badgley, AFC-FR: L.A. Chargers vs. Bal. Ravens, 2018
- 5 By many players

### Most Field Goals, Career

- 56 Adam Vinatieri, New England-Indianapolis, 32 games
- 41 Stephen Gostkowski, New England-Tennessee, 29 games
- 39 David Akers, Philadelphia-San Francisco, 24 games

### Most Field Goals, Game

- 6 Chris Boswell, AFC-D: Pittsburgh vs. Kansas City, 2016
- 5 Chuck Nelson, NFC-D: Minnesola vs. San Francisco, 1987 Matt Bahr, NFC: N.Y. Giants vs. San Francisco, 1990 Steve Christie, AFC: Buffalo vs. Miami, 1992 Brad Daluiso, NFC-FR: N.Y. Giants vs. Minnesota, 1997 John Kasay, NFC-FR: Carolina vs. Dal. Cowboys, 2003 Jeff Wilkins, NFC-D: St.L. Rams vs. Carolina, 2003 (2 ot) Adam Vinatieri, AFC-D: Indianapolis vs. Bal. Ravens, 2006 Mason Crosby, NFC: Green Bay vs. Seattle, 2014 (ot) Brandon McManus, AFC-D: Denver vs. Pittsburgh, 2015 Mike Badgley, AFC-FR: L.A. Chargers vs. Bal. Ravers, 2018
- 4 By many players

### Most Consecutive Games Scoring Field Goals

- Toni Fritsch, Dal. Cowboys-Hou. Oilers, 1972-79
   Adam Vinatieri, New England-Indianapolis, 2005-08, 2010, 2012-14
- 12 Adam Vinatieri, New England, 1997-2004
- Jason Elam, Denver-Atlanta, 1997-2000, 2003-05, 2008
   Mason Crosby, Green Bay, 2010-16

### Most Consecutive Field Goals

- 29 Robbie Gould, Chi. Bears-N.Y. Giants-San Francisco, 2005-06, 2010, 2016, 2019, 2021-22 (current)
- 23 Mason Crosby, Green Bay, 2010-16
- 22 Stephen Gostkowski, New England, 2011-16

### Longest Field Goal

- 58 Pete Stoyanovich, AFC-FR: Miami vs. Kansas City, 1990 Graham Gano, NFC-FR: Carolina vs. New Orleans, 2017
- 57 Mike Nugent, AFC-FR: Cincinnati vs. Indianapolis, 2014 Wil Lutz, NFC-FR: New Orleans vs. Carolina, 2017 Greg Zuerlein, NFC: L.A. Rams vs. New Orleans, 2018
- 56 Mason Crosby, NFC-D: Green Bay vs. Dal. Cowboys, 2016 Jason Myers, NFC-FR: Seattle vs. San Francisco, 2022

### Highest Field Goal Percentage, Career (10 field goals)

- 100.0 Chris Boswell, Pittsburgh, 7 games (16-16)
  Brandon McManus, Denver, 4 games (10-10)
  Jake Elliott, Cincinnati-Philadelphia, 10 games (15-15)
  Robbie Gould, Chi. Bears-N.Y. Giants-San Francisco,
  16 games (29-29)
  - Evan McPherson, Cincinnati, 7 games (19-19)
  - Stephen Hauschka, Bal. Ravens-Seattle-Buffalo, 16 games (24-25)
- 94.1 Ryan Succop, Kansas City-Tennessee-Tampa Bay, 10 games (16-17)

### **SAFETIES**

### Most Safeties, Game

1 Bill Willis, NFC-D: Cle. Browns vs. N.Y. Giants, 1950 Carl Eller, NFC-D: Minnesota vs. L.A. Rams, 1969 George Andrie, NFC-D: Dal. Cowboys vs. Detroit, 1970 Alan Page, NFC-D: Minnesota vs. Dal. Cowboys, 1971 Dwight White, SB: Pittsburgh vs. Minnesota, 1974 Reggie Harrison, SB: Pittsburgh vs. Dal. Cowboys, 1975 Jim Jensen, NFC-D: Dal. Cowboys vs. L.A. Rams, 1976 Ted Washington, AFC: Hou. Oilers vs. Pittsburgh, 1978 Randy White, NFC-D: Dal. Cowboys vs. L.A. Rams, 1979 Henry Waechter, SB: Chi. Bears vs. New England, 1985 Rulon Jones, AFC-FR: Denver vs. New England, 1986 George Martin, SB: N.Y. Giants vs. Denver, 1986 D.D. Hoggard, AFC: Cle. Browns vs. Denver, 1987 Bruce Smith, SB: Buffalo vs. N.Y. Giants, 1990 Reggie White, NFC-FR: Philadelphia vs. New Orleans, 1992 Willie Clay, NFC-FR: Detroit vs. Green Bay, 1994 Carnell Lake, AFC-D: Pittsburgh vs. Cle. Browns, 1994 Reuben Davis, AFC-D: S.D. Chargers vs. Miami, 1994 Jevon Kearse, AFC-FR: Tennessee vs. Buffalo, 1999





Brady Smith, NFC-D: Atlanta vs. St.L. Rams, 2004
Antonio Smith, NFC-FR: Arizona vs. Atlanta, 2008
Mike DeVito, AFC: N.Y. Jets vs. Pittsburgh, 2010
Chris Culliver, SB: San Francisco vs. Bal. Ravens, 2012
Cliff Avril, SB: Seattle vs. Denver, 2013
Shamarko Thomas, AFC-FR: Pittsburgh vs. Bal. Ravens, 2014
Justin Bethel, NFC-FR: Arizona vs. Carolina, 2014
Preston Smith, NFC-FR: Washington vs. Green Bay, 2015
Ben Garland, NFC-D: Atlanta vs. Seattle, 2016

### RUSHING ATTEMPTS

### Most Attempts, Career

- 400 Franco Harris, Pittsburgh, 19 games
- 349 Emmitt Smith, Dal. Cowboys, 17 games
- 339 Thurman Thomas, Buffalo, 21 games

### Most Attempts, Game

- 40 Lamar Smith, AFC-FR: Miami vs. Indianapolis, 2000 (ot)
- 38 Ricky Bell, NFC-D: Tampa Bay vs. Philadelphia, 1979 John Riggins, SB: Washington vs. Miami, 1982
- 37 Lawrence McCutcheon, NFC-D: L.A. Rams vs. St.L. Cardinals, 1975 John Riggins, NFC-D: Washington vs. Minnesota, 1982

### YARDS GAINED

### Most Yards Gained, Career

- 1,586 Emmitt Smith, Dal. Cowboys, 17 games
- 1,556 Franco Harris, Pittsburgh, 19 games
- 1,442 Thurman Thomas, Buffalo, 21 games

### Most Yards Gained, Game

- 248 Eric Dickerson, NFC-D: L.A. Rams vs. Dal. Cowboys, 1985
- 220 Raheem Mostert: NFC: San Francisco vs. Green Bay, 2019
- 209 Lamar Smith, AFC-FR: Miami vs. Indianapolis, 2000 (ot)

### Most Games, 100 or More Yards Rushing, Career

- 7 Emmitt Smith, Dal. Cowboys, 17 games Terrell Davis, Denver, 8 games
- 6 John Riggins, Washington, 9 games Thurman Thomas, Buffalo, 21 games Marshawn Lynch, Seattle, 13 games
- 5 Franco Harris, Pittsburgh, 19 games Marcus Allen, L.A. Raiders-Kansas City, 16 games

### Most Consecutive Games, 100 or More Yards Rushing

- 7 Terrell Davis, Denver, 1997-98
- 6 John Riggins, Washington, 1982-83
- 4 Thurman Thomas, Buffalo, 1990-91

### Longest Run From Scrimmage

- 90 Fred Taylor, AFC-D: Jacksonville vs. Miami, 1999 (TD)
- 83 Ray Rice, AFC-FR: Bal. Ravens vs. New England, 2009 (TD)
- 80 Roger Craig, NFC-D: San Francisco vs. Minnesota, 1988 (TD) Charlie Garner, AFC-FR: Oak. Raiders vs. N.Y. Jets, 2001 (TD)

### AVERAGE GAIN

### Highest Average Gain, Career (100 attempts)

- 5.59 Terrell Davis, Denver, 8 games (204-1,140)
- 5.04 Marcus Allen, L.A. Raiders-Kansas City, 16 games (267-1,347)
- 4.90 Arian Foster, Hou. Texans, 4 games (105-515)

### Highest Average Gain, Game (10 attempts)

- 15.90 Elmer Angsman, NFC: Chi. Cardinals vs. Philadelphia, 1947 (10-159)
- 15.85 Keith Lincoln, AFC: S.D. Chargers vs. Bos. Patriots, 1963
- 11.82 Colin Kaepernick, NFC: San Francisco vs. Seattle, 2013 (11-130)

### **TOUCHDOWNS**

### Most Touchdowns, Career

- 19 Emmitt Smith, Dal. Cowboys, 17 games
- 16 Franco Harris, Pittsburgh, 19 games Thurman Thomas, Buffalo, 21 games
- 12 John Riggins, Washington, 9 games Terrell Davis, Denver, 8 games Marshawn Lynch, Seattle, 13 games

### Most Touchdowns, Game

- 5 Ricky Watters, NFC-D: San Francisco vs. N.Y. Giants, 1993
- 4 LeGarrette Blount, AFC-D: New England vs. Indianapolis, 2013 Raheem Mostert, NFC: San Francisco vs. Green Bay, 2019
- Andy Farkas, NFC-D: Washington vs. N.Y. Giants, 1943 Otto Graham, NFC: Cle. Browns vs. Detroit, 1954 Tom Matte, NFC: Bal. Colts vs. Cle. Browns, 1968 Larry Schreiber, NFC-D: San Francisco vs. Dal. Cowboys, 1972 Larry Csonka, AFC: Miami vs. Oak. Raiders, 1973 Franco Harris, AFC-D: Pittsburgh vs. Buffalo, 1974 John Riggins, NFC-D: Washington vs. L.A. Rams, 1983 Kenneth Davis, AFC: Buffalo vs. L.A. Raiders, 1990 Napoleon McCallum, AFC-FR: L.A. Raiders vs. Denver, 1993 Thurman Thomas, AFC: Buffalo vs. Kansas City, 1993 William Floyd, NFC-D: San Francisco vs. Chi. Bears, 1994 Emmitt Smith, NFC: Dal. Cowboys vs. Green Bay, 1995 Curtis Martin, AFC-D: New England vs. Pittsburgh, 1996 Terrell Davis, SB: Denver vs. Green Bay, 1997 Mario Bates, NFC-D: Arizona vs. Minnesota, 1998 Shaun Alexander, NFC-FR: Seattle vs. Green Bay, 2003 (ot) Rvan Grant, NFC-D: Green Bay vs. Seattle, 2007 Adrian Peterson, NFC: Minnesota vs. New Orleans, 2009 (ot) LeGarrette Blount, AFC: New England vs. Indianapolis, 2014 Leonard Fournette, AFC-D: Jacksonville vs. Pittsburgh, 2017 Sony Michel, AFC-D: New England vs. L.A. Chargers, 2018 Jalen Hurts, SB: Philadelphia vs. Kansas City, 2022

### Most Consecutive Games Rushing for Touchdowns

- 8 Emmitt Smith, Dal. Cowboys, 1993-96 Thurman Thomas, Buffalo, 1992-98
- 7 John Riggins, Washington, 1982-84
- Terrell Davis, Denver, 1996-98

  Franco Harris, Pittsburgh, 1974-75
  Franco Harris, Pittsburgh, 1977-79
  Curtis Martin, New England-N.Y. Jets, 1996-98

Jerome Bettis, Pittsburgh, 2004-05 Marshawn Lynch, Seattle, 2012-13

Damien Williams, Kansas City, 2018-19 (current)

### PASSING

### PASSER RATING

### Highest Passer Rating, Career (150 attempts)

- 107.4 Patrick Mahomes, Kansas City, 14 games
- 104.8 Bart Starr, Green Bay, 10 games
- 102.8 Kurt Warner, St.L. Rams-Arizona, 13 games

### **ATTEMPTS**

### Most Passes Attempted, Career

- 1,921 Tom Brady, New England-Tampa Bay, 48 games
- 1,027 Peyton Manning, Indianapolis-Denver, 27 games
- 791 Brett Favre, Green Bay-Minnesota, 24 games

### Most Passes Attempted, Game

- 68 Ben Roethlisberger, AFC-FR: Pittsburgh vs. Cle. Browns, 2020
- 66 Tom Brady, NFC-FR: Tampa Bay vs. Dal. Cowboys, 2022
- 65 Steve Young, NFC-D: San Francisco vs. Green Bay, 1995

### COMPLETIONS

### Most Passes Completed, Career

- 1,200 Tom Brady, New England-Tampa Bay, 48 games
- 649 Peyton Manning, Indianapolis-Denver, 27 games
- 501 Aaron Rodgers, Green Bay, 22 games

### Most Passes Completed, Game

- 47 Ben Roethlisberger, AFC-FR: Pittsburgh vs. Cle. Browns, 2020
- 43 Tom Brady, SB: New England vs. Atlanta, 2016 (ot)
- 40 Drew Brees, NFC-D: New Orleans vs. San Francisco, 2011









### COMPLETION PERCENTAGE

Highest Completion Percentage, Career (150 attempts)

- 68.10 Nick Foles, Philadelphia, 6 games (210-143)
- 67.52 Matt Ryan, Atlanta, 10 games (351-237)
- 67.33 Joe Burrow, Cincinnati, 7 games (251-169)

### Highest Completion Percentage, Game (15 completions)

- 92.9 Tom Brady, AFC-D: New England vs. Jacksonville, 2007 (28-26)
- 88.0 Phil Simms, SB: N.Y. Giants vs. Denver, 1986 (25-22)
- 87.9 Kurt Warner, NFC-FR: Arizona vs. Green Bay, 2009 (ot) (33-29)

### YARDS GAINED

### Most Yards Gained, Career

- 13,400 Tom Brady, New England-Tampa Bay, 48 games
- 7,339 Peyton Manning, Indianapolis-Denver, 27 games
- 5,972 Ben Roethlisberger, Pittsburgh, 23 games

### Most Yards Gained, Game

- 505 Tom Brady, SB: New England vs. Philadelphia, 2017
- 501 Ben Roethlisberger, AFC-FR: Pittsburgh vs. Cle. Browns, 2020
- 489 Bernie Kosar, AFC-D: Cle. Browns vs. N.Y. Jets, 1986 (2 ot)

### Most Games, 300 or More Yards Passing, Career

- 19 Tom Brady, New England-Tampa Bay, 48 games
- 9 Peyton Manning, Indianapolis-Denver, 27 games
- 8 Drew Brees, S.D. Chargers-New Orleans, 16 games Aaron Rodgers, Green Bay, 22 games

### Most Consecutive Games, 300 or More Yards Passing

- 4 Dan Fouts, S.D. Chargers, 1979-81
- 3 Jim Kelly, Buffalo, 1989-1990
- Warren Moon, Hou. Oilers, 1991-93
- Drew Brees. New Orleans, 2010-11
- Andrew Luck, Indianapolis, 2013-14
- Tom Brady, New England, 2014-15
- Matt Ryan, Atlanta, 2012, 2016
- Tom Brady, New England, 2016-17
- Tom Brady, New England, 2017-18
- Ben Roethlisberger, Pittsburgh, 2016-17, 2020
- Josh Allen, Buffalo, 2021-22
- 2 By many players

### Longest Pass Completion

- 96 Trent Dilfer (to Sharpe), AFC: Bal. Ravens vs. Oak. Raiders, 2000 (TD)
- 94 Troy Aikman (to Harper), NFC-D: Dal. Cowboys vs. Green Bay, 1994 (TD)
- 93 Daryle Lamonica (to Dubenion), AFC-D: Buffalo vs. Bos. Patriots, 1963 (TD)

### AVERAGE GAIN

### Highest Average Gain, Career (150 attempts)

- 8.55 Kurt Warner, St.L. Rams-Arizona, 13 games (462-3,952)
- 8.48 Colin Kaepernick, San Francisco, 6 games (162-1,374)
- 8.45 Joe Theismann, Washington, 10 games (211-1,782)

### Highest Average Gain, Game (20 attempts)

- 15.05 Tim Tebow, AFC-FR: Denver vs. Pittsburgh, 2011 (21-316)
- 14.71 Terry Bradshaw, SB: Pittsburgh vs. L.A. Rams, 1979 (21-309)
- 14.50 Peyton Manning, AFC-FR: Indianapolis vs. Denver, 2003

### **TOUCHDOWNS**

### Most Touchdown Passes, Career

- 88 Tom Brady, New England-Tampa Bay, 48 games
- 45 Joe Montana, San Francisco-Kansas City, 23 games Aaron Rodgers, Green Bay, 22 games
- 44 Brett Favre, Green Bay-Minnesota, 24 games

### Most Touchdown Passes, Game

- 6 Daryle Lamonica, AFC-D: Oak. Raiders vs. Hou. Oilers, 1969 Steve Young, SB: San Francisco vs. S.D. Chargers, 1994 Tom Brady, AFC-D: New England vs. Denver, 2011
- Sid Luckman, NFC: Chi. Bears vs. Washington, 1943 Daryle Lamonica, AFC-D: Oak. Raiders vs. Kansas City, 1968 Joe Montana, SB: San Francisco vs. Denver, 1989 Kurt Warner, NFC-D: St.L. Rams vs. Minnesota, 1999

Kerry Collins, NFC: N.Y. Giants vs. Minnesota, 2000 Peyton Manning, AFC-FR: Indianapolis vs. Denver, 2003 Kurt Warner, NFC-FR: Arizona vs. Green Bay, 2009 (ot) Ben Roethlisberger, AFC-D: Pittsburgh vs. Jacksonville, 2017 Patrick Mahomes, AFC-D: Kansas City vs. Hou. Texans, 2019 Josh Allen, AFC-FR: Buffalo vs. New England, 2021 Patrick Mahomes, AFC-FR: Kansas City vs. Pittsburgh, 2021

4 By many players. Last time:

Dak Prescott, NFC-FR: Dal. Cowboys vs. Tampa Bay, 2022

### Most Consecutive Games, Touchdown Passes

- 20 Brett Favre, Green Bay-Minnesota, 1995-2009
- Tom Brady, New England, 2001-11 Drew Brees, S.D. Chargers-New Orleans, 2004, 2006, 2009-11, 2013, 2017-20
- 16 Aaron Rodgers, Green Bay, 2010-16, 2019-20

### HAD INTERCEPTED

### Lowest Percentage, Passes Had Intercepted, Career (150 attempts)

- 0.65 Kirk Cousins, Washington-Minnesota, 5 games (155-1)
- 0.44 Josh Allen, Buffalo, 6 games (228-1)
- 0.79 Alex Smith, San Francisco-Kansas City, 7 games (253-2)

### Most Attempts Without Interception, Game

- 60 Drew Brees, NFC-FR: New Orleans vs. Seattle, 2010
- 58 Eli Manning, NFC: N.Y. Giants vs. San Francisco, 2011 (ot)
- 54 Neil O'Donnell, AFC: Pittsburgh vs. S.D. Chargers, 1994

### Most Passes Had Intercepted, Career

- 40 Tom Brady, New England-Tampa Bay, 48 games
- 30 Brett Favre, Green Bay-Minnesota, 24 games
- Jim Kelly, Buffalo, 17 games
- Ben Roethlisberger, Pittsburgh, 23 games

### Most Passes Had Intercepted, Game

- 6 Frank Filchock, NFC: N.Y. Giants vs. Chi. Bears, 1946 Bobby Lavne, NFC: Detroit vs. Cle. Browns, 1954 Norm Van Brocklin, NFC: L.A. Rams vs. Cle. Browns, 1955 Brett Favre, NFC-D: Green Bay vs. St.L. Rams, 2001
- 5 Frank Filchock, NFC: Washington vs. Chi. Bears, 1940 George Blanda, AFC: Hou. Oilers vs. S.D. Chargers, 1961 George Blanda, AFC: Hou. Oilers vs. Dal. Texans, 1962 (ot) Y.A. Tittle, NFC: N.Y. Giants vs. Chi. Bears, 1963 Mike Phipps, AFC-D: Cle. Browns vs. Miami, 1972 Dan Pastorini, AFC: Hou. Oilers vs. Pittsburgh, 1978 Dan Fouts, AFC-D: S.D. Chargers vs. Hou. Oilers, 1979 Tommy Kramer, NFC-D: Minnesota vs. Philadelphia, 1980 Dan Fouts, AFC-D: S.D. Chargers vs. Miami, 1982 Richard Todd, AFC: N.Y. Jets vs. Miami, 1982 Gary Danielson, NFC-D: Detroit vs. San Francisco, 1983 Jay Schroeder, AFC: L.A. Raiders vs. Buffalo, 1990 Rich Gannon, SB: Oak. Raiders vs. Tampa Bay, 2002 Jake Delhomme, NFC-D: Carolina vs. Arizona, 2008
- 4 By many players

### PASS RECEIVING RECEPTIONS

### Most Receptions, Career

- 151 Jerry Rice, San Francisco-Oak. Raiders-Seattle, 29 games
- Travis Kelce, Kansas City, 18 games
- 118 Julian Edelman, New England, 19 games

### Most Receptions, Game

- 15 Darren Sproles, NFC-D: New Orleans vs. San Francisco, 2011 James White, AFC-D: New England vs. L.A. Chargers, 2018
- 14 James White, SB: New England vs. Atlanta, 2016 (ot) Travis Kelce, AFC-D: Kansas City vs. Jacksonville, 2022
- Kellen Winslow, AFC-D: S.D. Chargers vs. Miami, 1981 (ot) Thurman Thomas, AFC-D: Buffalo vs. Cle. Browns, 1989 Shannon Sharpe, AFC-FR: Denver vs. L.A. Raiders, 1993 Chad Morton, NFC-D: New Orleans vs. Minnesota, 2000 T.Y. Hilton, AFC-FR: Indianapolis vs. Kansas City, 2013 Demaryius Thomas, SB: Denver vs. Seattle, 2013 JuJu Smith-Schuster, AFC-FR: Pittsburgh vs. Cle. Browns, 2020 Travis Kelce, AFC: Kansas City vs. Buffalo, 2020





### Most Consecutive Games, Pass Receptions

- 28 Jerry Rice, San Francisco-Oak. Raiders, 1985-2002
- Drew Pearson, Dal. Cowboys, 1973-83
- Reggie Wayne, Indianapolis, 2002-10, 2012, 2014

### YARDS GAINED

### Most Yards Gained, Career

- 2,245 Jerry Rice, San Francisco-Oak. Raiders-Seattle, 29 games
- 1,548 Travis Kelce, Kansas City, 18 games
- 1,442 Julian Edelman, New England, 19 games

### Most Yards Gained, Game

- 240 Eric Moulds, AFC-FR; Buffalo vs. Miami, 1998
- 227 Anthony Carter, NFC-D: Minnesota vs. San Francisco, 1987
- 224 T.Y. Hilton, AFC-FR: Indianapolis vs. Kansas City, 2013

### Most Games, 100 or More Yards Receiving, Career

- 8 Jerry Rice, San Francisco-Oak. Raiders-Seattle, 29 games
- Travis Kelce, Kansas City, 18 games 6 Michael Irvin, Dal. Cowboys, 16 games
- Julian Edelman, New England, 19 games

### Most Consecutive Games, 100 or More Yards Receiving, Career

- 4 Larry Fitzgerald, Arizona, 2008 Antonio Brown, Pittsburgh, 2014-16 Travis Kelce, Kansas City, 2020-21
- 3 Tom Fears, L.A. Rams, 1950-51 Jerry Rice, San Francisco, 1988-89 Randy Moss, Minnesota, 1999-2000 T.Y. Hilton, Indianapolis, 2013-14 Tyreek Hill, Kansas City, 2019-20
- 2 By many players

### Longest Reception

- 96 Shannon Sharpe (from Dilfer), AFC: Bal. Ravens vs. Oak. Raiders, 2000 (TD)
- Alvin Harper (from Aikman), NFC-D: Dal. Cowbovs vs. Green Bay, 1994 (TD)
- 93 Elbert Dubenion (from Lamonica), AFC-D: Buffalo vs. Bos. Patriots, 1963 (TD)

### AVERAGE GAIN

### Highest Average Gain, Career (20 receptions)

- 27.3 Alvin Harper, Dal. Cowboys, 10 games (24-655)
- 23.7 Willie Gault, Chi. Bears-L.A. Raiders, 12 games (21-497)
- 22.8 Harold Jackson, L.A. Rams-New England-Minnesota-Seattle, 14 games (24-548)

### Highest Average Gain, Game (3 receptions)

- 51.0 Demaryius Thomas, AFC-FR: Denver vs. Pittsburgh, 2011 (4-204)
- 46.3 Harold Jackson, NFC: L.A. Rams vs. Minnesota, 1974 (3-139)
- 43.0 Jermaine Kearse, NFC-D: Seattle vs. Carolina, 2014 (3-129)

### **TOUCHDOWNS**

### Most Touchdowns, Career

- 22 Jerry Rice, San Francisco-Oak. Raiders-Seattle, 29 games
- Travis Kelce, Kansas City, 18 games
- 15 Rob Gronkowski, New England-Tampa Bay, 22 games

### Most Touchdowns, Game

- 4 Gabriel Davis, AFC-D: Buffalo vs. Kansas City, 2021 (ot)
- 3 Tom Fears, NFC-D: L.A. Rams vs. Chi. Bears, 1950 Gary Collins, NFC: Cle. Browns vs. Bal. Colts, 1964 Fred Biletnikoff, AFC-D: Oak. Raiders vs. Kansas City, 1968 Preston Pearson, NFC: Dal. Cowboys vs. L.A. Rams, 1975 Dave Casper, AFC-D: Oak. Raiders vs. Bal. Colts, 1977 (ot) Alvin Garrett, NFC-FR: Washington vs. Detroit, 1982 Jerry Rice, NFC-D: San Francisco vs. Minnesota, 1988 Jerry Rice, SB: San Francisco vs. Denver, 1989 Andre Reed, AFC-FR: Buffalo vs. Hou. Oilers, 1992 (ot) Sterling Sharpe, NFC-FR: Green Bay vs. Detroit, 1993 Jerry Rice, SB: San Francisco vs. S.D. Chargers, 1994 Willie Jackson, NFC-FR: New Orleans vs. St.L. Rams, 2000 Amani Toomer, NFC-FR: N.Y. Giants vs. San Francisco, 2002 Larry Fitzgerald, NFC: Arizona vs. Philadelphia, 2008

Sidney Rice, NFC-D: Minnesota vs. Dal. Cowboys, 2009 Rob Gronkowski, AFC-D: New England vs. Denver, 2011 Randall Cobb, NFC-FR: Green Bay vs. N.Y. Giants, 2016 Travis Kelce, AFC-D: Kansas City vs. Hou. Texans, 2019

### Most Consecutive Games, Touchdown Passes Caught

- 8 John Stallworth, Pittsburgh, 1978-83
- David Givens, New England, 2003-05
- Rob Gronkowski, New England, 2014-15, 2017 Travis Kelce, Kansas City, 2021-22

### INTERCEPTIONS BY

### Most Interceptions, Career

- 9 Charlie Waters, Dal. Cowboys, 25 games Bill Simpson, L.A. Rams-Buffalo, 11 games Ronnie Lott, San Francisco-L.A. Raiders, 20 games Ed Reed, Bal. Ravens, 15 games
- 8 Lester Hayes, Oak./L.A. Raiders, 13 games
- 7 Willie Brown, Oak. Raiders, 17 games Dennis Thurman, Dal. Cowboys, 14 games Rodney Harrison, S.D. Chargers-New England, 13 games Asante Samuel, New England-Philadelphia-Atlanta, 21 games

### Most Interceptions, Game

- 4 Vernon Perry, AFC-D: Hou. Oilers vs. S.D. Chargers, 1979
- 3 Joe Laws, NFC: Green Bay vs. N.Y. Giants, 1944 Charlie Waters, NFC-D: Dal. Cowboys vs. Chi. Bears, 1977 Rod Martin, SB: Oak. Raiders vs. Philadelphia, 1980 Dennis Thurman, NFC-D: Dal. Cowboys vs. Green Bay, 1982 A.J. Duhe, AFC: Miami vs. N.Y. Jets, 1982 Ty Law, AFC: New England vs. Indianapolis, 2003 Ricky Manning Jr., NFC: Carolina vs. Philadelphia, 2003 Asante Samuel Jr., AFC-FR:
  - L.A. Chargers vs. Jacksonville, 2022
- 2 By many players

### Most Consecutive Games, Interceptions

- 4 Aeneas Williams, Arizona-St.L. Rams, 1998-2001 Rodney Harrison, New England, 2004, 2007
- 3 By many players. Last time:
  - Sean Murphy-Bunting, Tampa Bay, 2020

### YARDS GAINED

### Most Yards Gained, Career

- 227 Asante Samuel, New England-Philadelphia-Atlanta, 21 games
- 196 Willie Brown, Oak. Raiders, 17 games
- 187 Ronnie Lott, San Francisco-L.A.-Raiders, 20 games

### Most Yards Gained, Game

- 108 Darrien Gordon, SB: Denver vs. Atlanta, 1998
- 101 George Teague, NFC-FR: Green Bay vs. Detroit, 1993 Taron Johnson, AFC-D: Buffalo vs. Bal. Ravens, 2020
- 100 Champ Bailey, AFC-D: Denver vs. New England, 2005 James Harrison, SB: Pittsburgh vs. Arizona, 2008

### Longest Return

- 101 George Teague, NFC-FR: Green Bay vs. Detroit, 1993 (TD) Taron Johnson, AFC-D: Buffalo vs. Bal. Ravens, 2020 (TD)
- 100 Champ Bailey, AFC-D: Denver vs. New England, 2005 James Harrison, SB: Pittsburgh vs. Arizona, 2008 (TD)
- 98 Darrol Ray, AFC-FR: N.Y. Jets vs. Cincinnati, 1982 (TD)

### **TOUCHDOWNS**

### Most Touchdowns, Career

- 4 Asante Samuel, New England-Philadelphia-Atlanta, 21 games
- 3 Willie Brown, Oak. Raiders, 17 games
- Lester Hayes, Oak./L.A. Raiders, 13 games Ronnie Lott, San Francisco-L.A. Raiders, 20 games Darrell Green, Washington, 18 games Melvin Jenkins, Seattle-Detroit, 5 games George Teague, Green Bay-Dal. Cowboys-Miami-Dal. Cowboys, 12 games

Aeneas Williams, Arizona-St.L. Rams, 6 games Dwight Smith, Tampa Bay, 4 games Luke Kuechly, Carolina, 7 games





### Most Touchdowns, Game

- 2 Aeneas Williams, NFC-D: St.L. Rams vs. Green Bay, 2001 Dwight Smith, SB: Tampa Bay vs. Oak. Raiders, 2002
- 1 By many players

### **PUNTING**

### Most Punts, Career

- 111 Ray Guy, Oak./L.A. Raiders, 22 games
- 101 Craig Hentrich, Green Bay-Tennessee, 22 games
- 93 Sam Koch, Bal. Ravens, 20 games

### Most Punts, Game

- Dave Jennings, AFC-D: N.Y. Jets vs. Cle. Browns, 1986 (2 ot)David Lee, AFC-D: Bal. Colts vs. Oak. Raiders, 1977 (ot)
- 12 David Lee, AFC-D: Bai. Colls vs. Oak. Raiders, 1977 (ot) Steve Weatherford, NFC: N.Y. Giants vs. San Francisco, 2011 (ot)
- 11 Ken Strong, NFC: N.Y. Giants vs. Chi. Bears, 1933 Jim Norton, AFC: Hou. Oilers vs. Oak. Raiders, 1967 Ode Burrell, AFC-D: Hou. Oilers vs. Oak. Raiders, 1969 Dale Hatcher, NFC: L.A. Rams vs. Chi. Bears, 1985 Brad Maynard, SB: N.Y. Giants vs. Bal. Ravens, 2000

### Longest Punt

- 76 Ed Danowski, NFC: N.Y. Giants vs. Detroit, 1935 Mike Horan, AFC: Denver vs. Buffalo, 1991
- 72 Charlie Conerly, NFC-D: N.Y. Giants vs. Cle. Browns, 1950 Yale Lary, NFC: Detroit vs. Cle. Browns, 1953
- 71 Ray Guy, AFC: Oak. Raiders vs. S.D. Chargers, 1980 Michael Dickson, NFC-FR: Seattle vs. L.A. Rams, 2020

### **AVERAGE YARDAGE**

### Highest Average, Career (25 punts)

- 50.96 Michael Dickson, Seattle, 5 games (26-1,325)
- 46.92 Pat McAfee, Indianapolis, 10 games (39-1,830)
- 46.54 Andy Lee, San Francisco-Arizona, 9 games (41-1,908)

### Highest Average, Game (4 punts)

- 56.0 Ray Guy, AFC: Oak. Raiders vs. S.D. Chargers, 1980 (4-224)
- 55.8 Michael Dickson, NFC-FR: Seattle vs. L.A. Rams, 2020 (8-446)
- 53.8 Sam Koch, AFC-D: Bal. Ravens vs. Pittsburgh, 2010 (4-215)

### **PUNT RETURNS**

### Most Punt Returns, Career

- 39 Julian Edelman, New England, 19 games
- 34 David Meggett, N.Y. Giants-New England-N.Y. Jets, 13 games Brian Mitchell, Washington-Philadelphia, 16 games
- 33 Troy Brown, New England, 20 games

### Most Punt Returns, Game

- 8 Kyle Williams, NFC: San Francisco vs. N.Y. Giants, 2011 (ot)
- 7 Ron Gardin, ÁFC-D: Bal. Colts vs. Cincinnati, 1970 Carl Roaches, AFC-FR: Hou. Oilers vs. Oak. Raiders, 1980 Gerald McNeil, AFC-D: Cle. Browns vs. N.Y. Jets, 1986 (2 ot) Phil McConkey, NFC-D: N.Y. Giants vs. San Francisco, 1986 David Meggett, AFC-D: New England vs. Pittsburgh, 1996 Reggie Barlow, AFC-FR: Jacksonville vs. New England, 1998
- 6 By many players

### YARDS GAINED

### Most Yards Gained, Career

- 443 Julian Edelman, New England, 19 games
- 339 Brian Mitchell, Washington-Philadelphia, 16 games
- 315 Troy Brown, New England, 20 games

### Most Yards Gained, Game

- 152 Allen Rossum, NFC-D: Atlanta vs. St.L. Rams, 2004
- 143 Anthony Carter, NFC-FR: Minnesota vs. New Orleans, 1987
- 141 Bob Hayes, NFC-D: Dal. Cowboys vs. Cle. Browns, 1967

### Longest Return

- 90 Trindon Holliday, AFC-D: Denver vs. Bal. Ravens, 2012 (2 ot) (TD)
- 88 Jermaine Lewis, AFC-D: Bal. Ravens vs. Pittsburgh, 2001 (TD)
- 84 Anthony Carter, NFC-FR: Minnesota vs. New Orleans, 1987 (TD)

### AVERAGE YARDAGE

### Highest Average, Career (10 returns)

- 23.9 Allen Rossum, Green Bay-Atlanta, 6 games (10-239)
- 15.8 DeSean Jackson, Philadelphia, 6 games (11-174)
- 15.3 Robert Brooks, Green Bay, 11 games (14-214)

### Highest Average Gain, Game (3 returns)

- 50.7 Allen Rossum, NFC-D: Atlanta vs. St.L. Rams, 2004 (3-152)
- 47.0 Bob Hayes, NFC-D: Dal. Cowboys vs. Cle. Browns, 1967 (3-141)
- 36.3 Reggie Bush, NFC-D: New Orleans vs. Arizona, 2009 (3-109)

### **TOUCHDOWNS**

### Most Touchdowns

1 Hugh Gallarneau, NFC-D: Chi. Bears vs. Green Bay, 1941 Bosh Pritchard, NFC-D: Philadelphia vs. Pittsburgh, 1947 Charley Trippi, NFC: Chi. Cardinals vs. Philadelphia, 1947 Verda (Vitamin T) Smith, NFC-D: L.A. Rams vs. Detroit, 1952 George (Butch) Byrd, AFC: Buffalo vs. S.D. Chargers, 1965 Golden Richards, NFC: Dal. Cowboys vs. Minnesota, 1973 Wes Chandler, AFC-D: S.D. Chargers vs. Miami, 1981 (ot) Shaun Gayle, NFC-D: Chi. Bears vs. N.Y. Giants, 1985 Anthony Carter, NFC-FR: Minnesota vs. New Orleans, 1987 Darrell Green, NFC-D: Washington vs. Chi. Bears, 1987 Antonio Freeman, NFC-FR: Green Bay vs. Atlanta, 1995 Desmond Howard, NFC-D: Green Bay vs. San Francisco, 1996 Jermaine Lewis, AFC-D: Bal. Ravens vs. Pittsburgh, 2001 Troy Brown, AFC: New England vs. Pittsburgh, 2001 Antwaan Randle El, AFC-FR: Pittsburgh vs. Cle. Browns, 2002 Santana Moss, AFC-D: N.Y. Jets vs. Pittsburgh, 2004 (ot) Allen Rossum, NFC-D: Atlanta vs. St.L. Rams, 2004 Steve Smith, NFC: Carolina vs. Seattle, 2005 Santonio Holmes, AFC: Pittsburgh vs. S.D. Chargers, 2008 Reggie Bush, NFC-D: New Orleans vs. Arizona, 2009 Trindon Holliday, AFC-D: Denver vs. Bal. Ravens, 2012 (2 ot)

### KICKOFF RETURNS

### Most Kickoff Returns, Career

- 36 Brian Mitchell, Washington-Philadelphia, 16 games
- 31 Kevin Williams, Dal. Cowboys-Buffalo, 12 games Darren Sproles, S.D. Chargers-New Orleans-Philadelphia, 12 games
- 29 Fulton Walker, Miami-L.A. Raiders, 10 games

### Most Kickoff Returns, Game

- 8 Marc Logan, AFC-D: Miami vs. Buffalo, 1990 Andre Coleman, SB: S.D. Chargers vs. San Francisco, 1994 Marcus Knight, SB: Oak. Raiders vs. Tampa Bay, 2002
- 7 Don Bingham, NFC: Chi. Bears vs. N.Y. Giants, 1956 Reggie Brown, NFC-FR: Atlanta vs. Minnesota, 1982 David Verser, AFC-FR: Cincinnati vs. N.Y. Jets, 1982 Del Rodgers, NFC-D: Green Bay vs. Dal. Cowboys, 1982 Henry Ellard, NFC-D: L.A. Rams vs. Washington, 1983 Stephen Starring, SB: New England vs. Chi. Bears, 1985 Darick Holmes, AFC-D: Buffalo vs. Pittsburgh, 1995 Antonio Freeman, NFC: Green Bay vs. Dal. Cowboys, 1998 Roell Preston, NFC-FR: Green Bay vs. San Francisco, 1998 Robert Tate, NFC-D: Minnesota vs. St.L. Rams, 1999 Fred McAfee, NFC-D: New Orleans vs. Minnesota, 2000 Michael Bates, NFC-FR: Dal. Cowboys vs. Carolina, 2003 Dante Hall, AFC-D: Kansas City vs. Indianapolis, 2003 Michael Lewis, NFC: New Orleans vs. Chi. Bears, 2006 Quintin Demps, AFC-FR: Kansas City vs. Indianapolis, 2013

## 6 By many players

### YARDS GAINED Most Yards Gained, Career

- 875 Brian Mitchell, Washington-Philadelphia, 16 games
- 770 Darren Sproles, S.D. Chargers-New Orleans-Philadelphia, 12 games
- 677 Fulton Walker, Miami-L.A. Raiders, 10 games





### Most Yards Gained, Game

- 244 Andre Coleman, SB: S.D. Chargers vs. San Francisco, 1994
- 220 Ellis Hobbs, AFC: New England vs. Indianapolis, 2006
- 216 Danieal Manning, AFC-D: Hou. Texans vs. New England, 2012

### Longest Return

- 108 Jacoby Jones, SB: Bal. Ravens vs. San Francisco, 2012 (TD)
- 106 Knile Davis, AFC-FR: Kansas City vs. Hou. Texans, 2015 (TD)
- 104 Trindon Holliday, AFC-D: Denver vs. Bal. Ravens, 2012 (2 ot) (TD)

### **AVERAGE YARDAGE**

### Highest Average, Career (10 returns)

- 35.8 Danieal Manning, Chi. Bears-Hou. Texans, 9 games (12-429)
- 30.1 Carl Garrett, Oak. Raiders, 5 games (16-481)
- 30.0 Reggie Barlow, Jacksonville, 8 games (12-360)

### Highest Average, Game (3 returns)

- 56.7 Les (Speedy) Duncan, NFC-D: Washington vs. San Francisco, 1971 (3-170)
- 54.0 Danieal Manning, AFC-D: Hou. Texans vs. New England, 2012 (4-216)
- 52.7 Trindon Holliday, AFC-D: Denver vs. Bal. Ravens, 2012 (2 ot) (3-158)

### **TOUCHDOWNS**

### Most Touchdowns, Career

- 2 Ron Dixon, N.Y. Giants, 4 games
- 1 By many players

### Most Touchdowns, Game

1 Vic Washington, NFC-D: San Francisco vs. Dal. Cowboys, 1972 Nat Moore, AFC-D: Miami vs. Oak. Raiders, 1974 Marshall Johnson, AFC-D: Bal. Colts vs. Oak. Raiders, 1977 (ot) Fulton Walker, SB: Miami vs. Washington, 1982 Stanford Jennings, SB: Cincinnati vs. San Francisco, 1988 Eric Metcalf, AFC-D: Cle. Browns vs. Buffalo, 1989 Andre Coleman, SB: S.D. Chargers vs. San Francisco, 1994 Desmond Howard, SB: Green Bay vs. New England, 1996 Chuck Levy, NFC: San Francisco vs. Green Bay, 1997 Tim Dwight, SB: Atlanta vs. Denver, 1998 Kevin Dyson, AFC-FR: Tennessee vs. Buffalo, 1999 Charlie Rogers, AFC-FR: Seattle vs. Miami, 1999 Brian Mitchell, NFC-D: Washington vs. Tampa Bay, 1999 Tony Horne, NFC-D: St.L. Rams vs. Minnesota, 1999 Derrick Mason, AFC: Tennessee vs. Jacksonville, 1999 Ron Dixon, NFC-D: N.Y. Giants vs. Philadelphia, 2000;

SB: N.Y. Giants vs. Bal. Ravens, 2000

Jermaine Lewis, SB: Bal. Ravens vs. N.Y. Giants, 2000

Dante Hall, AFC-D: Kansas City vs. Indianapolis, 2003

Miles Austin, NFC-FR: Dal. Cowboys vs. Seattle, 2006

Devin Hester, SB: Chi. Bears vs. Indianapolis, 2006

Eric Weems, NFC-D: Atlanta vs. Green Bay, 2010

Trindon Holliday, AFC-D: Denver vs. Bal. Ravens, 2012 (2 ot)

Jacoby Jones, SB: Bal. Ravens vs. San Francisco, 2012

Percy Harvin, SB: Seattle vs. Denver, 2013

Knile Davis, AFC-FR: Kansas City vs. Hou. Texans, 2015

Dion Lewis, AFC-D: New England vs. Hou. Texans, 2016

### **FUMBLES**

### Most Fumbles, Career

- 16 Warren Moon, Hou. Oilers-Minnesota, 10 games Tom Brady, New England-Tampa Bay, 48 games
- 14 John Elway, Denver, 22 games Donovan McNabb, Philadelphia, 16 games Drew Brees, S.D. Chargers-New Orleans, 18 games
- 13 Tony Dorsett, Dal. Cowboys, 17 games

### Most Fumbles, Game

- 5 Warren Moon, AFC-D: Hou. Oilers vs. Kansas City, 1993
- 4 Brian Sipe, AFC-D: Cle. Browns vs. Oak. Raiders, 1980 Randall Cunningham, NFC-FR: Minnesota vs. N.Y. Giants, 1997
- 3 By many players

### **RECOVERIES**

### Most Own Fumbles Recovered, Career

- 8 Warren Moon, Hou. Oilers-Minnesota, 10 games
- 7 John Elway, Denver, 22 games Patrick Mahomes, Kansas City, 14 games
- 6 Jim Kelly, Buffalo, 17 games

### Tom Brady, New England-Tampa Bay, 48 games

### Most Opponents' Fumbles Recovered, Career

4 Cliff Harris, Dal. Cowboys, 21 games Harvey Martin, Dal. Cowboys, 22 games Ted Hendricks, Bal. Colts-Oak/L.A. Raiders, 21 games Alvin Walton, Washington, 9 games Monte Coleman, Washington, 21 games Dave Thomas, Dal. Cowboys-Jacksonville-N.Y. Giants, 13 games

Clay Matthews, Green Bay, 15 games 3 Paul Krause, Minnesota, 19 games Jack Lambert, Pittsburgh, 18 games Fred Dryer, L.A. Rams, 14 games Charlie Waters, Dal. Cowboys, 25 games Jack Ham, Pittsburgh, 16 games Mike Hegman, Dal. Cowbovs, 16 games Tom Jackson, Denver, 10 games Rich Milot, Washington, 13 games Mike Singletary, Chi. Bears, 12 games Darryl Grant, Washington, 16 games Wes Hopkins, Philadelphia, 3 games Wilber Marshall, Chi. Bears-Washington, 15 games Tyrone Braxton, Denver-Miami-Denver, 19 games Neil Smith, Kansas City-Denver, 16 games Tony Brackens, Jacksonville, 7 games Phil Hansen, Buffalo, 14 games Carnell Lake, Pittsburgh-Jacksonville-Bal. Ravens, 17 games Jason Gildon, Pittsburgh, 13 games Tedy Bruschi, New England, 22 games

Jim Leonhard, Bal. Ravens-N.Y. Jets-Denver, 7 games 2 By many players

### Most Fumbles Recovered, Game, Own and Opponents'

- 3 Jack Lambert, AFC: Pittsburgh vs. Oak. Raiders, 1975 (3 opp) Ron Jaworski, NFC-FR: Philadelphia vs. N.Y. Giants, 1981 (3 own) Devin Hester, NFC-D: Chi. Bears vs. Seattle, 2006 (3-own) Lamar Jackson, AFC-D: Bal. Ravens vs. Buffalo, 2020 (3-own)
- 2 By many players

### YARDS GAINED

### Longest Return

98 Sam Hubbard, AFC-FR:

Cincinnati vs. Bal. Ravens, 2022 (opp. TD)

- 93 Andy Russell, AFC-D: Pittsburgh vs. Bal. Colts, 1975 (opp, TD)
- 79 Neil Smith, AFC-D: Denver vs. Miami, 1998 (opp. TD)

### **TOUCHDOWNS**

### Most Touchdowns

1 By many players

### **COMBINED NET YARDS GAINED**

Rushing, receiving, interception returns, punt returns, kickoff returns, and fumble returns.

### ATTEMPTS

### Most Attempts, Career

- 454 Franco Harris, Pittsburgh, 19 games
- 417 Thurman Thomas, Buffalo, 21 games
- 397 Emmitt Smith, Dal. Cowboys, 17 games

### Most Attempts, Game

- 43 Lamar Smith, AFC-FR: Miami vs. Indianapolis, 2000 (ot)
- 42 Curtis Martin, AFC-D: N.Y. Jets vs. Jacksonville, 1998
- 40 Lawrence McCutcheon, NFC-D: L.A. Rams vs. St.L. Rams, 1975 Arian Foster, AFC-FR: Hou. Texans vs. Cincinnati, 2012







### YARDS GAINED

Most Yards Gained, Career

2,289 Jerry Rice, San Francisco-Oak. Raiders-Seattle, 29 games

2,124 Thurman Thomas, Buffalo, 21 games

2,060 Franco Harris, Pittsburgh, 19 games

### Most Yards Gained, Game

350 Ed Podolak, AFC-D: Kansas City vs. Miami, 1971 (2 ot)

329 Keith Lincoln, AFC: S.D. Chargers vs. Bos. Patriots, 1963

328 Darren Sproles, AFC-FR: S.D. Chargers vs. Indianapolis,

### **SACKS**

Sacks have been compiled since 1982.

### Most Sacks, Career

- 16.0 Willie McGinest, New England, 18 games
- 14.5 Bruce Smith, Buffalo, 20 games
- 13.5 Frank Clark, Seattle-Kansas City, 17 games

### Most Sacks, Game

- 4.5 Willie McGinest, AFC-FR: New England vs. Jacksonville, 2005
- 3.5 Rich Milot, NFC-D: Washington vs. Chi. Bears, 1984 Richard Dent, NFC-D: Chi. Bears vs. N.Y. Giants, 1985
- 3.0 Richard Dent, NFC-D: Chi. Bears vs. Washington, 1984 Garin Veris, AFC-FR: New England vs. N.Y. Jets, 1985 Gary Jeter, NFC-D: L.A. Rams vs. Dal. Cowboys, 1985 Carl Hairston, AFC-D: Cle. Browns vs. N.Y. Jets, 1986 (2 ot) Charles Mann, NFC-D: Washington vs. Chi. Bears, 1987 Kevin Greene, NFC-FR: L.A. Rams vs. Minnesota, 1988 Greg Townsend, AFC-D: L.A. Raiders vs. Cincinnati, 1990 Wilber Marshall, NFC: Washington vs. Detroit, 1991 Fred Stokes, NFC-FR: Washington vs. Minnesota, 1992 Pierce Holt, NFC-D: San Francisco vs. Washington, 1992 Tony Casillas, NFC: Dal. Cowboys vs. San Francisco, 1992 Gerald Williams, AFC-FR: Pittsburgh vs. Kansas Citv. 1993 Chad Brown, AFC-FR: Pittsburgh vs. Indianapolis, 1996 Reggie White, SB: Green Bay vs. New England, 1996 Warren Sapp, NFC-D: Tampa Bay vs. Green Bay, 1997 Trace Armstrong, AFC-FR: Miami vs. Seattle, 1999 Michael McCrary, AFC-FR: Bal. Ravens vs. Denver, 2000 Willie McGinest, AFC-D: New England vs. Tennessee, 2003 Darnell Dockett, SB: Arizona vs. Pittsburgh, 2008 Ray Edwards, NFC-D: Minnesota vs. Dal. Cowboys, 2009 James Harrison, AFC-D: Pittsburgh vs. Bal. Ravens, 2010 Terrell Suggs, AFC-D: Bal. Ravens vs. Pittsburgh, 2010 Whitney Mercilus, AFC-FR: Hou. Texans vs. Kansas City, 2015 Kony Ealy, SB: Carolina vs. Denver, 2015 Grady Jarrett, SB: Atlanta vs. New England, 2016 (ot) Jerry Hughes, AFC-FR: Buffalo vs. Hou. Texans, 2019 (ot) Frank Clark, AFC-D: Kansas City vs. Hou. Texans, 2019 Shaquil Barrett, NFC: Tampa Bay vs. Green Bay, 2020 Jeffery Simmons, AFC-D: Tennessee vs. Cincinnati, 2021

### **TEAM RECORDS**

### CHAMPIONSHIPS

Most Seasons League Champion

- 13 Green Bay, 1929-31, 1936, 1939, 1944, 1961-62, 1965-67, 1996, 2010
- Chi. Bears, 1921, 1932-33, 1940-41, 1943, 1946, 1963, 1985
- 8 N.Y. Giants, 1927, 1934, 1938, 1956, 1986, 1990, 2007, 2011

### Most Consecutive Seasons League Champion

3 Green Bay, 1929-31 Green Bay, 1965-67

2 Canton, 1922-23

Chi. Bears, 1932-33

Chi. Bears, 1940-41

Philadelphia, 1948-49

Detroit. 1952-53

680

Cle. Browns, 1954-55

Bal. Colts, 1958-59

Hou. Oilers, 1960-61

Green Bay, 1961-62

Buffalo, 1964-65

Miami, 1972-73

Pittsburgh, 1974-75

Pittsburgh, 1978-79

San Francisco, 1988-89

Dal. Cowboys, 1992-93

Denver, 1997-98

New England, 2003-04

### GAMES, VICTORIES, DEFEATS

### Most Seasons Participating in Postseason Games

- 35 Green Bay, 1936, 1938-39, 1941, 1944, 1960-62, 1965-67, 1972, 1982, 1993-98, 2001-04, 2007, 2009-16, 2019-21
  - Dal. Cowboys, 1966-73, 1975-83, 1985, 1991-96, 1998-99, 2003, 2006-07, 2009, 2014, 2016, 2018, 2021-22
- 33 Pittsburgh, 1947, 1972-79, 1982-84, 1989, 1992-97, 2001-02, 2004-05, 2007-08, 2010-11, 2014-17, 2020-21
  - N.Y Giants, 1933-35, 1938-39, 1941, 1943-44, 1946, 1950, 1956, 1958-59, 1961-63, 1981, 1984-86, 1989-90, 1993, 1997, 2000, 2002, 2005-08, 2011, 2016, 2022
- 31 Cleveland/St. Louis/L.A. Rams, 1945, 1949-52, 1955, 1967, 1969, 1973-80, 1983-86, 1988-89, 1999-2001, 2003-04, 2017-18, 2020-21
  - Minnesota, 1968-71, 1973-78, 1980, 1982, 1987-89, 1992-94, 1996-2000, 2004, 2008-09, 2012, 2015, 2017, 2019, 2022

### Most Consecutive Seasons Participating in Postseason Games

- 11 New England, 2009-19
- 9 Dal. Cowboys, 1975-83
- Indianapolis, 2002-10
- 8 Dal. Cowboys, 1966-73 Pittsburgh, 1972-79
  - L.A. Rams, 1973-80
  - San Francisco, 1983-90

Green Bay, 2009-16 Kansas City, 2015-22 (current)

### Most Games

- 66 Dal. Cowboys, 1966-73, 1975-83, 1985, 1991-96, 1998-99, 2003, 2006-07, 2009, 2014, 2016, 2018, 2021-22
- 63 Pittsburgh, 1947, 1972-79, 1982-84, 1989, 1992-97, 2001-02, 2004-05, 2007-08, 2010-11, 2014-17, 2020-21
- 61 Green Bay, 1936, 1938-39, 1941, 1944, 1960-62, 1965-67, 1972, 1982, 1993-98, 2001-04, 2007, 2009-16, 2019-21

### Most Games Won

- 37 Bos./New England Patriots, 1963, 1985, 1996-97, 2001, 2003-07, 2011-18
- 36 Pittsburgh, 1972, 1974-76, 1978-79, 1984, 1989 1994-97, 2001-02, 2004-05, 2008, 2010, 2015-16
  - Green Bay, 1936, 1939, 1944, 1961-62, 1965-67, 1982, 1993-97, 2001, 2003, 2007, 2010, 2012, 2014-16, 2019-20
  - Dal. Cowboys, 1967, 1970-73, 1975, 1977-78, 1980-82, 1991-96, 2009, 2014, 2018, 2022
  - San Francisco, 1970-71, 1981, 1983-84, 1988-90, 1992-94, 1996-98, 2002, 2011-13, 2019, 2021-22
- 26 Cleveland/St. Louis/L.A. Rams, 1945, 1950-51, 1974-76. 1978-79, 1983, 1985, 1989, 1999, 2001, 2004, 2018, 2020-21

### Most Consecutive Games Won

- 10 New England, 2001, 2003-05
- 9 Green Bay, 1961-62, 1965-67
- Pittsburgh, 1974-76

San Francisco, 1988-90

Dal. Cowboys, 1992-94

Denver, 1997-98







### Most Games Lost

- 31 Minnesota, 1968-71, 1973-78, 1980, 1982, 1987-89, 1992-94, 1996-2000, 2004, 2008-09, 2012, 2015, 2017, 2019, 2022
- 30 Dal. Cowboys, 1966-1970, 1972-73, 1975-76, 1978-83, 1985, 1991, 1994, 1996, 1998-99, 2003, 2006-07, 2009, 2014, 2016, 2018, 2021-22
- St.L./L.A. Rams, 1949-50, 1952, 1955, 1967, 1969, 1973-80, 1983-86, 1988-89, 2000, 2001, 2003-04, 2017-18, 2020
   Pittsburgh, 1947, 1972-73, 1976-77, 1982-84, 1989, 1992-97, 2001-02, 2004, 2007, 2010-11, 2014-17, 2020-21

### Most Consecutive Games Lost

- 9 Detroit, 1991, 1993-95, 1997, 1999, 2011, 2014, 2016 (current)
- 8 Kansas City, 1993-95, 1997, 2003, 2006, 2010, 2013 Cincinnati, 1990, 2005, 2009, 2011-15
- N.Y. Giants, 1939, 1941, 1943-44, 1946, 1950
   Cle. Browns, 1969, 1971-72, 1980, 1982, 1985
   Minnesota, 1988-89, 1992-94, 1996
   Seattle, 1984, 1987-88, 1999, 2003-04
   Dal. Cowboys, 1996, 1998-99, 2003, 2006-07
   Buffalo, 1995-96, 1998-99, 2017, 2019

### **SCORING**

### Most Points, Game

- 73 NFC: Chi. Bears vs. Washington, 1940
- 62 AFC-D: Jacksonville vs. Miami, 1999
- 59 NFC: Detroit vs. Cle. Browns, 1957

### Most Points, Both Teams, Game

- 96 NFC-FR: Arizona (51) vs. Green Bay (45), 2009 (ot)
- 95 NFC-FR: Philadelphia (58) vs. Detroit (37), 1995
- 89 AFC-FR: Indianapolis (45) vs. Kansas City (44), 2013

### Fewest Points, Both Teams, Game

- 5 NFC-D: Detroit (0) vs. Dal. Cowboys (5), 1970
- 7 NFC: Chi. Cardinals (0) vs. Philadelphia (7), 1948
- 9 NFC: Tampa Bay (0) vs. L.A. Rams (9), 1979

### Largest Margin of Victory, Game

- 73 NFC: Chi. Bears vs. Washington, 1940 (73-0)
- 55 AFC-D: Jacksonville vs. Miami, 1999 (62-7)
- 49 AFC-D: Oak. Raiders vs. Hou. Oilers, 1969 (56-7)

### Most Points, Shutout Victory, Game

- 73 NFC: Chi. Bears vs. Washington, 1940
- 41 NFC: N.Y. Giants vs. Minnesota, 2000
- AFC-FR: N.Y. Jets vs. Indianapolis, 2002

### 38 NFC-D: Dal. Cowboys vs. Tampa Bay, 1981

### Most Points Overcome to Win Game

- 32 AFC-FR: Buffalo vs. Hou. Oilers, 1992 (trailed 35-3, won 41-38) (ot)
- 28 AFC-FR: Indianapolis vs. Kansas City, 2013 (trailed 38-10, won 45-44)
- 27 AFC-FR: Jacksonville vs. L.A. Chargers, 2022 (trailed 27-0; won 31-30)

### Most Points, Each Half

- 1st: 41 AFC: Buffalo vs. L.A. Raiders, 1990 AFC-D: Jacksonville vs. Miami, 1999
  - 38 NFC-D: Washington vs. L.A. Rams, 1983 NFC-FR: Philadelphia vs. Detroit, 1995
  - 35 NFC: Cle. Browns vs. Detroit, 1954
    AFC-D: Oak. Raiders vs. Detroit, 1954
    AFC-D: Oak. Raiders vs. Hou. Oilers, 1969
    SB: Washington vs. Denver, 1987
    AFC-FR: Indianapolis vs. Denver, 2004
    NFC-D: New Orleans vs. Arizona, 2009
    AFC-D: New England vs. Denver, 2011
    AFC-D: New England vs. L.A. Chargers, 2018

AFC-FR: Cle. Browns vs. Pittsburgh, 2020

### 2nd: 45 NFC: Chi. Bears vs. Washington, 1940

35 AFC-FR: Buffalo vs. Hou. Oilers, 1992 NFC-D: St.L. Rams vs. Minnesota, 1999 NFC-FR: Geen Bay vs. Arizona, 2009 (ot) NFC-FR: New Orleans vs. Detroit, 2011 AFC-FR: Indianapolis vs. Kansas City, 2013

**POSTSEASON RECORDS** 

32 AFC: Indianapolis vs. New England, 2006

### Most Points, Each Quarter

- st: 28 AFC-D: Oak. Raiders vs. Hou. Oilers, 1969 AFC-FR: Cle. Browns vs. Pittsburgh, 2020
  - 24 AFC-D: S.D. Chargers vs. Miami, 1981 AFC-D: Jacksonville vs. Miami, 1999 AFC-D: Bal. Ravens vs. New England, 2009
  - 21 NFC: Chi. Bears vs. Washington, 1940
    AFC: S.D. Chargers vs. Bos. Patriots, 1963
    AFC-D: Oak. Raiders vs. Kansas City, 1968
    AFC: Oak. Raiders vs. S.D. Chargers, 1980
    AFC: Buffalo vs. L.A. Raiders, 1990
    NFC: San Francisco vs. Dal. Cowboys, 1994
    NFC-D: New Orleans vs. Arizona, 2009
- AFC-D: Hou. Texans vs. Kansas City, 2019 2nd: 35 SB: Washington vs. Denver, 1987
  - 31 NFC-FR: Philadelphia vs. Detroit, 1995
  - 28 NFC-D: Green Bay vs. Atlanta, 2010 AFC-D: Kansas City vs. Hou. Texans, 2019
- 3rd: 28 AFC-FR: Buffalo vs. Hou. Oilers, 1992
  - 26 NFC: Chi. Bears vs. Washington, 1940
    - 20 NFC: CHI. Deals Vs. Washington, 1940
      21 NFC-D: Dal. Cowboys vs. Cle. Browns, 1967
      NFC-D: Dal. Cowboys vs. Tampa Bay, 1981
      AFC-D: L.A. Raiders vs. Pittsburgh, 1983
      SB: Chi. Bears vs. New England, 1985
      NFC-D: N.Y. Giants vs. San Francisco, 1986
      AFC: Cle. Browns vs. Denver, 1987
      AFC: Cle. Browns vs. Denver, 1989
      NFC-D: St.L. Rams vs. Minnesota, 1999
      AFC-FR: Indianapolis vs. Kansas City, 2013
- AFC: New England vs. Indianapolis, 2014 4th: 27 NFC: N.Y. Giants vs. Chi. Bears, 1934
  - 26 NFC-FR: Philadelphia vs. New Orleans, 1992
  - 24 NFC: Bal. Colts vs. N.Y. Giants, 1959 AFC: Kansas City vs. New England, 2018
- OT: 6 NFC: Bal. Colts vs. N.Y. Giants, 1958
  AFC-D: Oak. Raiders vs. Bal. Colts, 1977
  NFC-D: L.A. Rams vs. N.Y. Giants, 1989
  AFC-FR: Miami vs. Indianapolis, 2000
  NFC-FR: Green Bay vs. Seattle, 2003
  NFC-D: Carolina vs. St.L. Rams, 2003
  AFC-FR: S.D. Chargers vs. Indianapolis, 2008
  NFC-FR: Arizona vs. Green Bay, 2009
  AFC-FR: Denver vs. Pittsburgh, 2011
  NFC: Seattle vs. Green Bay, 2014
  - SB: New England vs. Atlanta, 2016 AFC: New England vs. Kansas City, 2018 NFC-FR: Minnesota vs. New Orleans, 2019 AFC-D: Kansas City vs. Buffalo, 2021

NFC-D: Arizona vs. Green Bay, 2015





### **TOUCHDOWNS**

### Most Touchdowns, Game

- 11 NFC: Chi. Bears vs. Washington, 1940
- 8 NFC: Cle. Browns vs. Detroit, 1954 NFC: Detroit vs. Cle. Browns, 1957 AFC-D: Oak. Raiders vs. Hou. Oilers, 1969 SB: San Francisco vs. Denver, 1989 AFC-D: Jacksonville vs. Miami, 1999
- 7 AFC: S.D. Chargers vs. Bos. Patriots, 1963 NFC-D: Dal. Cowboys vs. Cle. Browns, 1967 NFC-D: N.Y. Glants vs. San Francisco, 1986 AFC: Buffalo vs. L.A. Raiders, 1990 SB: Dal. Cowboys vs. Buffalo, 1992 SB: San Francisco vs. S.D. Chargers, 1994 NFC-FR: Philadelphia vs. Detroit, 1995 NFC-D: St.L. Rams vs. Minnesota, 1999 AFC-FR: Indianapolis vs. Denver, 2004 NFC-FR: Arizona vs. Green Bay, 2009 (ot) AFC-D: Kansas City vs. Hou. Texans, 2019 AFC-FR: Buffalo vs. New England, 2021

### Most Touchdowns, Both Teams, Game

- 13 NFC-FR: Arizona (7) vs. Green Bay (6), 2009 (ot)
- 12 NFC-FR: Philadelphia (7) vs. Detroit (5), 1995 NFC-D: St.L. Rams (7) vs. Minnesota (5), 1999 AFC-D: Pittsburgh (6) vs. Jacksonville (6), 2017
- 11 NFC: Chi. Bears (11) vs. Washington (0), 1940 AFC-FR: Indianapolis (6) vs. Kansas City (5), 2013 AFC-D: Kansas City (7) vs. Hou. Texans (4), 2019 AFC-FR: Cle. Browns (6) vs. Pittsburgh (5), 2020

### Fewest Touchdowns, Both Teams, Game

- 0 NFC-D: N.Y. Giants vs. Cle. Browns, 1950 NFC-D: Dal. Cowboys vs. Detroit, 1970 NFC: L.A. Rams vs. Tampa Bay, 1979 AFC-D: Bal. Ravens vs. Indianapolis, 2006
- 1 NFC: Chi. Cardinals (0) vs. Philadelphia (1), 1948 NFC-D: Cle. Browns (0) vs. N.Y. Giants (1), 1958 AFC: S.D. Chargers (0) vs. Hou. Oilers (1), 1969 NFC-D: N.Y. Jets (0) vs. Kansas City (1), 1969 NFC-D: Green Bay (0) vs. Washington (1), 1972 NFC-FR: New Orleans (0) vs. Chi. Bears (1), 1990 NFC: N.Y. Giants (0) vs. San Francisco (1), 1990 AFC-FR: L.A. Raiders (0) vs. Kansas City (1), 1991 AFC-D: New England (0) vs. Pittsburgh (1), 1997 NFC: Tampa Bay (0) vs. St.L. Rams (1), 1999 AFC: Oak. Raiders (0) vs. Bal. Ravens (1), 2000 NFC-FR: Buffalo (0) vs. Jacksonville (1), 2015 AFC-FR: Buffalo (0) vs. New England (1), 2018

# 2 In many games

# POINTS AFTER TOUCHDOWN Most (One-Point) Points After Touchdown, Game

- 8 NFC: Cle. Browns vs. Detroit, 1954 NFC: Detroit vs. Cle. Browns, 1957 AFC-D: Oak. Raiders vs. Hou. Oilers, 1969 AFC-D: Jacksonville vs. Miami, 1999
- 7 NFC: Chi. Bears vs. Washington, 1940 NFC-D: Dal. Cowboys vs. Cle. Browns, 1967 NFC-D: N.Y. Giants vs. San Francisco, 1986 SB: San Francisco vs. Denver, 1989 SB: Dal. Cowboys vs. Buffalo, 1992 SB: San Francisco vs. S.D. Chargers, 1994 NFC-FR: Philadelphia vs. Detroit, 1995 NFC-D: St.L. Rams vs. Minnesota, 1999

AFC-FR: Indianapolis vs. Denver, 2004

6 Many times. Most recent:

AFC-FR: Kansas City vs. Pittsburgh, 2021 Most (One-Point) Points After Touchdown, Both Teams, Game

12 NFC-FR: Arizona (6) vs. Green Bay (6), 2009 (ot) AFC-D: Pittsburgh (6) vs. Jacksonville (6), 2017

- 11 AFC-FR: Indianapolis (6) vs. Kansas City (5), 2013
- 10 NFC: Detroit (8) vs. Cle. Browns (2), 1957 AFC-D: Miami (5) vs. S.D. Chargers (5), 1981 (ot) AFC: Miami (6) vs. Pittsburgh (4), 1984 AFC-FR: Buffalo (5) vs. Hou. Oilers (5), 1992 (ot) NFC-FR: Philadelphia (7) vs. Detroit (3), 1995 AFC-FR: Indianapolis (7) vs. Denver (3), 2004 NFC-FR: New Orleans (6) vs. Denver (3), 2011 AFC-D: Bal. Ravens (5) vs. Denver (4), 2012 AFC-D: Sans Francisco (6) vs. Green Bay (4), 2012 AFC-D: Kansas City (6) vs. Hou. Texans (4), 2019

### Fewest (One-Point) Points After Touchdown, Both Teams, Game

 NFC-D: N.Y. Giants vs. Cle. Browns, 1950 NFC-D: Dal. Cowboys vs. Detroit, 1970 NFC: L.A. Rams vs. Tampa Bay, 1979 NFC: St.L. Rams vs. Tampa Bay, 1999 AFC-D: Bal. Ravens vs. Indianapolis, 2006

### Most Two-Point Conversions, Game

 SB: S.D. Chargers vs. San Francisco, 1994 NFC-FR: Detroit vs. Philadelphia, 1995 NFC-FR: San Francisco vs. N.Y. Giants, 2002 SB: New England vs. Atlanta, 2016 (ot) NFC-FR: Seattle vs. Dal. Cowboys, 2018 AFC-FR: Hou. Texans vs. Buffalo, 2019 (ot)
 By many teams

### FIELD GOALS

### Most Field Goals, Game

- 6 AFC-D: Pittsburgh vs. Kansas City, 2016
- 5 NFC-D: Minnesota vs. San Francisco, 1987 NFC: N.Y. Giants vs. San Francisco, 1990 AFC: Buffalo vs. Miami, 1992 NFC-FR: N.Y. Giants vs. Minnesota, 1997 NFC-FR: Carollina vs. Dal. Cowboys, 2003 NFC-D: St.L. Rams vs. Carolina, 2003 (2 ot) AFC: New England vs. Indianapolis, 2003 AFC-D: Indianapolis vs. Bal. Ravens, 2006 NFC: Green Bay vs. Seattlle, 2014 AFC-D: Denver vs. Pittsburgh, 2015 AFC-FR: L.A. Chargers vs. Bal. Ravens, 2018
- 4 By many teams

### Most Field Goals, Both Teams, Game

- 8 NFC-FR: N.Y. Giants (5) vs. Minnesota (3), 1997 NFC-D: St.L. Rams (5) vs. Carolina (3), 2003 (2 ot) AFC-D: Denver (5) vs. Pittsburgh (3), 2015 AFC-FR: Cincinnati (4) vs. Las Vegas (4), 2021
- 7 AFC-FR: Pittsburgh (4) vs. Hou. Oilers (3), 1989 (ot) NFC: N.Y. Giants (5) vs. San Francisco (2), 1990 NFC-D: Carolina (4) vs. Dal. Cowboys (3), 1996 AFC-D: Tennessee (4) vs. Indianapolis (3), 1999 AFC-D: Indianapolis (5) vs. Bal. Ravens (2), 2006 AFC-D: Pittsburgh (6) vs. Kansas City (1), 2016 NFC: L.A. Rams (4) vs. New Orleans (3), 2018 (ot)
- 6 NFC-D: Minnesota (5) vs. San Francisco (1), 1987 NFC-D: Philadelphia (4) vs. Chi. Bears (2), 1988 AFC: Buffalo (5) vs. Miami (1), 1992 NFC-FR: Carolina (5) vs. Dal. Cowboys (1), 2003 AFC-FR: New England (3) vs. N.Y. Jets (3), 2006 NFC-D: N.Y. Giants (3) vs. Philadelphia (3), 2008 AFC-FR: Denver (3) vs. Philadelphia (3), 2018 AFC-FR: Hou. Texans (4) vs. Cincinnati (2), 2012 AFC-FR: Pittsburgh (3) vs. Bal. Ravens (3), 2014 NFC-FR: Atlanta (4) vs. L.A. Rams (2), 2017 AFC-FR: L.A. Chargers (5) vs. Bal. Ravens (1), 2018 AFC-FR: Buffalo (4) vs. Hou. Texans (2), 2019 (ot) NFC-D: San Francisco (4) vs. Dal. Cowboys (2), 2022

### Most Field Goals Attempted, Game

6 AFC: Oak. Raiders vs. Hou. Oilers, 1967 NFC-D: L.A. Rams vs. Dal. Cowboys, 1973 AFC-D: Cle. Browns vs. N.Y. Jets, 1986 (2 ot)







NFC: N.Y. Giants vs. San Francisco, 1990 AFC: Buffalo vs. Miami, 1992 NFC-D: St.L. Rams vs. Carolina, 2003 (2 ot) AFC-D: Pittsburgh vs. Kansas City, 2016 AFC-FR: L.A. Chargers vs. Bal. Ravens, 2018

5 By many teams

# Most Field Goals Attempted, Both Teams, Game

11 NFC-D: St.L. Rams (6) vs. Carolina (5), 2003 (2 ot)

NFC-D: Philadelphia (5) vs. Chi. Bears (4), 1988
 NFC-FR: N.Y. Giants (5) vs. Minnesota (4), 1997

NFC-D: LA. Rams (6) vs. Dal. Cowboys (2), 1973
NFC-D: Detroit (5) vs. San Francisco (3), 1983
AFC-D: Cle. Browns (6) vs. N.Y. Jets (2), 1986 (2 ot)
NFC-D: Minnesota (5) vs. San Francisco (3), 1987
AFC-FR: Hou. Oilers (4) vs. Pittsburgh (4), 1989 (ot)
NFC-FR: Chi. Bears (4) vs. New Orleans (4), 1990
NFC: N.Y. Giants (6) vs. San Francisco (2), 1990
NFC-D: N.Y. Giants (5) vs. Philadelphia (3), 2008
AFC-D: Denver (5) vs. Pittsburgh (3), 2018
AFC-FR: LA. Chargers (6) vs. Bal. Ravens (2), 2018
AFC-FR: Cincinnati (4) vs. Las Vegas (4), 2021

#### **SAFETIES**

Most Safeties, Game

1 By many teams

Most Safeties, Both Teams, Game

1 In many games

#### **FIRST DOWNS**

#### Most First Downs, Game

- 37 SB: New England vs. Atlanta, 2016 (ot)
- 36 AFC: New England vs. Kansas City, 2018 (ot)
- 34 AFC-D: S.D. Chargers vs. Miami, 1981 (ot) NFC-FR: New Orleans vs. Detroit, 2011 AFC-FR: Pittsburgh vs. Cle. Browns, 2020

# Fewest First Downs, Game

- 6 NFC: N.Y. Giants vs. Green Bay, 1961 AFC-D: Bal. Ravens vs. Tennessee, 2000
- 7 NFC: Green Bay vs. Bos. Redskins, 1936 NFC-D: Pittsburgh vs. Philadelphia, 1947 NFC: Chi. Cardinals vs. Philadelphia, 1948 NFC: L.A. Rams vs. Philadelphia, 1949 NFC-D: Cle. Browns vs. N.Y. Giants, 1958 AFC-D: Cincinnati vs. Bal. Colts, 1970 NFC-D: Deltroit vs. Dal. Cowboys, 1970 NFC: Tampa Bay vs. L.A. Rams, 1979 AFC-D: Bal. Ravens vs. Pittsburgh, 2001 AFC-FR: Kansas City vs. Indianapolis, 2006 NFC-D: Minnesola vs. San Francisco, 2019
- 8 By many teams

# Most First Downs, Both Teams, Game

- 62 NFC-FR: Green Bay (32) vs. Arizona (30), 2009 (ot)
   59 AFC-D: S.D. Chargers (34) vs. Miami (25), 1981 (ot)
- 58 AFC-FR: Kansas Čity (30) vs. Indianapolis (28), 2013

#### Fewest First Downs, Both Teams, Game

- 15 NFC: Green Bay (7) vs. Bos. Redskins (8), 1936
- NFC: N.Y. Giants (9) vs. Green Bay (10), 1939 NFC: Washington (9) vs. Chi. Bears (10), 1942
- 20 NFC-D: Cle. Browns (9) vs. N.Y. Giants (11), 1950

#### **RUSHING**

# Most First Downs, Rushing, Game

- 19 NFC-FR: Dal. Cowboys vs. L.A. Rams, 1980
- 18 AFC-D: Miami vs. Cincinnati, 1973 AFC: Miami vs. Oak. Raiders, 1973 AFC-D: Pittsburgh vs. Buffalo, 1974 AFC-EP: Buffalo vs. Miami, 1995
  - AFC-FR: Buffalo vs. Miami, 1995 AFC-FR: Denver vs. Jacksonville, 1997
- 17 AFC-D: Cincinnati vs. Seattle, 1988 AFC: Buffalo vs. Kansas City, 1993

NFC-D: L.A. Rams vs. Dal. Cowboys, 2018 NFC-D: Philadelphia vs. N.Y. Giants, 2022

#### Fewest First Downs, Rushing, Game

O NFC: L.A. Rams vs. Philadelphia, 1949
AFC-D: Buffalo vs. Bos. Patriots, 1963
AFC: Oak. Raiders vs. Pittsburgh, 1974
NFC-FR: New Orleans vs. Minnesota, 1987
NFC: L.A. Rams vs. San Francisco, 1989
NFC-D: Chi. Bears vs. N.Y. Giants, 1990
AFC-FR: Indianapolis vs. Pittsburgh, 1996
AFC-FR: Seattle vs. Miami, 1999
AFC-D: Miami vs. Jacksonville, 1999
AFC-D: Miami vs. Oak. Raiders, 2000
AFC-D: Jal. Ravens vs. Pittsburgh, 2001
AFC-D: Indianapolis vs. New England, 2004
NFC-FR: Philadelphia vs. Dal. Cowboys, 2009
NFC-D: Minnesola vs. San Francisco, 2019

1 By many teams

# Most First Downs, Rushing, Both Teams, Game

26 AFC: Buffalo (14) vs. L.A. Raiders (12), 1990

25 NFC-FR: Dal. Cowboys (19) vs. L.A. Rams (6), 1980

23 NFC: Cle. Browns (15) vs. Detroit (8), 1952 AFC-D: Miami (18) vs. Cincinnati (5), 1973 AFC-D: Pittsburgh (18) vs. Buffalo (5), 1974 AFC-FR: Buffalo (18) vs. Miami (5), 1995

# NFC-D: L.A. Rams (17) vs. Dal. Cowboys (6), 2018 Fewest First Downs, Rushing, Both Teams, Game

- 2 NFC-FR: New Orleans (1) vs. St.L. Rams (1), 2000
- 5 AFC-D: Buffalo (0) vs. Bos. Patriots (5), 1963 NFC-D: Washington (1) vs. Tampa Bay (4), 1999 AFC-FR: Cle. Browns (2) vs. Pitisburgh (3), 2002 AFC-D: Bal. Ravens (2) vs. Indianapolis (3), 2009 AFC: Denver (2) vs. New England (3), 2015 NFC-FR: Philadelphia (2) vs. Chi. Bears (3), 2018
- 6 NFC: Green Bay (2) vs. Bos. Redskins (4), 1936 NFC-D: Bal. Colts (2) vs. Minnesota (4), 1968 AFC-D: Hou. Oilers (1) vs. Oak. Raiders (5), 1969 AFC-FR: N.Y. Jets (1) vs. Hou. Oilers (5), 1991 AFC-FR: Denver (1) vs. Bal. Ravens (5), 2000 AFC: Pittsburgh (1) vs. Bal. Ravens (5), 2008 SB: Arizona (2) vs. Pittsburgh (4), 2008 NFC-FR: Seattle (2) vs. Minnesota (4), 2015 NFC: San Francisco (1) vs. L.A. Rams (5), 2021

#### **PASSING**

#### Most First Downs, Passing, Game

- 29 AFC-FR: Pittsburgh vs. Cle. Browns, 2020
- 26 SB: New England vs. Atlanta, 2016 (ot)
- 24 AFC-FR: Pittsburgh vs. Cle. Browns, 2002

# Fewest First Downs, Passing, Game

- 0 NFC: Philadelphia vs. Chi. Cardinals, 1948
- NFC-D: N.Y. Giants vs. Washington, 1943
   NFC: Cle. Browns vs. Detroit, 1953
   SB: Denver vs. Dal. Cowboys, 1977
- 2 By many teams

#### Most First Downs, Passing, Both Teams, Game

- 42 AFC-D: Miami (21) vs. S.D. Chargers (21), 1981 (ot) AFC-FR: Pittsburgh (24) vs. Cle. Browns (18), 2002 SB: New England (23) vs. Philadelphia (19), 2017
- 41 AFC-FR: Pittsburgh (29) vs. Cle. Browns (12), 2020
- 40 NFC-FR: New Orleans (20) vs. Detroit (20), 2011 NFC: Atlanta (22) vs. Green Bay (18), 2016

# Fewest First Downs, Passing, Both Teams, Game

- 2 NFC: Philadelphia (0) vs. Chi. Cardinals (2), 1948
- 4 NFC-D: Cle. Browns (2) vs. N.Y. Giants (2), 1950
- 5 NFC: Detroit (2) vs. N.Y. Giants (3), 1935 NFC: Green Bay (2) vs. N.Y. Giants (3), 1939







#### PENALTY

#### Most First Downs, Penalty, Game

- 7 AFC-D: New England vs. Oak. Raiders, 1976 AFC: Tennessee vs. Oak. Raiders, 2002 NFC: Philadelphia vs. San Francisco, 2022
- 6 AFC-D: Cle. Browns vs. N.Y. Jets, 1986 (2 ot) NFC-D: Chi. Bears vs. Carolina, 2005 NFC-FR: Green Bay vs. Arizona, 2009 (ot) AFC-D: Denver vs. Bal. Ravens, 2012 (2 ot) SB: Tampa Bay vs. Kansas City, 2020
- 5 AFC-FR: Cle. Browns vs. L. A. Raiders, 1982 NFC-D: San Francisco vs. Minnesota. 1997 AFC-FR: Miami vs. Buffalo, 1998 NFC-D: Arizona vs. Minnesota, 1998 AFC: Pittsburgh vs. New England, 2001 AFC-D: Pittsburgh vs. Tennessee, 2002 (ot) AFC-FR: Cincinnati vs. N.Y. Jets, 2009 NFC-D: San Francisco vs. Carolina, 2013 AFC-FR: Pittsburgh vs. Cincinnati, 2015 NFC-D: Minnesota vs. New Orleans, 2017

#### Most First Downs, Penalty, Both Teams, Game

NFC-D: New Orleans vs. Tampa Bay, 2020 10 AFC: Tennessee (7) vs. Oak. Raiders (3), 2002

NFC-FR: New Orleans vs. Chi. Bears. 2020

- 9 AFC-D: New England (7) vs. Oak. Raiders (2), 1976 AFC-D: Denver (6) vs. Bal. Ravens (3), 2012 (2 ot) SB: Tampa Bay (6) vs. Kansas City (3), 2020
- 8 NFC-FR: Atlanta (4) vs. Minnesota (4), 1982 AFC-FR: Miami (5) vs. Buffalo (3), 1998 NFC-FR: Dal. Cowboys (4) vs. Philadelphia (4), 2009 NFC-FR: Green Bay (6) vs. Arizona (2), 2009 (ot) AFC-FR: Pittsburgh (5) vs. Cincinnati (3), 2015

# NET YARDS GAINED RUSHING AND PASSING

#### Most Yards Gained, Game

- 626 NFC-FR: New Orleans vs. Detroit. 2011
- 613 SB: New England vs. Philadelphia, 2017
- 610 AFC: S.D. Chargers vs. Bos. Patriots. 1963

#### Fewest Yards Gained, Game

- 78 NFC-FR: Arizona vs. Carolina, 2014
- 86 NFC-D: Cle. Browns vs. N.Y. Giants, 1958
- 99 NFC: Chi. Cardinals vs. Philadelphia, 1948

#### Most Yards Gained, Both Teams, Game

- 1.151 SB: New England (613) vs. Philadelphia (538), 2017
- 1,049 AFC-FR: Indianapolis (536) vs. Kansas City (513), 2013
- 1,038 AFC-FR: Buffalo (536) vs. Miami (502), 1995
- NFC-FR: New Orleans (626) vs. Detroit (412), 2011

#### Fewest Yards Gained, Both Teams, Game

- 331 NFC: Chi. Cardinals (99) vs. Philadelphia (232), 1948
- 332 NFC-D: N.Y. Giants (150) vs. Cle. Browns (182), 1950
- 336 NFC: Bos. Redskins (116) vs. Green Bay (220), 1936

# RUSHING

#### **ATTEMPTS**

#### Most Attempts, Game

- 65 NFC: Detroit vs. N.Y. Giants, 1935
- 61 NFC: Philadelphia vs. L.A. Rams, 1949
- 59 AFC: New England vs. Miami, 1985

#### Fewest Attempts, Game

- 8 AFC-D: Miami vs. S.D. Chargers, 1994
- 9 SB: Miami vs. San Francisco, 1984
  - NFC: Minnesota vs. N.Y. Giants, 2000
- 10 NFC: L.A. Rams vs. San Francisco, 1989
  - NFC-FR: Atlanta vs. Green Bay, 1995
  - NFC-FR: Detroit vs. Washington, 1999
  - NFC-FR: Detroit vs. New Orleans, 2011
  - AFC-D: L.A. Chargers vs. New England, 2018
  - NFC-D: Minnesota vs. San Francisco, 2019

#### Most Attempts, Both Teams, Game

- 109 NFC: Detroit (65) vs. N.Y. Giants (44), 1935
- 97 AFC-D: Bal. Colts (50) vs. Oak. Raiders (47), 1977 (ot) 91 NFC: Philadelphia (57) vs. Chi. Cardinals (34), 1948

### Fewest Attempts, Both Teams, Game

- 32 AFC-D: Hou. Oilers (14) vs. Kansas City (18), 1993
- 36 SB: Green Bay (13) vs. Pittsburgh (23), 2010
- NFC-D: New Orleans (14) vs. San Francisco (22), 2011 37 SB: Arizona (12) vs. Pittsburgh (25), 2008
  - SB: New Orleans (18) vs. Indianapolis (19), 2009 AFC: Cincinnati (17) vs. Kansas City (20), 2022

#### YARDS GAINED

### Most Yards Gained, Game

- 382 NFC: Chi. Bears vs. Washington, 1940
- 341 AFC-FR: Buffalo vs. Miami, 1995
- 338 NFC-FR: Dal. Cowboys vs. L.A. Rams, 1980

#### Fewest Yards Gained, Game

- 4 NFC-FR: Detroit vs. Green Bay, 1994
- 7 AFC-D: Buffalo vs. Bos. Patriots, 1963
- SB: New England vs. Chi. Bears. 1985
- 14 AFC-D: Miami vs. Denver, 1998
  - AFC: N.Y. Jets vs. Denver, 1998 AFC-D: New England vs. Bal. Ravens, 2014

# Most Yards Gained, Both Teams, Game

- 430 NFC-FR: Dal. Cowboys (338) vs. L.A. Rams (92), 1980
- 427 NFC-D: San Francisco (323) vs. Green Bay (104), 2012
- 426 NFC: Cle. Browns (227) vs. Detroit (199), 1952

# Fewest Yards Gained, Both Teams, Game

- 77 NFC-FR: Detroit (-4) vs. Green Bay (81), 1994
- 84 NFC-FR: St.L. Rams (34) vs. New Orleans (50), 2000
- 90 AFC-D: Buffalo (7) vs. Bos. Patriots (83), 1963
- NFC-D: Tampa Bay (44) vs. Washington (46), 1999

#### **AVERAGE GAIN**

# Highest Average Gain, Game

- 9.94 AFC: S.D. Chargers vs. Bos. Patriots, 1963 (32-318)
- 9.29 NFC-D: Green Bay vs. Dal. Cowboys, 1982 (17-158)
- 8.18 NFC-D: Atlanta vs. St.L. Rams, 2004 (40-327)

# Lowest Average Gain, Game

- 0.27 NFC-FR: Detroit vs. Green Bay, 1994 (15-(- 4))
- 0.58 AFC-D: Buffalo vs. Bos. Patriots, 1963 (12-7)
- 0.64 SB: New England vs. Chi. Bears, 1985 (11-7)

#### TOUCHDOWNS

#### Most Touchdowns, Game

- 7 NFC: Chi. Bears vs. Washington, 1940
- 6 NFC-D: San Francisco vs. N.Y. Giants, 1993 AFC-D: New England vs. Indianapolis, 2013
- 5 NFC: Cle. Browns vs. Detroit, 1954 NFC-D: San Francisco vs. Chi. Bears, 1994 AFC-FR: Pittsburgh vs. Indianapolis, 1996 AFC-FR: Denver vs. Jacksonville, 1997

#### Most Touchdowns, Both Teams, Game

- 7 NFC: Chi. Bears (7) vs. Washington (0), 1940
- 6 NFC: Cle. Browns (5) vs. Detroit (1), 1954 NFC-D: San Francisco (6) vs. N.Y. Giants (0), 1993 NFC-D: San Francisco (5) vs. Chi. Bears (1), 1994 AFC-FR: Denver (5) vs. Jacksonville (1), 1997
  - AFC-D: New England (6) vs. Indianapolis (0), 2013
- 5 NFC: Chi. Cardinals (3) vs. Philadelphia (2), 1947 AFC: S.D. Chargers (4) vs. Bos. Patriots (1), 1963 AFC-D: Cincinnati (3) vs. Buffalo (2), 1981 AFC-FR: Pittsburgh (5) vs. Indianapolis (0), 1996 NFC-D: Arizona (3) vs. Minnesota (2), 1998 NFC-FR: Seattle (3) vs. Green Bay (2), 2003 (ot)
  - NFC-D: San Francisco (4) vs. Green Bay (1), 2012 AFC-D: Jacksonville (4) vs. Pittsburgh (1), 2017
  - NFC-D: L.A. Rams (3) vs. Dal. Cowboys (2), 2018 AFC-D: New England (4) vs. L.A. Chargers (1), 2018







AFC: New England (4) vs. Kansas City (1), 2018 (ot)

NFC: San Francisco (4) vs. Green Bay (1), 2019

#### NFC: Philadelphia (4) vs. San Francisco (1), 2022

#### **PASSING ATTEMPTS**

#### Most Attempts, Game

- 68 AFC-FR: Pittsburgh vs. Cle. Browns, 2020
- 66 AFC-FR: Miami vs. Buffalo, 1995

NFC-FR: Tampa Bay vs. Dal. Cowboys, 2022

AFC-D: Cle. Browns vs. N.Y. Jets. 1986 (ot) NFC-D: San Francisco vs. Green Bay, 1995

#### Fewest Attempts, Game

- 5 NFC: Detroit vs. N.Y. Giants, 1935
- AFC: Miami vs. Oak. Raiders, 1973
- 7 SB: Miami vs. Minnesota, 1973

#### Most Attempts, Both Teams, Game

105 NFC-D: New Orleans (63) vs. San Francisco (42), 2011

102 AFC-D: S.D. Chargers (54) vs. Miami (48), 1981 (ot) AFC-FR: Pittsburgh (68) vs. Cle. Browns (34), 2020

99 NFC-FR: Tampa Bay (66) vs. Dal. Cowboys (33), 2022

#### Fewest Attempts, Both Teams, Game

- 18 NFC: Detroit (5) vs. N.Y. Giants (13), 1935
- 23 NFC: Chi. Cardinals (11) vs. Philadelphia (12), 1948
- 24 NFC-D: Cle. Browns (9) vs. N.Y. Giants (15), 1950

### COMPLETIONS

#### Most Completions, Game

- 47 AFC-FR: Pittsburgh vs. Cle. Browns, 2020
- 43 SB: New England vs. Atlanta, 2016 (ot)
- 40 NFC-D: New Orleans vs. San Francisco, 2011

#### Fewest Completions, Game

- 2 NFC: Detroit vs. N.Y. Giants, 1935
- NFC: Philadelphia vs. Chi. Cardinals, 1948 3 NFC: N.Y. Giants vs. Chi. Bears. 1941 NFC: Green Bay vs. N.Y. Giants, 1944 NFC: Chi. Cardinals vs. Philadelphia, 1947 NFC: Chi. Cardinals vs. Philadelphia, 1948 NFC-D: Cle. Browns vs. N.Y. Giants, 1950 NFC-D: N.Y. Giants vs. Cle. Browns, 1950 NFC: Cle. Browns vs. Detroit, 1953 AFC: Miami vs. Oak. Raiders, 1973
- 4 NFC: N.Y. Giants vs. Detroit, 1935 NFC-D: N.Y. Giants vs. Washington, 1943 NFC-D: Pittsburgh vs. Philadelphia, 1947 NFC-D: Dal. Cowboys vs. Detroit, 1970 AFC: Miami vs. Bal. Colts, 1971 SB: Miami vs. Washington, 1982 AFC-FR: Seattle vs. L.A. Raiders, 1984

AFC-FR: Bal. Ravens vs. New England, 2009

### Most Completions, Both Teams, Game

- 68 AFC-FR: Pittsburgh (47) vs. Cle. Browns (21), 2020
- 64 AFC-D: S.D. Chargers (33) vs. Miami (31), 1981 (ot) NFC-D: New Orleans (40) vs. San Francisco (24), 2011
- 63 SB: New Orleans (32) vs. Indianapolis (31), 2009 AFC: New England (32) vs. Pittsburgh (31), 2016

### Fewest Completions, Both Teams, Game

- 5 NFC: Philadelphia (2) vs. Chi. Cardinals (3), 1948
- 6 NFC: Detroit (2) vs. N.Y. Giants (4), 1935 NFC-D: Cle. Browns (3) vs. N.Y. Giants (3), 1950
- 11 NFC: Green Bay (3) vs. N.Y. Giants (8), 1944 NFC-D: Dal. Cowboys (4) vs. Detroit (7), 1970

#### **COMPLETION PERCENTAGE**

### Highest Completion Percentage, Game (20 attempts)

- 92.9 AFC-D: New England vs. Jacksonville, 2007 (28-26)
- 88.0 SB: N.Y. Giants vs. Denver. 1986 (25-22)
- 87.9 NFC-FR: Arizona vs. Green Bay, 2009 (33-29) (ot)

#### Lowest Completion Percentage, Game (20 attempts)

- 18.5 NFC: Tampa Bay vs. L.A. Rams, 1979 (27-5)
- 20.0 NFC-D: N.Y. Giants vs. Washington, 1943 (20-4)
- 25.8 NFC: Chi. Bears vs. Washington, 1937 (31-8)

#### YARDS GAINED

#### Most Yards Gained, Game

- 501 AFC-FR: Pittsburgh vs. Cle. Browns, 2020
- 500 SB: New England vs. Philadelphia, 2017
- 483 AFC-D: Cle. Browns vs. N.Y. Jets, 1986 (2 ot)

#### Fewest Yards Gained, Game

- 3 NFC: Chi. Cardinals vs. Philadelphia, 1948
- 7 NFC: Philadelphia vs. Chi. Cardinals, 1948
- 9 NFC-D: N.Y. Giants vs. Cle. Browns, 1950 NFC: Cle. Browns vs. Detroit, 1953

# Most Yards Gained, Both Teams, Game

- 874 SB: New England (500) vs. Philadelphia (374), 2017
- 839 New Orleans (459) vs. Detroit (380), 2011
- 809 AFC-D: S.D. Chargers (415) vs. Miami (394), 1981 (ot)

#### Fewest Yards Gained, Both Teams, Game

- 10 NFC: Chi. Cardinals (3) vs. Philadelphia (7), 1948
- 38 NFC-D: N.Y. Giants (9) vs. Cle. Browns (29), 1950
- 102 NFC-D: Dal. Cowboys (22) vs. Detroit (80), 1970

#### TIMES SACKED

#### Most Times Sacked, Game

- 9 AFC: Kansas City vs. Buffalo, 1966 NFC: Chi. Bears vs. San Francisco, 1984 AFC-D: N.Y. Jets vs. Cle. Browns, 1986 (2 ot) AFC-D: Hou. Oilers vs. Kansas City, 1993 AFC-D: Cincinnati vs. Tennessee, 2021
- 8 NFC: Green Bay vs. Dal. Cowboys, 1967 NFC: Minnesota vs. Washington, 1987 NFC-D: Philadelphia vs. Green Bay, 2003 (ot) AFC-D: Tennessee vs. New England, 2017
- 7 NFC-D: Dal. Cowboys vs. L.A. Rams, 1973 SB: Dal. Cowboys vs. Pittsburgh, 1975 AFC-FR: Hou. Oilers vs. Oak. Raiders, 1980 NFC-D: Washington vs. Chi. Bears, 1984 SB: New England vs. Chi. Bears, 1985 AFC-FR: Kansas City vs. S.D. Chargers, 1992 AFC-D: Pittsburgh vs. Buffalo, 1992 SB: Carolina vs. Denver, 2015 AFC-FR: Bal. Ravens vs. L.A. Chargers, 2018 AFC-FR: Hou. Texans vs. Buffalo, 2019 (ot) NFC-FR: Philadelphia vs. Seattle, 2019 SB: Cincinnati vs. L.A. Rams. 2021 AFC-FR: Buffalo vs. Miami, 2022

#### Most Times Sacked, Both Teams, Game

- 13 AFC: Kansas City (9) vs. Buffalo (4), 1966 AFC-D: N.Y. Jets (9) vs. Cle. Browns (4), 1986 (2 ot)
- 12 NFC-D: Dal. Cowboys (7) vs. L.A. Rams (5), 1973 NFC-D: Washington (7) vs. Chi. Bears (5), 1984 NFC: Chi. Bears (9) vs. San Francisco (3), 1984 AFC-FR: Kansas City (7) vs. S.D. Chargers (5), 1992
- 11 AFC-D: Hou. Oilers (9) vs. Kansas City (2), 1993 AFC-D: Pittsburgh (6) vs. Bal. Ravens (5), 2010 AFC-FR: Buffalo (7) vs. Miami (4), 2022

#### Fewest Times Sacked, Both Teams, Game

0 AFC-D: Buffalo vs. Pittsburgh, 1974 AFC-FR: Pittsburgh vs. S.D. Chargers, 1982 AFC: Miami vs. Pittsburgh, 1984

SB: Carolina (7) vs. Denver (5), 2015

- AFC-D: Buffalo vs. Miami, 1990
- AFC-D: Denver vs. Hou. Oilers, 1991 AFC-FR: Buffalo vs. Miami, 1995
- AFC-D: Indianapolis vs. Tennessee, 1999
- AFC-D: Indianapolis vs. S.D. Chargers, 2007
- NFC-D: N.Y. Giants vs. Philadelphia, 2008 AFC-FR: Pittsburgh vs. Cle. Browns, 2020
- 1 In many games

# -

# **POSTSEASON RECORDS**

#### **TOUCHDOWNS**

#### Most Touchdowns, Game

- 6 AFC-D: Oak. Raiders vs. Hou. Oilers, 1969 SB: San Francisco vs. S.D. Chargers, 1994 AFC-D: New England vs. Denver, 2011 AFC-FR: Kansas City vs. Pittsburgh, 2021
- 5 NFC: Chi. Bears vs. Washington, 1943
  NFC: Detroit vs. Cle. Browns, 1957
  AFC-D: Oak. Raiders vs. Kansas City, 1968
  SB: San Francisco vs. Denver, 1989
  NFC: D: St.L. Rams vs. Minnesota, 2000
  AFC-FR: Indianapolis vs. Denver, 2003
  NFC-FR: Arizona vs. Green Bay, 2009 (of)
  AFC-D: Pittsburgh vs. Jacksonville, 2017
  AFC-D: Kansas City vs. Hou. Texans, 2019
  AFC-FR: Buffalo vs. New England, 2021
- 4 By many teams

### Most Touchdowns, Both Teams, Game

- NFC-D: St.L. Rams (5) vs. Minnesota (4), 1999
   NFC-FR: Arizona (5) vs. Green Bay (4), 2009 (ot)
- 8 AFC-FR: Buffalo (4) vs. Hou. Oilers (4), 1992 (ot) AFC-FR: Indianapolis (4) vs. Kansas City (4), 2013 AFC-D: New England (4) vs. Bal. Ravens (4), 2014 AFC-FR: Kansas City (6) vs. Pittsburgh (2), 2021
- 7 NFC: Chi. Bears (5) vs. Washington (2), 1943 AFC-D: Oak. Raiders (6) vs. Hou. Oilers (1), 1969 SB: Pittsburgh (4) vs. Dal. Cowboys (3), 1978 AFC-D: Miami (4) vs. S.D. Chargers (3), 1981 (ot) AFC: Miami (4) vs. Pittsburgh (3), 1984 AFC-D: Buffalo (4) vs. Cle. Browns (3), 1989 SB: San Francisco (6) vs. S.D. Chargers (1), 1994 NFC-FR: Detroit (4) vs. Philadelphia (3), 1995 NFC-FR: New Orleans (4) vs. St.L. Rams (3), 2000 NFC-FR: N.Y. Giants (4) vs. San Francisco (3), 2002 NFC: Arizona (4) vs. Philadelphia (3), 2008 NFC-D: New Orleans (4) vs. San Francisco (3), 2011 NFC: Atlanta (4) vs. Green Bay (3), 2016 SB: Philadelphia (4) vs. New England (3), 2017 AFC-D: Kansas City (5) vs. Hou. Texans (2), 2019 AFC-FR: Pittsburgh (4) vs. Cle. Browns (3), 2020 AFC-FR: Buffalo (5) vs. New England (2), 2021 AFC-DIV: Buffalo (4) vs. Kansas City (3), 2021

# INTERCEPTIONS BY

#### Most Interceptions By, Game

- 8 NFC: Chi. Bears vs. Washington, 1940
- 7 NFC: Cle. Browns vs. L.A. Rams, 1955
- 6 NFC: Green Bay vs. N.Y. Giants, 1939 NFC: Chi. Bears vs. N.Y. Giants, 1946 NFC: Cle. Browns vs. Detroit, 1954 AFC: S.D. Chargers vs. Hou. Oilers, 1961 AFC: Buffalo vs. L.A. Raiders, 1990 NFC-FR: Philadelphia vs. Detroit, 1995

#### Most Interceptions By, Both Teams, Game

10 NFC: Cle. Browns (7) vs. L.A. Rams (3), 1955 AFC: S.D. Chargers (6) vs. Hou. Oilers (4), 1961

NFC-D: St.L. Rams vs. Green Bay, 2001

- 9 NFC: Green Bay (6) vs. N.Y. Giants (3), 1939
- 8 NFC: Chi. Bears (8) vs. Washington (0), 1940 NFC: Chi. Bears (6) vs. N.Y. Giants (2), 1946 NFC: Cle. Browns (6) vs. Detroit (2), 1954 AFC-FR: Buffalo (4) vs. N.Y. Jets (3), 1981 AFC: Miami (5) vs. N.Y. Jets (3), 1982

#### YARDS GAINED

#### Most Yards Gained, Game

- 172 SB: Tampa Bay vs. Oak. Raiders, 2002
- 161 NFC-D: St.L. Rams vs. Green Bay, 2001
- 138 AFC-FR: N.Y. Jets vs. Cincinnati, 1982

#### Most Yards Gained, Both Teams, Game

- 184 SB: Tampa Bay (172) vs. Oak. Raiders (12), 2002
- 161 NFC-D: St.L. Rams (161) vs. Green Bay (0), 2001
- 149 NFC: Cle. Browns (103) vs. L.A. Rams (46), 1955

#### **TOUCHDOWNS**

#### Most Touchdowns, Game

- 3 NFC: Chi. Bears vs. Washington, 1940 NFC-D: St.L. Rams vs. Green Bay, 2001 SB: Tampa Bay vs. Oak. Raiders, 2002
- 2 NFC-D: L.A. Rams vs. St.L. Cardinals, 1975 NFC-FR: Philadelphia vs. Detroit, 1995) NFC-FR: Seattle vs. Washington, 2007
- 1 In many games

### Most Touchdowns, Both Teams, Game

- NFC: Chi. Bears (3) vs. Washington (0), 1940
   NFC-D: St.L. Rams (3) vs. Green Bay (0), 2001
   SB: Tampa Bay (3) vs. Oak. Raiders (0), 2002
- 2 NFC-D: L.A. Rams (2) vs. St.L. Cardinals (0), 1975 NFC-D: Dal. Cowboys (1) vs. Green Bay (1), 1982 NFC-D: Minnesota (1) vs. San Francisco (1), 1987 NFC-FR: Detroit (1) vs. Green Bay (1), 1993 NFC-FR: Philadelphia (2) vs. Detroit (0), 1995 AFC-FR: Buffalo (1) vs. Jacksonville (1), 1996) NFC-FR: Seattle (2) vs. Washington (0), 2007
- 1 In many games

# **PUNTING**

#### Most Punts, Game

- 14 AFC-D: N.Y. Jets vs. Cle. Browns, 1986 (2 ot)
- 13 NFC: N.Y. Giants vs. Chi. Bears, 1933
  - AFC-D: Bal. Colts vs. Oak. Raiders, 1977 (ot)
- 12 NFC: N.Y. Giants vs. San Francisco, 2011 (ot)

#### Fewest Punts, Game

- O NFC-FR: St.L. Cardinals vs. Green Bay, 1982
  AFC-FR: N.Y. Jets vs. Cincinnati, 1982
  AFC-FR: Indianapolis vs. Denver, 2003
  AFC-D: Kansas City vs. Indianapolis, 2003
  AFC-D: Indianapolis vs. Kansas City, 2003
  NFC-D: Green Bay vs. Atlanta, 2010
  NFC-FR: New Orleans vs. Detroit, 2011
  AFC-D: Denver vs. S.D. Chargers, 2013
  SB: New England vs. Philadelphia, 2017
  AFC-D: Kansas City vs. Cle. Browns, 2020
  AFC-FR: Buffalo vs. New England. 2021
- 1 By many teams

#### Most Punts, Both Teams, Game

- 23 NFC: N.Y. Giants (13) vs. Chi. Bears (10), 1933
- 22 AFC-D: N.Y. Jets (14) vs. Cle. Browns (8), 1986 (2 ot) NFC: N.Y. Giants (12) vs. San Francisco (10), 2011 (ot)
- 21 AFC-D: Bal. Colts (13) vs. Oak. Raiders (8), 1977 (oi) NFC: L.A. Rams (11) vs. Chi. Bears (10), 1985 SB: N.Y. Giants (11) vs. Bal. Ravens (10), 2000

#### Fewest Punts, Both Teams, Game

- 0 AFC-D: Kansas City vs. Indianapolis, 2003
- 1 NFC-FR: St.L. Cardinals (0) vs. Green Bay (1), 1982 SB: New England (0) vs. Philadelphia (1), 2017
- 2 AFC-FR: N.Y. Jets (0) vs. Cincinnati (2), 1982 SB: Atlanta (1) vs. Denver (1), 1998 AFC-FR: Indianapolis (0) vs. Denver (2), 2003) AFC-D: New England (1) vs. Jacksonville (1), 2007 NFC-FR: Arizona (1) vs. Green Bay (1), 2009 (ot) AFC-D: Kansas City (0) vs. Cle. Browns (2), 2020

# AVERAGE YARDAGE

#### Highest Average, Punting, Game (4 punts)

- 56.0 AFC: Oak. Raiders vs. S.D. Chargers, 1980
- 55.8 NFC-FR: Seattle vs. L.A. Rams, 2020
- 53.8 NFC: New York vs. Detroit, 1935

2023 NFL Record & Fact Book





#### Lowest Average, Punting, Game (4 punts)

- 21.9 NFC: Green Bay vs. N.Y. Giants, 1962
- 24.9 NFC: Washington vs. Chi. Bears, 1937
- 25.3 AFC-FR: Pittsburgh vs. Hou. Oilers, 1989

#### **PUNT RETURNS**

#### Most Punt Returns, Game

- 8 NFC: Green Bay vs. N.Y. Giants, 1944
- NFC: San Francisco vs. N.Y. Giants, 2011 (ot)
- 7 By many teams

#### Most Punt Returns, Both Teams, Game

- 14 NFC: San Francisco (8) vs. N.Y. Giants (6), 2011 (ot)
- 13 AFC-FR: Hou. Oilers (7) vs. Oak. Raiders (6), 1980
- 12 AFC-D: New England (7) vs. Pittsburgh (5), 1996

#### Fewest Punt Returns, Both Teams, Game

0 NFC: Chi. Bears vs. N.Y. Giants, 1941 AFC: Bos. Patriots vs. S.D. Chargers, 1963 NFC-FR: Green Bay vs. St.L. Cardinals, 1982

AFC-FR: Hou. Oilers vs. N.Y. Jets, 1991

AFC-D: Denver vs. Hou. Oilers. 1991

NFC-D: San Francisco vs. Washington, 1992

SB: Denver vs. Green Bay, 1997

SB: Atlanta vs. Denver. 1998

AFC-FR: Oak. Raiders vs. N.Y. Jets, 2001

AFC-D: N.Y. Jets vs. Oak. Raiders, 2002

AFC-FR: Denver vs. Indianapolis, 2003

NFC-D: Carolina vs. St.L. Rams, 2003

AFC-D: Indianapolis vs. Kansas City, 2003

AFC-FR: Kansas City vs. Bal. Ravens, 2010

NFC-D: Atlanta vs. Green Bay, 2010

AFC: Denver vs. New England, 2013

AFC-FR: Pittsburgh vs. Bal. Ravens. 2014

AFC-D: Pltsburgh vs. Jacksonville, 2017

SB: New England vs. Philadelphia, 2017

AFC-D: Bal. Ravens vs. Tennessee, 2019

1 In many games

# YARDS GAINED

# Most Yards Gained, Game

155 NFC-D: Dal. Cowboys vs. Cle. Browns, 1967

152 NFC-D: Atlanta vs. St.L. Rams, 2004

150 NFC: Chi. Cardinals vs. Philadelphia, 1947

#### Fewest Yards Gained, Game

- -11 AFC: Kansas City vs. New England, 2018 (ot)
- -10 NFC: Green Bay vs. Cle. Browns, 1965
- -9 NFC: Dal. Cowboys vs. Green Bay, 1966 AFC-D: Kansas City vs. Oak. Raiders, 1968

# Most Yards Gained, Both Teams, Game

- 166 NFC-D: Dal. Cowboys (155) vs. Cle. Browns (11), 1967 AFC-D: Bal. Ravens (99) vs. Pittsburgh (67), 2001
- 160 NFC: Chi. Cardinals (150) vs. Philadelphia (10), 1947
- 152 NFC-D: Atlanta (152) vs. St.L. Rams (0), 2004

#### Fewest Yards Gained, Both Teams, Game

- -9 NFC: Dal. Cowboys (-9) vs. Green Bay (0), 1966
- -6 AFC-D: Miami (-5) vs. Oak. Raiders (-1), 1970
- -3 NFC-D: San Francisco (-5) vs. Dal. Cowboys (2), 1972 NFC-D: N.Y. Giants (-3) vs. Philadelphia (0), 2022

#### **TOUCHDOWNS**

# Most Touchdowns, Game

1 By 21 teams

#### **KICKOFF RETURNS**

# Most Kickoff Returns, Game

10 NFC-D: L.A. Rams vs. Washington, 1983 NFC-FR: Detroit vs. Philadelphia, 1995

**POSTSEASON RECORDS** 

- 9 NFC: Chi. Bears vs. N.Y. Giants, 1956 AFC: Bos. Patriots vs. S.D. Chargers, 1963 AFC: Hou. Oilers vs. Oak. Raiders, 1967 SB: Denver vs. San Francisco, 1989 AFC-D: Miami vs. Buffalo, 1990 AFC: L.A. Raiders vs. Buffalo, 1990 AFC-D: Miami vs. Jacksonville. 1999 SB: Oak. Raiders vs. Tampa Bay, 2002
- 8 By many teams

# Most Kickoff Returns, Both Teams, Game

- 15 AFC-D: Miami (9) vs. Buffalo (6), 1990
- 14 NFC-FR: Detroit (10) vs. Philadelphia (4), 1995
- 13 NFC-D: Green Bay (7) vs. Dal. Cowboys (6), 1982 NFC-FR: Green Bay (7) vs. San Francisco (6), 1998 AFC-FR: N.Y. Jets (8) vs. Oak. Raiders (5), 2001 NFC-FR: San Francisco (7) vs. N.Y. Giants (6), 2002 AFC-D: Tennessee (7) vs. Pittsburgh (6), 2002 SB: Oak. Raiders (9) vs. Tampa Bay (4), 2002 NFC-FR: Seattle (7) vs. Green Bay (6), 2003 (ot) AFC-D: Kansas City (7) vs. Indianapolis (6), 2003 AFC: Pittsburgh (8) vs. New England (5), 2004 AFC: New England (8) vs. Indianapolis (5), 2006

#### Fewest Kickoff Returns, Both Teams, Game

- 0 AFC-D: Denver vs. Pittsburgh, 2015 NFC-FR: New Orleans vs. Čarolina, 2017
  - NFC: Philadelphia vs. Minnesota, 2017 NFC-D: New Orleans vs. Tampa Bay, 2020
- NFC: Green Bay (0) vs. Bos. Redskins (1), 1936 AFC-FR: S.D. Chargers (0) vs. Kansas City (1), 1992 AFC-FR: Hou. Texans (0) vs. Cincinnati (1), 2011 AFC-FR: Pittsburgh (0) vs. Denver (1), 2011 (ot) AFC: New England (0) vs. Denver (1), 2013 AFC-FR: Hou. Texans (0) vs. Kansas City (1), 2015 AFC-FR: Jacksonville (0) vs. Buffalo (1), 2017 AFC-FR: Indianapolis (0) vs. Hou. Texans (1), 2018 AFC-D: Bal. Ravens (0) vs. Buffalo (1), 2020
  - SB: Cincinnati (0) vs. L.A. Rams (1), 2021 SB: Kansas City (0) vs. Philadelphia (1), 2022
- 2 NFC-D: L.A. Rams (0) vs. Chi. Bears (2), 1950 AFC: Hou. Oilers (0) vs. S.D. Chargers (2), 1961 AFC-D: Oak. Raiders (1) vs. Pittsburgh (1), 1972

AFC-D: N.Y. Jets (0) vs. L.A. Raiders (2), 1982 AFC: Miami (1) vs. N.Y. Jets (1), 1982

NFC: N.Y. Giants (0) vs. Washington (2), 1986

AFC-FR: Indianapolis (0) vs. Bal. Ravens (2), 2012 AFC-D: Denver (0) vs. Indianapolis (2), 2014

AFC: Denver (1) vs. New England (1), 2015 NFC-D: Dal. Cowboys (0) vs. Green Bay (2), 2016

NFC-D: Minnesota (0) vs. New Orleans (2), 2017

NFC-FR: Dal. Cowboys (1) vs. Seattle (1), 2018 SB: L.A. Rams (1) vs. New England (1), 2018

AFC-FR: Buffalo (0) vs. Hou. Texans (2), 2019 (ot)

NFC-FR: New Orleans (0) vs. Chi. Bears (2), 2020

AFC-D: Kansas City (0) vs. Cle. Browns (2), 2020 AFC-D: Kansas City (1) vs. Buffalo (1), 2021 (ot)

NFC-FR: Minnesota (1) vs. N.Y. Giants (1), 2022

# YARDS GAINED

# Most Yards Gained, Game

- 244 SB: S.D. Chargers vs. San Francisco, 1994
- 232 NFC-D: Atlanta vs. Green Bay, 2010
- 231 AFC: New England vs. Indianapolis, 2006

# Most Yards Gained, Both Teams, Game

- 379 AFC-D: Bal. Colts (193) vs. Oak. Raiders (186), 1977 (ot)
- 348 NFC-D: Minnesota (174) vs. St.L. Rams (174), 1999
- 323 AFC-D: New England (231) vs. Indianapolis (92), 2006





#### Fewest Yards Gained, Both Teams, Game

- 0 AFC-D: Denver vs. Pittsburgh, 2015 NFC-FR: New Orleans vs. Carolina, 2017 NFC: Philadelphia vs. Minnesota, 2017 NFC-D: New Orleans vs. Tampa Bay, 2020
- 4 AFC: New England (0) vs. Denver (4), 2013
- 5 AFC-FR: S.D. Chargers (0) vs. Kansas City (5), 1992

#### **TOUCHDOWNS**

#### Most Touchdowns, Game

1 NFC-D: San Francisco vs. Dal. Cowboys, 1972 AFC-D: Miami vs. Oak. Raiders, 1974 AFC-D: Bal. Colts vs. Oak. Raiders, 1977 (ot) SB: Miami vs. Washington, 1982 SB: Cincinnati vs. San Francisco, 1988 AFC-D: Cle. Browns vs. Buffalo, 1989 SB: S.D. Chargers vs. San Francisco, 1994 SB: Green Bay vs. New England, 1996 NFC: San Francisco vs. Green Bay, 1997 SB: Atlanta vs. Denver, 1998 AFC-FR: Tennessee vs. Buffalo. 1999 AFC-FR: Seattle vs. Miami, 1999 NFC-D: Washington vs. Tampa Bay, 1999 NFC-D: St.L. Rams vs. Minnesota, 1999 AFC: Tennessee vs. Jacksonville, 1999 NFC-D: N.Y. Giants vs. Philadelphia, 2000 SB: Bal. Ravens vs. N.Y. Giants, 2000 SB: N.Y. Giants vs. Bal. Ravens, 2000 AFC-D: Kansas City vs. Indianapolis, 2003 NFC-FR: Dal. Cowboys vs. Seattle, 2006 SB: Chi. Bears vs. Indianapolis, 2006 NFC-D: Atlanta vs. Green Bay, 2010 AFC-D: Denver vs. Bal. Ravens. 2012 (2 ot) SB: Bal. Ravens vs. San Francisco, 2012 SB: Seattle vs. Denver, 2013

AFC-D: New England vs. Hou. Texans, 2016 Most Touchdowns, Both Teams, Game

2 SB: Bal. Ravens (1) vs. N.Y. Giants (1), 2000

AFC-FR: Kansas City vs. Hou. Texans, 2015

#### **PENALTIES**

#### Most Penalties, Game

- 17 AFC-FR: L.A. Raiders vs. Denver, 1993
- 14 AFC-FR: Oak. Raiders vs. Hou. Oilers, 1980 NFC-D: San Francisco vs. NY. Giants, 1981 AFC: Oak. Raiders vs. Tennessee, 2002 NFC-FR: Dal. Cowboys vs. Philadelphia, 2009 NFC-FR: Dal. Cowboys vs. San Francisco, 2021
- 13 AFC-FR: Hou. Oilers vs. Cle. Browns, 1988 AFC-D: Hou. Oilers vs. Denver, 1991 NFC-D: Arizona vs. Minnesota, 1998 NFC-D: Carolina vs. St.L. Rams, 2003 (2 ot)

# Fewest Penalties, Game

0 NFC: Philadelphia vs. Green Bay, 1960 NFC-D: Detroit vs. Dal. Cowboys, 1970 AFC-D: Miami vs. Oak. Raiders, 1970 SB: Miami vs. Dal. Cowboys, 1971 NFC-D: Washington vs. Minnesota, 1973 SB: Pittsburgh vs. Dal. Cowboys, 1975 NFC: San Francisco vs. Chi. Bears, 1988 SB: Denver vs. San Francisco, 1989 AFC-D: L.A. Raiders vs. Cincinnati, 1990 AFC-D: Miami vs. S.D. Chargers, 1992 SB: Atlanta vs. Denver, 1998 AFC-FR: N.Y. Jets vs. Oak. Raiders, 2001 NFC-FR: Carolina vs. Dal. Cowboys, 2003 NFC-D: New Orleans vs. San Francisco, 2011 AFC-D: Bal. Ravens vs. Hou. Texans, 2011 1 By many teams

#### Most Penalties, Both Teams, Game

- 27 AFC-FR: L.A. Raiders (17) vs. Denver (10), 1993
- 23 NFC-FR: Dal. Cowboys (14) vs. Philadelphia (9), 2009 NFC-FR: Dal. Cowboys (14) vs. San Francisco (9), 2021
- 22 AFC-FR: Oak. Raiders (14) vs. Hou. Oilers (8), 1980 NFC-D: San Francisco (14) vs. N.Y. Giants (8), 1981 AFC-FR: Hou. Oilers (13) vs. Cle. Browns (9), 1988 NFC-D: Arizona (13) vs. Minnesota (9), 1998

#### Fewest Penalties, Both Teams, Game

- 1 AFC-D: L.A. Raiders (0) vs. Cincinnati (1), 1990
- NFC: Washington (1) vs. Chi. Bears (1), 1937
   NFC-D: Washington (0) vs. Minnesota (2), 1973
   SB: Pittsburgh (0) vs. Dal. Cowboys (2), 1975
   NFC-FR: Carolina (0) vs. Dal. Cowboys (2), 2003
- 3 AFC: Miami (1) vs. Bal. Ravens (2), 1971
  NFC: San Francisco (1) vs. Dal. Cowboys (2), 1971
  SB: Miami (0) vs. Dal. Cowboys (3), 1971
  AFC-D: Pittsburgh (1) vs. Oak. Raiders (2), 1972
  AFC-D: Miami (1) vs. Cincinnati (2), 1973
  SB: Miami (1) vs. San Francisco (2), 1984
  NFC: San Francisco (0) vs. Chi. Bears (3), 1988
  AFC: New England (1) vs. Pittsburgh (2), 2004
  AFC: S.D. Chargers (1) vs. New England (2), 2007
  NFC-D: New Orleans (0) vs. San Francisco (3), 2011
  AFC-D: Bal. Ravens (0) vs. Hou. Texans (3), 2011

#### YARDS PENALIZED

#### Most Yards Penalized, Game

- 145 NFC-D: San Francisco vs. N.Y. Giants, 1981
- 142 AFC-FR: Pittsburgh vs. Cincinnati, 2015
- 133 SB: Dal. Cowboys vs. Bal. Colts, 1970

# Fewest Yards Penalized, Game

0 By many teams

#### Most Yards Penalized, Both Teams, Game

- 228 NFC-FR: Philadelphia (116) vs. Dal. Cowboys (112), 2009
- 227 AFC-FR: L.A. Raiders (130) vs. Denver (97), 1993
- 221 AFC-FR: Pittsburgh (142) vs. Cincinnati (79), 2015

#### Fewest Yards Penalized, Both Teams, Game

- 5 AFC-D: L.A. Raiders (0) vs. Cincinnati (5), 1990
- 9 NFC-D: Washington (0) vs. Minnesota (9), 1973
- 11 NFC-FR: Carolina (0) vs. Dal. Cowboys (11), 2003

#### **FUMBLES**

#### Most Fumbles, Game

- 8 SB: Buffalo vs. Dal. Cowboys, 1992
- 7 AFC-D: Hou. Oilers vs. Kansas City, 1993
- 6 By 13 teams

#### Most Fumbles, Both Teams, Game

- 12 AFC: Hou. Oilers (6) vs. Pittsburgh (6), 1978 SB: Buffalo (8) vs. Dal. Cowboys (4), 1992
- NFC: Chi. Bears (5) vs. N.Y. Giants (5), 1934
   SB: Dal. Cowboys (6) vs. Denver (4), 1977
   AFC: Jacksonville (5) vs. Tennessee (5), 1999
- 9 NFC-D: San Francisco (6) vs. Detroit (3), 1957 NFC-D: San Francisco (5) vs. Dal. Cowboys (4), 1972 NFC: Dal. Cowboys (5) vs. Philadelphia (4), 1980 NFC: Minnesota (6) vs. New Orleans (3), 2009 (OT)





#### Most Fumbles Lost, Game

- 5 SB: Buffalo vs. Dal. Cowboys, 1992 AFC-D: Miami vs. Jacksonville, 1999
- 4 NFC: N.Y. Giants vs. Bal. Colts, 1958 (ot) AFC: Kansas City vs. Oak. Raiders, 1969 SB: Bal. Colts vs. Dal. Cowboys, 1970 AFC: Pittsburgh vs. Oak. Raiders, 1975 SB: Denver vs. Dal. Cowboys, 1977 AFC: Hou. Oilers vs. Pittsburgh, 1978 AFC: Miami vs. New England, 1985 SB: New England vs. Chi. Bears, 1985 NFC-FR: L.A. Rams vs. Washington, 1986 NFC-FR: Minnesota vs. Dal. Cowboys, 1996 AFC-FR: Buffalo vs. Miami, 1998 AFC: N.Y. Jets vs. Denver, 1998 AFC: Jacksonville vs. Tennessee, 1999

NFC-D: L.A. Rams vs. Tampa Bay, 2021

#### 3 By many teams Fewest Fumbles, Both Teams, Game

0 NFC: Green Bay vs. Cle. Browns, 1965 AFC-D: Hou, Oilers vs. S.D. Chargers, 1979 NFC-D: Dal. Cowboys vs. L.A. Rams, 1979 SB: L.A. Rams vs. Pittsburgh, 1979 AFC-D: Buffalo vs. Cincinnati, 1981 NFC: Minnesota vs. Washington, 1987 NFC-D: San Francisco vs. Washington, 1990 NFC: Dal. Cowboys vs. Green Bay, 1995 AFC-D: New England vs. Pittsburgh, 1996 SB: Green Bay vs. New England, 1996 AFC-FR: Miami vs. Seattle, 1999 AFC-FR: Miami vs. Indianapolis, 2000 (ot) AFC-D: Bal. Ravens vs. Tennessee, 2000 SB: Pittsburgh vs. Seattle. 2005 SB: Indianapolis vs. New Orleans, 2009 NFC-FR: N.Y. Giants vs. Atlanta, 2011 NFC-FR: Philadelphia vs. New Orleans, 2013 AFC: Denver vs. New England, 2013 SB: Seattle vs. New England, 2014 NFC-D: Dal. Cowboys vs. Green Bay, 2016 AFC-D: New England vs. Tennessee, 2017 AFC-FR: Hou. Texans vs. Indianapolis, 2018 NFC-FR: Dal. Cowboys vs. Seattle, 2018 NFC-FR: Chi. Bears vs. Philadelphia, 2018 NFC-D: Green Bay vs. Seattle, 2019 AFC-FR: Tennessee vs. Bal. Ravens. 2020 AFC-FR: Buffalo vs. New England, 2021 AFC-D: Tennessee vs. Cincinnati, 2021 NFC: L.A. Rams vs. San Francisco. 2021 SB: Cincinnati vs. L.A. Rams, 2021 AFC-D: Buffalo vs. Cincinnati, 2022 1 In many games

#### **RECOVERIES**

#### Most Total Fumbles Recovered, Gam

- 8 SB: Dal. Cowboys vs. Denver, 1977 (4 own, 4 opp)
- 7 NFC: Chi. Bears vs. N.Y. Giants, 1934 (5 own, 2 opp) NFC-D: San Francisco vs. Detroit, 1957 (4 own, 3 opp) NFC-D: San Francisco vs. Dal. Cowboys, 1972 (4 own, 3 opp) AFC: Pittsburgh vs. Hou. Oilers, 1978 (3 own, 4 opp)
- 6 AFC: Hou. Oilers vs. S.D. Chargers, 1961 (4 own, 2 opp) AFC-D: Cle. Browns vs. Bal. Colts, 1971 (4 own, 2 opp) AFC-D: Cle. Browns vs. Oak. Raiders, 1980 (5 own, 1 opp) NFC: Philadelphia vs. Dal. Cowboys, 1980 (3 own, 3 opp) SB: Dal. Cowboys vs. Buffalo, 1992 (1 own, 5 opp) NFC-D: Green Bay vs. San Francisco, 1996 (4 own, 2 opp) AFC: Denver vs. N.Y. Jets, 1998 (2 own, 4 opp) AFC: Tennessee vs. Jacksonville, 1999 (2 own, 4 opp)

#### Most Own Fumbles Recovered, Game

- 5 NFC: Chi. Bears vs. N.Y. Giants, 1934 AFC-D: Cle. Browns vs. Oak. Raiders, 1980 AFC-D: Bal. Ravens vs. Buffalo, 2020
- 4 By many teams

#### **TOUCHDOWNS**

Most Touchdowns, Game

2 SB: Dal. Cowboys vs. Buffalo, 1992

# **TURNOVERS**

Numbers of times losing the ball on interceptions and fumbles. Most Turnovers, Game

- 9 NFC: Washington vs. Chi. Bears, 1940 NFC: Detroit vs. Cle. Browns, 1954 AFC: Hou. Oilers vs. Pittsburgh, 1978 SB: Buffalo vs. Dal. Cowboys, 1992
- 8 NFC: N.Y. Giants vs. Chi. Bears, 1946 NFC: L.A. Rams vs. Cle. Browns, 1955 NFC: Cle. Browns vs. Detroit, 1957 SB: Denver vs. Dal. Cowbovs. 1977 NFC-D: Minnesota vs. Philadelphia, 1980 NFC-D: Green Bay vs. St.L. Rams, 2001
- 7 In many games

### Fewest Turnovers, Game

0 By many teams

#### Most Turnovers, Both Teams, Game

- 14 AFC: Hou. Oilers (9) vs. Pittsburgh (5), 1978
- 13 NFC: Detroit (9) vs. Cle. Browns (4), 1954
- AFC: Hou. Oilers (7) vs. S.D. Chargers (6), 1961

#### 12 AFC: Pittsburgh (7) vs. Oak. Raiders (5), 1975 Fewest Turnovers, Both Teams, Game

- 0 SB: Buffalo vs. N.Y. Giants. 1990
  - AFC-FR: Kansas City vs. Pittsburgh, 1993 (ot) NFC-FR: Detroit vs. Green Bay, 1994
  - AFC-FR: Denver vs. Jacksonville, 1996
- SB: St.L. Rams vs. Tennessee, 1999
- NFC-FR: N.Y. Giants vs. Atlanta, 2011
- AFC: Denver vs. New England, 2013
- NFC-FR: Seattle vs. Detroit, 2016
- AFC-D: New England vs. Tennessee, 2017
- NFC-D: L.A. Rams vs. Dal. Cowboys, 2018
- NFC-FR: Philadelphia vs. Seattle, 2019
- NFC-D: Green Bay vs. Seattle, 2019
- AFC: Kansas City vs. Tennessee, 2019
- AFC-FR: Buffalo vs. Indianapolis, 2020
- NFC-D: Green Bay vs. L.A. Rams, 2020
- AFC-D: Kansas City vs. Buffalo, 2021 (ot)
- NFC-FR: Minnesota vs. N.Y. Giants, 2022
- 1 In many games. Most recent:
  - SB: Kansas City (0) vs. Philadelphia (1), 2022





# **OFFICIALS**

Walt Anderson, Senior Vice President of Officiating Training & Development Perry Fewell, Senior Vice President of Officiating Administration & Communication

# NFL OFFICIALS, 2023 ALPHABETICAL ROSTER

	•			
No.	Name Position	No.	Name	Position
122	Allen, BradReferee	10	Mapp, Julian	Line Judge
20	Anderson, Barry	19	Martin, Clay	Referee
59	Baynes, Rusty Line Judge	39	Martinez, Rich	Back Judge
56	Baynes, AllenSide Judge	8	McKenzie, Dana	
27	Bell, Grantis Back Judge	48	Mello, Jim	
17	Bergman, BrettLine Judge	118	Meslow, Dave	
84	Bilbo, JayDown Judge	78	Meyer, Greg	
3	Blake, TraReferee	115	Michalek, Tony	
34	Blakeman, Clete	111	Miles, Terrence	
57	Blubaugh, Joe Field Judge	120	Monroe, Jonah	
23	Boger, Tra Field Judge	49	Moore, Alex	
40		89		
	Bolinger, Brian Line Judge	92	Morton, Mike	
74	Bowers, Derick		Neale, Bryan	
98	Bradley, Greg Line Judge	1	Novak, Scott	
43	Brown, Terry Field Judge	24	Oliver, David	
11	Bryan, Fred	105	Paganelli, Dino	
86	Buchanan, Jimmy Side Judge	124	Paganelli, Carl	
127	Campbell, Scott	15	Patterson, Rick	
63	Carr, Mike	79	Payne, Kent	
73	Carter, JamesUmpire	131	Pellis, Mark	
21	Causey, Max Down Judge	114	Pender, Dominique	
100	Chaka, MaiaLine Judge	9	Perlman, Mark	
41	Cheek, Boris Side Judge	28	Petty, Sean	Field Judge
51	Cheffers, Carl	6	Phillips, Jerod	Down Judge
130	Clark, Land	47	Podraza, Tim	Line Judge
16	Codey, Kevin Line Judge	109	Prioleau, Dyrol	
95	Coleman, James Side Judge	30	Prukop, Todd	Back Judge
22	Cruse, Brandon	5	Quirk, Jim	Side Judae
134	DeLorenzo, Robin Line Judge	80	Ramsey, Alonzo	Field Judge
25	Dickson, Ryan Field Judge	18	Reynard, Clay	
87	Eaton, Thomas Line Judge	31	Robinson, Mearl	Field Judge
76	Eck, Alan	126	Rogers, Brad	Referee
96	Edwards, MattBack Judge	82	Russell, Jimmy	
81	Ellison, Roy	112	Sakowski, Brian	
90	Flemming, Anthony Field Judge	50	Santi, Aaron	
32	Flowers, WalterLine Judge	45	Seeman, Jeff	
88	Freeman, BradBack Judge	104	Shaw, Dale	
85	Gallagher, Daniel Line Judge	60	Shears, Jeff	
128	George, Ramon	113	Short, Danny	I leiu Juuge
103	Hall, EugeneSide Judge	110	Slaughter, Tab	Down Judge
133		110		
107	Hankins, Martin	12	Smith, Shawn	
	Hawkshaw, Dave Side Judge		Steed, Greg	
93 42	Helverson, Scott	68 132	Stephan, Tom	
	Heydt, Duane		Steratore, Frank	
97	Hill, TomField Judge	75	Stewart, Mark	
29	Hill, Adrian	102	Stritesky, Bruce	
125	Hill, ChadSide Judge	37	Sutter, Tripp	
83	Hochuli, Shawn	53	Thomas, Sarah	
106	Holt, Patrick	62	Torbert, Ron	
35	Hussey, John	13	Turner, Patrick	
36	Jeffries, AnthonySide Judge	99	vanPham, Lo	
117	Jenkins, John Field Judge	52	Vinovich, Bill	
101	Johnson, CarlLine Judge	26	Walker, Jabir	
33	Jones, NateField Judge	2	Walton, Tyree	
67	Josselyn, TonyBack Judge	7	Washington, Keith	
129	Keller, Dale	58	Willard, Don	Side Judge
55	Kemp, Alex	119	Wilson, Greg	
77	Killens, Terry	54	Woods, Steve	Umpire
121	King, Paul	4	Wrolstad, Craig	
44	LeBlanc, Frank Down Judge	38	Yette, Greg	Back Judge
72	Ledet, Jason Field Judge		-	3
		1		





# OFFICIALS

	NEL O		ALC COCC DOCTED BY DOC		
DE-	NFL OFFICIALS, 2023 ROSTER BY POSITION				
	FEREES		E JUDGES		CK JUDGES
INO. 1	Name NFL Season Scott Novak	INO.	Name NFL Season	NO. 2	Name NFL Season Tyree Walton
3	Tra Blake	10	Mark Perlman24	12	
4		16	Julian Mapp	27	Greg Steed
14	Craig Wrolstad	17		30	Grantis Bell
19	Shawn Smith	32	Brett Bergman	38	Greg Yette14
29	Adrian Hill	37	Tripp Sutter5	39	Rich Martinez10
34	Clete Blakeman	40		67	Tony Josselyn 6
35		45	Brian Bolinger	78	
51	John Hussey	45	Tim Podraza16	82	Greg Meyer
52		59	Rusty Baynes14	88	Brad Freeman
55		75	Mark Stewart 6	93	Scott Helverson
62	Alex Kemp	85	Daniel Gallagher 4	96	Matt Edwards6
76	Alan Eck8	87	Thomas Eaton	105	Dino Paganelli
83	Shawn Hochuli	98	Greg Bradley	111	Terrence Miles
122		100	Maia Chaka	119	Greg Wilson16
126		100	Carl Johnson	120	Jonah Monroe
130	Brad Rogers	134	Robin DeLorenzo2	133	Martin Hankins1
130	Land Clark	134	RODIII DeLOIEIIZO	133	IVIDITUIT FIDENCE IN THE INTERIOR INTERIOR INTERIO
	PIRES           Name         NFL Season           Fred Bryan         .15           Barry Anderson         .17           Brandon Cruse         .2           Duane Heydt         .2           Alex Moore         .2           Steve Woods         .7           James Carter         .1           Terry Killens         .5           Roy Ellison         .21           Mike Morton         .2           Bryan Neale         .10           Bruce Stritesky         .18           Tab Slaughter         .4           Tony Michalek         .22           Paul King         .15	FIEI No. 15 23 25 26 28 31 33 43 50 57 60 72 80 90	LD JUDGES           Name         NFL Season           Rick Patterson         .28           Tra Boger         .2           Ryan Dickson         .7           Jabir Walker         .9           Sean Petty         .1           Mearl Robinson         .7           Nate Jones         .5           Terry Brown         .18           Aaron Santi         .9           Joe Blubaugh         .4           Jeff Shears         .2           Jason Ledet         .1           Alonzo Ramsey         .2           Anthony Flemming         .4           Tom Hill         .25	_	E JUDGES           Name         NFL Season           Jim Quirk         14           Keith Washington         16           Clay Reynard         4           Anthony Jeffries         6           Boris Cheek         28           Allen Baynes         16           Don Willard         6           Jimmy Buchanan         15           James Coleman         19           Lo vanPham         2           Eugene Hall         10           Dale Shaw         11           Dave Hawkshaw         5           Dominique Pender         4           Dave Meslow         13
124	Carl Paganelli	109	Dyrol Prioleau	125	Chad Hill 6
127	Scott Campbell	117	John Jenkins	132	Frank Steratore
128	Ramon George8				
131	Mark Pellis				
			REPLAY O	OFFIC	IALS
DO	WN JUDGES		Name		NFL Season
	Name NFL Season		Chad Adams		

201	THE SOUCES	
No.	Name	NFL Seasor
6	Jerod Phillips	8
8	Dana McKenzie	16
13	Patrick Turner	10
21	Max Causey	2
24	David Oliver	7
44	Frank LeBlanc	4
48	Jim Mello	20
53	Sarah Thomas	9
63	Mike Carr	7
68	Tom Stephan	25
74	Derick Bowers	
79	Kent Payne	20
84	Jay Bilbo	
106	Patrick Holt	
112	Brian Sakowski	1
113	Danny Short	7
129	Dale Keller	

Name NFL Season
Chad Adams3
Roddy Ames
Kevin Brown
Mark Butterworth
Tyler Cerimeli
Mike Chase
Denise Crudup
Bob Hubbell
Andrew Lambert
Durwood Manley
Brian Matoren
Jamie Nicholson
Kirt Shay
Kevin Stine
Matthew Sumstine5
Mike Wimmer
Artenzia Young-Seigler2







# NFL OFFICIALS, 2023 NUMERICAL ROSTER

No.	Name	Position
1	Novak, Scott	Referee
2	Walton, Tyree	Back Judge
3	Blake, Tra	
4	Wrolstad, Craig	
5	Quirk, Jim	Side Judge
6	Phillips, Jerod	
7	Washington, Keith	
8	McKenzie, Dana	
9	Perlman, Mark	Line Judge
10	Mapp, Julian	Line Judge
11	Bryan, Fred	Umpire
12	Steed, Greg	Back Judge
13	Turner, Patrick	Down Judge
14	Smith, Shawn	
15	Patterson, Rick	Field Judge
16	Codey, Kevin	Line Judge
17	Bergman, Brett	
18	Reynard, Clay	
19	Martin, Clay	
20	Anderson, Barry	
21	Causey, Max	
22	Cruse, Brandon	
23	Boger, Tra	Field Judge
24	Oliver, David	
25	Dickson, Ryan	
26	Walker, Jabir	
27	Bell, Grantis	
28	Petty, Sean	
29	Hill, Adrian	
30	Prukop, Todd	
31	Robinson, Mearl	
32	Flowers, Walter	
33	Jones, Nate	
34	Blakeman, Clete	
35	Hussey, John	
36	Jeffries, Anthony	
37	Sutter, Tripp	
38	Yette, Greg	
39	Martinez, Rich	
40	Bolinger, Brian	
41	Cheek, Boris	
41	Heydt, Duane	
42	Brown, Terry	
43 44	LeBlanc, Frank	
44	Seeman, Jeff	
47	Podraza, Tim	
47	Mello, Jim	
40 49		
50	Moore, Alex	
51 52	Cheffers, Carl	
52 53	Vinovich, Bill	
	Thomas, Sarah	
54	Woods, Steve	
55	Kemp, Alex	
56	Baynes, Allen	
57	Blubaugh, Joe	
58	Willard, Don	
59	Baynes, Rusty	
60	Shears, Jeff	
62	Torbert, Ron	
63	Carr, Mike	Down Judge

No.	Name		sitior
67	Josselyn, Tony	.Back	Judge
68	Stephan, Iom	.Down	Judge
72	Ledet, Jason	Field	Judge
73	Carter, James	ال	Jmpire
74	Bowers, Derick		
75	Stewart, Mark	Line	Judge
76	Eck, Alan		
77	Killens, Terry	ال	Jmpire
78	Meyer, Greg	.Back	Judge
79	Payne, Kent		
80	Ramsey, Alonzo		
81	Ellison, Roy		
82	Russell, Jimmy	.Back	Judge
83	Hochuli, Shawn	R	eteree
84	Bilbo, Jay		
85	Gallagher, Daniel	Line	Juage
86	Buchanan, Jimmy		
87 88	Eaton, Thomas	Line	Juage
89			
90	Morton, Mike		
92	Neale, Bryan		
93	Helverson, Scott		
95	Coleman, James	Abi2	Judge
96	Edwards, Matt	Rack	ludae
97	Hill, Tom		
98	Bradley, Greg		
99	vanPham, Lo		
100	Chaka, Maia		
101	Johnson, Carl	Line	Judge
102	Stritesky, Bruce	l	Jmpire
103	Hall, Eugene	Side	Judge
104	Shaw, Dale	Side	Judge
105	Paganelli, Dino		
106	Holt, Patrick	.Down	Judge
107	Hawkshaw, Dave	Side	Judge
109	Prioleau, Dyrol		
110	Slaughter, Tab		
111	Miles, Terrence		
112 113	Sakowski, Brian		
113 114	Short, Danny	.DUWII	Judge
115	Michalek, Tony		
117	Jenkins, John		
118	Meslow, Dave		
119	Wilson, Greg	Back	Judae
120	Monroe, Jonah		
121	King, Paul	l	Jmpire
122	Allen, Brad	R	eferee
124	Paganelli, Carl	l	<b>Jmpire</b>
125	Hill, Chad	Side	Judge
126	Rogers, Brad	R	eferee
127	Campbell, Scott		
128	George, Ramon		
129	Keller, Dale		
130	Clark, Land	R	eteree
131	Pellis, Mark	l	Jmpire
132	Steratore, Frank	Side	Judge
133 134	Hankins, Martin		
134	DeLorenzo, Robin	LINE	Juage



# 2023 Record & Fact Book Supplemental Section

Super Bowl MVPs	
Super Bowl Results	s-2
Super Bowl Summaries	s-3
Pro Bowl Results	s-23
Pro Bowl Summaries	s-26
Pro Bowl Records	s-42
Interconference Games	s-46
Overtime Games	s-50
Postseason Overtime Games	s-80
Overtime Team Won-Loss Records	s-82
Overtime Individual Records	s-84
Top Rushing Performances, 2022	s-85
Top Passing Performances, 2022	s-86
Top Receiving Performances, 2022	s-88
Top Sack Performances, 2022	s-90
Individual kickoff-return statistics, 2022	s-91
Individual punt-return statistics, 2022	s-93
Individual fumble statistics, 2022	s-95
Individual punting statistics, 2022	s-101
NFL/Hall of Fame Game	s-103
Chicago All-Star Game and Playoff Bowl	s-104
NFL leaders over last two, three and four seasons	s-105
Monday Night Games	s-108
Sunday Night Games	s-116
Thursday-Saturday Night Games	s-118
75th Anniversary All-Time NFL Team	s-122
All-Time NFL Teams by Decade	s-124
All-Time AFL Team	s-125
Official Signals	s-128
Digest of Rules	s-134



SUPER BOWL COMPOSITE STANDINGS						
	W	L	Pct.	Pts.	OP	
Baltimore Ravens	2	0	1.000	68	38	
Tampa Bay Buccaneers	2	0	1.000	79	30	
New Orleans Saints	1	0	1.000	31	17	
New York Jets	1	0	1.000	16	7	
Green Bay Packers	4	1	.800	158	101	
New York Giants	4	1	.800	104	104	
Pittsburgh Steelers	6	2	.750	193	164	
San Francisco 49ers	5	2	.714	239		
Dallas Cowboys	5	3	.625	221		
Kansas City Chiefs	3	2	.600	111	128	
Las Vegas/Oakland/Los Angeles Raiders	3	2	.600			
Washington Commanders	3	2	.600			
New England Patriots	6	5	.545	246		
Indianapolis/Baltimore Colts	2	2	.500	69	77	
Chicago Bears	1	1	.500	63	39	
Los Angeles/St. Louis Rams	2	3	.400	85	100	
Miami Dolphins	2	3	.400			
Denver Broncos	3	5	.375	147		
Seattle Seahawks	1	2	.333	77	57	
Philadelphia Eagles	1	3	.250	107	122	
Arizona Cardinals	0	1	.000	23	27	
Los Angeles/San Diego Chargers	0	1	.000	26	49	
Tennessee Titans	0	1	.000	16	23	
Atlanta Falcons	0	2	.000	47	68	
Carolina Panthers	0	2	.000	39	56	
Cincinnati Bengals	0	3	.000	57	69	
Buffalo Bills	0	4	.000	73	139	
Minnesota Vikings	0	4	.000	34	95	

# **SUPER BOWL HOST SITES\***

Miami/South Florida	11	(Orange Bowl 5, Hard Rock Stadium 6)
New Orleans	10	(Superdome 7, Tulane Stadium 3)
Los Angeles	8	(LA Coliseum 2, Rose Bowl 5, SoFi Stadium 1)
Tampa Bay	5	(Tampa Stadium 2, Raymond James Stadium 3)
Arizona	4	(Sun Devil St. 1, U. of Phoenix/State Farm St. 3)
Atlanta	3	(Georgia Dome 2, Mercedes-Benz Stadium 1)
Houston	3	(Rice Stadium 1, NRG Stadium 2)
San Diego	3	(Jack Murphy/Qualcomm Stadium)
Detroit	2	(Silverdome 1, Ford Field 1)
Minneapolis	2	(Metrodome 1, U.S. Bank Stadium 1)
San Francisco-Bay Area	2	(Stanford Stadium 1, Levi's Stadium 1)
Indianapolis	1	(Lucas Oil Stadium)
Jacksonville	1	(Alltell Stadium)
Las Vegas*	1	(Allegiant Stadium)
New York-New Jersey	1	(MetLife Stadium)
North Texas	1	(AT&T Stadium)

\*Includes 2023 season

# **FUTURE SUPER BOWL SITES**

Super Bowl LVIII (awarded Dec. 15,		Allegiant Stadium Las Vegas
	Feb. 9, 2025* 2018: modifed Oct. 20, 2020	Caesars Superdome New Orleans

Super Bowl LX Feb. 8, 2026\* Levi's Stadium (awarded May 22, 2023) San Francisco Bay Area

\*Tentative date

# PETE ROZELLE TROPHY/SUPER BOWL MVPs\*

PETE ROZELLE	TROPHY/SUPER BOWL MVPs
Super Bowl I	<ul> <li>— QB Bart Starr, Green Bay</li> </ul>
Super Bowl II	<ul> <li>— QB Bart Starr, Green Bay</li> </ul>
Super Bowl III	<ul> <li>— QB Joe Namath, N.Y. Jets</li> </ul>
Super Bowl IV	<ul> <li>QB Len Dawson, Kansas City</li> </ul>
Super Bowl V	<ul> <li>I B Chuck Howley, Dallas</li> </ul>
Super Bowl VI	<ul> <li>— QB Roger Staubach, Dallas</li> </ul>
Super Bowl VII	<ul> <li>S Jake Scott, Miami</li> </ul>
Super Bowl VIII	<ul> <li>RB Larry Csonka, Miami</li> </ul>
Super Bowl IX	<ul> <li>RB Franco Harris, Pittsburgh</li> </ul>
Super Bowl X	<ul> <li>WR Lynn Swann, Pittsburgh</li> </ul>
Super Bowl XI	<ul> <li>WR Fred Biletnikoff, Oakland</li> </ul>
Super Bowl XII	<ul> <li>DT Randy White and</li> </ul>
	DE Harvey Martin, Dallas
Super Bowl XIII	<ul> <li>— QB Terry Bradshaw, Pittsburgh</li> </ul>
Super Bowl XIV	OB Terry Bradshaw, Pittsburgh
Super Bowl XV	QB Jim Plunkett, Oakland
Super Bowl XVI	QB Joe Montana, San Francisco
Super Bowl XVII	RB John Riggins, Washington
Super Bowl XVIII	RB Marcus Allen, L.A. Raiders
Super Bowl XIX	
Super Bowl XX	<ul><li>— QB Joe Montana, San Francisco</li><li>— DE Richard Dent, Chi. Bears</li></ul>
Super Bowl XXI	QB Phi Simms, N.Y. Giants
Super Bowl XXII	QB Doug Williams, Washington     WB Jarry Piers, Can Francisco
Super Bowl XXIII	WR Jerry Rice, San Francisco
	OP Ion Montana San Francisco
Super Bowl XXIV	Wit Serly Rice, San Francisco     QB Joe Montana, San Francisco     RB Ottis Anderson, N.Y. Giants     OR Mark During, Washington
Super Bowl XXV	— QB Mark Rypien, Washington
Super Bowl XXVI	
Super Bowl XXVIII	— QB Troy Aikman, Dallas
Super Bowl XXVIII	RB Emmitt Smith, Dallas     Stave Young, San Francisco
Super Bowl XXIX	— QB Steve Young, San Francisco     — Dellas
Super Bowl XXX	— CB Larry Brown, Dallas
Super Bowl XXXI	KR-PR Desmond Howard, Green Ba
Super Bowl XXXII	RB Terrell Davis, Denver
Super Bowl XXXIII	QB John Elway, Denver
Super Bowl XXXIV	QB Kurt Warner, St.L. Rams
Super Bowl XXXV	LB Ray Lewis, Bal. Ravens
Super Bowl XXXVI	OB Tom Brady, New England
Super Bowl XXXVII	<ul> <li>S Dexter Jackson, Tampa Bay</li> </ul>
Super Bowl XXXVIII	— QB Tom Brady, New England
Super Bowl XXXIX	WR Deion Branch, New England
Super Bowl XL	WR Hines Ward, Pittsburgh
Super Bowl XLI	<ul> <li>— QB Peyton Manning, Indianapolis</li> </ul>
Super Bowl XLII	<ul> <li>— QB Eli Manning, N.Y. Giants</li> </ul>
Super Bowl XLIII	<ul> <li>WR Santonio Holmes, Pittsburgh</li> </ul>
Super Bowl XLIV	QB Drew Brees, New Orleans
Super Bowl XLV	<ul> <li>— QB Aaron Rodgers, Green Bay</li> </ul>
Super Bowl XLVI	OB Fli Manning N Y Glants
Super Bowl XLVII	— QB Joe Flacco, Bal. Ravens      — LB Malcolm Smith, Seattle
Super Bowl XLVIII	<ul> <li>LB Malcolm Smith, Seattle</li> </ul>
Super Bowl XLIX	<ul> <li>— QB Tom Brady, New England</li> </ul>
Super Bowl 50	<ul> <li>LB Von Miller, Denver</li> </ul>
Super Bowl LI	<ul> <li>— QB Tom Brady, New England</li> </ul>
Super Bowl LII	<ul><li>— QB Nick Foles, Philadelphia</li><li>— WR Julian Edelman, New England</li></ul>
Super Bowl LIII	
Super Bowl LIV	<ul> <li>— QB Patrick Mahomes, Kansas City</li> </ul>
Super Bowl LV	<ul> <li>— QB Tom Brady, Tampa Bay</li> </ul>
Super Bowl LVI	<ul> <li>WR Cooper Kupp, L.A. Rams</li> </ul>
Super Bowl LVII	<ul> <li>— QB Patrick Mahomes, Kansas City</li> </ul>
* Award named Pete R	Pozelle Trophy since Super Bowl XXV.

#### SUPER BOWL MVP BY POSITION

A defensive end and defensive tackle shared the Super Bowl XII MVP award.

Quarterback	32	Safety	2
Wide Receiver	8	Cornerback	1
Running Back	7	Defensive Tackle	1
Linebacker	4	Kick Returner-Punt Returner	1
Defensive End	2		







# SUPER BOWL RESULTS

<b>RESUL</b>	.TS
--------------	-----

RESULTS						
NFC leads, 29		W: (Ch)	L (Ch )	C	C:L-	
Super Bowl	Date	Winner (Share)	Loser (Share)	Score		ttendance
LVII	2-12-23	Kansas City (\$157,000)	Philadelphia (\$82,000)	38-35	Arizona	67,827
LVI	2-13-22	L.A. Rams (\$150,000)	Cincinnati (\$75,000)	23-20	Los Angeles	70,048
LV	2-7-21	Tampa Bay (\$130,000)	Kansas City (\$65,000)	31-9	Tampa Bay	24,835
LIV	2-2-20	Kansas City (\$124,000)	San Francisco (\$62,000)	31-20	Miami	62,417
LIII	2-3-19	New England (\$118,000)	L.A. Rams (\$59,000)	13-3	Atlanta	70,081
LII	2-4-18	Philadelphia (\$112,000)	New England (\$56,000)	41-33	Minneapolis	67,612
LI	2-5-17	New England (\$107,000)	Atlanta (\$53,000)	34-28**	Houston	70,807
50	2-7-16	Denver (\$102,000)	Carolina (\$51,000)	24-10	Santa Clara	71,088
XLIX	2-1-15	New England (\$97,000)	Seattle (\$49,000)	28-24	Arizona	70,288
XLVIII	2-2-14	Seattle (\$92,000)	Denver (\$46,000)	43-8	New York-New Jerse	y 82,529
XLVII	2-3-13	Bal. Ravens (\$88,000)	San Francisco (\$44,000)	34-31	New Orleans	71,024
XLVI	2-5-12	N.Y. Giants (\$88,000)	New England (\$44,000)	21-17	Indianapolis	68,658
XLV	2-6-11	Green Bay (\$83,000)	Pittsburgh (\$42,000)	31-25	North Texas	91,060
XLIV	2-7-10	New Orleans (\$83,000)	Indianapolis (\$42,000)	31-17	South Florida	74,059
XLIII	2-1-09	Pittsburgh (\$78,000)	Arizona (\$40,000)	27-23	Tampa Bay	70,774
XLII	2-3-08	N.Y. Giants (\$78,000)	New England (\$40,000)	17-14	Arizona	71,101
XLI	2-4-07	Indianapolis (\$73,000)	Chi. Bears (\$38,000)	29-17	South Florida	74,512
XL	2-5-06	Pittsburgh (\$73,000)	Seattle (\$38,000)	21-10	Detroit	68,206
XXXIX	2-6-05	New England (\$68,000)	Philadelphia (\$36,500)	24-21	Jacksonville	78,125
XXXVIII	2-1-04	New England (\$68,000)	Carolina (\$36,500)	32-29	Houston	71,525
* XXXVII	1-26-03	Tampa Bay (\$63,000)	Oak. Raiders (\$35,000)	48-21	San Diego	67,603
* XXXVI	2-3-02	New England (\$63,000)	St.L. Rams (\$34,500)	20-17	New Orleans	72,922
XXXV	1-28-01	Bal. Ravens (\$58,000)	N.Y. Giants (\$34,500)	34-7	Tampa Bay	71,921
* XXXIV	1-30-00	St.L. Rams (\$58,000)	Tennessee (\$33,000)	23-16	Atlanta	72,625
XXXIII	1-31-99	Denver (\$53,000)	Atlanta (\$32,500)	34-19	South Florida	74,803
XXXII	1-25-98	Denver (\$48,000)	Green Bay (\$29,000)	31-24	San Diego	68,912
XXXI	1-26-97	Green Bay (\$48,000)	New England (\$29,000)	35-21	New Orleans	72,301
XXX	1-28-96	Dal. Cowboys (\$42,000)	Pittsburgh (\$27,000)	27-17	Arizona	76,347
XXIX	1-29-95	San Francisco (\$42,000)	S.D. Chargers (\$26,000)	49-26	South Florida	74,107
* XXVIII	1-30-94	Dal. Cowboys (\$38,000)	Buffalo (\$23,500)	30-13	Atlanta	72,817
XXVII	1-31-93	Dal. Cowboys (\$36,000)	Buffalo (\$18,000)	52-17	Pasadena	98,374
XXVI	1-26-92	Washington (\$36,000)	Buffalo (\$18,000)	37-24	Minneapolis	63,130
* XXV	1-27-91	N.Y. Giants (\$36,000)	Buffalo (\$18,000)	20-19	Tampa Bay	73,813
XXIV	1-28-90	San Francisco (\$36,000)	Denver (\$18,000)	55-10	New Orleans	72,919
XXIII	1-22-89	San Francisco (\$36,000)	Cincinnati (\$18,000)	20-16	South Florida	75,129
XXII	1-31-88	Washington (\$36,000)	Denver (\$18,000)	42-10	San Diego	73,302
XXI	1-25-87	N.Y. Giants (\$36,000)	Denver (\$18,000)	39-20	Pasadena	101,063
XX	1-26-86	Chi. Bears (\$36,000)	New England (\$18,000)	46-10	New Orleans	73,818
XIX	1-20-85	San Francisco (\$36,000)	Miami (\$18,000)	38-16	Stanford	84,059
XVIII	1-22-84	L.A. Raiders (\$36,000)	Washington (\$18,000)	38-9	Tampa Bay	72,920
* XVII	1-30-83	Washington (\$36,000)	Miami (\$18,000)	27-17	Pasadena	103,667
XVI	1-24-82	San Francisco (\$18,000)	Cincinnati (\$9,000)	26-21	Pontiac	81,270
XV	1-25-81	Oak. Raiders (\$18,000)	Philadelphia (\$9,000)	27-10	New Orleans	76,135
XIV	1-20-80	Pittsburgh (\$18,000)	L.A. Rams (\$9,000)	31-19	Pasadena	103,985
XIII	1-21-79	Pittsburgh (\$18,000)	Dal. Cowboys (\$9,000)	35-31	South Florida	79,484
XII	1-15-78	Dal. Cowboys (\$18,000)	Denver (\$9,000)	27-10	New Orleans	75,583
XI	1-9-77	Oak. Raiders (\$15,000)	Minnesota (\$7,500)	32-14	Pasadena	103,438
Χ	1-18-76	Pittsburgh (\$15,000)	Dal. Cowboys (\$7,500)	21-17	South Florida	80,187
IX	1-12-75	Pittsburgh (\$15,000)	Minnesota (\$7,500)	16-6	New Orleans	80,997
VIII	1-13-74	Miami (\$15,000)	Minnesota (\$7,500)	24-7	Houston	71,882
VII	1-14-73	Miami (\$15,000)	Washington (\$7,500)	14-7	Los Angeles	90,182
VI	1-16-72	Dal. Cowboys (\$15,000)	Miami (\$7,500)	24-3	New Orleans	81,023
V	1-17-71	Bal. Colts (\$15,000)	Dal. Cowboys (\$7,500)	16-13	South Florida	79,204
* IV	1-11-70	Kansas City (\$15,000)	Minnesota (\$7,500)	23-7	New Orleans	80,562
III	1-12-69	N.Y. Jets (\$15,000)	Bal. Colts (\$7,500)	16-7	South Florida	75,389
II	1-14-68	Green Bay (\$15,000)	Oak. Raiders (\$7,500)	33-14	South Florida	75,546
i i	1-15-67	Green Bay (\$15,000)	Kansas City (\$7,500)	35-10	Los Angeles	61,946
		- 3 ( )			3	

<sup>\*</sup> One week between conference championship games and Super Bowl; all others had two weeks between conference championship games and Super Bowl.
\*\* Overtime

For historical Super Bowl game recaps, box scores, and video highlights, please visit www.NFL.com/SuperBowl.



# -

# SUPER BOWL LVII SUMMARY

#### SUPER BOWL LVII

State Farm Stadium; Glendale, Ari. Feb. 12, 2023; Attendance; 67,827

KANSAS CITY 38, PHILADELPHIA 35-Patrick Mahomes threw a pair of fourthquarter touchdown passes and, despite an injured ankle, ran 26 yards on a key play in the decisive drive, helping set up Harrison Butker's game-winning field goal with 8 seconds left. The Chiefs captured their second Super Bowl in four years and Mahomes followed his regular-season MVP honors with his second Super Bowl MVP award. And head coach Andy Reid defeated his former team to earn a second ring with the Chiefs. Butker's kick came after a defensive holding on third-and-8 gave Kansas City a first down, after which Jerick McKinnon wisely slid just short of the goal line, forcing the Eagles to burn their final timeout. Earlier in that fourth guarter, after Mahomes found a wide-open Kadarius Toney on a 5-yard TD to give the Chiefs their first lead, 28-27, Kansas City's defense got a critical stop. Toney returned the ensuing punt 65 yards a Super Bowl record - to the Philadelphia 5yard line and Skyy Moore's 4-yard touchdown reception improved the Kansas City lead to 35-27. But Jalen Hurts continued his spectacular evening, connecting with DeVonta Smith on a 45-yard pass to the Chiefs' 2, setting up the quarterback's third touchdown run of the game. One snap later, Hurts ran for the game-tying two-point conversion to knot the game at 35 with just over five minutes left. Hurts, whose three rushing touchdowns matched a Super Bowl record, threw for 304 yards and another TD. Philadelphia's 35 points were the most ever scored in a Super Bowl by a losing team. The first pair of brothers to compete against each other in a Super Bowl, Travis and Jason Kelce met in an emotional embrace on the field after the game.

#### Kansas City (38) Philadelphia (35) Offense

Travis Kelce	TE/WR	A.J. Brown		
Noah Gray	TE	Dallas Goedert		
Orlando Brown	LT	Jordan Mailata		
Joe Thuney	LG	Landon Dickerson		
Creed Humphrey	С	Jason Kelce		
Trey Smith	RG	Isaac Seumalo		
Andrew Wylie	RT	Lane Johnson		
J.Smith-Schuster	WR	Quez Watkins		
M. Valdes-Scantlin	ng WR	DeVonta Smith		
Patrick Mahomes	QB	Jalen Hurts		
Isiah Pacheco	RB	Miles Sanders		
Defense				

	DCICII3C	
George Karlaftis	DE/DT	Linval Joseph
Derrick Nnadi	DT	Fletcher Cox
Chris Jones	DT	Javon Hargrave
Frank Clark	DE	Josh Sweat
Nick Bolton	LB/SAM	Haason Reddick
Willie Gay	LB/MIKE	T.J. Edwards
Jaylen Watson	CB	Avonte Maddox
L'Jarius Sneed	CB	James Bradberry
Trent McDuffie	CB	Darius Slay
Juan Thornhill	S	Marcus Epps
Justin Reid	S C.	J. Gardner-Johnson

#### SUBSTITUTIONS

KANSAS CITY—RB 1 J.McKinnon, P 5 T.Townsend, S 6 B.Cook, K 7 H.Butker, DE 8 C.Dunlap, S 13 N.Johnson, WR 19 K.Toney, DB 23 J.Williams, WR 24 S.Moore, DB 26 D.Bush, LS 41 J.Winchester, LB 43 J.Cochrane, FB 45 M.Burton, LB 47 D.Harris, DE 51 M.Danna, LB 54 L.Chenal, DT 66 B.Williams, OL 67 L.Niang, T 70 P.Wanogho, G 73 N.Allegretti, WR 84 Ju.Watson, WR 85 M.Kemp, WR 88 J.Fortson, DT 99 K.Saunders.

PHILADELPHIA—WR 3 Z.Pascal, K 4 J.Elliott, P 8 A.Siposs, RB 14 K.Gainwell, LB T N.Dean, WR 18 B.Covey, CB 27 Z.McPhearson, CB 28 J.Jobe, S 32 R.Blankenship, RB 35 B.Scott, S 42 K.Wallace, LB 43 K.White, LS 45 R.Lovato, LB 48 P.Johnson, C/G 51 C.Jurgens, LB 53 C.Elliss, DE 55 B.Graham, T/G 63 J.Driscoll, DT 74 N.Suh, T 77 A.Dillard, TE 81 G.Calcaterra, TE 89 J.Stoll, DT 90 J.Davis, DT 93 M.Williams, DE 98 R.Quinn.

#### **OFFICIALS**

Referee—Carl Cheffers. Umpire—Roy Ellison. Down Judge—Jerod Phillips. Line Judge—Jeff Bergman. Field Judge—John Jenkins. Side Judge—Eugene Hall. Back Judge—Dino Paganelli. Replay Official—Mark Butterworth.

#### **SCORING**

Kansas City (AFC) 7 7 7 17 — 38 Philadelphia (NFC) 7 17 3 8 — 35 Phi — J.Hurts 1 run (J.Elliott kick)

KC — T.Kelce 18 pass from
P.Mahomes (H.Butker kick)

Phi — A.Brown 45 pass from J.Hurts (J.Elliott kick)

KC — N.Bolton 36 fumble return (H.Butker kick)

Phi — J.Hurts 4 run (J.Elliott kick) Phi — J.Elliott 35 FG

KC — I.Pacheco 1 run (H.Butker kick) Phi — J.Elliott 33 FG

KC — K.Toney 5 pass from
P.Mahomes (H.Butker kick)
KC — S Moore 4 pass from

KC — S.Moore 4 pass from P.Mahomes (H.Butker kick) Phi — J.Hurts 2 run (J.Hurts run)

KC — H.Butker 27 FG

KC PHI TEAM STATISTICS Total first downs 21 25 By rushing 7 12 By passing 12 11 By penalty Third down efficiency 4-8-50.0% 11-18-61.1% Fourth down efficiency 0-0-0 0% 2-2-100 0% Total net yards 340 417 Total offensive plays 53 72 Avg. gain per offensive play 6.4 5.8 Net vards rushing 158 115 Total rushing plays 26 32 Avg. gain per rushing play 3.6 Tackles for loss 4-5 1-3 Net yards passing 182 302 Times thrown-yds. lost att. to pass 0-0 2-2 304 Gross yards passing 182 Pass att.-comp.-had int. 27-21-0 38-27-0 Avg gain per pass play 6.7 7.6 Kickoffs-in EZ-touchbacks 7-6-6 6-6-6 Punts number and avg. 2-49.0 2-47.5 Had blocked 0 0 FGs - PATs had blocked 0-0  $\Omega_{-}\Omega$ Net punting avg. 9.0 31.5 Total ret. yards (not incl. kickoffs) 77 35 No. and yards punt returns 2-77 2-35 No. and yards kickoff returns 0-0 1-11 No. and yards int. returns 0-0 0-0 Penalties number and yards 3-14 6-33 Fumbles number and lost 1-0 2-1 Touchdowns 5 4 Rushing Passing 3 Fumbles 0 Extra points made-attempts 5-5 4-4 Kicking made-attempts 5-5 3-3 Passing made-attempts 0-0 1-1 Field goals made-attempts 1-2 2-2 Red zone efficiency 4-5-80% 3-5-60% Goal to go efficiency 2-2-100% 3-3-100% Safeties 3 0 0 Final score 38 35 Time of possession 24:13 35:47

### INDIVIDUAL STATISTICS

RUSHING: KC-I.Pacheco 15-76-1, P.Mahomes 6-44-0, J.McKinnon 4-34-0, S.Moore 1-4-0. Phi-J.Hurts 15-70-3, K.Gainwell 7-21-0, M.Sanders 7-16-0, B Scott 3-8-0. PASSING: KC-P.Mahomes 27-21-182-3-0. Phi-J.Hurts 338-27-304-1-0. RECEIVING: KC-J.Smith-Schuster 7-53-0, T.Kelce 6-81-1, J.McKinnon 3-15-0, Ju. Watson 2-18-0, N. Gray 1-6-0, K. Toney 1-5-1, S.Moore 1-4-1. Phi—D.Smith 7-100-0, A.Brown 6-96-1, D.Goedert 6-60-0, K.Gainwell 4-20-0, Z.Pascal 2-11-0, B.Scott 1-9-0, Q.Watkins 1-8-0. KICKOFF RETURNS: KC-None. Phi-K.Gainwell 1-11-0. PUNT RETURNS: KC-K. Toney 2-77-0. Phi—B.Covey 2-35-0. PUNTING: KC-T.Townsend 2-98-49.0. Phi—A.Siposs 2-95-47.5. INTERCEPTIONS: KC-None. Phi-None.

SACKS: KC-L.Chenal 1-1, K.Saunders 1-

1. Phi-None.





#### **SUPER BOWL LVI**

SoFi Stadium, Los Angeles February 13, 2022; Attendance: 70,048

LOS ANGELES RAMS 23, CINCINNATI 20-Cooper Kupp secured a 1-yard touchdown pass from Matthew Stafford with 1:25 left and the Rams' defense matched a Super Bowl record with seven sacks to propel the franchise to its first Lombardi Trophy since 1999. The Rams, who won their first NFL title representing Los Angeles since 1951, also became the second straight team to win the Super Bowl in its home stadium, following Tampa Bay the year prior. Kupp cemented Super Bowl MVP honors on that winning drive, with four receptions for 39 yards, including the go-ahead touchdown catch. Kupp, who led the league during the regular season in receptions, receiving vards and touchdown catches, also kept the championship march alive from the Rams' 30, when he ran for 7 yards on fourth-and-1. Following Kupp's touchdown, the Rams' relentless pass rush iced the game, pressuring Joe Burrow on a fourth-and-1 incompletion. Kupp finished with eight receptions for 92 yards and two touchdowns, and Sean McVay, 36, became the youngest head coach to win a Super Bowl. While the second half ended in the Rams' column, it began squarely in favor of the Bengals. Just 12 seconds into the third quarter, Burrow found Tee Higgins down the left sideline for a 75-yard touchdown, erasing the Rams' 13-10 halftime lead. Then, on their ensuing possession, an Evan McPherson field goal extended the Bengals' lead to 20-13. But defense kept the Rams in the game, forcing four straight punts. Six of Los Angeles seven sacks came in the second half, including two each by Rams stalwarts Aaron Donald and Von Miller, Cincinnati managed just one conversion on eight third-down attempts after halftime.

L.A. Rams (NFC)  $7 \ 6 \ 3 \ 7 - 23$ Cincinnati (AFC) 3 7 10 0 — 20

O.Beckham 17 pass from LAR M.Stafford (M.Gay kick)

Cin FG E.McPherson 29

LAR C.Kupp 11 pass from M.Stafford (pass failed)

Cin T. Higgins 6 pass from J. Mixon (E.McPherson kick)

Cin T.Higgins 75 pass from J.Burrow (E.McPherson kick)

Cin FG E.McPherson 38 LAR - FG M.Gay 41

 C.Kupp 1 pass from M.Stafford LAR (M.Gay kick)

#### **SUPER BOWL LV**

Raymond James Stadium, Tampa, Florida February 7, 2021, Attendance: 24,835 TAMPA BAY 31, KANSAS CITY 9-Tom Brady completed his first season with the Buccaneers in a familiar place, threw two of his three touchdown passes to a familiar target, and Tampa Bay's defense kept the Chiefs out of the end zone to give the franchise its second Super Bowl championship.

Brady won his seventh Super Bowl, more than any NFL team, and earned his record fifth Super Bowl MVP, throwing two touchdowns to former Patriots teammate Rob Gronkowski, who came out of retirement prior to the season to join his friend in red, orange and pewter. Meanwhile, the Bucs' defense held Patrick Mahomes out of the end zone for the first time since he became Kansas City's starting quarterback. The Brady-Gronkowski combination produced two first-half scoring strikes, giving the pair an NFL-record 14 postseason touchdowns. and Brady also threw a touchdown pass to Antonio Brown, another important offseason addition, as the Bucs built a 21-6 halftime lead. The lead grew to 28-9 midway through the third guarter on Leonard Fournette's 27yard touchdown run around right tackle, with an assist by pulling guard Ali Marpet. One play earlier. Brady set up the score with a 25-yard pass to Gronkowski, who led the Bucs with six catches for 67 yards. That's when Tampa Bay's defense took over the game, led by star youngsters Devin White and Antoine Winfield, who each intercepted Mahomes in the second half, White, Tampa Bay's first-round selection in the 2019 NFL Draft, played a significant role in helping the Bucs — the NFC's fifth seed as a Wild Card team — win three road playoff games en route to the Super Bowl. Including his interception and game-leading 12 tackles in the win over the Chiefs, the linebacker had two postseason interceptions and two fumble recoveries. Winfield, Tampa Bay's rookie starting safety, followed Fournette's touchdown by picking off Mahomes on a deep pass intended for Tyreek Hill. Ryan Succop converted the takeaway into three points on his 52-yard field goal, giving the Bucs a 31-9 advantage. The Bucs also posted three second-half sacks. Mahomes finished 26 of 49 for 270 yards and two interceptions. Brady was 21 of 29 for 201 yards with the three touchdowns and no interceptions. Tampa Bay won the Super Bowl for the first time since the 2002 season. The Bucs also became the first team in NFL history to play and win a Super Bowl in its home stadium. Kansas City (AFC)  $3 \ 3 \ 3 \ 0 \ - \ 9$ 

7 14 10 0 — 31 Tampa Bay (NFC) FG H.Butker 49

R.Gronkowski 8 pass from T.Brady (R.Succop kick)

R.Gronkowski 17 pass from T.Brady (R.Succop kick)

KC FG H.Butker 34

 A.Brown 1 pass from T.Brady TB (R.Succop kick)

KC FG H.Butker 52

ТВ - L.Fournette 27 run (R.Succop kick)

FG R.Succop 52

# **SUPER BOWL LIV**

Hard Rock Stadium, Miami, Florida February 2, 2020, Attendance: 62,417 KANSAS CITY 31, SAN FRANCISCO 20-Patrick Mahomes passed for two touchdowns and ran for another as the Chiefs scored 21 points in the last 6:13 to overcome a 10-point deficit and win their first Super Bowl title in 50 years. The 49ers' defense forced a three-and-out to start the game, and the offense responded with a methodical 10-play 62-yard, nearly sixminute drive to take a 3-0 lead. The Chiefs answered with a 15-play, 75-yard, nearly 7 1/2-minute drive, highlighted by Damien Williams' 4-yard run on fourth-and-1, and capped by Mahomes' 1-yard touchdown run. Three plays later Bashuad Breeland intercepted Jimmy Garoppolo's pass. On the ensuing drive, Williams' second fourthdown conversion led to Harrison Butker's 31-yard field goal and a 10-3 lead. The 49ers responded with a seven-play drive, which culminated with five consecutive plays covering at least 11 yards, and tied the game on Kyle Juszczyk's 15-yard touchdown catch with 5:05 left in the half. Robbie Gould's 42-yard field goal began the second half, and moments later Fred Warner intercepted a pass near midfield. The 49ers capitalized, highlighted by Kendrick Bourne's 26-yard catch and capped by Raheem Mostert's 1-vard run for a 20-10 lead with 2:35 left in the third quarter. The Chiefs drove to the 49ers' 23, but Mahomes' thirddown pass was intercepted by Tarvarius Moore with 11:57 to play. The Chiefs' defense forced a punt and Mecole Hardman's fair catch gave Kansas City the ball at their own 17-yard line with 8:53 remaining. After a few first downs, the Chiefs faced third-and-15 on their own 35 with 7:13 to play when Mahomes hit Tyreek Hill with a 44-yard pass deep down the left side. A pass-interference penalty a few plays later set up Travis Kelce's 1-yard touchdown catch with 6:13 left to cut the deficit to 20-17. The Chiefs' defense forced a three-andout, the offense got the ball back with 5:10 remaining on their own 35, and Mahomes hit Sammy Watkins with a 38-yard pass down the right side. On third-and-goal three plays later, Williams caught a short pass and just made it to the front right pylon for a 24-20 lead with 2:44 left. Garoppolo began the next possession by completing a 16vard pass to Bourne, but then threw three consecutive incompletions and Frank Clark sacked him on fourth down with 1:25 to play. Two plays later, Williams broke free down the left sideline for a 38-yard touchdown and 31-20 advantage with 1:12 left. Kendall Fuller's interception two plays later clinched the Chiefs' first NFL title since Super Bowl IV. Mahomes was 26 of 42 for 286 yards and two touchdowns, with two interceptions. Williams had 17 carries for 104 yards, and Hill had nine receptions for 105 yards. Garoppolo was 20 of 31 for 219 yards and one touchdown, with two interceptions.

San Francisco (NFC) 3 7 10 0 — 20 Kansas City (AFC)  $7 \ 3 \ 0 \ 21 \ -31$ 

SF FG Gould 38 (7:57)

KC Mahomes 1 run (Butker kick) (0:31)

KC FG Butker 31 (9:32)

2023 NFL Record & Fact Book





SF — Juszczyk 15 pass from Garoppolo (Gould kick) (5:05)

SF — FG Gould 42 (9:29)

SF — Mostert 1 run (Gould kick) (2:35)

KC — Kelce 1 pass from Mahomes (Butker kick) (6:13)

 KC — Dam. Williams 5 pass from Mahomes (Butker kick) (2:44)

KC — Dam. Williams 38 run (Butker kick) (1:12)

#### **SUPER BOWL LIII**

Mercedes-Benz Stadium, Atlanta, Georgia February 3, 2019, Attendance: 70,081 NEW ENGLAND 13. L.A. RAMS 3—Julian Edelman had 10 catches for 141 yards and the Patriots' defense registered four sacks and forced nine punts to lead New England to its record-tying sixth Super Bowl victory. The Patriots have won three of the past five Super Bowls, with Tom Brady and Bill Belichick each earning their record (for player and coach) sixth Super Bowl ring. Both defenses excelled, as the 16 combined points marked the lowest-scoring game in Super Bowl history. The Patriots were driving on their first possession when Nickell Robey-Coleman jumped a short route, deflected Brady's pass, and Cory Littleton intercepted it at the Rams' 27. The Patriots forced a punt and the offense drove 60 yards, but Stephen Gostkowski's 46-yard field goal attempt sailed wide left. Early in the second quarter, Edelman had a 25-yard catch on third-and-1 to set up Gostkowski's 42-yard field goal for a 3-0 lead with 10:29 left. With 1:16 left in the half the Patriots reached the Rams' 32, but Brady's fourthand-1 pass fell incomplete. The Patriots' defense allowed just 57 yards and two first downs in the first half while forcing six punts with the Rams getting no closer to the end zone than the Patriots' 42. In the middle of the third quarter the Rams' defense forced a punt. The offense started at their own 23yard-line and Jared Goff completed a 15yard pass to Brandin Cooks and 18-yard pass to Robert Woods to set up Greg Zuerlein's 53-yard field goal to tie the game 3-3 with 2:11 left in the third quarter. Following an exchange of punts, Brady and the Patriots regained possession starting on their own 31-yard-line with 9:49 to play. Brady completed four consecutive passes: 18 yards to Rob Gronkowski; 13 yards to Edelman; 7 yards to Rex Burkhead; capped by a 29-yard pass to Gronkowski to the Rams' 2. Sony Michel scored on the next play to give New England a 10-3 lead with 7:00 remaining. Goff completed passes of 19 yards to Cooks, 11 yards to Josh Reynolds and 17 yards to Woods to reach the Patriots' 27. On first down Goff threw down the right side but Duron Harmon knocked it away. On second-and-10, Goff again lofted a pass down the right side and this time it was intercepted by Stephon Gilmore at the 4-yard-line with 4:17 to play. Both Michel and Burkhead had 26-yard runs on the ensuing nine-play, 72-yard drive that culminated with Gostkowski's 41-yard field goal with 1:12 to play. Without any timeouts, Goff completed passes of 24 and 21 yards to Cooks to reach the Patriots' 30 with eight seconds left. Needing two scores, the Rams attempted a 53-yard field goal but Zuerlein's kick sailed wide left. Brady was 21 of 35 for 262 yards, with one interception. Goff was 19 cl 28 for 229 yards, with one interception. Cooks had eight receptions for 120 yards New England (AFC) 0 3 0 10 — 13

L.A. Rams (NFC) 0 0 3 0 - 3

NE — FG Gostkowski 42 (4:31) LAR — FG Zuerlein 53 (12:49)

NE — Michel 2 run (Gostkowski kick) (8:00)

NE — FG Gostkowski 41 (13:48)

#### **SUPER BOWL LII**

U.S. Bank Stadium, Minneapolis, Minnesota February 4, 2018, Attendance: 67,612 PHILADELPHIA 41, NEW ENGLAND 33— Nick Foles passed for 373 yards and 3 touchdowns, and caught a touchdown pass, as the Eagles earned the first Super Bowl title in franchise history. Foles had started the last three games of the regular season after an injury ended Carson Wentz's season. The teams combined for a Super Bowl record 1,151 yards, including 613 by the Patriots. After an exchange of field goals to open the game, a 36-yard run by LeGarrette Blount set up Foles' 34-yard touchdown pass to Alshon Jeffery. Jake Elliott missed the extra point. On the Patriots' next possession Stephen Gostkowski missed a 26yard attempt. The Patriots faced fourth-and-5 from the Eagles' 35 a few minutes later, and Tom Brady's pass for Rob Gronkowski fell incomplete. Blount's 21-yard scoring run six plays later was set up by Foles' 19-yard pass to Zach Ertz on third-and-7. Foles' 2point conversion pass was incomplete, and New England answered with a Gostkowski field goal, an interception by Duron Harmon, and a 26-yard touchdown run by James White. Gostkowski missed the extra point, and a 55-yard pass from Foles to Corey Clement put the Eagles in the red zone. A few plays later, faced with fourth-and-goal from the Patriots' 1 and 38 seconds left in the half, tight end Trey Burton faked a reverse and instead lofted a touchdown pass to Foles for a 22-12 lead. Gronkowski caught 4 passes, including the 5-yard touchdown toss, to open the second half. Foles completed all three of his third-down passes on the next drive, capped by a 22yard touchdown pass to Clement. Brady answered with a 26-yard touchdown pass to Chris Hogan to pull within 29-26. On the next possession, the Patriots' defense held the Eagles to an Elliott field goal, and 3 Danny Amendola catches on the next drive set up Gronkowski's 4-yard touchdown to give New England the lead for the first time, 33-32, with 9:22 to play. Foles engineered a 14-play drive that took seven minutes, one second off the clock. Ertz caught a 7-yard pass on third-and-6, 2-yard pass on fourthand-1, and capped the drive with an 11-yard

touchdown on third-and-7 with 2:21 left for a 38-33 lead. Two plays later, Brandon Graham had the only sack of the game. Brady fumbled and Derek Barnett recovered at the Patriots' 31. Elliott's 46-yard field goal with 1:05 remaining increased the score to 41-33. The Patriots reached their own 49, but Brady's Hail Mary pass was batted down at the goal line as time expired. Foles was 28 of 43 for 373 yards and 3 touchdowns with 1 interception. Clement had 4 catches for 100 yards. Brady was 28 of 48 for a Super Bowl record 505 yards and 3 touchdowns. Gronkowski had 9 catches for 116 yards, Amendola had 8 for 152 and Hogan 6 receptions for 128 yards. 9 13 7 12 - 41

Philadelphia (NFC) 9 13 7 12 — 41 New England (AFC) 3 9 14 7 — 33

Phi — FG Elliott 25 (7:05)

NE — FG Gostkowski 26 (10:43) Phi — Jeffery 34 pass from Foles

 Jeffery 34 pass from Foles (kick failed) (12:26)

Phi — Blount 21 run (pass failed)

(6:12)

NE — FG Gostkowski 45 (7:36) NE — White 26 run (kick failed)

. — white 26 run (kick falled) (12:56)

Phi — Foles 1 pass from Burton (Elliott kick) (14:26)

NE — Gronkowski 5 pass from Brady

(Gostkowski kick) (2:45)
Phi — Clement 22 pass from Foles

(Elliott kick) (7:42)

NE — Hogan 26 pass from Brady (Gostkowski kick) (11:37)

Phi — FG Elliott 42 (0:51)

Gronkowski 4 pass from Brady (Gostkowski kick) (5:38)

Phi — Ertz 11 pass from Foles (pass failed) (12:39)

Phi — FG Elliott 46 (13:55)

# SUPER BOWL LI

NRG Stadium, Houston, Texas February 5, 2017, Attendance: 70,807 NEW ENGLAND 34, ATLANTA 28 (OT)-

Tom Brady passed for 466 yards and 2 touchdowns, and James White scored 3 times, as the Patriots rallied from 25 points down in the third quarter to register the largest comeback in Super Bowl history and win their fifth title. New Engand maintained possession for 40:31 compared to 23:27 for the Falcons, and the Patriots ran more than twice as many plays (93-46). The Falcons strung together consecutive 5-play touchdown drives early in the second quarter, the first started with consectuive catches by Julio Jones to set up Devonta Freeman's 5yard run, and the latter a 19-yard touchdown pass to Austin Hooper on third-and-9, to take a 14-0 lead. The Patriots responded with a 6-plus minute drive that included 3 third-down conversions. However, faced with third-and-6 from the Falcons' 23. Brady's short pass to the left side was intercepted by Robert Alford, who raced 82 yards for a touchdown and 21-0 lead. A 28yard catch by White on the next drive helped set up Stephen Gostkowski's 41yard field goal just before halftime. After an





exchange of punts to begin the second half, Matt Ryan connected on passes of 17 and 35 yards to Taylor Gabriel to highlight a 9play, 85-yard drive that finished with Ryan's 6-touchdown pass to Tevin Coleman for a 28-3 lead with 8:31 left in the third quarter. The Patriots answered with a 12-play drive that consumed more than six minutes that was kept alive by Brady's 17-yard pass to Danny Amendola on fourth-and-3, and capped by White's 5-yard touchdown catch with 2:06 left in the quarter. Gostkowski missed the extra point, so Atlanta led 28-9. The Patriots' defense fored a three-and-out, and Brady completed 6 passes on the next drive. But a pair of sacks in the red zone by Grady Jarrett forced New England to settle for a field goal with 9:44 to play, trailing 28-12. Three plays later, on third-and-1, Dont'a Hightower sacked Ryan and forced him to fumble. Alan Branch recovered the ball at the Falcons' 25. Five plays later Amendola caught a 6-yard touchdown pass. White's run up the middle for the 2-point conversion cut the deficit to 28-20 with 5:56 left. Ryan's 27-yard pass to Jones put the ball at the Patriots' 22 with 4:40 to play, but a seconddown 12-yard sack by Trey Flowers and third-down holding penalty helped push Atlanta out of field goal range. Matthew Bosher's punt pinned the Patriots back on their 9-yard line with 3:40 remaining. After two incompletions, Brady connected with Chris Hogan for 16 yards and a first down. After another incompletion, Brady then completed five consecutive passes, including a circus tipped pass catch by Julian Edelman, to set up White's 1-yard touchdown run with 57 seconds to play. Brady completed the game-tying 2-point conversion pass to Amendola. The Patriots' defense forced a punt and the game went to overtime. New England won the toss, and Brady completed the first five passes of the drive (10 consecutive completions when including the previous game-tying drive). After a 10-yard run by White to the Falcons' 15, a pass interference penalty placed the ball on the 2-yard line. White scored over right end two plays later to cap the comeback. Brady's 43 completions and 466 yards were each a Super Bowl record, and White established a record with 14 catches, and equaled one with three touchdowns. Jarrett's 3 sacks tied the Super Bowl record. New England (AFC) 0 3 6 19 6 -340 21 7 0 0 — 28 Atlanta (NFC)

Atl — Freeman 5 run (Bryant kick) (2:45)

Atl — Hooper 19 pass from Ryan (Bryant kick) (6:12)

Atl — Alford 82 interception return (Bryant kick) (12:39)

NE — FG Gostkowski 41 (14:58)
Atl — Coleman 6 pass from Ryan

(Bryant kick) (6:29)
NE — White 5 pass from Brady

(kick failed) (12:54)
NE — FG Gostkowski 33 (5:16)

NE — Amendola 6 pass from Brady (White run) (9:04)

NE — White 1 run (Amendola pass from Brady) (14:03)

NE — White 2 run (3:58)

#### **SUPER BOWL 50**

Levi's Stadium, Santa Clara, Calif. February 7, 2016, Attendance: 71,088

DENVER 24, CAROLINA 10-Von Miller registered 2.5 sacks and forced 2 fumbles that led to both Denver touchdowns as the Broncos won the third Super Bowl title in franchise history. The Broncos defense tallied seven sacks and forced four turnovers, while the Panthers' defense allowed just 194 yards and permitted just 1 first down out of 14 third-down opportunities, with Kony Ealy registering three sacks and an interception. The Broncos opened the game with a 10-play, 64-yard drive, capped by Brandon McManus' 34-yard field goal. After an exchange of punts, the Panthers faced third-and-10 from their own 15-yard line. Von Miller sacked Newton, forced him to fumble, and Malik Jackson fell on the ball in the end zone for a touchdown and 10-0 lead. Early in the second guarter. Newton had scrambles of 11 and 12 yards and connected with Greg Olsen on a key 19-yard pass to set up Jonathan Stewart's 1-vard scoring run to get on the scoreboard. Jordan Norwood's Super Bowl record 61-yard punt return later in the quarter set up McManus' second field goal for a 13-7 lead. Ealy intercepted a pass from Peyton Manning at the Panthers' 20 to keep the Panthers within striking distance. Carolina began the second half by driving to the Broncos' 26. but Graham Gano's 44-vard field-goal attempt hit the right upright. Manning responded with passes of 25 and 22 vards to Emmanuel Sanders to set up McManus' third field goal. T.J. Ward intercepted Newton's pass later in the quarter to maintain the nine-point lead entering the fourth quarter. Ealy sacked Manning and recovered the ball at midfield early in the fourth quarter, and Gano finished the drive with a 39-yard field goal to pull within 16-10 with 10:21 to play. With 4:51 to play, Carolina started on their own 24-vard-line. On third-and-9, Miller sacked Newton, forced him to fumble, and Ward recovered the ball and was tackled on the Panthers' 4 with 4:04 to play. A defensive holding by Carolina kept the ensuing drive alive and C.J. Anderson scored on a 2-yard run. Bennie Fowler made the two-point conversion catch and Denver had a 24-10 lead with 3:08 remaining. Manning was 13 of 23 for 141 yards, with 1 interception. Newton was 18 of 41 for 265 yards, with 1 interception. Carolina (NFC) 0 7 0 3 - 10

**Denver (AFC)** 10 3 3 8 — 24 Den — FG McManus 34 (4:17)

Den — Jackson fumble recovery in end zone (McManus kick) (8:33)

Car — Stewart 1 run (Gano kick)

(3:35)

Den — FG McManus 33 (8:02) Den — FG McManus 30 (6:42) Car - FG Gano 39 (4:39)

Den

 Anderson 2 run (Fowler pass from Manning) (11:52)

#### **SUPER BOWL XLIX**

University of Phoenix Stadium, Glendale, Arizona

February 1, 2015, Attendance: 70,288

NEW ENGLAND 28, SEATTLE 24-Malcolm Butler intercepted a pass at the goal line with 20 seconds remaining to help the Patriots clinch the franchise's fourth Super Bowl title. Bill Belichick tied Chuck Noll for the most Super Bowl titles (4) by a head coach. The Patriots had the first scoring opportunity, but Jeremy Lane intercepted Brady's pass in the end zone. Lane returned the interception to the Seattle 14-yard line and was injured during the return. Brady completed five passes on the next possession, including a pair of third-down conversions, and capped by an 11-yard scoring pass to Brandon LaFell. Seattle scored on a 3-yard run by Marshawn Lynch with 2:16 left in the half, set up by a 44-yard pass deep down the right sideline from Russell Wilson to Chris Matthews-his first career NFL catch-to tie the game. On the next drive Brady connected twice with Shane Vereen for first downs before finding Rob Gronkowski down the right side for a 22vard touchdown for a 14-7 lead with 31 seconds left in the half. Robert Turbin gained 19 yards on the first play following the kickoff, and Wilson scrambled for 17 on the next. With 11 seconds left in the half Wilson fired a 23-yard pass to Ricardo Lockette, plus a 15-yard facemask penalty, placed the ball at the Patriots' 6-yard line with six seconds remaining. The Seahawks eschewed a field-goal attempt, and Wilson completed an 11-yard touchdown pass to Matthews, his first NFL touchdown, with two seconds left to tie the game. A 45-vard pass to Matthews on the opening drive of the second half helped the Seahawks drive into the red zone, but New England's defense stopped Lynch on third-and-1 and Seattle settled for Steven Hauschka's 27-yard field goal. Bobby Wagner intercepted Brady on the next possession and Wilson capitalized with a 3-yard touchdown pass to Doug Baldwin for a 24-14 lead with 4:54 left in the third quarter. The Seahawks forced a punt and then drove into Patriots' territory, but on third-and-2 Jermaine Kearse could not hold onto Wilson's pass. After an exchange of punts, the Patriots had the ball but were faced with third-and-14 with 10:58 to play. Badly in need of a first down, Brady found Julian Edelman over the middle for 21 yards. Four plays later, on third-and-8, another 21-yard pass from Brady to Edelman set up Danny Amendola's 4-yard touchdown catch with 7:55 to play to pull the Patriots to within three points. The Patriots' defense forced a three-and-out and Brady engineered a 10-play, 64-yard drive, completing all 8 of his pass attempts, and





capped by Edelman's 3-yard catch with 2:02 to play for a 28-24 lead. A 33-yard juggling, deflection catch by Kearse, while on his back, put the ball at the Patriots' 5 with 1:06 to play. Lynch gained 4 yards on the next play. The Patriots had two timeouts but let the clock run down to 26 seconds before the ball was snapped. Wilson attempted a quick pass to the right side. Brandon Browner slowed Kearse at the line and Butler jumped the route and intercepted Wilson's pass to clinch the victory. Brady was 37 of 50 for 328 yards and 4 touchdowns, with 2 interceptions. Vereen had 11 receptions for 64 yards, and Edelman had 9 catches for 109 yards. Wilson was 12 of 21 for 247 yards and 2 touchdowns, with 1 interception. Lynch carried 24 times for 102 yards, and Matthews had 4 receptions for 109 yards.

New England (AFC) 0 14 0 14 — 28 Seattle (NFC) 0 14 10 0 — 24

NE — LaFell 11 pass from Brady (Gostkowski kick) (5:13)

Sea — Lynch 3 run (Hauschka kick) (12:44)

NE — Gronkowski 22 pass from Brady

(Gostkowski kick) (14:29)
Sea — Matthews 11 pass from Wilson

(Hauschka kick) (14:58) Sea — FG Hauschka 27 (3:51)

Sea — Baldwin 3 pass from Wilson (Hauschka kick) (10:06)

NE — Amendola 4 pass from Brady (Gostkowski kick) (7:05)

NE — Edelman 3 pass from Brady (Gostkowski kick) (12:58)

# SUPER BOWL XLVIII

MetLife Stadium,

East Rutherford, New Jersey February 2, 2014, Attendance: 82,529

SEATTLE 43, DENVER 8-En route to winning their first NFL title, the Seahawks' defense forced four turnovers and Percy Harvin returned a kickoff 87 yards for a touchdown as Seattle posted the largest margin of victory in a Super Bowl in 21 years. The game, the first Super Bowl played in an outdoor cold-weather stadium with a 49-degree temperature at kickoff, featured the NFL's number-one defense against the highest-scoring team in NFL history. On the first play from scrimmage, Manny Ramirez' shotgun snap from the 14yard-line sailed past Peyton Manning. Knowshon Moreno recovered the loose ball in the end zone for a safety just 12 seconds into the game, the guickest score in Super Bowl history. The Seahawks took the ensuing free kick and drove 51 yards for a 5-0 lead. The defense then forced a three-andout, and Russell Wilson completed 3 thirddown passes on a 13-play drive that resulted in Steven Hauschka's second field goal and a 8-0 lead. Kam Chancellor intercepted Manning three plays later to set up Marshawn Lynch's 1-yard touchdown run for a 15-0 lead with 12:00 left in the second guarter. At that moment the Seahawks had run 29 plays compared to seven for the Broncos. Denver responded with a 15-play drive, with three third-down conversions. Faced with third-and-13 from the Seahawks' 35, Cliff Avril pressured Manning. His pass intended for Moreno was underthrown and Malcolm Smith intercepted the pass and returned it untouched 69 yards for a touchdown and 22-0 lead. The Broncos drove to the Seahawks' 19, but on fourth-and-2 Chris Clemons tipped Manning's pass and it fell incomplete. Harvin began the second half by taking the kickoff and weaving his way 87 yards for a touchdown and 29-0 lead. Later in the quarter Byron Maxwell forced Demaryius Thomas to fumble and Smith recovered at the Seahawks' 20. Wilson completed a third-down pass to Luke Willson and a few plays later connected with Jermaine Kearse on a 23-yard scoring pass for a 36-0 lead with 2:58 left in the third quarter. Manning completed the last four passes on the next drive, including 12- and 22-yard passes to Wes Welker, and capped by his 14-yard scoring pass to Thomas on a crossing pattern to end the third quarter. Welker caught a 2-point conversion pass to cut the deficit to 36-8. Zach Miller recovered the onside kick and Wilson completed five consecutive passes culminated by a 10yard touchdown pass to Doug Baldwin for a 43-8 advantage with 11:45 to play. Wilson was 18 of 25 for 206 yards and 2 touchdowns. Manning had a Super Bowl-record 34 completions, out of 49 attempts, for 280 vards and 1 touchdown, with 2 interceptions. Thomas had 13 catches for 118 yards.

Seattle (NFC) 8 14 14 7 — 43 Denver (AFC) 0 0 8 0 — 8

Sea — Safety, Avril tackled Moreno in end zone (14:48)

Sea — FG Hauschka 31 (10:21)

Sea — FG Hauschka 33 (2:16) Sea — Lynch 1 run (Hauschka kick)

(12:00)
Sea — Smith 69 interception return

(Hauschka kick) (3:21)

Sea — Harvin 87 kickoff return (Hauschka kick) (14:48)

Sea — Kearse 23 pass from Wilson (Hauschka kick) (2:58) Den — D. Thomas 14 pass from Man-

ning (Welker pass from Manning) (0:00) Sea — Baldwin 10 pass from Wilson

(Hauschka kick) (11:45)

#### **SUPER BOWL XLVII**

Mercedes-Benz Superdome, New Orleans, Louisiana February 3, 2013, Attendance: 71,024 BALTIMORE 34, SAN FRANCISCO 31— Joe Flacco passed for 3 touchdowns and the Ravens held off a second-half rally to win the second Super Bowl in franchise history. The loss for the 49ers marked their franchise's first defeat in six Super Bowls. Jacoby Jones played a pivotal role for the Ravens. His 17-yard punt return less than two minutes into the game gave Baltimore

the ball near midfield. On third-and-9 from the 49ers' 18, Flacco's pass fell incomplete. However, Ahmad Brooks lined up offside, giving the Ravens another opportunity. On the next play, Flacco completed a 13-yard touchdown pass to Anguan Boldin. The 49ers responded with a field goal, and on their next possession drove to the Ravens' 24 only to have Courtney Upshaw force LaMichael James to fumble. Arthur Jones recovered for Baltimore, sparking a 75-yard touchdown drive capped by Flacco's 1-yard touchdown pass to Dennis Pitta for a 14-3 lead. On the next play from scrimmage, Ed Reed intercepted Colin Kaepernick's deep pass. The Ravens drove to the 49ers' 14, but on fourth-and-9 kicker Justin Tucker took a direct snap and attempted to gain the first down running left but was stopped by Darcel McBath. The Ravens forced a punt and Flacco connected with Jacoby Jones on a 56-yard touchdown pass deep down the middle for a 21-3 lead. The 49ers added a field goal as the first half expired, but Jones returned the opening kickoff of the second half a Super Bowl-record 108 yards for a 28-6 lead. Faced with third-and-13 from their own 40 with 13:04 left in the third quarter, a power outage at the Mercedes-Benz Superdome delayed the game for 34 minutes. Following the resumption of play, the teams exchanged punts. Kaepernick completed a key 9-yard pass to Randy Moss on third-and-8 and an 18-yard pass to Vernon Davis to set up his 31-yard scoring pass to Michael Crabtree. The 49ers defense forced a three-and-out, and Ted Ginn Jr. returned the punt 32 yards to set up Frank Gore's 6-yard touchdown run to trim the deficit to 28-20 with 4:59 left in the third quarter. Two plays later Ray Rice fumbled and Tarell Brown recovered. David Akers missed a 39-yard field goal, but a running into the kicker penalty gave him a second chance and Akers converted from 34 yards to cut the lead to 28-23. The Ravens drove to the 49ers' 1, but were stopped on two successive plays and settled for Tucker's 19-yard field goal with 12:54 remaining for a 31-23 lead. On the ensuing possession, a 32-yard catch by Moss and 21-yard run by Gore set up Kaepernick's 15-yard scramble around left end for a touchdown. But his 2point conversion attempt pass to Moss was overthrown, allowing the Ravens to maintain a 31-29 lead with 9:57 to play. Tucker capped the ensuing 10-play drive with a 38yard field goal for a 34-29 advantage with 4:19 to play. A 24-yard catch by Crabtree and 33-yard run by Gore put the ball at the Ravens' 7 with 2:39 to play. James was stopped for a 2-yard gain on first down, and Kaepernick threw two incompletions to set up fourth-and-goal from the Ravens' 5. Kaepernick attempted a fade pass to the right corner of the end zone but his pass landed over Crabtree's ahead and out of bounds. On fourth-and-7 from the Ravens' 8 with 12 seconds remaining, punter Sam Koch ran along the back of the end zone



# **-**◆

# **SUPER BOWL SUMMARIES**

before Chris Culliver forced him out with four seconds left for a safety. Ginn returned the free kick 31 yards to midfield as time expired. Flacco, who was named the most valuable player, completed 22 of 33 passes for 287 yards and 3 touchdowns. Boldin caught 6 passes for 104 yards. Kaepernick was 16 of 28 for 302 yards and 1 touchdown, with 1 interception. Gore carried 19 times for 110 yards. Davis had 6 catches for 104 yards and Crabtree added 5 receptions for 109 yards.

Baltimore (AFC) 7 14 7 6 - 34 San Francisco (NFC) 3 3 17 8 - 31

Bal — Boldin 13 pass from Flacco (Tucker kick) (10:36)

SF — FG Akers 36 (3:58)

Bal — Pitta 1 pass from Flacco (Tucker kick) (7:10)

Bal — J. Jones 56 pass from Flacco (Tucker kick) (1:45)

SF — FG Akers 27 (0:00)

Bal — J. Jones 108 kickoff return (Tucker kick) (14:49)

 SF — Crabtree 31 pass from Kaepernick (Akers kick) (7:20)

SF — Gore 6 run (Akers kick) (4:59) SF — FG Akers 34 (3:10)

Bal — FG Tucker 19 (12:54)

SF — Kaepernick 15 run (pass failed) (9:57)

FG Tucker 38 (4:19)

SF — Safety, Culliver forced Koch out of end zone (0:04)

# SUPER BOWL XLVI

Bal

Lucas Oil Stadium, Indianapolis, Indiana February 5, 2012, Attendance: 68,658 NEW YORK GIANTS 21, NEW ENGLAND 17—Ahmad Bradshaw scored on a 6-yard touchdown run with 57 seconds remaining to cap an 88-yard drive and lead the Giants to their second Super Bowl victory over the Patriots in five years. The triumph was the Giants' franchise's fourth Super Bowl title. The Patriots' defense forced a punt to begin the game, but Steve Weatherford's punt pinned New England back to its own 6-yard line. On the Patriots' first play, Justin Tuck pressured Tom Brady and forced him to pass deep down the middle of the field, where no players were within range, resulting in an intentional grounding penalty. A safety was enforced by rule, giving the Giants a 2-0 lead. Following the ensuing free kick, the Giants drove 78 yards in nine plays, capped by Victor Cruz' 2-yard touchdown catch for a 9-0 advantage. New York led 9-3 late in the first half when Weatherford pinned the Patriots back to their own 4yard line. This time New England responded with a 96-yard drive, which included a key 12-yard third-down catch by Aaron Hernandez, and was capped by Brady's 4-yard touchdown pass to Danny Woodhead with 15 seconds left in the half to take a 10-9 halftime lead. The Patriots then began the second half with an 8-play, 79-yard drive,

sparked by a 21-yard pass to Chad

Ochocinco and BenJarvus Green-Ellis' 17-

yard run, and capped by Hernandez' 12yard touchdown catch for a 17-9 lead. The Giants answered with a field goal, forced a three-and-out on defense, and generated a second field-goal drive to trim the deficit to 17-15 with 35 seconds left in the third quarter. On the second play of the fourth quarter, Brady attempted a deep pass to Rob Gronkowski that was intercepted by Chase Blackburn at the Giants' 8-yard line. Both teams then traded punts, with the Giants getting the ball own their own 12-yard line with 3:46 to play. On the first play of the possession, Manning launched a perfectly placed pass to Mario Manningham deep down the left sideline. Manningham caught the ball just inbounds with two Patriots' defenders in close pursuit. Passes of 16 yards, to Manningham, and 14 yards, to Hakeem Nicks, put the Giants at the Patriots' 18 with 2:00 remaining, Bradshaw gained seven yards on the first play following the 2-minute warning, and Manning completed a 4-yard pass to Nicks that resulted in a first down. After Bradshaw gained 1 yard, his next run up the middle resulted in the go-ahead touchdown with 57 seconds remaining. Faced with fourth-and-16 with 39 seconds left, Brady completed a 19-yard pass to Deion Branch and then an 11-yard pass to Hernandez. A 12-men-onthe-field penalty with 17 seconds left pushed the ball to the Patriots' 49, but Brady's Hail Mary pass fell incomplete in the end zone as time expired. Manning was 30 of 40 for 296 yards and 1 touchdown and was named the Super Bowl Most Valuable Player. Nicks had 10 catches for 109 yards. Brady completed 27 of 41 for 276 yards and 2 touchdowns, with 1 interception.

N.Y. Giants (NFC) 9 0 6 6 -21New England (AFC) 0 10 7 0 -17

/G — Safety, intentional grounding penalty enforced on Brady in end zone (8:52)

NYG — Cruz 2 pass from Manning (Tynes kick) (3:24)

NE — FĞ Gostkowski 29 (13:48) NE — Woodhead 4 pass from Brady (Gostkowski kick) (0:08)

NE — Hernandez 12 pass from Brady (Gostkowski kick) (11:20)

NYG — FG Tynes 38 (6:43) NYG — FG Tynes 33 (0:35)

NYG — Bradshaw 6 run (run failed) (0:57)

#### SUPER BOWL XLV

Cowboys Stadium, North Texas February 6, 2011, Attendance: 91,060 GREEN BAY 31, PITTSBURGH 25—Aaron Rodgers passed for 304 yards and three touchdowns, and two interceptions by the Packers' defense resulted in 14 points, as Green Bay won its fourth Super Bowl title. Faced with third-and-one in the middle of the first quarter, Rodgers completed a 29-yard touchdown pass down the right sideline to Jordy Nelson for a 7-0 lead. On the next play from scrimmage,

Nick Collins intercepted a pass intended for Mike Wallace and returned it 37 yards for a touchdown. The Packers scored 14 points in 24 seconds. The Steelers responded with a 13-play drive, keyed by an 18-yard scramble on third-and-9 by Roethlisberger followed three plays later by a 13-yard pass to Emmanuel Sanders on third-and-13, that led to Shaun Suisham's 33-yard field goal. Later in the second quarter, Jarrett Bush intercepted a pass near midfield. A 16-yard pass to Nelson and 12-yard run by James Starks led to Rodgers' 21-yard touchdown pass to Greg Jennings for a 21-3 Packers' lead with 2:24 to play in the half. Roethlisberger's 14-yard pass to Hines Ward on third-and-10 kept alive the next drive, and a few plays later Ward caught an 8-yard touchdown pass on first-and-goal with 39 seconds left in the half to trim the deficit to 21-10. The Steelers' defense forced a punt on Green Bay's first drive of the second half, and the offense needed just five plays to cover 50 yards, keyed by a 17-yard run by Rashard Mendenhall and 16-yard run by Isaac Redman, and capped by Mendenhall's 8-yard touchdown run. Down four points, the Steelers' defense forced a threeand-out and drove to the Packers' 29. But a three-yard tackle-for-loss by Desmond Bishop and a 2-yard sack by Frank Zombo pushed Pittsburgh back to the 34-yard-line and Suisham's 52-yard field-goal attempt sailed wide left. After a flurry of punts, the Steelers regained possession, but on the first play of the fourth quarter. Clay Matthews forced Mendenhall to fumble and Bishop recovered at the Packers' 45. Rodgers then completed a 12-yard pass to James Jones on third-and-7 to keep alive the drive. Three plays later, faced with thirdand-10, Rodgers found Nelson short over the middle. Nelson sliced through the defense for 38 yards. Jennings' 8-yard touchdown catch two plays later stretched the Packers' lead to 28-17 with 11:57 to play. The Steelers drove to the Packers' 25. Faced with third-and-3, Roethlisberger completed a pass to Wallace deep down the left side for a 25-yard touchdown. With 7:34 to play and down 28-23, Mike Tomlin chose to go for the 2-point conversion, and it worked as Antwaan Randle El took an option pitch from Roethlisberger and cut the deficit to 28-25. The Packers immediately were faced with a third-and-10 and looked as if they would have to give the ball back to Pittsburgh. But Rodgers completed a 31-yard pass to Jennings deep down the middle. A 14-yard run by Starks and 21-yard pass to Jones set up Mason Crosby's 23-yard field goal with 2:07 remaining for a 31-25 lead. The Steelers reached their own 33-yard line with 1:08 to play, but Roethlisberger's final three pass attempts fell incomplete and the Packers clinched their first Super Bowl title in 14 years. Rodgers was 24 of 39 for 304 yards and 3 touchdowns and was named Super Bowl MVP. His main target was Nelson, who had 9 receptions for 140 yards. Defensively, Charlie Peprah had 10 tackles





and Bishop registered three tackles for losses. Roethlisberger completed 25 of 40 passes for 263 yards and 2 touchdowns, with 2 interceptions.

Pittsburgh (AFC) 0 10 7 8 - 25 14 7 0 10 — 31 Green Bay (NFC)

Nelson 29 pass from Rodgers (Crosby kick) (3:44)

GB Collins 37 interception return

(Crosby kick) (3:20) - FG Suisham 33 (11:08) Pit

 Jennings 21 pass from Rodgers GB (Crosby kick) (2:24)

- Ward 8 pass from Roethlisberg-Pit er (Suisham kick) (0:39)

Pit Mendenhall 8 run (Suisham kick) (10:19)

GB Jennings 8 pass from Rodgers (11:57)

Pit Wallace 25 pass from Roethlisberger (Randle El run) (7:34)

GB FG Crosby 23 (2:07)

#### SUPER BOWL XLIV

Sun Life Stadium, South Florida February 7, 2010, Attendance: 74,059 NEW ORLEANS 31, INDIANAPOLIS 17-Tracy Porter's 74-yard interception return with 3:12 remaining capped a fourth-quarter comeback and lifted the Saints to their first Super Bowl title. The Colts, who won their first 14 regular-season games, forced a three-and-out on the Saints' opening possession. Peyton Manning completed two third-down passes to set up Matt Stover's 38-yard field goal. Following a second Saints' punt, the Colts drove 96 yards in 11 plays, keyed by runs of 16, 11, and 26 yards by Joseph Addai, and capped by Manning's 19-yard touchdown pass to Pierre Garcon on third-and-6 to stake the Colts to a 10-0 lead. The Saints, who had won their first 13 games of the season, answered with a a drive of 6:02, using Garrett Hartley's 46yard field goal to get on the scoreboard. After a three-and-out, the Saints held the ball for 6:25. However, the drive resulted in zero points as Gary Brackett and Clint Session stopped Pierre Thomas for no gain on fourth-and-goal from the Colts' 1 with 1:49 left in the half. The Colts ran three times, failed to gain a first down, and were forced to punt. From their own 48-yard line with 35 seconds left in the half, Drew Brees connected on passes of 19 and 6 yards to Devery Henderson that led to Hartley's 44-yard field goal as the half expired, trimming the deficit to 10-6. The Saints then surprised everyone with an onside kick to begin the second half. Rookie punter Thomas Morstead's first-ever onside kick was perfect, and Chris Reis of the Saints eventually emerged from the intense scramble with the ball. Brees completed all five of his pass attempts on the drive, capped by Thomas' 16-yard touchdown catch on a screen pass to give the Saints their first lead. The Colts drove 76 yards on the ensuing possession, keyed by Manning's 27-yard pass to Dallas Clark on third-and-4, which resulted in

Addai's 4-yard run for a 17-13 Indianapolis lead with 6:15 left in the third quarter. Courtney Roby returned the kickoff 34 yards and Brees completed four of five passes on the next drive set up Hartley's third long-range field goal, this one from 47 yards, to pull the Saints to within one point. On the Colts' next drive, Manning completed a 14-yard pass to Reggie Wayne on fourth-down near midfield. However, four plays later, faced with fourth-and-11. Stover missed a 51-vard field-goal attempt with 10:39 to play. Brees completed all seven pass attempts on the ensuing drive, capped by Jeremy Shockey's 2-yard scoring catch with 5:42 remaining. The Saints went for the 2-point conversion, and Lance Moore made a spectacular catch and reached across the goal-line with the reception to give New Orleans a 24-17 lead. The Colts quickly drove to the Saints' 31, but on third-and-5 Manning's short pass to the left side intended for Wayne was intercepted by Porter, who sprinted untouched 74 yards for a touchdown and 31-17 lead with 3:12 to play. Manning connected with Austin Collie on a 40-yard pass play to help the Colts get downfield. Indianapolis reached the Saints' 3 with 1:33 to play, but a 10-yard pass interference penalty on Garcon moved them back. On fourth-and-goal from the 5-yard line with 50 seconds to play, Manning's pass for Wayne was incomplete, and the Saints clinched their first-ever NFL championship. Brees, who was named Super Bowl MVP, was 32 of 39 for 288 vards and 2 touchdowns. Manning was 31 of 45 for 333 yards and 1 touchdown, with 1 interception.

New Orleans (NFC) 0 6 10 15 — 31 10 0 7 0 — 17 Indianapolis (AFC)

FG Stover 38 (7:29) Garcon 19 pass from Manning Ind (Stover kick) (0:36)

NO FG Hartley 46 (9:34) NO FG Hartley 44 (0:00)

Ind

NO P. Thomas 16 pass from Brees (Hartley kick) (11:41)

Addai 4 run (Stover kick) (6:15) NO - FG Hartley 47 (2:01) NO Shockey 2 pass from Brees

(Moore pass from Brees) (5:42) NO Porter 74 interception return (Hartley kick) (3:12)

# SUPER BOWL XLIII

Raymond James Stadium, Tampa, Florida February 1, 2009, Attendance: 70,774 PITTSBURGH 27, ARIZONA 23—Santonio Holmes caught a 6-yard touchdown pass in the back right corner of the end zone with 35 seconds left as the Steelers rallied to win their record sixth Super Bowl title. Holmes' touchdown grab averted what would have been the largest comeback in Super Bowl history, as the Cardinals had scored 16 unanswered points in the fourth quarter. The Steelers began the game with a long drive. Ben Roethlisberger had a 1-yard touchdown run overturned by replay, and the Steelers settled for Jeff Reed's 18-yard field goal. Holmes' 25-yard catch began the

next drive, and Gary Russell capped it with a 1-yard run for a 10-0 lead. Arizona responded immediately as Kurt Warner completed a 45-yard pass to Anguan Boldin to set up Ben Patrick's touchdown catch. Karlos Dansby's interception at the Steelers' 34 with 2:00 left in the half gave the Cardinals the opportunity to take the lead. On first-and-goal from the Steelers' 1 with 18 seconds left in the half, James Harrison stepped in front of Warner's quick-slant pass intended for Boldin. Harrison deftly maneuvered down the right sideline and raced 100 yards for a touchdown, barely breaking the plane as Steve Breaston and Larry Fitzgerald attempted to corral him. Harrison's return ended the half, was the longest play in Super Bowl history, and gave the Steelers a 17-7 lead. The Steelers utilized a 16-play, 79-yard drive in the third quarter that consumed 8:39 off the clock. The Steelers had six offensive snaps inside the Cardinals 10-yard line, but settled for Reed's 21-yard field goal and 20-7 lead. With 11:30 to play and on their own 13-yard line, the Cardinals went to a no-huddle offense and Warner completed all eight of his pass attempts, including four to Fitzgerald, capped by his leaping 1-yard catch on third-and-goal to pull the Cardinals within 20-14 with 7:33 to play. With 3:34 remaining, the Cardinals, faced with fourth-and-20 at the Steelers' 36, punted. Ben Graham's punt was downed by Mike Adams at the 2yard line. A penalty pushed the Steelers back to the 1-vard line, and on third-and-10. Justin Hartwig was penalized for holding in the end zone. The safety cut the lead to 20-16 with 2:58 to play. Two plays later, Warner hit Fitzgerald with a short pass over the middle, and Fitzgerald raced untouched for a 64-yard touchdown and 23-20 lead with 2:37 remaining. The Steelers began on their own 22-yard line, but a holding penalty pushed them back to their 12. On third-and-6 from their own 26 with 1:56 to play, Roethlisberger connected with Holmes on a 13yard pass play. On second-and-6 from the Cardinals' 46 with 1:02 to play, Roethlisberger found Holmes with a pass on the right side. Holmes slipped past one defender before being tackled at the 6-yard line. On second-and-goal, Roethlisberger's pass to the back right corner appeared high, but Holmes stretched high, kept both toes on the ground, and held on to the ball despite Aaron Francisco's tight coverage. The touchdown capped an 8-play, 78-yard drive in 2:02, with the last eight plays covering 88 yards following the holding call. Warner completed a 20-yard pass to Fitzgerald and 13-yard pass to J.J. Arrington to reach the Steelers' 44 with 15 seconds left. On the next play, Warner was sacked by LaMarr Woodley. Brett Keisel recovered the ball at the Steelers' 43 with five seconds left to clinch the victory. Roethlisberger was 21 of 30 for 256 yards and 1 touchdown, with 1 interception. Holmes had 9 receptions for 131 yards and was the game's most valuable player. Woodley had his fourth consec-





utive 2-sack postseason game, extending his record. Warner was 31 of 43 for 377 yards and 3 touchdowns, with 1 interception. In three career Super Bowl games, Warner has the three highest passing-yardage totals in Super Bowl history. Fitzgerald had 7 receptions for 127 yards. Darnell Dockett tied Reggie White's Super Bowl record with 3 sacks.

Pittsburgh (AFC) 3 14 3 7 — 27 Arizona (NFC) 0 7 0 16 — 23

Pit — FG Reed 18 (9:45) Pit — Russell 1 run (Reed kick)

(14:01)

Ari — Patrick 1 pass from Warner (Rackers kick) (8:34)

Pit — Harrison 100 interception return (Reed kick) (0:00)

Pit — FG Reed 21 (2:11)

Ari — Fitzgerald 1 pass from Warner (Rackers kick) (7:33)

Ari — Safety, Hartwig penalized for holding in end zone (2:58)

Ari — Fitzgerald 64 pass from

Warner (Rackers kick) (2:37)
Pit — Holmes 6 pass from
Roethlisberger (Reed kick)
(0:35).

#### **SUPER BOWL XLII**

University of Phoenix Stadium, Glendale, Arizona February 3, 2008, Attendance: 71,101 N.Y. GIÁNTS 17, NEW ENGLAND 14-Eli Manning completed a 13-yard touchdown pass to Plaxico Burress with 35 seconds remaining as the Giants outlasted the previously undefeated Patriots. The Giants won their first Super Bowl in 17 years, and their third overall, while the Patriots joined the 1934 and 1942 Chicago Bears as the only teams to go undefeated in the regular season but lose their championship game. The Giants opened the game with a 16-play, 63yard drive that resulted in Lawrence Tynes' 32-yard field goal with 5:01 left in the first quarter. It was the longest game-opening drive in Super Bowl history. The Patriots responded as Laurence Maroney's 43-yard kickoff return sparked a 56-yard drive, capped by Maroney's 1-yard touchdown run to begin the second quarter. The Giants drove to the Patriots' 14 on their next possession, but Ellis Hobbs intercepted Manning's deflected pass to stymie the drive. The Giants had the last scoring opportunity of the half, but Ahmad Bradshaw was flagged 10 yards for illegally batting forward a fumble, which took the Giants out of fieldgoal range. The Patriots drove to the Giants' 25 to begin the third quarter, but on third down Michael Strahan sacked Tom Brady for a 6-yard loss. On fourth-and-13 from the Giants' 31, Brady attempted a deep pass that sailed out of the end zone. With 14:52 to play beginning from their own 20-yard line, Manning connected on a 45-yard pass over the middle to Kevin Boss. Moments later Steve Smith caught a 17-yard pass on third-and-4, and two plays later Manning found David Tyree open over the middle for a 5-yard touchdown for a 10-7 lead with

11:05 to play. After an exchange of punts, the Patriots took possession on their own 20-yard-line with 7:54 to play. Brady completed 8 of 11 passes on the 80-yard drive, none for more than 13 yards, capped by Randy Moss' 6-yard touchdown catch on third-and-goal with 2:42 to play. The Giants and Manning took possession on their own 17-yard-line with 2:39 left. Manning completed an 11-yard pass to Amani Toomer, and four plays later Brandon Jacobs gained 2 yards on fourth-and-1. Three plays later, faced with third-and-5 from their own 44 with 1:15 remaining, Manning dropped back to pass. He escaped the simultaneous grasps of Jarvis Green and Richard Seymour, spun away and then launched a pass deep down field. Tyree and Rodney Harrison both leapt for the ball, and Tyree caught the ball in midair and cradled it against his helmet while falling to the ground with Harrison draped all over him. The 32-yard reception to the Patriots' 24 gave the Giants a chance, and Smith's 12-yard catch on third-and-11 moments later put the ball at the Patriots' 13. On the next play, Burress caught a fade pass from Manning with 35 seconds left. The Patriots started from their own 26 with 29 seconds remaining, and on second down Jay Alford sacked Brady for a 10-yard loss. Brady's final two long pass attempts to Moss fell incomplete. Manning was 19 of 34 or 255 yards and 2 touchdowns, with 1 interception, and was named the game's most valuable player, one year after his brother. Pevton, won the award for the Colts. Brady was 29 of 48 for 266 yards and 1 touchdown. Wes Welker had 11 catches, which tied a Super Bowl record, for 103 yards. N.Y. Giants (NFC)

N.Y. Giants (NFC) 3 0 0 14 — 17 New England (AFC) 0 7 0 7 — 14 NYG — FG Tynes 32 (5:01)

NE — Maroney 1 run (Gostkowski kick) (14·57)

NYG — Tyree 5 pass from Manning (Tynes kick) (11:05)

E — Moss 6 pass from Brady (Gostkowski kick) (2:42)

NYG — Burress 13 pass from Manning (Tynes kick) (0:35)

# **SUPER BOWL XLI**

Dolphin Stadium, South Florida February 4, 2007, Attendance: 74,512 INDIANAPOLIS 29, CHICAGO 17—Peyton Manning passed for 247 yards and 1 touchdown as the Colts won their first Super Bowl in 36 years. The Colts outgained the Bears 430-265 in total yards and maintained a 38:04-21:56 edge in time of possession. Devin Hester opened the game with a 92yard kickoff return for a touchdown, the first time the Super Bowl began with a touchdown. Two possessions later, on third-and-10, Manning found Reggie Wayne wide open deep down the middle for a 53-yard touchdown to tie the score. A steady rain forced the teams to commit 4 first-quarter turnovers, and Hunter Smith mishandled the snap on the extra point, allowing the Bears to maintain a 7-6 lead. Later in the quarter, Thomas Jones' 52-yard run set up Rex Grossman's short touchdown pass to Muhsin Muhammad for a 14-6 lead. The Colts scored on back-to-back drives to begin the second quarter, capped by Dominic Rhodes' 1-yard run, for a 16-14 lead. To begin the second half, the Colts ran 7:34 off the clock with a 13-play, 56-yard drive that culminated with Adam Vinatieri's 24-yard field goal for a 19-14 lead. The teams then exchanged field goals, and the Bears forced a punt. On first-and-10 from the Bears' 38 with 11:59 to play, Grossman's pass intended for Muhammad was thrown high. Kelvin Hayden intercepted the pass, maneuvered up the far sideline while staying inbounds, and raced 56 yards for a touchdown. It was Havden's first-ever professional interception. Four plays later, Bob Sanders intercepted Grossman's deep pass. The Bears got the ball back twice, but never ran a play across midfield. Manning, who won the Pete Rozelle MVP award, was 25 of 38 for 247 yards and 1 touchdown, with 1 interception. Rhodes carried 21 times for 113 yards. Joseph Addai had 10 receptions for 66 yards. Grossman was 20 of 28 for 165 yards and 1 touchdown, with 2 interceptions. Jones rushed 15 times for 112 yards.

Indianapolis (AFC) 6 10 6 7 — 29 Chicago (NFC) 14 0 3 0 — 17

Chi— Hester 92 kickoff return

(Gould kick) (14:46)

Ind — Wayne 53 pass from Manning (mishandled hold) (6:50)

Chi— Muhammad 4 pass from

Grossman (Gould kick) (4:34)

Ind — FG Vinatieri 29 (11:17)

Ind — Rhodes 1 run

(Vinatieri kick) (6:09)

Ind — FG Vinatieri 24 (7:26)

Ind — FG Vinatieri 20 (3:16) Chi — FG Gould 44 (1:14)

Ind — Hayden 56 interception return

(Vinatieri kick) (11:44)

#### **SUPER BOWL XL**

Ford Field, Detroit, Michigan February 5, 2006, Attendance: 68,206 PITTSBURGH 21, SEATTLE 10-at Ford Field, attendance 68,206. The Steelers made three big plays on offense and played a bend-but-don't-break defense to win their record-tying fifth Super Bowl title. The Seahawks lost despite winning the turnover battle (2-1), having more total yards (396-339), and consuming more of the clock (33:02-26:58). The Seahawks crossed midfield on 9 of their 12 possessions, but scored just twice. Late in the first quarter, Darrell Jackson's 16-yard touchdown catch was nullified by pass interference. The Seahawks settled for Josh Brown's 47-yard field goal. With 3:58 left in the second quarter, faced with third-and-28 from the Seahawks' 40, Ben Roethlisberger eluded the rush, rolled left and threw a deep pass across field. Hines Ward outleaped Michael Boulware at the 3yard line for a 37-yard pass play. Two plays





later, on a broken play, Roethlisberger dove over left tackle and reached the goal line for a touchdown. The Seahawks reached the Steelers' 40 with 54 seconds left, but Matt Hasselbeck's third-and-6 pass fell incomplete and Brown's 54-yard field-goal attempt sailed wide right. On the second play of the second half. Willie Parker set a Super Bowl record with his 75-yard touchdown run over right tackle. Brown's 50-yard field-goal attempt sailed wide left on the next possession, and the Steelers drove to the Seahawks' 7. On third-and-6, Roethlisberger's pass to the right flat was intercepted by Kelly Herndon, who returned the ball a Super Bowl-record 76 yards to the Steelers' 20. Three plays later, Jerramy Stevens caught Hasselbeck's 16-yard touchdown pass to cut the deficit to 14-10 with 6:45 left in the third quarter. Early in the fourth quarter, the Seahawks drove to the Steelers' 19. On first down, Stevens caught an 18-yard pass, but a holding penalty nullified the catch and Ike Taylor intercepted Hasselbeck's pass a few plays later. Three plays later, Parker took a handoff and gave the ball to Antwaan Randle El on a reverse. Rolling to his right. Randle El fired a perfect 43-yard touchdown pass to Ward for a 21-10 lead with 8:56 to play. The Seahawks punted and then did not get the ball back until there was 1:51 remaining. Seattle reached the Steelers' 26 with 35 seconds left. From the Steelers' 23. Hasselbeck's fourth-and-7 pass to Stevens fell incomplete at the 2-vard line with three seconds remaining. Roethlisberger, who became the youngest quarterback to win the Super Bowl, was 9 of 21 for 123 yards, with 2 interceptions. Ward had 5 catches for 123 yards to earn the Pete Rozelle Trophy as the game's most valuable player. Hasselbeck was 26 of 49 for 273 yards and 1 touchdown, with 1 interception.

Sea— FG J. Brown 47 (0:22) Pit— Roethlisberger 1 run

(Reed kick) (1:55)
Pit — Parker 75 run
(Reed kick) (14:38)

Sea— Stevens 16 pass from Hasselbeck

(J. Brown kick) (6:45)

Pit — Ward 43 pass from Randle El (Reed kick) (8:56)

#### SUPER BOWL XXXIX

Alltel Stadium, Jacksonville, Florida February 6, 2005, Attendance: 78,125 NEW ENGLAND 24, PHILADELPHIA 21—Deion Branch had 11 receptions for 133 yards and the Patriots' defense forced 4 turnovers en route to becoming the eighth team to post consecutive Super Bowl titles. The Patriots matched the Dallas Cowboys (XXVII, XXVIII, and XXX) as the only team with three Super Bowl victories in the span of four seasons. The Eagles threatened first, driving to the Patriots' 8 late in the first quarter. On first down, Mike Vrabel sacked

the Eagles' Donovan McNabb for a 16-yard loss and, after a penalty overturned an interception, Rodney Harrison stepped in front of a pass for an interception at the Eagles' 4. Early in the second quarter the Eagles drove 81 yards, keyed by Todd Pinkston's 40-yard catch, and capped by McNabb's 6yard touchdown pass to L.J. Smith on thirdand-goal for a 7-0 lead. The Patriots responded by driving to the Eagles' 4, but Tom Brady fumbled on a fake handoff attempt and Darwin Walker recovered. Later in the quarter, a 29-yard punt by Dirk Johnson allowed the Patriots to drive just 37 yards, keyed by Branch's 7-yard catch on third-and-3, and capped by Brady's pass to David Givens on the right side of the end zone to tie the game with 1:10 left in the half. New England began the second half with a 9-play, 69-yard drive, including 4 receptions, 2 on third down, by Branch, and capped by Vrabel's 2-yard catch. The Eagles put together a 10-play, 74-yard drive later in the third quarter, keyed by Brian Westbrook's 4-yard catch on third-and-3, and followed on the next play by his 10-yard touchdown catch to tie the game. On the ensuing drive. Kevin Faulk caught screen passes of 13 and 14 yards, and had a 12yard run, and Corey Dillon capped the possession with a 2-yard run with 13:44 remaining for a 21-14 lead. The Patriots' defense forced a three-and-out, and Branch's 19yard catch set up Adam Vinatieri's 22-yard field goal with 8:40 to play. Tedy Bruschi intercepted McNabb's pass at the Patriots' 24 with 7:20 remaining. The Eagles forced a punt and, beginning at their own 21 with 5:40 to play, needed 13 plays to drive 79 yards, capped by McNabb's 30-yard touchdown pass on a post-pattern to Greg Lewis with 1:48 to play. Christian Fauria recovered the onside kick, but the Eagles' defense forced a punt. Dexter Reid downed Josh Miller's 32-yard punt at the Eagles' 4 with 46 seconds left, and Harrison intercepted McNabb's pass three plays later to clinch the title. Brady was 23 of 33 for 236 yards and 2 touchdowns. Branch earned MVP honors with his Super Bowl-record-tying 11 catches. McNabb was 30 of 51 for 357 yards and 3 touchdowns, with 3 interceptions. Terrell Owens had 9 receptions for 122 yards. New England (AFC) 0 7 7 10 — 24

Philadelphia (NFC) 0 7 7 7 — 21

Phi— Smith 6 pass from McNabb (Akers kick) (9:55)

NE— Givens 4 pass from Brady (Vinatieri kick) (1:10)

NE — Vrabel 2 pass from Brady (Vinatieri kick) (11:04)

Phi— Westbrook 10 pass from McNabb (Akers kick) (3:35) NE — Dillon 2 run (Vinatieri kick)

E — Dillon 2 run (Vinatieri kick) (13:44)

NE— FG Vinatieri 22 (8:40) Phi— G. Lewis 30 pass from Mo

G. Lewis 30 pass from McNabb (Akers kick) (1:48)

#### SUPER BOWL XXXVIII

Reliant Stadium, Houston, Texas February 1, 2004, Attendance: 71.525 NEW ENGLAND 32, CAROLINA 29-Adam Vinatieri kicked a 41-yard field goal with four seconds remaining as the Patriots won their second Super Bowl in three seasons. While it took a Super Bowl-record 26 minutes and 55 seconds for the first points to be scored, the teams combined for 868 vards (481 by New England) and the game also featured the highest scoring quarter (combined 37 points in the fourth). Vinatieri missed a 31-yard field goal on the Patriots' first possession, and had a 36-yard attempt blocked by Shane Burton with 6:00 left in the second guarter. But three plays later. Mike Vrabel sacked Jake Delhomme and forced him to fumble. Richard Seymour recovered at the Panthers' 20, and a 12yard scramble by Tom Brady on third-and-7 set up his 5-yard touchdown pass to Deion Branch with 3:05 left in the first half. The Panthers responded with an 8-play, 95-yard drive capped by Delhomme's 39-yard perfectly placed touchdown pass to Steve Smith with 1:07 left in the half. Delhomme beat the blitz by lofting the pass deep down the left sideline. Brady's 52-yard pass to Branch with 37 seconds left in the half set up David Givens' 5-yard touchdown catch with 18 seconds left. New England squibbed the ensuing kickoff and Kris Mangum returned it 12 yards to the Panthers' 47. A 21-yard run by Stephen Davis set up John Kasay's 50-yard field goal as the half expired for a 14-10 New England lead. Neither team scored in the third guarter, but Antowain Smith's 2-vard touchdown run two plays into the final quarter capped a 71-yard drive and gave the Patriots a 21-10 lead. Undaunted, Carolina scored on its next two possessions. First, Delhomme completed passes of 18 and 22 yards to Smith to set up DeShaun Foster's 33-yard touchdown run to cut the deficit to 21-16 with 12:39 to play. Carolina went for the 2point conversion, but Delhomme's pass was incomplete. New England marched to the Panthers' 9 with the ensuing kickoff, but Reggie Howard intercepted Brady's thirdand-goal pass in the end zone. Two plays later. Delhomme rolled left and fired a Super Bowl-record 85-yard touchdown pass to Muhammad for a 22-21 lead with 6:53 left. Once again, the Panthers went for 2 points and Delhomme's pass was incomplete. New England drove 68 yards on its next possession, with Givens catching a 25-yard pass and 18-yard pass on third-and-9, to set up Brady's 1-yard touchdown pass to Vrabel, who was lined up as a tight end. A direct snap to Kevin Faulk resulted in a 2-point conversion for a 29-22 lead with 2:51 left. Delhomme completed passes of 19 yards to Muhammad and 31 yards to Ricky Proehl before finding Proehl from 12 yards with the tying touchdown with 1:08 remaining. Kasay's ensuing kickoff went out of bounds, giving New England the ball at their own 40. Five plays later, faced with third-and-3 from





the Panthers' 40 with 14 seconds left, Brady fired a 17-yard pass to Branch to set up Vinatieri's Super Bowl-winning 41-yard field goal. Brady, who was named the Super Bowl most valuable player for the second time in his career, was 32 of 48 for 354 yards and 3 touchdowns, with 1 interception. Branch had 10 receptions for 143 yards. Delhomme was 16 of 33 for 323 yards and 3 touchdowns, and Muhammad had 4 catches for 140 yards.

Carolina (NFC) 0 10 0 19 — 29 New England (AFC) 0 14 0 18 — 32

NE — Branch 5 pass from Brady (Vinatieri kick) (3:05)

Car— Smith 39 pass from Delhomme (Kasay kick) (1:07)

NE — Givens 5 pass from Brady (Vinatieri kick) (0:18)

Car— FG Kasay 50 (0:00) NE— Smith 2 run (Vinatieri kick)

(14:49) Car— Foster 33 run (pass failed)

Car— Muhammad 85 pass from Delhomme (pass failed) (6:53)

NE — Vrabel 1 pass from Brady (Faulk run) (2:51)

Car— Proehl 12 pass from Delhomme (Kasay kick) (1:08)

NE — FG Vinatieri 41 (0:04)

#### **SUPER BOWL XXXVII**

Qualcomm Stadium, San Diego, CA January 26, 2003, Attendance: 67,603 TAMPA BAY 48. OAKLAND 21—The Buccaneers' defense intercepted 5 passes, 3 of which were returned for touchdowns, and recorded 5 sacks as Tampa Bay scored 34 unanswered points en route to its first Super Bowl victory. Charles Woodson intercepted Brad Johnson three plays into the game to give Oakland the ball at the Buccaneers' 36. But Simeon Rice sacked Rich Gannon on third down to force the Raiders to settle for Sebastian Janikowski's 40-yard field goal. On their next nine possessions, the Raiders registered just 2 first downs and did not run a play inside the Buccaneers' 40 as Tampa Bay scored the next 34 points. The Buccaneers answered Janikowski's field goal with Martín Gramatica's 31-yard boot to tie the game. An interception by Dexter Jackson set up Gramatica's go-ahead field goal early in the second quarter. Midway through the second quarter, a 25-yard punt return by Karl Williams and a 19-yard run by Michael Pittman led to Mike Alstott's 2-yard touchdown run. Late in the half, the Buccaneers drove 77 yards, aided by 3 defensive penalties and pass receptions of 16 and 12 yards by Alstott, to set up Brad Johnson's 5-yard touchdown pass to Keenan McCardell with 30 seconds left in the half, which gave Tampa Bay a 20-3 lead. With their first possession of the second half, the Buccaneers put together a 14-play, 89-yard drive that consumed 7:52 and was culminated by Johnson's 8-yard scoring toss to McCardell. Two plays later, Dwight Smith intercepted Gannon's pass and returned it 44 yards for

a touchdown and a 34-3 lead with 4:47 left in the third quarter. Tampa Bay scored 4 touchdowns in a span of 16:37. Jerry Porter's 39-yard touchdown catch in the back of the end zone made it 34-9. Less than three minutes later, Tim Johnson blocked Tom Tupa's punt. Eric Johnson caught the ball and dove into the end zone for a touchdown to cut the deficit to 34-15 with 14:16 remaining. The Buccaneers drove deep downfield again, but Tupa mishandled the snap for a field-goal attempt, allowing the Raiders to regain possession. Gannon hit Jerry Rice with a 48-yard touchdown pass with 6:06 left to trim the lead to 34-21. A 9-yard pass by Johnson to Alstott on third-and-7 allowed Tampa Bay to take another two minutes off the clock before Tupa punted with 2:44 remaining. On thirdand-18 from the Raiders' 29, Derrick Brooks intercepted Gannon's pass and raced 44 yards down the left sideline for a touchdown with 1:18 remaining to give Tampa Bay a commanding 41-21 lead. Smith intercepted a tipped pass and returned it 50 yards for a touchdown with two seconds left to finish the scoring. Johnson was 18 of 34 for 215 yards and 2 touchdowns, with 1 interception. Pittman had 29 carries for 124 yards. Gannon was 24 of 44 for 272 yards and 2 touchdowns, with a Super Bowl record 5 interceptions. Jackson, who had the first 2 interceptions, 1 of which led to the go-ahead field goal, was named the game's most valuable player

Oakland (AFC) 3 0 6 12 — 21 Tampa Bay (NFC) 3 17 14 14 — 48

Oak — FG Janikowski 40 (10:40) TB — FG Gramatica 31 (7:51)

TB — FG Gramatica 43 (11:16)
TB — Alstott 2 run (Gramatica kick)

(6:24)

TB — McCardell 5 pass from B. John-

son (Gramatica kick) (0:30)

TB — McCardell 8 pass from B. John-

 TB — McCardell 8 pass from B. Johnson (Gramatica kick) (5:30)

B — D. Smith 44 interception return (Gramatica kick) (4:47)

Oak — Porter 39 pass from Gannon (pass failed) (2:14)

Oak — É. Johnson 13 return of blocked punt (pass failed) (14:16) Oak — Rice 48 pass from Gannon

(pass failed) (6:06)

TB — Brooks 44 interception return (Gramatica kick) (1:18)

TB — D. Smith 50 interception return (Gramatica kick) (0:02)

#### **SUPER BOWL XXXVI**

Louisiana Superdome, New Orleans, LA February 3, 2002, Attendance: 72,922 NEW ENGLAND 20, ST. LOUIS 17—Adam Vinatieri's 48-yard field goal as time expired gave the New England Patriots their first Super Bowl title. The Rams outgained the Patriots 427-267 in total yards, but the Patriots forced 3 turnovers, which resulted in 17 points, while committing no turnovers. Jeff Wilkins' 50-yard field goal capped a 10-play, 48-yard drive midway through the first quar-

ter to give the Rams a 3-0 lead. The first turnover came with 8:49 left in the second quarter, when Ty Law stepped in front of an out-pattern pass intended for Isaac Bruce and raced 47 yards untouched down the left sideline into the end zone. Late in the first half, Kurt Warner completed a 15-yard pass to Ricky Proehl to the Patriots' 40, but Antwan Harris forced Proehl to fumble and Terrell Buckley recovered. Five plays later, Tom Brady's 8-yard touchdown pass to David Patten with 31 seconds left in the quarter gave New England a 14-3 halftime lead. Late in the third quarter, Torry Holt slipped coming off the line of scrimmage, and Otis Smith intercepted Warner's pass and returned it 30 yards to the Rams' 33 to set up Vinatieri's 37-yard field goal and a 17-3 lead. The Rams responded by driving to the Patriots' 3. On fourth-and-goal, Warner scrambled, was tackled by Roman Phifer, and fumbled. Tebucky Jones picked up the ball and raced the length of the field for an apparent touchdown, but the play was negated by Willie McGinest's holding penalty. Warner scored two plays later to trim the deficit to 17-10 with 9:31 left. The Patriots went three and out on their next two possessions, giving the Rams the ball on their 45yard-line with 1:51 left. Warner completed an 18-yard pass to Az-Zahir Hakim and an 11yard pass to Yo Murphy before connecting on a 26-yard touchdown pass to Proehl with 1:30 left to tie the game. Operating without any time outs, Brady completed 3 short passes to J.R. Redmond to reach the Patriots' 41 with 33 seconds left. After an incompletion, Brady completed 23- and 16-yard passes to Troy Brown and Jermaine Wiggins, respectively, to reach the Rams' 30, and then spiked the ball with 7 seconds remaining. Vinatieri drilled the 48-yard fieldgoal attempt, marking the first time in Super Bowl history the game had been won on the final play. Brady, who earned most valuable player honors, was 16 of 27 for 145 yards and 1 touchdown. Warner was 28 of 44 for 365 yards and 1 touchdown, with 2 interceptions.

St. Louis (NFC) 3 0 0 14 - 17 New England (AFC) 0 14 3 3 - 20

StL — FG Wilkins 50 (3:10) NE — Law 47 interception return

(Vinatieri kick) (8:49)

NE — Patten 8 pass from Brady

(Vinationi kick) (0:21)

(Vinatieri kick) (0:31)
NE — FG Vinatieri 37 (1:18)

StL — Warner 2 run (Wilkins kick) (9:31)

StL — Proehl 26 pass from Warner (Wilkins kick) (1:30)

NE — FG Vinatieri 48 (0:00)

### **SUPER BOWL XXXV**

Raymond James Stadium, Tampa Bay, Florida January 28, 2001, Attendance: 71,921 BALTIMORE 34, N.Y. GIANTS 7—The Ravens' defense completed a dominating season by permitting just 152 yards, forcing 5 turnovers, recording 4 sacks, and not allowing an offensive touchdown en route to



# -

# SUPER BOWL SUMMARIES

the franchise's first Super Bowl victory. Jermaine Lewis' punt return into Giants' territory midway through the first quarter was followed two plays later by Trent Dilfer's 38yard touchdown pass to Brandon Stokley, which gave the Ravens a 7-0 lead. Early in the second quarter, Jessie Armstead intercepted a short pass by Dilfer and returned it 43 yards for a touchdown, but the play was nullified by a penalty. Dilfer's 36-yard pass to Qadry Ismail in the second quarter set up Matt Stover's 47-yard field goal with 1:48 left in the half. Tiki Barber's 27-yard run gave the Giants their deepest penetration of the game, to the Ravens' 29, but Chris McAlister intercepted Kerry Collins' pass on the next play to preserve a 10-0 lead. In the third quarter, Duane Starks stepped in front of Amani Toomer and intercepted Collins' pass. Starks returned it 49 yards untouched for a 17-0 lead. The Giants immediately cut the lead to 10 points when Ron Dixon returned the ensuing kickoff 97 yards for a touchdown. However, Jermaine Lewis then matched Dixon's kickoff return as he cut across the field and raced 84 yards for a 24-7 lead with 3:13 left in the third quarter. The 3 touchdowns in 36 seconds were a Super Bowl record. The Giants gained just 1 first down on their final four possessions. Jamal Lewis' 3-yard touchdown run midway through the fourth quarter gave Baltimore a 31-7 lead, and Robert Bailey recovered Dixon's fumble on the ensuing kickoff return to set up Stover's 34-yard field goal with 5:27 remaining to finish the scoring. Dilfer completed 12 of 25 passes for 153 yards and 1 touchdown. Jamal Lewis had 27 carries for 102 yards. Collins was 15 of 39 for 112 yards, with 4 interceptions. Ray Lewis was named Super Bowl most valuable play-

Baltimore (AFC) 7 3 14 10 — 34 N.Y. Giants (NFC) 0 0 7 0 — 7

Bal — Stokley 38 pass from Dilfer (Stover kick) (6:50)

Bal — FG Stover 47 (1:41)

Bal — Starks 49 interception return (Stover kick) (3:49)

NYG — Dixon 97 kickoff return (Daluiso kick) (3:31)

Bal — Je. Lewis 84 kickoff return (Stover kick) (3:13)

Bal — Ja. Lewis 3 run (Stover kick) (8:45)

Bal — FG Stover 34 (5:27)

#### SUPER BOWL XXXIV

Georgia Dome, Atlanta, Georgia January 30, 2000, Attendance: 72,625 ST. LOUIS 23, TENNESSEE 16—Mike Jones tackled Kevin Dyson at the 1-yard line as time expired, preserving the Rams' first-ever Super Bowl title. The Rams drove inside the Titans' 20 with each of their first six possessions, but compiled just 3 field goals and 1 touchdown to take a 16-0 lead. Holder Mike Horan's bobbled snap averted a 35-yard field-goal attempt to conclude that Rams' first drive. The Titans responded with a 42-yard drive, their longest of the half, but

Al Del Greco missed a 47-yard attempt. Jeff Wilkins added 3 field goals and missed a 34-yard attempt while the Titans did not threaten the rest of the half, giving the Rams a 9-0 lead at intermission despite outgaining the Titans in total yards (294-89). Tennessee drove 43 yards with the second half's opening kickoff, but Todd Lyght blocked Del Greco's 47-yard attempt to keep the Titans off the board. Kurt Warner's 31-vard pass to Isaac Bruce keved the ensuing drive that was capped by Warner's 9-yard touchdown pass to Torry Holt with 7:20 left in the third quarter to give the Rams a 16-0 lead. The Titans responded with touchdown drives in excess of seven minutes on each of their next two possessions. Steve McNair's 23-yard scramble set up Eddie George's 1-vard run in the final minute of the third quarter. McNair's 2-point conversion pass to Frank Wycheck was incomplete, but the Titans' defense forced a punt and the offense drove 79 yards in 13 plays, highlighted by 21-yard passes from McNair to Isaac Byrd and Jackie Harris, and capped by George's 2-yard run to cut the deficit to 16-13 with 7:21 remaining. The Rams once again failed to get a first down, and following a punt, the Titans needed just 28 yards to set up Del Greco's game-tying 43-yard kick with 2:12 left. On the next play from scrimmage, Warner fired a deep pass down the right sideline to Bruce, who caught the ball at the Titans' 38, cut toward the inside, and outran the defense to the end zone to give the Rams a 23-16 lead with 1:54 left. The Titans drove downfield, and McNair avoided a sack and completed a 16yard pass to Kevin Dyson at the Rams' 10 with six seconds remaining. With no timeouts, McNair attempted a quick pass to a slanting Dyson, who caught the ball in stride at the Rams' 3. However, Jones reacted quickly and stepped up to tackle Dyson at the 1-yard line as time expired. Warner, who was named the game's most valuable player, was 24 of 45 for a Super Bowl-record 414 yards and 2 touchdowns. Bruce had 6 catches for 162 yards, and Holt had 7 for 109 yards. McNair was 22 of 36 for 214 yards. The Titans were the first team in Super Bowl history to come back from a 16point deficit. St. Louis (NFC) 3 6 7 7 - 23

Tennessee (AFC) 0 0 6 10 — 16

StL — FG Wilkins 27 (3:00) Stl — FG Wilkins 29 (4:16)

StL — FG Wilkins 29 (4:16) StL — FG Wilkins 28 (0:15)

Ten

Stl

StL — Holt 9 pass from Warner (Wilkins kick) (3:59) Ten — George 1 run (pass failed)

(0:14) Ten — George 2 run (Del Greco ki

n — George 2 run (Del Greco kick) (7:21)

FG Del Greco 43 (2:12)Bruce 73 pass from Warner (Wilkins kick) (1:54)

#### SUPER BOWL XXXIII

Pro Player Stadium, South Florida January 31, 1999, Attendance: 74,803 DENVER 34, ATLANTA 19-John Elway, in his last game, passed for 336 yards and ran for a touchdown to earn most valuable player honors as the Broncos became the first AFC team to win consecutive Super Bowls since the Steelers won XIII and XIV. A 25yard pass interference penalty on Ray Crockett assisted the Falcons' nine-play. 48-yard game-opening drive that was capped by Morten Andersen's 32-yard field goal. Elway's 41-yard pass to Rod Smith kept alive Denver's ensuing drive and led to Howard Griffith's 1-yard touchdown run. Ronnie Bradford's interception and return to the Broncos' 35 late in the first quarter gave Atlanta excellent field position, However, Jamal Anderson was stopped for no gain on third-and-1 and thrown for a 2-yard loss on fourth down. Denver capitalized on its defensive effort with Jason Elam's 26-yard field goal. The Falcons responded by driving to the Broncos' 8, but Andersen's 26yard field-goal attempt sailed wide right and on the next play, Elway fired an 80-yard touchdown pass to Smith to turn a possible 10-6 game into a 17-3 Broncos lead. Andersen's 28-yard field goal and 2 misses by Elam on the Broncos' first two second-half possessions gave Atlanta an opportunity to climb back into the game. However, Darrien Gordon dashed the Falcons' hopes with interceptions on consecutive possessions inside the Broncos' 20 to stop drives and set up Broncos touchdowns. Gordon returned the first interception, on a tipped pass, 58 vards to the Falcons' 24 to set up Griffith's second touchdown five plays later, and picked the second pass off at the Broncos' 2 and returned it 50 yards. Terrell Davis turned a short pass into a 39-yard gain, and Elway scored two plays later to give Denver a 31-6 lead. Tim Dwight returned the ensuing kickoff for a touchdown, and, after a field goal by Elam, the Falcons' offense scored with 2:04 remaining on Chandler's 3-yard pass to Terance Mathis. Byron Chamberlain recovered the ensuing onside kick, but Tyrone Braxton recovered Anderson's fumble at the Falcons' 33 with 1:30 remaining to ice the game. The Falcons drove inside the Broncos' 30 seven times, but tallied just 1 touchdown and 2 field goals, throwing 2 interceptions, missing 1 field goal, and turning the ball over 1 time on downs during the other possessions. Elway was 18 of 29 for 336 yards and 1 touchdown, with 1 interception. Davis had 25 carries for 102 yards. Smith had 5 receptions for 152 yards. Chandler was 19 of 35 for 219 yards and 1 touch-

Denver (AFC) 7 10 0 17 — 34 Atlanta (NFC) 3 3 0 13 — 19

Atl — FG Andersen 32 (9:35)
Den — Griffith 1 run (Elam kick) (3:55)

Den — FG Elam 26 (9:17) Den — R. Smith 80 pass from Elway

(Elam kick) (4:54) Atl — FG Andersen 28 (2:25)

down, with 3 interceptions.





Den — Griffith 1 run (Elam kick) (14:56) Den — Elway 3 run (Elam kick) (11:20)

Dwight 94 kickoff return (Ander-

sen kick) (11:01) Den — FG Elam 37 (7:08)

Atl

Atl — Mathis 3 pass from Chandler (pass failed) (2:04)

#### **SUPER BOWL XXXII**

Qualcomm Stadium, San Diego, California January 25, 1998, Attendance: 68.912 DENVER 31, GREEN BAY 24-Terrell Davis rushed for 157 yards and a Super Bowl-record 3 touchdowns to lead the Broncos to their first NFL championship and break the NFC's streak of Super Bowl victories at 13. The defending Super Bowl champion Packers took the opening kickoff and marched 76 vards in just over four minutes. scoring the first points on Brett Favre's 22yard touchdown pass to Antonio Freeman. The Broncos responded with a 10-play, 58yard drive capped by Davis' 1-yard run to tie the game. Tyrone Braxton intercepted Favre two plays later, and John Elway scored on a third-and-goal play to begin the second quarter. Steve Atwater forced Favre to fumble three plays later, and Neil Smith recovered at the Packers' 33. Jason Elam converted a 51-yard field goal, the second longest in Super Bowl history, to give the Broncos a 17-7 lead with 12:21 left in the half. After an exchange of punts, the Packers produced a 17-play, 95-yard drive that consumed 7:26 and finished with Favre's 6vard touchdown pass to Mark Chmura on third-and-5 with 12 seconds left in the half. Tyrone Williams forced and recovered Davis' fumble at the Broncos' 26 on the first play from scrimmage in the second half. However, the Broncos' defense kept the Packers out of the end zone as Ryan Longwell's 27-yard field goal tied the game with 11:59 left in the third quarter. After another exchange of punts, Elway's 36-yard pass to Ed McCaffrey keyed a 13-play, 92-yard drive capped by Davis' 1-yard touchdown run with 34 seconds left in the third quarter. Tim McKyer recovered Freeman's fumble at the Packers' 22 on the ensuing kickoff return, giving the Broncos a golden opportunity, but Eugene Robinson intercepted Elway's pass in the end zone on the next play. Sparked by Robinson's play, the Packers took just four plays, three on passes to Freeman, to score the tying touchdown with 13:32 remaining. Each defense stiffened, forcing two punts, but the Broncos got great field position following Craig Hentrich's 39yard punt to the Packers' 49 with 3:27 left and the score tied 24-24. Davis rushed for 2 yards on the first play, but Darrius Holland's 15-yard facemask penalty moved the ball to the Packers' 32. Elway threw a 23-yard pass to Howard Griffith two plays later, and after a holding penalty, Davis rushed 17 yards to the Packers' 1 with 1:47 left. After a timeout, Davis waltzed into the end zone to give Denver a 31-24 lead with 1:45 remaining Freeman returned the kickoff 22 yards

to the Broncos' 30, and Favre completed

22- and 13-yard screen passes to Dorsey Levens to reach the Broncos' 35 with 1:04 left. But after a 4-yard pass to Levens and incompletions to Freeman and Brooks, John Mobley knocked away Favre's pass to Chmura with 32 seconds left to give the Broncos the Vince Lombardi Trophy. Elway was 12 of 22 for 123 yards, with 1 interception. Favre was 25 of 42 for 256 yards and 1 touchdown, with 1 interception. Freeman had 9 receptions for 126 yards. Davis was named the game's most valuable player. Green Bay (NFC) 7 7 3 7 - 24 Denver (AFC) 7 10 7 7 - 31

Denver (AFC) 7 10 7 7 - 3
GB — Freeman 22 pass from Favre
(Longwell kick) (10:58)

Den — Davis 1 run (Elam kick) (5:39)
Den — Elway 1 run (Elam kick) (14:55

Den — Elway 1 run (Elam kick) (14:55) Den — FG Elam 51 (12:21)

GB — Chmura 6 pass from Favre (Longwell kick) (0:12)

GB — FG Longwell 27 (11:59)
Den — Davis 1 run (Elam kick) (0:34)

 Freeman 13 pass from Favre (Longwell kick) (13:32)

Den — Davis 1 run (Elam kick) (1:45)

#### SUPER BOWL XXXI

Louisiana Superdome, New Orleans, LA January 26, 1997, Attendance: 72,301 GREEN BAY 35, NEW ENGLAND 21— Desmond Howard returned a kickoff 99 yards for a touchdown and Brett Favre passed for 2 touchdowns and ran for a score as the Packers won their first Super Bowl in twenty-nine years. Howard, en route to garnering the MVP trophy, equaled a Super Bowl record with 244 total return yards. It was Favre's arm that struck first, as he hit Andre Rison for a 54-yard touchdown pass on the Packers' second play from scrimmage to take a 7-0 lead. Two plays later Doug Evans made a diving interception of Drew Bledsoe's pass at the 28-yard line, setting up Chris Jacke's field goal and giving the Packers a 10-0 lead just 6:18 into the Super Bowl. The Patriots answered with touchdowns on their next two possessions. Craig Newsome's pass interference penalty set up the first touchdown and a 44-yard completion from Bledsoe to Terry Glenn preceding Ben Coates' touchdown gave New England its first and only lead. The 24 combined first quarter points were the most in Super Bowl history. Green Bay struck again 56 seconds into the second guarter as Favre hit Antonio Freeman with a Super Bowl-record 81-yard touchdown bomb. Jacke booted his second field goal on Green Bay's next possession. After a Mike Prior interception. Favre orchestrated a 74yard, nearly 6-minute drive that concluded with a diving Favre touching the ball against the pylon to give Green Bay a 27-14 halftime lead. Curtis Martin brought the Patriots to within a score by running in from 18 yards out with 3:27 left in the third quarter. But Howard broke the Patriots' spirit by returning the ensuing kickoff a Super Bowl-record 99 yards. Favre found Mark Chmura for the 2-point conversion to finish the scoring. Bledsoe was intercepted twice in the fourth quarter as the Patriots never crossed mid-field in 4 fourth-quarter possessions. Reggie White set a Super Bowl record with 3 sacks. Favre completed 14 of 27 passes for 246 yards, with no interceptions. Bledsoe completed 11 more passes than Favre, but for just 7 more yards, and threw 4 interceptions.

New England (AFC) 14 0 7 0 — 21 Green Bay (NFC) 10 17 8 0 — 35

GB — Rison 54 pass from Favre
(Jacke kick) (11:28)
GB — FG Jacke 37 (8:42)

NE — Byars 1 pass from Bledsoe (Vinatieri kick) (6:35)

NE — Coates 4 pass from Bledsoe

(Vinatieri kick) (2:33)
GB — Freeman 81 pass from Favi

GB — Freeman 81 pass from Favre (Jacke kick) (14:04)

GB — FG Jacke 31 (8:15)

GB — Favre 2 run (Jacke kick) (1:11)

NE — Martin 18 run (Vinatieri kick)

(3:27)

GB — Howard 99 kickoff return (Chmura pass from Favre) (3:10)

#### **SUPER BOWL XXX**

Sun Devil Stadium, Tempe, Arizona January 28, 1996, Attendance: 76,347 DALLAS 27, PITTSBURGH 17-Cornerback Larry Brown's 2 interceptions led to 14 second-half points and helped lift the Cowboys to their third Super Bowl victory in the last four seasons and their record-tying fifth title overall. Brown's interceptions foiled the comeback efforts of the Steelers, and earned him the Pete Rozelle Trophy as the game's most valuable player. Dallas scored on each of its first three possessions, taking a 13-0 lead on Troy Aikman's 3-yard touchdown pass to Jay Novacek and a pair of field goals by Chris Boniol. Neil O'Donnell's 6-yard touchdown pass to Yancey Thigpen 13 seconds before halftime pulled Pittsburgh within 6 points, and the Steelers had the ball near midfield midway through the third quarter. But O'Donnell's third-down pass was intercepted by Brown at the Cowboys' 38-yard line, and his 44-yard return carried to Pittsburgh's 18. After Aikman's 17-vard completion to Michael Irvin, Emmitt Smith ran 1 yard for the touchdown that put Dallas ahead again by 13 points. The Steelers rallied, though, behind Norm Johnson's 46-yard field goal, a successful surprise onside kick, and Byron (Bam) Morris' 1-yard touchdown run with 6:36 to play in the game. And when they forced a punt and took possession at their own 32-yard line trailing only 20-17 with 4:15 remaining, it appeared they might have a chance to break the NFC's recent domination in the Super Bowl. But on second down, Brown struck again, intercepting O'Donnell's pass at the 39 and returning it 33 yards to the 6. Two plays later, Smith barreled over from 4 yards out for the clinching touchdown with 3:43 to go. Pittsburgh limited the Cowboys' powerful running game to only 56 yards and





enjoyed a whopping 201-61 advantage in total yards in the second half, but could not overcome the 3 interceptions (another came on the game's final play) thrown by O'Donnell, the NFL's career leader for fewest interceptions per pass attempt. In all, O'Donnell completed 28 of 49 passes for 239 yards. Morris rushed for a game-high 73 yards on 19 carries. For Dallas, Aikman completed 15 of 23 pass attempts for 209 yards. The Cowboys' victory was the twelfth in a row for NFC teams over AFC teams in the Super Bowl.

Dallas (NFC) 10 3 7 7 — 27 Pittsburgh (AFC) 0 7 0 10 — 17

Dal — FG Boniol 42 (12:05)

Dal — Novacek 3 pass from Aikman (Boniol kick) (5:23)

Dal — FG Boniol 35 (6:03)

Pit — Thigpen 6 pass from O'Donnell (N. Johnson kick) (0:13)

Dal — E. Smith 1 run (Boniol kick) (6:42)

Pit — FG N. Johnson 46 (11:20)

Pit — Morris 1 run (N. Johnson kick) (6:36)

Dal — E. Smith 4 run (Boniol kick) (3:43)

#### **SUPER BOWL XXIX**

Joe Robbie Stadium, South Florida January 29, 1995, Attendance: 74,107 SAN FRANCISCO 49, SAN DIEGO 26-Steve Young passed for a record 6 touchdowns, and the 49ers became the first team to win five Super Bowls when they routed the Chargers. Young, the game's most valuable player, directed an explosive offense that generated 7 touchdowns. 28 first downs, and 455 total yards. He completed 24 of 36 passes for 325 yards, and broke the record of 5 touchdown passes set by former 49ers quarterback Joe Montana in Super Bowl XXIV. San Francisco wasted little time scoring, taking the lead for good on Young's 44-yard touchdown pass to Jerry Rice only three plays and 1:24 into the game. The next time they had the ball, the 49ers marched 79 yards in four plays, taking a 14-0 lead when Young teamed with running back Ricky Watters on a 51-yard touchdown pass with 10:05 still to play in the opening period. San Diego then put together its most impressive possession of the game, a 13-play, 78-yard drive that consumed more than 7 minutes and was capped by Natrone Means' 1-yard touchdown run, to cut its deficit to 14-7 late in the quarter. But San Francisco countered with a 70-yard drive of its own, and Young's 5-vard touchdown pass to full-William Floyd made 21-7. Young's fourth touchdown pass of the half, 8 yards to Watters 4:44 before halftime, increased the advantage to 28-7, and the Chargers could get no closer than 18 points after that. Watters, who ran 9 yards for a touchdown in the third quarter, equaled the Super Bowl record with 3 touchdowns. Rice also scored 3 touchdowns (the second time in his career he'd done that in a Super Bowl) while catching 10 passes for 149 yards. He established career records for receptions, yards, and touchdowns in a Super Bowl. Young, who scrambled 21 yards and 15 yards to set up touchdowns in the first half, was the game's leading rusher with 49 yards on 5 carries. San Diego's Means, who rushed for 1,350 yards during the regular season, was limited to 33 yards on 13 attempts. Chargers quarterback Stan Humphries completed 24 of 49 passes for 275 yards. Rookie Andre Coleman became only the third player in Super Bowl history to return a kickoff for a touchdown, going 98 yards in the third quarter. The 75 points scored by the two teams established another record, breaking the previous mark of 69 set in Dallas' 52-17 victory over Buffalo in XXVII. The 49ers' victory was the eleventh straight for NFC teams over AFC teams in the Super Bowl.

San Diego (AFC) 7 3 8 8 — 26 San Francisco (NFC) 14 14 14 7 — 49

 Rice 44 pass from S. Young (Brien kick) (13:36)

SF — Watters 51 pass from S. Young (Brien kick) (10:05)

SD — Means 1 run (Carney kick)

(2:44)

SF — Floyd 5 pass from S. Young (Brien kick) (13:02)

SF — Watters 8 pass from S. Young (Brien kick) (4:44)

SD — FG Carney 31 (1:44)

SF — Watters 9 run (Brien kick) (9:35)

SF — Rice 15 pass from S. Young (Brien kick) (3:18)

SD — Coleman 98 kickoff return (Seay pass from Humphries) (3:01)

F — Rice 7 pass from S. Young (Brien kick) (13:49)

SD — Martin 30 pass from Humphries (Pupunu pass from Humphries) (2:25)

#### SUPER BOWL XXVIII

Georgia Dome, Atlanta, Georgia January 30, 1994, Attendance: 72,817 DALLAS 30, BUFFALO 13—Emmitt Smith rushed for 132 yards and 2 second-half touchdowns to power the Cowboys to their second consecutive NFL title. By winning, Dallas joined San Francisco and Pittsburgh as the only franchises with four Super Bowl victories. The Bills, meanwhile, extended a dubious string by losing in the Super Bowl for the fourth consecutive year. To win, the Cowboys had to rally from a 13-6 halftime deficit. Buffalo had forged its lead on Thurman Thomas' 4-yard touchdown run and a pair of field goals by Steve Christie, including a 54-yard kick, the longest in Super Bowl history. But just 55 seconds into the second half, Thomas was stripped of the ball by Dallas defensive tackle Leon Lett. Safety James Washington recovered and weaved his way 46 yards for a touchdown to tie the game at 13-13. After forcing the Bills to punt, the Cowboys began their next possession on their 36-yard line and Smith,

the game's most valuable player, took over. He carried 7 times for 61 yards on the ensuing 8-play, 64-yard drive, capping the march with a 15-yard touchdown run to give Dallas the lead for good with 8:42 remaining in the third quarter. Early in the fourth quarter, Washington intercepted Jim Kelly's pass and returned it 12 yards to Buffalo's 34. A penalty moved the ball back to the 39, but Smith carried twice for 10 yards and caught a screen pass for 9, and quarterback Trov Aikman completed a 16-yard pass to Alvin Harper to give the Cowboys a first-and-goal at the 6. Smith took it from there, cracking the end zone on fourth-and-goal from the 1 to put Dallas ahead 27-13 with 9:50 remaining. Eddie Murray's third field goal, from 20 yards with 2:50 left, ended any doubt about the game's outcome. Smith had 30 carries in all, with 19 of his attempts and 92 yards coming after intermission. Washington, normally a reserve who played most of the game because the Cowboys used five defensive backs to combat the Bills' No-Huddle offense, had 11 tackles and forced another fumble by Thomas in the first quarter. Aikman completed 19 of 27 passes for 207 yards. Buffalo's Kelly completed a Super Bowl-record 31 passes in 50 attempts for 260 yards. Dallas, the first team in NFL history to begin the regular season 0-2 and go on to win the Super Bowl, also became the fifth to win back-to-back titles, following Green Bay, Miami, Pittsburgh (the Steelers did it twice), and San Francisco. Buffalo became the third team, along with Minnesota and Denver, to lose four Super Bowls. The Cowboys' victory was the tenth in succession for the NFC over the AFC.

Dallas (NFC) 6 0 14 10 — 30 Buffalo (AFC) 3 10 0 0 — 13

Dal — FG Murray 41 (12:41) Buf — FG Christie 54 (10:19)

Dal — FG Murray 24 (3:55)
Buf — Thomas 4 run (Christie kick)

ur — Thomas 4 run (Christie kick (12:26)

Buf — FG Christie 28 (0:00)
Dal — Washington 46 fumbl

 Washington 46 fumble return (Murray kick) (14:05)

Dal — E. Smith 15 run (Murray kick) (8:42)

al — E. Smith 1 run (Murray kick) (9:50)

Dal — FG Murray 20 (2:50)

# **SUPER BOWL XXVII**Rose Bowl, Pasadena, California

January 31, 1993, Attendance: 98,374

DALLAS 52, BUFFALO 17—Troy Aikman
passed for 4 louchdowns, Emmitt Smith
rushed for 108 yards, and the Cowboys
converted 9 turnovers into 35 points while
coasting to the victory. Dallas' win was its
third in its record sixth Super Bowl appearance: the Bills became the first team to drop
three in succession. Buffalo led 7-0 until the
first 2 of its record number of turnovers
helped the Cowboys take the lead for good
late in the opening quarter. First, Dallas
safety James Washington intercepted Jim
Kelly's pass and returned it 13 yards to the



Bills' 47, setting up Aikman's 23-yard touchdown pass to tight end Jay Novacek with 1:36 remaining in the period. On the next play from scrimmage, Kelly was sacked by Charles Haley and fumbled at the Bills' 2yard line where the Cowboys' Jimmie Jones picked up the loose ball and ran 2 yards for a touchdown. Dallas, which recovered 5 fumbles and intercepted 4 passes, struck just as quickly late in the first half, when Aikman tossed 19- and 18-yard touchdown passes to Michael Irvin 18 seconds apart to give the Cowboys a 28-10 lead at intermission. The second score was set up when Bills running back Thurman Thomas lost a fumble at his 19-yard line. Buffalo scored for the last time when backup quarterback Frank Reich, playing because Kelly was injured while attempting to pass midway through the second quarter, threw a 40-yard touchdown pass to Don Beebe on the final play of the third period to trim the deficit to 31-17. But Dallas put the game out of reach by scoring three times in a span of 2:33 of the fourth quarter. Aikman, the game's most valuable player, completed 22 of 30 passes for 273 yards. The victory was the ninth in succession for the NFC over the AFC.

Buffalo (AFC) 7 3 7 0 - 17 Dallas (NFC) 14 14 3 21 - 52

Thomas 2 run (Christie kick) Buf (10.00)

Dal Novacek 23 pass from Aikman (Elliott kick) (1:36)

Dal J. Jones 2 fumble recovery

return (Elliott kick) (1:21) Buf FG Christie 21 (3:24)

Dal Irvin 19 pass from Aikman (Elliott kick) (1:54)

Dal Irvin 18 pass from Aikman (Elliott kick) (1:36)

Dal FG Flliott 20 (8:21)

 Beebe 40 pass from Reich Buf (Christie kick) (0:00)

Harper 45 pass from Aikman Dal (Elliott kick) (10:04)

Dal E. Smith 10 run (Elliott kick) (8:12)

Norton 9 fumble recovery return Dal (Elliott kick) (7:31)

# **SUPER BOWL XXVI**

Metrodome, Minneapolis, Minnesota January 26, 1992, Attendance: 63,130 WASHINGTON 37, BUFFALO 24-Mark Rypien passed for 292 yards and 2 touchdowns as the Redskins overwhelmed the Bills to win their third Super Bowl in the past 10 years. Rypien, the game's most valuable player, completed 18 of 33 passes, including a 10-yard scoring strike to Earnest Byner and a 30-yard touchdown to Gary Clark. The latter came late in the third quarter after Buffalo had trimmed a 24-0 deficit to 24-10, and effectively put the game out of reach. Washington went on to lead by as much as 37-10 before the Bills made it close with a pair of touchdowns in the final six minutes. Though the Redskins struggled early, converting their first three drives inside the Bills' 20-yard line into only 3

points, they built a 17-0 halftime lead. And they made it 24-0 just 16 seconds into the second half, after Kurt Gouveia intercepted Buffalo quarterback Jim Kelly's pass on the first play of the third quarter and returned it 23 yards to the Bills' 2. One play later, Gerald Riggs scored his second touchdown of the game to make it 24-0. Kelly, forced to bring Buffalo from behind, completed 28 of a Super Bowl-record 58 passes for 275 vards and 2 touchdowns, but was intercepted 4 times. Bills running back Thurman Thomas, who had an AFC-high 1,407 yards rushing and an NFL-best 2,038 total yards from scrimmage during the regular season, ran for only 13 yards on 10 carries and was limited to 27 yards on 4 receptions. Clark had 7 catches for 114 yards and Art Monk added 7 for 113 for the Redskins, who amassed 417 yards of total offense while limiting the explosive Bills to 283. Washington's Joe Gibbs became only the third head coach to win three Super Bowls.

Washington (NFC) 0 17 14 6 - 37 Buffalo (AFC) 0 0 10 14 - 24

 FG Lohmiller 34 (13:02) Was

Byner 10 pass from Rypien Was (Lohmiller kick) (9:54)

Was Riggs 1 run (Lohmiller kick) (7:17)

Riggs 2 run (Lohmiller kick) Was (14:44)

Buf FG Norwood 21 (11:59)

Buf Thomas 1 run (Norwood kick) (5:58)

Was Clark 30 pass from Rypien

(Lohmiller kick) (1:24) Was FG Lohmiller 25 (14:54)

Was FG Lohmiller 39 (11:36) Buf Metzelaars 2 pass from Kelly (Norwood kick) (5:59)

Beebe 4 pass from Kelly (Norwood kick) (3:55)

# SUPER BOWL XXV

Tampa Stadium, Tampa Bay, Florida January 27, 1991, Attendance: 73,813 NEW YORK GIANTS 20, BUFFALO 19-The NFC champion New York Giants won their second Super Bowl in five years with a 20-19 victory over AFC titlist Buffalo. New York, employing its ball-control offense, had possession for 40 minutes, 33 seconds, a Super Bowl record. The Bills, who scored 95 points in their previous two playoff games leading to Super Bowl XXV, had the ball for less than eight minutes in the second half and just 19:27 for the game. Fourteen of New York's 73 plays came on its initial drive of the third quarter, which covered 75 yards and consumed a Super Bowlrecord 9:29 before running back Ottis Anderson ran 1 yard for a touchdown. Giants quarterback Jeff Hostetler kept the long drive going by converting three thirddown plays-an 11-yard pass to running back David Meggett on third-and-eight, a 14-yard toss to wide receiver Mark Ingram on third-and-13, and a 9-yard pass to Howard Cross on third-and-four-to give New York a 17-12 lead in the third quarter. Buffalo jumped to a 12-3 lead midway through the second quarter before Hostetler completed a 14-yard scoring strike to wide receiver Stephen Baker to close the score to 12-10 at halftime. Buffalo's Thurman Thomas ran 31 yards for a touchdown on the opening play of the fourth quarter to help Buffalo recapture the lead 19-17. Matt Bahr's 21-yard field goal gave the Giants a 20-19 lead, but Buffalo's Scott Norwood had a chance to win the game with seconds remaining before his 47-yard field-goal attempt sailed wide right. Hostetler completed 20 of 32 passes for 222 yards and 1 touchdown. Anderson rushed 21 times for 102 yards and 1 touchdown to capture most-valuable-player honors. Thomas totaled 190 scrimmage yards, rushing 15 times for 135 yards and catching 5 passes for 55 yards.

Buffalo (AFC) 3 9 0 7 - 19 N.Y. Giants (NFC) 3 7 7 3 - 20

NYG - FG Bahr 28 (7:14) FG Norwood 23 (5:51) D. Smith 1 run (Norwood kick) Buf

(12:30)Safety, B. Smith tackled Buf

Hostetler in end zone (8:27) NYG -Baker 14 pass from Hostetler

(Bahr kick) (0:25) NYG -Anderson 1 run (Bahr kick)

(5.31)

Buf Thomas 31 run (Norwood kick) (14.52)

NYG -FG Bahr 21 (7:20)

#### SUPER BOWL XXIV Louisiana Superdome, New Orleans, LA

January 28, 1990, Attendance: 72,919 SAN FRANCISCO 55, DENVER 10-NFC titlist San Francisco won its fourth Super Bowl championship with a 55-10 victory over AFC champion Denver. The 49ers, who also won Super Bowls XVI, XIX, and XXIII, tied the Pittsburgh Steelers for most Super Bowl victories. The Steelers captured Super Bowls IX, X, XIII, and XIV. San Francisco's 55 points broke the previous Super Bowl scoring mark of 46 points by Chicago in Super Bowl XX. San Francisco scored touchdowns on four of its six first-half possessions to hold a 27-3 lead at halftime. Interceptions by Michael Walter and Chet Brooks ended the Broncos' first two possessions of the second half. San Francisco quarterback Joe Montana was named the Super Bowl most valuable player for a record third time. Montana completed 22 of 29 passes for 297 yards and a Super Bowlrecord 5 touchdowns. Jerry Rice, Super Bowl XXIII most valuable player, caught 7 passes for 148 yards and 3 touchdowns. The 49ers' domination included first downs (28 to 12), net yards (461 to 167), and time of possession (39:31 to 20:29).

San Francisco (NFC) 13 14 14 14 — 55 3 0 7 0 - 10 Denver (AFC) SF

Rice 20 pass from Montana (Cofer kick) (10:06)

Den - FG Treadwell 42 (6:47)





SF Jones 7 pass from Montana (kick failed) (0:03)

SF Rathman 1 run (Cofer kick) (7:15)

SF Rice 38 pass from Montana (Cofer kick) (0:34)

SF Rice 28 pass from Montana (Cofer kick) (12:48)

SF Taylor 35 pass from Montana (Cofer kick) (9:44)

Den Elway 3 run (Treadwell kick) (6:53)

SF Rathman 3 run (Cofer kick) (14:57)

SF Craig 1 run (Cofer kick) (13:47)

#### SUPER BOWL XXIII

Joe Robbie Stadium, South Florida January 22, 1989, Attendance: 75,129 SAN FRANCISCO 20, CINCINNATI 16-NFC champion San Francisco captured its third Super Bowl of the 1980s by defeating AFC champion Cincinnati 20-16. The 49ers, who also won Super Bowls XVI and XIX, became the first NFC team to win three Super Bowls. Pittsburgh, with four Super Bowl titles (IX, X, XIII, and XIV), and the Oakland/Los Angeles Raiders, with three (XI, XV, and XVIII), lead AFC franchises. Even though San Francisco held an advantage in total net yards (453 to 229), the 49ers found themselves trailing the Bengals late in the game. With the score 13-13, Cincinnati took a 16-13 lead on Jim Breech's 40-yard field goal with 3:20 remaining. It was Breech's third field goal of the day, following earlier successes from 34 and 43 yards. The 49ers started their winning drive at their 8-vard line. Over the next 11 plays, San Francisco covered 92 yards with the decisive score coming on a 10-yard pass from quarterback Joe Montana to wide receiver John Taylor with 34 seconds remaining. At halftime, the score was 3-3, the first time in Super Bowl history the game was tied at intermission. After the teams traded third-period field goals, the Bengals jumped ahead 13-6 on Stanford Jennings' 93-yard kickoff return for a touchdown with 34 seconds remaining in the quarter. The 49ers didn't waste any time coming back as they covered 85 yards in four plays, concluding with Montana's 14-yard scoring pass to Jerry Rice 57 seconds into the final stanza. Rice was named the game's most valuable player after compiling 11 catches for a Super Bowl-record 215 yards. Montana completed 23 of 36 passes for a Super Bowl-record 357 yards and 2 touchdowns. Cincinnati (AFC)

0 3 10 3 - 16 San Francisco (NFC) 3 0 3 14 — 20

SF - FG Cofer 41 (3:14) Cin FG Breech 34 (1:15)

Cin - FG Breech 43 (5:39) SF - FG Cofer 32 (0:50)

Cin Jennings 93 kickoff return (Breech kick) (0:34)

SF Rice 14 pass from Montana (Cofer kick) (14:03)

Cin - FG Breech 40 (3:20) Taylor 10 pass from Montana (Cofer kick) (0:34)

#### SUPER BOWL XXII

San Diego Jack Murphy Stadium, San Diego, CA January 31, 1988, Attendance: 73,302 WASHINGTON 42, DENVER 10-NFC champion Washington won Super Bowl XXII and its second NFL championship of the 1980s with a 42-10 decision over AFC champion Denver. The Redskins, who also won Super Bowl XVII, enjoyed a record-setting second guarter en route to the victory. Broncos broke The in 10-0 when quarterback John Elway threw a 56-vard touchdown pass to wide receiver Ricky Nattiel on the Broncos' first play from scrimmage. Following a Washington punt, Denver's Rich Karlis kicked a 24-vard field goal to cap a seven-play, 61-yard scoring drive. The Redskins then erupted for 35 points on five straight possessions in the second period and coasted thereafter. The 35 points established an NFL postseason mark for most points in a period. Redskins quarterback Doug Williams led the secondperiod explosion by passing for a Super Bowl record-tying 4 touchdowns, including 80- and 50-yard passes to wide receiver Ricky Sanders, a 27-yard toss to wide receiver Gary Clark, and an 8-yard pass to tight end Clint Didier. Washington scored 5 touchdowns in 18 plays with total time of possession of only 5:47. Overall, Williams completed 18 of 29 passes for 340 yards and was named the game's most valuable player. His pass-yardage total eclipsed the Super Bowl record of 331 yards by Joe Montana of San Francisco in Super Bowl XIX. Sanders ended with 193 yards on 9 catches, breaking the previous Super Bowl yardage record of 161 yards by Lynn Swann of Pittsburgh in Game X. Rookie running back Timmy Smith was the game's leading rusher with 22 carries for a Super Bowlrecord 204 yards, breaking the previous mark of 191 yards by Marcus Allen of the Raiders in Game XVIII. Smith also scored twice on runs of 58 and 4 yards. Washington's 6 touchdowns and 602 total yards gained also set Super Bowl records. Redskins cornerback Barry Wilburn had 2 of the team's 3 interceptions, and strong safety Alvin Walton had 2 of Washington's 5 sacks. Washington (NFC) 0 35 0 7 - 42

Den Nattiel 56 pass from Elway (Karlis kick) (13:03)

 $10 \ 0 \ 0 \ 0 \ -10$ 

Den FG Karlis 24 (9:09)

Denver (AFC)

Was Sanders 80 pass from Williams (Haii-Sheikh kick) (14:07)

Clark 27 pass from Williams Was (Haji-Sheikh kick) (10:15)

Smith 58 run (Haji-Sheikh kick) Was (6:27)

Was Sanders 50 pass from Williams (Haji-Sheikh kick) (3:42)

Didier 8 pass from Williams Was (Haji-Sheikh kick) (1:04)

Was Smith 4 run (Haji-Sheikh kick) (13:09)

#### SUPER BOWL XXI

Rose Bowl, Pasadena, California January 25, 1987, Attendance: 101.063

NEW YORK GIANTS 39, DENVER 20-The NFC champion New York Giants captured their first NFL title since 1956 when they downed the AFC champion Denver Broncos 39-20 in Super Bowl XXI. The victory marked the NFC's fifth NFL title in the past six seasons. The Broncos, behind the passing of quarterback John Elway, who was 13 of 20 for 187 yards in the first half, held a 10-9 lead at intermission, the narrowest halftime margin in Super Bowl history. Denver's Rich Karlis opened the scoring with a Super Bowl record-tying 48-yard field goal. New York drove 78 yards in nine plays on the next series to take a 7-3 lead on quarterback Phi Simms' 6-vard touchdown pass to tight end Zeke Mowatt. The Broncos came right back with a 58-yard scoring drive on six plays capped by Elway's 4-yard touchdown run. The only scoring in the second period was the sack of Elway in the end zone by defensive end George Martin for a New York safety. The Giants produced a key defensive stand early in the second quarter when the Broncos had a first down at the New York 1-yard line, but failed to score on three running plays and Karlis' 23yard missed field-goal attempt. The Giants took command of the game in the third period en route to a 30-point second half, the most ever scored in one half of Super Bowl play. New York took the lead for good on tight end Mark Bayaro's 13-vard touchdown catch 4:52 into the third period. The nineplay, 63-yard scoring drive included the successful conversion of a fourth-and-1 play on the New York 46-yard line. Denver was limited to only 2 net yards on 10 offensive plays in the third period. Simms set Super Bowl records for most consecutive completions (10) and highest completion percentage (88 percent on 22 completions in 25 attempts). He also passed for 268 yards and 3 touchdowns and was named the game's most valuable player. New York running back Joe Morris was the game's leading rusher with 20 carries for 67 yards. Denver wide receiver Vance Johnson led all receivers with 5 catches for 121 yards.

10 0 0 10 — 20 7 2 17 13 — 39 Denver (AFC) N.Y. Giants (NFC)

FG Karlis 48 (10:51) NYG Mowatt 6 pass from Simms

(Allegre kick) (5:27) Elway 4 run (Karlis kick) (2:06) NYG — Safety, Martin tackled Elway in

end zone (2:46) NYG -Bavaro 13 pass from Simms

(Allegre kick) (10:08) NYG -FG Allegre 21 (3:54) NYG — Morris 1 run (Allegré kick)

(0:24)NYG -McConkey 6 pass from Simms (Allegre kick) (10:56)

Den FG Karlis 28 (6:01) NYG Anderson 2 run (kick failed)







Den — V. Johnson 47 pass from Elway (Karlis kick) (2:06)

#### **SUPER BOWL XX**

Louisiana Superdome, New Orleans, LA January 26, 1986, Attendance: 73,818 CHICAGO 46, NEW ENGLAND 10-The NFC champion Chicago Bears, seeking their first NFL title since 1963, scored a Super Bowl-record 46 points in downing AFC champion New England 46-10 in Super Bowl XX. The previous record for most points in a Super Bowl was 38, shared by San Francisco in XIX and the Los Angeles Raiders in XVIII. The Bears' leagueleading defense tied the Super Bowl record for sacks (7) and limited the Patriots to a record-low 7 rushing yards. New England took the quickest lead in Super Bowl history when Tony Franklin kicked a 36-yard field goal with 1:19 elapsed in the first period. The score came about because of Larry McGrew's fumble recovery at the Chicago 19-yard line. However, the Bears rebounded for a 23-3 first-half lead, while building a yardage advantage of 236 total yards to New England's minus 19. Running back Matt Suhey rushed 8 times for 37 yards, including an 11-yard touchdown run, and caught 1 pass for 24 yards in the first half. After the Patriot's first drive of the second half ended with a punt to the Bears' 4-yard line, Chicago marched 96 yards in nine plays with quarterback Jim McMahon's 1-yard scoring run capping the drive. McMahon became the first quarterback in Super Bowl history to rush for a pair of touchdowns. The Bears completed their scoring via a 28-yard interception return by reserve cornerback Reggie Phillips, a 1-yard run by defensive tackle/fullback William Perry, and a safety when defensive end Henry Waechter tackled Patriots quarterback Steve Grogan in the end zone. Bears defensive end Richard Dent became the fourth defender to be named the game's most valuable player after contributing 1.5 sacks. The Bears' victory margin of 36 points was the largest in Super Bowl history, bettering the previous mark of 29 by the Los Angeles Raiders when they topped Washington 38-9 in Game XVIII. McMahon completed 12 of 20 passes for 256 yards before leaving the game in the fourth period with a wrist injury. The NFL's all-time leading rusher, Bears running back Walter Payton, carried 22 times for 61 yards. Wide receiver Willie Gault caught 4 passes for 129 yards, the fourth-most receiving yards in a Super Bowl. Chicago coach Mike Ditka became the second man (Tom Flores of Raiders was the other) to win a Super Bowl ring as a player and as a coach.

Chicago (NFC) 13 10 21 2 — 46 New England (AFC) 3 0 0 7 — 10

NE — FG Franklin 36 (13:41)
Chi — FG Butler 28 (9:20)
Chi — FG Butler 24 (1:26)
Chi — Suhey 11 run (Butler kid

hi — Suhey 11 run (Butler kick) (0:23) Chi — McMahon 2 run (Butler kick) (7:24)

Chi — FG Butler 24 (0:00)

Chi — McMahon 1 run (Butler kick) (7:22)

Chi — Phillips 28 interception return (Butler kick) (6:16)

Chi — Perry 1 run (Butler kick) (3:22)
NE — Fryar 8 pass from Grogan

(Franklin kick) (13:14)

Chi — Safety, Waechter tackled Grogan in end zone (5:36)

#### **SUPER BOWL XIX**

Stanford Stadium, Stanford, California January 20, 1985, Attendance: 84,059 SAN FRANCISCO 38, MIAMI 16—The San Francisco 49ers captured their second Super Bowl title with a dominating offense and a defense that tamed Miami's explosive passing attack. The Dolphins held a 10-7 lead at the end of the first period, which represented the most points scored by two teams in an opening quarter of a Super Bowl. However, the 49ers used excellent field position in the second period to build a 28-16 halftime lead. Running back Roger Craig set a Super Bowl record by scoring 3 touchdowns on pass receptions of 8 and 16 yards and a run of 2 yards. San Francisco's Joe Montana was voted the game's most valuable player. He joined Green Bay's Bart Starr and Pittsburgh's Terry Bradshaw as the only two-time Super Bowl most valuable players. Montana completed 24 of 35 passes for a Super Bowl-record 331 yards and 3 touchdowns, and rushed 5 times for 59 yards, including a 6-yard touchdown. Craig had 58 yards on 15 carries and caught 7 passes for 77 yards. Wendell Tyler rushed 13 times for 65 yards and had 4 catches for 70 yards. Dwight Clark had 6 receptions for 77 yards, while Russ Francis had 5 for 60. San Francisco's 537 total net yards bettered the previous Super Bowl record of 429 yards by Oakland in Super Bowl XI. The 49ers also held a time of possession advantage over the Dolphins of 37:11 to 22:49. Miami (AFC)  $10 \ 6 \ 0 \ 0 \ -16$ 

San Francisco (NFC) 7 21 10 0 — 38 Mia — FG von Schamann 37 (7:24)

SF — Monroe 33 pass from Montana (Wersching kick) (3:12)

Mia — D. Johnson 2 pass from Marino (von Schamann kick) (0:45)

SF — Craig 8 pass from Montana (Wersching kick) (11:34)

SF — Montana 6 run (Wersching kick) (6:58) SF — Craig 2 run (Wersching kick)

(2:05) Mia — FG von Schamann 31 (0:12)

Mia — FG von Schamann 30 (0:00) SF — FG Wersching 27 (10:12) SF — Craig 16 pass from Montana

 Craig 16 pass from Montana (Wersching kick) (6:18)

#### SUPER BOWL XVIII

Tampa Stadium, Tampa Bay, Florida January 22, 1984, Attendance: 72,920 LOS ANGELES RAIDERS 38, WASHING-TON 9-The Los Angeles Raiders dominated the Washington Redskins from the beginning in Super Bowl XVIII and achieved the most lopsided victory in Super Bowl history, surpassing Green Bay's 35-10 win over Kansas City in Super Bowl I. The Raiders took a 7-0 lead 4:52 into the game when Derrick Jensen blocked Jeff Hayes' punt and recovered it in the end zone for a touchdown. With 9:14 remaining in the first half, Raiders quarterback Jim Plunkett fired a 12yard touchdown pass to wide receiver Cliff Branch to complete a three-play, 65-yard drive. Washington cut the Raiders' lead to 14-3 on a 24-vard field goal by Mark Moseley. With seven seconds left in the first half, Raiders linebacker Jack Squirek intercepted Joe Theismann's pass at the Redskins' 5yard line and ran it in for a touchdown to give Los Angeles a 21-3 halftime lead. In the third period, running back Marcus Allen, who rushed for a Super Bowl-record 191 yards on 20 carries, increased the Raiders' lead to 35-9 on touchdown runs of 5 and 74 yards, the latter erasing the Super Bowl record of 58 yards set by Baltimore's Tom Matte in Game III. Allen was named the game's most valuable player. The victory over Washington raised Raiders coach Tom Flores' playoff record to 8-1, including a 27-10 win against Philadelphia in Super Bowl XV. The 38 points scored by the Raiders were the highest total by a Super Bowl team. The previous high was 35 points by Green Bay in Game I.

Washington (NFC) 0 3 6 0 — 9 L.A. Raiders (AFC) 7 14 14 3 — 38

Raiders — Jensen recovered blocked punt in end zone (Bahr kick) (10:08)

Raiders — Branch 12 pass from Plunkett (Bahr kick) (9:14) Was — FG Moseley 24 (3:05)

Raiders — Squirek 5 interception return (Bahr kick) (0:07)

Was — Riggins 1 run (kick blocked) (10:52)

Raiders — Allen 5 run (Bahr kick) (7:06)

Raiders — Allen 74 run (Bahr kick) (0:00)

Raiders — FG Bahr 21 (2:24)

#### **SUPER BOWL XVII**

Rose Bowl, Pasadena, California January 30, 1983, Attendance: 103,667 WASHINGTON 27, MIAMI 17—Fullback John Riggins ran for a Super Bowl-record 166 yards on 38 carries to spark Washington to a 27-17 victory over AFC champion Miami. It was Riggins' fourth straight 100-yard rushing game during the playoffs, also a record. The win marked Washington's first NFL title since 1942, and was only the second time in Super Bowl history NFL/NFC teams scored consecutive victories (Green Bay did it in Super Bowls I and II and San





Francisco won Super Bowl XVI). The Redskins, under second-year head coach Joe Gibbs, used a balanced offense that accounted for 400 total yards (a Super Bowl-record 276 yards rushing and 124 passing), second in Super Bowl history to 429 yards by Oakland in Super Bowl XI. The Dolphins built a 17-10 halftime lead on a 76yard touchdown pass from quarterback David Woodley to wide receiver Jimmy Cefalo 6:49 into the first period, a 20-yard field goal by Uwe von Schamann with 6:00 left in the half, and a Super Bowl-record 98yard kickoff return by Fulton Walker with 1:38 remaining. Washington had tied the score at 10-10 with 1:51 left on a 4-yard touchdown pass from Joe Theismann to wide receiver Alvin Garrett. Mark Moseley started the Redskins' scoring with a 31-vard field goal late in the first period, and added a 20-yard kick midway through the third period to cut the Dolphins' lead to 17-13. Riggins, who was voted the game's most valuable player, gave Washington its first lead of the game with 10:01 left when he ran 43 yards off left tackle for a touchdown in a fourth-and-1 situation. Wide receiver Charlie Brown caught a 6-yard scoring pass from Theismann with 1:55 left to complete the scoring. The Dolphins managed only 176 yards (142 in first half). Theismann completed 15 of 23 passes for 143 yards, with 2 touchdowns and 2 interceptions. For Miami, Woodley was 4 of 14 for 97 yards, with 1 touchdown, and 1 interception. Don Strock was 0 for 3 in relief.

7 10 0 0 — 17 0 10 3 14 — 27 Miami (AFC) Washington (NFC)

Mia Cefalo 76 pass from Woodley (von Schamann kick) (8:11)

FG Moseley 31 (0:39) Was

 FG von Schamann 20 (6:00) Mia Was

Garrett 4 pass from Theismann (Moseley kick) (1:51) Walker 98 kickoff return (von

Mia Schamann kick) (1:38)

Was FG Moseley 20 (8:09)

Was Riggins 43 run (Moseley kick) (10:01)

Was — Brown 6 pass from Theismann (Moseley kick) (1:55)

# SUPER BOWL XVI

Pontiac Silverdome, Pontiac, Michigan January 24, 1982, Attendance: 81,270 SAN FRANCISCO 26, CINCINNATI 21-Ray Wersching's Super Bowl record-tying 4 field goals and Joe Montana's controlled passing helped lift the San Francisco 49ers to their first NFL championship with a 26-21 victory over Cincinnati. The 49ers built a game-record 20-0 halftime lead via Montana's 1-yard touchdown run, which capped an 11-play, 68-yard drive; fullback Earl Cooper's 11-yard scoring pass from Montana, which climaxed a Super Bowl record 92-yard drive on 12 plays; and Wersching's 22- and 26-yard field goals. The Bengals rebounded in the second half, closing the gap to 20-14 on quarterback Ken Anderson's 5-yard run and Dan Ross' 4-yard reception from Anderson, who established Super Bowl passing records for completions (25) and completion percentage (73.5 percent on 25 of 34). Wersching added early fourth-period field goals of 40 and 23 yards to increase the 49ers' lead to 26-14. The Bengals managed to score on an Andersonto-Ross 3-yard pass with only 16 seconds remaining. Ross set a Super Bowl record with 11 receptions for 104 yards. Montana, the game's most valuable player, completed 14 of 22 passes for 157 yards. Cincinnati compiled 356 yards to San Francisco's 275, which marked the first time in Super Bowl history that the team that gained the most yards from scrimmage lost the game. San Francisco (NFC) 7 13 0 6 — 26

Cincinnati (AFC) 0 0 7 14 - 21 Montana 1 run (Wersching kick)

SF Cooper 11 pass from Montana (Wersching kick) (6:53)

SF FG Wersching 22 (0:15) SF FG Wersching 26 (0:02)

Cin Anderson 5 run (Breech kick) (11:25)

Ross 4 pass from Anderson (Breech kick) (10:06) SF

FG Wersching 40 (5:25) SF FG Wersching 23 (1:57)

Cin Ross 3 pass from Anderson (Breech kick) (0:16)

#### SUPER BOWL XV

Louisiana Superdome, New Orleans, LA January 25, 1981, Attendance: 76,135 OAKLAND 27, PHILADELPHIA 10-Jim Plunkett passed for 3 touchdowns, including an 80-yard strike to Kenny King, as the Raiders became the first wild-card team to win the Super Bowl. Plunkett's touchdown bomb to King-the longest play in Super Bowl history—gave Oakland a decisive 14-0 lead with nine seconds left in the first period. Linebacker Rod Martin had set up Oakland's first touchdown, a 2-yard reception by Cliff Branch, with a 17-yard interception return to the Eagles' 30-yard line. The Eagles never recovered from that early deficit, managing only Tony Franklin's field goal (30 yards) and an 8-yard touchdown pass from Ron Jaworski to Keith Krepfle. Plunkett, who became a starter in the sixth game of the season, completed 13 of 21 for 261 yards and was named the game's most valuable player. Oakland won 9 of 11 games with Plunkett starting, but that was good enough only for second place in the AFC West, although they tied division winner San Diego with an 11-5 record. The Raiders, who had previously won Super Bowl XI over Minnesota, had to win three playoff games to get to the championship game. Oakland defeated Houston 27-7 at home followed by road victories over Cleveland (14-12) and San Diego (34-27). Oakland's Mark van Eeghen was the game's leading rusher with 75 yards on 18 carries. Philadelphia's Wilbert Montgomery led all receivers with 6 receptions for 91 yards. Branch had 5 for 67 and Harold Carmichael of Philadelphia 5 for 83. Martin finished the game with 3 interceptions, a Super Bowl record

Oakland (AFC) 14 0 10 3 - 27 Philadelphia (NFC) 0 3 0 7 - 10

Branch 2 pass from Plunkett (Bahr kick) (8:56)

Oak King 80 pass from Plunkett (Bahr kick) (0:09)

FG Franklin 30 (10:28)

 Branch 29 pass from Plunkett Oak (Bahr kick) (12:24)

Oak FG Bahr 46 (4:35)

 Krepfle 8 pass from Jaworski Phi (Franklin kick) (13:59)

Oak FG Bahr 35 (8:29)

#### SUPER BOWL XIV Rose Bowl, Pasadena, California

January 20, 1980, Attendance: 103,985 PITTSBURGH 31, LOS ANGELES 19-Terry Bradshaw completed 14 of 21 passes for 309 yards and set two passing records as the Steelers became the first team to win four Super Bowls. Despite 3 interceptions by the Rams, Bradshaw kept his poise and brought the Steelers from behind twice in the second half. Trailing 13-10 at halftime, Pittsburgh went ahead 17-13 when Bradshaw hit Lynn Swann with a 47-yard touchdown pass after 2:48 of the third quarter. On the Rams' next possession Vince Ferragamo, who was 15 of 25 for 212 yards, responded with a 50-yard pass to Billy Waddy that moved Los Angeles from its 26 to the Steelers' 24. On the following play. Lawrence McCutcheon connected with Ron Smith on a halfback option pass that gave the Rams a 19-17 lead. On Pittsburgh's initial possession of the final period, Bradshaw lofted a 73-yard scoring pass to John Stallworth to put the Steelers in front to stay 24-19. Franco Harris scored on a 1-yard run later in the quarter to seal the verdict. A 45-yard pass from Bradshaw to Stallworth was the key play in the drive to Harris' score. Bradshaw, the game's most valuable player for the second straight year, set career Super Bowl records for most touchdown passes (9) and most passing yards (932). Larry Anderson gave the Steelers excellent field position throughout the game with 5 kickoff returns for a record 162 vards. Los Angeles (NFC) 7 6 6 0 — 19 3 7 7 14 — 31 Pittsburgh (AFC)

FG Bahr 41 (7:31)

LA

ΙΑ Bryant 1 run (Corral kick) (2:44) Pit Harris 1 run (Bahr kick) (12:52)

ΙΑ FG Corral 31 (7:21) FG Corral 45 (0:14)

Pit Swann 47 pass from Bradshaw (Bahr kick) (12:12)

Smith 24 pass from McCutcheon (kick failed) (10:15)

Pit Stallworth 73 pass from Bradshaw (Bahr kick) (12:04)

Pit Harris 1 run (Bahr kick) (1:49)



# -

# **SUPER BOWL SUMMARIES**

#### **SUPER BOWL XIII**

Orange Bowl, Miami, Florida January 21, 1979, Attendance: 79,484 PITTSBURGH 35, DALLAS 31—Terry Bradshaw passed for a record 4 touchdowns to lead the Steelers to victory. The Steelers became the first team to win three Super Bowls, mostly because of Bradshaw's accurate arm. Bradshaw, voted the game's most valuable player, completed 17 of 30 passes for 318 yards, a personal high. Four of those passes went for touchdowns-2 to John Stallworth and the third, with 26 seconds remaining in the second period, to Rocky Bleier for a 21-14 halftime lead. The Cowboys scored twice before intermission on Roger Staubach's 39-yard pass to Tony Hill and a 37-yard fumble return by linebacker Mike Hegman, who stole the ball from Bradshaw. The Steelers broke open the contest with 2 touchdowns in a span of 19 seconds midway through the final period. Franco Harris rambled 22 yards up the middle to give the Steelers a 28-17 lead with 7:10 left. Pittsburgh got the ball right back when Randy White fumbled the kickoff and Dennis Winston recovered for the Steelers. On first down, Bradshaw fired his fourth touchdown pass, an 18-yard pass to Lynn Swann to boost the Steelers' lead to 35-17 with 6:51 to play. The Cowboys refused to let the Steelers run away with the contest. Staubach connected with Billy Joe DuPree on a 7-yard scoring pass with 2:23 left. Then the Cowboys recovered an onside kick and Staubach took them in for another score, passing 4 yards to Butch Johnson with 22 seconds remaining. Bleier recovered another onside kick with 17 seconds left to seal the victory for the Steelers.

 Pittsburgh (AFC)
 7 14 0 14 - 35

 Dallas (NFC)
 7 7 3 14 - 31

 Pit
 - Stallworth 28 pass from Brad 

shaw (Gerela kick) (9:47)

Dal — Hill 39 pass from Staubach
(Septien kick) (0:00)

Dal — Hegman 37 fumble recovery return (Septien kick) (12:08)

Pit — Stallworth 75 pass from

Bradshaw (Gerela kick) (10:25)
Pit — Bleier 7 pass from Bradshaw

(Gerela kick) (0:26)
Dal — FG Septien 27 (2:36)

Pit — Harris 22 run (Gerela kick) (7:10) Pit — Swann 18 pass from Bradshaw

(Gerela kick) (6:51)

Dal — DuPree 7 pass from Staubach

(Septien kick) (2:23)

Dal — B. Johnson 4 pass from
Staubach (Septien kick) (0:22)

#### **SUPER BOWL XII**

Louisiana Superdome, New Orleans, LA January 15, 1978, Attendance: 75,583 DALLAS 27, DENVER 10—The Cowboys evened their Super Bowl record at 2-2 by defeating Denver before a sellout crowd plus 102,010,000 television viewers, the largest audience ever to watch a sporting event. Dallas converted 2 interceptions into

10 points and Efren Herrera added a 35-yard field goal for a 13-0 halftime advantage. In the third period Craig Morton engineered a drive to the Cowboys' 30 and Jim Turner's 47-yard field goal made the score 13-3. After an exchange of punts, Butch Johnson made a spectacular diving catch in the end zone to complete a 45-yard pass from Roger Staubach and put the Cowboys ahead 20-3. Following Rick Upchurch's 67vard kickoff return, Norris Weese guided the Broncos to a touchdown to cut the deficit to 20-10. Dallas clinched the victory when running back Robert Newhouse tossed a 29-yard touchdown pass to Golden Richards with 7:04 left in the game. It was the first pass thrown by Newhouse since 1975. Harvey Martin and Randy White, who were named co-most valuable players, led the Cowboys' defense, which recovered 4 fumbles and intercepted 4 passes.

Dallas (NFC) 10 3 7 7 — 27 Denver (AFC) 0 0 10 0 — 10

Dal — Dorsett 3 run (Herrera kick) (4:29)

Dal — FG Herrera 35 (1:31)

Dal — FG Herrera 43 (11:16) Den — FG Turner 47 (12:32)

Dal — Johnson 45 pass from Staubach (Herrera kick) (6:59)

Den — Lytle 1 run (Turner kick) (5:39)
Dal — Richards 29 pass from

Newhouse (Herrera kick) (7:04)

#### **SUPER BOWL XI**

Rose Bowl, Pasadena, California January 9, 1977, Attendance: 103,438 OAKLAND 32, MINNESOTA 14-The Raiders won their first NFL championship before a record Super Bowl crowd plus 81 million television viewers, the largest audience ever to watch a sporting event. The Raiders gained a record-breaking 429 yards, including running back Clarence Davis' 137 rushing yards. Wide receiver Fred Biletnikoff made 4 key receptions, which earned him the game's most valuable player trophy. Oakland scored on three successive possessions in the second quarter to build a 16-0 halftime lead. Errol Mann's 24-yard field goal opened the scoring, then the AFC champions put together drives of 64 and 35 yards, scoring on a 1-yard pass from Ken Stabler to Dave Casper and a 1-yard run by Pete Banaszak. The Raiders increased their lead to 19-0 on a 40-yard field goal in the third quarter, but Minnesota responded with a 12-play, 58-yard drive late in the period, with Fran Tarkenton passing 8 yards to wide receiver Sammy White to cut the deficit to 19-7. Two fourth-quarter interceptions clinched the title for the Raiders. One set up Banaszak's second touchdown run, the other resulted in cornerback Willie Brown's Super Bowl-record 75-yard interception return.

Oakland (AFC) 0 16 3 13 — 32 Minnesota (NFC) 0 0 7 7 — 14 Oak — FG Mann 24 (14:12)

Oak — Casper 1 pass from Stabler (Mann kick) (7:10)

Oak — Banaszak 1 run (kick failed) (3:33)

Oak — FG Mann 40 (5:16) Min — S. White 8 pass from

Tarkenton (Cox kick) (0:47)
Oak — Banaszak 2 run (Mann kick) (7:39)

Oak — Brown 75 interception return (kick failed) (5:43)

Min — Voigt 13 pass from Lee (Cox kick) (0:25)

#### SUPER BOWL X

Orange Bowl, Miami, Florida January 18, 1976, Attendance: 80,187 PITTSBURGH 21, DALLAS 17—The Steelers won the Super Bowl for the second year in a row on Terry Bradshaw's 64-yard touchdown pass to Lynn Swann and an aggressive defense that snuffed out a late rally by the Cowboys with an end-zone interception on the final play of the game. In the fourth quarter, Pittsburgh ran on fourth down and gave up the ball on the Cowboys' 39 with 1:22 to play. Roger Staubach ran and passed for 2 first downs but his last desperation pass was picked off by Glen Edwards. Dallas' scoring was the result of 2 touchdown passes by Staubach, one to Drew Pearson for 29 yards and the other to Percy Howard for 34 yards. Howard's reception was the only catch of his NFL career. Toni Fritsch had a 36-yard field goal. The Steelers scored on 2 touchdown passes by Bradshaw, 1 to Randy Grossman for 7 yards and the long bomb to Swann. Roy Gerela had 36- and 18-yard field goals. Reggie Harrison blocked a punt through the end zone for a safety. Swann set a Super Bowl record by gaining 161 yards on his 4 receptions.

 Dallas (NFC)
 7
 3
 0
 7
 — 17

 Pittsburgh (AFC)
 7
 0
 0
 14
 — 21

 Dal
 —
 D. Pearson 29 pass from

D. Pearson 29 pass from Staubach (Fritsch kick) (10:24)

Pit — Grossman 7 pass from Bradshaw (Gerela kick) (5:57)

Dal — FG Fritsch 36 (14:45)

 Safety, Harrison blocked Hoopes' punt through end zone (11:28)

Pit — FG Gerela 36 (8:41)

Pit

Pit — FG Gerela 18 (6:37) Pit — Swann 64 pass from

 Swann 64 pass from Bradshaw (kick failed) (3:02)

Dal — P. Howard 34 pass from Staubach (Fritsch kick) (1:48)

#### **SUPER BOWL IX**

Tulane Stadium, New Orleans, Louisiana January 12, 1975, Attendance: 80,997
PITTSBURGH 16, MINNESOTA 6—AFC champion Pittsburgh, in its initial Super Bowl appearance, and NFC champion Minnesota, making a third bid for its first Super Bowl title, struggled through a first half in which the only score was produced by the Steelers' defense when Dwight White downed Vikings' quarterback Fran Tarkenton in the end zone for a safety 7:49 into the second period. The Steelers forced another break and took advantage on the second





half kickoff when Minnesota's Bill Brown fumbled and Marv Kellum recovered for Pittsburgh on the Vikings' 30. After Rocky Bleier failed to gain on first down, Franco Harris carried 3 consecutive times for 24 yards, a loss of 3, and a 9-yard touchdown and a 9-0 lead. Though its offense was completely stymied by Pittsburgh's defense, Minnesota managed to move into a threatening position after 4:27 of the final period when Matt Blair blocked Bobby Walden's punt and Terry Brown recovered the ball in the end zone for a touchdown. Fred Cox's kick failed and the Steelers led 9-6. Pittsburgh wasted no time putting the victory away. The Steelers took the ensuing kickoff and marched 66 yards in 11 plays, climaxed by Terry Bradshaw's 4-yard scoring pass to Larry Brown with 3:31 left, Pittsburgh's defense permitted Minnesota only 119 yards total offense, including a Super Bowl low of 17 rushing yards. The Steelers, meanwhile, gained 333 yards, including Harris' record 158 yards on 34 carries.

Pittsburgh (AFC) 0 2 7 7 — 16 Minnesota (NFC) 0 0 0 6 — 6

Pit — Safety, White downed Tarkenton in end zone (7:11)

Pit — Harris 9 run (Gerela kick) (13:25)

Min — T. Brown recovered blocked punt in end zone (kick failed)

Pit — L. Brown 4 pass from Bradshaw (Gerela kick) (3:31)

# **SUPER BOWL VIII**

Rice Stadium, Houston, Texas January 13, 1974, Attendance: 71,882 MIAMI 24, MINNESOTA 7—The defending NFL champion Dolphins, representing the AFC for the third straight year, scored the first two times they had possession on marches of 62 and 56 yards while the Miami defense limited the Vikings to only seven plays in the first period. Larry Csonka climaxed the initial 10-play drive with a 5-yard touchdown bolt through right guard after 5:27 had elapsed. Four plays later, Miami began another 10-play scoring drive, which ended with Jim Kiick bursting 1 yard through the middle for another touchdown after 13:38 of the period. Garo Yepremian added a 28-yard field goal midway in the second period for a 17-0 Miami lead. Minnesota then drove from its 20 to a second-and-2 situation on the Miami 7 yard line with 1:18 left in the half. But on two plays, Miami limited Oscar Reed to 1 vard. On fourth-and-1 from the 6, Reed went over right tackle, but Dolphins middle linebacker Nick Buoniconti jarred the ball loose and Jake Scott recovered for Miami to halt the Minnesota threat. The Vikings were unable to muster enough offense in the second half to threaten the Dolphins. Csonka rushed 33 times for a Super Bowl-record 145 yards. Bob Griese of Miami completed 6 of 7 passes for 73 
 Minnesota (NFC)
 0
 0
 0
 7
 7

 Miami (AFC)
 14
 3
 7
 0
 24

 Mia
 —
 Csonka 5 run (Yepremian kick)

(5:27)
Mia — Kiick 1 run (Yepremian kick)

(1:22)

Mia — FG Yepremian 28 (6:02)
Mia — Csonka 2 run (Yepremian kick)

— Csonka 2 run (Yepremian ki (8:44)

Min — Tarkenton 4 run (Cox kick) (13:25)

# SUPER BOWL VII

Memorial Coliseum, Los Angeles, CA January 14, 1973, Attendance: 90,182 MIAMI 14. WASHINGTON 7—The Dolphins played virtually perfect football in the first half as their defense permitted the Redskins to cross midfield only once and their offense turned good field position into 2 touchdowns. On its third possession, Miami opened its first scoring drive from the Dolphins' 37 yard line. An 18-yard pass from Bob Griese to Paul Warfield preceded by three plays Griese's 28-yard touchdown pass to Howard Twilley. After Washington moved from its 17 to the Miami 48 with two minutes remaining in the first half, Dolphins linebacker Nick Buoniconti intercepted Billy Kilmer's pass at the Miami 41 and returned it to the Washington 27. Jim Kiick ran for 3 yards, Larry Csonka for 3, Griese passed to Jim Mandich for 19, and Kiick gained 1 to the 1-yard line. With 18 seconds left until intermission, Kiick scored from the 1. Washington's only touchdown came with 2:07 left in the game and resulted from a misplayed field-goal attempt and fumble by Garo Yepremian, with the Redskins' Mike Bass picking the ball out of the air and running 49 yards for the score. Dolphins safety Jake Scott, who had 2 interceptions, including 1 in the end zone to kill a Redskins' drive, was voted the game's most valuable player. 7 7 0 0 — 14 Miami (AFC)

Washington (NFC) 7 / 0 0 — 14
Washington (NFC) 0 0 0 7 — 7
Mia — Twilley 28 pass from Griese

(Yepremian kick) (0:01) Mia — Kiick 1 run (Yepremian kick)

Was — Bass 49 fumble recovery return (Knight kick) (2:07)

# SUPER BOWL VI

Tulane Stadium, New Orleans, Louisiana January 16, 1972, Attendance: 81,023 DALLAS 24, MIAMI 3—The Cowboys rushed for a record 252 yards and their defense limited the Dolphins to a low of 185 yards while not permitting a touchdown for the first time in Super Bowl history. Dallas converted Chuck Howley's recovery of Larry Csonka's first fumble of the season into a 3-0 advantage and led at halftime 10-3. After Dallas received the second-half kickoff, Duane Thomas led a 71-yard march in eight plays for a 17-3 margin. Howley intercepted Bob Griese's pass at the 50 and returned it to the Miami 9 early in the fourth period, and three plays later Roger Staubach passed 7 yards to Mike Ditka for the final touchdown. Thomas rushed for 95 yards and Walt Garrison gained 74. Staubach, voted the game's most valuable player, completed 12 of 19 passes for 119 yards and 2 touchdowns.

Dallas (NFC) 3 7 7 7 — 24 Miami (AFC) 0 3 0 0 — 3

Dal — FG Clark 9 (1:23)

Dal — Alworth 7 pass from Staubach

(Clark kick) (1:15)

Mia — FG Yepremian 31 (0:04)
Dal — D. Thomas 3 run (Clark kick)

(9:43)

Dal — Ditka 7 pass from Staubach (Clark kick) (11:42)

#### **SUPER BOWL V**

Orange Bowl, Miami, Florida January 17, 1971, Attendance: 79,204 BALTIMORE 16, DALLAS 13—A 32-yard field goal by rookie kicker Jim O'Brien brought the Baltimore Colts a victory over the Dallas Cowboys in the final five seconds of Super Bowl V. The game between the champions of the AFC and NFC was played on artificial turf for the first time. Dallas led 13-6 at the half but interceptions by Rick Volk and Mike Curtis set up a Baltimore touchdown and O'Brien's decisive kick in the fourth period. Earl Morrall relieved an injured Johnny Unitas late in the first half, although Unitas completed the Colts' only scoring pass. It caromed off receiver Eddie Hinton's fingertips, off Dallas defensive back Mel Renfro, and finally settled into the grasp of John Mackey, who went 45 yards to score on a 75-yard play.

Baltimore (AFC) 0 6 0 10 - 16 Dallas (NFC) 3 10 0 0 - 13

Dal — FG Clark 14 (5:32)
Dal — FG Clark 30 (14:52)

Bal — Mackey 75 pass from Unitas (kick blocked) (14:55)

Dal — Thomas 7 pass from Morton (Clark kick) (7:53)

Bal — Nowatzke 2 run (O'Brien kick) (7:35)

Bal — FG O'Brien 32 (0:05)

# SUPER BOWL IV

Tulane Stadium, New Orleans, Louisiana January 11, 1970, Attendance: 80,562 KANSAS CITY 23. MINNESOTA 7—The AFL squared the Super Bowl at two games apiece with the NFL, building a 16-0 halftime lead behind Len Dawson's superb quarterbacking and a powerful defense. Dawson, the fourth consecutive quarterback to be chosen the Super Bowl's top player, called an almost flawless game, completing 12 of 17 passes and hitting Otis Taylor on a 46-yard play for the final Chiefs touchdown. The Kansas City defense limited Minnesota's strong rushing game to 67 yards and had 3 interceptions and 2 fumble recoveries. The crowd of 80,562 set a Super Bowl record, as did the gross receipts of \$3,817,872.69.





KC — FG Stenerud 48 (6:52)
 KC — FG Stenerud 32 (13:20)

KC — FG Stenerud 25 (7:52) KC — Garrett 5 run (Stenerud

C — Garrett 5 run (Stenerud kick)

Min — Osborn 4 run (Cox kick) (4:32) KC — Taylor 46 pass from Dawson (Stenerud kick) (1:22)

#### **SUPER BOWL III**

Orange Bowl, Miami, Florida January 12, 1969, Attendance: 75,389 NEW YORK JETS 16, BALTIMORE 7-Jets quarterback Joe Namath "quaranteed" victory on the Thursday before the game, then went out and led the AFL to its first Super Bowl victory over a Baltimore team that had lost only once in 16 games all season. Namath, chosen the outstanding player, completed 17 of 28 passes for 206 yards and directed a steady attack that dominated the NFL champions after the Jets' defense had intercepted Colts quarterback Earl Morrall 3 times in the first half. The Jets had 337 total yards, including 121 rushing yards by Matt Snell. Johnny Unitas, who had missed most of the season with a sore elbow, came off the bench and led Baltimore to its only touchdown late in the fourth guarter after

New York led 16-0.

New York Jets (AFL) 0 7 6 3 — 16

Baltimore (NFL) 0 0 0 7 7 7

NYJ — Snell 4 run (Turner kick) (9:03)

NYJ — FG Turner 32 (10:08)

NYJ — FG Turner 30 (3:58) NYJ — FG Turner 9 (13:26)

Bal — Hill 1 run (Michaels kick) (3:19)

#### **SUPER BOWL II**

Orange Bowl, Miami, Florida January 14, 1968, Attendance: 75,546

GREEN BAY 33, OAKLAND 14-Green Bay, after winning its third consecutive NFL championship, won the Super Bowl title for the second straight year, defeating the AFL champion Raiders in a game that drew the first \$3-million gate in football history. Bart Starr again was chosen the game's most valuable player as he completed 13 of 24 passes for 202 yards and 1 touchdown and directed a Packers' attack that was in control all the way after building a 16-7 halftime lead. Don Chandler kicked 4 field goals and all-pro cornerback Herb Adderley capped the Green Bay scoring with a 60-yard interception return. The game marked the last for Vince Lombardi as Packers coach, ending nine years at Green Bay in which he won six Western Conference championships, five NFL championships, and two Super Bowls

Green Bay (NFL) 3 13 10 7 — 33 Oakland (AFL) 0 7 0 7 — 14

GB — FG Chandler 39 (9:53) GB — FG Chandler 20 (11:52)

GB — Dowler 62 pass from Starr (Chandler kick) (10:50)

Oak — Miller 23 pass from Lamonica (Blanda kick) (6:15)

GB — FG Chandler 43 (0:01)

GB — Anderson 2 run (Chandler kick)

(5:54)

GB — FG Chandler 31 (0:02)

GB — Adderley 60 interception return (Chandler kick) (11:03)

Oak — Miller 23 pass from Lamonica (Blanda kick) (9:13)

#### SUPER BOWL I

Memorial Coliseum, Los Angeles, CA January 15, 1967, Attendance: 61,946 GREEN BAY 35, KANSAS CITY 10-The Green Bay Packers opened the Super Bowl series by defeating the AFL champion Chiefs behind the passing of Bart Starr, the receiving of Max McGee, and a key interception by all-pro safety Willie Wood. Green Bay broke open the game with 3 secondhalf touchdowns, the first of which was set up by Wood's 50-yard return of an interception. McGee, filling in for ailing Boyd Dowler after having caught only 4 passes all season, caught 7 from Starr for 138 yards and 2 touchdowns. Elijah Pitts ran for 2 other scores. The Chiefs' 10 points came in the second quarter, the only touchdown on a 7-yard pass from Len Dawson to Curtis McClinton. Starr completed 16 of 23 passes for 250 yards and 2 touchdowns and was

Chiefs \$7,500—the largest single-game shares in the history of team sports. Kansas City (AFL)  $0\ 10\ 0\ 0\ -10$  Green Bay (NFL)  $7\ 7\ 14\ 7\ -35$ 

chosen the most valuable player. The Pack-

ers collected \$15,000 per man and the

GB — McGee 37 pass from Starr (Chandler kick) (6:04)

CC — McClinton 7 pass from Dawson (Mercer kick) (10:40)

GB — Taylor 14 run (Chandler kick) (4:37)

KC — FG Mercer 31 (0:54)

GB — Pitts 5 run (Chandler kick) (12:33)

(12:33)

GB — McGee 13 pass from Starr (Chandler kick) (0:51)

GB — Pitts 1 run (Chandler kick) (6:35)





		PRO BO	WL ALL-TIME RESULTS
		Inc	ludes AFL All-Star Game played after the 1961-69 seasons
Jan. 15, 1939	New York Giants 13, Pro All-Stars 10	Jan. 19, 1964	AFL West 27, East 24
	Wrigley Field, Los Angeles (20,000)		Balboa Stadium, San Diego (20,016)
Jan. 14, 1940	Green Bay 16, NFL All-Stars 7		Keith Lincoln, S.D. Chargers, outstanding offensive player
	Gilmore Stadium, Los Angeles (18,000)		Archie Matsos, Oak. Raiders, outstanding defensive player
Dec. 29, 1940	Chicago Bears 28, NFL All-Stars 14	Jan. 10, 1965	NFL West 34, East 14
	Gilmore Stadium, Los Angeles (21,624)		Los Angeles Memorial Coliseum (60,598)
Jan. 4, 1942	Chicago Bears 35, NFL All-Stars 24		Fran Tarkenton, Minnesota, outstanding back
Dog 27 1042	Polo Grounds, New York (17,725)	lon 14 104E	Terry Barr, Detroit, outstanding lineman
Dec. 27, 1942	NFL All-Stars 17, Washington 14 Shibe Park, Philadelphia (18,671)	Jan. 16, 1965	AFL West 38, East 14 Jeppesen Stadium, Houston (15,446)
Jan. 14, 1951	American Conf. 28, National Conf. 27		Keith Lincoln, S.D. Chargers, outstanding offensive player
34111 117 1701	Los Angeles Memorial Coliseum (53,676)		Willie Brown, Denver, outstanding defensive player
	Otto Graham, Cle. Browns, player of the game	Jan. 15, 1966	AFL All-Stars 30, Buffalo 19
Jan. 12, 1952	National Conf. 30, American Conf. 13		Rice Stadium, Houston (35,572)
	Los Angeles Memorial Coliseum (19,400)		Joe Namath, N.Y. Jets, most valuable player, offense
	Dan Towler, L.A. Rams, player of the game		Frank Buncom, S.D. Chargers, most valuable player, defense
Jan. 10, 1953	National Conf. 27, American Conf. 7	Jan. 15, 1966	NFL East 36, West 7
	Los Angeles Memorial Coliseum (34,208)		Los Angeles Memorial Coliseum (60,124)
Jan. 17, 1954	Don Doll, Detroit, player of the game East 20, West 9		Jim Brown, Cle. Browns, outstanding back Dale Meinert, St.L. Cardinals, outstanding lineman
Sun: 17, 1701	Los Angeles Memorial Coliseum (44,214)	Jan. 21, 1967	AFL East 30, West 23
	Chuck Bednarik, Philadelphia, player of the game		Oakland-Alameda County Coliseum (18,876)
Jan. 16, 1955	West 26, East 19		Babe Parilli, Bos. Patriots, outstanding offensive player
	Los Angeles Memorial Coliseum (43,972)		Verlon Biggs, N.Y. Jets, outstanding defensive player
	Billy Wilson, San Francisco, player of the game	Jan. 22, 1967	NFL East 20, West 10
Jan. 15, 1956	East 31, West 30		Los Angeles Memorial Coliseum (15,062)
	Los Angeles Memorial Coliseum (37,867)		Gale Sayers, Chi. Bears, outstanding back
Jan. 13, 1957	Ollie Matson, Chi. Cardinals, player of the game West 19, East 10	Jan. 21, 1968	Floyd Peters, Philadelphia, outstanding lineman AFL East 25, West 24
3411. 10, 1707	Los Angeles Memorial Coliseum (44,177)	3411. 21, 1700	Gator Bowl, Jacksonville, (40,103)
	Bert Rechichar, Bal. Colts, outstanding back		Joe Namath and Don Maynard, N.Y. Jets, out. off. players
	Ernie Stautner, Pittsburgh, outstanding lineman		Leslie (Speedy) Duncan, S.D. Chargers, out. def. player
Jan. 12, 1958	West 26, East 7	Jan. 21, 1968	NFL West 38, East 20
	Los Angeles Memorial Coliseum (66,634)		Los Angeles Memorial Coliseum (53,289)
	Hugh McElhenny, San Francisco, outstanding back		Gale Sayers, Chi. Bears, outstanding back
Jan. 11, 1959	Gene Brito, Washington, outstanding lineman East 28, West 21	Jan. 19, 1969	Dave Robinson, Green Bay, outstanding lineman AFL West 38, East 25
Jan. 11, 1757	Los Angeles Memorial Coliseum (72,250)	Jan. 17, 1707	Gator Bowl, Jacksonville, (41,058)
	Frank Gifford, N.Y. Giants, outstanding back		Len Dawson, Kansas City, outstanding offensive player
	Doug Atkins, Chi. Bears, outstanding lineman		George Webster, Hou. Oilers, outstanding defensive player
Jan. 17, 1960	West 38, East 21	Jan. 19, 1969	NFL West 10, East 7
	Los Angeles Memorial Coliseum (56,876)		Los Angeles Memorial Coliseum (32,050)
	Johnny Unitas, Bal. Colts, outstanding back		Roman Gabriel, L.A. Rams, outstanding back
Jan. 15, 1961	Gene (Big Daddy) Lipscomb, Bal. Colts, outstanding lineman West 35, East 31	Jan. 17, 1970	Merlin Olsen, L.A. Rams, outstanding lineman AFL West 26, East 3
3dii. 10, 1701	Los Angeles Memorial Coliseum (62,971)	Jan. 17, 1770	Astrodome, Houston (30,170)
	Johnny Unitas, Bal. Colts, outstanding back		John Hadl, S.D. Chargers, player of the game
	Sam Huff, N.Y. Giants, outstanding lineman	Jan. 18, 1970	NFL West 16, East 13
Jan. 7, 1962	AFL West 47, East 27		Los Angeles Memorial Coliseum (57,786)
	Balboa Stadium, San Diego (20,973)		Gale Sayers, Chi. Bears, outstanding back
lam 14 10/2	Cotton Davidson, Dal. Texans, player of the game	lan 24 1071	George Andrie, Dal. Cowboys, outstanding lineman
Jan. 14, 1962	NFL West 31, East 30 Los Angeles Memorial Coliseum (57,409)	Jan. 24, 1971	NFC 27, AFC 6 Los Angeles Memorial Coliseum (48,222)
	Jim Brown, Cle. Browns, outstanding back		Mel Renfro, Dal. Cowboys, outstanding back
	Henry Jordan, Green Bay, outstanding lineman		Fred Carr, Green Bay, outstanding lineman
Jan. 13, 1963	AFL West 21, East 14	Jan. 23, 1972	AFC 26, NFC 13
	Balboa Stadium, San Diego (27,641)		Los Angeles Memorial Coliseum (53,647)
	Curtis McClinton, Dal. Texans, outstanding offensive player		Jan Stenerud, Kansas City, outstanding offensive player
1 10 10/0	Earl Faison, S.D. Chargers, outstanding defensive player	1 01 1070	Willie Lanier, Kansas City, outstanding defensive player
Jan. 13, 1963	NFL East 30, West 20	Jan. 21, 1973	AFC 33, NFC 28
	Los Angeles Memorial Coliseum (61,374)		Texas Stadium, Irving (37,091)
	Jim Brown, Cleveland, outstanding back Gene (Big Daddy) Lipscomb, Pittsburgh, outstanding lineman	Jan. 20, 1974	O.J. Simpson, Buffalo, player of the game AFC 15, NFC 13
Jan. 12, 1964	NFL West 31, East 17	30 25, 1777	Arrowhead Stadium, Kansas City (66,918)
, , , , ,	Los Angeles Memorial Coliseum (67,242)		Garo Yepremian, Miami, player of the game
	Johnny Unitas, Bal. Colts, player of the game	Jan. 20, 1975	NFC 17, AFC 10
	Gino Marchetti, Bal. Colts, outstanding lineman		Orange Bowl, Miami (26,484)
			James Harris, L.A. Rams, player of the game
T.		1	








PRO B	SOWL ALL-TIME RESULTS		
Jan. 26, 1976	NFC 23, AFC 20 Louisiana Superdome, New Orleans (30,546)	Feb. 10, 2008	NFC 42, AFC 30; Aloha Stadium, Honolulu (50,044) Adrian Peterson, Minnesota, most valuable player
Jan. 17, 1977	Billy Johnson, Hou. Oilers, player of the game AFC 24, NFC 14; Kingdome, Seattle (64,752)	Feb. 8, 2009	NFC 30, AFC 21; Aloha Stadium, Honolulu (49,958) Larry Fitzgerald, Arizona, most valuable player
Jan. 23, 1978	Mel Blount, Pittsburgh, player of the game NFC 14, AFC 13; Tampa Stadium (51,337)	Jan. 31, 2010	AFC 41, NFC 34 Sun Life Stadium, South Florida (70,697)
	Walter Payton, Chi. Bears, player of the game		Matt Schaub, Hou. Texans, most valuable player
Jan. 29, 1979	NFC 13, AFC 7 Los Angeles Memorial Coliseum (46,281)	Jan. 30, 2011	NFC 55, AFC 41; Aloha Stadium, Honolulu (49,331) DeAngelo Hall, Washington, most valuable player
Jan. 27, 1980	Ahmad Rashad, Minnesota, player of the game NFC 37, AFC 27; Aloha Stadium, Honolulu (49,800)	Jan. 29, 2012	AFC 59, NFC 41; Aloha Stadium, Honolulu (48,423) Brandon Marshall, Miami, most valuable player
Feb. 1, 1981	Chuck Muncie, New Orleans, player of the game NFC 21, AFC 7; Aloha Stadium, Honolulu (50,360)	Jan. 27, 2013	NFC 62, AFC 35; Aloha Stadium, Honolulu (47,134) Kyle Rudolph, Minnesota, most valuable player
Jan. 31, 1982	Eddie Murray, Detroit, player of the game AFC 16, NFC 13; Aloha Stadium, Honolulu (50,402) Kellen Winslow, S.D. Chargers, and Lee Roy Selmon,	Jan. 26, 2014	Team Rice 22, Team Sanders 21 Aloha Stadium, Honolulu (47,270) Nick Foles (Team Sanders), Philadelphia, Offensive MV
Feb. 6, 1983	Tampa Bay, players of the game NFC 20, AFC 19; Aloha Stadium, Honolulu (49,883) Dan Fouts, S.D. Chargers, and John Jefferson,	Jan. 25, 2015	Derrick Johnson (Team Rice), Kansas City, Defensive MV Team Irvin 32, Team Carter 28 University of Phoenix Stadium, Glendale (63,225)
Jan. 29, 1984	Green Bay, players of the game NFC 45, AFC 3; Aloha Stadium, Honolulu (50,445)	Jan. 21, 2017	Matthew Stafford (Team Irvin), Detroit, Offensive MVF J.J. Watt (Team Carter), Hou. Texans, Defensive MVF
Jan. 27, 1985	Joe Theismann, Washington, player of the game AFC 22, NFC 14; Aloha Stadium, Honolulu (50,385) Mark Gastineau, N.Y. Jets, player of the game	Jan. 31, 2016	Team Irvin 49, Team Rice 27 Aloha Stadium, Honolulu (49,616) Russell Wilson (Team Irvin), Seattle, Offensive MVF
Feb. 2, 1986	NFC 28, AFC 24; Aloha Stadium, Honolulu (50,101) Phil Simms, N.Y. Giants, player of the game	Jan. 29, 2017	Michael Bennett (Team Irvin), Seattle, Defensive MVF AFC 20, NFC 13
Feb. 1, 1987	AFC 10, NFC 6; Aloha Stadium, Honolulu (50,101) Reggie White, Philadelphia, player of the game		Camping World Stadium, Orlando (60,834) Travis Kelce (AFC), Kansas City, Offensive MVP
Feb. 7, 1988	AFC 15, NFC 6; Aloha Stadium, Honolulu (50,113)  Bruce Smith, Buffalo, player of the game	Jan. 28, 2018	Lorenzo Alexander (AFC), Buffalo, Defensive MVP AFC 24, NFC 23
Jan. 29, 1989	NFC 34, AFC 3; Aloha Stadium, Honolulu (50,113)  Randall Cunningham, Philadelphia, player of the game		Camping World Stadium, Orlando (51,019) Delanie Walker (AFC), Tennessee, Offensive MVP
Feb. 4, 1990	NFC 27, AFC 21; Aloha Stadium, Honolulu (50,445)  Jerry Gray, L.A. Rams, player of the game	Jan. 27, 2019	Von Miller (AFC), Denver, Defensive MVP AFC 26, NFC 7
Feb. 3, 1991 Feb. 2, 1992	AFC 23, NFC 21; Aloha Stadium, Honolulu (50,345)  Jim Kelly, Buffalo, player of the game  NFC 21, AFC 15; Aloha Stadium, Honolulu (50,209)		Camping World Stadium, Orlando (51,192) Patrick Mahomes (AFC), Kansas City, Offensive MVF Jamal Adams (AFC), N.Y. Jets, Defensive MVP
Feb. 7, 1993	Michael Irvin, Dal. Cowboys, player of the game AFC 23, NFC 20 (OT); Aloha Stadium, Honolulu (50,007)	Jan. 26, 2020	AFC 38, NFC 33  Camping World Stadium, Orlando (54,024)
Feb. 6, 1994	Steve Tasker, Buffalo, player of the game NFC 17, AFC 3; Aloha Stadium, Honolulu (50,026)		Lamar Jackson (AFC), Bal. Ravens, Offensive MVP Calais Campbell (AFC), Jacksonville, Defensive MVF
Feb. 5, 1995	Andre Rison, Atlanta, player of the game AFC 41, NFC 13; Aloha Stadium, Honolulu (50,529)	Feb. 6, 2022	AFC 41, NFC 35 Allegiant Stadium, Las Vegas (56,206)
Feb. 4, 1996	Marshall Faulk, Indianapolis, player of the game NFC 20, AFC 13; Aloha Stadium, Honolulu (50,034)	F.I. 0 F 2022	Justin Herbert (AFC), L.A. Chargers, Offensive MVP Maxx Crosby (AFC), Las Vegas, Defensive MVP
Feb. 2, 1997	Jerry Rice, San Francisco, player of the game AFC 26, NFC 23 (OT); Aloha Stadium, Honolulu (50,031) Mark Brunell, Jacksonville, player of the game	Feb. 2-5, 2023	*Pro Bowl Games week-long results: NFC 35, AFC 33; Feb. 5 flag competition: NFC 66, AFC 57 at Allegiant Stadium, Las Vegas (58,331)
Feb. 1, 1998	AFC 29, NFC 24; Aloha Stadium, Honolulu (49,995) Warren Moon, Seattle, player of the game		
Feb. 7, 1999	AFC 23, NFC 10; Aloha Stadium, Honolulu (50,075) Keyshawn Johnson, N.Y. Jets, and Ty Law, New England, co-players of the game		Bowl following the 2020 season, scheduled for Allegiant Vegas, was cancelled due to the COVID-19 pandemic.
Feb. 6, 2000	NFC 51, AFC 31; Aloha Stadium, Honolulu (50,112) Randy Moss, Minnesota, player of the game		FL launched a reimagined concept called the Pro Bowl -long series of AFC-vsNFC competitions culminating in
Feb. 4, 2001	AFC 38, NFC 17; Aloha Stadium, Honolulu (50,128) Rich Gannon, Oak. Raiders, player of the game	day of flag footb	
Feb. 9, 2002	AFC 38, NFC 30; Aloha Stadium, Honolulu (50,301) Rich Gannon, Oak. Raiders, player of the game		
Feb. 2, 2003	AFC 45, NFC 20; Aloha Stadium, Honolulu (50,125) Ricky Williams, Miami, player of the game		
Feb. 8, 2004	NFC 55, AFC 52; Aloha Stadium, Honolulu (50,127) Marc Bulger, St.L. Rams, player of the game		
Feb. 13, 2005	AFC 38, NFC 27; Aloha Stadium, Honolulu (50,225) Peyton Manning, Indianapolis, player of the game		
Feb. 12, 2006	NFC 23, AFC 17; Aloha Stadium, Honolulu (50,190)  Derrick Brooks, Tampa Bay, player of the game		
Feb. 10, 2007	AFC 31, NFC 28; Aloha Stadium, Honolulu (50,410) Carson Palmer, Cincinnati, player of the game		







DDO	RESULTS	(1071	2022)

		TS (1971-2022)				
			vas not played following the		,	,
Year	Date	Winner (Share)	Loser (Share)	Score	Site	Attendance
2022	Feb. 6	AFC (\$80,000)	NFC (\$40,000)	41-35	Las Vegas	56,206
2020	Jan. 26	AFC (\$70,000)	NFC (\$35,000)	38-33	Orlando	54,024
2019	Jan. 27	AFC (\$67,000)	NFC (\$34,000)	26-7	Orlando	51,192
2018	Jan. 28	AFC (\$64,000)	NFC (\$32,000)	24-23	Orlando	51,019
2017	Jan. 29	AFC (\$61,000)	NFC (\$30,000)	20-13	Orlando	60,834
2016	Jan. 31	Irvin (\$55,000)	Rice (\$28,000)	49-27	Honolulu	49,616
2015	Jan. 25	Irvin (\$55,000)	Carter (\$28,000)	32-28	Arizona	63,225
2014	Jan. 26	Rice (\$53,000)	Sanders (\$26,000)	22-21	Honolulu	47,270
2013	Jan. 27	NFC (\$50,000)	AFC (\$25,000)	62-35	Honolulu	47,134
2012	Jan. 29	AFC (\$50,000)	NFC (\$25,000)	59-41	Honolulu	48,423
2011	Jan. 30	NFC (\$45,000)	AFC (\$22,500)	55-41	Honolulu	49,331
2010	Jan. 31	AFC (\$45,000)	NFC (\$22,500)	41-34	Miami	70,697
2009	Feb. 8	NFC (\$45,000)	AFC (\$22,500)	30-21	Honolulu	49,958
2008	Feb. 10	NFC (\$40,000)	AFC (\$20,000)	42-30	Honolulu	50,044
2007	Feb. 10	AFC (\$40,000)	NFC (\$20,000)	31-28	Honolulu	50,410
2006	Feb. 12	NFC (\$40,000)	AFC (\$20,000)	23-17	Honolulu	50,190
2005	Feb. 13	AFC (\$35,000)	NFC (\$17,500)	38-27	Honolulu	50,225
2004	Feb. 8	NFC (\$35,000)	AFC (\$17,500)	55-52	Honolulu	50,127
2003	Feb. 2	AFC (\$30,000)	NFC (\$15,000)	45-20	Honolulu	50,125
2002	Feb. 9	AFC (\$30,000)	NFC (\$15,000)	38-30	Honolulu	50,301
2001	Feb. 4 Feb. 6	AFC (\$30,000)	NFC (\$15,000)	38-17	Honolulu	50,128
2000 1999	Feb. 6 Feb. 7	NFC (\$25,000) AFC (\$25,000)	AFC (\$12,500) NFC (\$12,500)	51-31 23-10	Honolulu Honolulu	50,112 50,075
1999	Feb. 7	AFC (\$25,000) AFC (\$25,000)	NFC (\$12,500) NFC (\$12,500)	29-24	Honolulu	49,995
1996	Feb. 1 Feb. 2	AFC (\$25,000) AFC (\$20,000)	NFC (\$12,500) NFC (\$10,000)	26-23 (OT)	Honolulu	50.031
1996	Feb. 4	NFC (\$20,000)	AFC (\$10,000)	20-23 (01)	Honolulu	50,031
1995	Feb. 5	AFC (\$20,000)	NFC (\$10,000)	41-13	Honolulu	50,529
1994	Feb. 6	NFC (\$20,000)	AFC (\$10,000)	17-3	Honolulu	50,026
1993	Feb. 7	AFC (\$10,000)	NFC (\$5,000)	23-20 (OT)	Honolulu	50,007
1992	Feb. 2	NFC (\$10,000)	AFC (\$5,000)	21-15	Honolulu	50,209
1991	Feb. 3	AFC (\$10,000)	NFC (\$5,000)	23-21	Honolulu	50,345
1990	Feb. 4	NFC (\$10,000)	AFC (\$5,000)	27-21	Honolulu	50,445
1989	Jan. 29	NFC (\$10,000)	AFC (\$5,000)	34-3	Honolulu	50,113
1988	Feb. 7	AFC (\$10,000)	NFC (\$5,000)	15-6	Honolulu	50,113
1987	Feb. 1	AFC (\$10,000)	NFC (\$5,000)	10-6	Honolulu	50,101
1986	Feb. 2	NFC (\$10,000)	AFC (\$5,000)	28-24	Honolulu	50,101
1985	Jan. 27	AFC (\$10,000)	NFC (\$5,000)	22-14	Honolulu	50,385
1984	Jan. 29	NFC (\$10,000)	AFC (\$5,000)	45-3	Honolulu	50,445
1983	Feb. 6	NFC (\$10,000)	AFC (\$5,000)	20-19	Honolulu	49,883
1982	Jan. 31	AFC (\$5,000)	NFC (\$2,500)	16-13	Honolulu	50,402
1981	Feb. 1	NFC (\$5,000)	AFC (\$2,500)	21-7	Honolulu	50,360
1980	Jan. 27	NFC (\$5,000)	AFC (\$2,500)	37-27	Honolulu	49,800
1979	Jan. 29	NFC (\$5,000)	AFC (\$2,500)	13-7	Los Angeles	46,281
1978	Jan. 23	NFC (\$5,000)	AFC (\$2,500)	14-13	Tampa	51,337
1977	Jan. 17	AFC (\$2,000)	NFC (\$1,500)	24-14	Seattle	64,752
1976	Jan. 26	NFC (\$2,000)	AFC (\$1,500)	23-20	New Orleans	30,546
1975	Jan. 20	NFC (\$2,000)	AFC (\$1,500)	17-10	Miami	26,484
1974	Jan. 20	AFC (\$2,000)	NFC (\$1,500)	15-13	Kansas City	66,918
1973	Jan. 21	AFC (\$2,000)	NFC (\$1,500)	33-28	Dallas	37,091
1972	Jan. 23	AFC (\$2,000)	NFC (\$1,500)	26-13	Los Angeles	53,647
1971	Jan. 24	NFC (\$2,000)	AFC (\$1,500)	27-6	Los Angeles	48,222

# 2022 PRO BOWL

Allegiant Stadium, Las Vegas, Nevada February 6, 2022, Attendance: 56,206 AFC 41 NFC 35—Justin Herbert connected with Mark Andrews for two touchdown passes to guide the AFC to a 41-35  $\,$ victory over the NFC in the Pro Bowl's return from the COVID-19 pandemic. Darius Leonard also returned an interception for a touchdown on the opening possession, and rookie quarterback Mac Jones passed for 112 yards and threw a touchdown pass. Herbert garnered the offensive MVP award with 98 passing yards, including his two

touchdown passes to Andrews, the Baltimore tight end who had had five catches for 82 yards. Defensive MVP honors went to Maxx Crosby, playing on his home field, who posted two sacks and broke up three passes. The AFC won its fifth consecutive Pro Bowl since the league returned to a conference format following the 2016 season. Cardinals quarterback Kyler Murray passed for 160 yards and three touchdowns for the NFC. Murray found Minnesota's Dalvin Cook for a TD with 2:36 to play. Tampa Bay's Antoine Winfield returned an interception 63 yards for a score to end the first quarter. The Raiders' Hunter Renfrow also caught a touchdown in the back of the end zone. Kickoffs were removed from the game for safety reasons. Wide receiver Mike Evans snagged a 19-yard touchdown after out-leaping the Raiders' Denzel Perryman in the first half. For the first time at the NFL level, Buffalo's Stefon Diggs faced off against his younger brother, Dallas cornerback Trevon Diggs. Stefon became a DB when Trevon came in as a receiver for the NFC in the first half, and Stefon broke up a pass in the end zone. On a third-quarter TD run, Stefon scored after a move on Trevon.



# **-**�

# **PRO BOWL SUMMARIES**

**NFC** 13 8 0 14 — 35 **AFC** 14 14 13 0 — 41 AFC—D.Leonard 45 interception return

(J.Tucker kick)

NFC—K.Juszczyk 14 pass from K.Cousins
(J.Flliott kick)

AFC—M.Andrews 15 pass from J.Herbert (J.Tucker kick)

NFC—A.Winfield 63 interception return (pass failed)

AFC—M.Garrett 22 fumble return (M.Jones-D.Johnson pass)

NFC—M.Evans 19 pass from K.Murray (K.Murray-C.Lamb pass)

AFC—M.Andrews 7 pass from J.Herbert (run failed)

AFC—H.Renfrow 6 pass from M.Jones (pass failed)

AFC—S.Diggs 4 run (J.Tucker kick) NFC—K.Pitts 5 pass from K.Murray (J.Elliott kick)

NFC—D.Cook 5 pass from K.Murray (J.Elliott kick)

#### 2020 PRO BOWL

Camping World Stadium, Orlando, Florida January 26, 2020, Attendance: 54,024

AFC 38, NFC 33—The AFC scored 10 points in the last 53 seconds of the first half, and Calais Campbell had a key fourthdown, fourth-quarter sack that resulted in a fumble and T.J. Watt's 82-vard game-deciding touchdown, to propel the AFC to victory. The AFC had the initial scoring opportunity, but Budda Baker intercepted Lamar Jackson's pass in the end zone for a touchback. Three plays later Drew Brees connected on a 59-yard pass to Kenny Golladay to set up Michael Thomas' 16-yard scoring grab for a 7-0 NFC lead. Jackson responded by completing all six of his pass attempts on the next drive, capped by Andre Roberts' 5-yard touchdown catch to tie the game in the final minute of the first quarter. The NFC retook the lead seven plays later, on a drive highlighted by a play in which Russell Wilson recovered his own fumble and completed a 45-yard pass to Jared Cook, to take a 14-7 lead on Amari Cooper's touchdown reception. The AFC answered with two fourthdown conversions, one on a 3-yard run by Jackson, and the other a 3-yard touchdown catch by Mark Andrews, to tie the game 14-14. With 1:51 left in the half Wilson's fourthand-13 pass fell incomplete. The AFC quickly took advantage with a 5-play, 56yard, 58-second drive, that featured Deshaun Watson's 29-yard pass to Andrews, and culminated with Jack Doyle's 13-yard scoring catch for a 21-14 lead with 53 seconds left before halftime. The AFC's defense then forced three consecutive incompletions and a punt, and Watson completed a 17-yard pass to Mark Ingram and 13-yard toss to Jarvis Landry to set up Justin Tucker's 50-yard field goal as the half expired for a 24-14 lead. The AFC drove to the NFC 20-vard line to begin the second half, but Harrison Smith intercepted Wat-

son's pass, ran 36 yards before lateraling the ball to Fletcher Cox, who went the remaining 61 yards and scored to pull the NFC to within 24-21. The NFC's defense forced a punt, and Kirk Cousins connected with Thomas on a 38-yard reception that was immediately followed by Davante Adams' 13-yard touchdown catch. Josh Allen blocked the extra point, so the NFC's advantage was just 27-24. Three plays later, Ryan Tannehill completed his only pass of the game, a short pass to DJ Chark that resulted in a 60-yard touchdown and gave the AFC a 31-27 lead with 1:37 remaining in the third quarter. On the next play Ezekiel Elliott attempted a halfbackoption pass that was intercepted by Joe Haden, but the NFC's defense responded with Za'Darius Smith's interception two plays later. The NFC drove to the AFC 9vard line, and with 10:49 to play faced fourth-and-9. Pete Carroll chose to go for it, but Campbell sacked Cousins and forced him to fumble. Watt recovered the ball and returned it 82 yards for a touchdown and 38-27 lead. Cousins responded with an 11play, 75-yard touchdown drive, with Adams' 4-yard catch cutting the deficit to 38-33 with 4:37 to play. The NFC went for the two-point conversion but Cousins was sacked. Instead of kicking off, the NFC chose to go for first down on fourth-and-15 from their own 25, but Cousins' pass was intercepted by Earl Thomas. Derrick Henry converted a first down on third-and-1 with 2:28 left and Ingram iced the game with a 4-yard run on second-and-2 with 2:06 to play. Jackson was named the Offensive Player of the Game and Campbell earned Defensive Player of the Game honors.

**NFC** 7 7 13 6 — 33 **AFC** 7 17 7 7 — 38 NFC—Thomas 16 pass from Brees

(Lutz kick)
AFC—Roberts 5 pass from Jackson
(Tucker kick)

NFC—Cooper 6 pass from Wilson (Lutz kick)

AFC—Andrews 3 pass from Jackson (Tucker kick) AFC—Doyle 13 pass from Watson

(Tucker kick) AFC—FG Tucker 50

NFC—Cox 61 interception return
(Lutz kick)

NFC—Adams 13 pass from Cousins (kick blocked)

AFC—Chark 60 pass from Tannehill (Tucker kick)

AFC—Watt 82 fumble return (Tucker kick)

NFC—Adams 4 pass from Cousins (pass failed)

# 2019 PRO BOWL

Camping World Stadium, Orlando, Florida January 27, 2019, Attendance: 51,192

**AFC 26, NFC 7**—The AFC's defense intercepted three passes, registered seven sacks, and permitted just 148 yards and 10

first downs en route to posting its third consecutive victory. Patrick Mahomes completed four passes on the opening drive, capped by Eric Ebron's 18-yard touchdown catch just 3:34 into the game for a 7-0 lead. The NFC countered by driving to the AFC's 4-yard-line, but Dee Ford and Brandon Williams stopped Kyle Juszczyk for no gain on fourth-and-2 to stop the threat. Late in the first quarter Mahomes completed a 50yard pass to Keenan Allen that set up Anthony Sherman's 1-vard run for a 14-0 lead. With Andrew Luck at quarterback, the AFC produced a methodical 17-play, 79yard drive that featured three third-down conversions and culminated with Jason Myers' 31-yard field goal for a 17-0 lead with 21 seconds left in the first half. In the third quarter, Jamal Adams intercepted wide receiver Adam Thielen's pass at the AFC 14 to guell a scoring threat by the NFC. The ensuing 57-yard drive led to Myers' second field goal for a 20-0 lead with 4:01 remaining in the third quarter. Early in the fourth quarter the NFC defense forced three consecutive incomplete passes by Deshaun Watson to take over on downs at their own 37. Dak Prescott engineered an 8-play, 63yard drive that was highlighted by two fourth-down conversions, the latter of which was a 20-yard pass to Austin Hooper on fourth-and-5 with 9:05 left in the game. NFC offensive players Saguon Barkley, Ezekiel Elliott, Mike Evans and Alvin Kamara took part in a handful of snaps on defense, and Evans intercepted a Watson pass with 6:17 to play. The NFC drove to the AFC 23, but Xavien Howard thwarted their final scoring chance with an interception at the AFC 18yard-line with 4:01 left. A 49-yard pass to Anthony Sherman gave the AFC a chance to play some defensive players on offense in the final minutes. Defensive end Melvin Ingram gained 2 yards on third-and-1 for a first down with 1:14 to play, and Watson tossed a 6-yard scoring pass to cornerback Jalen Ramsey with 22 seconds to play. The 2-point conversion pass intended for safety Derwin James fell incomplete. Mahomes was named the Offensive Player of the Game and Adams earned Defensive Player of the Game honors

**AFC** 7 10 3 6 — 26 **NFC** 0 0 0 7 — 7 AFC—Ebron 18 pass from Mahomes

(Myers kick)

AFC—Sherman 1 run (Myers kick) AFC—FG Myers 31

AFC—FG Myers 31 AFC—FG Myers 47

NFC—Hooper 20 pass from Prescott (Rosas kick)

AFC—Ramsey 6 pass from Watson (2-pt pass failed)

# 2018 PRO BOWL

Camping World Stadium, Orlando, Florida January 28, 2018, Attendance: 51,019

**AFC 24, NFC 23**—Delanie Walker caught 2 touchdown passes, including the game-winner with 1:31 remaining, as the





AFC rallied from a 17-point halftime deficit to defeat the NFC. The NFC opened the game with a 75-yard touchdown drive engineered by Drew Brees. The NFC used a pair of third-down conversion passes by Brees and Kyle Juszczyk's 2-yard run on fourth-and-1 to set up Brees' 8-yard touchdown pass to Adam Thielen. Following an exchange of field goals, the AFC was faced with fourth-and-7 from the AFC 41-yard line. Ben Roethlisberger's deep pass was intercepted by Harrison Smith and returned 79 yards for a touchdown and 17-3 lead. A 49yard pass from Alex Smith to Jarvis Landry put the AFC in the NFC red zone, but Patrick Peterson intercepted Smith's pass in the end zone three plays later to stifle the AFC. Russell Wilson guided the NFC down field, and Mark Ingram added a key 11-yard run to set up Graham Gano's 40-yard field goal as the half expired for a 20-3 NFC lead. Smith's 44-yard pass to T.Y. Hilton three plays into the second half set up Walker's 4-yard touchdown catch to cut the deficit to 20-10. Five plays later, Casey Hayward's interception, then lateral to Reshad Jones for 23 yards, followed by his lateral to Jalen Ramsey for another 23 yards, gave the AFC momentum. Moments later Derek Carr connected on a 39-yard pass to Hilton and LeSean McCoy scored on the next play to pull the AFC to within 20-17 with 5:36 left in the third quarter. The NFC responded with a 13-play drive, but Cameron Heyward's sack of Jared Goff on third down forced the NFC to settle for Gano's third field and a 23-17 lead with 14:09 to play. With 3:46 remaining, faced with fourth-and-3 near midfield, Goff's pass to Doug Baldwin fell incomplete. The AFC took over, Carr completed a 12-yard pass to Landry on fourth-and-7 to keep the drive alive, and he fired an 18-yard touchdown pass to Walker with 1:31 left to give the AFC its first lead of the game, 24-23. Von Miller sacked Goff, forced him to fumble, and recovered the ball at the NFC 27 to clinch the victory. Walker was named the Offensive Player of the Game and Miller earned Defensive Player of the Game honors.

 NFC
 7
 13
 0
 3
 —
 23

 AFC
 3
 0
 14
 7
 —
 24

 NFC—Thielen 8 pass from Brees (Gano kick)

 AFC—FG Boswell 41

 NFC—FG Gano 43
 NFC—Smith 79 interception return (Gano kick)

(Gano Kick)
NFC—FG Gano 40
AFC—Walker 4 pass from A. Smith

(Boswell kick)
AFC—McCoy 2 run (Boswell kick)

NFC—FG Gano 38 AFC—Walker 18 pass from Carr (Boswell kick)

#### 2017 PRO BOWL

Camping World Stadium, Orlando, Florida January 29, 2017, Attendance: 60,834

AFC 20, NFC 13-In the first AFC-NFC game played in four years, Lorenzo Alexander intercepted a pass at the 2-yardline with 1:23 remaining to secure the AFC's victory. After three years of teams being picked by former stars, the traditional AFC-NFC series is now knotted at 22 wins apiece. The NFC had the first scoring opportunity, but Ezekiel Elliott was stopped shy of the goal line by Zach Brown on fourth-and-goal midway through the first quarter. On the first play of the second quarter, Alex Smith completed a 26-yard touchdown pass deep down the left side to Delanie Walker. The NFC drove to the AFC 4-yard-line but Stephon Gilmore intercepted Drew Brees' next pass for a touchback. Richard Sherman returned the favor three plays later when he stepped in front of an Andy Dalton pass and returned it 6 yards to the NFC's 42-yard-line. Four plays later, after a key 6-yard pass to Jimmy Graham on third-and-5. Brees connected deep down the left side with Doug Baldwin for a gametying 47-yard touchdown. Late in the first half, Tyreek Hill's 38-yard punt return set up Dalton's 23-yard touchdown pass to Travis Kelce for a 14-7 AFC lead. The AFC started the second half with consecutive scoring drives in excess of seven minutes, the first engineered by Dalton and the second by Philip Rivers. Both resulted in Justin Tucker field goals for a 20-7 lead with 14:12 remaining. Kirk Cousins guided the NFC to a pair of field goals on their next two possessions to cut the deficit to 20-13 with 4:29 to play. Rivers passed for a first down on the AFC's next possession, but then was sacked on three consecutive plays to force at punt. Cousins and the NFC began their final drive at their own 31-yard-line with 2:37 to play. He completed five of his first six passes, including a pair to Baldwin and Graham, to reach the AFC 24. Following an offside penalty, Cousins pass deep down the middle was intercepted by Alexander at the 2-yard line. Following a 20-yard return, Alexander lateraled the ball to Agib Talib, who raced 66 yards to the NFC 12, to clinch the victory. Kelce had 3 catches for 36 yards and was named the Offensive Player of the Game. Alexander's game-clinching interception earned him Defensive Player of the Game honors

AFC 0 14 3 3 — 20
NFC 0 7 0 6 — 13
AFC—Walker 26 pass from Smith

(Tucker kick)

NFC—Baldwin 47 pass from Brees (Prater kick)

AFC—Kelce 23 pass from Dalton (Tucker kick)

AFC—FG Tucker 38 AFC—FG Tucker 31 NFC—FG Prater 42

NFC-FG Prater 46

#### 2016 PRO BOWL

Aloha Stadium, Honolulu, Hawai'i January 31, 2016, Attendance: 49,616

TEAM IRVIN 49, TEAM RICE 27—Team Irvin's defense had 6 interceptions, which led to 21 points, to help guide them to victory. Eli Manning engineered the opening drive for Team Rice, capped by his 4-yard touchdown pass to Travis Kelce. On Team Irvin's first play from scrimmage, Russell Wilson completed a 61-yard pass to DeAndre Hopkins deep down the right sideline to set up his 14-yard touchdown pass to Julio Jones. Sean Lee's interception two plays later led to Wilson's second touchdown pass, this one to Devonta Freeman, to give Team Irvin a 14-7 lead with 3:40 left in the first quarter. Following an exchange of punts, NaVorro Bowman intercepted a pass that sparked a 5-play, 75-yard drive, keyed by Wilson's 48-yard pass to Allen Robinson and capped by his 10-yard scoring toss to Todd Gurley for a 21-7 Team Irvin lead early in the second quarter. Team Rice responded with Derek Carr's 10-yard touchdown pass to Kelce, on third-and-goal, to cut the deficit to 21-14. Marcus Peters intercepted Teddy Bridgewater's pass on the next play from scrimmage, and his 37-yard return gave Team Rice the ball at the Team Irvin 26-yard-line. Two plays later, Jurrell Casey intercepted a short pass to thwart the rally. Bridgewater's 44-vard pass to A.J. Green moments later led to Darren Sproles' 2-yard touchdown catch with 32 seconds left in the half for a 28-14 Team Irvin lead. Team Rice began the second half with a 10-play, 75yard drive, highlighted by Cedric Peerman's 6-yard run from punt formation on fourthand-2, and capped by Doug Martin's 3-yard touchdown run, to pull within 28-21. Team Irvin needed just four plays to answer, with Robinson catching a 50-yard touchdown pass from Bridgewater. Tyrod Taylor had passes intercepted on the next two Team Rice possessions, the second of which, by Dominique Rodgers- Cromartie, led to Jameis Winston's 53-yard touchdown pass to Delanie Walker, and a 42-21 lead with 1:51 left in the third guarter. On Team Irvin's next drive, Winston was 3-for-3 on thirddown pass situations, with Hopkins' 7-yard touchdown catch increasing the lead to 49-21 with 7:50 remaining. Taylor completed four consecutive passes, the last of which to Jarvis Landry for a 31-yard touchdown with 6:05 to play, to cut the lead to 49-27. Two plays later Khalil Mack recovered Winston's fumble at the Irvin 22-yard-line, but Bowman intercepted Taylor's pass on the next play and Team Irvin was able to run out the final 5:23. Wilson, who completed 8 of 12 passes for 164 yards and 3 touchdowns, was the Offensive MVP, while Michael Bennett, who had the game's lone sack, along with a tackle for loss and pass defensed,

 Irvin
 14
 14
 14
 7
 —
 49

 Rice
 7
 7
 7
 6
 —
 27

 Rice
 —
 Kelce 4 pass from E. Manning



earned Defensive MVP honors.



(J. Brown kick)

Irv —J. Jones 14 pass from Wilson (pass failed)

Irv — Freeman 6 pass from Wilson (J. Jones pass from Wilson)

Irv — Gurley 10 pass from Wilson (Bailey kick)

Rice — Kelce 10 pass from Carr (J. Brown kick)

Irv — Sproles 2 pass from
Bridgewater (Bailey kick)

Rice — Martin 3 run (J. Brown kick)

Irv — Robinson 50 pass from Bridgewater (Bailey kick)

Irv — Walker 53 pass from Winston (Bailey kick)

Irv — Hopkins 7 pass from Winston (Bailev kick)

Rice — Landry 31 pass from Taylor (pass failed)

# 2015 PRO BOWL

University of Phoenix Stadium, Glendale, Arizona

January 25, 2015, Attendance: 63,225

IRVIN TEAM 32, TEAM CARTER 28-Both teams scored on their first two possessions. After an Adam Vinatieri field goal, Andrew Luck completed all five pass attempts on his first possession to give Team Carter a 7-3 lead. Two plays later, Matthew Stafford connected with Golden Tate on a 60-yard pass to set up his 10-yard touchdown pass to Emmanuel Sanders for a 9-7 lead. Luck completed a 30-yard pass to Antonio Brown on thirdand-17 to keep the next drive alive and regained the lead with a 14-yard touchdown pass to T.Y. Hilton. Stafford engineered two more scoring drives early in the second quarter, highlighted by a 48-yard pass to Odell Beckham, Jr. and a 29-yard pass to Sanders, en route to a 19-13 lead with 5:45 left in the half. Drew Brees responded by completing all five of his pass attempts on the ensuing drive, and John Kuhn gained two yards on fourth-and-1, to set up Brees' 21-yard touchdown pass to Jordy Nelson to give Team Carter a 20-19 lead with 1:59 left in the second quarter. Stafford drove Team Irvin to the Carter 2-yard-line with 23 seconds left in the half, but J.J. Watt intercepted his short pass intended for Tate to help Team Irvin hold a one-point halftime lead. On the first play of the second half, Stafford fumbled the snap and Watt recovered the fumble. Three plays later Brees connected with Olsen on a 10-yard touchdown pass and 2-point conversion toss to Hilton for a 28-19 lead for Team Carter. Brent Grimes intercepted Brees' pass for a touchback later in the third quarter to keep Team Irvin within nine points. Mark Ingram carried six times for 45 yards on the ensuing drive and Matt Ryan culminated the drive with a 1yard touchdown pass to Sanders. Vinatieri missed his second extra point of the game, so Team Irvin trailed by three points with 1:52 left in the third quarter. Midway through the fourth quarter, Darren Sproles had a 30yard run to help get Team Irvin into scoring position. Faced with fourth-and-goal from the 1-yard-line with 3:14 to play, Team Irvin forwent a game-tying field-goal attempt and Ryan tossed a 1-yard touchdown to Jimmy Graham for a 32-28 lead. Andy Dalton drove Team Carter down to the Team Irvin 19-yard-line with 1:06 remaining, but then threw four consecutive incompletions and Team Carter prevailed. Watt had four passes defensed, recovered a fumble and had an interception to earn defensive player of the game honors. Stafford was named offensive player of the game with 316 passing yards and 2 touchdowns.

Irvin 9 10 6 7 — 32 Carter 13 7 8 0 — 28

Irv — FG Vinatieri 32 Cart — Olsen 17 pass from Luck

(Parkey kick)

— Sanders 10 pass from Stafford (kick failed)

Cart — Hilton 14 pass from Luck (pass failed)

Irv — Graham 6 pass from Stafford (Vinatieri kick)

Irv — FG Vinatieri 28

Cart — Nelson 21 pass from Brees (Parkey kick)

Cart — Olsen 10 pass from Brees (Hilton pass from Brees)

v — Sanders 1 pass from Ryan (kick failed)

rv — Graham 1 pass from Ryan (Vinatieri kick)

#### 2014 PRO BOWL

Aloha Stadium, Honolulu, Hawai'i

January 26, 2014, Attendance: 47,270

TEAM RICE 22. SANDERS 21—DeMarco Murray scored on a 20-yard touchdown pass, and Mike Tolbert added the 2-point conversion run, with 41 seconds remaining as Team Rice rallied to defeat Team Sanders. The game marked the first in which the Pro Bowl players were split into teams via a draft held by Pro Football Hall of Fame players Jerry Rice and Deion Sanders. Team Sanders scored first as Andrew Luck completed a 36-yard flea-flicker touchdown pass to DeSean Jackson for a 7-0 less than five minutes into the game. Team Rice had a chance to tie the game at the end of th first quarter, but Eric Berry intercepted a Drew Brees pass in the end zone. Brees bounced back on the next series, tying the game on an 8-yard scoring pass to Jimmy Graham. Dontari Poe's interception and 42-yard return to the Team Rice's 7-yard-line set up Cam Newton's 1-yard run to give Team Sanders a 14-7 lead. Just before halftime Team Rice's Derrick Johnson forced Alfred Morris to fumble. Alterraun Verner recovered the fumble at Team Rice's own 42-yard line, and Philip Rivers completed the final four passes on a 58-yard drive, capped by his 10-yard touchdown pass to Josh Gordon, to tie the game 14-14 with 36 seconds left in the half. Team Sanders' Justin Tucker

attempted a 66-yard field goal to conclude the half, but the kick fell short. Team Sanders had a chance to retake the lead early in the second half following Berry's fumble recovery at the 24-yard line, but Newton's fourth-and-goal pass from the 4yard line fell incomplete. In the fourth guarter, Stephen Gostkowski's 53-yard field-goal attempt for Team Rice hit the right upright, maintaining the tie score with 7:24 to play. Three plays later Nick Foles completed a 39-vard pass to Antonio Brown to set up his 12-yard touchdown pass to Jordan Cameron for a 21-14 lead for Team Sanders with 4:41 remaining. On the next possession, on fourth-and-2 from their own 30 with 3:48 remaining, Tolbert took a direct snap from punt formation and ran seven yards for a first down. Alex Smith then completed a 16-yard pass to Gordon on fourth-and-8, keeping the drive alive for Team Rice. However, Brent Grimes intercepted Smith's pass and returned it to Team Sanders' 30 with 2:17 remaining. Team Rice was able to force a punt, and Dexter McCluster returned it 26 yards to his own 42-yard line. With 1:24 on the clock and trailing 21-14, Smith completed a 24-yard pass to Gordon on the first play. Two plays later he connected with Alshon Jeffery on a 12-yard reception. On the next play he found Murray over the middle. Murray powered through Team Sanders' defense for the touchdown. Team Rice head coach Ron Rivera went for the 2point conversation, and Tolbert blasted over the middle for a 22-21 lead with 41 seconds left. Team Sanders reached the Team Rice 49-vard-line with five seconds left. Tucker attempted a 67-yard field goal but it fell short. Team Rice's Smith passed for a game-high 116 yards. Gordon had 6 catches. Linebacker Johnson had a team-high 9 tackles, and one forced fumble, to be named the game's defensive most valuable player. For Team Sanders, Foles, who led the NFL in passer rating, had a game-best 130.8 rating by completing 7 of 10 passes for 89 yards and 1 touchdown and was named the game's offensive most valuable player. Jamaal Charles rushed for a gamebest 43 yards.

**Rice** 0 14 0 8 — 22 **Sanders**7 7 0 7 — 21

San — Jackson 36 pass from Luck (Tucker kick)

Rice — Graham 8 pass from Brees (Gostkowski kick)

San — Newton 1 run (Tucker kick) Rice — Gordon 10 pass from

Rivers (Gostkowski kick)

— Cameron 12 pass from Foles

(Tucker kick)

Rice — Murray 20 pass from A. Smith (Tolbert run)





#### 2013 PRO BOWL

Aloha Stadium, Honolulu, Hawai'i January 27, 2013, Attendance: 47,134

NFC 62, AFC 35—Russell Wilson passed for 3 touchdowns as the NFC scored touchdowns on six consecutive possessions in the second and third quarters en route to victory. Drew Brees fumbled on the first play of the game. It was recovered by Jairus Byrd and four plays later Peyton Manning completed a 6-yard touchdown pass to A.J. Green for a 7-0 lead 59 seconds into the game. The NFC's defense forced punts on the AFC's next three possessions, but when Derrick Johnson intercepted a pass by Eli Manning and returned it 42 yards for a touchdown, the AFC led 14-10 with 11:14 remaining in the second guarter. The NFC regained the lead 17-14 on Victor Cruz' 9-yard touchdown catch. William Moore intercepted a pass on the AFC's next possession, and on the next play Eli Manning completed a 52-yard pass to Kyle Rudolph, setting up Marshawn Lynch's 1-yard touchdown run for a 24-14 lead with 1:41 left in the half. Julius Peppers sacked Matt Schaub on third down to force Dustin Colquitt's fourth punt of the half. Eli Manning then engineered a 71-yard drive in the final 1:08 of the half, started by Rudolph's 20-yard catch on the first play of the drive, keyed by Larry Fitzgerald's 15vard catch on third down, and capped by Rudolph's 3-yard touchdown catch as the half expired for a 31-14 lead. Earl Thomas intercepted Schaub's pass on the second play of the second half, and three plays later Wilson completed a 28-yard touchdown pass to Doug Martin. Schaub responded with a 16-play, 80-yard drive, capped by his 4-yard touchdown pass to Joshua Cribbs. However, the NFC answered by scoring twice in a span of 2 minutes, 1 second. Leon Washington set the stage with a Pro Bowl record 92-vard kickoff return that set up Wilson's 9-yard touchdown pass to Fitzgerald. The AFC's Andrew Luck fumbled on his first play from scrimmage and Gerald McCoy recovered. Vincent Jackson caught a 5-yard scoring pass from Wilson five plays later to give the NFC a 52-21 lead with 1:51 left in the third quarter. Cribbs fumbled on the ensuing kickoff and Chad Greenway recovered, setting up Blair Walsh's 26-yard field goal for a 55-21 lead. In the fourth quarter for the AFC Luck and Green combined for a pair of touchdowns, finishing 80and 77-yard fourth-quarter drives. For the NFC, Cruz' Pro Bowl-record 10th catch set up the NFC's final points, a 3-yard scoring run by Jerome Felton. Eli Manning was 16 of 23 for 191 yards and 2 touchdowns, with 1 interception. Brees was 8 of 11 for 131 yards and 1 touchdown, while Wilson was 8 of 10 for 98 yards and 3 touchdowns. Cruz had 10 receptions for 96 yards and 1 touchdown. Rudolph, who was chosen as the game's MVP, had 5 receptions for 122 yards and 1 touchdown. Schaub completed 12 of 22 for 113 yards and 1 touchdown, with 2 interceptions. Luck was 12 of 19 for 205 yards and 2 touchdowns, with 1 interception, and Peyton Manning was 6 of 12 for 43 yards and 1 touchdown. Green had 7 catches for 119 yards and 3 touchdowns.

**AFC** 7 7 7 14 — 3 **NFC** 7 24 21 10 — 6

AFC — Green 6 pass from P. Manning (Dawson kick)

NFC — V. Jackson 36 pass from Brees (Walsh kick)

NFC - FG Walsh 48

AFC — D. Johnson 42 interception return (Dawson kick)

NFC — Cruz 9 pass from E. Manning (Walsh kick)

NFC — Lynch 1 run (Walsh kick)

NFC — Rudolph 3 pass from E. Manning (Walsh kick)

NFC — Martin 28 pass from Wilson (Walsh kick)

AFC — Cribbs 4 pass from Schaub (Dawson kick)

NFC — Fitzgerald 9 pass from Wilson (Walsh kick)

NFC — V. Jackson 5 pass from Wilson (Walsh kick)

NFC - FG Walsh 26

AFC — Green 4 pass from Luck (Dawson kick)

NFC — Felton 3 run (Walsh kick)
AFC — Green 49 pass from Luck
(Dawson kick)

#### 2012 PRO BOWL

Aloha Stadium, Honolulu, Hawai'i January 29, 2012, Attendance: 48,423

AFC 59, NFC 41—Brandon Marshall established a Pro Bowl record with 4 touchdown catches as the AFC defeated the NFC. The two teams combined for 1,142 total yards, including 596 by the AFC. The NFC scored the first two touchdowns in a span of nine seconds. After Aaron Rodgers connected with Larry Fitzgerald on a 10yard touchdown, the NFC's Charles Tillman successfully recovered an onside kick. On the next play, Rodgers found Fitzgerald for a 44-yard touchdown deep down the right sideline for a 14-0 lead 5:55 into the game. The NFC's Clay Matthews then intercepted a pass, but during the return the NFC lateraled the ball and Julius Peppers fumbled. Vincent Jackson recovered and the AFC scored three plays later to cut the deficit to 14-7. Champ Bailey recovered LeSean McCoy's fumble at the AFC' 15-yard line on the ensuing possession and Ben Roethlisberger found Marshall for a 74-yard touchdown pass to tie the game with 2:35 left in the first quarter. Patrick Peterson's interception in the end zone resulted in a touchback and thwarted an AFC scoring opportunity early in the second quarter. Drew Brees guided the NFC on an 80-yard drive on the next possession, capped by his fourth-andgoal 2-yard touchdown pass to Jimmy Graham for a 21-14 lead. Philip Rivers answered with a 29-yard touchdown pass to Marshall to tie the game. On its next possession, the NFC was forced to punt but punter Andy Lee completed an 8-yard pass to Peterson for a first down. Three plays later Greg Jennings caught an 11-yard touchdown pass from Brees for a 28-21 lead. The half ended with Rivers finding Antonio Gates for a 27-yard touchdown on the last play of the first half to tie the game 28-28. Eric Weddle intercepted Cam Newton's pass early in the second half to set up Sebastian Janikowski's 37-yard field goal, but Newton found Steve Smith for a 55-yard touchdown three plays later as the NFC retook the lead 35-31. The NFC had its second successful onside kick, this one recovered by Brian Jennings, but was unable to capitalize as Johnathan Joseph intercepted Newton's pass to stop the NFC's drive. The AFC resulted with a long drive, but A.J. Green fumbled at the NFC 1-yard-line and Eric Thomas recovered in the end zone for a touchback. The AFC's defense then forced a punt and Andy Dalton connected with Marshall on a 47-yard touchdown pass for a 38-35 lead. Another NFC punt led to a 46-yard punt return by Antonio Brown and set up Vonta Leach's 1-yard touchdown for a 45-35 lead with 11:40 to play. The AFC's defense forced a third consecutive punt, Brown had a 32-yard return, and Marshall ended the drive with his fourth scoring catch, a 3-yard reception, for a 52-35 lead with 8:25 remaining. On the next drive Weddle intercepted his second pass of the day. He returned it 27 yards, lateraled to Derrick Johnson, who returned it the remaining 60 yards for a touchdown a 59-35 lead. Newton's 36-yard touchdown pass to Fitzgerald with 2:37 to play finished the scoring. Marshall finished with 6 catches for 176 yards and 4 touchdowns. The NFC had three players with more than 100 receiving yards: Smith (118 yards, 5 catches), Tony Gonzalez (114, 7), and Fitzgerald (111, 6).

NFC 14 14 7 6 — 41 AFC 14 14 10 21 — 59

NFC — Fitzgerald 10 pass from Rodgers (Akers kick)

NFC — Fitzgerald 44 pass from Rodgers (Akers kick)

AFC — Green 34 pass from Roethlisberger (Janikowski kick)

AFC — Marshall 74 pass from Roethlisberger (Janikowski kick)

NFC — Graham 2 pass from Brees (Akers kick)

AFC — Marshall 29 pass from Rivers (Janikowski kick)

NFC — Jennings 11 pass from Brees (Akers kick)

AFC — Gates 27 pass from Rivers (Janikowski kick)

AFC — FG Janikowski 37

NFC — Smith 55 pass from Newton (Akers kick)

AFC — Marshall 47 pass from Dalton (Janikowski kick)

AFC - Leach 1 run (Janikowski kick)

AFC — Marshall 3 pass from Dalton (Janikowski kick)





AFC — Johnson 60 interception return (Janikowski kick)

NFC — Fitzgerald 36 pass from Newton (kick short)

#### 2011 PRO BOWL

Aloha Stadium, Honolulu, Hawai'i January 30, 2011, Attendance: 49,331

NFC 55, AFC 41—The NFC jumped out to a 42-0 lead, scoring six touchdowns in less than 14 minutes, and forced six turnovers en route to victory. After the AFC failed to convert a fourth-and-three from the NFC's 41-yard line, Michael Vick scrambled for a first down on third-and-6, and completed a 23-vard pass to Roddy White on thirdand-10 to set up Ovie Mughelli's 1-yard touchdown run with 3:14 left in the first quarter. On the AFC's next play, London Fletcher intercepted Philip Rivers' pass and returned it to the AFC 43. Five plays later, Adrian Peterson scored on a 14-yard run for a 14-0 lead. DeAngelo Hall and Devin McCourty had interceptions on back-toback plays to give the AFC the ball, but Brent Grimes snared a Peyton Manning pass at the NFC 42. Keyed by a Devin Hester 19-vard run, the NFC took a 21-0 lead on Matt Ryan's 4-yard touchdown pass to Tony Gonzalez with 10:41 remaining in the half. On the next play from scrimmage, Wes Welker fumbled. Hall returned the fumble 34 yards for a touchdown and 28-0 advantage. The NFC defense forced a three-and-out, and Ryan's 25-yard touchdown pass to Larry Fitzgerald four plays later extended the lead. Two plays later, Antoine Winfield intercepted Matt Cassel's pass, and Steven Jackson's 21-yard scoring scamper gave the NFC a 42-0 lead with 4:32 left in the half. The NFC scored six touchdown in 13 minutes, 42 seconds. The AFC cracked the scoreboard as Jamaal Charles carried five times on a six-play drive, capped by his 8yard scoring run with 1:54 left in the half. Rivers engineered an eight-play, 69-yard drive to begin the second half, and his 16yard touchdown pass to Reggie Wayne cut the deficit to 42-14. Hester then fumbled the ensuing kickoff. Montell Owens scooped up the ball for an 8-yard touchdown return for 14 points in five seconds. David Akers then made a field goal. It was his 48th career Pro Bowl point, setting the game's all-time scoring record. Rivers' touchdown pass to Marcedes Lewis cut the deficit to 45-28, and the AFC drove into NFC territory on its next drive, but failed to convert on fourth-andseven with 8:10 to play. Akers made his second field goal, and three plays later Jon Beason intercepted a pass by Cassel and returned it 49 yards for a touchdown and 55-28 lead with 3:33 remaining. Cassel threw two touchdowns in the final 1:55, including a 67-yard pass play that included laterals by Dwayne Bowe and Owens to center Alex Mack, who took the ball the final 40 yards. With a fumble return for a touchdown, along with an interception, Hall was named MVP, only the second defensive 
 AFC
 0
 7
 21
 13
 —
 41

 NFC
 14
 28
 3
 10
 —
 55

 NFC
 Mughelli 1 run (Akers kick)

NFC — Peterson 14 run (Akers kick)

NFC — Gonzalez 4 pass from Ryan (Akers kick)

NFC — Hall 34 fumble return

(Akers kick)

NFC — Fitzgerald 25 pass from Ryan

(Akers kick)

NFC — Jackson 21 run (Akers kick) AFC — Charles 8 run (Cundiff kick)

AFC — Wayne 16 pass from Rivers

(Cundiff kick)

AFC — Owens 8 fumble return
(Cundiff kick)

NFC — FG Akers 41

AFC — M. Lewis 28 pass from Rivers (Cundiff kick)

NFC - FG Akers 38

NFC — Beason 49 interception return (Akers kick)

FC — Owens 7 pass from Cassel (Cundiff kick)

AFC — Mack 67 pass play from Cassel (pass failed)

#### 2010 PRO BOWL

Sun Life Stadium, Miami, Florida January 31, 2010, Attendance: 70,697

AFC 41, NFC 34—Matt Schaub passed for 2 scores and Chris Johnson scored the tie-breaking touchdown with 5:59 to play as the AFC defeated the NFC. This marked the first time the Pro Bowl was played prior to the Super Bowl. The AFC began the game with identical 5-play, 65yard scoring drives that ended with Schaub touchdown passes to take a 14-3 lead just eight minutes, one second into the game. Aaron Rodgers answered with back-to-back scoring drives of 80 and 78 yards, the latter of which featured a 12-yard pass from Rodgers to DeSean Jackson on fourth-and-7, and was capped by the duo's 7-yard touchdown, for a 17-14 NFC lead. With the score 17-17, Josh Cribbs returned a punt 65 yards just before halftime, but Dan Carpenter's 36-yard field-goal attempt sailed wide right as the half expired. The NFC scored on the second play of the third quarter, as Jackson took a short pass from Donovan McNabb and sprinted for a 58-yard touchdown. Undeterred, David Garrard needed just two plays to tie the game on his deep 48-yard touchdown toss to Vincent Jackson. The AFC defense made a key play on the next play from scrimmage, as Brian Dawkins intercepted McNabb's pass to set up Maurice Jones-Drew's 4-yard touchdown run. The AFC defense then forced a punt, and Dan Carpenter made a 26-yard field goal to give the AFC a 34-24 lead with 5:09 left in the third quarter. Tony Romo entered the game and completed six consecutive passes to set up DeAngelo Williams' touchdown to pull within three points. Asante Samuel then intercepted Vince Young's pass and returned it 35 yards. David Akers

tie the score 34-34 with 11:43 to play. Schaub re-entered the game and led the AFC on an 11-play, 76-yard march, highlighted by Andre Johnson's 7-yard catch on fourth-and-2, and capped by Chris Johnson's 2-yard run with 5:59 to play. Romo drove the NFC to the AFC 31-yard line, but on third down James Harrison intercepted Romo's pass and returned it 34 yards. Le'Ron McClain clinched the victory with his 3-yard run on fourth-and-1 with 1:40 remaining, allowing the AFC to run out the clock. Schaub, who was named the MVP, was 13 of 17 for 189 yards and 2 touchdowns and Garrard was 8 of 14 for 183 yards and a score. Vincent Jackson had 7 receptions for 122 yards. For the NFC, Rodgers was 15 of 19 for 197 yards and 2 touchdowns. DeSean Jackson had 6 catches for 101 yards.

**NFC** 10 7 14 3 — 34 **AFC** 14 3 17 7 — 41

AFC — A. Johnson 33 pass from Schaub (Carpenter kick)

NFC — FG Akers 47

AFC — Marshall 23 pass from Schaub

(Carpenter kick)

NFC — Smith 48 pass from Rodgers (Akers kick)

NFC — D. Jackson 7 pass from Rodgers (Akers kick)

AFC — FG Carpenter 30

NFC — D. Jackson 58 pass from McNabb (Akers kick)

McNabb (Akers kick)
AFC — V. Jackson 48 pass from

Garrard (Carpenter kick)

AFC — Jones-Drew 4 run (Carpenter kick) AFC — FG Carpenter 26

NFC — D. Williams 7 run (Akers kick)

NFC — FG Akers 39

AFC — C. Johnson 2 run (Carpenter kick)

#### 2009 PRO BOWL

Aloha Stadium, Honolulu, Hawaii February 8, 2009, Attendance: 49,958

NFC 30, AFC 21—Larry Fitzgerald caught 2 touchdown passes, including the goahead score with 4:03 remaining, as the NFC rallied to defeat the AFC. Fitzgerald, who also caught a 46-yard touchdown as the first half expired, was the game's MVP with 5 receptions for 81 yards along with the 2 scores. The AFC marched 96 yards on its first possession, with Peyton Manning completing 6 of 8 passes, capped by his 19-yard scoring toss to Tony Gonzalez. The AFC had a 16-play drive in the second quarter, but on fourthand-goal from the NFC's 1-yard line, Manning's pass for Brandon Marshall was incomplete. After a punt, Kerry Collins needed just 49 seconds to drive 52 yards, and his 9-yard touchdown pass to Owen Daniels AFC a the

14-3 lead with 28 seconds left in the half. However, Drew Brees lofted a long pass as the half expired. Fitzgerald caught the ball despite Cortland Finnegan's defense, and his touchdown trimmed the deficit to 14-10. Late in the third quarter, Jared Allen sacked.



made a 39-yard field goal moments later to

player in 21 years so honored.

Collins, forced him to fumble, and recovered the ball. On the next play, Adrian Peterson scored on a 10-yard run for a 17-14 NFC lead. Early in the fourth quarter, Jay Cutler engineered a 13-play, 89-yard drive, highlighted by a 13-yard pass to Reggie Wayne on third-and-8, and capped by Le'Ron McClain's 5-yard run with 6:59 remaining for a 21-17 AFC lead. Clifton Smith returned the ensuing kickoff 55 yards, and Eli Manning completed a 24-yard pass to Anguan Boldin. On third-and-goal from the AFC's 2, Manning found Fitzgerald for a 24-21 lead. Julius Peppers' interception set up John Carney's 48-yard field goal with 2:06 to play. After four consecutive incomplete passes by Cutler, the 44-year-old Carney, the oldest player in Pro Bowl history, tacked on a 26yard field goal with 32 seconds left to clinch the victory. Brees was 11 of 19 for 142 yards and 1 touchdown, and Eli Manning was 8 of 14 for 111 yards and 1 touchdown, with 1 interception. Peterson led the NFC with 48 rushing yards, and Steve Smith had 6 receptions for 89 yards. Peyton Manning was 12 of 17 for 151 yards and 1 touchdown, while Collins was 10 of 15 for 108 yards and 1 touchdown, with 1 interception. Eli and Peyton Manning were the first brother quarterbacks to play against each in the Pro Bowl. Marshawn Lynch had 48 rushing yards for the AFC, while Gonzalez had 6 catches for 98 yards.

NFC 0 10 13 30 **AFC** 7 0 7 Gonzalez 19 pass from P. Manning (Gostkowski kick)

- FG Carney 37 NFC

— Daniels 9 pass from Collins AFC (Gostkowski kick)

NFC — Fitzgerald 46 pass from Brees (Carney kick)

NFC — Peterson 10 run (Carney kick)

AFC — McClain 5 run (Gostkowski kick)

NFC — Fitzgerald 2 pass from

E. Manning (Carney kick) NFC - FG Carney 48

NFC - FG Carney 26

# 2008 PRO BOWL

Aloha Stadium, Honolulu, Hawaii February 10, 2008, Attendance: 50,044

NFC 42, AFC 30—Adrian Peterson rushed for 129 yards and 2 touchdowns as the NFC rallied to victory. Peterson became only the second rookie to win the Pro Bowl MVP award, joining Marshall Faulk. The NFC outgained the AFC 458-326 in total yards, but Antonio Cromartie helped keep the AFC in the game with 2 interceptions for 77 yards. The AFC scored on its first five possessions, including three touchdowns. The third touchdown was set up by Cromartie's 56-yard interception return and capped by Ben Roethlisberger's 1-yard touchdown pass to T.J. Houshmandzadeh for 24-7 lead with 12:08 remaining in the second quarter. On the next drive, Tony Romo's

34-yard pass to Terrell Owens on fourth-and-13

seemed to change the momentum, and the pair

hooked up for a 6-yard touchdown three plays later to pull within 24-14. Adrian Peterson's 39yard run set up Matt Hasselbeck's 17-yard touchdown pass to Chris Cooley with 28 seconds left in the half to pull the NFC to within six points at 27-21. On the opening drive of the second half, Hasselbeck completed a 17-yard pass to Torry Holt on fourth-and-2, and Peterson scored on a 17-yard run on the next play for a 28-27 lead. The AFC responded with Rob Bironas' third field goal, but late in the third guarter Owens caught a 27-yard pass from former teammate Jeff Garcia, and the duo connected on a 6-yard touchdown for a 35-30 NFC lead with 12:29 remaining. The AFC drove to the NFC's 27, but Derek Anderson threw four consecutive incomplete passes. Garcia completed a 16-yard pass to Donald Driver on the ensuing 9-play, 73-yard drive, capped by Peterson's 6-yard touchdown run with 2:43 to play for a 42-30 lead. Darren Sharper intercepted Anderson's long pass for a touchback with 20 seconds left to seal the victory. Romo was 9 of 16 for 87 yards and 2 touchdowns, with 1 interception. Hasselbeck was 7 of 9 for 78 yards and 1 touchdown, and Garcia was 8 of 10 for 117 yards and 1 touchdown, with 1 interception. Owens had 8 receptions for 101 yards. Peyton Manning was 11 of 16 for 147 yards and 1 touchdown. Roethlisberger was 5 of 9 for 42 yards, and Anderson was 10 of 26 for 103 yards, with 1 interception.

**AFC** 17 7 14 7 14 NFC

AFC — Neal 1 run (Bironas kick) NFC — Fitzgerald 6 pass from Romo

(Folk kick) AFC — Houshmandzadeh 16 pass from

P. Manning (Bironas kick) AFC - FG Bironas 33

AFC — Houshmandzadeh 1 pass from Roethlisberger (Bironas kick)

NFC — Owens 6 pass from Romo (Folk kick)

AFC — FG Bironas 48 NFC — Cooley 17 pass from Hasselbeck (Folk kick)

NFC — Peterson 17 run (Folk kick)

AFC - FG Bironas 28

NFC - Owens 6 pass from Garcia (Folk kick)

NFC — Peterson 6 run (Folk kick)

# 2007 PRO BOWL

Aloha Stadium, Honolulu, Hawaii February 10, 2007, Attendance: 50,410

AFC 31, NFC 28—The NFC scored two touchdowns within 66 seconds to tie the score with 1:48 remaining, but Nate Kaeding made a 21-yard field goal with no time left as the AFC held off the NFC. With the score 7-7, Adalius Thomas recovered Marc Bulger's fumble and returned it 70 yards for a touchdown to give the AFC a 14-7 lead with 7:42 remaining in the first half. The NFC responded with Frank Gore's 1-yard touchdown run to tie the game. To open the second half, LaDainian Tomlinson ran six times on a nine-play drive, capped by Tomlinson's 3-yard scoring run, to give the AFC a 21-14 lead. Antonio Pierce intercepted a pass at the NFC 6-yard-line to stop a drive late in the third quarter, but on the AFC's next possession Carson Palmer completed a 42-yard touchdown pass to teammate Chad Johnson to give the AFC a 28-14 lead. The NFC drove into the AFC red zone on its next two possessions, but Derrick Burgess' fourth-down sack ended one drive and Romo was stopped for no gain on fourth-and-goal from the 1-yard-line on the second possession with 5:00 left. However, Vince Young fumbled three plays later and Sean Taylor recovered at the AFC 11-yardline. Four plays later, on fourth-and-3, Steven Jackson scored on a 4-yard run with 2:54 left. A bad snap on the extra-point attempt, however, forced holder Romo to throw an incomplete pass, leaving the NFC trailing by eight points. The NFC then attempted an onside kick and Ronde Barber recovered. Four plays later. Romo fired a 47-yard touchdown pass to Anguan Boldin, and a 2-point conversion pass to Steve Smith, to tie the game with 1:48 to play. After Palmer converted a fourth-and-1 with a sneak, he attempted a deep pass for Johnson. Defensive pass interference was called when Adrian Wilson, mistakenly thinking the ball had been tipped, hit Johnson before the ball arrived, and the AFC got the ball at the NFC 2-yard-line. Kaeding made the 21-yard field goal as time expired. Palmer, who was selected the game's outstanding player, was 8 of 17 for 190 yards and 2 touchdowns to lead the AFC. Reggie Wayne had 6 receptions for 137 yards. Ed Reed had 2 interceptions. Romo was 11 of 19 for 156 yards and 1 touchdown, with 1 interception, and Bulger was 8 of 15 for 133 yards.

NFC 14 0 14 **AFC** 14 7 10 NFC-T. Barber 1 run (Gould kick) AFC-Wayne 72 pass from Palmer (Kaeding kick)

AFC-A. Thomas 70 fumble return (Kaeding kick)

NFC-Gore 1 run (Gould kick) AFC-Tomlinson 3 run (Kaeding kick)

AFC-C. Johnson 42 pass from Palmer (Kaeding kick)

NFC-S. Jackson 4 run (pass failed) NFC-Boldin 47 pass from Romo (S. Smith pass from Romo)

AFC-FG Kaeding 21

#### 2006 PRO BOWL

Aloha Stadium, Honolulu, Hawaii February 12, 2006, Attendance: 50,190 NFC 23, AFC 17—Derrick Brooks returned an interception 59 yards for a touchdown, and Neil Rackers added 3 field goals, as the NFC held off the AFC. The series is now tied 18-18. The defenses dominated, as the game featured 7 sacks and 10 turnovers. John Lynch's interception and 40-yard return to the NFC 45-yard line set up Peyton Manning's 16-yard touchdown pass to Chris Chambers. With the ball at midfield and



10-3 lead and 48 seconds left in the half, Manning was intercepted for the third time. Roy Williams picked off the pass at the NFC 12, ran 11 yards, handed off to DeAngelo Hall, who raced 57 yards to the AFC 20yard line. Three plays later, Michael Vick completed a 14-yard touchdown pass to Alge Crumpler to tie the game with two seconds left in the half. In the middle of the third quarter, Brooks intercepted Trent Green's short pass intended for Antonio Gates and returned it 59 yards for a touchdown. Champ Bailey recovered Santana Moss' fumble to spark a 10-play, 68-yard drive capped by Green's 1-yard run to tie the game 17-17 with 12:47 to play. Matt Hasselbeck engineered a 13-play, 59-yard drive on the ensuing possession to set up Rackers' 22-yard field goal for a 20-17 lead with 6:29 to play. Jeremiah Trotter recovered Steve McNair's fumbled snap at the AFC 18-vard line with 3:42 to play, and Rackers added a 20-yard field goal with 1:10 remaining. The NEC AFC reached the 49-yard line with 29 seconds left, but McNair threw 3 consecutive incompletions and Michael Strahan ended the game with a sack. Brooks was selected the game's outstanding player.

3 AFC 0 0 10 **NFC** 7 6

AFC Chambers 16 pass from Manning (Graham kick)

NFC FG Rackers 32

AFC FG Graham 31

NFC Crumpler 14 pass from Vick

(Rackers kick) D. Brooks 59 interception return

NFC (Rackers kick)

T. Green 1 run (Graham kick)

NFC - FG Rackers 22 NFC FG Rackers 20

#### 2005 PRO BOWL

Aloha Stadium, Honolulu, Hawaii February 13, 2005, Attendance: 50,225

AFC 38, NFC 27—Peyton Manning passed for 130 yards and 3 touchdowns as the AFC won for the fourth time in five years. The NFC outgained the AFC 492-343, but committed 3 turnovers and allowed an onside kick for a touchdown. David Akers missed a 43-yard field goal in the first quarter, and the AFC responded with touchdowns on its next four possessions. Manning completed 3 touchdown passes in the stretch, and Hines Ward registered the first onside kick returned for a touchdown in Pro Bowl history. Manning's final scoring pass, a 12-yard toss to Antonio Gates, was set up by Takeo Spikes' interception near midfield, to take a 28-7 lead with 5:50 left in the half. Michael Vick began the second half for the NFC, and engineered a 73-yard drive, capped by Torry Holt's 27-yard touchdown catch. Lito Sheppard intercepted Tom Brady's pass four plays later, and Vick culminated a 69-yard drive with a 3-yard run to cut the deficit to 28-24 with 3:53 left in the third quarter. An exchange of field goals made the score 31-27 with 9:04 remaining, but Drew Brees connected on a 33-yard pass to Gates on a flea-flicker, and LaDainian Tomlinson scored on third-and-goal from the NFC's 4 with 5:15 to play. Nate Clements' interception of Vick's pass with 2:00 remaining clinched the victory. Manning was 6 of 10 for 130 yards and 3 touchdowns to earn the game's most valuable player award. Brady was 4 of 9 for 48 yards, with 1 interception, and Brees was 2 of 2 for 58 yards. Donovan McNabb was 1 of 8 for 24 yards, with 1 interception. Daunte Culpepper was 9 of 15 for 124 yards, with 1 interception. Vick was 14 of 24 for 205 yards and 1 touchdown, with 1 interception, and became the first player to pass and run for a touchdown in the same Pro Bowl game.

0 10 14 3 NFC AFC 14 14 0 10

AFC — Harrison 62 pass from

Manning (Vinatieri kick) Ward 41 pass from Manning

(Vinatieri kick) NFC Westbrook 12 run (Akers kick)

AFC Ward 39 kickoff return

(Vinatieri kick) AFC Gates 12 pass from Manning

(Vinatieri kick) NFC -FG Akers 33

NFC Holt 27 pass from Vick

(Akers kick)

NFC. Vick 3 run (Akers kick)

AFC - FG Vinatieri 44 NFC FG Akers 29

AFC. Tomlinson 4 run (Vinatieri kick)

### 2004 PRO BOWL

Aloha Stadium, Honolulu, Hawaii February 8, 2004, Attendance: 50,127

NFC 55, AFC 52-Marc Bulger passed for a Pro Bowl-record 4 touchdowns as the NFC rallied from a 25-point deficit to win the highest scoring game in Pro Bowl history. The AFC set a record with 626 yards, but committed 6 turnovers which led to 35 points. Steve McNair fired a 90-yard touchdown pass to Chad Johnson on the AFC's first play, and Ed Reed blocked Todd Sauerbrun's punt and returned it 23 yards for a touchdown for a 14-0 lead 3:58 into the game. The AFC led 17-13 in the second quarter when Peyton Manning fired a 50yard touchdown pass to Marvin Harrison, and his 9-yard scoring pass to Tony Gonzalez on the next possession gave the AFC a 31-13 lead. Jamal Lewis' 22-yard touchdown run gave the AFC a 38-13 lead with 11:08 left in the third quarter. The comeback started when Trent Green fumbled and Leonard Little recovered. Bulger completed a 12-yard touchdown pass to Torry Holt two plays later with 8:08 left in the third quarter. Two plays later, Derrick Mason fumbled and Jerry Azumah returned it 36 yards to the AFC's 7 to set up Bulger's 2-yard touchdown toss to Keenan McCardell. But following an exchange of punts, Green completed a 23-yard touchdown pass to Clinton Portis

to give the AFC a 45-27 lead with 13:14 left. The NFC scored 28 points in the next 9:42, set up by Azumah's 60-yard kickoff return, Champ Bailey's interception of a pass by Harrison, and interception returns by Dre' Bly, 32 yards for a touchdown, and Corey Chavous, 39 yards to set up Shaun Alexander's 2-yard touchdown run with 3:32 left, for a 55-45 NFC lead. Manning's 10-yard touchdown pass to Hines Ward with 1:54 left pulled the AFC within three points, and Bulger was intercepted by Brock Marion on fourth-and-10 from the AFC's 28-yard line with 1:15 left. The AFC drove to the NFC 21, but Kris Jenkins sacked Manning for a 12-yard loss, forcing Vanderjagt, who was 37-for-37 on the season but missed from 52 yards just before halftime, to attempt a 51yard field goal as time expired. But the kick sailed wide right and the NFC prevailed. Bulger was 12 of 21 for 152 yards and 4 touchdowns, with 1 interception, and was selected as the player of the game. Holt had 7 receptions for 128 yards. Manning was 22 of 41 for 342 yards and 3 touchdowns, with 2 interceptions. Mason had 6 catches for 113 yards, and Johnson had 5 receptions for 156 yards.

14 AFC 17 NFC 3 14 28

C. Johnson 90 pass from AFC — McNair (Vanderjagt kick)

Reed 23 return of blocked punt

(Vanderjagt kick) Alexander 12 run

NFC -(Wilkins kick)

NFC — FG Wilkins 28 FG Vanderjagt 27 AFC

 FG Wilkins 38 NFC. AFC Harrison 50 pass from

Manning (Vanderjagt kick) AFC Gonzalez 9 pass from

Manning (Vanderjagt kick)

J. Lewis 22 run (Vanderjagt kick)

NFC -Holt 12 pass from Bulger (Wilkins kick)

NFC -McCardell 2 pass from Bulger (Wilkins kick)

AFC -Portis 23 pass from Green

(Vanderjagt kick) NFC -

Crumpler 33 pass from Bulger (Wilkins kick)

NFC -Alexander 5 pass from Bulger (pass failed)

NFC -Bly 32 interception return (Green run)

NFC — Alexander 2 run (Wilkins kick) AFC Ward 10 pass from Manning

(Vanderjagt kick)

### 2003 PRO BOWL

Aloha Stadium, Honolulu, Hawaii February 2, 2003, Attendance: 50,125

AFC 45, NFC 20—Ricky Williams rushed for a game-high 56 yards, scored 2 touchdowns, and forced a fumble on special teams to earn player of the game honors. The AFC, which led by as many as 39 points, won for the third consecutive time.



Jason Taylor's interception three plays into the game set up Williams' first touchdown run, and Rich Gannon's 11-yard touchdown pass to Tony Gonzalez capped a 71-yard drive on the AFC's next possession to take a 14-3 lead. Rod Woodson's interception early in the second quarter led to Gannon's 13-yard touchdown pass to Travis Henry, and Williams capped another 71-yard drive with a 1-yard run with 47 seconds left in the half to give the AFC a 28-6 lead. Brad Johnson entered the game in the fourth quarter, and Ty Law intercepted a pass and returned it 43 yards for a touchdown on his first possession, and Sam Madison intercepted Johnson during his second drive to set up Peyton Manning's 32-yard touchdown pass to Hines Ward, which gave the AFC a 45-6 lead with 7:31 left. Johnson guided the NFC to touchdowns on its next two possessions, with the help of Julian Peterson's onside kick recovery, for the game's final points. All three AFC quarterbacks passed for at least 100 yards, led by Drew Bledsoe's 9 of 18 for 122-yard performance. Gonzalez had 5 receptions for 98 yards to lead all receivers. The AFC's defense had 6 interceptions, 3 of which were thrown by NFC starter Jeff Gar-

ud.						
NFC	3	3	0	14	_	20
AFC	14	14	3	14	_	45
AFC -	- R.	William	ıs 1 ru	ın		
	(Vi	natieri l	kick)			
			′			

NFC — FG Akers 45

AFC — Gonzalez 11 pass from Gannon (Vinatieri kick)

AFC — Henry 13 pass from Gannon (Vinatieri kick)

NFC — FG Akers 53

AFC — R. Williams 1 run (Vinatieri kick)

AFC — FG Vinatieri 20

AFC — Law 43 interception return (Vinatieri kick)

AFC — Ward 32 pass from Manning (Vinatieri kick)

NFC — Horn 12 pass from B. Johnson (Akers kick)

NFC — Alstott 4 pass from B. Johnson (Akers kick)

# 2002 PRO BOWL

Aloha Stadium, Honolulu, Hawaii February 9, 2002, Attendance: 50,301

AFC 38, NFC 30-Rich Gannon passed for 137 yards and 2 touchdowns to become the first player to earn back-to-back Pro Bowl player of the game honors. The game had an inauspicious beginning for Gannon, who fumbled the game's first snap. Hugh Douglas recovered the fumble and returned the ball to the AFC's 2-yard line to set up Ahman Green's touchdown 27 seconds into the game. After a three-and-out series, Kurt Warner's 23-yard pass to David Boston set up David Akers' 29-yard field goal to give the NFC a 10-0 lead. Gannon responded two plays later with a 55-yard touchdown pass to Marvin Harrison. Deltha O'Neal's 24-yard interception return to the NFC's 6-yard line

moments later set up Curtis Martin's 4-yard touchdown run and gave the AFC a 14-10 lead. After the NFC went three-and-out, the AFC needed just five plays, keyed by Gannon's 30-yard pass to Troy Brown, and capped by Priest Holmes' 39-yard touchdown run to give the AFC its third touchdown in less than six minutes and a 21-10 lead. A 10-play NFC drive led to Akers' second field goal, but Jermaine Lewis' 54-yard kickoff return set up Gannon's 18-yard touchdown pass to Ken Dilger and gave the AFC a 28-10 lead with 12:03 left in the first half. The NFC overcame Shane Lechler's Pro Bowlrecord 73-yard punt with Akers' 49-yard field goal just before halftime to cut the deficit to 28-16. Junior Seau's interception at the AFC's 5-yard line early in the fourth quarter thwarted one NFC rally, but Champ Bailey's interception led to Donovan McNabb's 8vard touchdown pass to Terrell Owens to cut the deficit to 28-23 with 8:12 left. Runs of 29 and 16 yards by Corey Dillon led to Jason Elam's 38-yard field goal and, two plays later, Ty Law intercepted McNabb at the NFC 44-yard line, returned the ball to the NFC 13 before lateralling to Ray Lewis, who dragged three players into the end zone for a 38-23 lead with 2:49 remaining. McNabb's 15-yard touchdown pass to Garrison Hearst with 1:32 left cut the deficit to 38-30, but Rod Woodson recovered the ensuing onside kick to clinch the victory. Gannon was 8 of 10 for 137 yards and touchdowns. Nabb was 12 of 25 for 149 yards and 2 touchdowns, with 2 interceptions, to lead the NFC. Owens had 8 receptions for 122 yards and 1 touchdown.

AFC 21 7 0 10 — 3
NFC 13 3 0 14 — 3
NFC — Green 2 run (Akers kick)

NFC — FG Akers 29

AFC — Harrison 55 pass from Gannon (Elam kick)

AFC — Martin 4 run (Elam kick)

AFC — Holmes 39 run (Elam kick)

NFC — FG Akers 41 AFC — Dilger 18 pas

FC — Dilger 18 pass from Gannon (Elam kick)

NFC — FG Akers 49

NFC — Owens 8 pass from McNabb (Akers kick)

AFC — FG Elam 38

AFC — R. Lewis 13 lateral from Law (Elam kick)

NFC — Hearst 15 pass from McNabb (Akers kick)

# 2001 PRO BOWL

Aloha Stadium, Honolulu, Hawaii February 4, 2001, Attendance: 50,128 AFC 38, NFC 17—Rich Gannon completed 12 of 14 passes for 160 yards during the game's first two possessions to win player of the game honors and lead the AFC to victory. Gannon's touchdown passes capped 87- and 90-yard drives and staked the AFC to a 14-0 lead. Gannon, who was still recording from a separated non-throwing shoulder suffered in the AFC Championship

Game, was replaced by Peyton Manning. The Colts' quarterback engineered a scoring drive, capped by Matt Stover's field goal, to give the AFC a 17-0 lead early in the second quarter. At that point, the AFC had 14 first downs and 231 yards of offense while limiting the NFC to no first downs and 6 yards. Jimmy Smith caught a 2-yard touchdown pass 54 seconds before halftime to give the AFC a 24-3 lead. Third-quarter touchdown passes by Donovan McNabb and Daunte Culpepper trimmed the AFC's lead to 31-17, but Jason Taylor batted down Culpepper's fourth-and-1 pass early in the fourth quarter, and Edgerrin James' 20-yard touchdown run a few plays later iced the game. The NFC attempted a Pro Bowl record 56 pass attempts, and the two teams combined for a Pro Bowl record 98 pass attempts. Tony Gonzalez had 6 receptions for 108 yards, all in the first half, for the AFC. Torry Holt had 7 receptions for 103 yards. Smith's touchdown reception gives him 5 for his career, an PRO BOWL record.

NFC 0 3 14 0 — 17
AFC 14 10 7 7 — 38
AFC — Gonzalez 8 pass from Gannon

(Stover kick)

AFC — Harrison 16 pass from Gannon
(Stover kick)

AFC — FG Stover 29

NFC — FG Gramatica 48

AFC — J. Smith 2 pass from Manning (Stover kick)

NFC — Owens 17 pass from McNabb (Gramatica kick)

AFC — Harrison 24 pass from Manning (Stover kick)

NFC — Holt 20 pass from Culpepper (Gramatica kick)

AFC — James 20 run (Stover kick)

Aloha Stadium, Honolulu, Hawaii

#### 2000 PRO BOWL

February 6, 2000, Attendance: 50,112
NFC 51, AFC 31—Randy Moss earned player of the game honors by setting records with 9 receptions for 212 yards as the NFC defeated the AFC in the highest-scoring Pro Bowl ever. Aeneas Williams intercented Peyton Manning's pass and

scoring Pro Bowl ever. Aeneas Williams intercepted Peyton Manning's pass and raced 62 yards down the left sideline to give the NFC an early 7-0 lead. Kurt Warner's 48-yard pass to Moss on the NFC's first possession set up Jason Hanson's first field goal. Mike Alstott and Jimmy Smith each scored twice in the first half, and Michael Bates' 66-yard kickoff return led to Hanson's Pro Bowl-record tying 51-yard field goal as the half expired to give the NFC a 27-21 lead. Alstott's third touchdown increased the NFC's lead to 37-21, and Derrick Brooks' interception of Mark Brunell and 20-yard return staked the NFC to a 44-24 lead with 11:12 left. The AFC responded with Manning's 52-yard touchdown pass to Smith with 6:30 remaining, but Steve Beuerlein found Moss with a 25-yard scoring pass with 1:05 left to finish the scoring. Warner





led the three NFC quarterbacks by completing 8 of 11 passes for 123 yards. Alstott led all rushers with 13 carries for 67 yards. The NFC forced 6 turnovers. Manning was 17 of 23 for 270 yards and 2 touchdowns, with 2 interceptions. Smith had 8 receptions for 119 yards. The previous record, 64 points, was set in 1980.

AFC 7 14 0 10 — 3° NFC 10 17 10 14 — 5°

NFC — A. Williams 62 interception return (Hanson kick)

NFC — FG Hanson 21

AFC — J. Smith 5 pass from Brunell (Mare kick)

NFC — Alstott 1 run (Hanson kick)

AFC — Gonzalez 10 pass from Gannon (Mare kick)

NFC — Alstott 3 run (Hanson kick)

AFC — J. Smith 21 pass from Manning (Mare kick)

NFC — FG Hanson 51

NFC — Alstott 1 run (Hanson kick)

NFC — FG Hanson 23 AFC — FG Mare 33

NFC — Brooks 20 interception return (Hanson kick)

AFC — J. Smith 52 pass from Manning (Mare kick)

NFC — Moss 25 pass from Beuerlein (Hanson kick)

#### **1999 PRO BOWL**

Aloha Stadium, Honolulu, Hawaii February 7, 1999, Attendance: 50,075

AFC 23, NFC 10-John Elway, appearing in uniform on a football field for the final time, drove the AFC to its initial touchdown and then watched a strong defensive effort as the AFC won the Pro Bowl for the third consecutive season. Elway capped a gameopening 61-yard drive with a touchdown pass to Sam Gash. The AFC led 10-3 late in the first half when Deion Sanders intercepted a Vinny Testaverde pass at the NFC's 10 and raced downfield, only to be caught by Ed McCaffrey at the AFC 3-yard line as the half expired. The NFC drove into AFC territory early in the second half, but Ty Law thwarted the NFC's spirits with a 67-yard interception return for a touchdown to give the AFC a 17-3 lead with 9:42 left in the third quarter. The NFC reached the end zone three minutes later as Emmitt Smith scored, but the AFC responded with a field goal on its ensuing possession. Jason Elam's third field goal with 1:02 remaining finished the scoring. Elway played just one drive and was 4 of 5 for 55 yards and 1 touchdown. Keyshawn Johnson had 7 catches for 87 yards and shared player of the game honors with Law. Chandler completed 9 of 25 passes for 133 yards en route to leading the NFC to its only touchdown. Randy Moss had 7 catches for 108 yards.

NFC 3 0 7 0 — 10 AFC 7 3 10 3 — 23 AFC — Gash 3 pass from Elway (Elam

NFC — FG Anderson 23

AFC - FG Elam 23

AFC - Law 67 interception return

(Elam kick)
NFC — E. Smith 3 run
(Anderson kick)

AFC — FG Elam 46 AFC — FG Elam 26

#### 1998 PRO BOWL

Aloha Stadium, Honolulu, Hawaii February 1, 1998, Attendance: 49,995

AFC 29, NFC 24—Warren Moon guided the AFC to points on all three of his drives, including the winning touchdown from 1 yard with 1:49 left as the AFC scored the game's final 15 points to beat the NFC. Steve Young threw a 22-yard touchdown pass to Herman Moore to cap the game's opening drive and give the NFC a 7-0 lead. Late in the first quarter, Mark Brunell threw a 17-yard touchdown pass to Andre Rison to tie the game. Both touchdown passes came on third-and-8 plays. The NFC responded with a 7-play, 71-yard drive capped by Young's 36-yard touchdown pass to Rob Moore. Trent Dilfer guided the NFC to its third touchdown, keyed by a 21yard pass to Irving Fryar and 23-yard pass to Mike Alstott, and capped by Dorsey Levens' 12-yard touchdown run with 1:36 left in the half to give the NFC a 21-7 lead. The NFC had a chance to pad its lead on its first possession of the second half, but Jason Hanson missed a 44-yard field goal. The AFC bounced back with a 10-play, 65-yard drive that culminated with Drew Bledsoe's 14-yard touchdown pass to Jimmy Smith late in the third quarter. After Hanson's 35yard field goal gave the NFC a 24-14 lead with 13:42 left. Moon entered the game and drove the AFC into field-goal range, where Mike Hollis drilled a 48-yard attempt with 8:51 left. Attempting to grind out the clock, Warrick Dunn fumbled, and Darryl Williams recovered at the AFC's 49 with 3:03 remaining. After a holding penalty moved the AFC back 10 yards, Moon fired a 57-yard pass to Tim Brown to set up Eddie George's 4-yard run with 2:31 left. The AFC went for the lead instead of a tie, but Moon's pass to Rison fell incomplete. However, the AFC got the ball back when Chris Chandler fumbled the snap on the NFC's first play, and Michael Sinclair recovered at the NFC's 16 with 2:19 left. Three runs by George set up Moon's winning sneak with 1:49 remaining. Moon's 2-point conversion pass to Brown was incomplete, keeping the AFC's lead at 29-24. The NFC was unable to move beyond its own 31-yard line in the final moments, and the AFC prevailed. Tim Brown had 5 receptions for 129 yards. Moon, who was 4 of 8 for 89 yards, earned player of the game honors

AFC 7 0 7 15 — 29
NFC 7 14 0 3 — 24
NFC — H. Moore 22 pass from Young

(Hanson kick)
AFC — Rison 17 pass from Brunell

(Hollis kick)

NFC — R. Moore 36 pass from Young

(Hanson kick)

**PRO BOWL SUMMARIES** 

NFC — Levens 12 run (Hanson kick) AFC — J. Smith 14 pass from

Bledsoe (Hollis kick) NFC — FG Hanson 35

AFC — FG Hollis 48

AFC — George 4 run (pass failed) AFC — Moon 1 run (pass failed)

#### 1997 PRO BOWL

Aloha Stadium, Honolulu, Hawaii February 2, 1997, Attendance: 50,031

AFC 26, NFC 23 (OT)—Cary Blanchard's 37-yard field goal 8:16 into overtime gave the AFC a 26-23 victory. The field goal was an ironic ending to a game that saw Blanchard and NFC kicker John Kasay, who each broke the previous single-season record of 35 field goals, combine to miss 5 of 8 field-goal attempts. The NFC scored on its first two possessions, with Vikings guard Randall McDaniel, who lined up as a fullback, scoring his first professional touchdown to give the NFC a 9-0 lead. However, the follies of the kicking unit began as holder Matt Turk muffed the snap on the extra point attempt. Blanchard booted a 28-vard field goal with 27 seconds left in the half to cut the NFC's lead to 9-3. In the third guarter, Barry Sanders scored from 6 yards out, but Kerry Collins was sacked on the 2-point attempt. A 41-yard pass from Drew Bledsoe to Tony Martin led to Curtis Martin's 3-yard run, and after Ashley Ambrose ran an interception back 54 yards for a touchdown 11 seconds into the fourth quarter, the AFC found itself with a 16-15 lead. The NFC drove for more than six minutes, only to have Kasay miss a 40-yard field goal attempt. After an AFC punt, Cris Carter caught a 47-yard touchdown bomb from Gus Frerotte to put the NFC ahead 23-16. After each team punted, the AFC got the ball on its own 20-yard line with 55 seconds left. Mark Brunell hit Tim Brown with an 80yard bomb down the right sideline to tie the game with 44 seconds left. Wesley Walls caught a 33-yard pass to give the NFC a chance to win in regulation, but Kasay missed a 39-yard attempt and the game went to overtime. The AFC won the overtime toss, but Blanchard missed a 41-yard field goal attempt. The NFC had to punt after three plays, and Brunell hit Ben Coates with a 43-yard pass on the AFC's first play. After three running plays failed to gain a first down, Blanchard trotted onto the field and made the game-winning kick. The teams combined for a Pro Bowl record 962 total yards. Brunell, who completed 12 of 22 pass attempts for 236 yards, was selected as the player of the game.

AFC 0 3 7 13 3 — 26 NFC 9 0 6 8 0 — 23 NFC — FG Kasay 20

NFC — R. McDaniel 5 pass from Favre

(muffed snap)
AFC — FG Blanchard 28

NFC — Sanders 6 run (pass failed)



AFC — Martin 3 run (Blanchard kick)

AFC — Ambrose 54 interception return

(pass failed)

NFC — Carter 53 pass from Frerotte (Walls pass from Frerotte)

AFC — T. Brown 80 pass from Brunell

(Blanchard kick)

AFC - FG Blanchard 37

#### 1996 PRO BOWL

Aloha Stadium, Honolulu, Hawaii February 4, 1996, Attendance: 50,034 NFC 20, AFC 13-Jerry Rice had 6 receptions for 82 yards and 1 touchdown to earn player of the game honors in the NFC's victory. The 49ers' wide receiver, who was named to the Pro Bowl for the tenth consecutive year, caught a 1-yard touchdown pass from Packers quarterback Brett Favre 1:41 into the second quarter to cap an 80yard drive and give the NFC the lead for good at 10-7. The AFC had taken a 7-0 lead 2:26 into the game when Bengals guarterback Jeff Blake connected with Steelers wide receiver Yancey Thigpen on a Pro Bowl-record 93-yard touchdown pass. The NFC increased its advantage to 20-7 at halftime on Redskins linebacker Ken Harvey's 36-yard interception return for a touchdown and Falcons kicker Morten Andersen's 24yard field goal. The AFC trimmed its deficit to 20-13 when Colts quarterback Jim Harbaugh teamed with Patriots running back Curtis Martin on a 17-yard touchdown pass in the final minute of the third quarter, but its bid to win or tie was rebuffed twice in the final minutes of the fourth quarter. First, 49ers safety Tim McDonald intercepted Harbaugh's pass in the end zone with 1:50 remaining. Then, after the AFC forced a punt and got the ball back near midfield, Harbaugh drove his team to the NFC's 9yard line in the closing seconds. But he spiked the ball once to stop the clock and threw 3 consecutive incompletions as time ran out. The AFC outgained the NFC 390 total yards to 287, but its quarterbacks suffered 4 interceptions, including 3 off Harbaugh, the NFL's leading passer during the regular season. The NFC raised its edge to 15-11 in Pro Bowl games since the AFL-NFL merger in 1970.

 NFC
 3
 17
 0
 0
 —
 20

 AFC
 7
 0
 6
 0
 —
 13

 AFC
 —
 Thigpen 93 pass from Blake

(Elam kick) NFC — FG Andersen 36

NFC — Rice 1 pass from Favre (Andersen kick)

NFC — Harvey 36 interception return (Andersen kick)

NFC - FG Andersen 24

AFC — Martin 17 pass from Harbaugh (kick failed)

### 1995 PRO BOWL

Aloha Stadium, Honolulu, Hawaii February 5, 1995, Attendance: 50,529 AFC 41, NFC 13—Colts rookie Marshal Faulk rushed for a Pro Bowl-record 180

yards to key the AFC's rout of the NFC. Faulk, who earned the Dan McGuire Trophy as the player of the game, averaged nearly 14 yards on his 13 carries and shattered the previous rushing mark of 112 yards set by O.J. Simpson in the 1973 game. Faulk's 49yard touchdown run from punt formation in the fourth guarter was the longest in Pro Bowl history. The Seahawks' Chris Warren added 127 yards on 14 carries as the AFC amassed records for rushing yards (400) and total yards (552). Steelers tight end Eric Green caught 2 touchdown passes for the victors. The NFC managed only 196 total yards, a large chunk coming when 49ers guarterback Steve Young and Vikings wide receiver Cris Carter teamed on a 51-yard touchdown pass in the first quarter. That gave the NFC a 10-0 advantage, but the AFC rallied in the second quarter and took the lead for good when the Browns' Lerov Hoard scored on a 4-yard touchdown run 2:07 before halftime.

AFC 0 17 3 21 — 41 NFC 10 0 3 0 — 13 NFC — FG Reveiz 28

NFC — Carter 51 pass from Young (Reveiz kick)

AFC — Green 22 pass from Elway (Carney kick)

AFC — FG Carney 22

AFC — Hoard 4 run (Carney kick)

NFC — FG Reveiz 49

AFC — FG Carney 23 AFC — Warren 11 run (Carney kick)

AFC — Green 16 pass from Hostetler (Carney kick)

AFC — Faulk 49 run (Carney kick)

### 1994 PRO BOWL

Aloha Stadium, Honolulu, Hawaii February 6, 1994, Attendance: 50,026 NFC 17, AFC 3-The NFC converted a blocked punt and a fumble recovery into touchdowns just 2:20 apart in the second half of its victory over the AFC. With the score tied 3-3 late in the third quarter, Saints linebacker Renaldo Turnbull deflected a punt by the Oilers' Greg Montgomery, and the NFC took possession at the AFC's 48yard line. A 32-yard pass from Bobby Hebert to Falcons teammate Andre Rison positioned Rams running back Jerome Bettis for a 4-yard touchdown run with 1:27 left in the third quarter. Moments later, Rams defensive tackle Sean Gilbert recovered a fumble by Oilers quarterback Warren Moon at the AFC's 19. Hebert then teamed with the Vikings' Cris Carter on a 15-yard touchdown pass 53 seconds into the fourth period. The NFC kept the AFC out of the end zone by maintaining possession for more than 38 minutes and forcing 6 turnovers. Rison earned the Dan McGuire Trophy as the player of the game by catching 6 passes for 86 yards. The victory was the fourth in the last six years for the NFC, which leads the series 14-10.

NFC 3 0 7 7 — 17 AFC 0 3 0 0 — 3

NFC — FG Johnson 35 AFC — FG Anderson 25

NFC — Bettis 4 run (Johnson kick)

NFC — Carter 15 pass from Hebert (Johnson kick)

#### 1993 PRO BOWL

Aloha Stadium, Honolulu, Hawaii February 7, 1993, Attendance: 50,007

AFC 23, NFC 20-Nick Lowery's 33-yard field goal 4:09 into overtime gave the American Conference all-stars an unlikely 23-20 victory over the National Conference. Despite being overwhelmed by the NFC in first downs (30-9), and total yards (471-114), the AFC won because it forced 6 turnovers, blocked a pair of field goals (1 of which was returned for a touchdown), and returned an interception for a score. Special-teams star Steve Tasker of the Bills earned the Dan McGuire Trophy as the player of the game for making 4 tackles, forcing a fumble, and blocking a field goal. The block came with eight minutes left in regulation and the game tied at 13-13. The Raiders' Terry McDaniel picked up the loose ball and ran 28 yards for a touchdown and a 20-13 AFC lead. The NFC rallied behind 49ers quarterback Steve Young, whose fourth-down, 23-yard touchdown pass to Giants running back Rodney Hampton tied the game at 20-20 with 10 seconds left in regulation. Young completed 18 of 32 passes for 196 yards but was intercepted 3 times and lost a fumble when sacked in overtime. Raiders defensive end Howie Long fell on that fumble at the NFC 28-yard line, and five plays later, Lowery converted the winning field goal.

AFC 0 10 3 7 3 — 23 NFC 3 10 0 7 0 — 20

NFC — FG Andersen 27

AFC — Seau 31 interception return (Lowery kick)

NFC — FG Andersen 37

NFC — Irvin 9 pass from Aikman (Andersen kick)

AFC — FG Lowery 42 AFC — FG Lowery 29

AFC — McDaniel 28 blocked field goal return (Lowery kick)

NFC — Hampton 23 pass from Young (Andersen kick)

AFC — FG Lowery 33

### 1992 PRO BOWL

Aloha Stadium, Honolulu, Hawaii February 2, 1992, Attendance: 50,209

NFC 21, AFC 15—Atlanta's Chris Miller threw an 11-yard touchdown pass to San Francisco's Jerry Rice with 4:04 remaining in the game to lift the NFC over the AFC. It was the NFC's thirteenth win in the 22-game series. The AFC had taken a 15-14 lead when the Raiders' Jeff Jaeger kicked a 27-yard field goal 1:49 into the fourth quarter. But the NFC, aided by a key roughing-the-passer penalty on a third-





down incompletion from the AFC 24-yard line, drove 85 yards to the winning score. The Cowboys' Michael Irvin, playing in his first Pro Bowl, caught 8 passes for 125 yards, including a 13-yard touchdown in the first quarter, and was named the player of the game. Rice had 7 catches for 77 yards. Mark Rypien of Washington, the Super Bowl most valuable player one week earlier, completed 11 of 18 passes for 165 yards and 2 touchdowns for the NFC, including a 35vard pass to Redskins teammate Garv Clark just 26 seconds before halftime. Miller completed 7 of his 10 attempts for 85 yards.

7 7 0 7 — 7 5 0 3 — NFC. AFC AFC Clayton 4 pass from Kelly

(Jaeger kick)

Irvin 13 pass from Rypien NFC (Lohmiller kick)

AFC — Safety, Townsend tackled Byner in end zone

AFC - FG Jaeger 48

NFC — Clark 35 pass from Rypien (Lohmiller kick)

AFC - FG Jaeger 27 NFC — Rice 11 pass from Miller (Lohmiller kick)

#### 1991 PRO BOWL

Aloha Stadium, Honolulu, Hawaii February 3, 1991, Attendance: 50,345 AFC 23, NFC 21-Buffalo's Jim Kelly and Houston's Ernest Givins combined for a 13yard scoring pass late in the fourth quarter to rally the AFC over the NFC. Phoenix rookie Johnny Johnson scored on runs of 1 and 9 yards to put the NFC ahead 14-3 in the third quarter. Buffalo's Andre Reed, who led all receivers with 4 catches for 80 yards. caught a 20-yard scoring reception from Kelly early in the fourth quarter to move the AFC to within 1 point. Barry Sanders ran 22 yards for a touchdown to increase the NFC's lead to 21-13. Miami's Jeff Cross blocked a 46-yard field-goal attempt by New Orleans' Morten Andersen with seven seconds remaining to preserve the win. Buffalo's Bruce Smith recorded 3 sacks and also had a blocked field goal. Kelly, who completed 13 of 19 passes for 210 yards and 2 touchdowns, was presented the Dan McGuire Award as player of the game. The AFC's victory narrowed the NFC's Pro Bowl series lead to 12-9.

3 0 3 17 AFC NFC 0 7 7

AFC - FG Lowery 26 NFC

J. Johnson 1 run

(Andersen kick) FG Lowery 43

AFC NFC J. Johnson 9 run

(Andersen kick)

AFC Reed 20 pass from Kelly (Lowery kick)

NFC -Sanders 22 run (Andersen kick)

AFC - FG Lowery 34

AFC - Givins 13 pass from Kelly (Low-

#### 1990 PRO BOWL

Aloha Stadium, Honolulu, Hawaii February 4, 1990, Attendance: 50,445 NFC 27, AFC 21-The NFC captured its second straight Pro Bowl as the defense accounted for a pair of touchdowns and forced 5 turnovers before the eleventh consecutive sellout crowd at Aloha Stadium. The AFC held a 7-6 halftime edge on a 1yard scoring run by Christian Okoye of the Chiefs. The NFC then rallied with 21 unanswered points in the third quarter. David Meggett of the Giants began the comeback with an 11-yard touchdown reception from Philadelphia's Randall Cunningham. The Rams' Jerry Gray followed with a 51-yard interception return for a score and the Vikings' Keith Millard added an 8-yard fumble return for a touchdown four minutes later to give the NFC a commanding 27-7 lead. Seattle's Dave Krieg rallied the AFC with a 5-yard touchdown pass to Miami's Ferrell Edmunds. Cleveland's Mike Johnson then returned an interception 22 yards for a score to pull the AFC to within 27-21. Gray, who was credited with 7 tackles, was given the Dan McGuire Award as player of the game. Krieg led all guarterbacks by completing 15 of 23 for 148 yards and 1 touchdown. Buffalo's Thurman Thomas topped all receivers with 5 catches for 47 yards, while Indianapolis' Eric Dickerson led all rushers with 46 vards on 15 carries. The win gave the NFC a 12-8 advantage in Pro Bowl games since 1971.

NFC 3 3 21 0 — 27 **AFC** 0 7 0 14 —

NFC FG Murray 23 NFC FG Murray 41

 Okoye 1 run (Treadwell kick) AFC

NFC Meggett 11 pass from Cunningham (Murray kick)

NFC Gray 51 interception return (Murray kick)

NFC -Millard 8 fumble recovery return (Murray kick)

AFC Edmunds 5 pass from Krieg (Treadwell kick)

M. Johnson 22 interception return (Treadwell kick)

# 1989 PRO BOWL

Aloha Stadium, Honolulu, Hawaii January 29, 1989, Attendance: 50,113 NFC 34, AFC 3-The NFC scored 34 unan-

swered points to snap a two-game losing streak to the AFC before the tenth straight sellout crowd in Honolulu's Aloha Stadium. Bills kicker Scott Norwood provided the AFC's only points on a 38-yard field goal 6:23 into the game. Touchdown runs by Dallas' Herschel Walker (4 yards) and Atlanta's John Settle (1) brought the NFC a 14-3 halftime lead. Walker added a 7-yard scoring run, the Saints' Morten Andersen kicked field goals of 27 and 51 yards, and Los Angeles Rams' wide receiver Henry Ellard caught an 8-yard scoring pass from Minnesota quarterback Wade Wilson in the second half to complete the scoring. Chicago

running back Neal Anderson and Philadelphia quarterback Randall Cunningham, who were both appearing in their first Pro Bowl, also played major roles in the NFC's victory. Anderson rushed 13 times for 85 yards and had 2 receptions for 17. Cunningham, who was voted the game's outstanding player, completed 10 of 14 passes for 63 yards and rushed for 49 yards. The NFC, which had 5 takeaways, outgained the AFC 355 yards to 167 and held a time-of-possession advantage of 35:18 to 24:42. Houston guarterback Warren Moon completed 13 of 20 passes for 134 yards for the AFC. The win gave the NFC an 11-8 advantage in Pro Bowl games.

3 0 0 0 - 3 7 10 10 NFC 34

AFC FG Norwood 38

- Walker 4 run (Andersen kick) NFC NFC Settle 1 run (Andersen kick)

NFC. FG Andersen 27

NEC Walker 7 run (Andersen kick)

 FG Andersen 51 NFC

NFC. — Ellard 8 pass from Wilson (Andersen kick)

#### 1988 PRO BOWL

Aloha Stadium, Honolulu, Hawaii February 7, 1988, Attendance: 50,113

AFC 15, NFC 6—Led by a tenacious pass rush, the AFC defeated the NFC for the second consecutive year before the ninth straight sellout crowd in Honolulu's Aloha Stadium. Buffalo quarterback Jim Kelly scored the game's lone touchdown on a 1yard run for a 7-6 halftime lead. Colts kicker Dean Biasucci added field goals from 37 and 30 yards to complete the AFC's scoring. Saints kicker Morten Andersen had 25- and 36-vard field goals to account for the NFC's points. AFC defenders held the NFC to 213 yards and recorded 8 sacks. Bills defensive end Bruce Smith, who had 2 sacks among his 5 tackles, was voted the game's outstanding player. Oilers running back Mike Rozier led all rushers with 49 yards on 9 carries. Jets wide receiver Al Toon had 5 receptions for 75 yards. The AFC generated 341 yards total offense and held a time-ofpossession advantage of 34:14 to 25:46. By winning, the AFC cut the NFC's lead in the Pro Bowl series to 10-8.

Λ NFC. 0 6 0 6 AFC Λ 7 6 2 — 15 NFC.

FG Andersen 25 AFC Kelly 1 run (Biasucci kick)

NFC FG Andersen 36 **AFC** - FG Biasucci 37 AFC - FG Biasucci 30

AFC Safety, Montana forced out of end zone

#### 1987 PRO BOWL

Aloha Stadium, Honolulu, Hawaii February 1, 1987, Attendance: 50,101

AFC 10, NFC 6-The AFC defeated the NFC in the lowest-scoring game in PRO BOWL history. The AFC took a 10-0 halftime lead on Broncos guarterback John Elway's 10-yard touchdown pass to Raiders tight





end Todd Christensen and Patriots kicker Tony Franklin's 26-yard field goal. The AFC defense made the lead stand by forcing the NFC to settle for a pair of field goals from 38 and 19 yards by Saints kicker Morten Andersen after the NFC had first downs at the AFC 31-, 7-, 16-, 15-, 5-, and 7-yard lines. Both AFC scores were set up by fumble recoveries by Seahawks linebacker Fredd Young and Dolphins linebacker John Offerdahl, respectively. Eagles defensive end Reggie White, who tied a Pro Bowl record with 4 sacks among his 7 solo tackles, was voted the game's outstanding player. The AFC victory cut the NFC's lead in the Pro Bowl series to 10-7.

ALC		1	J	U	U	_	
NFC		0	0	3	3	_	
AFC	_	Chr	istense	en 10 j	oass f	rom	
		Elw	ay (Fra	anklin	kick)		
AFC	_	FG	Frankl	in 26			
NFC	_	FG	Ander	sen 38			

10

# NFC - FG Andersen 19 1986 PRO BOWL

Aloha Stadium, Honolulu, Hawaii February 2, 1986, Attendance: 50,101

NFC 28, AFC 24-New York Giants quarterback Phil Simms brought the NFC back from a 24-7 halftime deficit to defeat the AFC. Simms, who completed 15 of 27 passes for 212 yards and 3 touchdowns, was named the most valuable player of the game. The AFC had taken its first-half lead behind a 2-yard run by Los Angeles Raiders running back Marcus Allen, who also threw a 51-yard scoring pass to San Diego wide receiver Wes Chandler, an 11-yard touchdown catch by Pittsburgh wide receiver Louis Lipps, and a 34-yard field goal by Steelers kicker Gary Anderson. Minnesota's Joey Browner accounted for the NFC's only score before halftime with a 48-yard interception return. After intermission, the NFC blanked the AFC while scoring 3 touchdowns via a 15-yard catch by Washington wide receiver Art Monk, a 2-yard reception by Dallas tight end Doug Cosbie, and a 15yard catch by Tampa Bay tight end Jimmie Giles with 2:47 remaining in the game. The victory gave the NFC a 10-6 Pro Bowl record against the AFC.

NFC		0	/	/	14	_	28
AFC		7	17	0	0	_	24
AFC	_	Alle	en 2 run	(And	derson	kick)	

NFC - Browner 48 interception return (Andersen kick)

AFC Chandler 51 pass from Allen (Anderson kick)

AFC FG Anderson 34 AFC Lipps 11 pass from O'Brien

(Anderson kick) NFC — Monk 15 pass from Simms

(Andersen kick) NFC -Cosbie 2 pass from Simms (Andersen kick)

NFC — Giles 15 pass from Simms (Andersen kick)

# 1985 PRO BOWL

Aloha Stadium, Honolulu, Hawaii January 27, 1985, Attendance: 50,385 AFC 22, NFC 14-Defensive end Art Still of the Kansas City Chiefs recovered a fumble and returned it 83 yards for a touchdown to clinch the AFC's victory over the NFC. Still's touchdown came in the fourth period with

AFC 14-12 and was one of several outstanding defensive plays in a Pro Bowl dominated by two record-breaking defenses. The teams combined for a Pro Bowl-record 17 sacks, including 4 by New York Jets defensive end Mark Gastineau, who was named the game's outstanding player. The AFC's first score came on a safety when Gastineau tackled running back Eric Dickerson of the Los Angeles Rams in the end zone. The AFC's second score, a 6-yard pass from Miami's Dan Marino to Los Angeles Raiders running back Marcus Allen, was set up by a partial block of a punt by Seahawks linebacker Fredd Young. The NFC leads the series 9-6.

AFC.  $0 \quad 13 \quad - \quad 22$ 0 7 7 — 14 NFC. 0

**AFC** Safety, Gastineau tackled Dickerson in end zone

- Allen 6 pass from Marino (Johnson kick)

NFC Lofton 13 pass from Montana (Stenerud kick)

NFC Payton 1 run (Stenerud kick) AFC

 FG Johnson 33 AFC Still 83 fumble recovery return

(Johnson kick)

AFC FG Johnson 22

### 1984 PRO BOWL

Aloha Stadium, Honolulu, Hawaii January 29, 1984, Attendance: 50,445

NFC 45, AFC 3—The NFC won its sixth Pro Bowl in the last seven seasons by routing the AFC. The NFC was led by the passing of most valuable player Joe Theismann of Washington, who completed 21 of 27 passes for 242 yards and 3 touchdowns. Theismann set Pro Bowl records for completions and touchdown passes. The NFC established Pro Bowl marks for most points scored and fewest points allowed. Running back William Andrews of Atlanta had 6 carries for 43 yards and caught 4 passes for 49 yards, including scoring receptions of 16 and 2 yards. Los Angeles Rams rookie Eric Dickerson gained 46 yards on 11 carries, including a 14-yard touchdown run, and had 45 yards on 5 catches. Rams safety Nolan Cromwell had a 44-yard interception return for a touchdown early in the third period to give the NFC a commanding 24-3 lead. Green Bay wide receiver James Lofton caught an 8-yard touchdown pass, while tight end teammate Paul Coffman had a 6yard scoring catch.

45 NFC 3 14 14 14 0 3 0 0 FG Haji-Sheikh 23

NFC — Andrews 16 pass from Theismann (Haji-Sheikh kick)

NFC -Andrews 2 pass from Montana (Haji-Sheikh kick)

AFC FG Anderson 43

NFC — Cromwell 44 interception return (Haji-Sheikh kick)

NFC -Lofton 8 pass from

Theismann (Haji-Sheikh kick)

NFC -Coffman 6 pass from Theismann (Haji-Sheikh kick)

NFC -Dickerson 14 run (Haji-Sheikh kick)

#### **1983 PRO BOWL**

Aloha Stadium, Honolulu, Hawaii February 6, 1983, Attendance: 49,883

NFC 20, AFC 19-Dallas' Danny White threw an 11-yard touchdown pass to the Packers' John Jefferson with 35 seconds remaining to rally the NFC over the AFC. White, who completed 14 of 26 passes for 162 yards, kept the winning 65-yard drive alive with a 14-yard completion to Jefferson on a fourth-and-7 play at the AFC 25. The AFC was ahead 12-10 at halftime and increased the lead to 19-10 in the third period, when Marcus Allen scored on a 1-vard run. San Diego's Dan Fouts, who attempted 30 passes, set Pro Bowl records for most completions (17) and yards (274). Pittsburgh's John Stallworth was the AFC's leading receiver with 7 catches for 67 yards. William Andrews topped the NFC with 5 receptions for 48 yards. Fouts and Jefferson were co-winners of the player of the game award

AFC. NFC 0 10 0 10 — Walker 34 pass from Fouts

(Benirschke kick) Safety, Still tackled Theismann

in end zone NFC -

Andrews 3 run (Moseley kick) NFC - FG Moseley 35

AFC - FG Benirschke 29

AFC

AFC — Allen 1 run (Benirschke kick)

NFC - FG Moseley 41 NFC — Jefferson 11 pass from D. White (Moseley kick)

#### **1982 PRO BOWL**

Aloha Stadium, Honolulu, Hawaii January 31, 1982, Attendance: 50,402 AFC 16, NFC 13—Nick Lowery of Kansas City kicked a 23-yard field goal with three seconds remaining to give the AFC a lastsecond victory over the NFC. Lowery's kick climaxed a 69-yard drive directed by quarterback Dan Fouts. The NFC gained a 13-13 tie with 2:43 to go when Dallas' Tony Dorsett ran 4 yards for a touchdown. In the drive to the winning field goal, Fouts completed 3 passes, including a 23-yard toss to San Diego teammate Kellen Winslow that put the ball on the NFC's 5-yard line. Two plays later, Lowery kicked the field goal. Winslow, who caught 6 passes for 86 yards,

was named co-player of the game along

with Tampa Bay defensive end Lee Roy Sel-

# -

# **PRO BOWL SUMMARIES**

mon.							
NFC		0	6	0	7	_	13
AFC		0	0	13	3	_	16
NFC	_	Gile	es 4 pa	ass fro	m Mo	ntana	
		(kic	k bloc	kod)			

AFC — Muncie 2 run (kick failed)
AFC — Campbell 1 run (Lowery kick)

NFC — Campbell Fruit (Lowery Rick)

NFC — Dorsett 4 run (Septien kick)

AFC — FG Lowery 23

#### **1981 PRO BOWL**

Aloha Stadium, Honolulu, Hawaii February 1, 1981, Attendance: 50,360 NFC 21, AFC 7-Eddie Murray kicked 4 field goals and Steve Bartkowski fired a 55vard scoring pass to Alfred Jenkins to lead the NFC to its fourth straight victory over the AFC and a 7-4 edge in the series. Murray was named the game's most valuable player and missed tying Garo Yepremian's Pro Bowl record of 5 field goals when a 37-yard attempt hit the crossbar with 22 seconds left. The AFC's only score came on a 9-yard pass from Brian Sipe to Stanley Morgan. Bartkowski completed 9 of 21 passes for 173 yards, while Sipe connected on 10 of 15 for 142 yards. Ottis Anderson led all rushers with 70 vards on 10 carries. Earl Campbell, the NFL's leading rusher in 1980, was limited to 24 yards on 8 attempts

AFC 0 7 0 0 — 7 NFC 3 6 0 12 — 21 NFC — FG Murray 31

AFC — Morgan 9 pass from Sipe (J. Smith kick)

NFC — FG Murray 31 NFC — FG Murray 34

NFC — Jenkins 55 pass from Bartkowski (Murray kick)

NFC — FG Murray 36

NFC — Safety, Shell called for holding in end zone

# 1980 PRO BOWL

Aloha Stadium, Honolulu, Hawaii January 27, 1980, Attendance: 49,800 NFC 37, AFC 27—Chuck Muncie ran for 2 touchdowns and threw a 25-yard option pass for another score to give the NFC its third consecutive victory over the AFC. The Saints' Muncie, who was selected the game's most valuable player, snapped a 3-3 tie on a 1-yard touchdown run at 1:41 of the second quarter, then scored on an 11yard run in the fourth quarter for the NFC's final touchdown. Two scoring records were set in the game-37 points by the NFC, eclipsing the 33 by the AFC in 1973, and the 64 points by both teams, surpassing the 61 scored in 1973.

NFC — FG Moseley 37 AFC — FG Fritsch 19

NFC — Muncie 1 run (Moseley kick)

AFC — Pruitt 1 pass from Bradshaw (Fritsch kick)

NFC — D. Hill 13 pass from Manning (kick failed)

NFC — T. Hill 25 pass from Muncie

(Moseley kick) NFC — Henry 86 punt return

(Moseley kick)
AFC — Campbell 2 run (Fritsch kick)

AFC — FG Fritsch 29

NFC — Muncie 11 run (Moseley kick) AFC — Campbell 1 run (Fritsch kick)

1979 PRO BOWL Memorial Coliseum, Los Angeles, CA January 29, 1979, Attendance: 46,281 NFC 13, AFC 7—Roger Staubach completed 9 of 15 passes for 125 yards, including the winning touchdown on a 19-yard strike to Dallas Cowbovs teammate Tony Hill in the third period. The winning drive began at the AFC's 45-yard line after a shanked punt. Staubach hit Ahmad Rashad with passes of 15 and 17 yards to set up Hill's decisive catch. The victory gave the NFC a 5-4 advantage in Pro Bowl games. Rashad, who accounted for 89 yards on 5 receptions, was named the player of the game. The AFC led 7-6 at halftime on Bob Griese's 8-yard scoring toss to Steve Largent late in the second quarter. Largent had 5 receptions for 75 yards. The NFC scored first as Archie Manning marched his team 70 yards in 11 plays, capped by Wilbert Montgomery's 2-yard touchdown run. The AFC's Earl Campbell was the game's leading rusher with 66 yards on 12 carries.

AFC 0 7 0 0 — 7
NFC 0 6 7 0 — 13
NFC — Montgomery 2 run (kick failed)

AFC — Largent 8 pass from Griese (Yepremian kick)

NFC — T. Hill 19 pass from Staubach (Corral kick)

# 1978 PRO BOWL

Tampa Stadium, Tampa, Florida January 23, 1978, Attendance: 51,337 NFC 14, AFC 13—Walter Payton, the NFL's leading rusher in 1977, sparked a secondhalf comeback to give the NFC the win and tie the series between the two conferences at four victories each. Payton, who was the game's most valuable player, gained 77 yards on 13 carries and scored the tying touchdown on a 1-yard burst with 7:37 left in the game. Efren Herrera kicked the winning extra point. The AFC dominated the first half of the game, taking a 13-0 lead on field goals of 21 and 39 yards by Toni Linhart and a 10-yard touchdown pass from Ken Stabler to Oakland teammate Cliff Branch. On the NFC's first possession of the second half, Pat Haden put together the first touchdown drive after Eddie Brown returned a punt to the AFC 46-yard line. Haden connected on all 4 of his passes on that drive, finally hitting Terry Metcalf with a 4-yard scoring toss. The NFC continued to rally and, with Jim Hart at quarterback, moved 63 yards in 12 plays for the go-ahead score. During the winning drive, Hart completed 5 of 6 passes for 38 yards and Payton picked up 20 more on the ground.

AFC — FG Linhart 21

AFC — Branch 10 pass from Stabler

(Linhart kick) AFC — FG Linhart 39

NFC — Metcalf 4 pass from Haden

(Herrera kick)

NFC - Payton 1 run (Herrera kick)

#### 1977 PRO BOWL

Kingdome, Seattle, Washington January 17, 1977, Attendance: 64,752 AFC 24, NFC 14-O.J. Simpson's 3-yard touchdown burst at 7:03 of the first quarter gave the AFC a lead it would not surrender. breaking a two-game NFC win streak and giving the AFC stars a 4-3 series lead. The AFC took a 17-7 lead midway through the second period on the first of 2 Ken Anderson touchdown passes, a 12-yard toss to Charlie Joiner. But the NFC mounted a 73yard drive capped by Lawrence McCutcheon's 1-yard touchdown plunge to pull within 17-14 at the half. Following a scoreless third quarter, player of the game Mel Blount thwarted a possible NFC score when he intercepted Jim Hart's pass in the end zone. Less than three minutes later, Blount again picked off a Hart pass. That set up Anderson's 27-yard touchdown strike to Cliff Branch for the final score.

NFC 0 14 0 0 — 14 AFC 10 7 0 7 — 24 AFC — Simpson 3 run (Linhart kick)

AFC — FG Linhart 31

NFC — Thomas 15 run (Bakken kick)

AFC — Joiner 12 pass from Anderson (Linhart kick)

NFC — McCutcheon 1 run (Bakken kick)

AFC — Branch 27 pass from Anderson (Linhart kick)

# 1976 PRO BOWL

Superdome, New Orleans, Louisiana January 26, 1976, Attendance: 30,546 NFC 23, AFC 20-Mike Boryla, a late substitute who did not enter the game until 5:39 remained, lifted the National Football Conference to the victory over the American Football Conference with 2 touchdown passes in the final minutes. It was the second straight NFC win, squaring the series at 3-3. Until Boryla started firing the ball the AFC was in control, leading 13-0 at the half. Boryla entered the game after Billy Johnson had raced 90 yards with a punt to give the AFC a 20-9 lead. He floated a 14-yard touchdown pass to Terry Metcalf and later fired an 8-yard scoring pass to Mel Gray for the winner.

AFC 0 13 0 7 — 20 NFC 0 0 9 14 — 23

AFC — FG Stenerud 20 AFC — FG Stenerud 35

AFC — Burrough 64 pass from Pastorini (Stenerud kick)

NFC — FG Bakken 42





- NFC Foreman 4 pass from Hart (kick blocked)
- AFC Johnson 90 punt return (Stenerud kick)
- NFC Metcalf 14 pass from Boryla (Bakken kick)
- NFC Gray 8 pass from Boryla (Bakken kick)

#### 1975 PRO BOWL

Orange Bowl, Miami, Florida
January 20, 1975, Attendance: 26,484
NFC 17, AFC 10—Los Angeles quarterback
James Harris, who took over the NFC
offense after Jim Hart of St. Louis suffered a
laceration above his right eye in the second
period, threw 2 touchdown passes early in
the fourth period to pace the NFC to its second victory in the five-game Pro Bowl
series. The NFC win snapped a three-game
AFC victory string. Harris, who was named
the player of the game, connected with St.
Louis' Mel Gray for an 8-yard touchdown

All Cytichy Simple, Trainis, win was infinite and the player of the game, connected with St. Louis' Mel Gray for an 8-yard touchdown 2:03 into the final period. One minute and 24 seconds later, following a fumble recovery by Washington's Ken Houston, Harris tossed another 8-yard scoring pass to Washington's Charley Taylor for the decisive points.

NEC 0 3 0 14 — 17

AFC	0	0	10	0	_	10
	-	-				
NFC	0	3	0	14	_	17

- NFC FG Marcol 33
- AFC Warfield 32 pass from Griese (Gerela kick)
- AFC FG Gerela 33
- NFC Gray 8 pass from J. Harris (Marcol kick)
- NFC Taylor 8 pass from J. Harris
  (Marcol kick)

#### 1974 PRO BOWL

Arrowhead Stadium, Kansas City, MO January 20, 1974, Attendance: 66,918

AFC 15, NFC 13—Miami's Garo Yepremian's fifth field goal—a 42-yard kick with 21 seconds remaining—gave the AFC its third straight victory since the NFC won the inaugural game following the 1970 season. The field goal by Yepremian, who was voted the game's outstanding player, offset a 21-yard field goal by Atlanta's Nick Mike-Mayer that had given the NFC a 13-12 advantage with 1:41 remaining. The only touchdown in the game was scored by the NFC on a 14-yard pass from Philadelphia's Roman Gabriel to the Rams' Lawrence McCutcheon.

NFC	0	10	0	3	_	13
AFC	3	3	3	6	_	15

- AFC FG Yepremian 16 NFC — FG Mike-Mayer 27
- NFC McCutcheon 14 pass from Gabriel (Mike-Mayer kick)
- AFC FG Yepremian 37
- AFC FG Yepremian 27
- AFC FG Yepremian 41 NFC — FG Mike-Mayer 21
- AFC FG Yepremian 42

#### **1973 PRO BOWL**

Texas Stadium, Irving, Texas

January 21, 1973, Attendance: 37,091

AFC 33, NFC 28—Paced by the rushing and receiving of player of the game O.J. Simpson, the AFC erased a 14-0 first period deficit and built a commanding 33-14 lead midway through the fourth period before the NFC managed 2 touchdowns in the final minute of play. Simpson rushed for 112 yards and caught 3 passes for 58 more to gain unanimous recognition in the balloting for player of the game. Green Bay Packers running back John Brockington scored 3

touchuc	WI 511W	i ille i	WIC.			
AFC	0	10	10	13	_	33
NFC	14	0	0	14	_	28

- NFC Brockington 1 run (Marcol kick)
- NFC Brockington 3 pass from Kilmer (Marcol kick)
- AFC Simpson 7 run (Gerela kick)
- AFC FG Gerela 18
- AFC FG Gerela 22
- AFC Hubbard 11 run (Gerela kick)
- AFC O. Taylor 5 pass from Lamonica (kick failed)
- AFC Bell 12 interception return (Gerela kick)
- NFC Brockington 1 run (Marcol kick)
- NFC Kwalick 12 pass from Snead (Marcol kick)

#### **1972 PRO BOWL**

Memorial Coliseum, Los Angeles, CA January 23, 1972, Attendance: 53,647

AFC 26, NFC 13—Kansas City's Jan Stenerud kicked 4 field goals to lead the AFC from a 6-0 deficit to victory. The AFC defense picked off 3 passes. Stenerud was selected as the outstanding offensive player and his Kansas City teammate, linebacker Willie Lanier, was the game's outstanding defensive player.

- AFC FG Stenerud 25 AFC — FG Stenerud 23
- AFC FG Stenerud 23 AFC — FG Stenerud 48
- AFC Morin 5 pass from Dawson (Stenerud kick)
- AFC FG Stenerud 42 NFC — V. Washington 2 run (Knight kick)
- AFC F. Little 6 run (Stenerud kick)

#### **1971 PRO BOWL**

Memorial Coliseum, Los Angeles, CA January 24, 1971, Attendance: 48,222

NFC 27, AFC 6—Mel Renfro of Dallas broke open the first meeting between the American Football Conference and National Football Conference all-star teams as he returned a pair of punts 82 and 56 yards for touchdowns in the final period to clinch the NFC victory over the AFC. Renfro was voted the game's outstanding back and line-

backer Fred Carr of Green Bay the outstanding lineman.

- AFC 0 3 3 0 6 NFC 0 3 10 14 — 27
- AFC FG Stenerud 37 NFC — FG Cox 13
- NFC Osborn 23 pass from Brodie
- (Cox kick) NFC — FG Cox 35
- AFC FG Stenerud 16
- NFC Renfro 82 punt return (Cox kick)
- NFC Renfro 56 punt return
  (Cox kick)







PRO	BOWL SUMMARIES



Includes records of Pro Bowls, 1971-2022 Compiled by Elias Sports Bureau

#### **INDIVIDUAL RECORDS**

#### **SERVICE**

Most Games

 Randall McDaniel, Minnesota 1990-2000; Tampa Bay 2001
 Will Shields, Kansas City, 1996-2007
 Champ Bailey, Washington, 2001-04; Denver, 2005-08, 2010-13

\*Tony Gonzalez, Kansas City, 2000-01, 2003-09; Atlanta, 2011-12, 2014

11 \*Reggie White, Philadelphia, 1987-93; Green Bay, 1994, 1996-97, 1999

Junior Seau, S.D. Chargers, 1992-2002 Rod Woodson, Pittsburgh, 1990-95, 1997; Bal. Ravens, 2000-02; Oakland, 2003

\*\*\*Peyton Manning, Indianapolis, 2000-01, 2003-09, 2011; Denver, 2013

Jason Witten, Dallas, 2005-11, 2013-15, 2018 \*Drew Brees, S.D. Chargers, 2005; New Orleans, 2007, 2009, 2011-15, 2017-18, 2020

10 Lawrence Taylor, N.Y. Giants, 1982-91 Ronnie Lott, San Francisco, 1982-85, 1987-91; L.A. Raiders 1992

Mike Singletary, Chi. Bears, 1984-93
\*\*Bruce Matthews, Hou. Oilers, 1989-95, 1997;
Tennessee, 2000, 2002

\*\*\*Jerry Rice, San Francisco, 1987-88, 1990-94, 1996, 1999; Oakland, 2003

\*Ray Lewis, Bal. Ravens, 1998-99, 2001-02, 2004, 2008-12

Joe Thomas, Cle. Browns, 2008-17

\*Also selected, but did not play, in two additional games

\*\*Also selected, but did not play, in four additional games

\*\*\*Also selected, but did not play, in three additional games

\*\*\*\*Also selected, but did not play, in one additional game

# SCORING POINTS

Most Points, Career

- 57 David Akers, Philadelphia, 2002-03, 2005, 2010-11; San Francisco, 2012 (24-pat, 11-fg)
- 48 Larry Fitzgerald, Arizona, 2006, 2008-09, 2011-14 (8-td)
- 45 Morten Andersen, New Orleans, 1986-89, 1991, 1993; Atlanta, 1996 (15-pat, 10-fg)

Most Points, Game

- 24 Brandon Marshall, Miami, 2012 (4-td)
- John Brockington, Green Bay, 1973 (3-td) Mike Alstott, Tampa Bay, 2000 (3-td) Jimmy Smith, Jacksonville, 2000 (3-td) Shaun Alexander, Seattlle, 2004 (3-td) Larry Fitzgerald, Arizona, 2012 (3-td) A.J. Green, Cincinnati, 2013 (3-td)
- 15 Garo Yepremian, Miami, 1974 (5-fg) Jason Hanson, Detroit, 2000 (6-pat, 3-fg)

#### **TOUCHDOWNS**

Most Touchdowns, Career

- 8 Larry Fitzgerald, Arizona, 2006, 2008-09, 2011-14 (8-p)
- 6 Tony Gonzalez, Kansas City, 2000-01, 2003-09; Atlanta, 2011-12, 2014 (6-p)
- 5 Jimmy Smith, Jacksonville, 1998-2001 (5-p) Marvin Harrison, Indianapolis, 2000-06 (5-p) Brandon Marshall, Denver, 2009-10; Miami, 2012; Chi. Bears, 2013-14 (5-p)

Most Touchdowns, Game

- 4 Brandon Marshall, Miami, 2012 (4-p)
- 3 John Brockington, Green Bay, 1973 (2-r, 1-p) Mike Alstott, Tampa Bay, 2000 (3-r) Jimmy Smith, Jacksonville, 2000 (3-p) Shaun Alexander, Seattle, 2004 (2-r, 1-p) Larry Fitzgerald, Arizona, 2012 (3-p) A.J. Green, Cincinnati, 2013 (3-p)
- 2 Mel Renfro, Dallas, 1971 (2-ret) Earl Campbell, Hou. Oilers, 1980 (2-r) Chuck Muncie, New Orleans, 1980 (2-r) William Andrews, Atlanta, 1984 (2-p) Herschel Walker, Dallas, 1989 (2-r) Johnny Johnson, Phoenix, 1991 (2-r) Eric Green, Pittsburgh, 1995 (2-p) Marvin Harrison, Indianapolis, 2001 (2-p) Ricky Williams, Miami, 2003 (2-r) Hines Ward, Pittsburgh, 2005 (1-p, 1-ret) T.J. Houshmandzadeh, Cincinnati, 2008 (2-p) Terrell Owens, Dallas, 2008 (2-p) Adrian Peterson, Minnesota, 2008 (2-r) Larry Fitzgerald, Arizona, 2009 (2-p) DeSean Jackson, Philadelphia, 2010 (2-p) Montell Owens, Jacksonville, 2011 (1-p, 1-ret) Vincent Jackson, Tampa Bay, 2013 (2-p) Jimmy Graham, New Orleans, 2015 (2-p) Greg Olsen, Carolina, 2015 (2-p) Emmanuel Sanders, Denver, 2015 (2-p) Travis Kelce, Kansas City, 2016 (2-p) Delanie Walker, Tennessee, 2018 (2-p) Davante Adams, Green Bay, 2020 (2-p) Mark Andrews, Bal. Ravens, 2022 (2-p)

# **POINTS AFTER TOUCHDOWN**

Most Points After Touchdown, Career

- 24 David Akers, Philadelphia, 2002-03, 2005, 2010-11; San Francisco, 2012 (24 att)
- Morten Andersen, New Orleans, 1986-89, 1991, 1993; Atlanta, 1996 (15 att)
- 13 Adam Vinatieri, New England, 2003, 2005; Indianapolis, 2015 (15 att) Justin Tucker, Bal. Ravens, 2014, 2017, 2020, 2022 (13 att)

Most Points After Touchdown, Game

- 8 Sebastian Janikowski, Oakland, 2012 (8 att) Blair Walsh, Minnesota, 2013 (8 att)
- 7 Mike Vanderjagt, Indianapolis, 2004 (7 att) David Akers, Philadelphia, 2011 (7 att)
- 6 Ali Haji-Sheikh, N.Y. Giants, 1984 (6 att) Jason Hanson, Detroit, 2000 (6 att) Adam Vinatieri, New England, 2003 (6 att) Nick Folk, Dallas, 2008 (6 att)

# FIELD GOALS

Most Field Goals Attempted, Career

- 18 Morten Andersen, New Orleans, 1986-89, 1991, 1993; Atlanta, 1996
- Jan Stenerud, Kansas City, 1971-72, 1976;
   Minnesota, 1985
- 13 David Akers, Philadelphia, 2002-03, 2005, 2010-11; San Francisco, 2012

Most Field Goals Attempted, Game

- 6 Jan Stenerud, Kansas City, 1972 Eddie Murray, Detroit, 1981 Mark Moseley, Washington, 1983
- 5 Garo Yepremian, Miami, 1974
- 4 Jan Stenerud, Kansas City, 1976 Nick Lowery, Kansas City, 1991, 1993 Morten Andersen, New Orleans, 1993 Cary Blanchard, Indianapolis, 1997





John Kasay, Carolina, 1997 David Akers, Philadelphia, 2002 Jeff Wilkins, St.L. Rams, 2004

### Most Field Goals, Career

- 11 David Akers, Philadelphia, 2002-03, 2005, 2010-11; San Francisco, 2012
- 10 Morten Andersen, New Orleans, 1986-89, 1991, 1993; Atlanta, 1996
- 8 Jan Stenerud, Kansas City, 1971-72, 1976; Minnesota, 1985

#### Most Field Goals, Game

- 5 Garo Yepremian, Miami, 1974 (5 att)
- 4 Jan Stenerud, Kansas City, 1972 (6 att) Eddie Murray, Detroit, 1981 (6 att)
- 3 Nick Lowery, Kansas City, 1991 (4 att) Nick Lowery, Kansas City, 1993 (4 att) Jason Elam, Denver, 1999 (3 att) Jason Hanson, Detroit, 2000 (3 att) David Akers, Philadelphia, 2002 (4 att) Neil Rackers, Arizona, 2006 (3 att) Rob Bironas, Tennessee, 2008 (3 att) John Carney, N.Y. Giants, 2009 (3 att) Graham Gano, Carolina, 2018 (3 att)

### Longest Field Goal

- 53 David Akers, Philadelphia, 2003
- 51 Morten Andersen, New Orleans, 1989
- Jason Hanson, Detroit, 2000 50 Justin Tucker, Bal. Ravens, 2020

#### **SAFETIES**

Most Safeties, Game

Art Still, Kansas City, 1983
 Mark Gastineau, N.Y. Jets, 1985
 Greg Townsend, L.A. Raiders, 1992

#### **RUSHING** ATTEMPTS

Most Attempts, Career

- 81 Walter Payton, Chi. Bears, 1977-81, 1984-87
- 68 O.J. Simpson, Buffalo, 1973-77
- 66 Barry Sanders, Detroit, 1990-93, 1995-98

#### Most Attempts, Game

- 19 O.J. Simpson, Buffalo, 1974
- 17 Marv Hubbard, Oakland, 1974
- 16 O.J. Simpson, Buffalo, 1973 Marcus Allen, L.A. Raiders, 1986 Adrian Peterson, Minnesota, 2008

#### YARDS GAINED

Most Yards Gained, Career

- 368 Walter Payton, Chi. Bears, 1977-81, 1984-87
- 356 O.J. Simpson, Buffalo, 1973-77
- 291 Adrian Peterson, 2008-11, 2013, 2016

#### Most Yards Gained, Game

- 180 Marshall Faulk, Indianapolis, 1995
- 129 Adrian Peterson, Minnesota, 2008
- 127 Chris Warren, Seattle, 1995

#### Longest Run From Scrimmage

- 49 Marshall Faulk, Indianapolis, 1995 (TD)
- 41 Lawrence McCutcheon, L.A. Rams, 1976 Natrone Means, S.D. Chargers, 1995 Marshall Faulk, Indianapolis, 1995
- 39 Chris Warren, Seattle, 1994 Priest Holmes, Kansas City, 2002 Adrian Peterson, Minnesota, 2008 Maurice Jones-Drew, Jacksonville, 2012

#### **AVERAGE GAIN**

Highest Average Gain, Career (20 attempts)

- 9.36 Chris Warren, Seattle, 1994-96, (25-234)
- 6.91 Jamaal Charles, Kansas City, 2011, 2013-15 (22-152)
- 6.45 Marshall Faulk, Indianapolis, 1995-96, 1999; St.L. Rams, 2000, 2002-03 (42-271)

Highest Average Gain, Game (10 attempts)

- 13.85 Marshall Faulk, Indianapolis, 1995 (13-180)
- 9.07 Chris Warren, Seattle, 1995 (14-127)
- 8.06 Adrian Peterson, Minnesota 2008 (16-129)

# **TOUCHDOWNS**

Most Touchdowns, Career

- 4 Adrian Peterson, Minnesota, 2008-11, 2013, 2016
- 3 Earl Campbell, Hou. Oilers, 1979-82, 1984 Chuck Muncie, New Orleans, 1980; S.D. Chargers, 1982-83

Mike Alstott, Tampa Bay, 1998-2003

John Brockington, Green Bay, 1972-74
 O.J. Simpson, Buffalo, 1973-77
 Walter Payton, Chi. Bears, 1977-81, 1984-87

Marcus Allen, L.A. Raiders, 1983, 1985-86, 1988; Kansas City, 1994

Herschel Walker, Dallas, 1988-89 Johnny Johnson, Phoenix, 1991

Barry Sanders, Detroit, 1990-93, 1995-98 Curtis Martin, New England, 1996-97; N.Y. Jets,

1999, 2002 Ricky Williams, Miami, 2003 Shaun Alexander, Seattle, 2004-06

LaDainian Tomlinson, S.D. Chargers, 2003, 2005-07 Steven Jackson, St.L. Rams, 2007, 2011

# Most Touchdowns, Game

- 3 Mike Alstott, Tampa Bay, 2000
- 2 John Brockington, Green Bay, 1973 Earl Campbell, Hou. Oilers, 1980 Chuck Muncie, New Orleans, 1980 Herschel Walker, Dallas, 1989 Johnny Johnson, Phoenix, 1991 Ricky Williams, Miami, 2003 Shaun Alexander, Seattle, 2004

Adrian Peterson, Minnesota, 2008

#### PASSING ATTEMPTS

Most Attempts, Career

- 196 Peyton Manning, Indianapolis, 2000-01, 2003-09, 2011; Denver, 2013
- 134 Drew Brees, S.D. Chargers, 2005; New Orleans, 2007, 2009, 2011-15, 2017-18, 2020
- 120 Dan Fouts, S.D. Chargers, 1980-84, 1986

#### Most Attempts, Game

- 41 Peyton Manning, Indianapolis, 2004
- 32 Bill Kenney, Kansas City, 1984 Steve Young, San Francisco, 1993
- 30 Dan Fouts, S.D. Chargers, 1983

#### COMPLETIONS

Most Completions, Career

- 115 Peyton Manning, Indianapolis, 2000-01, 2003-09, 2011; Denver, 2013
- 80 Drew Brees, S.D. Chargers, 2005; New Orleans, 2007, 2009, 2011-15, 2017-18, 2020
- 63 Dan Fouts, S.D. Chargers, 1980-84, 1986





Most Completions, Game

- 22 Peyton Manning, Indianapolis, 2004
- 21 Joe Theismann, Washington, 1984
- 18 Steve Young, San Francisco, 1993 Kyler Murray, Arizona, 2022

# **COMPLETION PERCENTAGE**

Highest Completion Percentage, Career (40 attempts)

- 68.9 Joe Theismann, Washington, 1983-84 (45-31)
- 67.9 Rich Gannon, Oakland, 2000-03 (53-36)
- 65.2 Eli Manning, N.Y. Giants, 2009, 2013, 2016 (46-30)

Highest Completion Percentage, Game (10 attempts)

- 90.0 Archie Manning, New Orleans, 1980 (10-9) Andrew Luck, Indianapolis, 2015 (10-9)
- 85.7 Rich Gannon, Oakland, 2001 (14-12)
- 83.3 Andy Dalton, Cincinnati, 2017 (12-10)

#### YARDS GAINED

Most Yards Gained, Career

- 1,551 Peyton Manning, Indianapolis, 2000-01, 2003-09, 2011: Denver. 2013
- 1,085 Drew Brees, S.D. Chargers, 2005; New Orleans, 2007, 2009, 2011-15, 2017-18, 2020
- 890 Dan Fouts, S.D. Chargers, 1980-84, 1986

Most Yards Gained, Game

- 342 Peyton Manning, Indianapolis, 2004
- 316 Matthew Stafford, Detroit, 2015
- 274 Dan Fouts, S.D. Chargers, 1983

Longest Completion

- 93 Jeff Blake, Cincinnati (to Thigpen, Pittsburgh), 1996 (TD)
- 90 Steve McNair, Tennessee (to Johnson, Cincinnati), 2004 (TD)
- 80 Mark Brunell, Jacksonville (to Brown, Oakland), 1997 (TD)

### **AVERAGE GAIN**

Highest Average Gain, Career (40 attempts)

- 9.15 Andrew Luck, Indianapolis, 2013-15, 2019 (53-485)
- 8.20 Eli Manning, N.Y. Giants, 2009, 2013, 2016 (46-377)
- 8.19 Rich Gannon, Oakland, 2000-03 (53-434)

Highest Average Gain, Game (10 attempts)

- 16.45 Ben Roethlisberger, Pittsburgh, 2012 (11-181)
- 15.27 Randall Cunningham, Philadelphia, 1991 (11-168)
- 13.70 Rich Gannon, Oakland, 2002 (10-137)

# **TOUCHDOWNS**

Most Touchdowns, Career

- 15 Peyton Manning, Indianapolis, 2000-01, 2003-09, 2011; Denver, 2013
- 10 Drew Brees, S.D. Chargers, 2005; New Orleans, 2007, 2009, 2011-15, 2017-18, 2020
- Rich Gannon, Oakland, 2000-03
   Russell Wilson, Seattle, 2013, 2016, 2018-20, 2022

Most Touchdowns, Game

4 Marc Bulger, St.L. Rams, 20043 Joe Theismann, Washington, 1984

Phil Simms, N.Y. Giants, 1986 Peyton Manning, Indianapolis, 2004 Peyton Manning, Indianapolis, 2005 Russell Wilson, Seattle, 2013, 2016

Kyler Murray, Arizona, 2022

2 Accomplished 37 times. Most recent: Justin Herbert, L.A. Chargers, 2022

#### HAD INTERCEPTED

Most Passes Had Intercepted, Career

- 9 Peyton Manning, Indianapolis, 2000-01, 2003-09, 2011; Denver, 2013
- 8 Dan Fouts, S.D. Chargers, 1980-84, 1986
- 6 Jim Hart, St.L. Cardinals, 1975-78 Donovan McNabb, Philadelphia, 2001-03, 2005, 2010

Most Passes Had Intercepted, Game

- 5 Jim Hart, St.L. Cardinals, 1977
- 4 Ken Stabler, Oakland, 1974

3 Dan Fouts, S.D. Chargers, 1986 Mark Rypien, Washington, 1990 Steve Young, San Francisco, 1993 Jim Harbaugh, Indianapolis, 1996 Vinny Testaverde, N.Y. Jets, 1999 Jeff Garcia, San Francisco, 2003

Peyton Manning, Indianapolis, 2006 Cam Newton, Carolina, 2012 Tyrod Taylor, Buffalo, 2016

Most Attempts, Without Interception, Game

- 27 Joe Theismann, Washington, 1984 Phil Simms, N.Y. Giants, 1986
- 26 John Brodie, San Francisco, 1971 Danny White, Dallas, 1983
- 23 Dave Krieg, Seattle, 1990

#### PERCENTAGE, PASSES HAD INTERCEPTED

Lowest Percentage, Passes Had Intercepted, Career (40 attempts)

- 0.00 Joe Theismann, Washington, 1983-84 (45-0)
- 1.89 Rich Gannon, Oakland, 2000-03 (53-1)
- 2.13 Dave Krieg, Seattle, 1985, 1989-90 (47-1)

# PASS RECEIVING RECEPTIONS

Most Receptions, Career

- 52 Tony Gonzalez, Kansas City, 2000-01, 2003-09; Atlanta, 2011-12, 2014
- 37 Jerry Rice, San Francisco, 1987-88, 1990-94, 1996, 1999; Oakland, 2003
- 30 Marvin Harrison, Indianapolis, 2000-06

Most Receptions, Game

- 10 Victor Cruz, N.Y. Giants, 2013
- 9 Randy Moss, Minnesota, 2000 Mark Andrews, Bal. Ravens, 2020
- 8 Steve Largent, Seattle, 1986 Michael Irvin, Dallas, 1992 Andre Rison, Atlanta, 1993 Jimmy Smith, Jacksonville, 2000 Marvin Harrison, Indianapolis, 2001 Terrell Owens, San Francisco, 2002 Steve Smith, Carolina, 2006 Terrell Owens, Dallas, 2008 Roddy White, Atlanta, 2010

#### YARDS GAINED

Most Yards Gained, Career

- 796 Tony Gonzalez, Kansas City, 2000-01, 2003-09; Atlanta, 2011-12, 2014
- 495 Jerry Rice, San Francisco, 1987-88, 1990-94, 1996, 1999; Oakland, 2003
- 462 Marvin Harrison, Indianapolis, 2000-06 Most Yards Gained, Game
  - 212 Randy Moss, Minnesota, 2000
  - 176 Brandon Marshall, Miami, 2012
  - 156 Chad Johnson, Cincinnati, 2004





#### Longest Reception

- 93 Yancey Thigpen, Pittsburgh (from Blake, Cincinnati), 1996 (TD)
- 90 Chad Johnson, Cincinnati (from McNair, Tennessee), 2004 (TD)
- Tim Brown, Oakland (from Brunell, Jacksonville), 1997 (TD)

#### **TOUCHDOWNS**

Most Touchdowns, Career

- 8 Larry Fitzgerald, Arizona, 2006, 2008-09, 2011-14
- 6 Tony Gonzalez, Kansas City, 2000-01, 2003-09; Atlanta, 2011-12, 2014
- 5 Jimmy Smith, Jacksonville, 1998-2001 Marvin Harrison, Indianapolis, 2000-06 Brandon Marshall, Denver, 2009-10; Miami, 2012; Chi. Bears, 2014

#### Most Touchdowns, Game

- 4 Brandon Marshall, Miami, 2012
- Jimmy Smith, Jacksonville, 2000 Larry Fitzgerald, Arizona, 2012
   A.J. Green, Cincinnati, 2013
- William Andrews, Atlanta, 1984 Eric Green, Pittsburgh, 1995 Marvin Harrison, Indianapolis, 2001 T.J. Houshmandzadeh, Cincinnati, 2008 Terrell Owens, Dallas, 2008 Larry Fitzgerald, Arizona, 2009 DeSean Jackson, Philadelphia, 2010 Vincent Jackson, Tampa Bay, 2013 Jimmy Graham, New Orleans, 2015 Greg Olsen, Carolina, 2015 Emmanuel Sanders, Denver, 2015 Travis Kelce, Kansas City, 2016 Delanie Walker, Tennessee, 2018 Davante Adams, Green Bay, 2020 Mark Andrews, Bal. Ravens, 2022

#### INTERCEPTIONS BY

Most Interceptions By, Career

- 4 Everson Walls, Dallas, 1982-84, 1986 Deion Sanders, Atlanta, 1992-94; San Francisco, 1995; Dallas, 1999
  - Champ Bailey, Washington, 2001-04; Denver, 2005-08, 2011-13
  - Patrick Peterson, Arizona, 2012-15, 2017-19
- 3 Ken Houston, Hou. Oilers, 1971-73; Washington, 1974-79
  - Jack Lambert, Pittsburgh, 1976-84
    Ted Hendricks, Bal. Colts, 1972-74; Green Bay, 1975;
    Oakland, 1981-82; L.A. Raiders, 1983-84
    Mike Haynes, New England, 1978-81, 1983;
    L.A. Raiders, 1985-87
  - Ty Law, New England, 1999, 2002-04; N.Y. Jets, 2006
  - Brian Dawkins, Philadelphia, 2000, 2002-03, 2005-06, 2009; Denver, 2010, 2012
  - Brent Grimes, Atlanta, 2011; Miami, 2014-16 Harrison Smith, Minnesota, 2016-20, 2022
- 2 By 25 players

Most Interceptions By, Game

2 Mel Blount, Pittsburgh, 1977
Everson Walls, Dallas, 1982, 1983
LeRoy Irvin, LA. Rams, 1986
David Fulcher, Cincinnati, 1990
Brian Dawkins, Philadelphia, 2000
Rod Woodson, Oakland, 2003
Ed Reed, Bal. Ravens, 2007
Antonio Cromartie, S.D. Chargers, 2008
Eric Weddle, S.D. Chargers, 2012

Dominique Rodgers-Cromartie, N.Y. Giants, 2016 Patrick Peterson, Arizona, 2018

#### YARDS GAINED

Most Yards Gained, Career

- 147 Ty Law, New England, 1999, 2002-04; N.Y. Jets, 2006
- 122 Harrison Smith, Minnesota, 2016-20, 2022
- 103 Deion Sanders, Atlanta, 1992-94; San Francisco, 1995; Dallas, 1999

#### Most Yards Gained, Game

- 90 Eric Weddle, S.D. Chargers, 2012
- 87 Deion Sanders, Dallas, 1999
- 79 Harrison Smith, MInnesota, 2018

# Longest Gain

- 87 Deion Sanders, Dallas, 1999
- 79 Harrison Smith, Minnesota, 2018 (TD)
- 73 Rod Woodson, Pittsburgh, 1994 (lateral)

#### TOUCHDOWNS

Most Touchdowns, Career

- 2 Ty Law, New England, 1999, 2002-04; N.Y. Jets, 2006 Derrick Brooks, Tampa Bay, 1998-2001, 2003, 2006-07
  - Derrick Johnson, Kansas City, 2012-16
- 1 By many

#### Most Touchdowns, Game

- Bobby Bell, Kansas City, 1973
   Nolan Cromwell, L.A. Rams, 1984
   Joey Browner, Minnesota, 1986
   Jerry Gray, L.A. Rams, 1990
   Mike Johnson, Cle. Browns, 1990
   Junior Seau, S.D. Chargers, 1993
   Ken Harvey, Washington, 1996
  - Ken Harvey, Washington, 1996
    Ashley Ambrose, Cincinnati, 1997
    Ty Law, New England, 1997
    Ty Law, New England, 1999
    Ty Law, New England, 1999
    Ty Law, New England, 1999
  - Derrick Brooks, Tampa Bay, 2000 Aeneas Williams, Arizona, 2000
  - Ray Lewis, Bal. Ravens, 2002 Ty Law, New England, 2003
  - Dre' Bly, Detroit, 2004 Derrick Brooks, Tampa Bay, 2006 Jon Beason, Carolina, 2011
  - Derrick Johnson, Kansas City, 2012
  - Derrick Johnson, Kansas City, 2013 Harrison Smith, Minnesota, 2018
  - Fletcher Cox, Philadelphia, 2020 Darius Leonard, Indianapolis, 2022
  - Antoine Winfield, Tampa Bay, 2022

# **PUNTING**Most Punts, Career

- 33 Ray Guy, Oakland, 1974-79, 1981
- 23 Rohn Stark, Indianapolis, 1986-87, 1991, 1993
- 22 Reggie Roby, Miami, 1985, 1990; Washington, 1995 Most Punts, Game
  - 10 Reggie Roby, Miami, 1985
  - 9 Tom Wittum, San Francisco, 1974 Rohn Stark, Indianapolis, 1987
  - Jerrel Wilson, Kansas City, 1971
     Tom Skladany, Detroit, 1982
     Reggie Roby, Washington, 1995

## Longest Punt

- 73 Shane Lechler, Oakland, 2002
- 70 Shane Lechler, Oakland, 2002 Mat McBriar, Dallas, 2011
- 65 Shane Lechler, Oakland, 2009





# -

# **PRO BOWL RECORDS**

#### **AVERAGE YARDAGE**

Highest Average, Career (10 punts)

51.58 Shane Lechler, Oakland, 2002, 2005, 2008-12 (12-619)

48.20 Johnny Hekker, St.L. Rams, 2014, 2016; L.A. Rams, 2017-18 (10-482)

47.30 Jeff Feagles, Arizona, 1996; N.Y. Giants, 2009 (10-473)

Highest Average, Game (4 punts)

60.75 Shane Lechler, Oakland, 2002 (4-243)

55.50 Darren Bennett, S.D. Chargers, 1996 (4-222)

52.00 Matt Turk, Washington, 1999 (4-208)

### **PUNT RETURNS**

Most Punts Returns. Career

13 Rick Upchurch, Denver, 1977, 1979-80, 1983

11 Vai Sikahema, St.L. Cardinals, 1987-88 Eric Metcalf, Cle. Browns 1994-95; S.D. Chargers 1998

10 Mike Nelms, Washington, 1981-83

Most Punt Returns, Game

7 Vai Sikahema, St.L. Cardinals, 1987

Henry Ellard, L.A. Rams, 1985
 Gerald McNeil, Cle. Browns, 1988
 Eric Metcalf, Cle. Browns, 1995

5 Rick Upchurch, Denver, 1980 Mike Nelms, Washington, 1981 Carl Roaches, Hou. Oilers, 1982 Johnny Bailey, Phoenix, 1993 Dexter McCluster, Kansas City, 2014

Most Fair Catches, Game

2 Jerry Logan, Bal. Colts, 1971 Dick Anderson, Miami, 1974 Henry Ellard, L.A. Rams, 1985 Isaac Bruce, St.L. Rams, 1997 Desmond Howard, Detroit, 2001

#### YARDS GAINED

Most Yards Gained, Career

183 Billy Johnson, Hou. Oilers, 1976, 1978; Atlanta, 1984

138 Mel Renfro, Dallas, 1971-72, 1974 Rick Upchurch, Denver, 1977, 1979-80, 1983

135 Eric Metcalf, Cle. Browns, 1994-95; S.D. Chargers 1998

Most Yards Gained, Game

159 Billy Johnson, Hou. Oilers, 1976

138 Mel Renfro, Dallas, 1971

117 Wally Henry, Philadelphia, 1980

Longest Punt Return

90 Billy Johnson, Hou. Oilers, 1976 (TD)

86 Wally Henry, Philadelphia, 1980 (TD)

82 Mel Renfro, Dallas, 1971 (TD)

#### **AVERAGE YARDAGE**

Highest Average, Career (4 returns)

24.40 Antonio Brown, Pittsburgh, 2012, 2014-15, 2018 (5-122)

22.88 Billy Johnson, Hou. Oilers, 1976, 1978; Atlanta, 1984 (8-183)

21.50 Tony Green, Washington, 1979 (4-86) Highest Average, Game (3 returns)

39.75 Billy Johnson, Hou. Oilers, 1976 (4-159)

39.00 Wally Henry, Philadelphia, 1980 (3-117)

28.75 Antonio Brown, Pittsburgh, 2012 (4-115)

#### **TOUCHDOWNS**

Most Touchdowns, Game

2 Mel Renfro, Dallas, 1971

Billy Johnson, Hou. Oilers, 1976
 Wally Henry, Philadelphia, 1980

#### KICKOFF RETURNS

Most Kickoff Returns, Career

17 Michael Bates, Carolina, 1997-2001

16 Josh Cribbs, Cle. Browns, 2008, 2010, 2013

14 Mel Gray, Detroit, 1991-92, 1995 Devin Hester, Chi. Bears, 2007-08, 2011; Atlanta, 2015

Most Kickoff Returns, Game

9 Marc Mariani, Tennessee, 2011

8 Derrick Mason, Tennessee, 2004

Deflick Masori, Termessee, 2004
 Mel Gray, Detroit, 1995
 Jerry Azumah, Chi. Bears, 2004
 Josh Cribbs, Cle. Browns, 2010

#### YARDS GAINED

Most Yards Gained, Career

488 Michael Bates, Carolina, 1997-2001

453 Josh Cribbs, Cle. Browns, 2008, 2010, 2013

362 Devin Hester, Chi. Bears, 2007-08, 2011; Atlanta, 2015

Most Yards Gained, Game

326 Marc Mariani, Tennessee, 2011

228 Jerry Azumah, Chi. Bears, 2004

217 Michael Lewis, New Orleans, 2003

Longest Kickoff Return

92 Leon Washington, Seattle, 2013

66 Michael Bates, Carolina, 2000

62 Greg Pruitt, L.A. Raiders, 1984

# **AVERAGE YARDAGE**

Highest Average, Career (4 returns)

43.40 Michael Lewis, New Orleans, 2003 (5-217)

36.22 Marc Mariani, Tennessee, 2011 (9-326)

35.00 Les (Speedy) Duncan, Washington, 1972 (5-175) Highest Average, Game (3 returns)

43.40 Michael Lewis, New Orleans, 2003 (5-217)

42.67 Clifton Smith, Tampa Bay, 2009 (3-128)

42.00 Michael Bates, Carolina, 2000 (4-168)

#### **TOUCHDOWNS**

Most Touchdowns, Game

1 Hines Ward, Pittsburgh, 2005

#### **FUMBLES**

Most Fumbles, Career

6 Dan Fouts, S.D. Chargers, 1980-84, 1986

Lawrence McCutcheon, L.A. Rams, 1974-78
 Franco Harris, Pittsburgh, 1973-76, 1978-81
 Jay Schroeder, Washington, 1987
 Vai Sikahema, St.L. Cardinals, 1987-88
 Trent Green, Kansas City, 2004, 2006
 Drew Brees, S.D. Chargers, 2005; New Orleans, 2007, 2009, 2011-15, 2017-18, 2020

3 By 11 players

Most Fumbles, Game

4 Jay Schroeder, Washington, 1987 Trent Green, Kansas City, 2004

Dan Fouts, S.D. Chargers, 1982
 Vai Sikahema, St.L. Cardinals, 1987
 Matthew Stafford, Detroit, 2015

2 By 21 players





#### **RECOVERIES**

Most Fumbles Recovered, Career

3 Harold Jackson, Philadelphia, 1973; L.A. Rams, 1974, 1976, 1978 (3-own)

Dan Fouts, S.D. Chargers, 1980-84, 1986 (3-own) Randy White, Dallas, 1978, 1980-86 (3-opp) Trent Green, Kansas City, 2004, 2006 (3-own) Peyton Manning, Indianapolis, 2000-01, 2003-09, 2011; Denver, 2013 (3-own)

2 By many players

Most Fumbles Recovered, Game

3 Trent Green, Kansas City, 2004 (3-own)

2 Dick Anderson, Miami, 1974 (1-own, 1-opp) Harold Jackson, L.A. Rams, 1974 (2-own) Dan Fouts, S.D. Chargers, 1982 (2-own) Joey Browner, Minnesota, 1990 (2-opp) Jessie Armstead, N.Y. Giants, 1999 (1-own, 1-opp) Steve Beuerlein, Carolina, 2000 (2-own)

#### **YARDAGE**

Longest Fumble Return

- 83 Art Still, Kansas City, 1985 (TD, opp)
- 82 T.J. Watt, Pittsburgh, 2020 (TD, opp)
- 70 Adalius Thomas, Bal. Ravens, 2007 (TD, opp)

#### **TOUCHDOWNS**

Most Touchdowns, Game

1 Art Still, Kansas City, 1985 Keith Millard, Minnesota, 1990 Adalius Thomas, Bal. Ravens, 2007 DeAngelo Hall, Washington, 2011 Montell Owens, Jacksonville, 2011 T.J. Watt. Pittsburgh, 2020 Myles Garrett, Cleveland, 2022

# **SACKS**

Sacks have been compiled since 1983.

Most Sacks, Career

- 9.5 Reggie White, Philadelphia, 1987-93; Green Bay, 1994, 1996-97, 1999
- 9.0 Howie Long, L.A. Raiders, 1984-88, 1990, 1993-1994
- 7.5 Bruce Smith, Buffalo, 1988-91, 1995-96, 1998-99

Most Sacks, Game

- Mark Gastineau, N.Y. Jets, 1985 Reggie White, Philadelphia, 1987
- Richard Dent, Chi. Bears, 1985 Bruce Smith, Buffalo, 1991 Everson Griffen, Minnesota, 2017
- 2.5 Bruce Smith, Buffalo, 1998

### **TEAM RECORDS**

### **SCORING**

Most Points, Game

62 NFC, 2013

Fewest Points, Game

3 AFC, 1984, 1989, 1994

Most Points, Both Teams, Game

107 NFC (55) vs. AFC (52), 2004

Fewest Points, Both Teams, Game

16 NFC (6) vs. AFC (10), 1987

### **TOUCHDOWNS**

Most Touchdowns, Game

8 AFC, 2012 NFC, 2013

Fewest Touchdowns, Game

0 AFC, 1971, 1974, 1984, 1989, 1994

NFC, 1987, 1988

Most Touchdowns, Both Teams, Game

14 AFC (7) vs. NFC (7), 2004

AFC (8) vs. NFC (6), 2012

Fewest Touchdowns, Both Teams, Game

1 AFC (0) vs. NFC (1), 1974

NFC (0) vs. AFC (1), 1987 NFC (0) vs. AFC (1), 1988

# **POINTS AFTER TOUCHDOWN**

Most Points After Touchdown, Game

8 AFC, 2012 NFC, 2013

Most Points After Touchdown, Both Teams, Game

13 AFC (8) vs. NFC (5), 2012 NFC (8) vs. AFC (5), 2013

#### **FIELD GOALS**

Most Field Goals Attempted, Game

6 AFC, 1972

NFC, 1981, 1983

Most Field Goals Attempted, Both Teams, Game

9 NFC (6) vs. AFC (3), 1983

Most Field Goals, Game

5 AFC, 1974

Most Field Goals, Both Teams, Game

7 AFC (5) vs. NFC (2), 1974

#### **NET YARDS GAINED RUSHING AND PASS-**ING

Most Yards Gained, Game

626 AFC, 2004

Fewest Yards Gained, Game

114 AFC, 1993

Most Yards Gained, Both Teams, Game

1,142 AFC (596) vs. NFC (546), 2012

Fewest Yards Gained, Both Teams, Game

424 AFC (202) vs. NFC (222), 1987

### **RUSHING ATTEMPTS**

Most Attempts, Game

50 AFC, 1974

Fewest Attempts, Game

8 NFC, 2022

Most Attempts, Both Teams, Game

80 AFC (50) vs. NFC (30), 1974 Fewest Attempts, Both Teams, Game

24 NFC (4) vs. AFC (20), 2020

# YARDS GAINED

Most Yards Gained, Game

400 AFC, 1995

Fewest Yards Gained, Game

1 NFC, 2022

Most Yards Gained, Both Teams, Game

441 AFC (400) vs. NFC (41), 1995

Fewest Yards Gained, Both Teams, Game

53 NFC (1) vs. AFC (52), 2022

# **TOUCHDOWNS**

Most Touchdowns, Game

3 NFC, 1989, 1991, 2000, 2007, 2011 AFC, 1995

Most Touchdowns, Both Teams, Game

4 AFC (2) vs. NFC (2), 1973

AFC (2) vs. NFC (2), 1980 NFC (3) vs. AFC (1), 2007

NFC (3) vs. AFC (1), 2011



# -

# **PRO BOWL RECORDS**

# PASSING

**ATTEMPTS** 

Most Attempts, Game 59 NFC, 2012

Fewest Attempts, Game

17 NFC, 1972

Most Attempts, Both Teams, Game

101 NFC (54) vs. AFC (47), 2003

Fewest Attempts, Both Teams, Game

42 NFC (17) vs. AFC (25), 1972

#### COMPLETIONS

Most Completions, Game

33 NFC, 2012, 2022

Fewest Completions, Game

7 NFC, 1972, 1982

Most Completions, Both Teams, Game

62 NFC (32) vs. AFC (30), 2013

Fewest Completions, Both Teams, Game

18 NFC (7) vs. AFC (11), 1972

#### YARDS GAINED

Most Yards Gained, Game

515 AFC, 2004

Fewest Yards Gained, Game

42 NFC, 1982

Most Yards Gained, Both Teams, Game

943 NFC (473) vs. AFC (470), 2012

Fewest Yards Gained, Both Teams, Game

215 NFC (89) vs. AFC (126), 1972

#### **TIMES SACKED**

Most Times Sacked, Game

9 NFC, 1985

Fewest Times Sacked, Game

0 AFC, 1998, 1999, 2000, 2003, 2012, 2018

NFC, 1971, 1997, 2001

Team Irvin, 2015, 2016

Most Times Sacked, Both Teams, Game

17 NFC (9) vs. AFC (8), 1985

Fewest Times Sacked, Both Teams, Game

1 NFC (0) vs. AFC (1), 1997

AFC (0) vs. NFC (1), 2012

Team Irvin (0) vs. Team Rice (1), 2016

#### **TOUCHDOWNS**

Most Touchdowns, Game

7 Team Irvin, 2016

Most Touchdowns, Both Teams, Game

12 AFC (6) vs. NFC (6), 2012

## INTERCEPTIONS BY

Most Interceptions By, Game

6 AFC, 1977, 2003

Team Irvin, 2016

Most Interceptions By, Both Teams, Game

8 AFC (6) vs. NFC (2), 2003

#### YARDS GAINED

Most Yards Gained, Game

192 NFC, 2006

Most Yards Gained, Both Teams, Game

265 NFC (192) vs. AFC (73), 2006

# **TOUCHDOWNS**

Most Touchdowns, Game

2 NFC, 2000

#### PUNTING

Most Punts, Game

10 AFC, 1985

Fewest Punts, Game

0 NFC, 1989, 2008

AFC, 2012, 2018, 2019

Most Punts, Both Teams, Game

16 AFC (10) vs. NFC (6), 1985

Fewest Punts, Both Teams, Game

1 NFC (0) vs. AFC (1), 2008

AFC (0) vs. NFC (1), 2018

#### **PUNT RETURNS**

Most Punt Returns, Game

7 NFC, 1985, 1987

AFC, 1995

Fewest Punt Returns, Game

0 AFC, 1984, 1989, 2008, 2022

NFC, 2005, 2008, 2011, 2012, 2018-20, 2022

Team Irvin, 2016

Most Punt Returns, Both Teams, Game

11 NFC (7) vs. AFC (4), 1985

Fewest Punt Returns, Both Teams, Game

0 NFC (0) vs. AFC (0), 2008

#### YARDS GAINED

Most Yards Gained, Game

177 AFC, 1976

Fewest Yards Gained, Game

-1 NFC, 1991

Most Yards Gained, Both Teams, Game

263 AFC (177) vs. NFC (86), 1976

Fewest Yards Gained, Both Teams, Game

0 NFC (0) vs. AFC (0), 2008

0 NFC (0) vs. AFC (0), 2018

# TOUCHDOWNS

Most Touchdowns, Game

2 NFC, 1971

## **KICKOFF RETURNS**

Most Kickoff Returns, Game

10 AFC, 2004

Fewest Kickoff Returns, Game

1 NFC, 1971, 1984, 1994

AFC, 1988, 1991, 2012

Most Kickoff Returns, Both Teams, Game

18 AFC (10) vs. NFC (8), 2004 Fewest Kickoff Returns, Both Teams, Game

5 NFC (2) vs. AFC (3), 1979

AFC (1) vs. NFC (4), 1988

NFC (2) vs. AFC (3), 1992

NFC (1) vs. AFC (4), 1994

AFC (1) vs. NFC (4), 2012

#### YARDS GAINED

Most Yards Gained, Game

326 AFC, 2011 Fewest Yards Gained, Game

6 NFC, 1971

Most Yards Gained, Both Teams, Game

461 NFC (247) vs. AFC (214), 2004

Fewest Yards Gained, Both Teams, Game 99 NFC (48) vs. AFC (51), 1987

#### **TOUCHDOWNS**

Most Touchdowns, Game

1 AFC, 2005





#### **FUMBLES**

Most Fumbles, Game 10 NFC, 1974 Most Fumbles, Both Teams, Game 15 NFC (10) vs. AFC (5), 1974

## **RECOVERIES**

Most Fumbles Recovered, Game 10 NFC, 1974 (6 own, 4 opp) Most Fumbles Lost, Game 4 AFC, 1974, 1988 NFC, 1974

# YARDS GAINED

Most Yards Gained, Game 87 AFC, 1985

#### **TOUCHDOWNS**

Most Touchdowns, Game 1 AFC, 1985, 2007, 2011, 2020, 2022 NFC, 1990, 2011

#### **TURNOVERS**

(Number of times losing the ball on interceptions and fumbles.) Most Turnovers, Game 8 AFC, 1974

Fewest Turnovers, Game

0 AFC, 1991, 1997 NFC, 1991, 1995, 1996, 2001

Most Turnovers, Both Teams, Game

12 AFC (8) vs. NFC (4), 1974

Fewest Turnovers, Both Teams, Game

0 AFC vs. NFC, 1991





INT	ERCON	IFERE	NCE C	SAMES	S					
AFC VS. I	NFC (REGUL	AR SEASOI	N), 1970-202	2						
	Bal	Buf	Cin	Cle	Den	Hou	Ind	Jac	KC	LV
970		0-3	1-2	0-3	2-2		3-0		0-2-1	1-2
971		0-3	1-2	2-1	1-3		2-1		2-1	1-1-1
972		2-0-1	2-1	1-2	1-3		0-3		2-1	3-0
973		2-1	2-1	1-2	0-3-1		2-1		1-1-1	2-1
974		2-1	2-1	1-2	2-2		1-2		1-2	3-0
975		1-2	3-0	1-3	2-1		2-1		2-1	3-0
976		0-2	2-0	2-0	2-0		0-2		1-1 1-1	3-0
977		1-1	2-1	1-1	1-1		1-1			1-1
978 979		1-1 2-2	2-2 2-2	4-0 3-1	2-2 3-1		2-2 1-1		0-2 0-2	4-0 4-0
979 980		2-2 3-1	2-2	3-1	3-1		1-1		2-0	2-2
981		3-1 1-3	2-2	3-1	3-1		0-4		2-0	2-2
982		1-3	1-0	0-2	2-1		0-4		0-3	3-0
983		1-3	3-1	2-2	0-2		2-0		2-2	2-2
984		1-3	2-2	1-3	3-1		0-4		1-1	3-1
985		0-2	2-2	1-3	3-1		3-1		2-2	3-1
986		1-1	3-1	2-2	3-1		1-3		1-1	1-3
987		1-2	1-2	2-2	2-1-1		1-0		1-2	2-2
988		2-2	4-0	4-0	3-1		2-2		0-2	1-3
989		1-3	2-2	3-1	2-2		1-3		2-0	2-2
990		3-1	1-3	1-3	1-3		2-2		4-0	3-1
991		3-1	1-3	0-4	2-0		0-4		2-2	2-2
992		4-0	1-3	2-2	1-3		2-0		2-2	2-2
993		4-0	2-2	3-1	1-3		0-4		2-2	3-1
994		1-3	1-3	3-1	1-3		0-2		3-1	3-1
995		3-1	2-2	1-3	2-2		2-2	0-4	3-1	3-1
996	2-2	4-0	2-2		3-1		3-1	2-2	4-0	1-3
997	2-1-1	1-3	2-2		3-1		1-3	2-2	4-0	2-2
998	1-3	3-1	1-3		3-1		0-4	3-1	3-1	3-1
999	2-1	3-1	1-2	1-2	2-2		4-0	4-0	2-2	3-1
2000	2-1	2-2	1-2	0-3	3-1		2-2	2-2	2-2	4-0
2001	2-2	1-3	1-2	1-2	3-1		1-3	1-2	1-3	3-1
002	0-4	3-1	1-3	2-2	4-0	2-2	2-2	2-2	2-2	2-2
003	3-1	2-2	2-2	2-2	1-3	2-2	3-1	2-2	3-1	1-3
2004	3-1	4-0	4-0	1-3	3-1	1-3	4-0	3-1	1-3	2-2
005	2-2	0-4	4-0	2-2	3-1	1-3	3-1	3-1	1-3	2-2
006	3-1 3-1	2-2	2-2	1-3	1-3	0-4	3-1	3-1	4-0	1-3
007	3-1 3-1	1-3 2-2	1-3 1-2-1	3-1 1-3	1-3 3-1	3-1 3-1	4-0 2-2	3-1 2-2	1-3 0-4	0-4 1-3
008	3-1 2-2	2-2 2-2	3-1	1-3 0-4	3-1 2-2	3-1 3-1	2-2 4-0	2-2 1-3	0-4 1-3	1-3
010	3-1	1-3	1-3	2-2	1-3	1-3	2-2	1-3	4-0	2-2
011	3-1	2-2	3-1	1-3	2-2	2-2	0-4	1-3	3-1	2-2
012	2-2	1-3	3-1	0-4	3-1	2-2	3-1	0-4	2-2	0-4
012	2-2	1-3	3-1	1-3	4-0	0-4	2-2	0-4	4-0	0-4
013	4-0	4-0	3-0-1	3-1	2-2	1-3	2-2	1-3	2-2	1-3
015	1-3	1-3	3-1	1-3	4-0	2-2	2-2	0-4	1-3	0-4
016	1-3	3-1	1-2-1	0-4	3-1	2-2	3-1	1-3	3-1	3-1
017	2-2	2-2	1-3	0-4	1-3	1-3	1-3	1-3	2-2	1-3
018	2-2	2-2	2-2	2-2	2-2	2-2	3-1	1-3	2-2	1-3
019	4-0	3-1	0-4	0-4	1-3	2-2	2-2	0-4	3-1	2-2
020	4-0	3-1	0-3-1	4-0	1-3	1-3	4-0	0-4	4-0	2-2
021	3-2	4-1	2-3	3-2	4-1	0-5	2-3	0-5	5-0	2-3
022	4-1	4-1	4-1	3-2	2-3	0-5	0-5	1-4	5-0	1-4
otal	65-42-1	102-93-1	101-93-4	81-107	113-89-2	31-55	93-95-1	40-73	108-78-2	105-98-





						INTE	RCO	NFERE	NCE GAMES
AFC VS. N	IFC (REGUL	AR SEASOI	N), 1970-202	2					
	LAC	Mia	NE	NYJ	Pit	Sea	TB	Ten	TOTAL
1970	1-2	2-1	0-3	2-1	0-3			0-3	12-27-1
1971	2-1	3-0	0-3	0-3	1-2			0-2-1	15-23-2
1972	0-3	3-0	3-0	1-2	2-1			0-3	20-19-1
1973	1-2	3-0	2-1	0-3	3-0			0-3	19-19-2
1974	1-2	2-1	3-0	2-1	3-0			0-3	23-17
1975	0-3	3-0	1-2	0-3	2-1			3-0	23-17
1976	2-0	0-2	1-1	0-2	1-1		0-1	2-0	16-12
1977	1-1	2-0	2-0	1-1	2-0	1-0	٠.	2-0	19-9
1978	2-2	3-1	2-2	1-3	3-1	3-1		2-2	31-21
1979	3-1	4-0	3-1	3-1	3-1	3-1		2-2	36-16
1980	2-2	4-0	1-3	1-3	4-0	1-3		4-0	33-19
1981	2-2	1-3	0-4	2-0	3-1	0-2		1-3	24-28
1982	1-0	1-3	0-4	4-0	1-0	1-0		0-3	15-14-1
1983	2-2	3-1	2-2	4-0 3-1	2-2	1-0		1-3	26-26
1984	4-0	4-0	0-4	0-2	3-1	4-0		0-4	26-26
1985	1-1	3-1	3-1	2-2	1-3	2-2		1-3	27-25
1986	0-4	2-2	3-1	2-2	2-2	3-1		2-2	26-26
1987	2-0	3-0	0-3	0-4	2-2	4-0		2-2	23-22-1
1988	2-2	3-1	2-2	2-0	1-3	1-3		3-1	30-22
1989	2-2	2-0	0-4	1-3	3-1	0-4		3-1	24-28
1990	1-1	2-2	0-4	2-0	3-1	2-2		1-3	26-26
1991	1-3	3-1	1-1	2-2	0-4	1-3		1-3	19-33
1992	2-0	2-2	0-4	0-4	1-3	0-4		3-1	22-30
1993	2-2	3-1	1-1	2-2	2-2	0-2		2-2	27-25
1994	2-2	2-2	4-0	1-3	2-2	2-0		0-4	25-27
1995	3-1	2-2	0-4	0-4	2-2	3-1		1-3	27-33
1996	1-3	2-2	2-2	1-3	2-2	2-2		2-2	32-28
1997	1-3	1-3	1-3	3-1	2-2	2-2		4-0	31-28-1
1998	1-3	3-1	2-2	2-2	2-2	3-1		1-3	31-29
1999	1-3	2-2	3-1	2-2	3-0	2-2		3-1	38-22
2000	0-4	2-2	0-4	3-1	1-2	2-2		4-0	30-30
2001	2-2	2-2	3-1	2-2	3-0	1-3		3-1	30-30
2002	2-2	2-2	3-1	3-1	2-1-1			2-2	34-29-1
2003	2-2	3-1	3-1	0-4	1-3			4-0	34-30
2004	3-1	2-2	4-0	3-1	4-0			2-2	44-20
2005	2-2	2-2	3-1	1-3	4-0			1-3	34-30
2006	4-0	3-1	4-0	3-1	3-1			3-1	40-24
2007	2-2	0-4	4-0	0-4	3-1			3-1	32-32
2007	1-3	3-1	4-0	2-2	2-2			4-0	34-29-1
	1-3 4-0								
2009		2-2	3-1	2-2	3-1			4-0	37-27
2010	2-2	2-2	4-0	2-2	3-1			3-1	34-30
2011	1-3	1-3	3-1	2-2	3-1			2-2	31-33
2012	0-4	2-2	1-3	2-2	3-1			1-3	25-39
2013	3-1	1-3	3-1	3-1	2-2			1-3	30-34
2014	3-1	2-2	3-1	0-4	2-2			0-4	33-30-1
2015	1-3	2-2	3-1	3-1	3-1			2-2	29-35
2016	1-3	3-1	3-1	1-3	2-2			3-1	33-30-1
2017	3-1	1-3	3-1	0-4	3-1			1-3	23-41
2018	3-1	1-3	3-1	1-3	3-1			4-0	34-30
2019	2-2	1-3	4-0	3-1	2-2			2-2	31-33
2020	1-3	3-1	1-3	1-3	3-1			3-1	35-28-1
2021	3-2	3-2	2-3	0-5	2-2-1			4-1	39-40-1
2022	3-2	2-3	2-3	2-3	4-1			2-3	39-41
	94-99	119-80	108-88	81-115	122-74-2	44-44	0-1	104-98-1	1,511-1,422-15







NFC VS. A	FC (REGULA	,,,							
	Ari	AtI	Car	Chi	Dal	Det	GB	LAR	Min
1970	2-0-1	1-2		1-2	3-0	3-0	2-1	2-1	2-1
1971	2-1	3-0		1-2	3-0	4-0	2-1	1-2	2-1
1972	1-2	2-2		1-2	3-0	2-0-1	2-1	1-2	1-2
1973	0-2-1	2-1		2-2	2-1	0-3	1-1-1	3-0	2-1
1974	2-1	0-3		0-3	2-1	1-2	2-1	3-1	2-1
1975	2-1	1-2		0-3	2-1	1-2	0-3	3-0	4-0
1976	1-1	0-2		0-2	2-0	2-0	0-2	1-1	2-0
1977	0-2 0-4	0-2		1-1 0-4	1-1	2-0	0-3 2-2	2-0	1-1 1-3
1978	0-4 1-3	1-3 1-3		0-4 2-2	3-1 1-3	2-2 0-4		2-2	1-3
1979 1980	1-3	2-2		0-4	3-1	0-4	1-3 1-3	2-2 2-2	1-3
1981	3-1	1-3		4-0	3-1 4-0	2-2	1-3 1-1	1-3	1-3
1981 1982	J-1	1-3 1-1		4-0 1-1	4-0 2-1	2-2 0-1	1-1 1-1-1	1-3 1-2	1-3
1982	3-1	3-1		1-1	2-1 2-2	0-1 1-3	2-2	1-2	1-3 4-0
1984	3-1	1-3		2-2	2-2	0-4	0-4	3-1	0-4
1985	2-2	0-4		3-1	3-1	2-2	0-4	3-1	2-0
1986	2-2 1-1	1-3		4-0	1-3	1-3	1-3	2-2	1-3
1987	0-1	0-4		2-2	2-1	0-4	1-2-1	1-2	2-1
1988	1-3	1-3		3-1	0-4	1-1	1-3	2-2	2-1
1989	1-3	2-2		2-2	0-2	1-3	0-2	3-1	2-2
1990	2-2	2-2		2-2	1-1	1-3	1-3	2-2	2-2
1991	1-1	3-1		2-2	3-1	4-0	1-3	1-3	0-2
1992	0-2	2-2		1-3	4-0	2-2	3-1	2-2	3-1
1993	1-1	1-3		2-2	2-2	2-0	3-1	2-2	2-2
1994	3-1	1-3		3-1	3-1	2-2	1-3	2-2	2-2
1995	1-3	2-2	3-1	2-2	4-0	3-1	4-0	1-3	3-1
1996	0-4	0-4	3-1	2-2	2-2	1-3	3-1	2-2	1-3
1997	1-3	2-2	2-2	2-2	2-2	2-2	3-1	0-4	3-1
1998	1-3	3-1	1-3	2-2	1-3	1-3	3-1	3-1	4-0
1999	0-4	0-4	2-2	2-2	1-3	1-3	2-2	3-1	2-2
2000	1-3	1-3	2-2	2-2	1-3	2-2	1-3	3-1	3-1
2001	3-1	1-3	0-4	3-1	0-4	0-4	3-1	4-0	1-3
2002	0-4	2-1-1	3-1	1-3	2-2	0-4	3-1	2-2	1-3
2003	1-3	1-3	2-2	3-1	2-2	1-3	3-1	4-0	2-2
2004	1-3	3-1	1-3	1-3	1-3	1-3	1-3	1-3	3-1
2005	1-3	3-1	3-1	1-3	2-2	2-2	0-4	3-1	1-3
2006	0-4	2-2	2-2	2-2	3-1	1-3	1-3	2-2	0-4
2007	3-1	1-3	0-4	3-1	3-1	3-1	4-0	0-4	2-2
2008	2-2	3-1	4-0	2-2	2-2	0-4	1-3	0-4	2-2
2009	2-2	3-1	0-4	2-2	2-2	1-3	2-2	0-4	3-1
2010	2-2	3-1	0-4	3-1	2-2	1-3	2-2	2-2	1-3
2011	1-3	3-1	3-1	1-3	2-2	4-0	3-1	1-3	0-4
2012	2-2	4-0	2-2	3-1	3-1	1-3	3-1	1-3	3-1
2013	4-0	1-3	3-1	4-0	1-3	1-3	2-2	3-1	1-3
2014	3-1	0-4	1-2-1	1-3	4-0	2-2	3-1	2-2	1-3
2015	3-1	3-1	4-0	3-1	1-3	1-3	3-1	1-3	3-1
2016	1-3	2-2	1-3	0-4	4-0	2-2	2-2	1-3	3-1
2017	3-1	1-3	4-0	4-0	2-2	1-3	2-2	4-0	3-1
2018	0-4	0-4	2-2	2-2	1-3	2-2	3-1	4-0	2-2
2019	2-2	1-3	3-1	1-3	1-3	1-3	3-1	2-2	3-1
2020	2-2	2-2	1-3	2-2	1-3	1-3	3-1	1-3	2-2
2021	4-1	3-2	2-3	2-3	2-3	0-4-1	4-1	4-1	2-3
2022	1-4	1-4	1-4	2-3	4-1	2-3	2-3	2-3	5-0
Total .	78-107-2	83-119-1	55-58-1	98-103	110-88	74-120-2	98-99-3	104-99	103-97





					IN	TERCO	NFERE	NCE GAMES
NFC VS. A	AFC (REGULAF	R SEASON),	1970-2022					
	NO	NYG	Phi	SF	Sea	TB	Was	TOTAL
1970	0-3	3-0	2-1	4-0			2-1	27-12-1
1971	0-1-2	1-2	1-2	2-1			1-2	23-15-2
1972	0-3	1-2	2-1	2-1			1-2	19-20-1
1973	1-2	1-2	2-1	1-2			2-1	19-19-2
1974	0-3	1-2	2-1	0-3			2-1	17-23
1975	0-3	2-1	0-3	1-2			1-2	17-23
1976	1-2	0-2	0-2	1-1	1-0		1-1	12-16
1977	0-2	0-2	1-1	0-2		0-1	1-1	9-19
1978	1-3	1-1	3-1	1-3		2-0	2-2	21-31
1979	0-4	1-1	2-2	0-4		2-0	2-2	16-36
1980	1-3	1-3	3-1	2-2		1-3	1-3	19-33
1981	2-2	1-1	3-1	3-1		0-4	2-2	28-24
1982	1-0	1-0	2-1	1-3		2-1		14-15-1
1983	1-3	0-4	1-1	2-2		1-3	4-0	26-26
1984	3-1	2-0	3-1	3-1		1-1	3-1	26-26
1985	0-4	2-2	1-1	3-1		0-4	4-0	25-27
1986	1-3	3-1	2-2	4-0		1-1	3-1	26-26
1987	4-0	2-1	3-1	3-1		0-2	2-1	22-23-1
1988	4-0	1-1	2-2	2-2		1-3	1-3	22-30
1989	4-0	4-0	3-1	4-0		0-4	2-2	28-24
1990	2-2	3-1	1-3	4-0		0-2	3-1	26-26
1991	3-1	3-1	4-0	3-1		1-3	4-0	33-19
1992	3-1	2-2	3-1	3-1		0-2	2-2	30-22
1993	2-2	2-2	2-2	2-2		1-3	1-3	25-27
1994	1-3	3-1	1-3	3-1		1-1	1-1	27-25
1995	4-0	0-4	1-3	3-1		2-2	0-4	33-27
1996	1-3	2-2	2-2	4-0		2-2	3-1	28-32
1997	2-2 1-3	1-3 3-1	2-1-1	2-2		3-1 2-2	1-3	28-31-1
1998			0-4	2-2			2-2	29-31
1999	0-4	2-2 3-1	1-3	1-3		3-1 3-1	2-2	22-38
2000	1-3		3-1 3-1	2-2 4-0		3-1 2-2	2-2 2-2	30-30
2001	2-2 2-2	2-2 2-2	3-1 1-3	4-0 2-2	2.2	2-2 3-1	2-2 3-1	30-30
2002	2-2 1-3	2-2 1-3	1-3 3-1	2-2 1-3	2-2 2-2	3-1 1-3	3-1 2-2	29-34-1 30-34
2003 2004	1-3 2-2	1-3 1-3	3-1 2-2	1-3 0-4	2-2 1-3	1-3 1-3	2-2 0-4	30-34 20-44
2004	2-2	3-1	3-1	1-3	3-1	2-2	0-4	30-34
2005	1-3	1-3	1-3	1-3 2-2	3-1 2-2	2-2	2-2	24-40
2000	1-3	3-1	3-1	1-3	2-2	1-3	2-2	32-32
2007	3-1	3-1	2-1-1	2-2	1-3	1-3	1-3	29-34-1
2008	3-1 4-0	2-2	2-1-1	1-3	1-3	0-4	1-3 2-2	27-37
2009	2-2	2-2	3-1	2-2	1-3	2-2	2-2	30-34
2010	4-0	4-0	2-2	3-1	1-3	1-3	0-4	33-31
2011	4-0 2-2	1-3	2-2	3- i 4-0	3-1	3-1	2-2	39-25
2012	2-2	1-3	1-3	3-1	3-1	2-2	2-2	34-30
2013	1-3	2-2	4-0	1-3	2-2	1-3	2-2	30-33-1
2014	2-2	2-2	3-1	1-3	3-1	1-3	1-3	35-29
2015	1-3	3-1	2-2	0-4	4-0	2-2	2-1-1	30-33-1
2017	3-1	2-2	3-1	3-1	2-2	2-2	2-1-1	41-23
2017	4-0	1-3	3-1	2-2	2-2	1-3	1-3	30-34
2016	4-0 4-0	1-3	2-2	2-2 3-1	2-2 3-1	1-3 2-2	1-3	33-31
2020	2-2	1-3	0-3-1	2-2	3-1	3-1	2-2	28-35-1
2020	2-2	1-3	2-3	2-2 3-2	3-1	5-0	2-2 1-4	40-39-1
2021	2-3	5-0	5-0	3-2	3-2	0-5	3-2	41-39
Total	93-107-2	96-94	110-86-3	112-93	48-39	67-99	93-103-1	1,422-1,511-15







INTERCO 1970-202		CE VICTO	RIES,
1770 20.	AFC	NFC	Tie
1970	12	27	1
1971	15	23	2
1972	20	19	1
1973	19	19	2
1974	23	17	0
1975	23	17	0
1976	16	12	0
1977	19	9	0
1978	31	21	0
1979 1980	36 33	16 19	0
1980	33 24	28	0
1982	15	14	1
1983	26	26	0
1984	26	26	0
1985	27	25	0
1986	26	26	0
1987	23	22	1
1988	30	22	0
1989	24	28	0
1990	26	26	0
1991	19	33	0
1992	22	30	0
1993	27	25	0
1994	25	27	0
1995	27	33	0
1996	32	28	0
1997	31	28	1
1998	31	29	0
1999	38	22	0
2000 2001	30	30 30	0
2001	30 34	30 29	1
2002	34	30	0
2003	44	20	0
2004	34	30	0
2006	40	24	0
2007	32	32	0
2008	34	29	1
2009	37	27	0
2010	34	30	0
2011	31	33	0
2012	25	39	0
2013	30	34	0
2014	33	30	1
2015	29	35	0
2016	33	30	1
2017	23	41	0
2018	34	30	0
2019	31	33	0
2020	35	28	1
2021	39	40	1
2022 Total	39	1 422	15
Total	1,511	1,422	15

REGULAR-SEASON INTERCONFERENCE RECORDS 19	70 202	2

AMERICAN FOOT	BALL	CONF	ERE	NCE	NATIONAL FOO	TBALL	CONF	EREN	ICE
East	W	L	Τ	Pct.	East	W	L	T	Pct.
Miami	119	80	0	.598	Philadelphia	110	86	3	.560
New England	108	88	0	.551	Dallas	110	88	0	.556
Buffalo	102	93	1	.523	N.Y. Giants	96	94	0	.505
N.Y. Jets	81	115	0	.413	Washington	93	103	1	.475
North	W	L	Τ	Pct.	North	W	L	T	Pct.
Pittsburgh	122	74	2	.621	Minnesota	103	97	0	.515
Baltimore	65	42	1	.606	Green Bay	98	99	3	.497
Cincinnati	101	93	4	.520	Chicago	98	103	0	.488
Cleveland	81	107	0	.431	Detroit	74	120	2	.383
South	W	L	Τ	Pct.	South	W	L	T	Pct.
Tennessee+	104	98	1	.515	Carolina	55	58	1	.487
Indianapolis	93	95	1	.495	New Orleans+	93	107	2	.465
Houston	31	55	0	.360	Atlanta+	83	119	1	.411
Jacksonville	40	73	0	.354	Tampa Bay*	67	100	0	.401
West	W	L	Τ	Pct.	West	W	L	T	Pct.
Kansas City+	108	78	2	.580	San Francisco	112	93	0	.546
Denver	113	89	2	.559	Seattle*#	92	83	0	.526
Las Vegas+	105	98	1	.517	L.A. Rams	104	99	0	.512
L.A. Chargers	94	99	0	.487	Arizona	78	107	2	.422

<sup>\*</sup> Records include one game played between Seattle and Tampa Bay, won by the Seahawks 13-10, in their inaugural season (1976) when Seattle competed in the NFC and Tampa Bay in the AFC.

For a year-by-year breakdown of each team's won/loss record in Interconference Games, please visit www.NFL.com.



<sup>#</sup> Seattle was a member of the AFC from 1977-2001.

<sup>+</sup> From 1970-71, tie games were not included in winning percentage.



# **OVERTIME GAMES**

# **HISTORY OF OVERTIME GAMES**

PRESEASON	
Aug. 28, 1955	Los Angeles 23, New York Giants 17,
Ü	at Portland, Oregon
Aug. 24, 1962	Denver 27, Dallas Texans 24,
4 40 4074	at Fort Worth, Texas
Aug. 10, 1974	San Diego 20, New York Jets 14, at San Diego
Aug. 17, 1974	Pittsburgh 33, Philadelphia 30, at Philadelphia
Aug. 17, 1974 Aug. 17, 1974	Dallas 19, Houston 13, at Dallas Cincinnati 13, Atlanta 7, at Atlanta
Sept. 6, 1974	Buffalo 23, New York Giants 17, at Buffalo
Aug. 9, 1975	Baltimore 23, Denver 20, at Denver
Aug. 30, 1975	New England 20, Green Bay 17, at Milwaukee
Sept. 13, 1975	Minnesota 14, San Diego 14, at San Diego
Aug. 1, 1976	New England 13, New York Giants 7,
A 0 107/	at New England
Aug. 2, 1976	Kansas City 9, Houston 3, at Kansas City
Aug. 20, 1976 Sept. 4, 1976	New Orleans 26, Baltimore 20, at Baltimore Dallas 26, Houston 20, at Dallas
Aug. 13, 1977	Seattle 23, Dallas 17, at Seattle
Aug. 28, 1977	New England 13, Pittsburgh 10,
	at New England
Aug. 28, 1977	New York Giants 24, Buffalo 21,
	at East Rutherford, N.J.
Aug. 2, 1979	Seattle 12, Minnesota 9, at Minnesota
Aug. 4, 1979 Aug. 24, 1979	Los Angeles 20, Oakland 14, at Los Angeles Denver 20, New England 17, at Denver
Aug. 23, 1980	Tampa Bay 20, Cincinnati 14, at Tampa Bay
Aug. 5, 1981	San Francisco 27, Seattle 24, at Seattle
Aug. 29, 1981	New Orleans 20, Detroit 17, at New Orleans
Aug. 28, 1982	Miami 17, Kansas City 17, at Kansas City
Sept. 3, 1982	Miami 16, New York Giants 13, at Miami
Aug. 6, 1983	L.A. Raiders 26, San Francisco 23, at Los Angeles
Aug. 6, 1983	Atlanta 13, Washington 10, at Atlanta
Aug. 13, 1983	St. Louis 27, Chicago 24, at St. Louis
Aug. 18, 1983	New York Jets 20, Cincinnati 17, at Cincinnati
Aug. 27, 1983	Chicago 20, Kansas City 17, at Chicago
Aug. 11, 1984	Pittsburgh 20, Philadelphia 17, at Pittsburgh
Aug. 9, 1985	Buffalo 10, Detroit 10, at Pontiac, Mich.
Aug. 10, 1985	Minnesota 16, Miami 13, at Miami
Aug. 17, 1985	Dallas 27, San Diego 24, at San Diego
Aug. 24, 1985	N.Y. Giants 34, N.Y. Jets 31,
Aug. 15, 1986	at East Rutherford, N.J. Washington 27, Pittsburgh 24, at Washington
Aug. 15, 1986	Detroit 30, Seattle 27, at Detroit
Aug. 23, 1986	Los Angeles Rams 20, San Diego 17,
	at Anaheim
Aug. 30, 1986	Minnesota 23, Indianapolis 20, at Indianapolis
Aug. 23, 1987	Philadelphia 19, New England 13,
Sont 5 1007	at New England
Sept. 5, 1987 Sept. 6, 1987	Cleveland 30, Green Bay 24, at Milwaukee Kansas City 13, St. Louis 10,
Зері. 0, 1707	at Memphis, Tenn.
Aug. 11, 1988	Seattle 16, Detroit 13, at Detroit
Aug. 19, 1988	Miami 16, Denver 13, at Miami
Aug. 19, 1988	Green Bay 21, Kansas City 21, at Milwaukee
Aug. 20, 1988	Houston 20, Los Angeles Rams 17,
Aug. 21, 1988	at Anaheim Minnesota 19, Phoenix 16, at Phoenix
Aug. 5, 1989	Los Angeles Rams 16, San Francisco 13,
-5, ., .,	at Tokyo, Japan
Aug. 26, 1989	Denver 24, Dallas 21, at Denver
Sept. 1, 1989	N.Y. Jets 15, Kansas City 13, at Kansas City
Aug. 24, 1990	Cincinnati 13, New England 10,
	at New England

Aug. 16, 1991 Aug. 17, 1991 Aug. 23, 1991 Aug. 24, 1991 Aug. 22, 1992	Cleveland 24, Washington 21, at Washington Cincinnati 27, Minnesota 24, at Cincinnati Dallas 20, Atlanta 17, at Dallas Cincinnati 19, Green Bay 16, at Green Bay Los Angeles Rams 16, Green Bay 13, at Anaheim
Aug. 8, 1993	Dallas 13, Detroit 13, at London, England
Aug. 12, 1995	Washington 16, Houston 13, at Knoxville, Tenn.
Aug. 19, 1995	Indianapolis 20, Green Bay 17, at Green Bay
Aug. 3, 1996	Minnesota 23, San Diego 20, at Minnesota
Aug. 10, 1996	San Francisco 16, San Diego 13, at San Francisco
Aug. 1, 1998	Green Bay 27, Kansas City 24, at Tokyo, Japan
Aug. 7, 1998	Detroit 13, Arizona 10, at Pontiac, Mich.
Aug. 22, 1998	Minnesota 25, Carolina 22, at Charlotte, N.C.
Aug. 9, 1999	Cleveland 20, Dallas 17, at Canton, Ohio
Aug. 4, 2001	Chicago 16, Cincinnati 13, at Chicago
Aug. 18, 2001	San Diego 23, Miami 20, at Miami
Aug. 18, 2001	Arizona 16, Seattle 13, at Seattle
Aug. 25, 2001	San Diego 13, St. Louis 10, at San Diego
Aug. 10, 2002	Kansas City 17, San Francisco 14, at San Francisco
Aug. 31, 2006	Dallas 10, Minnesota 10, at Dallas
Aug. 9, 2008	Carolina 23, Indianapolis 20, at Carolina
Aug. 16, 2008	Seattle 29, Chicago 26, at Seattle
Aug. 27, 2011	Buffalo 35, Jacksonville 32, at Buffalo







# **OVERTIME GAMES**

- \* indicates Monday-night game
- # indicates Thursday/Saturday/Sunday-night game
- + indicates Thanksgiving Day game

#### REGULAR SEASON

Sept. 22, 1974—Pittsburgh Steelers 35, Denver Broncos 35, at Denver; Steelers win toss. Gilliam's pass intercepted and returned by Rowser to Denver's 42. Turner misses 41-yard field goal. Walden punts and Greer returns to Broncos' 39. Van Heusen punts and Edwards returns to Steelers' 16. Game ends with Steelers on own 26.

Nov. 10, 1974—New York Jets 26, New York Giants 20, at New Haven, Conn.; Giants win toss. Gogolak misses 42-yard field goal. Namath passes to Boozer for five yards and touchdown at 6:53.

Sept. 28, 1975—Dallas Cowboys 37, St. Louis Cardinals 31, at Dallas; Cardinals win toss. Hart's pass intercepted and returned by Jordan to Cardinals' 37. Staubach passes to DuPree for three yards and touchdown at 7:53.

Oct. 12, 1975—Los Angeles Rams 13, San Diego Chargers 10, at San Diego; Chargers win toss. Partee punts to Rams' 14. Dempsey kicks 22-yard field goal at 9:27.

Nov. 2, 1975—Washington Redskins 30, Dallas Cowboys 24, at Washington; Cowboys win toss. Staubach's pass intercepted and returned by Houston to Cowboys' 35. Kilmer runs one yard for touchdown at 6:34.

Nov. 16, 1975—St. Louis Cardinals 20, Washington Redskins 17, at St. Louis; Cardinals win toss. Bakken kicks 37-yard field goal at 7:00.

Nov. 23, 1975—Kansas City Chiefs 24, Detroit Lions 21, at Kansas City; Lions win toss. Chiefs take over on downs at own 38. Stenerud kicks 26-yard field goal at 6:44.

Nov. 23, 1975—Oakland Raiders 26, Washington Redskins 23, at Washington; Redskins win toss. Bragg punts to Raiders' 42. Blanda kicks 27-yard field goal at 7:13.

Nov. 30, 1975—Denver Broncos 13, San Diego Chargers 10, at Denver; Broncos win toss. Turner kicks 25-yard field goal at 4:13. Nov. 30, 1975—Oakland Raiders 37, Atlanta Falcons 34, at Oakland; Falcons win toss. James punts to Raiders' 16. Guy punts and Herron returns to Falcons' 41. Nick Mike-Mayer misses 45-yard field goal. Guy punts into Falcons' end zone. James punts to Raiders' 39. Blanda kicks 36-yard field goal at 15:00.

Dec. 14, 1975—Baltimore Colts 10, Miami Dolphins 7, at Baltimore; Dolphins win toss. Seiple punts to Colts' 4. Linhart kicks 31-yard field goal at 12:44.

Sept. 19, 1976—Minnesota Vikings 10, Los Angeles Rams 10, at Minnesota; Vikings win toss. Tarkenton's pass intercepted by Monte Jackson and returned to Minnesota 16. Allen blocks Dempsey's 30-yard field goal attempt, ball rolls into end zone for touchback. Clabo punts and Scribner returns to Rams' 20. Rusty Jackson punts to Vikings' 35. Tarkenton's pass intercepted by Kay at Rams' 1, no return. Game ends with Rams on own 3.

Sept. 27, 1976—Washington Redskins 20, Philadelphia Eagles 17, at Philadelphia; Eagles win toss. Jones punts and E. Brown loses one yard on return to Redskins' 40. Bragg punts 51 yards into end zone for touchback. Jones punts and E. Brown returns to Redskins' 42. Bragg punts and Marshall returns to Eagles' 41. Boryla's pass intercepted by Dusek at Redskins' 37, no return. Bragg punts and Bradley returns. Philadelphia holding penalty moves ball back to Eagles' 8. Boryla pass intercepted by E. Brown and returned to Eagles' 22. Moseley kicks 29-yard field goal at 12:49.

Oct. 17, 1976—Kansas City Chiefs 20, Miami Dolphins 17, at Miami; Chiefs win toss. Wilson punts into end zone for touchback. Bulaich fumbles into Kansas City end zone, Collier recovers for touchback. Stenerud kicks 34-yard field goal at 14:48.

Oct. 31, 1976—St. Louis Cardinals 23, San Francisco 49ers 20, at St. Louis; Cardinals win toss. Joyce punts and Leonard fumbles on return, Jones recovers at 49ers' 43. Bakken kicks 21-yard field goal at 6:42.

Dec. 5, 1976—San Diego Chargers 13, San Francisco 49ers 7, at San Diego; Chargers win toss. Morris runs 13 yards for touchdown at 5:12

Sept. 18, 1977—Dallas Cowboys 16, Minnesota Vikings 10, at Minnesota; Vikings win toss. Dallas starts on Vikings: 47 after a punt early in the overtime period. Staubach scores seven plays later on a four-yard run at 6:14.

\* Sepf. 26, 1977—Cleveland Browns 30, New England Patriots 27, at Cleveland; Browns win toss. Sipe throws a 22-yard pass to Logan at Patriots' 19. Cockroft kicks 35-yard field goal at 4:45.

Oct. 16, 1977—Minnesota Vikings 22, Chīcago Bears 16, at Minnesota: Bears win toss. Parsons punts 53 yards to Vikings' 18. Minnesota drives to Bears' 11. On a first-and-10, Vikings fake a field goal and holder Krause hits Voigt with a touchdown pass at 6:45.

Oct. 30, 1977—Cincinnati Bengals 13, Houston Oilers 10, at Cincinnati; Bengals win toss. Bahr kicks a 22-yard field goal at 5:51. Nov. 13, 1977—San Francisco 49ers 10, New Orleans Saints 7, at New Orleans; Saints win toss. Saints fail to move ball and Blanchard punts to 49ers' 41. Wersching kicks a 33-yard field goal at 4:22

Dec. 18, 1977—Chicago Bears 12, New York Giants 9, at East Rutherford, N.J.; Giants win toss. The ball changes hands eight times before Thomas kicks a 28-yard field goal at 14:51.

Sept. 10, 1978—Cleveland Browns 13, Cincinnati Bengals 10, at Cleveland; Browns win toss. Collins returns kickoff 41 yards to Browns' 47. Cockroft kicks 27-yard field goal at 4:30.

\* Sept. 11, 1978—Minnesota Vikings 12, Denver Broncos 9, at Minnesota: Vikings win toss. Dammeier kicks 44-yard field goal at 2:56. Sept. 24, 1978—Pittsburgh Steelers 15, Cleveland Browns 9, at Pittsburgh; Steelers win toss. Cunningham scores on a 37-yard "gadget" pass from Bradshaw at 3:43. Steelers start winning drive on their 21.

Sept. 24, 1978—Denver Broncos 23, Kansas City Chiefs 17, at Kansas City: Broncos win toss. Dilts punts to Kansas City. Chiefs advance to Broncos' 40 where Reed fails to make first down on fourth-and-one situation. Broncos march downfield. Preston scores two-yard touchdown at 10:28.

Oct. 1, 1978—Oakland Raiders 25, Chicago Bears 19, at Chicago; Bears win toss. Both teams punt on first possession. On Chicago's second offensive series, Colzie intercepts Avellini's pass and returns it to Bears' 3. Three plays later, Whittington runs two yards for a touchdown at 5:19.

Oct. 15, 1978—Dallas Cowboys 24, St. Louis Cardinals 21, at St. Louis; Cowboys win toss. Dallas drives from its 23 into field goal range. Septien kicks 27-yard field goal at 3:28.

Oct. 29, 1978—Denver Broncos 20, Seattle Seahawks 17, at Seattle; Broncos win toss. Ball changes hands four times before Turner kicks 18-yard field goal at 12:59.

Nov. 12, 1978—San Diego Chargers 29, Kansas City Chiefs 23, at San Diego; Chiefs win toss. Fouts hits Jefferson for decisive 14-yard touchdown pass on the last play (15:00) of overtime period.

Nov. 12, 1978—Washington Redskins 16, New York Giants 13, at Washington: Redskins win toss. Moseley kicks winning 45-yard field goal at 8:32 after missing first down field goal attempt of 35 yards at 4:50.

Nov. 26, 1978—Green Bay Packers 10, Minnesota Vikings 10, at Green Bay; Packers win toss. Both teams have possession of the ball four times.

Dec. 9, 1978—Cleveland Browns 37, New York Jets 34, at Cleveland; Browns win toss. Cockroft kicks 22-yard field goal at 3:07.

Sept. 2, 1979—Atlanta Falcons 40, New Orleans Saints 34, at New Orleans; Falcons win toss. Bartkowski's pass intercepted by Myers and returned to Falcons' 46. Erxleben punts to Falcons' 4. James punts to Chandler on Saints' 43. Erxleben punts and Ryckman returns to Falcons' 28. James punts and Chandler returns to Saints' 36. Erxleben retrieves punt snap on Saints' 1 and attempts pass. Mayberry intercepts and returns six yards for touchdown at

Sept. 2, 1979—Cleveland Browns 25, New York Jets 22, at New York; Jets win toss. Leahy's 43-yard field goal attempt goes wide right at 4:41. Evans's punt blocked by Dykes is recovered by Newton. Ramsey punts into end zone for touchback. Evans punts and



Harper returns to Jets' 24. Robinson's pass intercepted by Davis and returned 33 yards to Jets' 31. Cockroft kicks 27-yard field goal at 14.45

\* Sept. 3, 1979—Pittsburgh Steelers 16, New England Patriots 13, at Foxboro; Patriots win toss. Hare punts to Swann at Steelers' 31. Bahr kicks 41-yard field goal at 5:10.

Sept. 9, 1979—Tampa Bay Buccaneers 29, Baltimore Colts 26, at Baltimore; Colts win toss. Landry fumbles, recovered by Kollar at Colts' 14. O'Donoghue kicks 31-yard, first-down field goal at 1:41.

Sept. 16, 1979—Denver Broncos 20, Atlanta Falcons 17, at Atlanta; Broncos win toss. Broncos march 65 yards to Falcons' 7. Turner kicks 24-yard field goal at 6:15.

Sept. 23, 1979—Houston Oilers 30, Cincinnati Bengals 27, at Cincinnati; Oilers win toss. Parsley punts and Lusby returns to Bengals' 33. Bahr's 32-yard field goal attempt is wide right at 8:05. Parsley's punt downed on Bengals' 5. McInally punts and Ellender returns to Bengals' 42. Fritsch's third down, 29-yard field goal attempt hits left upright and bounces through at 14:28.

Sept. 23, 1979—Minnesota Vikings 27, Green Bay Packers 21, at Minnesota; Vikings win toss. Kramer throws 50-yard touchdown pass to Rashad at 3:18.

Oct. 28, 1979—Houston Oilers 27, New York Jets 24, at Houston; Oilers win toss. Oilers march 58 yards to Jets' 18. Fritsch kicks 35-yard field goal at 5:10.

Nov. 18, 1979—Cleveland Browns 30, Miami Dolphins 24, at Cleveland; Browns win toss. Sipe passes 39 yards to Rucker for touchdown at 1:59.

Nov. 25, 1979—Pittsburgh 33, Cleveland 30, at Pittsburgh; Browns win toss. Sipe's pass intercepted by Blount on Steelers' 4. Bradshaw pass intercepted by Bolton on Browns' 12. Evans punts and Bell returns to Steelers' 17. Bahr kicks 37-yard field goal at 14:51.

Nov. 25, 1979—Buffalo Bills 16, New England Patriots 13, at Foxboro; Patriots win toss. Hare's punt downed on Bills' 38. Jackson punts and Morgan returns to Patriots' 20. Grogan's pass intercepted by Haslett and returned to Bills' 42. Ferguson's 51-yard pass to Butler sets up N. Mike-Mayer's 29-yard field goal at 9:15.

Dec. 2, 1979—Los Angeles Rams 27, Minnesota Vikings 21, at Los Angeles; Rams win toss. Clark punts and Miller returns to Vikings' 25. Kramer's pass intercepted by Brown and returned to Rams' 40. Cromwell, holding for 22-yard field goal attempt, runs around left end untouched for winning score at 6:53.

Sept. 7, 1980—Green Bay Packers 12, Chicago Bears 6, at Green Bay; Bears win toss. Parsons punts and Nixon returns 16 yards. Five plays later, Marcol returns own blocked field goal attempt 24 yards for touchdown at 6:00.

Sept. 14, 1980—San Diego Chargers 30, Oakland Raiders 24, at San Diego; Raiders win toss. Pastorini's first-down pass intercepted by Edwards. Millen intercepts Fouts' first-down pass and returns to San Diego 46. Bahr's 50-yard field goal attempt partially blocked by Williams and recovered on Chargers' 32. Eight plays later, Fouts throws 24-yard touchdown pass to Jefferson at 8:09.

Sept. 14, 1980—San Francisco 49ers 24, St. Louis Cardinals 21, at San Francisco; Cardinals win toss. Swider punts and Robinson returns to 49ers' 32. San Francisco drives 52 yards to St. Louis 16, where Wersching kicks 33-yard field goal at 4:12.

Oct. 12, 1980—Green Bay Packers 14, Tampa Bay Buccaneers 14, at Tampa Bay: Packers win toss. Teams trade punts twice. Lee returns second Tampa Bay punt to Green Bay 42. Dickey completes three passes to Buccaneers' 18, where Birney's 36-yard field goal attempt is wide right as time expires.

Nov. 9, 1980—Atlanta Falcons 33, St. Louis Cardinals 27, at St. Louis; Falcons win toss. Strong runs 21 yards for touchdown at 4:20.

# Nov. 20, 1980—San Diego Chargers 27, Miami Dolphins 24, at Miami; Chargers win toss. Partridge punts into end zone, Dolphins take over on their own 20. Woodley's pass for Nathan intercepted by Lowe and returned 28 yards to Dolphins' 12. Benirschke kicks 28-yard field goal at 7:14.

Nov. 23, 1980—New York Jets 31, Houston Oilers 28, at New York; Jets win toss. Leahy kicks 38-yard field goal at 3:58.

+ Nov. 27, 1980—Chicago Bears 23, Detroit Lions 17, at Detroit;

Bears win toss. Williams returns kickoff 95 yards for touchdown at 0.21

**OVERTIME GAMES** 

Dec. 7, 1980—Buffalo Bills 10, Los Angeles Rams 7, at Buffalo; Rams win toss. Corral punts and Hooks returns to Bills' 34. Ferguson's 30-yard pass to Lewis sets up N. Mike-Mayer's 30-yard field qoal at 5:14.

Dec. 7, 1980—San Francisco 49ers 38, New Orleans Saints 35, at San Francisco; Saints win toss. Erxleben's punt downed by Hardy on 49ers' 27. Wersching kicks 36-yard field goal at 7:40.

Dec. 8, 1980—Miami Dolphins 16, New England Patriots 13, at Miami; Dolphins win toss. Von Schamann kicks 23-yard field goal at 3:20

Dec. 14, 1980—Cincinnati Bengals 17, Chicago Bears 14, at Chicago; Bengals win toss. Breech kicks 28-yard field goal at 4:23. Dec. 21, 1980—Los Angeles Rams 20, Atlanta Falcons 17, at Los Angeles; Rams win toss. Corral's punt downed at Rams' 37. James punts into end zone for touchback. Corral's punt downed on Falcons' 17. Bartkowski fumbles when hit by Harris, recovered by Delaney.

Corral kicks 23-yard field goal on first play of possession at 7:00. Sept. 27, 1981—Cincinnati Bengals 27, Buffalo Bills 24, at Cincinnati; Bills win toss. Cater punts into end zone for touchback. Bengals drive to the Bills' 10 where Breech kicks 28-yard field goal at 9:33

Sept. 27, 1981—Pittsburgh Steelers 27, New England Patriots 21, at Pittsburgh; Patriots win toss. Hubach punts and Smith returns five yards to midfield. Four plays later Bradshaw throws 24-yard touchdown pass to Swann at 3:19.

Oct. 4, 1981—Miami Dolphins 28, New York Jets 28, at Miami; Jets win toss. Teams trade punts twice. Leahy's 48-yard field goal attempt is wide right as time expires.

Oct. 25, 1981—New York Giants 27, Atlanta Falcons 24, at Atlanta: Giants win toss. Jennings: punt goes out of bounds at New York 47. Bright returns Atlanta punt to Giants' 14. Woerner fair catches punt at own 28. Andrews fumbles on first play, recovered by Van Pelt. Danelo kicks 40-yard field goal four plays later at 9:20.

Oct. 25, 1981—Chicago Bears 20, San Diego Chargers 17, at Chicago; Bears win toss. Teams trade punts. Bears' second punt returned by Brooks to Chargers' 33. Fouts pass intercepted by Fencik and returned 32 yards to San Diego 27. Roveto kicks 27-yard field goal seven plays later at 9:30.

Nov. 8, 1981—Chicago Bears 16, Kansas City Chiefs 13, at Kansas City; Bears win toss. Teams trade punts. Kansas City takes over on downs on its own 38. Fuller's fumble recovered by Harris on Chicago 36. Roveto's 37-yard field goal wide, but Chiefs penalized for leverage. Roveto's 22-yard field goal attempt three plays later is good at 13:07.

Nov. 8, 1981—Denver Broncos 23, Cleveland Browns 20, at Denver; Browns win toss. D. Smith recovers Hill's fumble at Denver 48. Morton's 33-yard pass to Upchurch and 6-yard run by Preston set up Steinfort's 30-yard field goal at 4:10.

Nov. 8, 1981—Miami Dolphins 30, New England Patriots 27, at New England; Dolphins win toss. Orosz punts and Morgan returns six yards to New England 26. Grogan's pass intercepted by Brudzinski who returns 19 yards to Patriots' 26. Von Schamann kicks 30-yard field goal on first down at 7:09.

Nov. 15, 1981—Washington Redskins 30, New York Giants 27, at New York; Giants win toss. Nelms returns Giants' punt 26 yards to New York 47. Five plays later Moseley kicks 48-yard field goal at 3:44.

Dec. 20, 1981—New York Giants 13, Dallas Cowboys 10, at New York; Cowboys win toss and kick off. Jennings punts to Dallas 40. Taylor recovers Dorsett's fumble on second down. Danelo's 33-yard field goal attempt hits right upright and bounces back. White's pass for Pearson intercepted by Hunt and returned seven yards to Dallas 24. Four plays later Danelo kicks 35-yard field goal at 6:19.

Sept. 12, 1982—Washington Redskins 37, Philadelphia Eagles 34, at Philadelphia: Redskins win toss. Theismann completes five passes for 63 yards to set up Moseley's 26-yard field goal at 4:47. Sept. 19, 1982—Pittsburgh Steelers 26, Cincinnati Bengals 20, at Pittsburgh; Bengals win toss. Anderson's pass intended for Krei-





# **OVERTIME GAMES**

der intercepted by Woodruff and returned 30 yards to Cincinnati 2. Bradshaw completes two-yard touchdown pass to Stallworth on first down at 1:08.

Dec. 19, 1982—Baltimore Colts 20, Green Bay Packers 20, at Baltimore; Packers win toss. K. Anderson intercepts Dickey's first-down pass and returns to Packers' 42. Miller's 44-yard field goal attempt blocked by G. Lewis. Teams trade punts before Stenerud's 47-yard field goal attempt is wide right. Teams trade punts again before time expires in Colts possession.

Jan. 2, 1983—Tampa Bay Buccaneers 26, Chicago Beras 23, at Tampa; Bears win toss. Parsons punts to T. Bell at Buccaneers' 40. Capece kicks 33-yard field goal at 3:14.

Sept. 4, 1983—Baltimore Colts 29, New England Patritos 23, at New England; Patriots win toss. Cooks runs 52 yards with fumble recovery three plays into overtime at 0:30.

Sept. 4, 1983—Green Bay Packers 41, Houston Oilers 38, at Houston: Packers win toss. Stenerud kicks 42-yard field goal at 5:55. Sept. 11, 1983—New York Giants 16, Atlanta Falcons 13, at Atlanta: Giants win toss. Dennis returns kickoff 54 yards to Atlanta 41. Haji-Sheikh kicks 30-yard field goal at 3:38.

Sept. 18, 1983—New Orleans Saints 34, Chicago Bears 31, at New Orleans; Bears win toss. Parsons punts and Groth returns five yards to New Orleans 34. Stabler pass intercepted by Schmidt at Chicago 47. Parsons punt downed by Gentry at New Orleans 2. Stabler gains 36 yards in four passes; Wilson 38 on six carries. Andersen kicks 41-yard field goal at 10:57.

Sept. 18, 1983—Minnesota Vikings 19, Tampa Bay Buccaneers 16, at Tampa; Vikings win toss. Coleman punts and Bell returns eight yards to Tampa Bay 47. Capece's 33-yard field goal attempt sails wide at 7:26. Dils and Young combine for 48-yard gain to Tampa Bay 27. Ricardo kicks 42-yard field goal at 9:27.

Sept. 25, 1983—Baltimore Ravens 22, Chicago Beras 19, at Baltimore; Colts win toss. Allegre kicks 33-yard field goal nine plays later at 4:51.

Sept. 25, 1983—Cleveland Browns 30, San Diego Chargers 24, at San Diego; Browns win toss. Walker returns kickoff 33 yards to Cleveland 37. Sipe completes 48-yard touchdown pass to Holt four plays later at 1:53.

Sept. 25, 1983—New York Jets 27, Los Angeles Rams 24, at New York; Jets win toss. Ramsey punts to Irvin who returns to 25 but penalty puts Rams on own 13. Holmes 30-yard interception return sets up Leahy's 26-yard field goal at 3:22.

Oct. 9, 1983—Buffalo Bills 38, Miami Dolphins 35, at Miami; Dolphins win toss. Von Schamann's 52-yard field goal attempt goes wide at 12:36. Cater punts to Clayton who loses 11 to own 13. Von Schamann's 43-yard field goal attempt sails wide at 5:15. Danelo kicks 36-yard field goal nine plays later at 13:58.

Oct. 9, 1983—Dallas Cowboys 27, Tampa Bay Buccaneers 24, at Dallas; Cowboys win toss. Septien's 51-yard field-goal attempt goes wide but Buccaneers penalized for roughing kicker. Septien kicks 42-yard field goal at 4:38.

Oct. 23, 1983—Kansas City Chiefs 13, Houston Oilerse 10, at Houston; Chiefs win toss. Lowery kicks 41-yard field goal 13 plays later at 7-41

Oct. 23, 1983—Minnesota Vikings 20, Green Bay Packers 17, at Green Bay; Packers win toss. Scribner's punt downed on Vikings' 42. Ricardo kicks 32-yard field goal eight plays later at 5:05.

Oct. 24, 1983—New York Giants 20, St. Louis Cardinals 20, at St. Louis; Cardinals win toss. Teams trade punts before O'Donoghue's 44-yard field goal attempt is wide left. Jennings' punt returned by Bird to St. Louis 21. Lomax pass intercepted by Haynes who loses six yards to New York 33. Jennings' punt downed on St. Louis 17. O'Donoghue's 19-yard field goal attempt is wide right. Rutledge's pass intercepted by L. Washington who returns 25 yards to New York 25. O'Donoghue's 42-yard field goal attempt is wide right. Rutledge's pass intercepted by W. Smith at St. Louis 33 to end game.

Oct. 30, 1983—Cleveland Browns 25, Houston Oilers 19, at Cleveland; Oilers win toss. Teams trade punts. Nielsen's pass intercepted by Whitwell who returns to Houston 20. Green runs 20 yards for touchdown on first down at 6:34.

Nov. 20, 1983—Detroit Lions 23, Green Bay Packers 20, at Milwaukee; Packers win toss. Scribner punts and Jenkins returns 14 yards to Green Bay 45. Murray's 33-yard field goal attempt is wide left at 9:32. Whitehurst's pass intercepted by Watkins and returned to Green Bay 27. Murray kicks 37-yard field goal four plays later at 8:30.

Nov. 27, 1983—Atlanta Falcons 47, Green Bay Packers 41, at Atlanta; Packers win toss. K. Johnson returns interception 31 yards for touchdown at 2:13.

Nov. 27, 1983—Seattle Seahawks 51, Kansas City Chiefs 48, at Seattle; Seahawks win toss. Dixon's 47-yard kickoff return sets up N. Johnson's 42-yard field goal at 1:36.

Dec. 11, 1983—New Orleans Saints 20, Philadelphia Eagles 17, at Philadelphia: Eagles win toss. Runager punts to Groth who fair catches on New Orleans 32. Stabler completes two passes for 36 yards to Goodlow to set up Andersen's 50-yard field goal at 5:30.

Dec. 12, 1983—Green Bay Packers 12, Tampa Bay Buccaneers 9, at Tampa; Packers win toss. Stenerud kicks 23-yard field goal 11 plays later at 4:07.

Sept. 9, 1984—Detroit Lions 27, Atlanta Falcons 24, at Atlanta; Lions win toss. Murray kicks 48-yard field goal nine plays later at 5:06

Sept. 30, 1984—Tampa Bay Buccaneers 30, Green Bay Packers 27, at Tampa; Packers win toss. Scribner punts 44 yards to Tampa Bay 2. Epps returns Garcia's punt three yards to Green Bay 27. Scribner's punt downed on Buccaneers' 33. Ariri kicks 46-yard field qoal 11 plays later at 10:32.

Oct. 14, 1984—Detroit Lions 13, Tampa Bay Buccaneers 7, at Detroit; Buccaneers win toss. Tampa Bay drives to Lions' 39 before Wilder fumbles. Five plays later Danielson hits Thompson with 37-yard touchdown pass at 4:34.

Oct. 21, 1984—Dallas Cowboys 30, New Orleans Saints 27, at Dallas; Cowboys win toss. Septien kicks 41-yard field goal eight plays later at 3:42.

Oct. 28, 1984—Denver Broncos 22, Los Angeles Raiders 19, at Los Angeles; Raiders win toss. Hawkins fumble recovered by Foley at Denver 7. Teams trade punts. Karlis's 42-yard field goal attempt is wide left. Teams trade punts. Wilson pass intercepted by R. Jackson at Los Angeles 45, returned 23 yards to Los Angeles 22. Karlis kicks 35-yard field goal two plays later at 15:00.

Nov. 4, 1984—Philadelphia Eagles 23, Detroit Lions 23, at Detroit; Lions win toss. Lions drive to Eagles' 3 in eight plays. Murray's 21-yard field goal attempt hits right upright and bounces back. Jaworski's pass intercepted by Watkins at Detroit 5. Teams trade punts. Cooper returns Black's punt five yards to Eagles' 14. Time expires four plays later with Eagles on own 21.

Nov. 18, 1984—San Diego Chargers 34, Miami Dolphins 28, at San Diego; Chargers win toss. McGee scores eight plays later on a 25-yard run at 3:17.

Dec. 2, 1984—Cincinnati Bengals 20, Cleveland Browns 17, at Cleveland; Browns win toss. Simmons returns Cox's punt 30 yards to Cleveland 35. Breech kicks 35-yard field goal seven plays later at 4:34.

Dec. 2, 1984—Houston Oilers 23, Pittsburgh Steelers 20, at Houston; Oilers win toss. Cooper kicks 30-yard field goal 16 plays later at 5:53

Sept. 8, 1985—St. Louis Cardinals 27, Cleveland Browns 24, at Cleveland; Cardinals win toss. O'Donoghue kicks 35-yard field goal nine plays later at 5:27.

Sept. 29, 1985—New York Giants 16, Philadelphia Eagles 10, at Philadelphia: Eagles win toss. Jaworski's pass tipped by Quick and intercepted by Patterson who returns 29 yards for touchdown at 0:55.

Oct. 20, 1985—Denver Broncos 13, Seattle Seahawks 10, at Denver; Seahawks win toss. Teams trade punts twice. Krieg's pass intercepted by Hunter and returned to Seahawks' 15. Karlis kicks 24-yard field goal four plays later at 9:19.

Nov. 10, 1985—Philadelphia Eagles 23, Atlanta Falcons 17, at Philadelphia; Falcons win toss. Donnelly's 62-yard punt goes out of bounds at Eagles' 1. Jaworski completes 99-yard touchdown pass to





# <del>-</del>

# **OVERTIME GAMES**

Quick two plays later at 1:49.

Nov. 10, 1985—San Diego Chargers 40, Los Angeles Raiders 34, at San Diego; Chargers win toss. James scores on 17-yard run seven plays later at 3:44.

Nov. 17, 1985—Denver Broncos 30, San Diego Chargers 24, at Denver; Chargers win toss. Thomas' 40-yard field goal attempt blocked by Smith and returned 60 yards by Wright for touchdown at 4:45.

Nov. 24, 1985—New York Jets 16, New England Patriots 13, at New York; Jets win toss. Teams trade punts twice. Patriots' second punt returned 46 yards by Sohn to Patriots' 15. Leahy kicks 32-yard field goal one play later at 10:05.

Nov. 24, 1985—Tampa Bay Buccaneers 19, Detroit Lions 16, at Tampa; Lions win toss. Teams trade punts. Lions' punt downed on Buccaneers' 38. Igwebuike kicks 24-yard field goal 11 plays later at 12-21

Nov. 24, 1985—Los Angeles Raiders 31, Denver Broncos 28, at Los Angeles; Raiders win toss. Bahr kicks 32-yard field goal six plays later at 2:42

Dec. 8, 1985—Los Angeles Raiders 17, Denver Broncos 14, at Denver; Broncos win toss. Teams trade punts twice. Elway's fumble recovered by Townsend at Broncos' 8. Bahr kicks 26-yard field goal one play later at 4:55.

Sept. 14, 1986—Chicago Bears 13, Philadelphia Eagles 10, at Chicago; Eagles win toss. Crawford's fumble of kickoff recovered by Jackson at Eagles' 35. Butler kicks 23-yard field goal 10 plays later at 5:56.

Sept. 14, 1986—Cincinnati Bengals 36, Buffalo Bills 33, at Cincinnati; Bills win toss. Zander intercepts Kelly's first-down pass and returns it to Bills' 17. Breech kicks 20-yard field goal two plays later at 0.56

**Sept. 21, 1986—New York Jets 51, Miami Dolphins 45,** at New York; Jets win toss. O'Brien completes 43-yard touchdown pass to Walker five plays later at 2:35.

Sept. 28, 1986—Pittsburgh Steelers 22, Houston Oilers 16, at Houston; Oilers win toss. Johnson's punt returned 41 yards by Woods to Oilers' 15. Abercrombie scores on three-yard run three plays later at 2:35.

Sept. 28, 1986—Atlanta Falcons 23, Tampa Bay Buccaneers 20, at Tampa; Falcons win toss. Teams trade punts. Luckhurst kicks 34-yard field goal 10 plays later at 12:35.

Oct. 5, 1986—Los Ángeles Rams 26, Tampa Bay Buccaneers 20, at Anaheim; Rams win toss. Dickerson scores four plays later on 42-vard run at 2:16

Oct. 12, 1986—Minnesota Vikings 27, San Francisco 49ers 24, at San Francisco; Vikings win toss. C. Nelson kicks 28-yard field goal nine plays later at 4:27.

Oct. 19, 1986—San Francisco 49ers 10, Atlanta Falcons 10, at Atlanta; Falcons win toss. Teams trade punts twice. Donnelly punts to 49ers' 27. The following play Wilson recovers Rice's fumble at 49ers' 46 as time expires.

Nov. 2, 1986—Washington Redskins 44, Minnesota Vikings 38, at Washington; Redskins win toss. Schroeder completes 38-yard touchdown pass to Clark four plays later at 1:46.

#Nov. 20, 1986—Los Angeles Raiders 37, San Diego Chargers 31, at San Diego; Raiders win toss. Teams trade punts. Allen scores five plays later on 28-yard run at 8:33.

Nov. 23, 1986—Cleveland Browns 37, Pittsburgh Steelers 31, at Cleveland; Browns win toss. Teams trade punts. Six plays later Kosar hits Slaughter with 36-yard touchdown pass at 6:37.

Nov. 30, 1986—Chicago Bears 13, Pittsburgh Steelers 10, at Chicago; Bears win toss and kick off. Newsome's punt returned by Barnes to Chicago 49. Butler kicks 42-yard field goal five plays later at 3:55.

Nov. 30, 1986—Philadelphia Eagles 33, Los Angeles Raiders 27, at Los Angeles; Eagles win toss. Teams trade punts. Long recovers Cunningham's fumble at Philadelphia 42. Waters returns Allen's fumble 81 yards to Los Angeles 4. Cunningham scores on one-yard run two plays later at 6:53.

Nov. 30, 1986-Cleveland Browns 13, Houston Oilers 10, at

Cleveland; Oilers win toss and kick off. Gossett punts to Houston 39. Luck's pass intercepted by Minnifield at Cleveland 21. Gossett punts to Houston 34. Luck's pass intercepted by Minnifield at Cleveland 43 who returns 20 yards to Houston 37. Moseley kicks 29-yard field goal nine plays later at 14:44.

Dec. 7, 1986—St. Louis Cardinals 10, Philadelphia Eagles 10, at Philadelphia; Cardinals win toss. White blocks Schubert's 40-yard field goal attempt. Teams trade punts. McFadden's 43-yard field goal attempt is wide left. Schubert's 37-yard field goal attempt is wide right. Cavanaugh's pass intercepted by Carter and returned to Eagles' 48 to end game.

Dec. 14, 1986—Miami Dolphins 37, Los Angeles Rams 31, at Anaheim; Dolphins win toss. Marino completes 20-yard touchdown pass to Duper six plays later at 3:04.

Sept. 20, 1987—Denver Broncos 17, Green Bay Packers 17, at Milwaukee; Packers win toss. Del Greco's 47-yard field goal attempt is short. Teams trade punts. Elway intercepted by Noble who returns 10 yards to Green Bay 34. Davis fumbles on next play and Smith recovers. Two plays later, Karlis's 40-yard field goal attempt is wide left. Time expires two plays later with Packers on own 23.

Oct. 11, 1987—Detroit Lions 19, Green Bay Packers 16, at Green Bay; Lions win toss. Prindle's 42-yard field goal attempt is wide left. Packers punt downed on Detroit 17. Prindle kicks 31-yard field goal 16 plays later at 12:26.

Oct. 18, 1987—New York Jets 37, Miami 31, at New York; Jets win toss. Teams trade punts. Ryan intercepted by Hooper at Jets' 47 who returns 11 yards. Mackey intercepted by Haslett at Jets' 37 who returns 9 yards. Jets punt. Mackey intercepted by Radachowsky who returns 45 yards to Miami 24. Ryan completes eight-yard touchdown pass to Hunter five plays later at 14:26.

Oct. 18, 1987—Green Bay 16, Philadelphia 10, at Green Bay; Packers win toss. Hargrove scores on seven-yard run 10 plays later at 5:04

Oct. 18, 1987—Buffalo Bills 6, New York Giants 3, at Buffalo; Bills win toss. Schlopy's 28-yard field goal attempt is wide left. Teams trade punts. Rutledge intercepted by Clark who returns 23 yards to Buffalo 40. Schlopy kicks 27-yard field goal nine plays later at 14:41. Oct. 25, 1987—Buffalo Bills 34, Miami Dolphins 31, at Miami; Bills win toss. Norwood kicks 27-yard field goal seven plays later at 4:12. Nov. 1, 1987—San Diego Chargers 27, Cleveland Browns 24, at San Diego; Browns win toss. Kosar intercepted by Glenn who returns 20 yards to Browns' 25. Abbott kicks 33-yard field goal three plays later at 2:16.

Nov. 15, 1987—Dallas Cowboys 23, New England Patriots 17, at New England; Cowboys win toss. Walker scores on 60-yard run four plays later at 1:50.

+Nov. 26, 1987—Minnesota Vikings 44, Dallas Cowboys 38, at Dallas; Vikings win toss. Coleman's punt downed by Hilton at Cowboys' 37. White intercepted by Studwell who returns 12 yards to Vikings' 37. D. Nelson scores on 24-yard run seven plays later at 7:51.

Nov. 29, 1987—Philadelphia Eagles 34, New England Patriots Chiefs 31, at New England; Patriots win toss. Ramsey intercepted by Joyner who returns 29 yards to Eagles' 32. Fryar fair catches Tellschik's punt at Patriots' 13. Franklin's 46-yard field-goal attempt is short. McFadden's 39-yard field goal attempt is wide left. Tatupu fumbles on next play and Cobb recovers. McFadden kicks 38-yard field goal four plays later at 12:16.

Dec. 6, 1987—New York Giants 23, Philadelphia Eagles 20, at New York; Giants win toss and kick off. Teams trade punts twice. Tellschik's punt is returned 16 yards by McConkey to Eagles' 33. Three plays later, Allegre's 50-yard field goal attempt is blocked by Joyner and returned 25 yards by Hoage to Eagles' 30. McConkey returns Tellschik's punt four yards to Giants' 44. Allegre kicks 28-yard field goal four plays later at 10:42.

Dec. 6, 1987—Cincinnati Bengals 30, Kansas City Chiefs 27, at Cincinnati; Bengals win toss. Teams trade punts. Breech kicks 32-yard field goal 16 plays later at 9:44.

Dec. 26, 1987—Washington Redskins 27, Minnesota Vikings 24, at Minnesota; Redskins win toss. Haji-Sheikh kicks 26-yard field goal six plays later at 2:09.Colts





# **OVERTIME GAMES**

- Sept. 4, 1988—Houston Oilers 17, Indianapolis Colts 14, at Indianapolis; Colts win toss. Dickerson fumble recovered by Lyles who returns six yards to Colts' 42. Zendejas kicks 35-yard field goal six plays later at 3:51.
- \* Sept. 26, 1988—Los Angeles Raiders 30, Denver Broncos 27, at Denver; Broncos win toss. Teams trade punts twice. Elway intercepted by Lee who returns 20 yards to Broncos' 31. Bahr kicks 35yard field goal four plays later at 12:35.
- Oct. 2, 1988—New York Jets 17, Kansas City Chiefs 17, at New York: Chiefs win toss. Chiefs punt goes into end zone for touchback. Leahy's 44-yard field goal attempt is wide right. Chiefs punt is returned by Townsell to Jets' 26. Burruss recovers McNeil's fumble at Chiefs' 11. DeBerg intercepted by Humphery at Jets' 49. Three plays later, time expires.
- Oct. 9, 1988—Denver Broncos 16, San Francisco 49ers 13, at San Francisco; Broncos win toss and kick off. Young intercepted by Haynes at Broncos' 32. Denver punt downed at 49ers' 5. Young intercepted by Wilson who returns seven yards to 49ers' 5. Karlis kicks 22-yard field goal two plays later at 8:11.
- Oct. 30, 1988—New York Giants 13, Detroit Lions 10, at Detroit; Lions win toss. James's fumble recovered by Taylor at Lions' 22. Three plays later, McFadden kicks 33-yard field goal at 1:13.
- Nov. 20, 1988—Buffalo Bills 9, New York Jets 6, at Buffalo; Jets win toss. Vick's fumble recovered by Bennett at Bills' 32. Norwood kicks 30-yard field goal five plays later at 3:47.
- Nov. 20, 1988—Philadelphia Eagles 23, New York Giants 17, at New York; Eagles win toss. Philadelphia's punt goes into end zone for touchback. Hostetler intercepted by Hoage who returns 11 yards to Giants' 41. Six plays later, Zendejas's 30-yard field-goal attempt is blocked and ball is recovered behind line of scrimmage by Eagles' Simmons, who runs 15 yards for touchdown at 3:09.
- Dec. 11, 1988—New England Patriots 10, Tampa Bay Buccaneers 7, at New England; Buccaneers win toss and kick off. Staurovsky kicks 27-yard field goal six plays later at 3:08.
- Dec. 17, 1988—Cincinnati Bengals 20, Washington Redskins 17, at Cincinnati; Bengals win toss. Cincinnati's punt returned by Oliphant to Redskins' 16. Grant recovers Williams's fumble at Redskins' 17. Breech kicks 20-yard field goal three plays later at 7:01.
- Sept. 24, 1989—Buffalo Bills 47, Houston Oilers 41, at Houston; Oilers win toss. Johnson returns Brady's kickoff 17 yards to Oilers' 19. Oilers drive to Buffalo 25, Zendejas's 37-yard field goal blocked, but Bills offsides and Zendejas's second attempt is wide left. Bills' ball and Kelly completes series of passes, including 28-yard game-winner to Andre Reed, at 8:42.
- Oct. 8, 1989—Miami Dolphins 13, Cleveland Browns 10, at Miami; Browns win toss. Metcalf returns Stoyanovich's kickoff 20 yards to Browns' 28. Browns drive ball 46 yards in eight plays; Bahr wide left on 44-yard field goal attempt. Dolphins ball. Browns called for pass interference on Marino pass to Banks at Cleveland 47. Two plays later, Banks's 20-yard reception at Browns' 23 sets up winning 35-yard field goal by Stoyanovich at 6:23.
- Oct. 22, 1989—Denver Broncos 24, Seattle Seahawks 21, at Seattle; Seahawks win toss. Treadwell's 56-yard kickoff returned 18 yards by Jefferson to Seahawks' 27. Seahawks drive to Broncos' 22 in 10 plays, but Johnson's 40-yard field goal attempt wide left. Smith intercepts a Krieg pass and returns it 28 yards to Seahawks' 10. Treadwell kicks winning 27-yard field goal at 7:46.
- Oct. 29, 1989—New England Patriots 23, Indianapolis Colts 20, at Indianapolis; Patriots win toss. Biasucci kickoff returned 13 yards to Patriots' 23 by Martin. Holding penalty brings ball back to Patriots' 13. After six plays, Feagles punt returned 11 yards by Verdin to Colts' 28. Six plays later, Colts punt to Martin at Patriots' 12. Grogan completes three straight passes to Patriots' 44. Five consecutive runs put New England on Colts' 33. Davis kicks a 51-yard winning field goal for Patriots at 9:46.
- Oct. 29, 1989—Green Bay Packers 23, Detroit Lions 20, at Milwaukee; Lions win toss. Sanders touchback on Jacke kickoff. On first play, Murphy intercepts Lions' Peete and returns it three yards to Lions' 26. Fullwood gains five yards on three plays to set up Jacke's 38-yard field goal at 2:14.

- Nov. 5, 1989—Minnesota Vikings 23, Los Angeles Rams 21, at Minneapolis; Rams win toss. Karlis's kick returned 18 yards by Delpino to Rams' 19. Drive stops at Rams' 28. Merriweather blocks Hatcher's punt at 12. Ball rolls out of end zone for safety.
- Nov. 19, 1989—Cleveland Browns 10, Kansas City Chiefs 10, at Cleveland; Browns win toss. Browns punt three times; Chiefs twice; before Kansas City's Lowery misses 47-yard field goal with 17 seconds remaining in overtime. Kosar's pass intercepted as time
- Nov. 26, 1989—Los Angeles Rams 20, New Orleans Saints 17, at New Orleans; Saints win toss. Lansford's kickoff returned 27 yards to Saints' 30. After four plays, Barnhardt punts to Rams' 15. Saints penalized 35 yards for interference to Rams' 43. Three plays later, Everett hits Anderson with 14-yard pass to Saints' 40, then 26-yarder to put Rams in field goal position. Lansford kicks 31-yard field goal at 6-38
- Dec. 3, 1989—Los Angeles Raiders 16, Denver Broncos 13, at Los Angeles; Broncos win toss. Bell returns Jaeger kickoff 14 yards to Broncos' 18. Broncos' penalized for illegal block to Broncos' 9. Elway completes three passes for two first downs. On third and eight Elway sacked for 10-yard loss. Horan punts, Adams calls for fair catch at Raiders' 29. Dyal's 26-yard reception moves Raiders to Denver 43. Raiders move ball 34 yards in three plays to set up Jaeqer's 26-yard field goal at 7:02.
- Dec. 10, 1989—Indianapolis Colts 23, Cleveland Browns 17, at Indianapolis: Browns win toss. Teams trade punts. McNeil returns Colts' punt 42 yards to 42. Seven plays later, Bahr misses 35-yard field goal attempt. Three plays later, Stark punts and McNeil returns ball to 50-yard line. Two plays later, Prior intercepts Kosar's pass at Colts' 42 and returns to 58 yards for touchdown at 10:54.
- Dec. 17, 1989—Cleveland Browns 23, Minnesota Vikings 17, at Cleveland: Browns win toss. Browns punt to Vikings' 18. Six plays later, Vikings punt to Browns' 22. Nine plays later, Bahr lines up to attempt 31-yard field goal. Holder Pagel takes snap and passes 14 yards to Waiters for touchdown at 9:30.
- Sept. 23, 1990—Denver Broncos 34, Seattle Seahawks 31, at Denver; Seahawks win toss. Loville returns kickoff 19 yards to Seahawks' 27. Seahawks drive to Broncos' 26, where Johnson misses 44-yard field goal wide right. Broncos take over and Elway completes series of passes to set up Treadwell's 25-yard field goal at 9:14.
- Sept. 30, 1990—Tampa Bay Buccaneers 23, Minnesota Vikings 20, at Minnesota; Vikings win toss. Vikings drive to Buccaneers' 31; Igwebuike's 48-yard field goal attempt wide left. Buccaneers drive to Vikings' 43 and punt. Gannon's pass is intercepted at Vikings' 26 by Wayne Haddix. Buccaneers drive to Vikings' 19 to set up Christie's 36-yard field goal at 9:11.
- Oct. 7, 1990—Cincinnati Bengals 34, Los Angeles Rams 31, at Anaheim; Rams win toss. Berry returns kickoff to Rams' 21. After 3 plays, English punts and Green downs ball at Bengals' 25. After 3 plays, Johnson punts and Sutton downs ball at Rams' 29-yard line After 3 plays, English punts and Price signals fair catch at Bengals' 47. Esiason completes series of passes to 26-yard line to set up Breech's 44-yard field goal at 11:56.
- Nov. 4, 1990—Washington Redskins 41, Detroit Lions 38, at Detroit: Redskins win toss. Howard downs kickoff on Redskins' 15. After 3 plays, Mojsiejenko punts to Redskins' 45. After 3 plays, Arnold punts to Redskins' 10. Rutledge completes series of passes to set up Lohmiller's 34-yard field goal at 9:10.
- Nov. 18, 1990—Chicago Bears 16, Denver Broncos 13, at Denver; Broncos win toss. Ezor returns kickoff to Broncos' 12. Both teams have ball twice and have to punt after each possession. Broncos punt after third possession of overtime and Bailey returns 20 yards to Broncos' 34. Harbaugh completes 10-yard pass to Thornton to set up Butler's 44-yard field goal at 13:14.
- Nov. 25, 1990—Seattle Seahawks 13, San Diego Chargers 10, at San Diego; Chargers win toss. Lewis returns kickoff to Chargers' 22. After 2 plays, Cox fumbles and ball is recovered by Porter at Chargers' 23. After two plays, Johnson kicks 40-yard field goal at 3:01.
- Dec. 2, 1990—Chicago Bears 23, Detroit Lions 17, at Chicago; Lions win toss. Gray returns kickoff to Lions' 35. After 10 plays, Mur-





# **OVERTIME GAMES**

ray misses 35-yard field goal. Bears take possession at Chicago 20. Harbaugh completes 50-yard game-winning pass to Anderson at 10:57

Dec. 2, 1990—Seattle Seahawks 13, Houston Oileres 10, at Seattle: Seahawks win toss. Warren returns kickoff to Seahawks' 13. After 5 plays, Donnelly punts to Oilers' 23-yard line. Ford's fumble recovered by Wyman. Seahawks take possession at Oilers' 27. After 2 plays, Johnson kicks 42-yard field goal at 4:25.

Dec. 9, 1990—Miami Dolphins 23, Philadelphia Eagles 20, at Miami; Eagles win toss. After 11 plays, Feagles punts to Dolphins' 26. After 6 plays, Roby punts to Eagles' 14 and Harris returns to 25. After 3 plays, Feagles punts to Dolphins' 43. Marino completes series of passes to Eagles' 22. Stoyanovich kicks 39-yard field goal at 12:32

Dec. 9, 1990—San Francisco 49ers 20, Cincinnati Bengals 17, at Cincinnati; 49ers win toss. Carter returns kickoff to 49ers' 19. After 10 plays, Cofer kicks 23-yard field goal at 6:12.

\* Sept. 23, 1991—Chicago Bears 19, New York Jets 13, at Chicago; Jets win toss. Mathis returns kickoff seven yards to New York's 12. Jets drive to New York 26; Bailey returns punt to Chicago 39. Bears drive to Jets' 44-yard line and punt into the end zone. Jets drive to Bears' 11 where Leahy's 28-yard field goal attempt is wide left. Bears drive from 20 to Jets' 1 where Harbaugh runs for touchdown at 14:42.

Oct. 13, 1991—Los Angeles Raiders 23, Seattle Seahawks 20, at Seattle; Seahawks win toss. Seahawks begin on 20. After 5 plays, Tuten punts and Brown signals fair catch at Raiders' 24. After 3 plays, Gossett punts and Land downs ball at Seattle 9. After 1 play, Lott intercepts at Seahawks' 19 to set up Jaeger's game-winning 37-yard field goal at 6:37.

Oct. 20, 1991—Cleveland Browns 30, San Diego Chargers 24, at San Diego; Chargers win toss. After kickoff, Chargers drive to Browns' 45 and punt to Browns' 6 where Hendrickson downs ball. Browns drive to 38 and punt; Taylor fair catches on Chargers' 14. After 3 plays, Brandon intercepts at Chargers' 30 and scores at 5:58. Oct. 20, 1991—New England Patriots 26, Minnesota Vikings 23, at New England; Patriots win toss. Martin returns kickoff 18 yards to New England 22. Patriots drive to Minnesota 19. Staurovsky's 36yard field goal attempt is wide left. Minnesota drives to the 50 where Newsome punts into end zone. On first play, McMillian intercepts at the 40 for Minnesota. After 2 plays, Marion causes Jordan fumble and Pool recovers at New England 20. New England drives to Minnesota 24 where Staurovsky kicks 42-yard field goal as time expires. Nov. 3, 1991-New York Jets 19, Green Bay Packers 16, at New York; Packers win toss. Thompson returns kickoff 30 yards to Packers' 39. Green Bay drives to New York 24 where Jacke's 42-yard field-goal attempt is wide right. Jets drive to 50. Aguiar's punt is fumbled by Sikahema and recovered by New York at Packers' 23. After 2 plays, Leahy kicks 37-yard field goal at 9:40

Nov. 3, 1991—Washington Redskins 16, Houston Oilers 13, at Washington; Redskins win toss. Mitchell returns kickoff 9 yards to Washington 14. After 4 plays, Goodburn punts and Givins returns to Houston 31. After 1 play, Moon's pass is intercepted by Green at Oilers' 35. After 3 plays, Lohmiller kicks 41-yard field goal at 4:01.

Nov. 10, 1991—Houston Oilers 26, Dallas Cowboys 23, at Houston; Oilers win toss. Pinkett returns kickoff 20 yards to Houston 24. After 6 plays, Montgomery punts and Martin returns to Dallas 24. Cowboys drive to Oilers' 24 where Smith fumbles and McDowell recovers at Oilers' 15. Houston drives to Dallas 5 where Del Greco kicks 23-yard field goal at 14:31.

Nov. 10, 1991—Pittsburgh Steelers 33, Cincinnati Bengals 27, at Cincinnati: Steelers wins toss. Woodson downs kickoff for touchback. After 3 plays, Stryzinski punts and Barber returns 7 yards to Cincinnati 38. Bengals drive to Pittsburgh 37 where Woods fumbles and Lloyd returns recovery to Cincinnati 44. After 2 plays, O'Donnell passes to Green for 26-yard touchdown at 6:32.

#Nov. 24, 1991—Atlanta Falcons 23, New Orleans Saints 20, at New Orleans; Falcons wins toss. Falcons begin at 20. After 3 plays, Fulhage punts and Fenerty signals fair catch at New Orleans 43. After 3 plays, Barnhardt punts and Thompson downs ball at Atlanta 23. After 3 plays, Fulhage punts and Fenerty fair catches at New Orleans 25. Saints drive to Atlanta 38 where Andersen misses 55-yard field-goal attempt. After 1 play, Rozier fumbles and Martin recovers on 50. Saints drive to Atlanta 38 where Barnhardt punts to Falcons' 2. Atlanta drives to New Orleans 33 where Johnson kicks 50-yard field goal at 13:03.

Nov. 24, 1991—Miami Dolphins 16, Chicago Bears 13, at Chicago; Dolphins wins toss. Butler kicks to Miami 20 where Paige returns kickoff 15 yards to 35. Miami drives to Chicago 9 where Stoyanovich kicks 27-yard field goal at 4:11.

Dec. 8, 1991—Buffalo Bills 30, Los Angeles Raiders 27, at Los Angeles; Raiders win toss. Daluiso kicks into end zone for touchback. On third play, Kelso intercepts for Buffalo and returns ball to Bills' 36. Bills drive to Los Angeles 24 where Norwood kicks 42-yard field goal at 2:34.

Dec. 0, 1991—Kansas City Chiefs 20, San Diego Chargers 17, at Kansas City; Chiefs win toss. Carney kicks to Kansas City 10 where Stradford returns 23 yards to 33. After 3 plays, Barker punts to San Diego 4. Chargers drive to 40 where Kidd punts 60 yards into end zone for touchback. Kansas City drives to San Diego 39 where Barker punts 38 yards to 1. After 3 plays, Kidd punts 41 yards to San Diego 42 where Stradford returns 12 yards to 30. Chiefs drive to San Diego 1 where Lowery kicks 18-yard field goal at 11:26.

Dec. 8, 1991—New England Patriots 23, Indianapolis Colts 17, at New England; Colts wins toss. Baumann kicks off to Indianapolis 2 where Martin returns 23 yards to 25. After 3 downs, Stark punts to New England 17 where Henderson returns 8 yards to 25. New England drives to 50 where McCarthy punts and Prior signals fair catch at Indianapolis 15. After 3 plays, Stark punts to New England 40 where Henderson returns 7 yards to 47. After 2 plays, Millen passes to Timpson for 45-yard touchdown at 8:55.

Dec. 22, 1991—Detroit Lions 17, Buffalo Bills 14, at Buffalo; Lions wins toss. Daluiso kicks off to Detroit 20 where Dozier returns 15 yards to Lions 35. Lions drive to Bills' 3 where Murray kicks 21-yard field goal at 4:23.

Dec. 22, 1991—New York Jets 23, Miami Dolphins 20, at Miami; Jets win toss. Agular kicks to Miami's 30 where Logan returns 3 yards to the 33. After 4 downs, Stoyanovich punts to Jets' 15 where Baty returns 8 yards to 23. Jets drive to Miami 12 where Allegre kicks 30-yard field goal at 6:33.

Sept. 6, 1992—Minnesota Vikings 23, Green Bay Packers 20, at Green Bay; Vikings win toss. Nelson returns kickoff 14 yards to the Minnesota 23. After 5 plays, Newsome punts 49 yards to Green Bay 21 where Brooks returns 12 yards to the 33. After 2 plays, Glenn intercepts pass at the Vikings' 48. On first play, Allen fumbles and Billups recovers at Green Bay 35. After 3 plays, McJulien punts 33 yards to Vikings' 35. Vikings drive to Minnesota 48; Newsome punts 52 yards for touchback. After 3 plays, McJulien punts and Parker returns 10 yards to Green Bay 48. Vikings drive to Packers' 9 where Reveiz kicks 26-yard field goal at 10:20.

Sept. 13, 1992—Cincinnati Bengals 24, Los Angeles Raiders 21, at Cincinnati; Raiders win toss. Land returns kickoff 13 yards but fumbles at Los Angeles's 20; ball recovered by Bengals' Bennett at Raiders' 21. After 1 play, Breech kicks 34-yard field goal at 1:01.

Sept. 20, 1992—Houston Oilers 23, Kansas City Chiefs 20, at Houston: Chiefs win toss. Carter returns kickoff 25 yards to Kansas City 28. On third play of drive, Birden fumbles at Kansas City 34; ball recovered by Houston's D. Smith at Chiefs' 23. After one play, Del Greco kicks 39-yard field goal at 1:55.

Oct. 11, 1992—Indianapolis Colts 6, New York Jets 3, at Indianapolis; Colts win toss. Verdin returns kickoff 33 yards to Colts 36. Colts drive to Jets' 30 where Biasucci kicks 47-yard field goal at 3:01.

#Nov. 8, 1992—Cincinnati Bengals 31, Chicago Bears 28, at Chicago: Bears win toss. Lewis returns kickoff 22 yards to Chicago's 29. Bears drive to Chicago's 46 where Gardocki punts; fair catch by Wright at the Cincinnati 17. Bengals drive to Bears' 18 where Breech kicks 36-yard field goal at 8:39.

Nov. 15, 1992—New England Patriots 37, Indianapolis Colts 34, at Indianapolis; Colts win toss. Verdin returns kickoff 10 yards to Colts' 20; holding penalty brings ball back to Colts' 10. After two



plays, Henderson intercepts pass at Colts' 38 and returns it 9 yards to the 29. In three plays, Patriots drive to 1 where Baumann kicks 18-yard field goal at 3:25.

Nov. 29, 1992—Indianapolis Colts 16, Buffalo Bills 13, at Indianapolis; Colts win toss. Verdin returns kickoff 24 yards to Colts' 22. Colls drive to Buffalo 22 where Biasucci kicks 40-yard field goal at 3-51

Nov. 30, 1992—Seattle Seahawks 16, Denver Broncos 13, at Seattle; Seahawks win toss. Daluiso kicks through end zone for touchback. After three plays, Tuten punts 53 yards to Denver 18 where Marshall returns for no gain. After three plays, Rodriguez punts 29 yards to Seattle 45 where Warren signals fair catch. Seahawks drive to Denver 15 where Kasay's 33-yard field goal attempt misses. Broncos take over at Denver 20. After three plays, Rodriguez punts 43 yards to Seattle 38 where Warren signals for fair catch. After four plays, Tuten punts 39 yards to Denver 4 where Daniels downs punt. After three plays, Rodriguez punts 46 yards Denver 48 where Warren returns 10 yards to the 38. Seahawks drive to Denver 14 where Kasay kicks 32-yard field goal at 11:10.

Dec. 13, 1992—Philadelphia Eagles 20, Seattle Seahawks 17, at Seattle: Eagles win toss. Sydner returns kick 12 yards to Eagles' 16; illelial block penalty brings ball back to 8. Eagles drive to Philadelphia 45 where Feagles punts for a touchback. After 6 plays, Tuten punts 45 yards to Philadelphia 22 where Sydner returns 7 yards to 29. After 6 plays, Feagles punts 44 yards to Seattle 26 where Warren returns 5 yards to 31. After 5 plays, Tuten punts 32 yards to Philadelphia 20 where Sydner signals for fair catch. Eagles drive to Seattle 27 where Ruzek kicks 44-yard field goal with no time remaining

Dec. 27, 1992—Miami Dolphins 16, New England Patriots 13, at New England; Patriots win toss. Lockwood returns kickoff 15 yards to Patriots' 21. After three plays, McCarthy punts 39 yards to Miami 33 where Miller returns 2 yards to the 35. Miami drives to New England 18 where Stoyanovich kicks 35-yard field goal at 8:17.

Sept. 12, 1993—Detroit Lions 19, New England Patriots 16, at New England: Patriots win toss. Patriots begin at 20. After 3 plays, Saxon punts 42 yards to Detroit 29 where Gray returns 12 yards to the 41. After 3 plays, Arnold punts 41 yards to New England 12 where Brown returns 16 yards to the 28. Patriots drive to Detroit 44 where Saxon punts into the end zone for a touchback. Detroit drives to New England 20 where Hanson kicks 38-yard field goal at 11:04. Nov. 7, 1993—Buffalo Bills 13, New England Patriots 10, at New England; Patriots win toss. T. Brown returns kickoff 27 yards to Patriots 30. Patriots drive to Buffalo 48 where Bills take over on downs. Bills drive to New England 25 where Metzelaars fumbles, and C. Brown recovers. After 3 plays, Saxon punts 46 yards to Buffalo 24 where Copeland returns 11 yards to the 35. Bills drive to New England 14 where Christie kicks 32-yard field goal at 9:22.

Dec. 19, 1993—Phoenix Cardinals 30, Šeattle Seahawks 27, at Seattle: Cardinals win toss. Bailey returns kickoff 14 yards to Cardinals 20. Cardinals drive to Seattle 23 where Davis kicks 41-yard field qoal at 6:45.

Jan. 2, 1994—Dallas Cowboys 16, New York Giants 13, at New York: Giants win toss. Meggett returns kickoff 19 yards to Giants 19. After 6 plays, Horan punts 45 yards to Cowboys 25 where Widmer downs punt. Cowboys drive to Giants' 23 where Murray kicks 41-yard field goal at 10:44.

Jan. 2, 1994—New England Patriots 33, Miami Dolphins 27, at New England; Dolphins win toss. McDuffie returns kickoff 21 yards to Miami 27. After 3 plays, Hatcher punts 43 yards to New England 29 where Harris returns 6 yards to the 35. After 2 plays, Brown intercepts pass from Bledsoe and returns 3 yards to Miami 49. After 3 plays, Hatcher punts 37 yards to New England 14 where Harris returns 18 yards to the 32. After 2 plays, Bledsoe passes 36 yards to Timpson for touchdown at 4:44.

Jan. 2, 1994—Los Angeles Raiders 33, Denver Broncos 30, at Los Angeles: Broncos win toss. Delpino returns kickoff 12 yards to Denver 25. Broncos drive to Los Angeles 22 where Elam's 40-yard field goal attempt is wide left. Raiders drive to Denver 29 where Jaeger kicks 47-yard field goal at 7:10.

Jan. 3, 1994—Philadelphia Eagles 37, San Francisco 49ers 34, at San Francisco: 49ers win toss. Walker returns kickoff, 19 yards to San Francisco 27. 49ers drive to Philadelphia 14 where Cofer misses 32-yard field goal. Eagles start at their 20-yard line, and, after 3 plays, Feagles punts 48 yards to San Francisco 36 where Carter fumbles and 49ers recover. After 7 plays, Wilmsmeyer punts 57 yards to Philadelphia 6 where Sikahema returns 16 yards to the 22. Eagles drive to San Francisco 10 where Ruzek kicks 28-yard field goal with no time remaining.

Sept. 4, 1994—Detroit Lions 31, Atlanta Falcons 28, at Detroit; Falcons win toss. Falcons start at their own 16 after holding penalty on kickoff. After 3 plays, Alexander punts 41 yards to Detroit 39 where Clay returns 12 yards to Atlanta 49. Detroit drives to Atlanta 20 where Hanson kicks 37-yard field goal at 5:14.

Sept. 11, 1994—New York Jets 25, Denver Broncos 22, at New York; Jets win toss. Murrell returns kickoff 24 yards to New York 33. Jets drive to Denver 22 where Lowery kicks 39-yard field goal at 3-57.

Sept. 19, 1994—Detroit Lions 20, Dallas Cowboys 17, at Dallas; Lions win toss. Gray returns kickoff 24 yards to Detroit 32. Lions drive to Dallas 34 where Hanson's 51-yard field-goal attempt is blocked by Lett. Cowboys take possession at Dallas 42. Cowboys drive to Detroit 37 where Kennard fumbles and Swilling recovers. Lions take possession at Detroit 45. After 6 plays, Montgomery punts 31 yards to Dallas 16. Cowboys drive to Dallas 49 where Aikman fumbles and Thomas recovers at Dallas 43. Lions drive to Dallas 26 where Hanson kicks 44-yard field goal at 14:33.

Oct. 16, 1994—Arizona Cardinals 19, Washington Redskins 16, at Washington; Redskins win toss. Mitchell returns kickoff 27 yards to Washington 41. Redskins drive to Arizona 34 where Lohmiller's 51-yard field-goal attempt is blocked by Joyner and recovered by Williams who returns it to the Washington 37. After 5 plays, Peterson's 45-yard field-goal attempt is wide right. Redskins take possession at the Washington 36. After 3 plays, Roby punts 36 yards to the Arizona 37 where Robinson returns 3 yards to the 40. After 3 plays, Feagles punts 51 yards for a touchback. After 1 play, Shuler's pass is intercepted by Hoage who returns it to the Washington 12. Peterson kicks 29-yard field goal at 10:00.

Oct. 16, 1994—Miami Dolphins 20, Los Angeles Raiders 17, at Miami; Dolphins win toss. McDuffle returns kickoff 19 yards to Miami 23. Dolphins drive to Los Angeles 12 where Stoyanovich kicks 29-yard field qoal at 5:46.

# Oct. 20, 1994—Minnesota Vikings 13, Green Bay Packers 10, at Minnesota; Vikings win toss. Ismail returns kickoff 22 yards to Minnesota 29. Vikings drive to Green Bay 9 where Fuad Reveiz kicks 27-yard field goal at 4:26.

Oct. 30, 1994—Detroit Lions 28, New York Giants 25, at New York: Giants win toss. Lewis returns kickoff 16 yards to New York 27. After 3 plays, Horan punts 42 yards to Detroit 24 where Gray calls for fair catch. Detroit drives to New York 6 where Hanson kicks 24-yard field goal at 6:43.

#Oct. 30, 1994—Arizona Cardinals 20, Pittsburgh Steelers 17, at Arizona; Steelers win toss. Johnson returns kickoff 24 yards to Pittsburgh 30 where he fumbles and Arizona's Merritt recovers at Pittsburgh 32. After 3 plays, Davis kicks 51-yard field goal at 1:40.

Nov. 6, 1994—Cincinnati Bengals 20, Seattle Seahawks 17, at Seattle; Seahawks win toss. Warren returns kickoff 32 yards to Seattle 33. After 3 plays, Tuten punts 37 yards to Cincinnati 28 where Sawyer calls for fair catch. After 3 plays, Johnson punts 64 yards to Seattle 2 where Truitt downs ball. Seahawks drive to Seattle 38 where Tuten punts 50 yards to Cincinnati 12 and Sawyer returns 5 yards to 17. Blake passes to Scott for 76 yards to Seattle 7. Pelfrey kicks 26-yard field goal at 8:14.

Nov. 6, 1994—Pittsburgh Steelers 12, Houston Oilers 9, at Houston: Steelers win toss. Stone returns kickoff 15 yards to Pittsburgh 28. After 3 plays, Royals punts 53 yards to Houston 13 where Givins downs ball. After 3 plays, Camarillo punts 57 yards to Pittsburgh 31 where Woodson returns 20 yards to Houston 49. After 3 plays, Royals punts 43 yards to Houston 15 where Coleman returns 3 yards to 18. After 5 plays, Camarillo punts 57 yards to Pittsburgh 12 where





Hastings returns 12 yards to 24. Steelers drive to Houston 41 where Royals punts 29 yards to Houston 12, and Coleman calls for fair catch. Brown fumbles on first play and Jones recovers at Houston 22. After 1 play, Anderson kicks 40-yard field goal at 11:24.

Nov. 13, 1994—New England Patriots 26, Minnesota Vikings 20, at New England; Patriots win toss. Thompson returns kickoff 27 yards to New England 33. Patriots drive to Minnesota 14 where Bledsoe passes 14 yards to Turner for touchdown at 4:10.

Nov. 20, 1994—Pittsburgh Steelers 16, Miami Dolphins 13, at Pittsburgh; Steelers win toss. Stone returns kickoff 15 yards to Pittsburgh 16. Steelers drive to Miami 39 where they lose possession on downs. Dolphins drive to Pittsburgh 47 where Arnold punts 35 yards to Pittsburgh 12 and Oliver downs ball. Steelers drive to Miami 21 where Anderson kicks 39-yard field goal at 10:19.

Nov. 27, 1994—Chicago Bears 19, Arizona Cardinals 16, at Arizona: Cardinals win toss. Levy returns kickoff 31 yards to Arizona 45. After 5 plays, Feagles punts 38 yards to the end zone for a touchback. Bears drive to Arizona 10 where Butler kicks 27-yard field goal at 8:11.

Nov. 27, 1994—Tampa Bay Buccaneers 20, Minnesota Vikings 17, at Minnesota; Buccaneers win toss. Harris returns kickoff 12 yards to Tampa Bay 38. After 6 plays, Stryzinski punts 40 yards to Minnesota 4 where Guliford muffs punt and Buccaneers' Brady recovers. Husted kicks 22-yard field goal at 2:08.

# Dec. 1, 1994—Minnesota Vikings 33, Chicago Bears 27, at Minnesota; Bears win toss. Lewis returns kickoff 23 yards to Chicago 33. Bears drive to Minnesota 22 where Butler's 40-yard field goal attempt is wide left. After 1 play, Moon passes 65 yards to Carter for touchdown at 5:46.

Dec. 4, 1994—Denver Broncos 20, Kansas City Chiefs 17, at Kansas City; Broncos win toss. Milburn returns kickoff 24 yards to Denver 29. After 3 plays, Millen fumbles and Phillips recovers at Denver 35. After 4 plays, Allen fumbles and Smith recovers at Denver 27. After 6 plays, Rouen punts 45 yards to Kansas City 25 where Hughes calls for fair catch. After 3 plays, Aguiar punts 33 yards to Denver 42 where Chiefs down ball. Broncos drive to Kansas City 17 where Elam kicks 34-yard field goal at 12:12.

Sept. 3, 1995—Cincinnati Bengals 24, Indianapolis Colts 21, at Indianapolis; Bengals win toss. Dunn returns kickoff 15 yards to Bengals' 17. Cincinnati drives to Indianapolis 29 where Pelfrey kicks 47-yard field goal at 2:36.

Sept. 3, 1995—Atlanta Falcons 23, Carolina Panthers 20, at Atlanta: Panthers win toss. Baldwin downs kickoff for touchback. Panthers drive to Carolina 42 where Reich fumbles and ball is recovered by Archambeau at Carolina 31. Falcons drive to Panthers' 16 where Andersen kicks 35-yard field goal at 6:17.

Sept. 10, 1995—Indianapolis Colts 27, New York Jets 24, at New York; Jets win toss. Carter downs kickoff for touchback. Jets punt downed at Colts' 37. Colts drive to Jets' 35 where Cofer kicks 52-yard field goal at 4:27.

Sept. 10, 1995—Kansas City Chiefs 20, New York Giants 17, at Kansas City; Chiefs win toss. Vanover returns kickoff 30 yards to Chiefs' 28. Aguiar punts to Giants' 3. Horan punts to Chiefs' 49. Chiefs drive to Giants' 6 where Elliott kicks 23-yard field goal at 7-49. Sept. 17, 1995—Kansas City Chiefs 23, Oakland Raiders 17, at Kansas City; Chiefs win toss. Vanover returns kickoff 28 yards to Chiefs' 41. M. Allen fumbles, ball recovered by Robbins at Raiders' 38. Hasty intercepts pass at Chiefs' 36 and returns it 64 yards for touchdown at 4:27.

Sept. 17, 1995—Atlanta Falcons 27, New Orleans Saints 24, at Atlanta; Saints win toss. Hughes returns kickoff 21 yards to Saints' 17. Metcalf returns Wilmsmeyer's punt 18 yards to Saints' 39. Stryzinski punts, fair catch by Hughes at Saints' 14. Wilmsmeyer punt downed at Falcons' 6. Falcons drive to Saints' 3 where Andersen kicks 21-yard field goal at 7:58.

#Sept. 17, 1995—Dallas Cowboys 23, Minnesota Vikings 17, at Minnesota; Cowboys win toss. K. Williams returns kickoff 23 yards to Cowboys' 27. E. Smith scores on 31-yard run at 2:26.

Oct. 8, 1995—Indianapolis Colts 27, Miami Dolphins 24, at Miami; Colts win toss. Warren returns kickoff 25 yards to Colts' 33.

Colts drive to Dolphins' 10 where Blanchard kicks 27-yard field goal at 4:58

Oct. 8, 1995—New York Giants 27, Arizona Cardinals 21, at New York; Cardinals win toss. Terry returns kickoff 20 yards to Cardinals' 23. Hamilton recovers Krieg's fumble at Cardinals' 36. Lynch recovers Brown's fumble at Cardinals' 38. Armstead intercepts pass at Giants' 42 and returns it 58 yards for touchdown at 4:05.

Oct. 8, 1995—Minnesota Vikings 23, Houston Oilers 17, at Minnesota: Vikings win toss. Palmer returns kickoff 10 yards to Vikings' 15. Saxon's punt downed at Oilers' 8. Washington intercepts pass at Vikings' 47 and returns it 25 yards to Oilers' 28. R. Smith scores on 20-yard run at 7:10.

Oct. 8, 1995—Philadelphia Eagles 37, Washington Redskins 34, at Philadelphia; Redskins win toss. Redskins take possession at their 20 after touchback. Turk punt out of bounds at Eagles' 9. Eagles drive to Redskins' 18 where Anderson kicks 35-yard field goal at

Oct. 9, 1995—Kansas City Chiefs 29, San Diego Chargers 23, at Kansas City; Chargers win toss. Coleman returns kickoff 24 yards to Chargers' 28. Vanover makes fair catch of Bennett's punt at Chiefs' 15. Coleman makes fair catch of Aguiar's punt at Chargers' 43. Vanover returns Bennett's punt 86 yards for a touchdown at 7:27.

Oct. 15, 1995—Tampa Bay Buccaneers 20, Minnesota Vikings 17, at Tampa Bay; Buccaneers win toss. Edmonds returns kickoff 19 yards to Buccaneers' 22. A. Lee returns Roby's punt to Vikings' 48. Vikings drive to Tampa Bays' 35 where Reveiz's 53-yard field-goal attempt is wide right. Buccaneers take over at own 43 and drive to Vikings' 33 where Husted kicks 51-yard field goal at 6:23.

Oct. 22, 1995—Washington Redskins 36, Detroit Lions 30, at Washington; Redskins win toss. B. Mitchell returns kickoff 16 yards to Redskins' 27. Turk's punt downed at Lions' 4. D. Green intercepts S. Mitchell's pass and returns it 7 yards for touchdown at 3:41.

Oct. 29, 1995—Carolina Panthers 20, New England Patriots 17, at New England; Panthers win toss. Baldwin returns kickoff 22 yards to Panthers' 25. Meggett makes fair catch of Barnhardt's punt at Patriots' 9. Guliford returns O'Neill's punt 9 yards to Patriots' 32. Panthers drive to Patriots' 12 where Kasay kicks 29-yard field goal at 7:08

Oct. 29, 1995—Cleveland Browns 29, Cincinnati Bengals 26, at Cincinnati; Browns win toss. Hunter returns kickoff 31 yards to Browns' 31. Bieniemy returns Tupa's punt 9 yards to Bengals' 37. McCardell makes fair catch of Johnson's punt at Browns' 12. Bieniemy returns Tupa's punt 0 yards to Bengals' 38. Hall intercepts Blake's pass and returns it 5 yards to Bengals' 45. Browns drive to Bengals' 11 where Stover kicks 28-yard field goal at 6:30.

Oct. 29, 1995—Arizona Cardinals 20, Seattle Seahawks 14, at Arizona; Cardinals win toss. Dowdell returns kickoff 16 yards to Cardinals 25. Cardinals drive to Seahawks: 10 where G. Davis: 27-yard field goal attempt is blocked. L. Lynch intercepts Friesz's pass at Cardinals' 28 and returns it 72 yards for a touchdown at 11:16.

Nov. 5, 1995—Pittsburgh Steelers 37, Chicago Bears 34, at Chicago; Bears win toss. Timpson returns kickoff 23 yards to Bears' 33. Hastings returns Sauerbrun's punt 2 yards to Steelers' 31. Steelers drive to Bears' 6 where N. Johnson kicks 24-yard field goal at 8-19

Nov. 12, 1995—Minnesota Vikings 30, Arizona Cardinals 24, at Arizona; Vikings win toss. A. Lee returns kickoff 20 yards to Vikings' 25. Moon throws 50-yard touchdown pass to Ismail at 2:16.

Nov. 26, 1995—Arizona Cardinals 40, Atlanta Falcons 37, at Arizona; Falcons win toss. J. Anderson returns kickoff 20 yards to Falcons' 20. Stryzinski fumbles punt snap. Recovered by England at Falcons' 10 where G. Davis kicks 28-yard field goal at 1:43.

#Dec. 10, 1995—Tampa Bay Buccaneers 13, Green Bay Packers 10, at Tampa Bay; Buccaneers win toss. Edmonds returns kickoff 24 yards to Buccaneers' 23. Tampa Bay drives to Packers' 29 where Husted kicks 47-yard field goal at 3:46.

#Sept. 1, 1996—Buffalo Bills 23, New York Giants 20, at New York; Bills win toss. Daluiso kick is a touchback. Bills drive to Buffalo 46. Toomer returns Mohr's punt to Giants' 16. Dave Brown's fumble recovered by Spielman at Giants' 33. Bills drive to Giants' 16 where



# **-**�

### **OVERTIME GAMES**

Christie kicks 34-yard field goal at 9:08.

Sept. 22, 1996—New England Patriots 28, Jacksonville Jaguars 25, at New England; Patriots win toss. T. Brown returns kickoff 18 yards to Patriots' 29. Patriots drive to Jaguars' 22 where Vinatieri kicks 40-yard field goal at 2:36.

Sept. 29, 1996—Arizona Cardinals 31, St. Louis Rams 28, at Arizona; Cardinals win toss. Lohmiller kick is a touchback. Cardinals drive to Rams' 7 where G. Davis kicks 24-yard field goal at 1:54.

Oct. 6, 1996—Buffalo Bills 16, Indianapolis Colts 13, at Buffalo; Colts win toss. Christie kick is a touchback. Colts drive to Indianapolis 32. Burris returns Gardocki's punt to Bills' 35. Bills drive to Colts' 48. Mohr punts out of bounds at Colts' 14. Colts drive to Indianapolis 9. Burris returns Gardocki's punt to Colts' 48. Bills drive to Colts' 22 where Christie kicks 39-yard field goal at 9:22.

#Oct. 6, 1996—Houston Oilers 30, Cincinnati Bengals 27, at Cincinnati; Bengals win toss. Dunn returns kickoff 23 yards to Bengals' 34. Bengals drive to Cincinnati 36. Floyd returns L. Johnson's punt to Oilers' 18. Oilers drive to Bengals' 31 where Del Greco kicks 49-yard field goal at 7:07.

Oct. 14, 1996—Green Bay Packers 23, San Francisco 49ers 20, at Green Bay; 49ers win toss. D. Carter returns kickoff 23 yards to 49ers' 22. 49ers' drive to San Francisco 25. Howard makes fair catch of Thompson's punt at Packers' 44. Packers drive to 49ers' 35 where Jacke kicks 53-yard field goal at 3:41.

Oct. 27, 1996—Baltimore Ravens 37, St. Louis Rams 31, at Baltimore: Rams win toss. J. Thomas returns kickoff 17 yard to Rams' 17. Rams drive to Ravens' 15. F. Miller fumble in field goal formation recovered by S. Moore at Ravens' 17. Ravens drive to Baltimore 49 and turn ball over on downs. Rams drive to Ravens' 40 and turn ball over on downs. Testaverde throws 22-yard scoring pass to M. Jackson at 11.50.

Nov. 10, 1996—Dallas Cowboys 20, San Francisco 49ers 17, at San Francisco; Cowboys win toss. H. Walker returns kickoff 10 yards to Cowboys' 23. Cowboys drive to 49ers' 11 where Boniol kicks 29-yard field goal at 6:17.

Nov. 10, 1996—Arizona Cardinals 37, Washington Redskins 34, at Washington; Cardinals win toss. Blanton's kickoff is a touchback. Cardinals drive to Redskins' 15 where Butler misses 32-yard field goal. Redskins drive to Cardinals' 43 where Turk punts for touchback. L. Johnson fumble returned by Morrison to Cardinals' 27. Redskins drive to Cardinals' 31 where Blanton misses 48-yard field goal. Cardinals drive to Redskins' 15 where Butler kicks 32-yard field goal at 14:27.

Nov. 10, 1996—Tampa Bay Buccaneers 20, Oakland Raiders 17, at Tampa Bay; Buccaneers win toss. M. Marshall returns kickoff 15 yards to Bucs' 17. Bucs drive to Tampa Bay 36. T. Brown returns Barnhardt's punt four yards to Raiders' 22. Raiders drive to Oakland 25. M. Marshall returns Gossett's punt nine yards to Bucs' 39. Bucs drive to Raiders' 4 where Husted kicks 23-yard field goal at 11:56.

#Nov. 17, 1996—Minnesota Vikings 16, Oakland Raiders 13, at Oakland: Raiders win toss. Kaufman returns kickoff 32 yards to Raiders' 27. Raiders drive to Oakland 46 where Gossett punts to Vikings' 17. Vikings drive to Raiders' 12 where Sisson kicks 31-yard field goal at 11:53.

Nov. 24, 1996—Jacksonville Jaguars 28, Baltimore Ravens 25, at Baltimore; Jaguars win toss. Jordon returns kickoff 16 yards to Jaguars' 30. Jaguars drive to Jacksonville 37. Barker's punt is downed at Ravens' 6. Ravens drive to Jaguars' 37 where Pritchett recovers Byner's fumble. Jaguars drive to Ravens' 15 where Hollis kicks 34-yard field goal at 9:06.

Nov. 24, 1996—San Francisco 49ers 19, Washington Redskins 16, at Washington; 49ers win toss. D. Carter returns kickoff 20 yards to 49ers' 32. 49ers drive to Redskins' 20 where Wilkins kicks 38-yard field goal at 3:24.

Dec. 1, 1996—Indianapolis Colts 13, Buffalo Bills 10, at Indianapolis; Bills win toss. Moulds returns kickoff 26 yards to Bills 25. Bills drive to Buffalo 49. Stock returns Mohr's punt one yard to Colts' 16. Colts drive to Bills' 32 where Blanchard kicks 49-yard field goal at 10:46.

Aug. 31, 1997—Tennessee Oilers 24, Oakland Raiders 21, at Ten-

nessee; Oilers win toss. Gray returns kickoff 32 yards to Tennessee 33. Oilers drive to Tennessee 38. Roby's punt is downed at the Oakland 33. Raiders drive to Oakland 32. Gray returns Araguz punt to Tennessee 35. Oilers drive to Oakland 15 where Del Greco kicks 33-yard field goal at 6:57.

Sept. 7, 1997—Miami Dolphins 16, Tennessee Oilers 13, at Miami; Dolphins win toss. Spikes returns kickoff 48 yards to Tennessee 45. Dolphins drive to Tennessee 11 where Mare kicks 29-yard field goal at 2:15.

#Sept. 7, 1997— Arizona Cardinals 25, Dallas Cowboys 22, at Arizona; Cowboys win toss. Walker returns kickoff 21 yards to Dallas 25. Cowboys drive to Arizona 43. Gowin punts 43 yards for a touchback. Cardinals drive to Dallas 44. Graham fumbles. Cowboys drive to Arizona 42. Williams fumbles. Cardinals drive to Dallas 3 where Butler kicks 20-yard field goal at 8:30.

Sept. 14, 1997—Washington Redskins 19, Arizona Cardinals 13, at Washington; Cardinals win toss. K. Williams returns kickoff 27 yards to Arizona 34. Cardinals drive to Arizona 40. McElroy fumbles. Redskins drive to Arizona 40. Westbrook catches 40-yard touchdown pass from Frerotte at 1:36.

#Sept. 14, 1997—New England Patriots 27, New York Jets 24, at New England; Patriots win toss. Hall's kickoff is a touchback. Patriots drive to New England 15. Bledsoe pass intercepted by O. Smith. Jets drive to New York 46. Hansen punts 47 yards. Meggett returns to New England 21. Patriots drive to New York 17 where Vinatieri kicks 34-yard field goal at 8:03.

Sept. 28, 1997—Kansas City Chiefs 20, Seattle Seahawks 17, at Kansas City; Seahawks win toss. Broussard returns kickoff 12 yards to Seattle 14. Seahawks drive to Seattle 17. Vanover returns Tuten punt 8 yards to Kansas City 26. Chiefs drive to Seattle 44. Aguiar punt downed at Seattle 11. Seahawks drive to Seattle 26. Moon pass intercepted by Woods and returned 13 yards to 50. Chiefs drive to Seattle 23 where Stoyanovich kicks 41-yard field goal at 13:04.

Oct. 19, 1997—Philadelphia Eagles 13, Arizona Cardinals 10, at Philadelphia: Cardinals win toss. K. Williams returns kickoff 28 yards to Arizona 42. Cardinals drive to Philadelphia 48. Feagles punts 48 yards for touchback. Eagles drive to Arizona 7 where Boniol kicks 24-yard field goal at 4:02.

Oct. 19, 1997—New York Giants 26, Detroit Lions 20, at Detroit; Giants win toss. Pegram returns kickoff 16 yards to New York 18. Giants drive to New York 32. Calloway catches 68-yard touchdown pass from Kanell at 1:40.

Oct. 26, 1997—Denver Broncos 23, Buffalo Bills 20, at Buffalo; Broncos win toss and elects to kickoff. Holmes returns kickoff 20 yards to Buffalo 25. Bills drive to Buffalo 23. Mohr punt downed at Denver 40. Broncos drive to Buffalo 48. Rouen punt downed at Buffalo 1. Bills drive to Buffalo 20. Gordon returns Mohr punt to Denver 42. Broncos drive to Buffalo 15 where Elam kicks 33-yard field goal at 13:04.

Oct. 26, 1997—Pittsburgh Steelers 23, Jacksonville Jaguars 17, at Pittsburgh; Steelers win toss. Coleman returns kickoff 23 yards to Pittsburgh 23. Steelers drive to Jacksonville 17. Bettis catches 17-yard touchdown pass from Stewart at 3:47.

Oct. 27, 1997—Chicago Bears 36, Miami Dolphins 33, at Miami; Dolphins win toss. McPhail returns kickoff 23 yards to Miami 27. Dolphins drive to Miami 36. Kidd punts out of bounds at Chicago 19. Bears drive to the Chicago 39. Sauerbrun punt out of bounds at Miami 27. Reeves recovers Marino fumble at Miami 17. Bears drive to Miami 17 where Jaeger kicks 35-yard field goal at 9:25.

Nov. 2, 1997—New York Jets 19, Baltimore Ravens 16, at New York; Jets win toss. Stover's kickoff is a touchback. Jets drive to Baltimore 20 where Hall kicks 37-yard field goal at 4:58.

Nov. 16, 1997—Philadelphia Eagles 10, Baltimore Ravens 10, at Baltimore; Eagles win toss. Stover's kickoff is a touchback. Eagles drive to Philadelphia 19. Hutton punts 36 yards to Baltimore 45. Ravens drive to Baltimore 36 where Eagles take over on downs. Eagles drive to Baltimore 33 where Ravens take over on downs. Ravens drive to Baltimore 37. Montgomery punts 55 yards, and Solomon returns to Philadelphia 22. Eagles drive to Philadelphia 16. Hutton punts 41 yards, and Roe returns to Baltimore 46. Ravens







drive to Philadelphia 35 where Stover's 53-yard field-goal attempt is no good. Eagles drive to Baltimore 22 where Boniol's 40-yard field-goal is no good as time expires.

Nov. 16, 1997—New Orleans Saints 20, Seattle Seahawks 17, at New Orleans: Seahawks win toss. Brien's kickoff is a touchback. Seahawks start at Seattle 20 where Moon's pass intercepted by Tubbs who returns 15 yards to Seattle 20. Saints Brien kicks 38-yard field goal at 17 seconds.

#Nov. 23, 1997-New York Giants 7, Washington Redskins 7, at Washington; Redskins win toss. Davis returns kickoff 28 yards to Washington 39. Redskins drive to Washington 36 where Hostetler's pass intercepted by Sehorn who returns minus-2 yards before lateralling to Wooten who returns 5 yards to New York 41. Giants drive to New York 26 where Maynard punts 37 yards to Washington 37. Redskins drive to New York 39 where Hostetler fumble is recovered by Harris at New York 40. Giants drive to New York 43 where Maynard punts 57 yards for a touchback. Washington drives to New York 41. Giants take over on downs at New York 40. Giants drive to Washington 36 where Daluiso's 54-yard field-goal attempt is no good. Redskins drive to Washington 45 where Hostetler's pass intercepted by Sparks at New York 49. Giants drive to Washington 36 where Maynard punts 36 yards for a touchback. Redskins drive to New York 36 where Blanton's 54-yard field-goal attempt is no good. Giants drive to New York 45 where Kanell's pass intercepted by Patton who laterals to Pounds who returns 11 yards to Washington 24 as time

Nov. 30, 1997—Pittsburgh Steelers 26, Arizona Cardinals 20, at Arizona; Cardinals win toss. K. Williams returns kickoff 11 yards to Arizona 23. Cardinals drive to Arizona 18 where Feagles punts 43 yards. Hawkins returns punt 9 yards to Pittsburgh 48. Steelers drive to Arizona 10 where Bettis scores on a 10-yard touchdown run at 5:34

Dec. 13, 1997—Pittsburgh 24, New England 21, at New England; Steelers win toss. Coleman returns kickoff 19 yards to Pittsburgh 26. Steelers drive to New England 13 where Johnson kicks a 31-yard field goal at 4:43.

Sept. 6, 1998—San Francisco 49ers 36, New York Jets 30, at San Francisco; Jets win toss. Richey's kickoff is a touchback. Jets drive to New York 11. Gallery punts 48 yards. McQuarters returns to New York 43. 49ers drive to New York 44. Howard punts 23 yards to New York 21. Johnson calls fair catch. Jets drive to New York 47. Gallery's 49-yard punt downed at San Francisco 4. Hearst runs for a 96-yard touchdown at 4:08.

Sept. 13, 1998—Cincinnati Bengals 34, Detroit Lions 28, at Detroit; Lions win toss. Johnson's kickoff is a touchback. Lions drive to Detroit 47 where Mitchell's pass is intercepted by Sawyer and returned for a 58-yard touchdown at 2:06.

Sept. 27, 1998—New Orleans Saints 19, Indianapolis Colts 13, at Indianapolis; Saints win toss. Gardocki's kickoff is returned by Ismail to New Orleans 28. Saints drive to New Orleans 30. Royals punts 64 yards. Poole returns to Indianapolis 12. Colts drive to Indianapolis 20. Gardocki punts 58 yards. Hastings returns to New Orleans 29. Saints drive to New Orleans 32. Royals punts 59 yards. Punt downed at Indianapolis 9. Colts drive to Indianapolis 44 where Manning's pass is intercepted by Drakeford and returned to Indianapolis 36. Saints drive to Indianapolis 33. Wuerffel throws 33-yard touchdown pass to Cleeland at 6:10.

Oct. 25, 1998—Miami Dolphins 12, New England Patriots 9, at Miami; Dolphins win toss. Vinatieri's kickoff is returned by Avery to Miami 15. Dolphins drive to New England 26 where Mare kicks 43-yard field goal at 4:36.

+Nov. 26, 1998—Detroit Lions 19, Pittsburgh Steelers 16, at Detroit; Lions win toss. Johnson's kickoff is returned by Fair to Detroit 35. Lions drive to Pittsburgh 24 where Hanson kicks 42-yard field goal at 2:52

Dec. 6, 1998—San Francisco 49ers 31, Carolina Panthers 28, at Carolina; Panthers win toss. Richey's kickoff is returned by Floyd to Carolina 36. Panthers drive to Carolina 38 where Beuerlein's fumble is recovered by Doleman at Carolina 30. 49ers drive to Carolina 5 where Richey kicks 23-yard field goal at 4:16.

Dec. 13, 1998—Arizona Cardinals 20, Philadelphia Eagles 17, at Philadelphia; Cardinals win toss. Boniol's kickoff is returned by Metcalf to Arizona 28. Cardinals drive to Philadelphia 15 where Jacke kicks 32-yard field goal at 4:30.

Sept. 12, 1999—Dallas Cowboys 41, Washington Redskins 35, at Washington: Redskins win toss. Gowin's kickoff is returned by B. Mitchell to Washington 24. Redskins drive to Washington 47. M. Turk punts 48 yards. Punt downed at Dallas 5. Cowboys drive to Dallas 24. Alkman passes 76-yard touchdown to R. Ismail at 4:09.

Oct. 3, 1999—Baltimore Ravens 19, Atlanta Falcons 13, at Atlanta; Falcons win toss. Stover's kickoff is returned by Oliver to Atlanta 18. Falcons drive to Atlanta 23. Stryzinski punts 41 yards, out of bounds at Baltimore 36. Baltimore drives to Baltimore 46. Case passes 54-yard touchdown to Armour at 2:29.

Oct. 31, 1999—New York Giants 23, Philadelphia Eagles 17, at Philadelphia; Giants win toss. Akers' kickoff is returned by Levingston to New York 27. New York drives to Giants 31. Maynard punts 43 yards to Philadelphia 26. Rossum returns to Eagles 28. Pederson drives to New York 45. Pederson's pass is intercepted by Strahan at Philadelphia 44. Giants' Peter batted ball up in the air as Pederson backpedaled. Strahan for 44 yards and touchdown at 4:24

Nov. 14, 1999—Minnesota Vikings 27, Chicago Bears 24, at Chicago; Vikings win toss. Boniol kicks to Minnesota 2, Williams touchback. Minnesota starts from own 20. George's pass is intercepted by Harris at Minnesota 29 for -1 yard. Chicago starts at Minnesota 29 and moves to Minnesota 23. Boniol's 41-yard field goal is no good. Minnesota starts from own 31 and drives to Chicago 20. Anderson kicks 38-yard field goal at 9:02.

Nov. 21, 1999—Chicago Bears 23, San Diego Chargers 20, at San Diego; Bears win toss. Chicago starts from own 22. Miller completes four consecutive passes and Bears drive to San Diego 22. Enis rushes twice to San Diego 19. Boniol kicks 36-yard field goal at 4-58.

Nov. 22, 1999—Denver Broncos 27, Oakland Raiders 21, at Denver; Broncos win toss. Denver starts from own 33 and drives to Broncos' 35. Rouen punts 46 yards to Oakland 19. Oakland starts at own 19 and drives to Raiders' 25. Gannon fumbles and Broncos' Pryce recovers at Oakland 25. Denver running back Gary scores on 24-yard run at 2:40.

Nov. 28, 1999—Washington Redskins 20, Philadelphia Eagles 17, at Washington: Redskins win toss. Akers' kickoff is returned by Thrash for 48 yards to Philadelphia 46. Johnson completes 20-yard pass to Connell to Philadelphia 26. Johnson completes 9-yard pass to Mitchell to Philadelphia 9. Mitchell runs for seven yards to Philadelphia 2. On third down, Washington attempts field goal from Philadelphia 2. Johnson fumbles and recovers at Philadelphia 9. Conway kicks 27-yard field goal at 4:34.

Dec. 19, 1999—Denver Broncos 36, Seattle Seahawks 30, at Denver; Broncos win toss. Peterson kicks to Denver 8. Watson returns kick to Denver 27 for 19 yards. Broncos do not convert a first down. Rouen punts 46 yards, out of bounds at Seattle 25. Kitna passes to Dawkins for 17 yards at Seattle 47. Watters runs for 6 yards to Denver 47. Kitna sacked for 11-yard loss by Crockett. Kitna fumbles, forced by Crockett, recovered by Cadrez at Seattle 37. Cadrez for 37 yards and touchdown at 2:34.

Dec. 26, 1999—Buffalo Bills 13, New England Patriots 10, at New England; Patriots win toss. New England's Vinatieri misses 44-yard field goal from Buffalo 26. Buffalo takes over at Bills 34. Flutie passes to Moulds to New England 21 for 17 yards. Moulds fumbles, recovered by Bruschi at Patriots 21. New England drives to own 34. Johnson punts from New England 34 to Buffalo 42. Flutie passes to Price for 7 yards to New England 44. Flutie passes to Moulds for 11 yards to New England 27. Thomas runs for 9 yards to New England 6. Christie kicks 23-yard field goal at 13:12.

#Dec. 26, 1999—Washington Redskins 26, San Francisco 49ers 20, at San Francisco; Redskins win toss. Richey kicks to Washington 9, Thrash returns 13 yards to Washington 22. Johnson passes to Hicks for 25 yards to Washington 47. Centers runs for 12 yards to San Francisco 33. Johnson passes to Centers for 33 yards and



# **-**�

### **OVERTIME GAMES**

touchdown at 2:00

Jan. 2, 2000—Oakland Raiders 41, Kansas City Chiefs 38, at Kansas City: Raiders win toss. Baker kicks 69 yards from Kansas City 30 to Oakland 1 and out of bounds. Oakland starts at Raiders 40. Gannon passes to Dudley for 21 yards to Kansas City 40. Gannon passes to Brown at Kansas City 16 for 24 yards. Crockett runs to Kansas City 15 for 1 yard. Nedney kicks 33-yard field goal at 3:13. Sept. 10, 2000—Tennessee Titans 17, Kansas City Chiefs 14, at Tennessee; Titans win toss. Mason returns kickoff 28 yards to Tennessee 29. Face-mask penalty on Kansas City, 5 yards, enforced at 29. Titans drive to Kansas City 18 where Del Greco kicks 36-yard field goal at 2:58.

Oct. 1, 2000—Dallas Cowboys 16, Carolina Panthers 13, at Carolina; Cowboys win toss. Tucker returns kickoff 20 yards to Dallas 26. Dallas drives to Carolina 6 where Seder kicks 24-yard field goal at 3-52

Oct. 1, 2000—Washington Redskins 20, Tampa Bay Buccaneers 17, at Washington; Redskins win toss. Thrash returns kickoff 32 yards to Washington 30. Washington gains five yards where Barnhardt punts 52 yards to Tampa Bay 13. Green returns for one yard Tampa Bay 14. Buccaneers gain one yard to Tampa Bay 15 where Royals punts 50 yards to Washington 35. Sanders returns punt 57 yards to Tampa Bay 8. Davis rushes three times and gets to Tampa Bay 2 where Husted kicks 20-yard field goal at 4:09.

Oct. 8, 2000—Oakland Raiders 34, San Francisco 49ers 28, at San Francisco: Raiders win toss. Dunn returns kickoff 20 yards to Oakland 19. Raiders drive to San Francisco 17 where Janikowski misses 35-yard field-goal attempt wide right. San Francisco drives to Oakland 11 where Richey's 29-yard field-goal attempt is blocked by Dorsett. Raiders recover at Oakland 16. Oakland drives to San Francisco 31 where Gannon passes to Brown for 31-yard touchdown at 10-15.

Oct. 15, 2000—Buffalo Bills 27, San Diego Chargers 24, at Buffalo; Bills win toss. Bills drive to Buffalo 47. Mohr punts 42 yards to San Diego 11. Chargers drive to San Diego 38 where Harbaugh is intercepted at Buffalo 41. Flutie in for injured Johnson. Bills drive to San Diego 28. Christie kicks 46-yard field goal at 8:26.

Oct. 23, 2000—New York Jets 40, Miami Dolphins 37, at New York; Dolphins win toss. Marion returns kickoff 31 yards to Miami 37. Fielder is intercepted at Miami 46 by Coleman, who returns ball to 39 where he fumbles. Gadsden recovers ball for Dolphins and runs out of bounds at Miami 34. Dolphins drive to New York 43 where Fiedler is intercepted again by Coleman at the Jets 34. Jets drive to Miami 23 where Hall kicks 40-yard field goal at 6:47.

Oct. 29, 2000—Jacksonville 23, Dallas Cowboys 17, at Dallas; Jaguars win toss. Stith returns kickoff 24 yards to Jacksonville 34. Jaguars drive to Dallas 37 where Brunell passes to Whitted for a 37yard touchdown at 3:02.

Nov. 5, 2000—Buffalo Bills 16, New England Patriots 13, at New England; Patriots win toss. Faulk returns kickoff 38 yards to New England 43. Penalty on New England for offensive holding, 10 yards, enforced at New England 33. Patriots lose one yard on three plays. Johnson punts 43 yards to Buffalo 35. Bills drive to New England 13 where Christie kicks 32-yard field goal at 4:21.

Nov. 5, 2000—Philadelphia Eagles 16, Dallas Cowboys 13, at Philadelphia; Eagles win toss. Mitchell returns kickoff 30 yards to Philadelphia 34. Eagles drive to Dallas 36 where McNabb is intercepted by Wortham at Dallas 30. Wortham returns interception to Dallas 31. Cowboys drive to Dallas 48 where Thomas fumbles. Recovered by Hauck at Dallas 48. Eagles drive to Dallas 13 where Akers kicks 32-yard field goal at 7:52.

Nov. 6, 2000—Green Bay Packers 26, Minnesota Vikings 20, at Green Bay; Packers win toss. Rossum returns kickoff 13 yards to Green Bay 18. Packers drive to Minnesota 43 where Favre passes to Freeman for a 43-yard touchdown at 3:27.

Nov. 12, 2000—Philadelphia Eagles 26, Pittsburgh Steelers 23, at Pittsburgh; Eagles win toss. Mitchell returns kickoff 24 yards to Philadelphia 37. Eagles drive to Pittsburgh 24 where Akers kicks 42-yard field goal at 4:09.

Dec. 17, 2000-New England Patriots 13, Buffalo Bills 10, at Buf-

falo; Bills win toss and elect to defend the South goal. Patriots elect to receive. Jackson returns kickoff 38 yards to New England 48. Patriots drive to Buffalo 31 where they turn the ball over on downs. Bills drive to New England 12 where Christie's 30-yard field goal attempt is blocked by Eaton. Patriots recover at New England 11. Patriots drive to Buffalo 6 where Vinatieri kicks 24-yard field goal at 14:37.

Dec. 24, 2000—Green Bay Packers 17, Tampa Bay Buccaneers 14, at Green Bay; Packers win toss. Rossum returns kickoff 29 yards to Green Bay 38. Packers drive to Tampa Bay 4 where Longwell kicks 22-yard field goal at 6:28.

Sept. 9, 2001—St. Louis Rams 20, Philadelphia Eagles 17, at Philadelphia; Eagles win toss. Wilkins' kickoff is a touchback. Eagles drive to Philadelphia 30. Landeta punts 34 yards to St. Louis 36. Rams drive to Philadelphia 8. Wilkins kicks 26-yard field goal at 7:56. Sept. 9, 2001—San Francisco 49ers 16, Atlanta Falcons 13, at San Francisco: 49ers win toss. Feely's kickoff is a touchback. 49ers drive to Atlanta 6. Cortez kicks 24-yard field goal at 4:04.

Oct. 14, 2001—New England Patriots 29, San Diego Chargers 26, at New England; Chargers win toss. Jenkins returns kickoff 39 yards to San Diego 40. Chargers drive to San Diego 45. Bennett punts 32 yards to New England 23. Patriots drive to San Diego 26. Vinatieri kicks 44-yard field goal at 4:00.

Oct. 14, 2001—San Francisco 49ers 37, Atlanta Falcons 31, at Atlanta; 49ers win toss. Sutherland returns kickoff 24 yards to San Francisco 24. 49ers drive to Atlanta 14. Garcia fumbles, Hall recovers at Atlanta 16. Falcons drive to Atlanta 23. Mohr punts 44 yards to San Francisco 33. Garcia throws 52-yard touchdown to Owens at 8:34.

Oct. 14, 2001—Tennessee Titans 31, Tampa Bay Buccaneers 28, at Tennessee; Buccaneers win toss. D. Smith returns kickoff 17 yards to Tampa Bay 18. Buccaneers forced back to Tampa Bay 9. Royals punts 45 yards to Tennessee 46. Titans drive to Tampa Bay 32. Nedney kicks 49-yard field goal at 1:52.

Oct. 21, 2001—Washington Redskins 17, Carolina Panthers 14, at Washington; Redskins win toss. Bates returns kickoff 17 yards to Washington 14. Redskins drive to Carolina 5. Conway kicks 23-yard field goal at 1:47.

Oct. 28, 2001—Chicago Bears 37, San Francisco 49eres 31, at Chicago; 49ers win toss. Edinger's kickoff is a touchback. M. Brown intercepts Garcia pass and returns it 33 yards for touchdown at 16 seconds.

Nov. 4, 2001—Chicago 27, Cleveland Browns 21, at Chicago; Bears win toss. L. Johnson returns kickoff 31 yards to Chicago 32. Bears drive to Chicago 40. Maynard punts 52 yards to Cleveland 8. M. Brown intercepts Couch pass and returns it 16 yards for touchdown at 2:50.

Nov. 4, 2001—New York Giants 27, Dallas Cowboys 24, at New York: Cowboys win toss. Swinton returns kickoff 21 yards to Dallas 29. Cowboys drive to New York 48. Knorr punts 33 yards to New York 15. Giants drive to Dallas 24. Andersen kicks 42-yard field goal at 7:12.

Nov. 11, 2001—Pittsburgh Steelers 15, Cleveland Browns 12, at Cleveland; Steelers win toss. T. Edwards returns kickoff 21 yards to Pittsburgh 28. Steelers drive to Cleveland 14. Brown kicks 32-yard field goal at 5:22.

Nov. 18, 2001—San Francisco 49ers 25, Carolina Panthers 22, at Carolina; 49ers win toss. Sutherland returns kickoff 24 yards to San Francisco 26. 49ers drive to Carolina 8. Cortez kicks 26-yard field goal at 4:41.

Dec. 2, 2001—Arizona Cardinals 34, Oakland Raiders 31, at Oakland; Raiders win toss. Gramatica's kickoff is a touchback. Raiders drive to Oakland 40. Lechler punts 37 yards to Arizona 23. Cardinals drive to Arizona 48. Stanley punts 29 yards to Oakland 23. Woods recovers Dunn fumble on Oakland 25. Arizona drives to Oakland 18. Gramatica kicks 36-yard field goal at 7:29.

Dec. 2, 2001—Seattle Seahawks 13, San Diego Chargers 10, at Seattle; Seahawks win toss. Rogers returns kickoff 33 yards to Seattle 32. Seahawks drive to San Diego 6. Lindell kicks 24-yard field goal at 6:23.

2023 NFL Record & Fact Book





Dec. 2, 2001—Tampa Bay Buccaneeres 16, Cincinnati Bengals 13, at Cincinnati, Buccaneers win toss. F. Murphy returns kickoff 20 yards to Tampa Bay 38. Buccaneers drive to Cincinnati 35. Royals punts 31 yards to Cincinnati 4. Lynch recovers Dillon fumble on Cincinnati 3. Gramatica kicks 21-yard field goal at 5:06.

Dec. 16, 2001—Kansas City Chiefs 26, Denver Broncos 23, at Kansas City; Broncos win toss. Carter returns kickoff 24 yards to Denver 41. Broncos drive to Denver 35. Rouen punts 35 yards to Kansas City 30. Chiefs drive to Denver 23. T. Peterson misses 41-yard field-goal attempt. Broncos drive to Denver 32. Rouen punts 38 yards to Kansas City 30. Chiefs drive to Denver 14. T. Peterson kicks 32-yard field goal at 9:04.

Dec. 16, 2001—New England Patriots 12, Buffalo Bills 9, at Buffalo; Bills win toss. Bryson returns kickoff 23 yards to Buffalo 28. Bills drive to Buffalo 48. Moorman punts 52 yards to end zone. Patriots drive to Buffalo 5. Vinatieri kicks 23-yard field goal at 5:45.

Dec. 30, 2001—Cincinnati Bengals 26, Pittsburgh Steelers 23, at Cincinnati: Steelers win toss. Geason returns kickoff and laterals to Logan who carries ball 9 yards to Pittsburgh 38. Steelers drive to Cincinnati 39. Miller punts 38 yards to Cincinnati 1. Bengals drive to Pittsburgh 13. Rackers kicks 31-yard field goal at 10:52.

Sept. 8, 2002—New York Jets 37, Buffalo Bills 31, at Buffalo; Jets win toss. Morton returns kickoff 96 yards for touchdown at 14 seconds.

Sept. 8, 2002—Green Bay Packers 37, Atlanta Falcons 34, at Green Bay; Packers win toss. J. Walker returns kickoff 26 yards to Green Bay 34. Packers drive to Atlanta 39. Bidwell punts 27 yards to Atlanta 12. Falcons drive to Atlanta 14. Mohr punts 46 yards to Green Bay 40. Packers drive to Atlanta 19. Longwell kicks 34-yard field goal at 9:40.

Sept. 8, 2002—New Orleans Saints 26, Tampa Bay Buccaneers 20, at Tampa Bay: Tampa Bay wins toss. Stecker returns kickoff 31 yards to Tampa Bay 42. Buccaneers drive to New Orleans 39. Tupa punts 39 yards into end zone. Saints drive to New Orleans 20. Williams returns Johnson's punt 4 yards to Tampa Bay 46. Buccaneers drive to Tampa Bay 48. Tupa punts 52 yards into end zone. Saints drive to New Orleans 41. Williams returns Johnson's punt 4 yards to Tampa Bay 6. Buccaneers drive to Tampa Bay 5. Tupa pass intercepted by Allen in Tampa Bay end zone at 12:01.

Sept. 15, 2002—Buffalo Bills 45, Minnesota Vikings 39, at Minnesota: Buffalo wins toss. Rodgers returns kickoff 22 yards to Buffalo 22. Bills drive to Buffalo 48. Moorman punts 27 yards, downed at Minnesota 25. Vikings drive to Minnesota 32. Richardson punts 45 yards. Downed at Buffalo 23. Bills drive to Minnesota 26. Hollis' 44-yard field-goal attempt is no good. Vikings take over on Minnesota 35. Drive to Minnesota 41. Richardson punts 52 yards. Returned by Rogers 16 yards to Buffalo 24. Bills drive to Minnesota 48. Bledsoe throws 48-yard pass to Price for touchdown at 10:12.

Sept. 22, 2002—Cleveland Browns 31, Tennessee Titans 28, at Tennessee: Cleveland wins toss. White returns kickoff 6 yards to Cleveland 26. Browns drive to Tennessee 15. Dawson kicks 33-yard field goal at 4:09.

Sept. 22, 2002—New England Patriots 41, Kansas City Chiefs 38, at New England; New England wins toss. Branch returns kickoff 30 yards to New England 30. Patriots drive to Kansas City 17. Vinatieri kicks 35-yard field goal at 4:36.

Sept. 29, 2002—Buffalo Bills 33, Chicago Bears 27, at Buffalo; Chicago wins toss. Johnson returns kickoff 19 yards to Chicago 20. Bears drive to Chicago 25. Maynard punts 31 yards to Buffalo 44. Fair catch by Mannelly. Buffalo drives to Chicago 26. Bledsoe throws 26-yard pass to Henry for touchdown at 2:48.

Sept. 29, 2002—Pittsburgh Steelers 16, Cleveland Browns 13, at Pittsburgh: Pittsburgh wins toss. Mays returns kickoff 32 yards to Pittsburgh 32. Maddox's pass intercepted by Davis at Pittsburgh 34. returned for no gain. Cleveland drives to Pittsburgh 27. Dawson's 45-yard field-goal attempt no good, tipped at line of scrimmage by Flowers. Steelers take over at Pittsburgh 35. Steelers drive to Cleveland 6, and 24-yard field-goal attempt by Peterson blocked by McKinley, recovered by Peterson, fumbles, recovered by Fiala. Peterson's 31-yard field goal is good at 6:58.

Oct. 20, 2002—Denver Broncos 37, Kansas City Chiefs 34, at Denver; Denver wins toss. Kasper returns kickoff 15 yards to Denver 24. Broncos drive to Denver 33. Rouen punts 43 yards to Kansas City 24. Hall returns punt 13 yards to Kansas City 37. Chiefs drive to Kansas City 43. Stryzinski's punt is blocked and recovered by Burns at Kansas City 32. Denver drives to Kansas City 7. Elam's 25-yard field qoal is good at 2:52.

Oct. 20, 2002—Detroit Lions 23, Chicago Bears 20, at Detroit; Detroit wins toss. Edinger's kickoff goes out of bounds at Detroit 2. Lions take over at Detroit 40. Lions drive to Chicago 30. Hanson's 48-yard field goal is good at 4:42.

Oct. 20, 2002—San Diego Chargers 27, Oakland Raiders 21, at Oakland; San Diego wins toss. Chargers start at San Diego 20 after touchback. Chargers drive to Oakland 19. Tomlinson runs 19 yards for touchdown at 3:33.

Oct. 20, 2002—Arizona Cardinals 9, Dallas Cowboys 6, at Arizona; Dallas wins toss. Swinton returns kickoff 26 yards to Dallas 24. Cowboys drive to Dallas 29. Knorr punts 45 yards to Arizona 26. Jackson returns 5 yards to Arizona 31. Cardinals drive to Dallas 38. Player punts 38 yards into end zone. Cowboys take over at Dallas 20. Cowboys drive to Arizona 49. Knorr punts 31 yards to Arizona 18. Fair catch by Jackson. Cardinals drive to Dallas 22. Gramatica's 40-yard field goal is good at 11:45.

Nov. 3, 2002—San Francisco 49ers 23, Oakland Raiders 20, at Oakland; San Francisco wins toss. Janikowski's kickoff returned to SF 22 by J. Williams. 49ers drive to Oakland 5. Cortez's 23-yard field goal at 8:41.

Nov. 10, 2002—Atlanta Falcons 34, Pittsburgh Steelers 34, at Pittsburgh; Pittsburgh wins toss. Touchback on Feely kickoff. Pittsburgh starts at own 20, drives to Atlanta 30. Peterson's 48-yard fieldgoal attempt blocked by Finneran. Atlanta takes over at own 47, drives to Atlanta 33. Mohr punts 47 yards to Randle EI, who returns to Pittsburgh 18. Steelers drive to Atlanta 33. Miller punts 22 yards to Atlanta 12, no return. Falcons drive to Atlanta 23. Mohr punts 52 yards. Randle EI returns 1 yard to Pittsburgh 26. Steelers drive to Pittsburgh 44. Maddox intercepted by Mathis at Atlanta 43. Mathis returns to Pittsburgh 44. Atlanta drives to Pittsburgh 37. Feely's 56-yard field-goal attempt blocked by Farrior. Pittsburgh takes over on own 49. Maddox pass to Burress downed at Atlanta 1 as time

Nov. 17, 2002—San Diego Chargers 20, San Francisco 49ers 17, at San Diego; San Diego wins toss. Jenkins returns Cortez kickoff 39 yards to San Diego 38. Chargers drive to San Diego 38. Bennett punts 47 yards to San Francisco 15. Williams returns 9 yards to San Francisco 24. 49ers drive to San Diego 23. Cortez's 41-yard fieldgoal attempt is no good. San Diego takes over on San Diego 31. Chargers drive to San Francisco 22. Christie's 40-yard field goal is good at 10:49.

Nov. 24, 2002—Chicago Bears 20, Detroit Lions 17, at Chicago; Detroit wins toss. Elects to defend the north goal. Hanson kicks 72 yards. Kick returned 37 yards to Chicago 35. Chicago drives to Detroit 22. Edinger's 40-yard field-goal attempt is good at 6:02.

#Nov. 24, 2002—Indianapolis Colts 23, Denver Broncos 20, at Denver; Indianapolis wins toss. Knorr kicks 66 yards. Returned by Walters 28 yards to Indianapolis 32. Colts drive to Denver 33. Vanderjagt's 51-yard field-goal attempt is good at 5:38.

Dec. 1, 2002—Atlanta Falcons 30, Minnesota Vikings 24, at Minnesota; Minnesota wins toss. Feely kicks 60 yards. Returned by Carter 10 yards to Minnesota 20. Vikings drive to Minnesota 11. Richardson punts 47 yards to Atlanta 42. Returned by Rossum 10 yards to Minnesota 48. Falcons drive to Minnesota 46. Vick runs 46 yards for touchdown at 2:25.

Dec. 1, 2002—Tennessee Titans 32, New York Giants 29, at New York: New York wins toss. Nedney kicks 68 yards. Returned by Joyce 38 yards to New York 40. Giants drive to New York 46. Allen punts 34 yards to Tennessee 20. Fair catch by O'Leary. Titans drive to New York 20. Nedney's 38-yard field goal good at 5:00.

Dec. 1, 2002—San Diego Chargers 30, Denver Broncos 27, at San Diego; Denver wins toss. Christie kicks 65 yards. Droughns returns 27 yards to Denver 32. Broncos drive to Denver 23. Knorr



# -

### **OVERTIME GAMES**

punts 36 yards to San Diego 41. Fair catch by Dwight. Chargers drive to Denver 19. Christie's 38-yard field-goal attempt blocked. Denver takes over on own 27. Broncos drive to San Diego 34. Elam's 53-yard field-goal attempt is no good. San Diego takes over on own 43. Chargers drive to Denver 9. Christie's field goal is good from 27 yards at 11:59.

Dec. 8, 2002—Arizona Cardinals 23, Detroit Lions 20, at Arizona; Arizona wins toss. Hanson kicks 64 yards. Kasper returns 19 yards to Arizona 30. Cardinals drive to Detroit 24. Gramatica's 42-yard field-goal attempt is good at 4:12.

Dec. 15, 2002—Seattle Seahawks 30, Atlanta Falcons 24, at Atlanta; Atlanta wins toss. Lindell kicks 69 yards. Returned 17 yards to Atlanta 18 by Rossum. Atlanta drives to Seattle 18. Feely's 36-yard field-goal attempt wide right. Seattle takes over at own 26. Seahawks drive to Atlanta 27. Alexander runs 27 yards for a touchdown at 10.36

Dec. 29, 2002—New York Giants 10, Philadelphia Eagles 7, at N.Y. Giants; Philadelphia wins toss. Bryant kicks 57 yards. Returned by Mitchell 32 yards to Philadelphia 45. Eagles drive to mid-field. Feeley's pass intercepted by Williams at New York 37, returned for no gain. Giants drive to Philadelphia 22. Bryant's 39-yard field-goal attempt is good at 5:10.

Dec. 29, 2002—New England Patriots 27, Miami Dolphins 24, at New England; New England wins toss. Mare kicks 68 yards out of bounds. Patriots begin at own 40. New England drives to Miami 17. Vinatieri's 35-yard field goal is good at 2:03.

Dec. 29, 2002—Seattle Seahawks 31, San Diego Chargers 28, at San Diego; Seattle wins toss. Christie kicks 64 yards. Returned by Williams 26 yards to Seattle 32. Seahawks drive to San Diego 28. Hasselbeck's pass is intercepted by Molden at San Diego 20 and returned 1 yard to the 21. Chargers drive to San Diego 12. Bennett punts 48 yards to Seattle 40. Returned by Engram 8 yards to Seattle 48. Seahawks drive to San Diego 6. Lindell's 24-yard field goal is good at 9:58.

Sept. 14, 2003—St. Louis Rams 27, San Francisco 49ers 24, at St. Louis; Rams win the toss. Harris returns kick 42 yards to St. Louis 48. Rams drive to San Francisco 10. Wilkins kicks 28-yard field goal at 1-56.

Sept. 14, 2003—Carolina Panthers 12, Tampa Bay Buccaneers 9, at Tampa Bay; Panthers win toss. Touchback. Carolina starts at own 20, drives to own 37. Sauerbrun punts 45 yards to Tampa Bay 18. Buccaneers drive to Carolina 42. Tupa punts 34 yards to Carolina 8. Smith returns punt 52 yards to Tampa Bay 40. Panthers drive to Tampa Bay 29. Kasay kicks 47-yard field goal at 11:26.

\* Sept. 15, 2003—Dallas Cowboys 35, New York Giants 32, at New York; Cowboys win toss. Smith returns kickoff 21 yards to Dallas 29. Cowboys drive to Dallas 48. Gowin punts 32 yards to Giants 20. Giants drive to New York 15. Feagles punts 42 yards to Dallas 43. Cowboys drive to New York 6. Cundiff kicks 25-yard field goal at 9:04.

Sept. 21, 2003—New York Giants 24, Washington Redskins 21, at Washington; Giants win toss. Begin drive on New York 6 due to penalty on kickoff return. Giants drive to Washington 11. Bryant kicks 29-yard field goal at 4:15.

Sept. 28, 2003—Oakland Raiders 34, San Diego Chargers 31, at Oakland; Chargers win toss. Johnson returns kickoff to San Diego 24. Chargers drive to San Diego 36. Bennett punts 46 yards to Oakland 18. Raiders drive to Oakland 8. Lechler punts 49 yards to San Diego 43. Chargers drive to San Diego 39. Bennett punts to Oakland 8. Raiders drive to San Diego 28. Janikowski kicks 46-yard field goal at 9:59.

Oct. 5, 2003—Buffalo Bills 22, Cincinnati Bengals 16, at Buffalo; Bengals win toss. Begin drive on Cincinnati 20 after touchback. Bengals drive to Cincinnati 28. Harris punts 29 yards to Buffalo 43. Bills drive to Cincinnati 2. Henry scores on 2-yard touchdown run at 3:53.

Oct. 6, 2003—Indianapolis Colts 38, Tampa Bay Buccaneers 35, at Tampa Bay: Buccaneers win toss. Barlow returns kickoff 30 yards to Tampa Bay 30. Buccaneers drive to Indianapolis 41. Tupa punts to Indianapolis 13. Colts drive to Tampa Bay 11. Vanderjagt kicks 29-yard field goal at 11:13.

Oct. 12, 2003—Carolina Panthers 23, Indianapolis Colts 20, at Indianapolis; Panthers win toss. Smart returns kickoff to Carolina 27. Panthers drive to Indianapolis 30. Kasay kicks 47-yard field goal at 5:39

Oct. 12, 2003—Kansas City Chiefs 40, Green Bay Packers 34, at Green Bay; Chiefs win toss. Hall returns kick to Kansas City 29. Chiefs drive to Green Bay 30. Andersen misses 48-yard field goal (ball tipped at line). Packers take over possession at Green Bay 39. A. Green fumbles after eight-yard run. Chiefs recover at Kansas City 49. T. Green throws 51-yard touchdown pass to Kennison at 6:18.

Oct. 19, 2003—New England Patriots 19, Miami Dolphins 13, at Miami; Dolphins win toss. Rogers returns kickoff 24 yards to Miami 26. Dolphins drive to New England 17. Mare's 35-yard field-goal attempt no good. Patriots take over on New England 26. Patriots drive to New England 40. Walter punts to Miami 21. Returned by Rogers to Miami 30. Dolphins drive to Miami 45. Fiedler pass intercepted by Poole at New England 18. Brady passes 82 yards to Brown for touchdown at 9:15.

Oct. 26, 2003—Carolina Panthers 23, New Orleans Saints 20, at New Orleans; Saints win toss. Lewis returns kickoff 53 yards to Carolina 46. Saints drive to Carolina 37. McAllister fumbles on fourth-and-one. Panthers take over at Carolina 38 and drive to New Orleans 12. Kasay kicks 31-yard field goal at 4:36.

Oct. 26, 2003—Arizona Cardinals 16, San Francisco 49ers 13, at Arizona; Cardinals win toss. 49ers' Pochman kicks out of bounds. Cardinals take possession at Arizona 40 and drive to San Francisco 22. Duncan kicks 39-yard field goal at 4:59.

Nov. 2, 2003—New York Giants 31, New York Jets 28, at New York Jets; Giants win toss. Mitchell returns kick 26 yards to Giants 34. Giants drive to Jets 21. Conway misses 39-yard field-goal attempt. Jets take over on own 30. Drive to Giants 49. Stryzinski's punt returned by Mitchell two yards to Giants 18. Giants drive to own 35. Feagles' punt returned six yards by Moss to Jets 29. Jets drive to Giants 32. Brien's 51-yard field goal attempt is blocked by Allen. Giants take over on own 36, drive to Jets 11. Conway kicks 29-yard field goal at 14:56.

Nov. 9, 2003—New York Jets 27, Oakland Raiders 24, at Oakland; Jets win toss. Jordan returns kick 12 yards to New York 25. Jets drive to Oakland 21. Brien kicks 38-yard field goal at 5:56.

Nov. 16, 2003—Miami Dolphíns 9, Baltimore Ravens 6, at Miami; Dolphins win toss. Dolphins start at Miami 20 after touchback, drive to Baltimore 45. Turk punts 36 yards to Baltimore 9. Ravens drive to Baltimore 36. Lewis fumbles, recovered by Dolphins' Thomas. Dolphins drive to Baltimore 25. Mare kicks 43-yard field goal at 6:12.

Nov. 16, 2003—New Orleans Saints 23, Atlanta Falcons 20, at New Orleans; Saints win toss. Lewis returns kick 39 yards to New Orleans 38. Saints drive to New Orleans 40. McAllister fumbles on Atlanta 2 after 58-yard run. Ball recovered by Falcons' Stewart for touchback. Falcons drive to New Orleans 37. Feely's 54-yard fieldgoal attempt no good. Saints take over on New Orleans 45. Drive to Atlanta 18. Carney kicks 36-yard field goal at 3:59.

Nov. 23, 2003—New England Patriots 23, Houston Texans 20, at Houston; Texans win toss, take over possession at own 13 after penalty on Hollings' return. Patriots intercept Texans at Houston 23. Patriots drive to Houston 19. Vinatieris 37-yard field-goal attempt blocked. Texans take over at own 27, drive to New England 40. Stanley punts 31 yards to New England 9. Patriots drive to New England 4. Walter punts 31 yards to New England 35. Texans twice to New England 40. Stanley punts 26 yards to New England 14. Patriots drive to Houston 10. Vinatieri kicks 28-yard field goal at 14:19.

Nov. 23, 2003—Baltimore Ravens 44, Seattle Seahawks 41, at Baltimore: Seahawks win toss. Morris returns kick to Seattle 27. Seahawks drive to Seattle 30. Rouen punts 50 yards to Baltimore 20, returned 1 yard by Brightful to Baltimore 21. Ravens drive to Seattle 24. Stover kicks 42-yard field goal at 8:28.

Nov. 23, 2003—St. Louis Rams 30, Arizona Cardinals 27, at Arizona; Rams win toss. Harris returns kick to St. Louis 14. Rams drive to Arizona 31. Wilkins kicks 49-yard field goal at 3:38.

# Dec. 7, 2003—Atlanta Falcons 20, Carolina Panthers 14, at Atlanta; Panthers win toss. Smart returns kickoff 19 yards to Caroli-





na 22. Panthers drive to Carolina 29. Delhomme's pass intercepted by Mathis at Carolina 32 and returned for touchdown at 1:19.

Dec. 14, 2003—Denver Broncos 23, Cleveland Browns 20, at Cleveland; Browns win toss, start on Cleveland 20 after touchback. Browns drive to Cleveland 17. Gardocki punts 42 yards, returned by O'Neal 6 yards to Denver 47. Broncos drive to Cleveland 7. Elam kicks 25-yard field goal at 5:10.

Dec. 21, 2003—San Francisco 49ers 31, Philadelphia Eagles 28, at Philadelphia; Eagles win toss, start on Philadelphia 21 after penal-ty on Thrash's return. McNabb's pass intercepted by 49ers' Parrish and returned 29 yards to Philadelphia 4. On second down, Peterson kicks 22-yard field goal at 1:05.

# Dec. 28, 2003—Baltimore Ravens 13, Pittsburgh Steelers 10, at Baltimore; Steelers win toss. Mays returns kick to Pittsburgh 20. Steelers drive to Pittsburgh 27. Miller punts 43 yards, returned 6 yards by Brightful to Baltimore 36. Ravens drive to Pittsburgh 29. Stover kicks 47-yard field goal at 3:28.

Sept. 26, 2004—New Orleans Saints 28, St. Louis Rams 25, at St. Louis: Rams win the toss. Furrey returns kick 23 yards to St. Louis 32. Rams drive to own 41. Landeta punts 41 yards to New Orleans 18. Lewis returns punt 15 yards to New Orleans 33. Saints drive to St. Louis 13. Carney kicks 31-yard field goal at 7:04.

Oct. 10, 2004—Minnesota Vikings 34, Houston Texans 28, at Houston: Vikings win the toss. Burleson returns kick 29 yards to Minnesota 30. Vikings drive to own 35. Bennett punts 47 yards to Houston 18. Houston drives to own 38. Stanley punts 43 yards to Minnesota 19. Minnesota drives to the 50. Culpepper passes to Robinson for 50-yard touchdown at 7:55.

Oct. 10, 2004—St. Louis Rams 33, Seattle Seahawks 27, at Seattle; Rams win the toss. Harris returns kick 17 yards to St. Louis 29. Rams drive to own 48. Bulger passes to McDonald for 52-yard touchdown at 3:02.

Oct. 10, 2004—San Francisco 49ers 31, Arizona Cardinals 28, at San Francisco; 49ers win the toss. Jackson returns kick 14 yards to San Francisco 39. 49ers drive to Arizona 14. Peterson kicks 32-yard field goal at 3:23.

Oct. 24, 2004—Philadelphia Eagles 34, Cleveland Browns 31, at Cleveland: Eagles win the toss. Reed returns kick 27 yards to Philadelphia 30. Eagles drive to Cleveland 37. Johnson punts 47 yards for touchback. Cleveland drives to own 47. Frost punts 30 yards to Eagles 22. Philadelphia drives to Cleveland 32. Akers kicks 50-yard field goal at 9:58.

Nov. 14, 2004—Jacksonville Jaguars 23, Detroit Lions 17, at Jacksonville; Jaguars win the toss. Lewis returns kick 17 yards to the Jacksonville 24. Jaguars drive to the Detroit 38. Garrard passes to Smith for 38-yard touchdown at 5:28.

Nov. 14, 2004—Chicago Bears 19, Tennessee Titans 17, at Tennessee: Bears win the toss. Azumah returns kick 22 yards to Chicago 26. Bears drive to own 48. Maynard punts 43 yards to Tennessee. Fair catch by Mason. Volek sacked at Tennessee 0 and fumble is recovered by Miller who is tackled in the end zone for safety at 3:17. Nov. 14, 2004—Baltimore Ravens 20, New York Jets 17, at New York; Jets win the toss. Touchback. Jets drive to own 24. Gowin punts to Baltimore 35. Sams returns punt 9 yards to Baltimore 44. Ravens drive to own 49. Stewart punts 42 yards and ball is downed at the New York 9. Jets drive to own 16. Gowin punts 43 yards to Baltimore 41. Sams returns punt to Baltimore 44. Baltimore drives to New York 24. Stover kicks 42-yard field goal at 7:25.

Dec. 12, 2004—San Francisco 49ers 31, Arizona Cardinals 28, at Arizona; 49ers win the toss. Touchback. 49ers drive to Arizona 37. Lee punts to 34 yards and is downed at Arizona 3. Cardinals drive to own 7. Player punts 51 yards and is returned to Arizona 49. 49ers drive to own 13. Peterson kicks 31-yard field goal at 6:22.

# Dec. 18, 2004—Atlanta Falcons 34, Carolina Panthers 31, at Atlanta: Panthers win the toss. Broussard returns kick 16 yards to Carolina 19. Delhomme intercepted by Beasley returns pass 30 yards to Carolina 23. Atlanta drives to Carolina 20. Feely kicks 38yard field goal at 2:25.

Dec. 26, 2004—Indianapolis Colts 34, San Diego Chargers 31, at Indianapolis; Colts win the toss. Rhodes returns kick 17 yards to Indianapolis;

anapolis 27. Colts drive to San Diego 17. Vanderjagt kicks 30-yard field goal at 2:47.

Jan. 2, 2005—St. Louis Rams 32, New York Jets 29, at St. Louis; Rams win the toss. Cason returns kick to St. Louis 24. Rams drive to New York 44. Stemke punts into endzone for touchback. Jets drive to own 44. Gowin punts 33 yards. Fair catch at St. Louis 23. Rams drive to own 31. Stemke punts to New York 27 and returned by McCareins two yards. Jets drive to St. Louis 35. Brien misses 53-yard field goal wide right. Rams begin drive from own 43. Rams drive to Jets 13. Wilkins kicks 31-yard field goal at 11:58.

Sept. 25, 2005—Jacksonville Jaguars 26, New York Jets 20, at New York; Jets win the toss. Miller returns kick for 29 yards to Jets 21. Mathis intercepts Pennington pass and returns to Jets 46. Rhodes intercepts Leftwich pass at Jets 12 for no return. Jets drive ends at own 1. Graham punts 44 yards. Pearman returns punt 11 yards to Jets 34. Leftwich passes to Smith for 36-yard TD at 6:05.

Oct. 2, 2005—Washington Redskins 20, Seattle Seahawks 17, at Washington: Redskins win the toss. Betts returns kick for 24 yards to Washington 23. Redskins drive to Seattle 22. Novak kicks a 39-yard field goal at 5:31.

Oct. 16, 2005—Jacksonville Jaguars 23, Pittsburgh Steelers 17, at Pittsburgh; Steelers win the toss. Morgan returns kick for 74 yards to Jacksonville 26. Maddox fumbles and ball is recovered by Jaguars on own 36. Jaguars drive ends on own 16. Hanson punts 48 yards. Randle EI returns punt 2 yards to Pittsburgh 35. Mathis intercepts Maddox pass and returned 41 yards for a touchdown at 3:36.

Oct. 16, 2005—Dallas Cowboys 16, New York Giants 13, at Dallas: Cowboys win toss. Thompson returns kick 23 yards to Dallas 23. Cowboys drive to Giants 26. Cortez kicks a 45-yard field goal at 3:47. Oct. 30, 2005—Chicago Bears 19, Detroit Lions 13, at Detroit Lions win the toss. Drummond returns kick 15 yards to Detroit 22. Lions drive to own 28. Harris punts 45 yards. Wade returns to Chicago 23 for no gain. Bears drive to own 48. Maynard punts 39 yards. Fair catch by Drummond at Detroit 13. Garcia pass intercepted by Tillman and returned 22 yards for a touchdown at 6:17.

Nov. 20, 2005—Baltimore Ravens 16, Pittsburgh Steelers 13, at Baltimore; Steelers win the toss. Colclough returns kick 16 yards to Pittsburgh 18. Steelers drive ends at own 36. Gardocki punts 27 yards. Ball downed at Baltimore 37. Ravens drive to own 39. Zastudii punts 26 yards. Ball downed at Pittsburgh 35. Steelers drive ends at own 33. Gardocki punts 37 yards. Sams returns punt 14 yards to Baltimore 44. Ravens drive to Pittsburgh 26. Stover kicks 44-yard field qoal at 10:51.

+ Nov. 24, 2005—Denver Broncos 24, Dallas Cowboys 21, at Dallas; Broncos win the toss. Da. Williams returns kick 27 yards to own 32. Broncos drive to Dallas 7. Elam kicks 24-yard field goal at 1:11. Nov. 27, 2005—St. Louis Rams 33, Houston Texans 27, at Houston; Texans win the toss. Touchback. Drive begins at Houston 20. Texans drive to St. Louis 47. Stanley punts 47 yards. Touchback. Drive begins at St. Louis 20. Fitzpatrick passes to Curtis for 56-yard touchdown at 6:14.

Nov. 27, 2005—San Diego Chargers 23, Washington Redskins 17, at Washington; Chargers win the toss. Sproles returns kick 22 yards to San Diego 35. Tomlinson runs 41 yards for a touchdown at 34 seconds.

Nov. 27, 2005—Seattle Seahawks 24, New York Giants 21, at Seattle; Seahawks win the toss. Scobey returns kick 24 yards to Seattle 22. Seahawks drive ends at own 13. Rouen punts 40 yards. Morton returns punt 2 yards to Giants 49. Giants drive to Seattle 36. Feely misses 54-yard field goal. Seahawks drive begins at own 44. Drive ends at Giants 46. Rouen punts 46 yards. Touchback. Drive begins at Giants 20. Seahawks drive to own 27. Feely misses 45-yard field goal. Drive begins at Seattle 35. Seahawks drive to Giants 18. Brown kicks 36-yard field goal at 12:15.

# Dec. 11, 2005—Green Bay Packers 16, Detroit Lions 13, at Green Bay; Packers win the toss. Chalman returns kick 33 yards to Green Bay 35. Packers drive to Lions 11. Longwell kicks 28-yard field goal at 5:17.

Dec. 11, 2005—New York Giants 26, Philadelphia Eagles 23, at Philadelphia; Eagles win the toss. Hood returns kick 27 yards to



Philadelphia 33. Eagles drive ends on own 33. Landeta punts 41 yards. Morton returns punt 7 yards to Giants 33. Manning pass intercepted by Dawkins at Philadelphia 37 and returned for no gain. McMahon fumbles and ball recovered by K. Allen. Fumble returned 2 yards. Giants drive begins on Philadelphia 37. Giants drive to Philadelphia 18. Feely kicks 36-yard field goal at 11:05.

Dec. 24, 2005—Tampa Bay Buccaneers 27, Atlanta Falcons 24, at Tampa Bay: Buccaneers win the toss. Shepherd returns kick 18 yards and fumbles. Ball is recovered by Falcons' Heard at Tampa Bay 18. Falcons drive to Tampa Bay 10. Peterson field goal blocked by White. Ball recovered by Kelley and returned 9 yards to Tampa Bay 31. Buccaneers drive to Atlanta 9. Bryant misses 27-yard field goal. Falcons begin drive at own 20. Falcons drive to own 46. Koenen punts 49 yards. Jones returns punt 4 yards to Tampa Bay 9. Buccaneers drive to own 47. Bidwell punts 37 yards out of bounds at Atlanta 16. Falcons drive to Atlanta 24. Koenen punts 53 yards. Jones returns punt 28 yards to Atlanta 49. Buccaneers drive to Atlanta 23. Bryant kicks 41-yard field goal at 14:45.

Jan. 1, 2006—San Francisco 49ers 20, Houston Texans 17, at San Francisco; 49ers win the toss. Amey returns kick 15 yards to San Francisco 21. 49ers drive to own 30. Lee punts 39 yards. Ball downed at Houston 31. Texans drive to San Francisco 44. Stanley punts 39 yards. Ball downed at San Francisco 5. 49ers drive to own 49. Lee punts 47 yards. Ball downed at Houston 4. Banks pass intercepted by Adams and laterals to Emanuel. Ball returned 35 yards to Houston 21. 49ers drive to Houston 15. Nedney kicks 31-yard field qoal at 11:08.

Sept. 17, 2006—Minnesota Vikings 16, Carolina Panthers 13, at Minnesota; Panthers win toss. D. Williams returns kick for 19 yards. Drive begins at Panthers 18. Drive ends on Panthers 33. Baker punts 57 yards. M. Moore returns kick 11 yards. Drive begins at Vikings 21. Longwell kicks 19-yard field goal at 7:25.

Sept. 17, 2006—New York Giants 30, Philadelphia Eagles 24, at Philadelphia: Giants win toss. Morton returns kick 23 yards. Drive begins at Giants 20. Drive ends at Giants 32. Feagles punts 38 yards. Wynn returns kick 14 yards. Drive begins at Eagles 44. Drive ends at Eagles 36. D. Johnson punts for 49 yards. Morton fair catch. Drive begins at Giants 15. Manning completes 31-yard touchdown pass to Burress at 3:11.

Sept. 17, 2006—Denver Broncos 9, Kansas City Chiefs 6, at Denver; Broncos win toss. Cobbs muffs kick and recovers for no gain. Drive begins at Broncos 16. Elam kicks 39-yard field goal at 9:50. Oct. 1, 2006—Washington Redskins 36, Jacksonville Jaguars 30, at Washington; Redskins win toss. Cartwright returns kick for 22 yards. Drive begins at Redskins 20. Brunell completes 68-yard

touchdown pass to Moss at 13:11.
Oct. 22, 2006—Atlanta Falcons 41, Pittsburgh Steelers 38, at Atlanta; Falcons win toss. Rossum returns kick for 23 yards. Drive begins at Falcons 21. Andersen kicks 32-yard field goal at 8:04.

Dec. 3, 2006—Cleveland Browns 31, Kansas City Chiefs 28, at Cleveland; Chiefs win toss. Hall returns kick for 21 yards. Drive begins at Chiefs 20. Drive ends at Chiefs 41. Colquitt punts 42 yards. Northcutt returns punt 5 yards. Drive begins at Browns 22. Dawson kicks 33-yard field goal at 7:25.

Dec. 10, 2006—Tennessee Titans 26, Houston Texans 20, at Houston; Titans win toss. Jones returns kick 36 yards. Drive begins at Texans 43. Young runs for 39-yard touchdown at 11:14.

Dec. 17, 2006—Chicago Bears 34, Tampa Bay Buccaneers 31, at Chicago; Buccaneers win toss. Touchback. Drive begins at Buccaneers 20. Rattay fumbles. Bears recover at Buccaneers 22. Gould misses 37-yard field goal. Drive begins at Buccaneers 27. Bidwell punts 45 yards. Hester returns punt 8 yards and fumbles out of bounds. Drive begins at Bears 29. Maynard punts 47 yards. Drive begins at Buccaneers 2. Bidwell punts 48 yards. Hester returns punt 4 yards. Drive begins at 50-yard line. Gould kicks 25-yard field goal at 3:37.

Dec. 24, 2006—St. Louis Rams 37, Washington Redskins 31, at St. Louis; Rams win toss. Ponder returns kickoff 20 yards. Drive begins at Rams 20. Turk punts 44 yards. Drive begins at Redskins 6. Frost punts 57 yards. McDonald returns punt 33 yards. Drive

begins at Redskins 39. Jackson runs for 21-yard touchdown at 8:27. Dec. 31, 2006—Pittsburgh Steelers 23, Cincinnati Bengals 17, at Cincinnati; Steelers win toss. Holmes returns kickoff 24 yards. Drive begins at Steelers 22. Roethlisberger completes 67-yard touchdown to Holmes at 13:27.

Dec. 31, 2006—San Francisco 49ers 26, Denver Broncos 23, at Denver; Broncos win the toss. Morgan returns kickoff 28 yards. Drive begins at Broncos 27. Ernster punts 46 yards. Leach fair catch. Drive begins at 49ers 12. Lee punts 33 yards. Kircus fair catch. Drive begins at Broncos 11. Ernster punts 54 yards. B. Williams returns punt 12 yards. Drive begins at 49ers 39. Nedney kicks 36-yard field goal at 1:56.

Sept. 9, 2007—Washington Redskins 16, Miami Dolphins 13, at Washington; Redskins win toss. Touchback. Redskins drive to Miami 32. Suisham kicks 39-yard field goal at 9:24.

Sept. 16, 2007—Denver Broncos 23, Oakland Raiders 20, at Denver; Broncos win toss. Touchback. Drive ends at Denver 28. Sauerbrun punts 51 yards. Higgins returns punt 6 yards to Oakland 27. Janikowski misses 52-yard field goal. Drive begins at Denver 42. Elam kicks 23-yard field goal at 5:48.

Sept. 16, 2007—Detroit Lions 20, Minnesota Vikings 17, at Detroit; Vikings win toss. Touchback. Bollinger fumbles. Ball recovered by Lions' Rogers at 50. Hanson kicks 37-yard field goal at 8:55.

Oct. 29, 2007—Green Bay Packers 19, Denver Broncos 13, at Denver; Packers win toss. Bodiford returns kick 19 yards to Green Bay 18. Favre completes 82-yard touchdown pass to G. Jennings at 14:44.

Nov. 4, 2007—Cleveland Browns 33, Seattle Seahawks 30, at Cleveland; Seahawks win toss. Burleson returns kick 21 yards to own 30. Drive ends at Cleveland 44 with turnover on downs. Drive begins at Browns 44. Dawson kicks 25-yard field goal at 10:03.

Nov. 4, 2007—Washington Redskins 23, New York Jets 20, at New York; Jets win toss. L. Washington returns kick 20 yards to own 29. Offensive holding penalty pushes New York back to own 19 during return. Drive ends on Washington 39. Graham punts 29 yards. Fair catch. Drive begins on Redskins 10. Suisham kicks 46-yard field goal at 7:43.

Nov. 18, 2007—Cleveland Browns 33, Baltimore Ravens 30, at Baltimore; Browns win toss. Cribbs returns kick 41 yards to Cleveland 41. Dawson kicks 33-yard field goal at 9:10.

Nov. 18, 2007—New York Jets 19, Pittsburgh Steelers 16, at New York; Jets win toss. L. Washington returns kick 12 yards to own 31. Drive ends on New York 38. Graham punts 48 yards. Rossum returns punt 4 yards to own 18. Drive ends on Pittsburgh 20. Sepulveda punts 39 yards. L. Washington returns punt 33 yards to Pittsburgh 26. Nugent kicks 38-yard field goal at 9:57.

Nov. 25, 2007—San Francisco 49ers 37, Arizona Cardinals 31, at Arizona; Cardinals win toss. Breaston returns kick 20 yards to own 21. Drive ends on San Francisco 49. Barr punts 17 yards out of bounds to 49ers' 32. Drive ends on San Francisco 35. Lee punts 49 yards. Illegal block above the waist penalty during Breaston return puts Arizona on own 8. Rackers misses 32-yard field goal. Drive begins on San Francisco 22 and ends at 49ers' 39. Lee punts 59 yards. Illegal block above the waist during Breaston return puts Arizona on own 3. Warner sacked at own 0 and fumbles. Recovered by 49ers' Banta-Cain in end zone for touchdown at 4:56.

Nov. 25, 2007—Chicago Bears 37, Denver Broncos 34, at Chicago; Bears win toss. Hester returns kick 4 yards to Chicago 24. Gould kicks 39-yard field goal at 11:19.

Dec. 9, 2007—San Diego Chargers 23, Tennessee Titans 17, at Tennessee; Chargers win toss. Touchback. Drive ends on San Diego 47. Scifres punts 51 yards. Downed at Tennessee 2. Drive ends on Titans' 5. Hentrich punts 57 yards. C. Davis returns punt 14 yards to Tennessee 48. Tomlinson scores on 16-yard touchdown run at 7:29. Dec. 16, 2007—Miami Dolphins 22, Baltimore Ravens 16, at Miami; Ravens win toss. Touchback. Drive ends as Stover misses 44-yard field goal. Drive begins on Dolphins' 34. Camarillo scores on 64-yard touchdown pass from Lemon at 8:14.

Dec. 23, 2007 – Arizona Cardinals 30, Atlanta Falcons 27, at Arizona; Cardinals win toss. Breaston returns kick 25 yards to Arizona





29. Rackers kicks 31-yard field goal at 9:30.

Dec. 30, 2007—New York Jets 13, Kansas City Chiefs 10, at New York; Jets win toss. L. Washington returns kick 21 yards to New York 30. Nugent kicks 43-yard field goal at 9:47.

Dec. 30, 2007—Deriver Broncos 22, Minnesota Vikings 19, at Denver; Vikings win toss. Touchback. T. Jackson is sacked by McKinley and Winborn, forcing fumble. Ball recovered by Broncos' Durenvil at Minnesota 13. Elam kicks 30-yard field goal at 14:08. Sept. 14, 2008—San Francisco 49ers 33, Seattle Seahawks 30, at Seattle; 49ers win toss. Touchback. Drive begins at 49ers 20. Ned-

ney kicks 40-yard field goal at 5:40.

Sept. 21, 2008—New York Giants 26, Cincinnati Bengals 23, at New York; Giants win toss. Touchback. Drive begins on Giants 20. Drive ends on Giants 44. Feagles punts 41 yards. Chalman returns punt 10 yards. Drive begins on Bengals 25. Drive ends on Bengals 27. Larson punts 46 yards. Hixon returns punt 7 yards. Drive begins at Giants 34. Carney kicks 22-yard field goal at 7:21.

Sept. 21, 2008—Tampa Bay Buccaneers 27, Chicago Bears 24, at Chicago: Buccaneers win toss. Clayton returns kickoff 23 yards. Drive begins on Buccaneers 23. Drive ends on Bears 49. Bidwell punts 35 yards. Fair catch. Drive begins on Bears 14. Drive ends on Bears 47. Maynard punts 46 yards out of bounds. Drive begins on Buccaneers 7. Bryant kicks 21-yard field goal at 11:39.

Sept. 28, 2008—Jacksonville Jaguars 30, Houston Texans 27, at Jacksonville; Jaguars win toss. Witherspoon returns kickoff 29 yards. Drive begins on Jaguars 30. Scobee kicks 37-yard field goal at 4:35.

\* Sept. 29, 2008—Pittsburgh Steelers 23, Baltimore Ravens 20, at Pittsburgh; Ravens win the toss. Figurs returns kickoff 51 yards. Penalty (offensive holding) on play. Drive begins on Ravens 15. Drive ends on Ravens 12. Koch punts 49 yards. Holmes returns punt 4 yards. Drive begins on Steelers 43. Reed kicks 46-yard field goal 7:05.

Oct. 12, 2008—Arizona Cardinals 30, Dallas Cowboys 24, at Arizona; Cowboys win toss. Austin returns kickoff 25 yards. Drive begins on Cowboys 22. Drive ends on Cowboys 15. McBriar has punt blocked by Morey. Recovered at Cowboys 3 and returned for touchdown by Beisel at 1:00. Penalty on Carpenter for ineligible man downfield is declined.

Oct. 19, 2008—Oakland Raiders 16, New York Jets 13, at Oakland; Jets win toss. L. Washington returns kickoff 23 yards. Drive begins on Jets 22. Drive ends on Jets 41. Hodges punts 39 yards. Higgins returns punt 0 yards. Drive begins on Raiders 20. Drive ends on Raiders 24. Lechler punts 55 yards. L. Washington returns punt 1 yard. Penalty on Carroll for illegal block above the waist. Penalty accepted. Drive begins on Jets 10. Drive ends on Jets 16. Hodges punts 50 yards. Higgins returns punt 11 yards. Drive begins on Raiders 45. Drive ends on Raiders 46. Lechler punts 36 yards. Downed. Drive begins on Jets 18. Drive ends on Jets 38. Hodges punts 43 yards. Fair catch. Drive begins on Raiders 19. Janikowski kicks 57-yard field goal at 13:30.

Nov. 2, 2008—Tampa Bay Buccaneers 30, Kansas City Chiefs 27, at Kansas City: Buccaneers win toss. C. Smith returns kickoff 22 yards. Drive begins on Buccaneers 26. Bryant kicks 34-yard field goal at 5:36.

Nov. 2, 2008—Tennessee Titans 19, Green Bay Packers 16, at Tennessee: Titans win toss. Carr returns kickoff 23 yards. Drive begins on Titans 22. Bironas kicks 41-yard field goal at 6:24.

# Nov. 13, 2008—New York Jets 34, New England Patriots 31, at New England. Jets win toss. Touchback. Drive begins on Jets 20. Feely kicks 34-yard field goal at 8:50.

Nov. 16, 2008—Cincinnati Bengals 13, Philadelphia Eagles 13, at Cincinnati; Eagles win toss. Demps returns kickoff 20 yards. Drive begins on Eagles 23. Drive ends on Eagles 42. Rocca punts 37 yards. Houshmandzadeh returns punt 22 yards. Drive begins on Bengals 43. Drive ends on Eagles 47. Larson punts 38 yards. D. Jackson returns punt 3 yards. Drive begins on Eagles 12. Drive ends on Eagles 21. Rocca punts 34 yards out of bounds. Drive begins on Bengals 45. Drive ends on Eagles 47. Larson punts 35 yards. D. Jackson returns punt 1 yard. Drive begins on Eagles 13. Drive ends on Eagles 22. Rocca punts 37 yards. Downed. Drive

begins on Bengals 41. Graham misses 47-yard field goal. Drive begins on Eagles 37, and on the next play McNabb's long pass falls incomplete shy of the end zone as time expires.

# Dec. 11, 2008—Chicago Bears 27, New Orleans Saints 24, at Chicago; Bears win toss. Manning returns kickoff 20 yards. Drive begins on Bears 30. Gould kicks 35-yard field goal at 3:46.

Dec. 14, 2008—Atlanta Falcons 13, Tampa Bay Buccaneers 10, at Atlanta; Buccaneers win toss. C. Smith returns kickoff 21 yards. Drive begins on Buccaneers 21. Drive ends on Buccaneers 24. Bidwell punts 47 yards. Fair catch. Drive begins on Falcons 29. Elam kicks 34-yard field goal at 11:56.

- # Dec. 21, 2008—New York Giants 34, Carolina Panthers 28, at New York; Giants win toss. Touchback. Drive begins on Giants 20. Drive ends on Giants 26. Feagles punts 48 yards. M. Jones returns punt 13 yards. Drive begins on Panthers 39. Drive ends on Panthers 46. Baker punts 35 yards. McQuarters muffs punt and recovers at Giants 13. Drive begins on Giants 13. Jacobs runs for 2-yard touchdown at 602.
- Dec. 22, 2008—Chicago Bears 20, Green Bay Packers 17, at Chicago; Bears win toss. Manning returns kickoff 24 yards. Drive begins on Bears 33. Gould kicks 38-yard field goal at 4:42.
- # Sept. 10, 2009—Pittsburgh Steelers 13, Tennessee Titans 10, at Pittsburgh; Steelers win toss. Logan returns kickoff 20 yards. Drive begins at Steelers 22. Reed kicks 33-yard field goal at 4:32.

Oct. 4, 2009—Cincinnati Bengals 23, Cleveland Browns 20, at Cleveland; Bengals win toss. Scott returns kickoff 28 yards. Drive begins on Bengals 30. Drive ends on Bengals 42. Huber punts 19 yards out of bounds. Drive begins on Browns 17. Drive ends on Browns 21. Zastudil punts 55 yards. Drive begins at Bengals 24. Drive ends at Bengals 41. Huber punts 43 yards. Drive begins on Browns 16. Drive ends on Browns 27. Zastudil punts 58 yards. Cosby returns 10 yards. Drive begins at Bengals 25. Drive ends at Bengals 31. Huber punts 49 yards. Cribbs returns 11 yards. Drive begins on Browns 31. Drive ends on Browns 49. Zastudil punts 51 yards to end zone. Drive begins on Bengals 20. Graham kicks 31-yard field qoal at 14:53.

Oct. 11, 2009—Dallas Cowboys 26, Kansas City Chiefs 20, at Kansas City: Chiefs win toss. Charles returns kickoff 19 yards. Drive begins on Chiefs 27. Drive ends on Chiefs 46. Colquitt punts 38 yards. Fair catch. Drive begins on Cowboys 17. McBriar punts 41 yards. Wade returns 7 yards. Drive begins on Chiefs 49. Drive ends at midfield. Colquitt punts 29 yards. Fair catch. Drive begins on Cowboys 21. Tony Romo completes 60-yard touchdown pass to Miles Austin at 6:27.

Oct. 11, 2009—Denver Broncos 20, New England Patriots 17, at Denver; Broncos win toss. Touchback. Drive begins on Broncos 20. Prater kicks 41-yard field goal at 4:45.

Oct. 18, 2009—Jacksonville Jaguars 23, St. Louis Rams 20, at Jacksonville; Jaguars win the toss. Touchback. Drive begins on Jaguars 20. Scobee kicks 36-yard field goal at 6:56.

Oct. 18, 2009—Buffalo 16, New York Jets 13, at N.Y. Jets; Jets win toss. Washington returns kickoff 27 yards. Drive begins on Jets 29. Drive ends on Bills 32 as botched snap on attempted field goal results in interception by Wendling. Drive starts on Bills 35. Drive ends on Bills 38. Moorman punts 45 yards. Leonhard returns -2 yards (holding penalty on Jets). Drive starts at Jets 8. Drive ends at Jets 12. Weatherford punts 43 yards. Fair catch. Drive starts at Bills 45. Lowery intercepts Fitzpatrick's pass at Bills 47 (no return). Drive starts at Bills 47. Posluszny intercepts Sanchez's pass at Bills 39 and returns 3 yards. Drive starts at Bills 42. Lindell kicks 47-yard field qoal at 12:11.

Nov. 22, 2009—New York Giants 34, Atlanta Falcons 31, at N.Y. Giants; Giants win toss. Hixon returns kickoff 33 yards. Drive begins on Giants 34. Tynes kicks 36-yard field goal at 3:49.

Nov. 22, 2009—Kansas City Chiefs 27, Pittsburgh Steelers 24, at Kansas City: Steelers win toss. Touchback. Drive begins on Steelers 20. Drive ends on Kansas City 38. Sepulveda punts 38 yards to end zone. Touchback. Drive begins on Chiefs 20. Succop kicks 22-yard field qoal at 7:32.

# Nov. 29, 2009—Baltimore Ravens 20, Pittsburgh Steelers 17, at





Baltimore; Steelers win toss. Logan returns 17 yards. Drive begins on Steelers 23. Drive ends on Steelers 37. Sepulveda punts 46 yards. Out of bounds. Drive begins on Ravens 17. Drive ends on Ravens 17. Koch punts 38 yards. Fair catch. Drive begins on Steelers 45. Kruger intercepts Dixon's pass at Ravens 46 and returns 28 yards. Drive begins on Steelers 28. Cundiff kicks 29-yard field goal at 7:35.

Dec. 6, 2009—New Orleans Saints 33, Washington Redskins 30, at Washington: Redskins win toss. Thomas returns kickoff 23 yards. Drive begins on Redskins 20. McAlister recovers fumble by Sellers (no return). Drive begins on Redskins 37. Hartley kicks 18-yard field qoal at 6:20.

Dec. 20, 2009—Tennessee Titans 27, Miami Dolphins 24, at Tennessee; Dolphins win toss. Ginn returns kickoff 23 yards. Drive begins on Dolphins 23. M. Griffin intercepts Henne's pass at Dolphins 45 and returns 3 yards. Dolphins' Camarillo penalized 15 yards for unnecessary roughness. Drive begins on Dolphins 27. Bironas kicks 46-yard field goal at 3:36.

Dec. 27, 2009—Tampa Bay Buccaneers 20, New Orleans Saints 17, at New Orleans; Buccaneers win toss. Spurlock returns kick 19 yards. Drive begins at Buccaneers 23. Barth kicks 47-yard field goal at 6:54.

Dec. 28, 2009—Chicago Bears 36, Minnesota Vikings 30, at Chicago; Bears win toss. E. Bennett returns kick 22 yards. Drive begins at Bears 32. Drive ends on Vikings 35 as Gould missed 45-yard field goal attempt. Drive begins on Vikings 35. Drive ends at Vikings 21. Kluwe punts 43 yards to Bears 36. No return. Drive begins on Bears 36. Drive ends on Bears 39. Maynard punts 47 yards to Vikings 14. Reynaud returns 3 yards. Drive begins on Vikings 17. Peterson fumbles, Bears recover. Drive begins on Vikings 39. Cutler passes deep right to Aromashodu for 39-yard touchdown at 5-30.

Sept. 12, 2010—Pittsburgh Steelers 15, Atlanta Falcons 9, at Pittsburgh: Falcons win toss. Weems returns kickoff 19 yards. Drive begins on Falcons 9 after holding penalty. Drive ends on Atlanta 14. Koenen punts 36 yards. Downed on 50, where drive begins. Mendenhall rushes for 50-yard touchdown at 2:35.

Sept. 19, 2010—Houston Texans 30, Washington Redskins 27, at Washington; Texans win toss. Slaton returns kick 7 yards. Drive begins on Houston 12. Drive ends on Washington 49. Turk punts 39 yards for touchback. Drive starts Washington 20. Drive ends on Houston 34. Gano misses field goal wide right. Drive starts on Houston 42. Rackers kicks 35-yard field goal at 11:36.

Sept. 26, 2010—Atlanta Falcons 27, New Orleans Saints 24, at New Orleans; Falcons win toss. Weems returns kickoff 35 yards. Drive begins on Atlanta 39. Drive ends on Atlanta 33. Koenen punts 35 yards and Moore makes fair catch at New Orleans 32. Drive ends on Atlanta 11 as Hartley misses 29-yard field goal. Drive begins on Atlanta 20. Bryant kicks 46-yard field goal at 13:05.

Oct. 10, 2010—Washington Redskins 16, Green Bay Packers 13, at Washington: Packers win toss. Lee returns kickoff 26 yards. Drive begins on Green Bay 26. Drive ends on Green Bay 16. Masthay punts 44 yards and Banks returns it 20 yards to Washington 40. Drive ends on Washington 46. Smith punts 41 yards and Williams returns it 6 yards to Green Bay 19. Landry intercepts pass at Green Bay 39. Gano kicks 33-yard field goal at 6:54.

Oct. 17, 2010—Miami Dolphins 23, Green Bay Packers 20, at Green Bay; Dolphins win toss. Carroll returns kickoff 21 yards. Drive begins on Miami 25. Drive ends on Miami 27. Fields punts 50 yards and Williams returns it 7 yards to Green Bay 30. Illegal block above waist called. Drive starts on Green Bay 16. Drive ends on Green Bay 15. Masthay punts 37 yards and Goode makes fair catch at Miami 48. Carpenter kicks 44-yard field goal at 5:59.

Oct. 17, 2010—New England Patriots 23, Baltimore Ravens 20, at New England; Ravens win toss. Touchback. Drive begins on Baltimore 20. Drive ends on Baltimore 25. Koch punts 43 yards and Welker returns it 3 yards to New England 35. Drive ends on New England 32. Mesko punts 40 yards and Carr returns it 9 yards to Baltimore 37. Illegal block above the waist called. Drive begins on Baltimore 17. Drive ends on New England 48. Koch punts 36 yards and

Cox makes fair catch at New England 12. Drive ends on New England 16. Mesko punts 65 yards. Downed on Baltimore 19. Drive ends on Baltimore 19. Koch punts 45 yards and Cox returns it 2 yards to New England 38. Gostkowski kicks 35-yard field goal at 13-04.

Oct. 24, 2010—Baltimore Ravens 37, Buffalo Bills 34, at Baltimore; Ravens win toss. Parmele returns kickoff 32 yards. Drive begins on Baltimore 27. Drive ends on Baltimore 29. Koch punts 49 yards and Cox makes fair catch at Buffalo 22. Lewis recovers Nelson's fumble and returns it 1 yard. Drive begins on Buffalo 29 following Bills' unnecessary roughness penalty. Cundiff kicks 38-yard field qoal at 4:06.

Oct. 31, 2010—Kansas City Chiefs 13, Buffalo Bills 10, at Kansas City: Bills win toss. Spiller returns kickoff 22 yards. Drive begins on Buffalo 29. Drive ends on Kansas City 40. Moorman punts 40 yards for touchback. Drive begins on Kansas City 20. Drive ends on Buffalo 49. Colquitt punts 39 yards out of bounds. Drive begins on Buffalo 10. Lindell misses 53-yard field goal. Drive begins on Buffalo 29. Moorman punts 26 yards out of bounds. Drive begins on Kansas City 31. Succop hicks 35-yard field goal at 15:00.

Nov. 7, 2010—New York Jets 23, Detroit Lions 20, at Detroit; Jets win toss. Smith returns kickoff 24 yards. Drive begins on New York 32. Folk kicks 30-yard field goal at 3:18.

Nov. 7, 2010—Minnesota Vikings 27, Arizona Cardinals 24, at Minnesota; Cardinals win toss. Stephens-Howling returns kickoff 25 yards. Drive begins on Arizona 27. Drive ends on Arizona 21. Graham punts 48 yards out of bounds. Drive begins on Minnesota 31. Longwell kicks 35-yard field goal at 5:18.

Nov. 7, 2010—Oakland Raiders 23, Kansas City Chiefs 20, at Oakland; Chiefs win toss. Arenas returns kickoff 7 yards. Drive begins on Kansas City 10. Drive ends on Kansas City 12. Colquitt punts 53 yards and Miller returns it 3 yards to Oakland 38. Janikowski kicks 33-yard field goal at 2:53.

Nov. 14, 2010—New York Jets 26, Cleveland Browns 20, at Cleveland; Jets win toss. Smith returns kickoff 19 yards. Drive begins on New York 17. Drive ends on Jets 32. Weatherford punts 37 yards and Stuckey returns it 5 yards to Cleveland 36. Stuckey catches pass from McCoy for 14 yards and fumbles. Fumble recovered by Cromartie at New York 36. Drive ends on Cleveland 29 as Folk misses 47-yard field goal. Drive begins on Cleveland 37. Drive ends on Cleveland 44. Hodges punts 47 yards and ball is downed at New York 9. Haden intercepts pass at Cleveland 3. Drive ends on Cleveland 2. Hodges punts 53 yards and Leonhard returns it 18 yards to Cleveland 37. Sanchez completes 37-yard touchdown pass to Holmes at 14:44.

Nov. 14, 2010—San Francisco 49ers 23, St. Louis Rams 20, at San Francisco: Rams win toss. Amendola returns kickoff 25 yards. Drive begins on St. Louis 30. Drive ends on St. Louis 27. Jones punts 39 yards and it is downed at San Francisco 34. Nedney kicks 29-yard field goal at 5:21.

Nov. 21, 2010—Washington Redskins 19, Tennessee Titans 16, at Tennessee: Titans win toss. Mariani returns kickoff 30 yards. Drive begins on Titans 33. Drive ends on Titans 48. Kern punts 39 yards and Banks makes fair catch at Redskins 13. Gano kicks 48-yard field goal at 6:43.

Nov. 28, 2010—Pittsburgh Steelers 19, Buffalo Bills 16, at Buffalo; Bills win toss. McKelvin returns kickoff 49 yards. Drive begins on Pittsburgh 48. Drive ends on Pittsburgh 41. Moorman punts 37 out of bounds at Pittsburgh 4. Drive ends on Pittsburgh 1. Sepulveda punts 55 yards and McKelvin returns it five yards. Drive begins on Buffalo 34. Drive ends on Pittsburgh 39. Moorman punts 39 yards for a touchback. Drive starts on Pittsburgh 20. Suisham kicks 41-yard field qoal at 12:46.

Dec. 5, 2010—Dallas Cowboys 8, Indianapolis Colts 35, at Indianapolis; Colts win toss. Tryon fields kickoff for touchback. Drive begins on Indianapolis 20. Drive ends on Indianapolis 37. McAfee punts 45 yards and McCann makes fair catch at Dallas 18. Drive ends on Dallas 19. McBriar punts 65 yards and White returns it 11 yards. Drive begins on Indianapolis 27. Lee intercepts pass at Colts





# 49 and returns it 13 yards. Drive starts at Indianapolis 36. Buehler | bles

Dec. 13, 2010—Baltimore Ravens 34, Houston Texans 28, at Houston; Ravens win toss. D. Reed fields kickoff for touchback. Drive begins on Baltimore 20. Drive ends on Baltimore 30. Koch punts 58 yards and Cox returns it for a loss of three yards. Drive begins on Houston 9. Wilson intercepts pass at Houston 12 and

kicks 38-vard field goal at 7:05

returns it for a touchdown at 3:05.

Dec. 19, 2010—Detroit Lions 23, Tampa Bay Buccaneers 20, at Tampa Bay; Lions win toss. Logan returns kickoff 18 yards. Drive begins on Detroit 21. Rayner kicks 34-yard field goal at 5:09.

Dec. 26, 2010—Washington Redskins 20, Jacksonville Jaguars 17, at Jacksonville; Jaguars win toss. Karim returns kickoff seven yards. Drive begins on Jacksonville 11. Barnes intercepts pass at Jacksonville 22 and returns it eight yards. Drive begins on Jacksonville 14. Gano kicks 31-yard field qoal at 3:47.

Sept. 18, 2011—Dallas Cowboys 27, San Francisco 49ers 24, at San Francisco; 49ers win toss. Touchback. Drive begins on San Francisco 20. Drive ends on San Francisco 31. Lee punts 58 yards to Dallas 11 and D. Harris returns 11 yards to Dallas 22. Bailey kicks 19-yard field goal at 2:50.

Sept. 25, 2011—Detroit Lions 26, Minnesota Vikings 23, at Minnesota; Lions win toss. Morris returns kickoff 15 yards. Drive begins on Detroit 27. Hanson kicks 32-yard field goal at 1:53.

Oct. 23, 2011—Denver Broncos 18, Miami Dolphins 15, at Miami; Dolphins win toss. Touchback. Drive begins on Miami 20. Drive ends on Miami 18. Fields punts 48 yards and Cosby returns 22 yards to Denver 45. Drive ends on Denver 47. Colquitt punts 38. Downed on Miami 15. Moore is sacked and fumbles on Miami 43. Broncos D. Williams recovers at Miami 36. Prater kicks a 52-yard field goal at 7:31.

Oct. 31, 2011— Kansas City Chiefs 23, San Diego Chargers 20, at Kansas City: Chargers win toss. Touchback. Drive begins on San Diego 20. Drive ends on San Diego 18. Scifres punts 59 yards and McCluster returns 6 yards to Kansas City 29. Illegal block above the waist called. Drive begins on Kansas City 19. Succop kicks 30-yard field goal at 5:19.

Nov. 6, 2011— Arizona Cardinals 19, St. Louis Rams 13, at Arizona; Rams win toss. Porter returns kickoff 25 yards. Drive begins on St. Louis 27. Drive ends on St. Louis 45. D. Jones punts 54 yards and Peterson returns 99 yards for touchdown at 1:30.

Nov. 13, 2011— New Orleans Saints 26, Atlanta Falcons 23, at Atlanta; Falcons win toss. Weems returns kickoff 25 yards. Drive begins on Atlanta 20. Drive ends on Atlanta 28. Bosher punts 45 yards and Sproles makes fair catch at New Orleans 27. Drive ends on New Orleans 36. Morstead punts 64 yards into end zone. Touchback. Drive begins on Atlanta 20. Drive ends on Atlanta 29. Turner stopped on fourth-and-1. Drive begins on Atlanta 29. Kasay kicks 26-yard field goal at 6:31.

Nov. 20, 2011—Dallas Cowboys 27, Washington Redskins 24, at Washington; Redskins win toss. Banks returns kickoff 23 yards. Drive begins on Washington 18. Drive ends on Dallas 34. Gano misses 52-yard field goal. Drive begins on Dallas 42. Bailey kicks 39-yard field goal at 9:13.

Nov. 27, 2011—Denver Broncos 16, San Diego Chargers 13, at San Diego; Broncos win toss. Decker returns kickoff 16 yards. Drive begins on Denver 20. Drive ends on Denver 45. Colquitt punts 47 yards to San Diego 8 and Crayton returns for no gain. Drive ends on San Diego 20. Scifres punts 49 yards to Denver 31 and Royal loses one yard on return. Drive begins on Denver 30. Drive ends on Denver 39. Colquitt punts 61 yards into end zone. Touchback. Drive begins on San Diego 20. Drive ends on Denver 35. Novak misses 53-yard field goal. Drive begins on Denver 43. Prater kicks 37-yard field goal at 14:27.

Dec. 4, 2011—Arizona Cardinals 19, Dallas Cowboys 13, at Arizona; Cardinals win toss. Touchback. Drive begins on Arizona 20. Kolb completes 52-yard touchdown pass to Stephens-Howling at 3:04.

Dec. 11, 2011—Denver Broncos 13, Chicago Bears 10, at Denver; Bears win toss. Touchback. Drive begins on Chicago 20. Barber fumbles on Denver 33. Broncos' Dumervil recovers at Denver 34. Prater kicks 51-yard field goal at 6:20.

**OVERTIME GAMES** 

Dec. 18, 2011—Arizona Cardinals 20, Cleveland Browns 17, at Arizona; Browns win toss. Touchback. Drive begins on Cleveland 20. Drive ends on Cleveland 34. Maynard punts 38 yards and Peterson returns 32 yards to Cleveland 40. Feely kicks 22-yard field goal at 3-59.

Dec. 24, 2011—Oakland Raiders 16, Kansas City Chiefs 13, at Kansas City: Raiders win toss. McCann returns kickoff 27 yards. Drive begins on Oakland 24. Janikowski kicks 36-yard field goal at 2-10

Jan. 1, 2012—Arizona Cardinals 23, Seattle Seahawks 20, at Arizona; Seahawks win toss. Washington returns kickoff 47 yards. Drive begins on Seattle 40. Ryan punts 46 yards and Peterson returns 4 yards to Arizona 19. Feely kicks 28-yard field goal at 8:47.

Sept. 9, 2012—Minnesota Vikings 26, Jacksonville Jaguars 23, at Minnesota: Vikings win toss. Harvin returns kickoff 30 yards. Drive begins on Minnesota 25. Walsh kicks 38-yard field goal. Parmele returns kickoff 21 yards. Drive begins on Jacksonville 23. Drive ends on Jacksonville 31 at 4:54.

Sept. 23, 2012—New York Jets 23, Miami Dolphins 20, at Miami; Jets win toss. Touchback. Drive begins on Jets 20. Drive ends on Miami 45. Malone punts 35 yards and Bess makes fair catch at Miami 10. Carpenter misses 48-yard field goal. Drive begins on Jets 38. Folk kicks 33-yard field goal at 8:56.

Sept. 23, 2012—Kansas City Chiefs 27, New Orleans Saints 24, at New Orleans; Chiefs win toss. Touchback. Drive begins on Kansas City 20. Drive ends on New Orleans 46. Colquitt punts 43 yards to New Orleans 3. Drive begins on New Orleans 3. Drive ends on New Orleans 3. Morstead punts 60 yards to Kansas City 37 and Arenas returns punt 10 yards. Drive begins on Kansas City 47. Succop kicks 31-yard field goal at 8:33.

Sept. 23, 2012—Tennessee Titans 44, Detroit Lions 41, at Tennessee; Titans win toss. Reynaud returns kickoff 25 yards. Drive begins on Tennessee 20. Bironas kicks 26-yard field goal. Logan returns kickoff 23 yards. Drive begins on Detroit 22. Drive ends on Tennessee 7 at 8:25.

Sept. 30, 2012—Arizona Cardinals 24, Miami Dolphins 21, at Arizona; Cardinals win toss. Powell returns kickoff 41 yards. Drive begins on Arizona 34. Drive ends on Arizona 31. Zastudil punts 57 yards and Bess returns for 9 yards. Drive begins on Miami 21. Tannehill pass to Hartline is intercepted by Rhodes, who returns it 5 yards. Drive begins on Miami 47. Feely kicks 46-yard field goal at 6:31

Oct. 14, 2012—Detroit Lions 26, Philadelphia Eagles 23, at Philadelphia: Eagles win toss. Boykin returns kickoff 23 yards. Drive begins on Philadelphia 25. Drive ends on Philadelphia 4. McBriar punts 57 yards and Logan returns punt 10 yards. Drive begins at 50. Hanson kicks 45-yard field goal at 4:00.

Oct. 14, 2012—Buffalo Bills 19, Arizona Cardinals 16, at Arizona; Bills win toss. Touchback. Drive begins on Buffalo 20. Drive ends on Arizona 40. Powell punts 40 yards. Touchback. Drive begins on Arizona 20. Skelton's pass to Housler is intercepted by Byrd, who returns it 29 yards. Drive begins on Arizona 6. Lindell kicks 25-yard field goal at 3:50.

Oct. 21, 2012—New England Patriots 29, New York Jets 26, at New England: Patriots win toss. McCourty returns kickoff 17 yards. Drive begins on New England 16. Gostkowski kicks 48-yard field goal. McKnight returns kickoff 19 yards. Drive begins at Jets 15. Ninkovich sacks Sanchez and recovers fumble at Jets 25 at 7:32.

Oct. 21, 2012—Oakland Raiders 26, Jacksonville Jaguars 23, at Oakland; Jaguars win toss. Thomas returns kickoff 14 yards. Drive begins on Jacksonville 19. Henne completes pass to Shorts for 8 yards, and Houston forces fumble, which is recovered by Hanson. Drive begins at Jacksonville 21. Janikowski kicks 40-yard field goal at 2:06.

Oct. 28, 2012—Indianapolis Colts 19, Tennessee Titans 13, at Tennessee; Colts win toss. Touchback. Drive begins on Indianapolis 20. Luck completes 16-yard touchdown pass to Ballard at 4:49.

Nov. 11, 2012-San Francisco 49ers 24, St. Louis Rams 24, at





San Francisco; Rams win toss. Pead returns kickoff 21 yards. Drive begins on St. Louis 18. Drive ends on St. Louis 27. J. Hekker punts 45 yards and Ginn returns for 12 yards. Drive begins on San Francisco 40. Akers misses 41-yard field goal. Drive begins on St. Louis 31. Zuerlein misses 58-yard field goal. Drive begins on San Francisco 48. Drive ends on San Francisco 43. Lee punts 46 yards and Amendola returns for 3 yards. Drive begins on St. Louis 14. Bradford completes pass to Gibson for 24 yards to St. Louis 49 as time evnires

Nov. 12, 2012—Pittsburgh Steelers 16, Kansas City Chiefs 13, at Pittsburgh; Chiefs win toss. Wylie returns kickoff 20 yards. Drive begins on Kansas City 15. Cassel's pass to Bowe intercepted by Timmons, who returns for 23 yards. Drive begins on Kansas City 5. Suisham kicks 23-yard field goal at 0:55.

Nov. 18, 2012—Tampa Bay Buccaneers 27, Carolina Panthers 21, at Carolina; Buccaneers win toss. Touchback. Drive begins on Tampa Bay 20. Freeman completes 15-yard touchdown pass to Clark at 4:20.

Nov. 18, 2012—Dallas Cowboys 23, Cleveland Browns 20, at Dallas; Cowboys win toss. Touchback. Drive begins on Dallas 20. Drive ends on Cleveland 41. Moorman punts 31 yards. Drive begins on Cleveland 10. Drive ends on Cleveland 16. Hodges punts 52 yards and Harris returns for 20 yards. Drive begins on Cleveland 48. Bailey kicks 38-yard field goal at 8:53.

Nov. 18, 2012—Houston Texans 43, Jacksonville Jaguars 37, at Houston; Texans win toss. Touchback. Drive begins on Houston 20. Graham kicks 25-yard field goal. Jennings returns kickoff 29 yards. Drive begins on Jacksonville 32. Scobee kicks 33-yard field goal. Touchback. Henne throws incomplete pass to Blackmon on fourth down. Drive ends on Houston 47. Schaub completes 48-yard touchdown pass to A. Johnson at 12:59.

+Nov. 22, 2012—Houston Texans 34, Detroit Lions 31, at Detroit; Lions win toss. Touchback. Drive begins on Detroit 20. Graham misses 51-yard field goal. Drive begins at Detroit 41. Drive ends at Houston 45. Harris punts 36 yards. Drive begins at Houston 9. Houston intercepts Schaub's pass and returns for 2 yards. Drive begins on Houston 41. Hanson misses 47-yard field goal. Drive begins on Houston 37. M. Schaub pass to J. Casey for 15 yards. M. Schaub pass to A. Johnson for 23 yards. M. Schaub pass to J. Casey for 11 yards. S. Graham kicks 32-yard field goal at 12:39.

Nov. 25, 2012—Baltimore Ravens 16, San Diego Chargers 13, at San Diego; Chargers win toss. Carr returns kickoff 25 yards. Drive begins on San Diego 16. Drive ends on 50. Scifres punts 39 yards. Drive begins on Baltimore 11. Drive ends on Baltimore 48. Koch punts 52 yards. Touchback. Drive begins on San Diego 20. Drive ends on San Diego 27. Scifres punts 63 yards and J. Jones returns for for 1 yard. Drive begins on Baltimore 11. Tucker kicks 38-yard field goal at 13:53.

Dec. 2, 2012—Seattle Seahawks 23, Chicago Bears 17, at Chicago; Seahawks win toss. Touchback. Drive begins on Seattle 20. Wilson completes 13-yard touchdown pass to Rice at 7:27.

Dec. 2, 2012—St. Louis Rams 16, San Francisco 49ers 13, at St. Louis; Rams win toss. Touchback. Drive begins on St. Louis 20. Drive ends on St. Louis 33. Hekker punts 47 yards. Drive begins on San Francisco 20. Drive ends on San Francisco 28. Lee punts 60 yards and Pettis returns for 15 yards. Drive begins on St. Louis 27. Drive ends on St. Louis 36. Hekker punts 14 yards. Drive begins on 50. Akers misses 51-yard field goal. Drive begins on St. Louis 41. Zuerlein kicks 54-yard field goal at 14:34.

Dec. 9, 2012—Washington Redskins 31, Baltimore Ravens 28, at Washington; Ravens win toss. J. Jones returns kickoff 27 yards. Drive begins on Baltimore 25. Drive ends on Baltimore 32. Koch punts 56 yards and Crawford returns for 64 yards. Drive begins on Baltimore 24. Forbath kicks 34-yard field goal at 3:23.

Dec. 16, 2012— Dallas Cowboys 27, Pittsburgh Steelers 24, at Dallas: Steelers win toss. Touchback. Drive begins on Pittsburgh 20. Roethlisberger's pass intercepted by Carr, who returns returns it for 36 yards. Drive begins on Pittsburgh 1. Bailey kicks 21-yard field goal at 1:24.

Dec. 23, 2012— New Orleans Saints 34, Dallas Cowboys 31, at

Dallas; Cowboys win toss. Touchback. Drive begins on Dallas 20. Drive ends on Dallas 36. Moorman punts 46 yards and Sproles returns for 8 yards. Drive begins on New Orleans 26. Hartley kicks 20-yard field goal at 4:27.

Sept. 15, 2013—Houston Texans 30, Tennessee Titans 24, at Houston; Texans win toss. K. Martin returns kickoff 26 yards. Drive begins on Houston 22. Schaub completes 3-yard touchdown to D. Hopkins at 10:32.

Sept. 29, 2013—Seattle Seahawks 23, Houston Texans 20, at Houston; Texans win toss. Touchback. Drive begins on Houston 20. Drive ends on Houston 40. Lechler punts 60 yards. Touchback. Drive begins on Seattle 20. Drive ends on Houston 47. Ryan punts 34 yards and Martin makes fair catch at Houston 13. Drive begins on Houston 13. Drive ends on Houston 40. Lechler punts 61 yards to and Tate returns 32 yards. Drive begins on Seattle 31. Hauschka kicks 45-yard field goal at 3:23.

Oct. 13, 2013—Cincinnati Bengals 27, Buffalo Bills 24, at Buffalo; Bengals win toss. Tate returns kickoff 27 yards. Drive begins on Cincinnati 23. Drive ends on Buffalo 37. Huber punts 30 yards and McKelvin makes fair catch at Buffalo 7. Drive begins on Buffalo 7. Drive ends on Buffalo 11. Moorman punts 51 yards to Cincinnati 38 and Tate returns 29 yards. Drive begins on Buffalo 33. Nugent kicks 43-yard field goal at 6:49.

Oct. 20, 2013—New York Jets 30, New England Patriots 27, at New York; Patriots win toss. Blount returns kickoff 22 yards. Drive begins on New England 22. Drive ends on New England 38. Allen punts 62 yards. Touchback. Drive begins on New York 20. Folk kicks 42-yard field goal at 5:12.

# Oct. 31, 2013—Miami Dolphins 22, Cincinnati Bengals 20, at Miami; Dolphins win toss. Touchback. Drive begins on Miami 20. Drive ends on Miami 29. Fields punts 48 yards and Tate returns 2 yards. Drive begins on Cincinnati 25. Drive ends on Miami 39. Huber punts 25 yards and Thigpen makes fair catch at Miami 14. Drive begins on Miami 14. Drive ends on Cincinnati 40. Fields punts 32 yards to Cincinnati 8. Drive begins on Cincinnati 8. Dalton sacked in end zone by Wake for safety at 6:38.

Nov. 3, 2013—Washington Redskins 30, San Diego Chargers 24, at Washington; Redskins win toss. Morgan returns kickoff 24 yards. Drive begins on Washington 22. Young rushes for 4-yard touchdown at 8:59.

Nov. 3, 2013—Seattle Seahawks 27, Tampa Bay Buccaneers 24, at Seattle: Buccaneers win toss. Touchback. Drive begins on Tampa Bay 20. Drive ends on Tampa Bay 16. Koenen punts 52 yards and Tate returns 8 yards. Drive begins on Seattle 40. Hauschka kicks 27-yard field goal at 8:16.

Nov. 10, 2013—Baltimore Ravens 20, Cincinnati Bengals 17, at Baltimore; Bengals win toss. Touchback. Drive begins on Cincinnati 20. Dalton completes pass to RB G. Bernard for -11 yards on 4th-and-2. Drive ends on Baltimore 44. Drive begins on Baltimore 44. Tucker kicks 46-yard field goal at 5:34.

Nov. 17, 2013—Chicago Bears 23, Baltimore Ravnes 20, at Chicago; Ravens win toss. Touchback. Drive begins on Baltimore 20. Drive ends on Chicago 46. Koch punts 26 yards. Drive begins on Chicago 20. Gould kicks 38-yard field goal at 8:46.

Nov. 24, 2013—Minnesota Vikings 26, Green Bay Packers 26, at Green Bay: Packers win toss. Hyde returns kickoff 21 yards. Drive begins on Green Bay 21. Crosby kicks 20-yard field goal at 10:28. Patterson returns kickoff 25 yards. Drive begins on Minnesota 20. Walsh kicks 35-yard field goal. Touchback. Drive begins on Green Bay 20. Drive ends on Green Bay 21. Masthay punts 40 yards. Drive begins on Minnesota 39. Drive ends on Minnesota 44. Locke punts 46 yards. Drive begins on Green Bay 10. Drive ends on Green Bay 27. Masthay punts 39 yards. Ponder completes pass to Patterson for 21 yards to Green Bay 45 as time expires.

# Nov. 24, 2013—New England Patriots 34, Denver Broncos 31, at New England; Patriots win toss and elect to defend north goal. Touchback. Drive begins on Denver 20. Drive ends on Denver 42. Colquitt punts 40 yards. Drive begins on New England 18. Drive ends on New England 37. Allen punts 51 yards and Welker returns 1 yard. Drive begins on Denver 13. Drive ends on New England 42.





Colquitt punts 22 yards. Drive begins on New England 20. Drive ends on New England 43. Allen punts 42 yards. Carter muffs punt and Edner recovers for New England. Drive begins on Denver 13. Gostkowski kicks 31-yard field goal at 2:00.

Dec. 1, 2013—Minnésota Vikings 23, Chicago Bears 20, at Minnesota; Bears win toss. Ford returns kickoff 9 yards. Drive begins on Chicago 29. Drive ends on Chicago 46. Podlesh punts 32 yards. Drive begins on Minnesota 22. Walsh misses 57-yard field goal. Drive begins on Chicago 47. Gould misses 47-yard field goal. Drive begins on Minnesota 37. Walsh kicks 34-yard field goal at 1:47.

Dec. 1, 2013—Atlanta Falcons 34, Buffalo Bills 31, at Buffalo in Toronto; Bills win toss. Touchback. Drive begins on Buffalo 20. Manuel throws 22 yard pass to Chandler and W. Moore forces fumble, which is recovered by Alford. Drive begins on Buffalo 47. Bryant kicks 36-yard field goal at 12:04.

Dec. 15, 2013—Arizona Cardinals 37, Tennessee Titans 34, at Tennessee: Titans win toss. Washington returns kickoff 24 yards. Drive begins on Tennessee 24. Fitzpatrick's pass intercepted by Cason, who returns it 16 yards. Drive begins on Arizona 46. Feely kicks 41-yard field goal at 10:22.

Dec. 22, 2013—New York Giants 23, Detroit Lions 20, at Detroit; Giants win toss. Cox returns kickoff 56 yards. Drive begins on New York 49. Brown rushes for 7 yards and Fairley forces fumble, which is recovered by Young. Drive begins on Detroit 28. Martin punts 53 yards. Drive begins on New York 28. Brown kicks 45-yard field goal at 7:37

Dec. 29, 2013—San Diego Chargers 27, Kansas City Chiefs 24, at San Diego; Chargers win toss. Touchback. Drive begins on San Diego 20. Novak kicks 36-yard field goal. Demps returns kickoff 30 yards. Drive begins on Kansas City 26. Daniel pass incomplete to A. Jenkins on fourth-and-15 at 3:25.

Sept. 7, 2014—Atlanta Falcons 37, New Orleans Saints 34, at Atlanta: Saints win toss. Touchback. Drive begins on New Orleans 20. Brees throws 13-yard pass to Colston and Moore forces fumble and recovered by Bartu. Drive begins on New Orleans 38. Bryant 52-yard field goal at 13:22.

Sept. 7, 2014—Buffalo Bills 23, Chicago Bears 20, at Chicago; Bears win toss. Touchback. Drive begins on Chicago 20. Drive ends on Chicago 36. O'Donnell punts 42 yards out of bounds at Buffalo 22. Drive begins on Buffalo 22. Spiller rushes for 13 yards. Manuel passes to Williams for 20 yards. Jackson rushes for 38 yards. Carpenter 27-yard field goal at 9:51.

Sept. 21, 2014—Seattle Sehawks 26, Denver Broncos 20, at Seattle: Seahawks win toss. Touchback. Drive begins on Seattle 20. Wilson passes to Harvin for 11 yards. Wilson passes to Kearse for 12 yards. Lynch rushes for 6-yard touchdown.

Oct. 5, 2014—New Orleans Saints 37, Tampa Bay Buccaneers 31, at New Orleans; Saints win toss. Touchback. Drive begins on New Orleans 20. Brees passes to Colston for 21 yards. Brees passes to Watson for 11 yards. Robinson rushes for 18-yard louchdown. Oct. 5, 2014—Dallas Cowboys 20, Houston Texans 17, at Dallas; Texans win toss. Touchback. Drive begins on Houston 20. Drive ends on Dallas 48. Lechler punts for 28 yards to Dallas 20. Drive begins on Dallas 10. Murray rushes for 11 yards. Romo passes to Bryant for 37 yards. Bailey 49-yard field goal at 8:37.

Oct. 12, 2014—Carolina Panthers 37, Cincinnati Bengals 37, at Cincinnati; Bengals win toss. Touchback. Drive begins on Cincinnati 20. Dalton passes to Sanu for 15 yards. Bernard rushes for 10 yards. Nugent 42-yard field goal at 8:40. Brown returns kickoff 24 yards. Drive begins on Carolina 22. Newton passes to Olsen for 11 yards. Newton rushes for 12 yards. Gano 36-yard field goal at 2:24. Touchback. Drive begins on Cincinnati 20. Dalton passes to Wright for 24 yards. Nugent misses 36-yard field goal at 0:02.

Oct. 26, 2014—Minnesofa Vikings 19, Tampa Bay Buccaneers 13, at Tampa Bay; Buccaneers win toss. Holliday returns kickoff 25 yards. Drive begins on Tampa Bay 17. Glennon passes to Seferian-Jenkins for 10 yards and Barr forces fumble and Barr recovers fumble and returns for 27-yard touchdown.

\* Oct. 27, 2014—Washington Redskins 20, Dallas Cowboys 17, at Dallas; Redskins win toss. Touchback. Drive begins on Washington  McCoy passes to Garcon for 23 yards. McCoy passes to Reed for 16 yards. Forbath 40-yard field goal at 9:48. Touchback. Drive begins on Dallas 20. Romo pass incomplete to Bryant on fourth-andthree at 8:21

Nov. 9, 2014—San Francisco 49ers 27, New Orleans Saints 24, at New Orleans; Saints win toss. Touchback. Drive begins on New Orleans 20. Brees passes to Stills for 16 yards. Drive ends on San Francisco 49. Morstead punts for 49 yards for touchback. Drive begins on San Francisco 20. Hyde rushes for 15 yards. Drive ends on San Francisco 40. Lee punts for 51 yards to New Orleans 9. Drive begins on New Orleans 9. Brees sacked by Brooks and Brooks forces fumble and Bortand recovers fumble. Drive begins on New Orleans 17. Dawson 35-yard field goal at 5:18.

Dec. 7, 2014—Minnesota Vikings 30, New York Jets 24, at Minnesota; Jets win toss. Touchback. Drive begins on New York 20. Smith passes to Decker for 26 yards. Drive ends on Minnesota 43. Ouigley punts for 35 yards to Minnesota 8. Drive begins on Minnesota 8. Bridgewater passes to Wright for 87-yard touchdown.

#Dec. 20, 2014—San Diego Chargers 38, San Francisco 49ers 35, at San Francisco; 49ers win toss. Patton returns kickoff 24 yards. Drive begins on San Francisco 30. Patton rushes for 20 yards and Weddle forces fumble and recovered by Lissemore. Drive begins on San Diego 38. Rivers passes to Royal for 11 yards. Brown rushes for 9 yards. Novak 40-yard field goal at 10:11.

Sept. 13, 2015—St. Louis Rams 34, Seattle Seahawks 31, at St. Louis; Rams win toss. B. Marquez returns kick for no gain. Drive begins on Seattle 49. N. Foles passes to S. Bailey for 22 yards. G. Zuerlein 37-yard field goal at 12:10. Touchback. Drive begins on Seattle 20. R. Wilson passes to M. Lynch for 19 yards. M. Lynch rushes for -1 yard on fourth-and-one at 9:11.

# Oct. 1, 2015—Baltimore Ravens 23, Pittsburgh Steelers 20, at Pittsburgh; Steelers win toss. D. Archer returns kick for 31 yards. Drive begins on Pittsburgh 31. L. Bell rushes for 22 yards. M. Vick rushes for no gain on fourth-and-two at 12:37. Turnover on downs. Drive begins on Baltimore 39. J. Flacco pass incomplete on third down. Baltimore punts at 12:09. A. Brown returns punt for 29 yards. Drive begins on Pittsburgh 41. M. Vick passes to A. Brown for 17 yards. M. Vick pass incomplete on fourth-and-one at 9:45. Turnover on downs. Drive begins on Baltimore 33. J. Flacco passes to K. Aiken for 11 yards. J. Tucker 52-yard field goal at 5:13.

Oct. 4, 2015—Indianapolis Colts 16, Jacksonville Jaguars 13, at Indianapolis; Jaguars win toss. Touchback. Drive begins on Jacksonville 20. T. Yeldon rushed for 36 yards. B. Anger punts 30 yards. Fair catch. Drive begins on Indianapolis 16. Three-and-out. Indianapolis punts at 12:25. B. Walters returns punt for 14 yards. Drive begins on Jacksonville 39. B. Bortles passes to A. Robinson for 14 yards. J. Meyers misses 48-yard field goal at 8:18. Drive begins on Indianapolis 38. M. Hasselbeck passes to C. Fleener for 28 yards. F. Gore rushes for 22 yards. A. Vinatleri 27-yard field goal at 4:41.

# Oct. 4, 2015—New Orleans Saints 26, Dallas Cowboys 20, at New Orleans; Saints win toss. Touchback. Drive begins on New Orleans 20. D. Brees pass to C.J. Spiller for an 80 yard touchdown at 14:57. Oct. 11, 2015—Cincinnati Bengals 27, Seattle Seahawks 24, at Cincinnati; Seahawks win toss. Touchback. Drive begins on Seattle 20. R. Wilson passes to F. Jackson for 9 yards. J. Ryan punts 36 yards, out of bounds at 11:37. Drive starts on Cincinnati 26. A. Dalton passes to A. Green for 13 yards. K. Huber punts 50 yards for a touchback at 9:11. Drive begins on Seattle 20. R. Wilson passes to F. Jackson for 12 yards. J. Ryan punts 62 yards. A. Jones returns punt 19 yards at 7:14. Drive starts on Cincinnati 43. A. Dalton passes to T. Eifert for 12 yards. G. Bernard rushed for 13 yards. M. Nugent 42-yard field goal at 3:36.

Oct. 11, 2015—Atlanta Falcons 25, Washington 19, at Atlanta; Redskins win toss. Touchback. Drive starts at Redskins 20. K. Cousins passes to J. Crowder for 17 yards. K. Cousins pass intercepted by R. Alford. Returned 59 yards for a touchdown at 12:15. Oct. 11, 2015—Cleveland Browns 33, Baltimore 30, at Baltimore;

Oct. 11, 2015—Cleveland Browns 33, Baltimore 30, at Baltimore; Baltimore wins toss. Kick returned by J. Ross for 20 yards. Drive starts at Baltimore 15. S. Koch punts 55 yards at 14:06. T. Benjamin returns punt 5 yards. Drive starts at Cleveland 35. J. McCown pass-



es to G. Barnidge for 19 yards. T. Coons 32-yard field goal at 6:43. Oct. 18, 2015—Denver Broncos 26, Cleveland Browns 23, at Cleveland; Denver wins the toss. Kick returned by K. Bibbs for 15 yards. Drive starts at Denver 31. P. Manning pass intercepted by B. Mingo at 14:34. Interception returned 7 yards. Drive starts at Denver 39. J. McCown sacked for a loss of 8 yards. A. Lee punts 45 yards at 11:58. Norwood muffs punt and recovers the ball at Denver 12. P. Manning passes to O. Daniels for 18 yards. C. Anderson rushes for 11 yards. B. McManus 34-yard field goal at 4:56.

Ocf. 18, 2015—Detroit Lions 37, Chicago Bears 34, at Detroit; Detroit wins toss. Touchback. Drive starts at Lions 20. M. Stafford passes to C. Johnson for 13 yards. S. Martin punts 55 yards at 11:29. M. Mariani returns the punt 15 yards. Drive starts on Bears 21. J. Cutler passes to M. Bennett for 9 yards. P. O'Donnell punts 52 yards at 10:09. Fair catch. Drive starts on Lions 18. M. Stafford runs for 8 yards. S. Martin punts 60 yards at 8:13. Drive starts on Bears 22. P. O'Donnell punts 51 yards at 6:37. G. Tate returns punt 24 yards. Penalty-Illegal Block Above the Waist. Drive starts at Lions 14. M. Stafford passes to A. Abdullah for 13 yards. M. Stafford passes to C. Johnson for 57 yards. M. Prater 27-yard field goal at 2:29.

Nov. 1, 2015—Tampa Bay Buccaneers 23, Atlanta Falcons 20, at Atlanta: Tampa Bay wins toss. Touchback. Drive starts at Buccaneers 20. J. Winston passes to M. Evans for 14 yards. D. Martin rushes for 10 yards. Penalty-Defensive Pass Interference on P. Adams, 16 yards. C. Barth 31-yard field goal at 7:53. E. Weems returns kickoff 27 yards. M. Ryan passes to J. Jones for 19 yards. M. Ryan sacked by H. Jones and fumbles the ball, D. Freeman recovers the ball. M. Ryan incomplete pass to J. Hardy on fourth down at

\* Nov. 2, 2015—Carolina Panthers 29, Indianapolis Colts 26, at Carolina; Indianapolis wins toss. O. Bray returns kick 45 yards. Drive starts at Indianapolis 45. A. Luck rushes for 11 yards. A. Luck passes to C. Fleener for 6 yards. A. Vinatieri 50-yard field goal at 12:04. Touchback. Drive starts at Carolina 20. C. Newton passes to G. Olsen for 19 yards. C. Newton passes to T. Ginn for 12 yards. G. Gano 42-yard field goal at 7:50. O. Bray returns kick 34 yards. Drive starts at Indianapolis 29. A. Luck intercepted by L. Kuechly at 7:10. Drive starts at Indianapolis 39. C. Newton passes to J. Cotchery for 5 yards. G. Gano 52-yard field goal at 5:22.

Nov. 8, 2015—Tennessee 34, New Orleans Saints 28, at New Orleans. Tennessee wins toss. Touchback. Drive starts at Tennessee 20. M. Mariota passes to D. Green-Beckham for 14 yards. M. Mariota passes to C. Stevens for 24 yards. M. Mariota passes to D. Green-Beckham for 9 yards. M. Mariota passes to A. Fasano for a 5 yard touchdown at 9:50.

Nov. 8, 2015—Minnesota 21, St. Louis Rams 18, at Minnesota. Minnesota wins toss and elects to kick. Touchback. Drive starts at St. Louis 20. T. Gurley rushes for a 6 yard loss. N. Foles passes to T. Austin for no gain. J. Hekker punts 63 yards at 13:32. M. Sherels returns punt 26 yards. Drive starts at Minnesota 49. S. Hill passes to R. Ellison for 6 yards. A. Peterson rushes for 6 yards. B. Walsh, 40 yard field goal at 9:20.

# Nov. 8, 2015—Philadelphia 33, Dallas Cowboys 27, at Dallas. Philadelphia wins toss. Touchback. Drive starts at Philadelphia 20. S. Bradford passes to D. Murray for 14 yards. D. Murray rushes for 20 yards. D. Murray rushes for 9 yards. S. Bradford passes to J. Matthews for a 41 yard touchdown at 10:59.

# Nov. 29, 2015—Denver 30, New England Patriots 24, at Denver. New England wins toss. Touchback. Drive starts at New England 20. T. Brady sacked by V. Miller for a loss of 7. T. Brady passes incomplete to J. White. R. Allen punts 58 yards at 14:01. E. Sanders returns punt 14 yards. Drive starts at Denver 43. B. Osweiler passes to O. Daniels for 7 yards. C.J. Anderson rushes for a 48 yard touchdown at 12:32.

Dec. 6, 2015—New York Jets 23, New York Giants 20, at New York Giants. Jets win toss. A. Cromartie returns the ball 20 yards. Drive starts at Jets 26. R. Fitzpatrick passes to E. Decker for 11 yards. R. Fitzpatrick passes to B. Marshall for 13 yards. R. Fitzpatrick passes to E. Decker for 17 yards. R. Bullock 31-yard field goal at 8:45. Jets kickoff. D. Harris returns the ball 43 yards. Drive starts at the Giants

42. E. Manning passes to O. Beckham for 9 yards. E. Manning passes to O. Beckham for 20 yards. J. Brown misses a 48-yard field goal at 6:38.

Dec. 6, 2015—San Francisco 49ers 26, Chicago Bears 20, at Chicago. San Francisco wins the toss. B. Ellington returns the ball 40 yards. Drive starts at San Francisco 40. B. Gabbert passes incomplete to A. Boldin. B. Pinion punts 45 yards at 14:37. Drive starts Chicago 15. J. Cutler passes to M. Forte for 9 yards. P. O'Donnell punts 54 yards at 13:13. Drive starts at San Francisco 29. B. Gabbert passes to T. Smith for a 71 yard touchdown at 12:50.

# Dec. 24, 2015—Oakland Raiders 23, San Diego Chargers 20, at Oakland. Oakland wins the toss. Touchback. Drive starts at Oakland 20. D. Carr passes to A. Holmes for 16 yards. D. Carr passes to S. Roberts for 33 yards. S. Janikowski kicks a 31-yard field goal at 8:05. Touchback. Drive starts at San Diego 20. D. Woodhead runs for 5 yards. P. Rivers passes to D. Woodhead for 2 yards. P. Rivers incomplete pass to D. Inman, turnover on downs ends the game at 6:35. Dec. 27, 2015—New York Jets 26, New England Patriots 20, at New York. New England wins the toss, elects to kick. Touchback. Drive starts at New York 20. R. Fitzpatrick passes to Q. Enuwa for 48 yards. R. Fitzpatrick passes to E. Decker for a 6 yard touchdown at 12:23.

\* Dec. 28, 2015—Denver Broncos 20, Cincinnati Bengals 17, at Denver. Denver wins the toss. Touchback. Drive starts at Denver 20. B. Osweiler passes to O. Daniels for 12 yards. R. Hillman runs for 7 yards. B. Osweiler passes to D. Thomas for 12 yards. B. McManus kicks a 37-yard field goal at 10:00. B. Tate returns kick for 29 yards. Drive starts at the Cincinnati 33. A. McCarron fumbles, recovered by D. Ware to end the game at 9:48.

Jan. 3, 2016—San Francisco 49ers 19, St. Louis Rams 16, at San Francisco. San Francisco wins the toss. Touchback. Drive starts at San Francisco 20. B. Gabbert passes to D. Harris for 5 yards. B. Gabbert passes to V. McDonald for 24 yards. B. Pinion punts 31 yards at 12:03. No gain on the return. Drive starts at St. Louis 19. T.Mason rushes for 11 yards. C. Keenum passes to K. Britt for 18 yards. C. Keenum passes to K. Britt for 18 yards. C. Keenum passes to B. Cunningham for 13 yards. G. Zuerlein 48-yard field goal attempt BLOCKED at 4:49. Recovered by J. Ward at San Francisco 8, returned 18 yards. Drive starts at San Francisco 26. B. Gabbert passes to T. Smith for 15 yards. B. Gabbert passes to O. Patton for 33 yards. P. Dawson 23-yard field goal at 3:77

Sept. 11, 2016—Kansas City Chiefs 33, San Diego Chargers 27, at Kansas City: Chiefs win toss. Touchback. A. Smith passes to S. Ware for 20 yards. S. Ware rushes for 13 yards. A. Smith passes to T. Kelce for 15 yards. A. Smith rushes for a 2-yard touchdown at 9:53.

Sept. 25, 2016—Miami Dolphins 30, Cleveland Browns 24, at Miami; Dolphins win toss. J. Grant returns the kickoff 27 yards. Drive begins on Mia. 22. R. Tannehill passes to D. Sims for 18 yards. M. Darr punts for 47 yards. No return. Drive begins on Cle. 9. I. Crowell rushes for 9 yards. C. Kessler passes to T. Pryor for 9 yards. C. Kessler sacked by N. Suh. B. Colquitt punts for 44 yards. J. Landry returns the punt 13 yards. Drive begins on Cle 44. R. Tannehill passes to J. Landry for 32 yards. J. Ajayi rushes for an 11-yard touchdown at 8:26.

#Oct. 16, 2016—Houston Texans 26, Indianapolis Colts 23, at Houston; Colts win toss. J. Ferguson returns the kickoff 23 yards. Drive begins on Ind. 26. A. Luck passes to E. Swoope for 7 yards. F. Gore rushes for 7 yards. A. Luck sacked by B. McKinney. P. McAfee punts for 41 yards. T. Ervin returns the punt 17 yards. Drive begins on Hou. 33. B. Osweiler passes to C. Fiedorowicz for 9 yards. L. Miller rushes for 10 yards. B. Osweiler passes to J. Strong for 36 yards. N. Novack kicks a 33-yard field goal at 8:10.

Oct. 23, 2016—San Diego Chargers 33, Atlanta Falcons 30, at Atlanta; Falcons win toss. Touchback. M. Ryan passes to D. Freeman for 7 yards. M. Ryan passes to M. Sanu for 11 yards. D. Freeman rushes for a loss of a yard on fourth-and-one. Turnover on downs. Drive begins at the Atl. 43. P. Rivers passes to A. Gates for 11. M. Gordon rushes for 5 yards. J. Lambo kicks a 42-yard field goal at 9:01.







#Oct. 23, 2016—Arizona Cardinals 6, Seattle Seahawks 6, at Arizona. Arizona wins toss. Touchback. C. Palmer passes to J. Nelson for 20 yards. C. Palmer passes to M. Floyd for 18 yards. C. Catanzaro kicks a 45-yard field goal at 11:23. Kickoff results in a touchback. C. Michael rushed for 10 yards. R. Wilson passes to J. Graham for 13 yards. R. Wilson passes to J. Graham for 14 yards. S. Hauschka kicks a 36-yard field goal at 6:42. Kickoff results in a touchback. C. Palmer passes to I. Momah for 27 yards. C. Palmer passes to J. Nelson for 40 yards. C. Catanzaro 24-yard field goal attempt no good. Turnover on downs. Drive begins on the Sea. 20. R. Wilson passes to J. Kearse for 31 yards. R. Wilson passes to D. Baldwin for 27 yards. S. Hauschka 28-yard field goal attempt no good. Turnover on downs. Drive begins on Ari. 20. C. Palmer passes to L. Fitzgerald for 19 yards. Time expires.

\*Oct. 30, 2016—Cincinnati Bengals 27, Washington Redskins 27, at Wembley Stadium, London: Washington wins toss. Touchback. K. Cousins passes to P. Garcon for 16 yards. K. Cousins passes to C. Thompson for 13 yards. Drive begins on the Cin. 17. A. Dalton passes to G. Bernard for 14 yards. J. Hill rushes for 8 yards. A. Dalton rushes for 14 yards. K. Huber punts for 41 yards. No return. FC Interference penalty on D. Dennard. Drive begins on the Was. 22. K. Cousins passes to J. Reed for 14 yards. K. Cousins passes to P. Garcon for 12 yards. R. Kelley rushes for 16 yards. D. Hopkins 34-yard field goal attempt no good. Turnover on downs. Drive begins on the Cin. 24. A. Dalton passes to T. Boyd for 9 yards. Turnover-A. Dalton fumbles, recovered by A. Lanier. Drive begins on Cin. 47. K. Cousins passes to J. Reed for 8 yards. Time expires.

Oct. 30, 2016—Oakland Raiders 30, Tampa Bay Buccaneers 24, at Tampa Bay; Oakland wins toss. Touchback. D. Carr passes to M. Crabtree for 45 yards. J. Richard rushes for 5 yards. S. Janikowski 52-yard field goal attempt no good. Turnover on downs. Drive begins on TB 42. J. Winston passes to M. Evans for 5 yards. B. Anger punts for 53 yards. Touchback. D. Carr passes to M. Crabtree for 5 yards. L. Murray rushes for 19 yards. D. Carr passes to M. Crabtree for 41 yards. D. Carr passes to A. Copper for 20 yards. D. Carr sacked by J. Adjei-Barimah. D. Carr passes to C. Walford for 13 yards. D. Carr passes to M. Crabtree for 10 yards. M. King punts for 32 yards. Drive begins on Tampa Bay 11. A. Smith rushes for 5 yards, fumbles and recovers for no gain. B. Anger punts for 42 yards. Drive begins on Oakland 40. D. Carr passes to L. Murray for 12 yards. D. Carr passes to M. Crabtree for 7 yards. D. Carr passes to S. Roberts for 41-yard touchdown at 1:45.

#Oct. 30, 2016—Dallas Cowboys 29, Philadelphia Eagles 23, at Dallas; Dallas wins toss. Touchback. D. Prescott passes to T. Williams for 10 yards. D. Prescott passes to C. Beasley for 24 yards. D. Prescott passes to C. Beasley for 7 yards. E. Elliott rushes for 12 yards. D. Prescott passes to E. Elliott for 10 yards. D. Prescott passes to J. Witten for a 5-yard touchdown at 7:48.

Nov. 6, 2016—Detroit Lions 22, Minnesota Vikings 16, at Minnesota; Detroit wins toss. Drive begins on Detroit 13. M. Stafford passes to G. Tate for 8 yards. M. Stafford passes to E. Ebron for 23 yards. M. Stafford passes to G. Tate for 12 yards. T. Reddick rushes for 5 yards. M. Stafford sacked by E. Griffen. Penalty-Defensive Pass Interference on X. Rhodes, 13 yards. M. Stafford passes to G. Tate for a 28-yard touchdown at 8:21.

#Nov. 27, 2016—Kansas City Chiefs 30, Denver Broncos 27, at Denver; Denver wins toss. Touchback. D. Booker rushes for 7 yards. T. Siemian passes to D. Booker for 22 yards. Penalty-Defensive Pass Interference on K. Archer, 12 yards. T. Siemian sacked by T. Hali. B. McManus kicks a 44-yard field goal at 8:51. D. Thomas returns kickoff 41 yards. Drive begins on Kansas City 35. A Smith passes to T. Hill for 5 yards. A. Smith passes to T. Kelce for 21 yards. S. Ware rushes for 7 yards. C. Santos kicks 37-yard field goal at 4:19. Touchback. T. Siemian rushes for 8 yards. D. Booker rushes for 6 yards. K. Bibbs rushes for 7 yards. T. Siemian passes to A. Derby for 10 yards. B. McManus 62-yard field goal attempt is no good. Turnover on downs. Drive begins on Denver 48. A. Smith rushes for 6 yards. A. Smith passes to T. Kelce for 16 yards. C. Santos

kicks a 34-yard field goal at :02.

Dec. 11, 2016—New York Jets 23, San Francisco 49ers 17, at San Francisco; San Francisco wins toss. Touchback. C. Kaepernick passes to G. Celek for 5 yards. C. Hyde rushes for 25 yards. C. Kaepernick passes to C. Harper for 8 yards. Turnover on downs. Drive begins on New York 37. B. Powell rushes for 8 yards. B. Petty passes to R. Anderson for 26 yards. B. Powell rushes for 9 yards. B. Powell rushes for a 19-yard touchdown at 8:35.

Dec. 24, 2016—Miami Dolphins 34, Buffalo Bills 31, at Buffalo; Buffalo wins toss. Touchback. T. Taylor passes to C. Clay for 11 yards. M. Gillislee rushes for 35 yards. T. Taylor passes to S. Watkins for 14 yards. R. Bush rushes for a loss of 8 yards. D. Carpenter 45-yard field goal is no good. Turnover on downs. Drive begins on Miami 35. J. Ajayi rushes for 9 yards. K. Drake rushes for 6 yards. M. Darr punts 41 yards. Drive starts on Buffalo 4. L. McCoy rushes for 6 yards. L. McCoy rushes for 5 yards. T. Taylor rushes for 5 yards. T. Taylor passes to C. Clay for 16 yards. Drive begins on Miami 15. J. Ajayi rushes for 57 yards. C. Schmidt punts 44 yards. Drive begins on Miami 15. J. Ajayi rushes for 57 yards. J. Ajayi rushes for 6 yards. A. Franks kicks a 27-yard field goal at :47.

Jan. 1, 2017—Pittsburgh Steelers 27, Cleveland Browns 24, at Pittsburgh; Cleveland wins toss. Kickoff returned 24 yards by M. Alford. Drive begins on Cleveland 19. R. Griffin passes to T. Pryor for 9 yards. R. Griffin passes to A. Hawkins for 9 yards. G. Alkinson III rushes for 11 yards. R. Griffin passes to C. Coleman for 10 yards. R. Griffin passes to C. Coleman for 10 yards. R. Griffin passes to C. Coleman for 5 yards. R. Griffin passes to C. Coleman for 5 yards. R. Griffin passes to C. Coleman for 5 yards. R. Griffin passes to A. Hawkins for a loss of 14 yards. C. Parkey kicks 34-yard field goal at 7:21. Touchback. L. Jones passes to E. Rogers for 6 yards. L. Jones passes to E. Rogers for 19 yards. L. Jones passes to E. Rogers for 8 yards. L. Jones passes to E. Rogers for 8 yards. L. Jones passes to D. Ayers for 6 yards. L. Jones passes to C. Hamilton for 26-yard touchdown at 2:57.

Sept. 17, 2017—Arizona Cardinals 16, Indianapolis Colts 13, at Indianapolis; Indianapolis wins toss. Q. Bray returns kickoff 30 yards. Drive begins on Ind. 26. T. Mathieu interception. Drive begins on Ind. 21. P. Dawson kicks 30-yard field goal at 8:05.

Sept. 24, 2017—Chicago Bears 23, Pittsburgh Steelers 17, at Chicago; Chicago wins toss. D. Thompson returns kickoff 18 yards. Drive begins on Chi. 26. T. Cohen rushes for 36 yards. J. Howard rushes for 18 yards. J. Howard rushes for 19-yard touchdown at 8:34

Sept. 24, 2017—Green Bay Packers 27, Cincinnati Bengals 24, at Green Bay; Cincinnati wins toss. Touchback. K. Huber punts 58 yards. Drive begins at GB 21. A. Rodgers passes to G. Allison for 72 yards. M. Crosby kicks 27-yard field goal at 6:26.

Oct. 1, 2017—New York Jets 23, Jacksonville Jaguars 20, at New York Jets; Jaguars win toss. Touchback. Defensive Pass Interference on B. Skrine. B. Nortman punts for 51 yards. Drive begins on NYJ 3. L. Edwards punts for 40 yards. Drive begins on NYJ 9. J. McCown Passes to R. Anderson for 8 yards. L. Edwards punts 70 yards. Drive begins on Jax. 3. B. Nortman punts 45 yards. Drive begins on Jax. 3. E. Nortman punts 45 yards. Drive begins on Jax. 25. C. Catanzaro kicks 41-yard field goal at :32.

Oct. 1, 2017—Arizona Cardinals 18, San Francisco 49ers 15, at Arizona; 49ers win toss. V. Bolden returns the kickoff 27 yards. Drive begins on SF 22. Defensive pass interference on P. Peterson. B. Hoyer passes to P. Garcon for 11 yards. B. Hoyer passes to T. Taylor for 8 yards. K. Juszczyk rushes for 8 yards. B. Hoyer passes to C. Hyde for 9 yards. R. Gould kicks 23-yard field goal at 2:28. Touchback. C. Palmer passes to A. Ellington for 11 yards. C. Palmer passes to Ja. Brown for 17 yards. C. Palmer passes to Ja. Brown for 17 yards. C. Palmer passes to Ja. Brown for 17 yards. Defensive pass interference on J. Ward. C. Palmer passes to L. Fitzgerald for 19-yard touchdown at :38.

Oct. 8, 2017—Indianapolis Colts 26, San Francisco 49ers 23, at Indianapolis; Colts win toss. Touchback. Defensive holding penalty on R. Robinson. J. Brissett passes to D. Moncrief for 15 yards. J. Brissett passes to T. Hilton for 46 yards. R. Armstrong interception. Drive begins on SF 28. Defensive pass interference on P. Desir. B.



Pinion punts 37 yards. Drive begins on Ind. 18. M. Mack rushes for 35 yards. A. Vinatieri kicks 51-yard field goal at 1:43.

Oct. 15, 2017—Chicago Bears 27, Baltimore Ravens 24, at Baltimore; Bears win toss. T. Cohen returns the kickoff 23 yards. Drive begins at Chi. 20. J. Howard rushes for 10 yards. P. O'Donnell punts 28 yards. Drive begins at Bal. 40. S. Koch punts 45 yards. Drive begins at Chi 7. J. Howard rushes for 53 yards. M. Trubisky passes to K. Wright for 18 yards. C. Barth kicks 40-yard field goal at 2:11.

Oct. 22, 2017—Tennessee Titans 12, Cleveland Browns 9, at Cleveland. Cleveland wins toss. Touchback. B. Colquitt punts 38 yards. Drive begins at Ten. 36. M. Mariota passes to D. Walker for 16 yards. B. Kern punts 44 yards. Drive begins at Cle. 20. B. Colquitt punts 53 yards. Drive begins at Cle. 49. M. Mariota passes to R. Matthews for 8 yards. R. Succop kicks 47-yard field goal at 2:00.

Nov. 12, 2017—Jacksonville Jaguars 20, Los Angeles Chargers 17, at Jacksonville; Jacksonville wins toss. C. Grant returns the kick-off 28 yards. Drive begins on Jax. 29. B. Bortles passes to L. Fournette for 8 yards. L. Fournette rushes for 1 yard. B. Nortman punts 37 yards. Drive begins at LAC 10. A. Bouye interception. Drive begins on LAC 17. J. Lambo kicks 30-yard field goal at 3:17.

Nov. 19, 2017—New Orleans Saints 34, Washington Redskins 31, at New Orleans; Washington wins toss. Touchback. T. Way punts 60 yards. Drive begins at NO 39. M. Ingram rushes for 20 yards. M. Ingram rushes for 31 yards. W. Lutz kicks 28-yard field goal at 7:28. Nov. 19, 2017—New York Giants 12, Kansas City Chiefs 9, at New York Giants; Kansas City wins toss. A. Hunt returns the kick 18 yards. Drive begins at KC 22. A. Smith passes to R. Travis for 11 yards. D. Colquitt punts 52 yards. Drive begins at NYG 18. O. Darkwa rushes for 10 yards. E. Manning passes to T. King for 13 yards. E. Manning passes to R. Lewis for 10 yards. E. Manning passes to R. Lewis for 34 yards. A. Rosas kicks 23-yard field goal at 1:57.

Dec. 3, 2017—Green Bay Packers 26, Tampa Bay Buccaneers 20, at Green Bay; Green Bay wins toss. T. Davis returns the kick 27 yards. Drive begins at GB 28. B. Hundley rushes for 7 yards. B. Hundley rushes for 18 yards. B. Hundley passes to J. Williams for 12 yards. A. Jones rushes for 20-yard touchdown at 6:08.

Dec. 10, 2017—Buffalo Bills 13, Indianapolis Colts 7, at Buffalo; Buffalo wins toss. B. Tate returns for 10 yards. Drive begins at Buf. 24. J. Webb rushes for 12 yards. J. Webb rushes for 9 yards. C. Schmidt punts 31 yards. Drive begins at Ind. 10. F. Gore rushes 10 yards. R. Sanchez punts 34 yards. Drive begins at Buf. 35. J. Webb passes to D. Thompson for 34 yards. L. McCoy rushes for 21-yard louchdown at 1:39.

Dec. 10, 2017—Green Bay Packers 27, Cleveland Browns 21, at Cleveland; Cleveland wins toss. Touchback. J. Jones interception. Drive begins at Cle. 42. B. Hundley passes to D. Adams for 5 yards. B. Hundley passes to D. Adams for 25-yard touchdown at 5:12. September 9, 2018—Pittsburgh Steelers 21, Cleveland Browns 21, at Cleveland: Cleveland wins toss. Touchback. B. Colquitt punts for 49 yards. Drive begins on PIT 26. J. Berry punts for 53 yards. Drive begins on CLE 19. B. Colquitt punts for 29 yards. Drive begins on PIT 45. C. Boswell 42-yard field goal is no good, wide left. B. Colquitt punts for 52 yards. Drive begins on PIT 16. B. Roethlisberger sacked at PIT 33 for -5 yards, fumble recovery by CLE-J. Schobert at PIT 40. Z. Gonzalez 43-yard field goal is blocked.

September 16, 2018—Minnesota Vikings 29, Green Bay Packers 29, at Green Bay; Minnesota wins toss. H. Hill returns kickoff 28 yards. Drive begins on MIN 30. D. Carlson 49-yard field goal is no good, wide right. Drive begins on GB 39. J. Scott punts for 47 yards. Touchback. K. Cousins passes to A. Thielen for 25 yards. D. Carlson 35-yard field goal is no good, wide right. September 23, 2018—New Orleans Saints 43, Atlanta Falcons 37, at Atlanta; New Orleans wins toss. T. Hill returns kickoff 23 yards. Drive beings on NO 20. D. Brees passes to M. Thomas for 23 yards. D. Brees passes to A. Kamara for 9 yards. D. Brees rushes for 1-yard touchdown at 2:58.

September 30, 2018—Tennessee Titans 26, Philadelphia

Eagles 23, at Tennessee; Philadelphia wins toss. Touchback. C. Wentz passes to A. Jeffery for 14 yards. J. Ajayi rushes for 15

yards. J. Elliott kicks 37-yard field goal at 6:23. Touchback. M. Mariota passes to T. Taylor for 19 yards. Defensive pass interference on S. Jones. M. Mariota rushes for 17 yards. M. Mariota passes to D. Lewis for 17 yards. M. Mariota passes to C. Davis for 10-yard touchdown at :17.

September 30, 2018—Houston Texans 37, Indianapolis Colts 34, at Indianapolis; Indianapolis wins toss. Touchback. A. Luck passes to N. Hines for 13 yards. A. Luck passes to M. Johnson to for 8 yards. A. Vinatieri kicks 44-yard field goal at 6:04. Touchback. D. Watson passes to K. Coutee for 19 yards. D. Watson passes to S. Coates for 12 yards. K. Fairbairn kicks 29-yard field goal at 1:54. Touchback. A. Luck passes incomplete to C. Rogers. Drive begins on IND 43. D. Watson passes to D. Hopkins for 24 yards. K. Fairbairn kicks 37-yard field goal at :03. September 30, 2018—Oakland Raiders 45, Cleveland Browns 42, at Oakland; Oakland wins toss. Touchback. D. Carr passes to A. Cooper for 36 yards. M. McCrane 50-yard field goal is no good, wide left. Drive begins on CLE 40. B. Colquitt punts for 48 yards, D. Harris returns punt for 12 yards. Drive begins on OAK 19. D. Carr passes to J. Cook for 24 yards. D. Carr passes to A. Cooper for 14 yards, M. Lynch rushes for 11 yards, M. McCrane kicks 29-yard field goal at 1:50.

October 7, 2018—Cleveland Browns 12, Baltimore Ravens 9, at Cleveland; Cleveland wins toss. Touchback. B. Colquitt punts for 56 yards. Drive begins on BAL 13. J. Flacco passes to C. Moore for 20 yards. S. Koch punts for 41 yards. Drive begins at CLE 14. B. Mayfield passes to J. Landry for 27 yards. Roughing the passer on T. Jefferson. B. Mayfield passes incomplete to J. Landry. Drive begins on BAL 39. S. Koch punts 56 yards, J. Peppers returns punt for 11 yards. Drive begins on CEE 16. B. Mayfield passes to D. Willies for 39 yards. D. Johnson rushes for 15 yards. G. Joseph kicks 37-yard field goal at :06.

# October 7, 2018—Houston Texans 19, Dallas Cowboys 16, at Houston; Dallas wins toss. Touchback. C. Jones punts for 32 yards, fair catch by T. Ervin. Drive begins on HOU 10. D. Watson passes to D. Hopkins for 49 yards. K. Fairbairn kicks 36yard field goal at 1:55.

October 14, 2018—Miami Dolphins 31, Chicago Bears 28, at Miami. Miami wins toss; Touchback. B. Osweiler passes to K. Stills for 35 yards. K. Drake rushes for no gain, fumble recovery by CHI-E. Goldman at CHI 1. Touchback. J. Howard rushes for 19 yards. C. Parkey 53-yard field goal is no good, wide right. Drive begins on MIA 43. B. Osweiler passes to K. Drake for 15 yards. J. Sanders kicks 47-yard field goal at :03.

October 21, 2018—Tampa Bay Buccaneers 26, Cleveland Browns 23, at Tampa Bay; Cleveland wins toss. Touchback. B. Colquitt punts for 54 yards, A. Humphries returns punt -6 yards. Drive begins at TB 11. J. Collins interception. Drive begins on TB 45. B. Colquitt punts for 45 yards. Touchback. B. Anger punts for 54 yards, J. Peppers returns punt for 14 yards, fumble recovery by TB-I. Johnson. Drive begins on CLE 48. J. Winston passes to D. Jackson for 14 yards. C. Catanzaro kicks 59-yard field goal at 1:55.

December 2, 2018—New York Giants 30, Chicago Bears 27, at New York; Giants win toss. Touchback. S. Barkley rushes for 29 yards. A. Rosas kicks 44-yard field goal at 6:00. Touchback. C. Daniel passes to A. Robinson II for 10 yards. C. Daniel passes incomplete to T. Gabriel.

December 9, 2018—Kansas City Chiefs 27, Baltimore Ravens 24, at Kansas City: Kansas City wins toss. Touchback. P. Mahomes passes to T. Hill for 18 yards. H. Butker kicks 35-yard field goal at 4:46. Touchback. L. Jackson passes to W. Snead IV for 14 yards. R. Griffin III passes incomplete to W. Snead IV.

December 9, 2018—Dallas Cowboys 29, Philadelphia Eagles 23, at Dallas; Dallas wins toss. Touchback. E. Elliott rushes for 10 yards D. Prescott passes to A. Cooper for 12 yards. D. Prescott passes to A. Cooper for 15-yard touchdown at 2:00. December 16, 2018—San Francisco 49ers 26, Seattle Seahawks 23, at San Francisco; Seattle wins toss. T. Lockett muffs







catch, and recovers at SEA 11. T. Lockett to SEA 14 for 3 yards. M. Dickson punts 59 yards, T. Taylor returns punt for 15 yards. Drive begins on SF 38. Defensive Pass Interference on SL. Griffin. J. Wilson rushes for 16 yards. R. Gould kicks 36-yard field goal at 3:11.

December 23, 2018—Green Bay Packers 44, New York Jets 38, at New York; Green Bay wins toss. Touchback. Defensive Pass Interference on T. Johnson. A. Rodgers passes to D. Adams for 16-yard touchdown at 6:28.

September 8, 2019—Detroit Lions 27, Arizona Cardinals 27, at Arizona; Arizona wins toss. Touchback. Drive begins on ARI 25. Z.Gonzalez 28-yard field goal is good. Touchback. Drive begins on DET 25. M.Prater 33-yard field goal is good. Touchback. Drive begins on ARI 25. A.Lee punts 41 yards. Drive begins on DET 5. M.Stafford fourth-down pass incomplete at 0:00

September 8, 2019—Los Angeles Chargers 30, Indianapolis Colts 24, at Los Angeles; L.A. Chargers win toss. Touchback. Drive begins on LAC 25. A.Ekeler 7-yard touchdown run at 5:01. October 6, 2019—Baltimore Ravens 26, Pittsburgh Steelers 23, at Pittsburgh; Pittsburgh wins toss and defers; Baltimore elects to receive. Touchback. BAL drive begins on BAL 25. S.Koch punts 47 yards. Drive begins on PIT 32. M.Humphrey recovers J.Smith-Schuster fumble. Drive begins at PIT 34. J.Tucker 46-yard field goal is good at 5:26.

November 3, 2019—Seattle Seahawks 40, Tampa Bay Buccaneers 34, at Seattle: Seattle wins toss. Touchback. Drive begins on SEA 25. R.Wilson 10-yard touchdown pass to J. Hollister at 6:22.

- November 11, 2019—Seattle Seahawks 27, San Francisco 49ers 24, at San Francisco; Seattle wins toss. Touchback. Drive begins on SEA 25. R.Wilson pass intercepted by D.Greenlaw, returned 47 yards. Drive begins on SEA 49. C.McLaughlin 47yard field-goal attempt is no good, wide left. Drive begins on SEA 37. M.Dickson punts 35 yards. Drive begins on SF 20. M.Wishnowsky punts 48 yards. Drive begins on SEA 36. J.Myers 42-yard field goal is good at 0:00.
- December 9, 2019—Philadelphia Eagles 23, New York Giants 17, at Philadelphia; Philadelphia wins toss. Touchback. Drive begins on PHI 25. C.Wentz 2-yard touchdown pass to Z.Ertz at 5:10.

December 22, 2019—Miami Dolphins 38, Cincinnati Bengals 35, at Miami; Miami wins toss. Touchback. Drive begins on MIA 25. M. Haack punts 49 yards. Drive begins on CIN 5. K. Huber punts 51 yards. Drive begins on MIA 40. M. Haack punts 50 yards. Drive begins on CIN 36. K. Huber punts 30 yards. Drive begins on MIA 30. J. Sanders 37-yard field goal is good at 0:00. December 22, 2019—New York Giants 41, Washington Redskins 35, at Washington; Giants win toss. D. Scott returns kickoff 35 yards. Drive begins on NYG 34. D. Jones 3-yard touchdown pass to K. Smith at 4:15.

December 29, 2019—Atlanta Falcons 28, Tampa Bay Buccaneers 22, at Tampa Bay; Tampa Bay wins toss. Touchback. Drive begins on TB 25. J.Winston pass intercepted by D.Jones, returned 27 yards for touchdown at 9:53.

September 20, 2020—Kansas City Chiefs 23, Los Angeles Chargers 20, at Los Angeles: Los Angeles wins toss. Touchback. Drive begins on LAC 25. T.Long punts 61 yards. Drive begins on KC 21. H.Butker 58-yard field goal is good at 2:00. September 27, 2020—Cincinnati Bengals 23, Philadelphia Eagles 23, at Philadelphia; Cincinnati wins toss. Touchback. Drive begins on CIN 25. K.Huber punts 46 yards. Drive begins on PIH 11. C. Johnston punts 56 yards. Drive begins on CIN 41. K.Huber punts 48 yards. Drive begins on PH 123. C.Johnston punts 43 yards. Drive begins on CIN 9. K.Huber punts 49 yards. Drive begins on PH 45. C.Johnston punts 40 yards. Drive begins on CIN 11. J.Mixon run for 9 yards at 0:00.

\* October 12, 2020—New Orleans Saints 30, Los Angeles Chargers 27, at New Orleans; New Orleans wins toss. A.Kamara returns kickoff 31 yards. Drive begins on NO 34. W.Lutz 36yard field goal is good. Touchback. Drive begins on LAC 25. J.Herbert fourth-down pass short of line to gain at 4:23. October 18, 2020—Tennessee Titans 42, Houston Texans 36, at Tennessee; TEN wins toss. K.Raymond returns kickoff 18 yards. Drive begins on TEN 18. D.Henry 5-yard touchdown run at 6:35.

**OVERTIME GAMES** 

# October 25, 2020—Arizona Cardinals 37, Seattle Seahawks 34, at Arizona; Seattle wins toss. Touchback. Drive begins on SEA 25. M.Dickson punts 48 yards. Drive begins on ARZ 28. Z.Gonzalez 41-yard field-goal attempt is no good, wide left. Drive begins on SEA 31. R.Wilson pass attempt is intercepted. Drive begins on SEA 49. Z.Gonzalez 48-yard field goal is good at 0:20

November 1, 2020—New Orleans Saints 26, Chicago Bears 23, at Chicago: New Orleans wins toss. Touchback. Drive begins on NO 25. T.Morstead punts 31 yards. Drive begins on CHI 19. P.O'Donnell punts 55 yards. Drive begins on NO 32. W.Lutz 35-yard field qoal is good at 1:40.

November 22, 2020—Tennessee Titans 30, Baltimore Ravens 24, at Baltimore; Baltimore wins toss. Touchback. Drive begins on BLT 25. S.Koch punts 46 yards. Drive begins on TEN 27. D.Henry 29-yard touchdown run at 5:29.

November 22, 2020—Indianapolis Colts 34, Green Bay Packers 31, at Indianapolis; Green Bay wins toss. D. Shepherd returns kickoff 14 yards. Drive begins on GB 22. M.Valdes-Scantling fumble. Drive begins at GB 29. R.Blankenship 39-yard field goal is good at 7:15.

December 6, 2020—Minnesota Vikings 27, Jacksonville Jaguars 24, at Minnesota; Minnesota wins toss. A. Abdullah returns kickoff 24 yards. Drive begins at MIN 24. B. Colquitt punts 52 yards. Drive begins at JAX 18. M. Glennon pass attempt is intercepted. Drive begins at JAX 46. D. Bailey 23-yard field goal is good at 1:53.

# December 17, 2020—Los Angeles Chargers 30, Las Vegas Raiders 27, at Las Vegas: Las Vegas wins toss. Touchback. Drive begins on LV 25. D.Carlson 23-yard field goal is good. Touchback. Drive begins on LAC 25. J.Herbert 1-yard touchdown run at 1:32.

Sept. 12, 2021—Cincinnati Bengals 27, Minnesota Vikings 23, at Cincinnati. Cincinnati wins toss. Touchback. Drive begins at CIN 25. K. Huber punts 43 yards. Drive begins at MIN 21. J.Berry punts 63 yards. Drive begins at CIN 10. K. Huber punts 61 yards. Drive begins at MIN 37. D.Cook fumble recovered by G.Pratt. Drive begins at CIN 39. E.McPherson 33-yard field goal is good at 0.00.

\* Sept. 13, 2021—Las Vegas Raiders 33, Baltimore Ravens 27, at Las Vegas. Las Vegas wins toss. Touchback. Drive begins at LV 25. D.Carr pass intercepted by A.Averett. Drive begins at BAL 20. L.Jackson sacked by C.Nassib, fumbles, recovered by D.Philon. Drive begins at BAL 27. D.Carr 31-yard touchdown pass to Z.Jones at 3:38.

Sept. 19, 2021—Tennessee Titans 33, Seattle Seahawks 30, at Seattle. Tennessee wins toss. C.Rogers 16-yard return. Drive begins at TEN 18. B.Kern punts 53 yards. Drive begins at SEA 13. M.Dickson punts 47 yards. Drive begins at SEA 39. R.Bullock 36-yard field goal is good at 4:45.

Sept. 26, 2021—Las Vegas Raiders 31, Miami Dolphins 28, at Las Vegas. Las Vegas wins toss. Touchback. Drive begins at LV 25. D. Carlson 38-yard field goal is good at 6:27. Touchback. Drive begins at MIA 25. J. Sanders 50-yard field goal is good at 2:49. Touchback. Drive begins at LV 25. D. Carlson 22-yard field goal is good at 0:00.

Oct. 3, 2021—New York Giants 27, New Orleans Saints 21, at New Orleans. N.Y. Giants win toss. Touchback. Drive begins at NYG 25. S.Barkley 6-yard touchdown run at 4:54.

Oct. 3, 2021—New York Jets 27, Tennessee Titans 24, at New York. Tennessee wins toss. Drive begins at NYJ 25. M.Ammendola 22-yard field goal is good. Touchback. R.Bullock 49-yard field-goal attempt is no good.

Oct. 10, 2021—Green Bay Packers 25, Cincinnati Bengals 22,





at Cincinnati. Cincinnati wins toss. B.Wilson 26-yard return. Drive begins at CIN 25. J.Burrow pass intercepted by D.Campbell. Drive begins at CIN 17. M.Crosby 40-yard field-goal attempt is no good. Drive begins at CIN 30. E.McPherson 49-yard field-goal attempt is no good. Drive begins at GB 39. M.Crosby 49-yard field goal is good at 1:55.

Oct. 11, 2021—Baltimore Ravens 31, Indianapolis Colts 25, at Baltimore. Baltimore wins toss. D.Duvernay 27-yard return. Drive begins at BAL 32. L.Jackson 5-yard touchdown pass to M.Brown at 5:24.

Oct. 17, 2021—Minnesota Vikings 34, Carolina Panthers 28, at Carolina. Minnesota wins toss. Touchback. Drive begins at MIN 25. K.Cousins 27-yard touchdown pass to K.Osborn at 5:48.

Oct. 17, 2021—Dallas Cowboys 35, New England Patriots 29, at New England. New England wins toss. Touchback. Drive begins at NE 25. J.Bailey punts 34 yards. Drive begins at DAL 20. D.Prescott 35-yard touchdown pass to C.Lamb at 3:52.

# Oct. 17, 2021—Pittsburgh Steelers 23, Seattle Seahawks 20, at Pittsburgh. Seattle wins toss. D.Dallas 25-yard return. Drive begins at SEA 27. M.Dickson punts 47 yards. Drive begins at PIT 20. P.Harvin punts 56 yards. Drive begins at SEA 15. G.Smith sacked by T.Watt, fumbles, recovered by D.Bush. Drive begins at SEA 16. C.Boswell 37-yard field goal is good at 2:50.

Oct. 31, 2021—Tennessee Titans 34, Indianapolis Colts 31, at Indianapolis. Indianapolis wins toss. A Dulin 31-yard return. Drive begins at IND 30. R.Sanchez punts 38 yards. Drive begins at TEN 28. B.Kern punts 49 yards. Drive begins at IND 15. C.Wentz pass intercepted by K.Byard. Drive begins at IND 32. R.Bullock 44-yard field goal is good at 4:03.

Nov. 7, 2021—Baltimore Ravens 34, Minnesota Vikings 31, at Baltimore. Baltimore wins toss. Touchback. Drive begins at BAL 25. L.Jackson pass intercepted by A.Barr. Drive begins at MIN 38. J.Berry punts 41 yards. Drive begins at BAL 10. J.Tucker 36-yard field goal is good at 0:16.

Nov. 14, 2021—Detroit Lions 16, Pittsburgh Steelers 16, at Pittsburgh. Detroit wins toss. G.Igwebuike 28-yard return. Drive begins at DET 26. J.Fox punts 33 yards. Drive begins at PIT 17. D.Johnson fumble recovered by A.Oruwariye. Drive begins at DET 45. R.Santoso 48-yard field-goal attempt is no good. Drive begins at PIT 38. P.Harvin punts 50 yards. Drive begins at DET 45. J.Fox punts 47 yards. Drive begins at PIT 11. P.Freiermuth fumble recovered by T.Flowers. Drive begins at DET 38. Time expires.

+ Nov. 25, 2021—Las Vegas Raiders 36, Dallas Cowboys 33, at Dallas. Dallas wins toss. T.Pollard 11-yard return. Drive begins at DAL 7. B.Anger 59-yard punt. Drive begins at LV 22. D.Carlson 29-yard field goal is good at 4:28.

Dec. 12, 2021—San Francisco 49ers 26, Cincinnati Bengals 23, at Cincinnati. Cincinnati wins toss. Touchback. Drive begins at CIN 25. E.McPherson 41-yard field goal is good. Touchback. Drive begins at SF 25. J.Garoppolo 12-yard touchdown pass to B.Aiyuk at 1:53.

Dec. 12, 2021—Tampa Bay Buccaneers 33, Buffalo Bills 27, at Tampa Bay. Buffalo wins toss. Touchback. Drive begins at BUF 25. M.Haack punts 63 yards. Drive begins at TB 6. T.Brady 58-yard touchdown pass to B.Perriman at 5:31.

# Dec. 16, 2021—Kansas City Chiefs 34, Los Angeles Chargers 28, at Los Angeles. Kansas City wins toss. Touchback. Drive begins at KC 25. P.Mahomes 34-yard touchdown pass to T.Kelce at 8:45.

Jan. 9, 2022—Pittsburgh Steelers 16, Baltimore Ravens 13, at Baltimore. Baltimore wins toss. D.Duvernay 18-yard return. Drive begins at BAL 24. S.Koch punts 36 yards. Drive begins at PIT 17. C.Boswell 36-yard field goal is good at 1:56.

Jan. 9, 2022—San Francisco 49ers 27, Los Angeles Rams 24, at Los Angeles. San Francisco wins toss. Touchback. Drive begins at SF 25. R.Gould 24-yard field goal is good. B.Powell 22-yard return. Drive begins at LA 18. M.Stafford pass intercepted by A Thomas

# Jan. 9, 2022—Las Vegas Raiders 35, Los Angeles Chargers

32, at Las Vegas. Las Vegas wins toss. Touchback. Drive begins at LV 25. D.Carlson 40-yard field goal is good. Touchback. Drive begins at LAC 25. D.Hopkins 41-yard field goal is good. Touchback. Drive begins at LV 25. D.Carlson 47-yard field goal is good at 0:00

Sept. 11, 2022—Pittsburgh Steelers 23, Cincinnati Bengals 20, at Cincinnali. Pittsburgh wins toss. Touchback. Steelers drive begins at PIT 25. P.Harvin punts 48 yards. Bengals drive begins at PIT 25. P.Harvin punts 48 yards. Bengals drive begins at CIN 25. E.McPherson 29-yard FG attempt is no good. Steelers drive begins at PIT 20. C.Boswell 55-yard FG attempt is no good. Bengals drive begins at CIN 45. K.Huber punts 50 yards. Steelers drive begins at PIT 20. C.Boswell 53-yard field goal is good at 0:00. Sept. 11, 2022—Indianapolis Colts 20, Houston Texans 20, at Houston. Houston wins toss. Kickoff out of bounds. Texans drive begins at HOU 40. C.Johnston punts 52 yards. Colts drive begins at IND 31. R.Blankenship 42-yard FG attempt is no good. Texans drive begins at HOU 32. C.Johnston punts 43 yards. Colts drive begins at IND 6. Time expires.

Sept. 18, 2022—Arizona Cardinals 29, Las Vegas Raiders 23, at Las Vegas. Arizona wins toss. Touchback. Cardinals drive begins at ARI 25. Turnover on downs. Raiders drive begins at LV 37. I.Simmons forces H.Renfrow fumble recovered by B.Murphy and returned 59 yards for touchdown at 3:51.

Oct. 2, 2022—Green Bay Packers 27, New England Patriots 24, at Green Bay. Green Bay wins toss. Touchback. Packers drive begins at GB 25. P.O'Donnell punts 43 yards. Patriots drive begins at NE 49. J.Bailey punts 36 yards. Packers drive begins at GB 10. M.Crosby 31-yard field goal is good at 0:00.

# Oct. 6, 2022—Indianapolis Colts 12, Denver Broncos 9, at Denver. Indianapolis wins toss. Touchback. Colts drive begins at IND 25. C.McLaughlin 48-yard field goal is good at 5:50. Touchback. Broncos drive begins at DEN 25. R.Wilson pass incomplete at IND 5: turnover on downs at 2:33.

Oct. 17, 2022—Los Angeles Chargers 19, Denver Broncos 16, at Los Angeles. Denver wins toss. Touchback. Broncos drive begins at DEN 25. C.Waitman punts 58 yards. Chargers drive begins at LAC 19. J.Scott punts 54 yards. Broncos drive begins at DEN 31. C.Waitman punts 47 yards. Chargers drive begins at LAC 19. J.Scott punts 48 yards. D.Leonard recovers muffed punt return. Chargers drive begins at DEN 28. D.Hopkins 39-yard field goal is good at 2:38.

Oct. 30, 2022—Atlanta Falcons 37, Carolina Panthers 34, at Atlanta. Atlanta wins toss. A Williams 13-yard return. Falcons drive begins at ATL 14. M.Mariota pass intercepted by C.Henderson and returned 54 yards. Panthers drive begins at ATL 20. E.Pineiro 32-yard FG attempt is no good. Falcons drive begins at ATL 22. Y.Koo 41-yard field goal is good at 1:55.


# Nov. 6, 2022—Kansas City Chiefs 20, Tennessee Titans 17, at Kansas City. Kansas City wins toss. Touchback. Chiefs drive begins at KC 25. H.Butker 28-yard field goal is good at 4:04. Touchback. Titans drive begins at TEN 25. M.Willis pass incomplete at TEN 9; turnover on downs at 2:09.

Nov. 13, 2022—Minnesota Vikings 33, Buffalo Bills 30, at Buffalo. Minnesota wins toss. Touchback. Vikings drive begins at MIN 25. G.Joseph 33-yard field goal is good at 3:42. D.Johnson 27-yard return. Bills drive begins at BUF 28. J.Allen pass intercepted by P.Peterson and returned 7 yards at 1:12.

Nov. 13, 2022—Green Bay Packers 31, Dallas Cowboys 28, at Green Bay. Dallas wins toss. Touchback. Cowboys drive begins at DAL 25. D.Prescott pass incomplete; turnover on downs. Packers drive begins at Bay 35. M.Crosby 28-yard field goal is good at 3:06. Nov. 20, 2022—Las Vegas Raiders 22, Denver Broncos 16, at Denver. Las Vegas wins toss. A.Abdullah 28-yard return. Raiders drive begins at LV 33. D.Carr 35-yard touchdown pass to D.Adams at 8:24.

Nov. 27, 2022—Cleveland Browns 23, Tampa Bay Buccaneers 17, at Cleveland. Tampa Bay wins toss. Touchback. Buccaneers drive begins at TB 25. J.Camarda punts 42 yards. Browns drive begins at CLE 21. C.Bojorquez punts 65 yards. Buccaneers drive begins at TB 19. J.Camarda punts 36 yards. Browns drive begins





at CLE 29. N.Chubb 3-yard touchdown run at 0:19.

Nov. 27, 2022—Las Vegas Raiders 40, Seattle Seahawks 34, at Seattle. Las Vegas wins toss. Touchback. Raiders drive begins at LV 25. D.Carlson 56-yard FG attempt is no good. Seahawks drive begins at SEA 46. M.Dickson punts 35 yards. Raiders drive begins at LV 14. J.Jacobs 86-yard touchdown run at 4:20.

Dec. 4, 2022—Washington Commanders 20, New York Giants 20, at N.Y. Giants. New York wins toss. G.Brightwell 19-yard return. Giants drive begins at NYG 27. J.Gillan punts 31 yards. Commanders drive begins at WAS 33. T.Way punts 29 yards. Giants drive begins at NYG 14. J.Gillan punts 40 yards. Commanders drive begins at WAS 10. T.Way punts 48 yards. Giants drive begins at NYG 43. G.Gano 58-yard FG attempt is no good at 0:00.

# Dec. 17, 2022—Minnesota Vikings 39, Indianapolis Colts 36, at Minnesota. Minnesota wins toss. K. Nwangwu 21-yard return. Vikings drive begins at MIN 17. R. Wright punts 26 yards. Colts drive begins at IND 13. M.Haack punts 38 yards. Vikings drive begins at MIN 18. G.Joseph 40-yard field goal is good at 0:03.

Dec. 18, 2022—Kansas City Chiefs 30, Houston Texans 24, at Houston. Kansas City wins toss. I.Pacheco 20-yard return. Chiefs drive begins at KC 9 after penalty. T.Townsend punts 42 yards. Texans drive begins at HOU 13. F.Clark sacks D.Mills, forcing fumble recovered by W.Gay. Chiefs drive begins at HOU 26. J.McKinnon 26-yard touchdown run at 5:13.

Dec. 18, 2022—Jacksonville Jaguars 40, Dallas Cowboys 34, at Jacksonville. Jacksonville wins toss. Touchback. Jaguars drive begins at JAC 25. L.Cooke punts 48 yards. Cowboys drive begins at DAL 20. D.Prescott pass intercepted by R.Jenkins and returned 52 yards for touchdown at 6:52.

# Dec, 25, 2022—Tampa Bay Buccaneers 19, Arizona Cardinals 16, at Arizona. Arizona wins toss. Touchback. Cardinals drive begins at ARI 25. A.Lee punts 52 yards. Buccaneers drive begins at TB 12. R.Succop 40-yard field goal is good at 3:41.

Jan. 1, 2023—San Francisco 49ers 37, Las Vegas Raiders 34, at Las Vegas. Las Vegas wins toss. Touchback. Raiders drive begins at LV 25. J.Stidham pass intercepted by T.Gipson and returned 56 yards. 49ers drive begins at LV 3. R.Gould 23-yard field qoal is good at 6:53.

Jan. 8, 2023—Seattle Seahawks 19, Los Angeles Rams 16, at Seattle. Seattle wins toss. Seahawks drive begins at SEA 25. M.Dickson punts 52 yards. Rams drive begins at LAR 26. B.Mayfield pass intercepted by Q.Diggs and returned 4 yards. Seahawks drive begins at SEA 36. J.Myers 32-yard field goal is good at 4:34.

#### POSTSEASON OVERTIME GAMES

Dec. 28, 1958—Baltimore 23, New York Giants 17, at New York in NFL Championship Game; Giants win toss. Maynard returns kickoff to Giants' 20. Chandler punts and Taseff returns one yard to Colts' 20. Ameche scores on 1-yard run at 8:15.

Dec. 23, 1962—Dallas Texans 20, Houston Oilers 17, at Houston in AFL Championship Game; Texans win toss and kick off. Jancik returns kickoff to Oilers' 33. Norton punts and Jackson makes fair catch on Texans' 22. Wilson punts and Jancik makes fair catch on Oilers' 45. Robinson intercepts Blanda's pass and returns 13 yards to Oilers' 47. Wilson's punt rolls dead at Oilers' 12. Hull intercepts Blanda's pass and returns 23 yards to midfield. Brooker kicks 25-yard field goal at 17:54.

Dec. 26, 1965—Green Bay 13, Baltimore 10, at Green Bay in NFL Divisional Playoff Game; Packers win toss. Moore returns kickoff to Packers' 22. Chandler punts and Haymond returns nine yards to Colts' 41. Gilburg punts and Wood makes fair catch at Packers' 21. Chandler punts and Haymond returns one yard to Colts' 41. Michaels misses 47-yard field goal. Chandler kicks 25-yard field goal at 13:39.

Dec. 25, 1971—Miami 27, Kansas City 24, at Kansas City in AFC Divisional Playoff Game: Chiefs win toss. Podolak, after a lateral from Buchanan, returns kickoff to Chiefs' 46. Stenerud's 42-yard field goal is blocked. Seiple punts and Podolak makes fair catch at Chiefs' 17. Wilson punts and Scott returns 18 yards to Dolphins' 39. Yepremian misses 62-yard field goal. Scott intercepts Dawson's pass and returns 13 yards to Dolphins' 46. Seiple punts and Podolak loses one yard to Chiefs' 15. Wilson punts and Scott makes fair catch on Dolphins' 30. Yepremian kicks 37-yard field goal at 22:40.

Dec. 24, 1977—Oakland 37, Baltimore 31, at Baltimore in AFC Divisional Playoff Game; Colts win toss. Raiders start on own 42 following a punt late in the first overtime. Oakland works way into field-goal range on Stabler's 19-yard pass to Branch at Colts' 26. Four plays later, on the second play of the second overtime, Stabler hits Casper with a 10-yard touchdown pass at 15:43.

Jan. 2, 1982—San Diego 41, Miami 38, at Miami in AFC Divisional Playoff Game; Chargers win toss. San Diego drives from its 13 to Miami 8. On second-and-goal, Benirschke misses 27-yard field goal attempt wide left at 9:15. Miami has the ball twice and San Diego twice more before the Dolphins get their third possession. Miami drives from the San Diego 46 to Chargers' 17 and on fourth-and-two, von Schamann's 34-yard field goal attempt is blocked by San Diego's Winslow after 11:27. Fouts then completes four of five passes, including a 39-yarder to Joiner that puts the ball on Dolphins' 10. On first down, Benirschke kicks a 29-yard field goal at 13:52.

Jan. 3, 1987—Cleveland 23, New York Jets 20, at Cleveland in AFC Divisional Playoff Game; Jets win toss. Jets' punt downed at Browns' 26. Moseley's 23-yard field goal attempt is wide right. Teams trade punts. Jets' second punt downed at Browns' 31. First overtime period expires eight plays later with Browns in possession at Jets' 42. Moseley kicks 27-yard field goal four plays into second overtime at 17:02.

Jan. 11, 1987—Denver 23, Cleveland 20, at Cleveland in AFC Championship Game; Browns win toss. Broncos hold Browns on four downs. Browns' punt returned four yards to Denver's 25. Elway completes 22- and 28-yard passes to set up Karlis's 33-yard field goal nine plays into drive at 5:38.

Jan. 3, 1988—Houston 23, Seattle 20, at Houston in AFC Wild Card Game; Seahawks win toss. Rodriguez punts to K. Johnson who returns one yard to Houston 15. Zendejas kicks 32-yard field goal 12 plays later at 8:05.

Dec. 31, 1989—Pittsburgh 26, Houston 23, at Houston in AFC Wild Card Playoff Game; Steelers win toss. Steelers punt to Oilers. Oilers' fumble recovered by Woodson and returned three yards. Four plays and 13 yards later, Anderson kicks a 50-yard field noal at 3:26.

Jan. 7, 1990—Los Angeles Rams 19, New York Giants 13, at New York in NFC Divisional Game; Rams win toss. Everett completes two passes to move ball to Giants' 48. White called for pass interference; ball spotted on Giants' 25. Everett hits Anderson with a 30-yard touchdown pass at 1:06.

Jan. 3, 1993—Buffalo 41, Houston 38, at Buffalo in AFC Wild Card Game; Oilers win toss. Oilers begin at 20. After 2 plays, Moon's pass is intercepted by Odomes who returns ball 2 yards to Houston 35. After 2 plays, Christle kicks 32-yard field goal at 3:06.

Jan. 8, 1994—Kansas City 27, Pittsburgh 24, at Kansas City in AFC Wild Card Game; Chiefs win toss. Hughes returns kickoff 20 yards to Kansas City 25. After 3 plays, Barker punts 48 yards to Pittsburgh 18 where Woodson returns 8 yards to the 26. After 6 plays, Royals punts 30 yards to Kansas City 20. Kansas City drives to Pittsburgh 14 where Lowery kicks 32-yard field goal at 11:03.

Jan. 17, 1999—Atlanta 30, Minnesota 27, at Minnesota in NFC Championship Game; Vikings win toss. Palmer returns kickoff 30 yards to Minnesota 29. After four plays, Berger punts 51 yards to Atlanta 7 where Dwight returns 8 yards to Atlanta 15. Falcons drive to Atlanta 36. Stryzinski punts 37 yards to Vikings' 27. Palmer calls fair catch. Vikings drive to Minnesota 39. Berger punts 52 yards to Atlanta 9. Downed by Vikings. Atlanta drives to Minnesota 21 where Andersen kicks 38-yard field goal at 11:52. Dec. 30, 2000—Miami 23, Indianapolis 17, at Miami in AFC Wild





Card Game; Dolphins win toss. Williams returns kickoff 18 yards to Miami 20. Offensive holding penalty on Freeman, 10 yards, ball spotted on Miami 10. Dolphins drive to Miami 29 where Turk punts 53 yards to Indianapolis 18. Colts drive to Miami 31 where Vanderjagt misses 49-yard field-goal attempt wide right. Dolphins drive to Indianapolis 17 where Smith rushes for a 17-yard touchdown at 11:16.

Jan. 19, 2002—New England 16, Oakland 13, at New England in AFC Divisional Playoff Game: Patriots win toss. Pass returns kickoff 24 yards to New England 34. Patriots drive to Oakland 5. Vinatieri kicks 23-yard field goal at 8:29.

Jan. 11, 2003—Tennessee 34, Pittsburgh 31, at Tennessee in AFC Divisional Playoff Game; Tennessee wins toss. Reed kicks 60 yards. Returned by Simon 21 yards to Tennessee 31. Titation drive to Pittsburgh 8. Nedney's 26-yard field goal is good at 2:15.

Jan. 4, 2004—Green Bay 33, Seattle 27, at Green Bay in NFC Wild Card Game; Seahawks win toss. Morris returns kick to Seattle 33. Seahawks drive to Seattle 42. Rouen's 44-yard punt returned by Chatman to Green Bay 26. Packers drive to Green Bay 31. Bidwell punts 35 yards to Seattle 34. Seahawks drive to Seattle 45. Hasselbeck's pass to Bannister intercepted by Packers' Harris and returned 52 yards for touchdown at 4:25.

Jan. 10, 2004—Carolina 29, St. Louis 23, at St. Louis in NFC Divisional Game; Panthers win toss. Smart returns kick to Carolina 32. Panthers drive to St. Louis 27. Kasay's 45-yard field-goal attempt no good. Rams take over at own 35 and drive to Carolina 35. Wilkins' 53-yard field-goal attempt no good. Panthers take over at Carolina 43, drive to Carolina 47. Sauerbrun punts 40 yards to St. Louis 13. Rams drive to Carolina 38. Bulger's pass intercepted by Manning at Carolina 35. Panthers drive to Carolina 31. First overtime ends. On first play of second overtime, Delhomme passes to Smith for 69-yard touchdown at 15:10.

Jan. 11, 2004—Philadelphia 20, Green Bay 17, at Philadelphia in NFC Divisional Game; Eagles win toss. Thrash returns kick to Philadelphia 28. Eagles drive to Philadelphia 24. Johnson punts 49 yards and Packers start at own 32 after holding penalty. Favre's pass intercepted by Dawkins at Philadelphia 31 and returned to Green Bay 34. Eagles drive to Green Bay 13. Akers kicks 31-yard field goal at 4:48.

Jan. 8, 2005—New York Jets 20, San Diego 17, at San Diego in AFC Wild Card Game; Chargers win toss. Dwight returns kick to San Diego 26. Chargers drive to San Diego 35. Sciffee punts 39 yards and ball is downed at the New York 26. Jets gain no yards. Gowin punts 41 yards. Parker loses 3 yards on return. San Diego starts on own 30. Chargers drive to New York 22. Kaeding's 40-yard field-goal attempt no good. Jets drive to San Diego 10. Brien kicks 28-yard field goal at 14:55.

Jan. 15, 2005—Pittsburgh 20, New York Jets 17, at Pittsburgh in AFC Divisional Game; Jets win toss. Cotchery returns kick to New York 31. Jets drive to New York 41. Gowin punts 54 yards. Randle El returns 8 yards to Pittsburgh 13. Steelers drive to New York 15. Reed kicks 33-yard field goal at 11:04.

Jan. 14, 2007—Chicago 27, Seattle 24, at Chicago in NFC Divisional Playoff Game; Seahawks win the toss. Burleson returns kickoff 25 yards to Seahawks 30. Plackemeier punts 18 yards. Drive begins at Bears 34. Gould kicks 49-yard field goal at 4:53. Jan. 20, 2008—New York Giants 23, Green Bay 20, at Green Bay in NFC Championship Game; Packers win toss. K. Robinson returns kick 19 yards to Green Bay 26. Favre pass intercepted by Webster and returned 9 yards to Green Bay 34. Tynes kicks 47-yard field goal at 12:34.

Jan. 3, 2009—San Diego Chargers 23, Indianapolis 17, at San Diego in AFC Wild Card Playoffs; Chargers win toss. Sproles returns kick 31 yards to San Diego 25. Sproles scores on 22-yard touchdown run at 6:12.

Jan. 10, 2010—Arizona Cardinals 51, Green Bay Packers 45, at Arizona in Wild Card Playoffs; Packers win toss. Touchback. Rodgers is sacked and fumbles, recovered by Dansby for 17-yard touchdown at 1:18.

Jan. 24, 2010-New Orleans Saints 31, Minnesota Vikings 28,

at New Orleans in NFC Championship; Saints win toss. Thomas returns kick 40 yards. Drive begins at Saints 39. Hartley kicks 40-yard field goal at 4:45.

Jan. 8, 2012—Denver 29, Pittsburgh 23, at Denver in AFC Wild Card Game; Broncos win toss. Touchback. Drive begins on Denver 20. Tebow completes 80-yard touchdown pass to D. Thomas at 0:11

Jan. 22, 2012—New York Giants 20, San Francisco 17, at San Francisco in NFC Championship Game; Giants win toss. Touchback. Drive begins on New York 20. Drive ends on New York 34. Weatherford punts 48 yards and K. Williams returns 4 yards to San Francisco 22. Drive ends at San Francisco 31. Lee punts 47 yards and Ross returns 14 yards to New York 36. Drive ends on New York 44. Weatherford punts 37 yards and K. Williams returns 5 yards to San Francisco 24. Fumble recovered by Giants' D. Thomas at San Francisco 24. Tynes kicks 31-yard field goal at 7-50.

Jan. 12, 2013—Baltimore 38, Denver 35, at Denver in AFC Divisional Playoff Game; Ravens win toss. Touchback. Drive begins on Baltimore 20. Drive ends on Baltimore 49. Koch punts 35 yards. Fair catch by Leonhard. Drive begins on Denver 16. Drive ends on Denver 39. Colquitt punts 55 yards and Reed returns for no gain. Drive begins on Baltimore 6. Drive ends on Baltimore 34. Koch punts 52 yards and Holliday returns for -7 yards. Drive begins on Denver 7. Manning's pass intended for Stokley intercepted by Graham, who returns for no gain, at Denver 45. Drive begins at Denver 45. Tucker kicks 47-yard field goal at 16:42. Jan. 18, 2015—Seattle 28, Green Bay 22, at Seattle; Seahawks win toss. Baldwin returns kickoff 14 yards. Drive begins on Seattle 13. Wilson pass complete to Baldwin for 35 yards.

Wilson pass complete to Kearse for 35-yard touchdown.

Jan. 16, 2016—Arizona 26, Green Bay 20, at Arizona. Arizona wins the toss. Touchback. Drive starts at Arizona 20. C. Palmer passes to L. Fitzgerald for 75 yards. C. Palmer passes to L. Fitzgerald for a 5 yard touchdown at 13:55.

Feb. 5, 2017—New England 34, Atlanta 28, Super Bowl LI at NRG Stadium in Houston; New England wins the toss. Touchback. T. Brady passes to J. White for 6 yards. T. Brady passes to D. Amendola for 14 yards. T. Brady passes to C. Hogan for 18 yards. T. Brady passes to J. Edelman for 15 yards. J. White rushes for 10 yards. T. Brady passes incomplete. Penalty—Defensive Pass Interference on D. Campbell, 13 yards. J. White rushes for a 2-yard touchdown at 11:02.

Jan. 20, 2019—Los Angeles Rams 26, New Orleans 23, at New Orleans; New Orleans wins toss. A. Kamara returns kickoff 28 yards. Drive begins on NO 26. J. Johnson interception. Drive begins on LAR 46. J. Goff passes to T. Higbee for 12 yards. G. Zuerlein kicks 57-yard field goal at 11:47.

Jan. 20, 2019—New England Patriots 37, Kansas City Chiefs 31, at Kansas City: New England wins toss. Touchback. T. Brady passes to J. Edelman for 20 yards. T. Brady passes to J. Edelman for 15 yards. T. Brady passes to R. Gronkowski for 15 yards. R. Burkhead rushes for 2-yard touchdown at 10:10.

Jan. 4, 2020—Houston Texans 22, Buffalo Bills 19, at Houston; Houston wins toss. Drive begins on HOU 25. B.Anger punts 38 yards. Drive begins on BUF 30. C.Bojorquez punts 40 yards. Drive begins on HOU 17. K.Fairbairn 28-yard field goal is good at 3:20.

Jan. 5, 2020—Minnesota Vikings 26, New Orleans Saints 20, at New Orleans: Minnesota wins toss. Touchback. Drive begins on MIN 25. K.Cousins 4-yard touchdown pass to K.Rudolph at 10-40

Jan. 23, 2022—Kansas City Chiefs 42, Buffalo Bills 36, at Kansas City. Kansas City wins toss. Touchback. Drive begins at KC 25. PMahomes 8-yard touchdown pass to T.Kelce at 10:45. Jan. 30, 2022—Cincinnati Bengals 27, Kansas City Chiefs 24, at Kansas City. Kansas City wins toss. Drive begins at KC 25. PMahomes pass intercepted by V.Bell. Drive begins at CIN 45. E.McPherson 31-yard field goal is good at 9:22.





OVERTIME	GAMES	BY YEAR (REGU	LAR SEASON)
*Record			
2022-20	2009-13	1996-14	1983-19
2021-21	2008-15	1995-21	1982- 4
2020-10	2007-15	1994-16	1981-10
2019-9	2006-11	1993-7	1980-13
2018-15	2005-14	1992-10	1979-12
2017-14	2004-12	1991-15	1978-11
2016-13	2003-23	1990-10	1977-6
2015-21	2002-25*	1989-11	1976-5
2014-11	2001-17	1988- 9	1975-9
2013-16	2000-13	1987-13	1974-2
2012-22	1999-11	1986-16	
2011-13	1998-7	1985-10	
2010-19	1997-17	1984- 9	

#### **OVERTIME WON-LOST RECORDS, 1974-2022** (REGULAR SEASON)

HJUN)			
Win	Loss	Tie	Pct.
25	18	4	.574
28	21	2	.569
26	20	0	.565
25	19	2	.565
21	17	0	.553
21	21	2	.500
22	23	0	.489
18	19	4	.488
15	16	1	.484
17	19	2	.474
9	10	0	.474
19	24	2	.444
18	23	1	.440
19	25	0	.432
7	11	1	.395
18	28	0	.391
Win	Loss	Tie	Pct.
28	17	4	.612
25	17	3	.589
23	16		.583
26	20	2	.563
27	21	4	.558
18	16	6	.525
23	21	0	.523
25	24	0	.510
16	16	0	.500
14	15	2	.484
17	19	3	.474
19	24	1	.443
18	23	2	.442
18 13	23 20	5	.408
18	23		
	Win 25 28 26 25 21 21 21 22 18 15 17 9 19 7 18 Win 28 25 23 26 27 18 23 25 16 14	Win         Loss           25         18           28         21           26         20           25         19           21         17           21         21           22         23           18         19           15         16           17         19           9         10           19         24           18         23           19         25           7         11           18         28           Win         Loss           28         17           23         16           26         20           27         21           18         16           23         21           25         24           16         16           14         15           17         19	Win         Loss         Tie           25         18         4           28         21         2           26         20         0           25         19         2           21         21         2           22         23         0           18         19         4           15         16         1           17         19         2           9         10         0           19         24         2           18         23         1           19         25         0           7         11         1           18         28         0           Win         Loss         Tie           28         17         4           25         17         3           23         16         3           26         20         2           27         21         4           18         16         6           23         21         0           25         24         0           16         16         0

### POSTSEASON OVERTIME GAMES

(BY	LENGTH OF	GAME)	

(BY LENGTH OF O	GAME)	
Dec. 25, 1971	Miami 27, KANSAS CITY 24	82:40
Dec. 23, 1962	Dal. Texans 20, HOU. OILERS 17	77:54
Jan. 3, 1987	CLE. BROWNS 23, N.Y. Jets 20	77:02
Jan. 12, 2013	Bal. Ravens 38, DENVER 35	76:42
Dec. 24, 1977	Oak. Raiders 37, BAL. COLTS 31	75:43
Jan. 10, 2004	Carolina 29, ST.L. RAMS 23	75:10
Jan. 8, 2005	N.Y. Jets 20, S.D. CHARGERS 17	74:55
Jan 2, 1982	S.D. Chargers 41, MIAMI 38	73:52
Dec. 26, 1965	GREEN BAY 13, Bal. Colts 10	73:39
Jan. 17, 1999	Atlanta 30, MINNESOTA 27	71:52
Jan. 4, 2020	HOU. TEXANS 22, Buffalo 19	71:40
Dec. 30, 2000	MIAMI 23, Indianapolis 17	71:16
Jan. 15, 2005	PITTSBURGH 20, N.Y. Jets 17	71:04
Jan. 8, 1994	KANSAS CITY 27, Pittsburgh 24	71:03
Jan. 19, 2002	NEW ENGLAND 16, Oak. Raiders 13	68:29

Dec. 28, 1958	Bal. Colts 23, N.Y. GIANTS 17	68:15
	HOU. OILERS 23, Neattle 20	68:05
Jan. 3, 1988		
Jan. 22, 2012	N.Y. Giants 20, SAN FRANCISCO 17	67:54
Jan. 3, 2009	S.D. CHARGERS 23, Indianapolis 17	66:12
Jan. 11, 1987	Denver 23, CLE. BROWNS 20	65:38
Jan. 30, 2022	Cincinnati 27, KANSAS CITY 24	65:38
Jan. 14, 2007	CHI. BEARS 27, Seattle 24	64:53
Jan. 20, 2019	New England 37, KANSAS CITY 31	64:52
Jan. 11, 2004	PHILADELPHIA 20, Green Bay 17	64:48
Jan. 24, 2010	NEW ORLEANS 31, Minnesota 28	64:45
Jan. 4, 2004	GREEN BAY 33, Seattle 27	64:25
Jan. 5, 2020	Minnesota 26, NEW ORLEANS 20	64:20
Jan. 23, 2022	KANSAS CITY 42, Buffalo 36	64:15
Feb. 5, 2017	New England 34, Atlanta 28	*63:58
Dec. 31, 1989	Pittsburgh 26, HOU. OILERS 23	63:26
Jan. 18, 2015	SEATTLE 28, Green Bay 22	63:19
Jan. 20, 2019	L.A. Rams 26, NEW ORLEANS 23	63:17
Jan. 3, 1993	BUFFALO 41, Hou. Oilers 38	63:06
Jan. 20, 2008	N.Y. Giants 23, GREEN BAY 20	62:26
Jan. 11, 2003	TENNESSEE 34, Pittsburgh 31	62:15
Jan. 10, 2010	ARIZONA 51, Green Bay 45	61:18
Jan. 7, 1990	L.A. Rams 19, N.Y. GIANTS 13	61:06
Jan. 16, 2016	ARIZONA 26, Green Bay 20	61:05
Jan. 8, 2012	DENVER 29, Pittsburgh 23	60:11
Home team in C	CAPS; *Super Bowl LI;	

There have been 39 overtime postseason games dating back to 1958. In 27 cases, both teams had at least one possession. Last OT postseason game: 1/30/22, Cincinnati 27, Kansas City 24 (AFC Championship Game). For capsules of all postseason overtime games dating back to 1958, please visit www.NFL.com.

#### **OVERTIME GAME SUMMARY—1974-2022**

There have been 649 overtime games in regular-season play since the rule was adopted in 1974 (20 in 2022 season).

341 (13 in 2022) times the team that won the toss won the game (52.5%). 279 (5) times the team that lost the toss won the game (43.0%). 29 (2) games ended tied (4.5%). Last: 12/4/2022, Was 20 at NYG 20.

#### **POSSESSIONS**

- 479 (19) times both teams had at least one possession (73.8%).
- 166 (1) times the team that won the toss drove for the winning score on first possession (105 FG, 61 TD) (25.6%).
- 3 (0) times the team that won the toss elected to kick or defer and the team receiving the ball drove for winning score on first possession (0.5%).
- 1 (0) time team that won toss elected to receive and lost without other team owning possession (0.2%).

#### Other miscellaneous situations:

- 11 (0) times the defense or special teams won without registering an official possession (7 INT, 2 blocked punts, 1 FR, 1 blocked FG) (1.7%).
- 1 (0) time the special teams forced a fumble on the opening kickoff and drove for winning score (0.2%).
- 1 (0) time the punting team recovered a muffed punt and drove for winning score with team muffing punt having no official possession (0.2%).

#### **SCORING**

- 443 (12) games were won with a FG kick (68.3%).
- 174 (6) games were won with a touchdown (26.8%).
- 3 (0) games were won with a safety (0.5%).
- 29 (2) games ended tied (4.5%). Last: 12/4/2022, Was. 20 at NYG 20.

### **COIN TOSS**

- 636 (20) times the team that won the toss elected to receive (98.0%). 13 (0) times the team that won the toss elected to kick or defer (6 wins) (2.0%).
  - Note: The number in parentheses is the 2022 season total.







#### MOST OVERTIME GAMES SEASON

WOST OVERTIME GAM	ES, SEASUN
5 Green Bay Packers, 1983	4 San Diego Chargers 2002
4 Denver Broncos, 1985	Carolina Panthers, 2003
Cleveland Browns, 1989	Denver Broncos, 2007
Minnesota Vikings, 1994	Washington Redskins, 2010
Arizona Cardinals, 1995	Arizona Cardinals, 2011
Minnesota Vikings, 1995	Cleveland Browns, 2018
Arizona Cardinals, 1997	Baltimore Ravens, 2021
San Francisco 49ers, 2001	Las Vegas Raiders, 2021
Atlanta Falcons, 2002	Las Vegas Raiders, 2022

#### LONGEST CONSECUTIVE-GAME STREAKS WITHOUT OVERTIME (Current)

Philadelphia Eagles (Last OT game: 9/27/2020 vs. Cin.) (Record: 110, St. Louis/Phoenix Cardinals, 12/7/1986-12/19/1993)

#### SHORTEST OVERTIME GAMES \*DENVER 29, Pittsburgh 23; 1/8/12 (Wild Card)

0:11

0:13	NEW ORLEANS 26, Dal. Cowboys 20; 10/4/15	
0:14	N.Y. Jets 37, BUFFALO 31; 9/8/02	
0:16	CHI. BEARS 37, San Francisco 31; 10/28/01	
0:16	Green Bay 19, DENVER 13; 10/29/07	
0:17	Minnesota 19, TAMPA BAY 13; 10/26/14	
0:17	NEW ORLEANS 20, Seattle 17; 11/16/97	
0:21	Chi. Bears 23, DETROIT 17; 11/27/80	
0:30	Bal. Colts 29, NEW ENGLAND 23; 9/4/83	
0:34	S.D. Chargers 23, WASHINGTON 17; 11/27/05	
0:52	DENVER 22, Minnesota 19; 12/30/07	
0:55	N.Y. Giants 16, PHILADELPHIA 10; 9/29/85	
0:55	PITTSBURGH 16, Kansas City 13; 11/12/12	
*Postseason game		

#### LONGEST OVERTIME GAMES (ALL POSTSEASON GAMES)

<b>/</b>	
22:40	Miami 27, KANSAS CITY 24; 12/25/71
17:54	Dal. Texans 20, HOU. OILERS 17; 12/23/62
17:02	CLE. BROWNS 23, N.Y. Jets 20; 1/3/87
16:42	Bal. Ravens 38, DENVER 35; 1/12/13
15:43	Oak. Raiders 37, BAL. COLTS 31; 12/24/77
15:10	Carolina 29, ST.L. RAMS 23; 1/10/04

#### **OVERTIME RECORDS (REGULAR SEASON)** Longest Touchdown Pass

99 Yards —	Ron Jaworski to Mike Quick, Philadelphia 23, Atlanta
	17 (11/10/85)

87 Yards —	Teddy Bridgewater to Jarius Wright, Minnesota 30,
	N.Y. Jets 24 (12/7/14)

82 Yards —	Tom Brady to Troy Brown, New England 19,
	Miami 13 (10/19/03); Brett Favre to Greg
	Jennings Green Bay 19 Denver 13 (10/29/0

80 Yards — Drew Brees to C.J. Spiller, New Orleans 26, Dal. Cowboys 20 (10/4/15)

76 Yards — Troy Aikman to Raghib Ismail, Dal. Cowboys 41, Washington 35 (9/12/99)

#### Longest Touchdown Run

96 Yards — Garrison Hearst, San Francisco 36. N.Y. Jets 30 (9/6/98)

86 Yards — Josh Jacobs, Las Vegas 40, Seattle 34 (11/27/22)

60 Yards — Herschel Walker, Dal. Cowboys 23, New England 17 (11/15/87)

#### Longest Field Goal

59 Yards — Chandler Catanzaro, Tampa Bay 26, Cle. Browns 23 (10/21/18)

58 Yards — Harrison Butker, Kansas City 23, L.A. Chargers 20 (9/20/20)

57 Yards — Sebastian Janikowski, Oak. Raiders 16, N.Y. Jets 13 (10/19/08)

#### Longest Touchdown Plays

99 Yards — (Pass) Ron Jaworski to Mike Quick, Philadelphia 23, Atlanta 17 (11/10/85)

99 Yards — (Punt return) Patrick Peterson, Arizona 19, St.L. Rams 13 (11/6/11)

96 Yards — (Run) Garrison Hearst, San Francisco 36, N.Y. Jets 30 (9/6/98)

96 Yards — (Kickoff return) Chad Morton, N.Y. Jets 37, Buffalo 31 (9/8/02)

95 Yards — (Kickoff return) Dave Williams, Chi. Bears 23, Detroit 17 (11/27/80)

#### OVERTIME SCORING SUMMARY

- games were won with a FG kick. 443
- 88 games were won with a touchdown pass.
- games were won with a touchdown run.
- 52 were won with an interception-return TD (Atlanta 40, New Orleans 34, 9/2/79; Atlanta 47, Green Bay 41, 11/27/83; N.Y. Giants 16, Philadelphia 10, 9/29/85; Indianapolis 23, Cle. Browns 17, 12/10/89; Cle. Browns 30, S.D. Chargers 24, 10/20/91; Kansas City 23, Oak. Raiders 17, 9/17/95; N.Y. Giants 27, Arizona 21, 10/8/95; Washington 36, Detroit 30, 10/22/95; Arizona 20, Seattle 14, 10/29/95; Cincinnati 34, Detroit 28, 9/13/98; N.Y. Giants 23, Philadelphia 17, 10/31/99; Chi. Bears 37, San Francisco 31, 10/28/01; Chi. Bears 27, Cle. Browns 21, 11/4/01; New Orleans 26, Tampa Bay 20, 9/8/02; Atlanta 20, Carolina 14, 12/7/03; Jacksonville 23, Pittsburgh 17, 10/16/05; Chi. Bears 19, Detroit 13, 10/30/05; Bal. Ravens 34, Hou. Texans 28, 12/13/10; Atlanta 25, Washington 19, 10/11/15; Atlanta 28, Tampa Bay 22, 12/29/19; Jacksonville 40, Dallas 34, 12/18/2022).
  - games were won with a fumble-recovery TD (Bal. Colts 29, New England 23, 9/4/83; Denver 36, Seattle 30, 12/19/99; San Francisco 37, Arizona 31, 11/24/07; Minnesota 19, Tampa Bay 13, 10/26/14; Arizona 29, Las Vegas 23, 9/18/2022).
- games were won with a safety (Minnesota 23, L.A. 3 Rams 21, 11/5/89; Chi. Bears 19, Tennessee 17, 11/14/04; Miami 22, Cincinnati 20, 10/31/13)
- games were won with a fake field goal/touchdown pass (Minnesota 22, Chi. Bears 16, 10/16/77; Cle. Browns 23, Minnesota 17, 12/17/89).
- 2 games were won with a kickoff-return TD (Chi. Bears 23, Detroit 17, 11/27/80; N.Y. Jets 37, Buffalo 31, 9/8/02).
- 2 games were won with a punt-return TD (Kansas City 29, S.D. Chargers 23, 10/9/95; Arizona 19, St.L. Rams 13, 11/6/11).
- game was won with a fake field goal/touchdown run (L.A. Rams 27, Minnesota 21, 12/2/79).
- game was won with a TD return of a blocked FG attempt (Denver 30, S.D. Chargers 24, 11/17/85).
- game was won with a TD return by kicker, who recovered his own blocked FG attempt (Green Bay 12, Chi. Bears 6, 9/7/80).
- 1 game was won with a TD return by kicking team after blocked FG attempt (Philadelphia 23, N.Y. Giants 17,
- 1 game was won with a TD return of a blocked punt (Arizona 30, Dal. Cowboys 24, 10/12/08).
- 27 ended tied.

5

Note: The 88 games won with TD passes include the two won on fake FG attempts; the 52 games won with TD runs include the one won on fake FG attempt.





TEN BEST RUSHING PERFORMANCES, 2022				
	Att.	Yards	TD	
Josh Jacobs	33	229	2	
Las Vegas at Seattle, Nov. 27 (OT)				
Derrick Henry	32	219	2	
Tennessee at Houston, Oct. 30				
3. Justin Fields	15	178	1	
Chicago vs. Miami, Nov. 6				
Austin Ekeler	16	173	1	
L.A. Chargers at Cleveland, Oct. 9				
<ol><li>Rhamondre Stevenson</li></ol>	19	172	1	
New England at Las Vegas, Dec. 18				
Kenneth Walker	23	167	2	
Seattle at L.A. Chargers, Oct. 23				
7. D'Onta Foreman	21	165	1	
Carolina vs. Detroit, Dec. 24				
Saquon Barkley	18	164	1	
N.Y. Giants at Tennessee, Sept. 11				
9t. Jonathan Taylor	31	161	1	
Indianapolis at Houston, Sept. 11 (OT)				
9t. Rhamondre Stevenson	25	161	0	
New England vs. Detroit, Oct. 9				

# 100-YARD RUSHING PERFORMANCES, 2022

100-TARD RUSHING PERFURINANC	ES, Z	022
Week 1		
Saquon Barkley, N.Y. Giants	164	yards vs. Tennessee
Jonathan Taylor, Indianapolis (OT)	161	yards vs. Houston
D'Andre Swift, Detroit	144	yards vs. Philadelphia
Nick Chubb, Cleveland	141	yards vs. Carolina
Leonard Fournette, Tampa Bay	127	yards vs. Dallas
Cordarrelle Patterson, Atlanta	120	yards vs. New Orleans
Week 2		,
Aaron Jones, Green Bay	132	yards vs. Chicago
David Montgomery, Chicago	122	yards vs. Green Bay
Lamar Jackson, Baltimore	119	yards vs. Miami
Christian McCaffrey, Carolina	102	yards vs. N.Y. Giants
Week 3	102	jurus vs. iv. i. Olums
Khalil Herbert, Chicago	157	yards vs. Houston
Cordarrelle Patterson, Atlanta	141	yards vs. Seattle
Nick Chubb. Cleveland	113	yards vs. Pittsburgh
Christian McCaffrey, Carolina	108	yards vs. New Orleans
Lamar Jackson, Baltimore	107	yards vs. New England
Tony Pollard, Dallas	107	yards vs. N.Y. Giants
James Robinson, Jacksonville	100	yards vs. L.A. Chargers
Week 4	100	yalus vs. L.A. Chargers
Rashaad Penny, Seattle	151	yards vs. Detroit
Saquon Barkley, N.Y. Giants	146	yards vs. Chicago
	144	yards vs. Chicago yards vs. Denver
Josh Jacobs, Las Vegas	134	
Miles Sanders, Philadelphia Dameon Pierce, Houston	131	yards vs. Jacksonville yards vs. L.A. Chargers
	118	yards vs. Atlanta
Nick Chubb, Cleveland	114	
Derrick Henry, Tennessee		yards vs. Indianapolis
Aaron Jones, Green Bay (OT)	110	yards vs. New England
Jamaal Williams, Detroit	108	yards vs. Seattle
Week 5	170	
Austin Ekeler, L.A. Chargers	173	yards vs. Cleveland
Rhamondre Stevenson, New England	161	yards vs. Detroit
Josh Jacobs, Las Vegas	154	yards vs. Kansas City
Nick Chubb, Cleveland	134	yards vs. L.A. Chargers
Jeff Wilson, San Francisco	120	yards vs. Carolina
Raheem Mostert, Miami	113	yards vs. N.Y. Jets
Taysom Hill, New Orleans	112	yards vs. Seattle
Alvin Kamara, New Orleans	103	yards vs. Seattle
Derrick Henry, Tennessee	102	yards vs. Washington
Week 6		
Kenyan Drake, Baltimore	119	yards vs. N.Y. Giants
Breece Hall, N.Y. Jets	116	yards vs. Green Bay
Kyler Murray, Arizona	100	yards vs. Seattle
Week 7		-

1	Josh Jacobs, Las Vegas	143	yards vs. Houston
	Derrick Henry, Tennessee	128	
	D'Onta Foreman, Carolina	118	
	Travis Etienne, Jacksonville	114	
			,
	Saquon Barkley, N.Y. Giants	110	
	Daniel Jones, N.Y. Giants	107	yards vs. Jacksonville
	Week 8		
	Derrick Henry, Tennessee	219	yards vs. Houston
	Travis Etienne, Jacksonville	156	yards vs. Denver
	Aaron Jones, Green Bay	143	
	Tony Pollard, Dallas	131	
	D'Onta Foreman, Carolina (OT)	118	
	Dalvin Cook, Minnesota	111	yards vs. Arizona
	Nick Chubb, Cleveland	101	yards vs. Cincinnati
	Week 9		
	Justin Fields, Chicago	178	yards vs. Miami
	Joe Mixon, Cincinnati	153	yards vs. Carolina
	Dameon Pierce, Houston	139	yards vs. Philadelphia
	Derrick Henry, Tennessee (OT)	115	
	Travis Etienne, Jacksonville	109	
	Kenneth Walker, Seattle	109	yards vs. Arizona
	Week 10	45-	
	Saquon Barkley, N.Y. Giants	152	yards vs. Houston
	Justin Fields, Chicago	147	yards vs. Detroit
	Jonathan Taylor, Indianapolis	147	yards vs. Las Vegas
	Aaron Jones, Green Bay (OT)	138	yards vs. Dallas
	D'Onta Foreman, Carolina	130	yards vs. Atlanta
	Dalvin Cook, Minnesota (OT)	119	yards vs. Buffalo
	Jeff Wilson, Miami	119	
		115	yards vs. Green Bay
	Tony Pollard, Dallas (OT)		
	Rachaad White, Tampa Bay	105	yards vs. Seattle
	Week 11	400	
	Josh Jacobs, Las Vegas (OT)	109	yards vs. Denver
	Isiah Pacheco, Kansas City	107	yards vs. L.A. Chargers
	Week 12		
	Josh Jacobs, Las Vegas (OT)	229	yards vs. Seattle
	Jalen Hurts, Philadelphia	157	
	Miles Sanders, Philadelphia	143	,
	James Conner, Arizona	120	
	Nick Chubb, Cleveland (OT)	116	,
	D'Onta Foreman, Carolina	113	
	Brian Robinson, Washington	105	yards vs. Atlanta
	Week 13		
	Josh Jacobs, Las Vegas	144	
	Samaje Perine, Cincinnati	106	yards vs. Kansas City
	Week 14		
	Miles Sanders, Philadelphia	144	yards vs. N.Y. Giants
	Derrick Henry, Tennessee	121	
	J.K. Dobbins, Baltimore	120	
	Christian McCaffrey, San Francisco	119	
	Week 15	117	jaras vs. rampa bay
		170	varde ve Lac Voque
	Rhamondre Stevenson, New England		yards vs. Las Vegas
	Tyler Allgeier, Atlanta	139	yards vs. New Orleans
	Raheem Mostert, Miami	136	yards vs. Buffalo
	Latavius Murray, Denver	130	yards vs. Arizona
	J.K. Dobbins, Baltimore	125	yards vs. Cleveland
	Christian McCaffrey, San Francisco	108	yards vs. Seattle
	Derrick Henry, Tennessee	104	
	Travis Etienne, Jacksonville (OT)	103	yards vs. Dallas
	Week 16	100	julius vs. Dullus
	D'Onta Foreman, Carolina	165	yards vs. Detroit
	Derrick Henry, Tennessee	126	yards vs. Houston
	Chuba Hubbard, Carolina	125	yards vs. Detroit
	Cam Akers, L.A. Rams	118	,
	Kenneth Walker, Seattle	107	
	Devin Singletary, Buffalo	106	yards vs. Chicago
	Week 17		-
	Jamaal Williams, Detroit	144	yards vs. Chicago
	Kenneth Walker, Seattle	133	yards vs. N.Y. Jets
	Justin Fields, Chicago	132	
1	Jacket Floras, Officago	102	Ja. 35 15. Dollon

Week 7

Kenneth Walker, Seattle



167 yards vs. L.A. Chargers



Cam Akers, L.A. Rams Austin Ekeler, L.A. Chargers	122	yards vs. L.A. Chargers yards vs. L.A. Rams
Christian McCaffrey, San Francisco (		121 yards vs. Las Vegas
Najee Harris, Pittsburgh		yards vs. Baltimore
Aaron Jones, Green Bay	111	yards vs. Minnesota
Travis Etienne, Jacksonville	108	yards vs. Houston
Nick Chubb, Cleveland	104	yards vs. Washington
Week 18		
Tyler Allgeier, Atlanta	135	yards vs. Tampa Bay
Zack Moss, Indianapolis	114	yards vs. Houston
Kenneth Walker, Seattle (OT)	114	yards vs. L.A. Rams
Derrick Henry, Tennessee	109	yards vs. Jacksonville
Alvin Kamara, New Orleans	107	yards vs. Carolina
Cam Akers, L.A. Rams (OT)	104	yards vs. Seattle
Latavius Murray, Denver	103	yards vs. L.A. Chargers

### Times 100 or More (113)

Henry 9; Chubb 7; Jacobs 6; Etienne, Foreman, A.Jones, McCaffrey, Walker 5; Barkley 4; Akers, Fields, Pollard, Sanders 3; Allgeier, Cook, Dobbins, Ekeler, Jackson, Kamara, Mostert, Murray, Patterson, Pierce, Stevenson, Taylor, J.Williams, Wilson 2; 22 players tied with 1.

# 100-YARD RUSHING PERFORMANCES, 2022 POSTSEASON Wild Card

Christian McCaffrey, San Francisco Travis Etienne, Jacksonville	yards vs. Seattle yards vs. L.A. Chargers
<b>Divisional</b> Kenneth Gainwell, Philadelphia Joe Mixon, Cincinnati	yards vs. N.Y. Giants yards vs. Buffalo

#### **TEN BEST PASSING PERFORMANCES, 2022**

		Att.C	omp	.Yds.	TD
1.	Joe Burrow	42	34	481	3
	Cincinnati vs. Atlanta, Oct. 23				
2.	Tua Tagovailoa	50	36	469	6
	Miami at Baltimore, Sept. 18				
3.	Kirk Cousins	54	34	460	4
	Minnesota vs. Indianapolis, Dec. 17 (OT)				
4.	Patrick Mahomes	68	43	446	1
	Kansas City vs. Tennessee, Nov. 6 (OT)				
5.	Tom Brady	45	34	432	3
	Tampa Bay vs. Carolina, Jan. 1				
6.	Kirk Cousins	41	31	425	2
_	Minnesota at Detroit, Dec. 11				
1.	Josh Allen	31	20	424	4
_	Buffalo vs. Pittsburgh, Oct. 9				_
8.	Patrick Mahomes	34	25	423	3
	Kansas City at San Francisco, Oct. 23				
9.	Josh Allen	63	42	400	2
10	Buffalo at Miami, Sept. 25		40	200	0
10.	Matt Ryan	58	42	389	3
	Indianapolis vs. Jacksonville, Oct. 16				

# 300-YARD PASSING PERFORMANCES, 2022

Week 1					
0.0					
	yards vs. Arizona				
	yards vs. Houston				
	J				
338	yards vs. Pittsburgh				
313	yards vs. Jacksonville				
309	yards vs. Baltimore				
469	yards vs. Baltimore				
337	yards vs. Detroit				
	yards vs. Kansas City				
	yards vs. Minnesota				
	yards vs. Miami				
	yards vs. Tennessee				
	yards vs. Cleveland				
307	yarus vs. Cievelariu				
400	yards vs. Miami				
	yards vs. Carolina				
	yards vs. Washington				
	yards vs. Atlanta				
	yards vs. Baltimore				
	yards vs. L.A. Rams				
303	yards vs. Tennessee				
	yards vs. Kansas City				
	yards vs. Seattle				
	yards vs. Tennessee				
340	yards vs. Houston				
320	yards vs. Detroit				
424	yards vs. Pittsburgh				
359	yards vs. Tennessee				
351	yards vs. Atlanta				
327	yards vs. Buffalo				
308	yards vs. Dallas				
	<b>J</b>				
389	yards vs. Jacksonville				
	yards vs. Buffalo				
	yards vs. Minnesota				
	yards vs. Kansas City				
	yards vs. Cleveland				
	yards vs. New Orleans				
300	yarus vs. New Oriedis				
	360 352 340 338 313 309 469 337 334 337 307 400 325 321 314 303 385 378 350 360 320 424 424 359 351				





# 2022 INDIVIDUAL STATISTICS—TOP PASSING PERFORMANCES

Week 7		
Joe Burrow, Cincinnati	481	yards vs. Atlanta
Patrick Mahomes, Kansas City	423	yards vs. San Francisco
Andy Dalton, New Orleans	361	yards vs. Arizona
Trevor Lawrence, Jacksonville	310	yards vs. N.Y. Giants
Jimmy Garoppolo, San Francisco	303	
Davis Mills, Houston	302	yards vs. Las Vegas
Week 8	000	
Tua Tagovailoa, Miami	382	yards vs. Detroit
Zach Wilson, N.Y. Jets	355	yards vs. New England
Kyler Murray, Arizona Tom Brady, Tampa Bay	326 325	yards vs. Minnesota yards vs. Baltimore
Jared Goff, Detroit	321	yards vs. Miami
P.J. Walker, Carolina (OT)	317	yards vs. Atlanta
Week 9	017	Jaras vorridanta
Patrick Mahomes, Kansas City (OT)	446	yards vs. Tennessee
Tua Tagovailoa, Miami	302	yards vs. Chicago
Week 10		,
Kirk Cousins, Minnesota (OT)	357	yards vs. Buffalo
Patrick Mahomes, Kansas City	331	yards vs. Jacksonville
Josh Allen, Buffalo (OT)	330	,
Davis Mills, Houston	319	yards vs. N.Y. Giants
Week 11	255	varda va Dittaburah
Joe Burrow, Cincinnati Daniel Jones, N.Y. Giants	355 341	yards vs. Pittsburgh yards vs. Detroit
Ryan Tannehill, Tennessee	333	yards vs. Green Bay
Patrick Mahomes, Kansas City	329	
Jacoby Brissett, Cleveland	324	yards vs. Buffalo
Derek Carr, Las Vegas (OT)	307	yards vs. Denver
Week 12		,
Mac Jones, New England	382	yards vs. Minnesota
Geno Smith, Seattle (OT)	328	yards vs. Las Vegas
Trevor Lawrence, Jacksonville	321	yards vs. Baltimore
Patrick Mahomes, Kansas City	320	yards vs. L.A. Rams
Mike White, N.Y. Jets	315	yards vs. Chicago
Week 13	200	yards us Tannassaa
Jalen Hurts, Philadelphia Mike White, N.Y. Jets	380 369	yards vs. Tennessee yards vs. Minnesota
Geno Smith, Seattle	367	yards vs. L.A. Rams
Jared Goff, Detroit	340	yards vs. Jacksonville
Justin Herbert, L.A. Chargers	335	yards vs. Las Vegas
Week 14		)
Kirk Cousins, Minnesota	425	yards vs. Detroit
Trevor Lawrence, Jacksonville	368	yards vs. Tennessee
Justin Herbert, L.A. Chargers	367	yards vs. Miami
Patrick Mahomes, Kansas City	352	yards vs. Denver
Jared Goff, Detroit	330	yards vs. Minnesota
Week 15	4/0	varda va Indiananalia
Kirk Cousins, Minnesota (OT)	460 336	yards vs. Indianapolis
Patrick Mahomes, Kansas City (OT) Trevor Lawrence, Jacksonville (OT)	318	yards vs. Houston yards vs. Dallas
Zach Wilson, N.Y. Jets	317	yards vs. Detroit
Jalen Hurts, Philadelphia	315	yards vs. Chicago
Justin Herbert, L.A. Chargers	313	yards vs. Tennessee
Tom Brady, Tampa Bay	312	yards vs. Cincinnati
Josh Allen, Buffalo	304	
Week 16		
Joe Burrow, Cincinnati	375	yards vs. New England
Jared Goff, Detroit	355	yards vs. Carolina
Gardner Minshew, Philadelphia	355	
Dak Prescott, Dallas	347	,
Daniel Jones, N.Y. Giants	334	yards vs. Minnesota
Tua Tagovailoa, Miami Week 17	310	yards vs. Green Bay
Tom Brady, Tampa Bay	432	yards vs. Carolina
Jarrett Stidham, Las Vegas (OT)	365	
Sam Darnold, Carolina	341	yards vs. Tampa Bay
		, in a

#### Times 300 or More (93)

Mahomes 10; Allen 6; Brady, Burrow, Goff, Herbert 5; Hurts, Lawrence, G.Smith, Tagovailoa 4; Cousins, Ryan, Wentz 3; Carr, Flacco, M.Jones, D.Jones, Mills, Murray, White, Wilson 2; 16 players tied with 1.

# 300-YARD PASSING PERFORMANCES, 2022 POSTSEASON

Josh Allen, Buffalo	352	yards vs. Miami
Tom Brady, Tampa Bay	351	yards vs. Dallas
Brock Purdy, San Francisco	332	yards vs. Seattle
Dak Prescott, Dallas	305	yards vs. Tampa Bay
Daniel Jones, N.Y. Giants	301	yards vs. Minnesota
Championship		
Patrick Mahomes, Kansas City	326	yards vs. Cincinnati
Super Bowl LVII		-

304 yards vs. Kansas City

#### Times 300 or More in Postseason (7)

Jalen Hurts, Philadelphia

Allen, Brady, Hurts, Jones, Mahomes, Prescott, Purdy 1.



Week 18 None

Patrick Mahomes, Kansas City 328 yards vs. Denver





TEN BEST RECEIVING PERFORM	ANCI No.	E <b>S, 20</b> 2 Yards	<b>22</b> TD
Justin Jefferson     Minnesota at Detroit, Dec. 11	11	223	0
Mike Evans     Tampa Bay vs. Carolina, Jan. 1	10	207	3
Justin Jefferson     Minnesota at Buffalo, Nov. 13 (OT)	10	193	1
Tyreek Hill     Miami at Baltimore, Sept. 18	11	190	2
5. Tyreek Hill Miami at Detroit, Oct. 30	12	188	0
Justin Jefferson     Minnesota vs. Green Bay, Sept. 11	9	184	2
7. A.J. Brown Philadelphia at Chicago, Dec. 18	9	181	0
8. T.J. Hockenson Detroit vs. Seattle, Oct. 2	8	179	2
9t. Tyreek Hill Miami vs. Minnesota, Oct. 16	12	177	0
9t. Davante Adams Las Vegas vs. L.A. Chargers, Dec. 4	8	177	2

100-YARD RECEIVING PERFORMA Week 1	NCES	, 2022
	104	
Justin Jefferson, Minnesota	184	yards vs. Green Bay
A.J. Brown, Philadelphia	155	yards vs. Detroit
Davante Adams, Las Vegas	141	yards vs. L.A. Chargers
Ja'Marr Chase, Cincinnati (OT)	129	yards vs. Pittsburgh
Cooper Kupp, L.A. Rams	128	yards vs. Buffalo
Stefon Diggs, Buffalo	122	yards vs. L.A. Rams
Michael Pittman, Indianapolis (OT)	121	yards vs. Houston
Travis Kelce, Kansas City	121	yards vs. Arizona
Christian Kirk, Jacksonville	117	yards vs. Washington
Jarvis Landry, New Orleans	114	yards vs. Atlanta
Robbie Anderson, Carolina	102	yards vs. Cleveland
Jerry Jeudy, Denver	102	yards vs. Seattle
Week 2		,
Tyreek Hill, Miami	190	yards vs. Baltimore
Jaylen Waddle, Miami	171	yards vs. Baltimore
Stefon Diggs, Buffalo	148	yards vs. Tennessee
Courtland Sutton, Denver	122	yards vs. Houston
Amon-Ra St. Brown, Detroit	116	yards vs. Washington
Mike Williams, L.A. Chargers	113	yards vs. Kansas City
Nelson Agholor, New England	110	yards vs. Pittsburgh
Rashod Bateman, Baltimore	108	yards vs. Miami
	108	yards vs. Atlanta
Cooper Kupp, L.A. Rams	107	,
Tyler Lockett, Seattle		yards vs. San Francisco
Mark Andrews, Baltimore	104	yards vs. Miami
Garrett Wilson, N.Y. Jets	102	yards vs. Cleveland
Amari Cooper, Cleveland	101	yards vs. N.Y. Jets
Week 3		
DeVonta Smith, Philadelphia	169	yards vs. Washington
Mack Hollins, Las Vegas	158	yards vs. Tennessee
DeVante Parker, New England	156	yards vs. Baltimore
Chris Olave, New Orleans	147	yards vs. Carolina
Marquise Brown, Arizona	140	yards vs. L.A. Rams
Tre'Quan Smith, New Orleans	105	yards vs. Carolina
Tyler Boyd, Cincinnati	105	yards vs. N.Y. Jets
Jaylen Waddle, Miami	102	yards vs. Buffalo
Terry McLaurin, Washington	102	yards vs. Philadelphia
Amari Cooper, Cleveland	101	yards vs. Pittsburgh
Week 4		J=-==-g
T.J. Hockenson, Detroit	179	yards vs. Seattle
Tyreek Hill, Miami	160	yards vs. Cincinnati
DK Metcalf, Seattle	149	yards vs. Detroit
Justin Jefferson, Minnesota	147	yards vs. New Orleans
Tee Higgins, Cincinnati	124	yards vs. Miami
	124	yards vs. San Francisco
Cooper Kupp, L.A. Rams	120	yards vs. Houston
Mike Williams, L.A. Chargers	116	yards vs. Houston

		J
Coorgo Dickons Dittehurah	102	varde ve N.V. lote
George Pickens, Pittsburgh	102	,
Davante Adams, Las Vegas	101	yards vs. Denver
Week 5		
Gabe Davis, Buffalo	171	yards vs. Pittsburgh
Justin Jefferson, Minnesota	154	yards vs. Chicago
Mike Williams, L.A. Chargers	134	yards vs. Cleveland
Cooper Kupp, L.A. Rams	125	yards vs. Dallas
Davante Adams, Las Vegas	124	yards vs. Kansas City
Jakobi Meyers, New England	111	yards vs. Detroit
Dyami Brown, Washington	105	yards vs. Tennessee
Marvin Jones, Jacksonville	104	yards vs. Houston
Tyler Lockett, Seattle	104	yards vs. New Orleans
Stefon Diggs, Buffalo	102	
		J
Breece Hall, N.Y. Jets	100	yards vs. Miami
Week 6		
Tyreek Hill, Miami	177	yards vs. Minnesota
Stefon Diggs, Buffalo	148	yards vs. Kansas City
Michael Pittman, Indianapolis	134	yards vs. Jacksonville
Ja'Marr Chase, Cincinnati	132	yards vs. New Orleans
Jaylen Waddle, Miami	129	yards vs. Minnesota
JuJu Smith-Schuster, Kansas City	113	yards vs. Buffalo
Travis Kelce, Kansas City	108	yards vs. Buffalo
		*
Justin Jefferson, Minnesota	107	yards vs. Miami
Mark Andrews, Baltimore	106	yards vs. N.Y. Giants
Week 7		
Tyler Boyd, Cincinnati	155	yards vs. Atlanta
	130	yards vs. Atlanta
Ja'Marr Chase, Cincinnati		
JuJu Smith-Schuster, Kansas City	124	yards vs. San Francisco
Marquez Valdes-Scantling, Kansas City	111	yards vs. San Francisco
Chris Olave, New Orleans	106	yards vs. Arizona
	103	yards vs. New Orleans
DeAndre Hopkins, Arizona	103	yarus vs. New Orleans
Week 8		
Tyreek Hill, Miami	188	yards vs. Detroit
DeAndre Hopkins, Arizona	159	yards vs. Minnesota
A.J. Brown, Philadelphia	156	yards vs. Pittsburgh
D.J. Moore, Carolina (OT)	152	yards vs. Atlanta
Amari Cooper, Cleveland	131	yards vs. Cincinnati
Mike Evans, Tampa Bay	123	yards vs. Baltimore
Garrett Wilson, N.Y. Jets	115	yards vs. New England
Terry McLaurin, Washington	113	yards vs. Indianapolis
Stefon Diggs, Buffalo	108	yards vs. Green Bay
Jaylen Waddle, Miami	106	yards vs. Detroit
Week 9		
Davante Adams, Las Vegas	146	yards vs. Jacksonville
Tyreek Hill, Miami	143	yards vs. Chicago
Cooper Kupp, L.A. Rams	127	yards vs. Tampa Bay
Justin Jefferson, Minnesota	115	yards vs. Washington
Josh Palmer, L.A. Chargers	106	yards vs. Atlanta
Travis Kelce, Kansas City (OT)	106	yards vs. Tennessee
		,
Dallas Goedert, Philadelphia	100	yards vs. Houston
Week 10		
Justin Jefferson, Minnesota (OT)	193	yards vs. Buffalo
CeeDee Lamb, Dallas (OT)	150	yards vs. Green Bay
Stefon Diggs, Buffalo (OT)	128	yards vs. Minnesota
Terry McLaurin, Washington	128	yards vs. Philadelphia
Davante Adams, Las Vegas	126	yards vs. Indianapolis
Amon-Ra St. Brown, Detroit	119	yards vs. Chicago
Nick Westbrook-Ikhine, Tennessee	119	yards vs. Denver
		,
Christian Watson, Green Bay (OT)	107	yards vs. Dallas
Christian Kirk, Jacksonville	105	yards vs. Kansas City
Week 11		*
Tee Higgins, Cincinnati	148	yards vs. Pittsburgh
Davante Adams, Las Vegas (OT)	141	yards vs. Denver
Demarcus Robinson, Baltimore	128	yards vs. Carolina
Travis Kelce, Kansas City	115	yards vs. L.A. Chargers
Amari Cooper, Cleveland	113	yards vs. Buffalo
Treylon Burks, Tennessee	111	yards vs. Green Bay
Tony Pollard, Dallas	109	yards vs. Minnesota
Josh Palmer, L.A. Chargers	106	yards vs. Kansas City
Greg Dortch Arizona	103	vards vs. San Francisco

2023 NFL Record & Fact Book

103 yards vs. San Francisco



Greg Dortch, Arizona

116 yards vs. New England

115 yards vs. L.A. Rams

103 yards vs. Kansas City

Allen Lazard, Green Bay (OT)

Deebo Samuel, San Francisco

Mike Evans, Tampa Bay



# 2022 INDIVIDUAL STATISTICS—BEST RECEIVING PERFORMANCES

Chris Olsus New Orleans	100	
Chris Olave, New Orleans	102	,
Wan'Dale Robinson, N.Y. Giants	100	yards vs. Detroit
Week 12		
Zay Jones, Jacksonville	145	yards vs. Baltimore
Justin Jefferson, Minnesota	139	yards vs. New England
Amon-Ra St. Brown, Detroit	122	yards vs. Buffalo
Tee Higgins, Cincinnati	114	yards vs. Tennessee
Chris Godwin, Tampa Bay (OT)	110	yards vs. Cleveland
Christian Watson, Green Bay	110	yards vs. Philadelphia
CeeDee Lamb, Dallas	106	
		yards vs. N.Y. Giants
D.J. Moore, Carolina	103	yards vs. Denver
Week 13		
Davante Adams, Las Vegas	177	yards vs. L.A. Chargers
Garrett Wilson, N.Y. Jets	162	yards vs. Minnesota
		,
Tyreek Hill, Miami	146	yards vs. San Francisco
Tyler Lockett, Seattle	128	yards vs. L.A. Rams
DK Metcalf, Seattle	127	yards vs. L.A. Rams
A.J. Brown, Philadelphia	119	yards vs. Tennessee
Amon-Ra St. Brown, Detroit	114	yards vs. Jacksonville
Terry McLaurin, Washington (OT)	105	yards vs. N.Y. Giants
Christian Kirk, Jacksonville	104	yards vs. Detroit
DeVonta Smith, Philadelphia	102	yards vs. Tennessee
Week 14		,
	222	
Justin Jefferson, Minnesota	223	yards vs. Detroit
Evan Engram, Jacksonville	162	yards vs. Tennessee
Chris Moore, Houston	124	yards vs. Dallas
Ja'Marr Chase, Cincinnati	119	yards vs. Cleveland
Mike Williams, L.A. Chargers	116	yards vs. Miami
Donovan Peoples-Jones, Cleveland	114	yards vs. Cincinnati
Jerick McKinnon, Kansas City	112	yards vs. Denver
Week 15		,
	181	yarde ve Chicago
A.J. Brown, Philadelphia		yards vs. Chicago
K.J. Osborn, Minnesota (OT)	157	yards vs. Indianapolis
DeVonta Smith, Philadelphia	126	yards vs. Chicago
CeeDee Lamb, Dallas (OT)	126	yards vs. Jacksonville
Justin Jefferson, Minnesota (OT)	123	yards vs. Indianapolis
Jaylen Waddle, Miami	114	yards vs. Buffalo
Zay Jones, Jacksonville (OT)	109	yards vs. Dallas
Travis Kelce, Kansas City (OT)	105	yards vs. Houston
Jahan Dotson, Washington	105	yards vs. N.Y. Giants
Week 16		J=-==
	140	
Jaylen Waddle, Miami	143	yards vs. Green Bay
Justin Jefferson, Minnesota	133	yards vs. N.Y. Giants
Tee Higgins, Cincinnati	128	yards vs. New England
George Kittle, San Francisco	120	yards vs. Washington
CeeDee Lamb, Dallas	120	
		yards vs. Philadelphia
Jerry Jeudy, Denver	117	yards vs. L.A. Rams
Evan Engram, Jacksonville	113	yards vs. N.Y. Jets
Travis Kelce, Kansas City	113	yards vs. Seattle
DeVonta Smith, Philadelphia	113	yards vs. Dallas
T.J. Hockenson, Minnesota	109	yards vs. N.Y. Giants
D.J. Chark, Detroit	108	yards vs. Carolina
Keenan Allen, L.A. Chargers	104	yards vs. Indianapolis
A.J. Brown, Philadelphia	103	yards vs. Dallas
		yards vs. Green Bay
Tyreek Hill, Miami	103	
Kendrick Bourne, New England	100	yards vs. Cincinnati
Week 17		
Mike Evans, Tampa Bay	207	yards vs. Carolina
Davante Adams, Las Vegas (OT)	153	yards vs. San Francisco
Chris Godwin, Tampa Bay	120	yards vs. Carolina
D.J. Moore, Carolina	117	yards vs. Tampa Bay
DeVonta Smith, Philadelphia	115	yards vs. New Orleans
Amari Cooper, Cleveland	105	yards vs. Washington
Brandon Aiyuk, San Francisco (OT)	101	
		yards vs. Las Vegas
CeeDee Lamb, Dallas	100	yards vs. Tennessee
Mark Andrews, Baltimore	100	yards vs. Pittsburgh
Week 18		. •

Brandin Cooks, Houston 106 yards vs. Indianapolis Stefon Diggs, Buffalo 104 yards vs. New England Christian Watson, Green Bay 104 yards vs. Detroit Isaiah Likely, Baltimore 103 yards vs. Cincinnati Keenan Allen, L.A. Chargers 102 yards vs. Denver

#### Times 100 or More (176)

Jefferson 10; Adams 8; Diggs, Hill 7; Kelce, Waddle 6; A.Brown, Cooper, Kupp, Lamb, D.Smith 5: Chase, Higgins, McLaurin, St. Brown, M.Williams 4; Andrews, Evans, Jeudy, Kirk, Lockett, D.Moore, Olave, Watson, Wilson 3; Allen, Boyd, Engram, Godwin, Hockenson, Hopkins, Z.Jones, Metcalf, Osborn, Palmer, Pittman, Smith-Schuster 2; 36 players tied with 1.

# 100-YARD RECEIVING PERFORMANCES, 2022 POSTSEASON

Wild Card		
DK Metcalf, Seattle	136	yards vs. San Francisco
Deebo Samuel, San Francisco	133	yards vs. Seattle
T.J. Hockenson, Minnesota	129	yards vs. N.Y. Giants
Stefon Diggs, Buffalo	114	yards vs. Miami
Gabe Davis, Buffalo	113	yards vs. Miami
Gerald Everett, L.A. Chargers	109	yards vs. Jacksonville
Isaiah Hodgins, N.Y. Giants	105	yards vs. Minnesota
Divisional		
CeeDee Lamb, Dallas	117	yards vs. San Francisco
Championship		
Marquez Valdes-Scantling. Kansas City	116	yards vs. Cincinnati
Super Bowl LVII		
DeVonta Smith, Philadelphia	100	yards vs. Kansas City

#### Times 100 or More in Postseason (10)

Davis, Diggs, Everett, Hockenson, Hodgins, Lamb, Metcalf, Samuel, D.Smith, Valdes-Scantling 1.



154 yards vs. L.A. Chargers120 yards vs. Tampa Bay117 yards vs. Chicago

Jerry Jeudy, Denver

Drake London, Atlanta K.J. Osborn, Minnesota

# 2022 INDIVIDUAL STATISTICS—BEST SACK PERFORMANCES

TOP QUARTERBACK SACK PERFORMANCES,	<b>2022</b> No.
Alex Highsmith	3.0
Pittsburgh at Cincinnati, Sept. 11 (OT)	3.0
Khalil Mack	3.0
L.A. Chargers vs. Las Vegas, Sept. 11	
Aidan Hutchinson	3.0
Detroit vs. Washington, Sept. 18	
Deatrich Wise	3.0
New England vs. Baltimore, Sept. 25	
Demarcus Lawrence	3.0
Dallas at N.Y. Giants, Sept. 26 Za'Darius Smith	3.0
Minnesota vs. Arizona, Oct. 30	3.0
Javon Hargrave	3.0
Philadelphia at Houston, Nov. 3	3.0
Matthew Judon	3.0
New England vs. Indianapolis, Nov. 6	
Josh Uche	3.0
New England vs. Indianapolis, Nov. 6	
Nick Bosa	3.0
San Francisco vs. Miami, Dec. 4	
Chandler Jones	3.0
Las Vegas vs. L.A. Chargers, Dec. 4	
Brandon Graham	3.0
Philadelphia at N.Y. Giants, Dec. 11 Josh Uche	3.0
New England at Arizona, Dec. 12	3.0
J.J. Watt	3.0
Arizona at Denver, Dec. 18	3.0
James Houston	3.0
Detroit vs. Chicago, Jan. 1	3.0
Cameron Jordan	3.0
New Orleans at Philadelphia, Jan. 1	

#### **MOST THREE-SACK PERFORMANCES, 2022**

MOST THREE-SACK PERFOR	
Player, Team	Three-Sack Games
Josh Uche, New England	
Nick Bosa, San Francisco	
Brandon Graham, Philadelphia	
Javon Hargrave, Philadelphia	
Alex Highsmith, Pittsburgh	
James Houston, Detroit	
Aidan Hutchinson, Detroit	
Chandler Jones, Las Vegas	
Cameron Jordan, New Orleans	
Matthew Judon, New England	
Demarcus Lawrence, Dallas	
Khalil Mack, L.A. Chargers	
Za'Darius Smith, Minnesota	
J.J. Watt, Arizona	
Deatrich Wise, New England	

There were no three-sack performances in the 2022 postseason.

For week-by-week listings of top performances from 1970 to the present, please visit www.NFL.com/stats/topperformers.





ΚI	CI	O	FF	RE1	ΓU	RN	IS

YARDS P	er ret	URN
AFC:	31.1	Dallis Flowers*, Indianapolis
NFC:	28.8	Keisean Nixon, Green Bay

YARDS

NFC: 1,009 AFC: 723 Keisean Nixon, Green Bay Jerome Ford\*, Cleveland

YARDS, GAME

Raheem Blackshear\*, Carolina vs. San NFC: 200 Francisco, Oct. 9 (7 returns, 0 TD)

AFC: 175 Dallis Flowers\*, Indianapolis at Minnesota, Dec. 17 (5 returns, 0 TD) - (OT)

LONGEST

AFC: 103 Devin Duvernay, Baltimore vs. Miami, Sept. 18

RETURNS

NFC: Keisean Nixon, Green Bay 35 Kene Nwangwu, Minnesota Jerome Ford\*, Cleveland AFC: 30

RETURNS, GAME 7 Duke Johnson, Buffalo vs. Minnesota, Nov. 13 AFC:

(157 yards, 0 TD) - (OT) Steven Sims, Pittsburgh vs. Cincinnati, Nov. 20

(154 yards, 0 TD)

NFC: Raheem Blackshear\*, Carolina vs. San Francisco, Oct. 9 (200 yards, 0 TD)

**TOUCHDOWNS** 

Nyheim Hines, Buffalo AFC: NFC: Keisean Nixon, Green Bay Kene Nwangwu, Minnesota Cordarrelle Patterson, Atlanta

TEAM CHAMPION

AFC: 27.8 Indianapolis NFC: 26.2 Chicago

## NFL TOP 10 KICKOFF RETURNERS

	No	Yards	Avg	Long	TD
Flowers, Dallis, Ind.	23	715	31.1	89	0
Hines, Nyheim, Buf.	19	554	29.2	101t	2
Nixon, Keisean, G.B.	35	1009	28.8	105t	1
Jones, Velus, Chi.	22	607	27.6	63	0
Jackson, Justin, Det.	23	613	26.7	42	0
Nwangwu, Kene, Min.	35	920	26.3	97t	1
Agnew, Jamal, Jac.	21	547	26.0	54	0
Turpin, KaVontae, Dal.	21	508	24.2	63	0
Ford, Jerome, Cle.	30	723	24.1	48	0
Jones, Marcus, N.E.	27	645	23.9	46	0

AFC—INDIVIDUAL	KICKUFF	KEI	OKNEK2
		NI-	Vordo

AFC—INDIVIDUAL KICKOFF					
	No	Yards	Avg	Long	TD
* Flowers, Dallis, Ind.	23	715	31.1	89	0
Hines, Nyheim, Buf.	19	554	29.2	101t	2
Agnew, Jamal, Jac.	21	547	26.0	54	0
* Ford, Jerome, Cle.	30	723	24.1	48	0
* Jones, Marcus, N.E.	27	645	23.9	46	ō
Berrios, Braxton, NYJ	26	600	23.1	42	ő
Abdullah, Ameer, L.V.	26	543	20.9	33	ő
	29	597	20.6	48	0
* Pacheco, Isiah, K.C.					
Mostert, Raheem, Mia.	25	502	20.1	31	0
Carter, DeAndre, LA-C	26	497	19.1	33	0
(Nonqualifiers)					
Smith, Tremon, Hou.	19	417	21.9	32	0
* Haskins, Hassan, Ten.	19	414	21.8	37	0
Rodgers, Isaiah, Ind.	18	452	25.1	45	0
* Washington, Montrell, Den.	18	340	18.9	29	0
Sims, Steven, Pit.	17	434	25.5	89	ő
Williams, Trayveon, Cin.	16	356	22.3	42	ő
		383		103t	1
Duvernay, Devin, Bal.	15		25.5		
Hill, Justice, Bal.	10	247	24.7	56	0
<ul> <li>Chestnut, Julius, Ten.</li> </ul>	10	215	21.5	33	0
Evans, Chris, Cin.	10	211	21.1	29	0
Rogers, Chester, Cle.	8	170	21.3	28	0
Johnson, Duke, Buf.	7	157	22.4	43	0
McKenzie, Isaiah, Buf.	6	144	24.0	42	0
* Strong, Pierre, N.E.	5	115	23.0	26	ő
Hasty, JaMycal, Jac.	4	97	24.3	29	ő
Poard C I Ton	4	82	20.5	22	ő
Board, C.J., Ten.					
Turner, D.J., L.V.	4	78	19.5	22	0
Claybrooks, Chris, Jac.	4	77	19.3	22	0
* Moore, Skyy, K.C.	3	50	16.7	23	0
Olszewski, Gunner, Pit.	3	46	15.3	27	0
Johnson, Ty, NYJ	3	39	13.0	19	0
Snell, Benny, Pit.	3	30	10.0	15	0
Ogunbowale, Dare, Hou.	2	46	23.0	25	ŏ
Cannon, Trenton, Ten.	2	33	16.5	19	ő
	2	31	15.5		0
Smith, Jonnu, N.E.				16	
Burton, Michael, K.C.	2	29	14.5	20	0
Smythe, Durham, Mia.	2	27	13.5	18	0
Saubert, Eric, Den.	2 2 2	21	10.5	15	0
Ingold, Alec, Mia.	2	20	10.0	12	0
Cleveland, Tyrie, Den.	2	18	9.0	10	0
Taylor, Trent, Cin.	2	15	7.5	9	0
King, Desmond, Hou.	1	50	50.0	50	ō
Dugger, Kyle, N.E.	i	37	37.0	37	ő
	i	34		34	
* Shakir, Khalil, Buf.			34.0		0
Bolden, Brandon, L.V.	1	32	32.0	32	0
Montgomery, Ty, N.E.	1	28	28.0	28	0
Johnson, D'Ernest, Cle.	1	27	27.0	27	0
Ward, Jonathan, Ten.	1	25	25.0	25	0
Hilliard, Dontrell, Ten.	1	23	23.0	23	0
<ul> <li>Virgil, Jalen, Den.</li> </ul>	1	21	21.0	21	0
Mack, Marlon, Den.	1	20	20.0	20	0
* Knight, Bam, NYJ	i	18	18.0	18	ő
	1			17	
Crowder, Jamison, Buf.		17	17.0		0
Granson, Kylen, Ind.	1	15	15.0	15	0
Johnson, Jakob, L.V.	1	15	15.0	15	0
Kalinic, Nikola, Ind.	1	15	15.0	15	0
Kelley, Joshua, LA-C	1	15	15.0	15	0
Ricard, Patrick, Bal.	1	15	15.0	15	0
Asiasi, Devin, Cin.	1	14	14.0	14	ő
Boyle, Nick, Bal.	i	14	14.0	14	0
	1				
* Bell, David, Cle.		12	12.0	12	0
Fortson, Jody, K.C.	1	12	12.0	12	0
Felton, Demetric, Cle.	1	11	11.0	11	0
Moore, Elijah, NYJ	1	9	9.0	9	0
Hardman, Mecole, K.C.	1	4	4.0	4	0
Jones, Taiwan, Buf.	1	2	2.0	2	0
Lewis, Cam, Buf.	1	0	0.0	0	ō
Pierre, James, Pit.	1	0	0.0	0	0
Rader, Kevin, Ten.	Ó	0		0	ő
Radol, Rovill, Toll.	U	U	-	U	۰

t = Touchdown

Leader based on average return, minimum 20 returns

\* Player that was a rookie in 2022





# 2022 INDIVIDUAL STATISTICS—KICKOFF RETURNS

NFC—INDIVIDUAL KICKOFF RETURNERS						
Nixon, Keisean, G.B.  * Jones, Velus, Chi. Jackson, Justin, Det. Nwangwu, Kene, Min. Turpin, KaVontae, Dal. Gibson, Antonio, Was. McCloud, Ray-Ray, S.F. Brightwell, Gary, NY-G Powell, Brandon, LA-R (Nonqualifiers)	No 35 22 23 35 21 21 26 26 30	Yards 1009 607 613 920 508 486 599 555 605	28.8 27.6 26.7 26.3 24.2 23.1 23.0 21.3 20.2	105t 63 42 97t 63 45 39 47 34	10 0 0 1 0 0 0 0	
**Blackshear, Raheem, Car. Williams, Avery, Atl. Scott, Boston, Phi. Milne, Dax, Was. **Shaheed, Rashid, N.O. Cooper, Pharoh, Ariz Dallas, DeeJay, Sea. **Thompkins, Deven, T.B. Igwebuike, Godwin, Sea. **White, Rachaad, T.B. Dortch, Greg, Ariz **Ebner, Trestan, Chi. **Covey, Britain, Phi. Patterson, Cordarrelle, Atl. Benjamin, Eno, Ariz Eskridge, D'Wayne, Sea. Alexander, Maurice, Det. Harty, Deonte, N.O. Rodgers, Amari, G.B. Herbert, Khalil, Chi. Hubbard, Chuba, Car. Watkins, Quez, Phi. Patterson, Jaret, Was. Washington, Dwayne, N.O. Shenault, Laviska Jr., Car. Hill, Taysom, N.O. Darden, Jaelon, T.B. Smith, Keith, Atl. Raymond, Kalif, Det. Zylstra, Shane, Det. **Doubs, Romeo, G.B. Roberts, Andre, Car. **Watson, Christian, G.B. **Yeast, Russ, LA-R Hoecht, Michael, LA-R Williams, Jonathan, Was. Zylstra, Brandon, Det. **Hendershot, Peyton, Dal. Smith-Marsette, Ihmir, Chi. Bernard, Giovani, T.B. Tremble, Tommy, Car. Higbee, Tyler, LA-R Kieft, Ko, T.B. Sullivan, Stephen, Car. Ballentine, Corey, G.B. Deguara, Josiah, G.B. Mundt, Johnny, Min. Moore, C.J., HouDet.	19 16 15 14 12 12 11 11 11 10 10 9 8 7 6 6 6 6 5 5 5 5 4 4 4 3 3 3 3 3 3 3 2 2 2 2 2 2 2 2 2 2	513 313 406 300 288 270 263 308 244 218 226 206 284 180 150 146 137 122 146 137 69 82 69 67 37 65 46 39 35 35 29 20 18 18 18 18 18 18 18 18 18 18	27.0 19.6 27.1 20.0 22.9 24.0 22.5 21.9 28.0 22.2 21.9 22.6 20.6 31.6 22.5 21.4 24.3 29.2 20.3 29.2 24.3 17.3 23.0 22.3 12.3 12.3 17.5 17.5 17.5 17.5 19.0 19.0 19.0 19.0 19.0 19.0 19.0 19.0	66 30 66 33 31 33 30 54 50 30 31 30 26 103t 44 29 47 27 24 36 25 16 52 26 21 18 18 29 19 18 17 14 8 7 7 7 7 5 0 0 0 0 0 0 0 0 0 0 0 0 0 0 0		

AMERICAN FOOTBALL CONFERENCE—KICKOFF RETURNS

	No	Yards	Avg	Long	TD
Indianapolis	43	1197	27.8	89	0
Buffalo	36	908	25.2	101t	2
Jacksonville	29	721	24.9	54	0
Baltimore	27	659	24.4	103t	1
New England	36	856	23.8	46	0
Houston	22	513	23.3	50	0
Cleveland	41	943	23.0	48	0
N.Y. Jets	31	666	21.5	42	0
Tennessee	37	792	21.4	37	0
Pittsburgh	24	510	21.3	89	0
Las Vegas	32	668	20.9	33	0
Cincinnati	29	596	20.6	42	0
Kansas City	36	692	19.2	48	0
L.A. Chargers	27	512	19.0	33	0
Miami	29	549	18.9	31	0
Denver	24	420	17.5	29	0
AFC Total	503	11202	22.3	103t	3
AFC Average	31 4	700 1	22.3		0.2

### NATIONAL FOOTBALL CONFERENCE—KICKOFF RETURNS

	No	Yards	Avg	Long	TD
Chicago	38	996	26.2	63	0
Detroit	34	889	26.1	52	0
Green Bay	47	1205	25.6	105t	1
Minnesota	36	920	25.6	97t	1
Seattle	30	728	24.3	50	0
Carolina	31	747	24.1	66	0
Dallas	22	526	23.9	63	0
San Francisco	26	599	23.0	39	0
Atlanta	28	634	22.6	103t	1
Arizona	31	686	22.1	44	0
Philadelphia	30	663	22.1	66	0
New Orleans	27	595	22.0	33	0
Washington	41	902	22.0	45	0
N.Y. Giants	26	555	21.3	47	0
Tampa Bay	28	595	21.3	54	0
L.A. Rams	33	663	20.1	34	0
NFC Total	508	11903	23.4	105t	3
NFC Average	31.8	743.9	23.4		0.2
League Total	1011	23105		105t	6

League Total
League Average 31.6 722.0 22.9 --- 0.2

#### t = Touchdown

Leader based on average return, minimum 20 returns

(f) Fair catch
\* Player that was a rookie in 2022







# **2022 INDIVIDUAL STATISTICS—PUNT RETURNS**

AFC-INDIVIDUAL PUNT RETURNERS

DIINIT	DFT	URNS
YARDS F		
NFC:	16.2	
AFC:	12.5	
AFC.	12.3	Marcus Jones , New England
YARDS		
AFC:	362	Marcus Jones*, New England
NFC:	356	Ray-Ray McCloud, San Francisco
INI C.	330	Ray-Ray McCloud, Sall Francisco
YARDS,	GAME	
AFC:	109	Marcus Jones*, New England vs. N.Y. Jets,
		Nov. 20 (4 returns, 1 TD)
NFC:	105	Britain Covey*, Philadelphia vs. Tennessee,
		Dec. 4 (6 returns, 0 TD)
LONGES	T	
AFC:	84	Marcus Jones*, New England vs. N.Y. Jets,
		Nov. 20 - TD
NFC:	56	Avery Williams, Atlanta at Cincinnati, Oct. 23
RETURN	S	
NFC:	40	Dax Milne, Washington
AFC:	33	Desmond King, Houston
	33	Trent Taylor, Cincinnati
RETURN		
NFC:	8	Jaelon Darden, Tampa Bay vs. L.A. Rams, Nov.
		6 (82 yards, 0 TD)
AFC:	5	Demetric Felton, Cleveland at Carolina, Sept.
		11 (29 yards, 0 TD)
	5	Trent Taylor, Cincinnati vs. Pittsburgh, Sept. 11
		(31 yards, 0 TD) - (OT)
	5	Nyheim Hines, Indianapolis at Houston, Sept.
		11 (34 yards, 0 TD) - (OT)
	5	Donovan Peoples-Jones, Cleveland vs. Tampa
	_	Bay, Nov. 27 (75 yards, 0 TD) - (OT)
	5	Desmond King, Houston at Tennessee, Dec. 24
		(41 yards, 0 TD)
E41D 04		
FAIR CA		Decites Decides N.V. Lete
AFC:	28	Braxton Berrios, N.Y. Jets
NFC:	26	KaVontae Turpin, Dallas
TOUCHE	OWNE	
AFC:	1 1	Marcus Jones*, New England
AFC:	1	Donovan Peoples-Jones, Cleveland
NEC.	1	Valif Paymond, Dotroit

AFC—INDIVIDUAL PUNT RETUR	KINE					
	Ret	FC	Yds	Avg	Lg	TD
<ul> <li>Jones, Marcus, N.E.</li> </ul>	29	8	362	12.5	84t	1
Carter, DeAndre, LA-C	29	17	339	11.7	28	0
Berrios, Braxton, NYJ	21	28	240	11.4	22	0
Darden, Jaelon, T.BCle.	33	19	345	10.5	24	0
Taylor, Trent, Cin.	33	19	340	10.3	27	0
Hines, Nyheim, IndBuf.	27	14	264	9.8	28	0
King, Desmond, Hou.	33	16	309	9.4	31	0
* Washington, Montrell, Den.	32	14	271	8.5	30	0
Agnew, Jamal, Jac.	25	12	205	8.2	22	0
(Nongualifiers)			200	0.2		
Sims, Steven, Pit.	19	13	105	5.5	24	0
Peoples-Jones, Donovan, Cle.	18	10	223	12.4	76t	1
Coutee, Keke, Ind.	17	9	152	8.9	19	0
Duvernay, Devin, Bal.	16	18	190	11.9	46	0
Board, C.J., Ten.	14	5	147	10.5	19	0
* Moore, Skyy, K.C.	14	4	86	6.1	15	0
Wilson, Ced, Mia.	13	16	97	7.5	15	0
Cole, Keelan, L.V.	13	8	79	6.1	13	0
Woods, Robert, Ten.	11	14	90	8.2	21	0
Renfrow, Hunter, L.V.	11	4	74	6.7	17	0
	10	4		6.1	9	0
Toney, Kadarius, K.C.	10	2	61		9 16	0
Bryant, Myles, N.E.	9		56	5.6		
Crowder, Jamison, Buf.		4	100	11.1	20	0
Olszewski, Gunner, Pit.	8	5	55	6.9	20	0
Felton, Demetric, Cle.	7	1	42	6.0	15	0
Hardman, Mecole, K.C.	6	2	55	9.2	22	0
* Philips, Kyle, Ten.	5	2	62	12.4	46	0
Watson, Justin, K.C.	5	3	39	7.8	17	0
Smith, Tremon, Hou.	4	2	53	13.3	26	0
Kirk, Christian, Jac.	4	2	25	6.3	10	0
Proche, James, Bal.	4	2	24	6.0	9	0
Holland, Jevon, Mia.	4	10	18	4.5	8	0
Rogers, Chester, Cle.	4	4	18	4.5	7	0
Hinton, Kendall, Den.	3	2	37	12.3	17	0
* Shakir, Khalil, Buf.	3	3	23	7.7	17	0
<ul> <li>* Flowers, Dallis, Ind.</li> </ul>	3	8	13	4.3	9	0
Rodgers, Isaiah, Ind.	2	1	13	6.5	13	0
Hilliard, Dontrell, Ten.	2	0	4	2.0	4	0
Turner, D.J., L.V.	2	0	3	1.5	3	0
Kinsey, Mason, Ten.	2	3	0	0.0	0	0
Hill, Tyreek, Mia.	2	2	-4	-2.0	-2	0
* Cross, Nick, Ind.	1	0	0	0.0	0	0
Hooker, Amani, Ten.	1	0	0	0.0	0	0
* Johnson, Brandon, Den.	1	0	0	0.0	0	0
Johnson, Tyron, L.V.	1	0	0	0.0	0	0
Jones, Taiwan, Buf.	1	0	0	0.0	0	0
Lammons, Chris, K.C.	1	0	0	0.0	0	0
Swain, Freddie, Den.	1	0	0	0.0	0	0
* Thompson, Josh, Ten.	1	0	0	0.0	0	0
Waddle Jaylon Mie	0	1	0		-	0

## TEAM CHAMPION

NFC:

NFC: 16.2 Atlanta AFC: 11.7 L.A. Chargers

1 Kalif Raymond, Detroit

# NFL TOP 10 PUNT RETURNERS

	Ret	FC	Yds	Avg	Lg	TD
Williams, Avery, Atl.	18	19	292	16.2	56	0
Raymond, Kalif, Det.	20	20	264	13.2	47t	1
Jones, Marcus, N.E.	29	8	362	12.5	84t	1
Carter, DeAndre, LA-C	29	17	339	11.7	28	0
Berrios, Braxton, NYJ	21	28	240	11.4	22	0
McCloud, Ray-Ray, S.F.	33	21	356	10.8	35	0
Darden, Jaelon, T.BCle.	33	19	345	10.5	24	0
Turpin, KaVontae, Dal.	29	26	303	10.4	52	0
Taylor, Trent, Cin.	33	19	340	10.3	27	0
Hines, Nyheim, IndBuf.	27	14	264	9.8	28	0

t = Touchdow

Leader based on average return, minimum 20 returns

\* Player that was a rookie in 2022

Waddle, Jaylen, Mia.





NFC—INDIVIDUAL PUNT RETURNERS									
	Ret	FC	Yds	Avg	Lg	TD			
Williams, Avery, Atl.	18	19	292	16.2	56	0			
Raymond, Kalif, Det.	20	20	264	13.2	47t	1			
McCloud, Ray-Ray, S.F.	33	21	356	10.8	35	0			
Turpin, KaVontae, Dal.	29	26	303	10.4	52	0			
* Shaheed, Rashid, N.O.	20	25	193	9.7	42	0			
* Covey, Britain, Phi.	33	18	308	9.3	27	0			
Milne, Dax, Was.	40	22	311	7.8	19	0			
Powell, Brandon, LA-R	24	19	177	7.4	22	0			
James, Richie, NY-G	24	14	174	7.3	23	0			
Rodgers, Amari, G.B.	20	15	139	7.0	20	0			
Dortch, Greg, Ariz	26	5	172	6.6	18	0			
Reagor, Jalen, Min.	26	14	167	6.4	25	0			
Smith, Shi, Car.	23	9	143	6.2	22	0			
(Nonqualifiers)									
Pettis, Dante, Chi.	18	8	163	9.1	27	0			
Dallas, DeeJay, Sea.	14	11	102	7.3	20	0			
Nixon, Keisean, G.B.	11	0	140	12.7	24	0			
Cooper, Pharoh, Ariz	9	6	117	13.0	28	0			
* Thompkins, Deven, T.B.	6	10	61	10.2	14	0			
* Blackshear, Raheem, Car.	6	0	55	9.2	21	0			
* Jones, Velus, Chi.	5	1	35	7.0	19	0			
Cobb, Randall, G.B.	4	1	37		15	0			
Erickson, Alex, Was.	4	4	25	6.3	13	0			
Roberts, Andre, Car.	4	6	18	4.5	10	0			
Harty, Deonte, N.O.	3	7	8	2.7	12	0			
Jackson, Adoree', NY-G	3	1	5	1.7	3	0			
Callaway, Marquez, N.O.	2	4	25	12.5	21	0			
Landry, Jarvis, N.O.	2	1	17	8.5	14	0			
Smith, DeVonta, Phi.	2	0	15	7.5	12	0			
Lockett, Tyler, Sea.	1	8	7	7.0	7	0			
Gervase, Jake, LA-R	1	0	1	1.0	1	0			
Crawford, Xavier, Sea.	1	0	0	0.0	0	0			
Delaney, Dee, T.B.	1 1	0	0	0.0	0	0			
Holmes, Darnay, NY-G		0	0	0.0	0	0			
Pinnock, Jason, NY-G	1 1	0	0	0.0	0	0			
Taylor, Keith, Car.		0	0 5	0.0	0 5	0			
Ramsey, Jalen, LA-R	0	1	0		5	0			
* Ebner, Trestan, Chi.	U	- 1	U			U			

#### t = Touchdown

Leader based on average return, minimum 20 returns

\* Player that was a rookie in 2022

AMERICAN	FOOTBALL	CONFERENCE-	-PI INT	RETUR	2NS

	Ret	FC	Yds	Avg	Lg	TD
L.A. Chargers	29	17	339	11.7	28	0
N.Y. Jets	21	28	240	11.4	22	0
New England	39	10	418	10.7	84t	1
Baltimore	20	20	214	10.7	46	0
Cincinnati	33	19	340	10.3	27	0
Houston	37	18	362	9.8	31	0
Cleveland	31	16	298	9.6	76t	1
Buffalo	29	18	276	9.5	28	0
Indianapolis	34	21	289	8.5	24	0
Tennessee	36	24	303	8.4	46	0
Denver	37	16	308	8.3	30	0
Jacksonville	29	14	230	7.9	22	0
Kansas City	36	13	241	6.7	22	0
Pittsburgh	27	18	160	5.9	24	0
Miami	19	29	111	5.8	15	0
Las Vegas	27	12	156	5.8	17	0
AFC Total	484	293	4285	8.9	84t	2
AFC Average	30.3	18.3	267.8	8.9		0.1

### NATIONAL FOOTBALL CONFERENCE—PUNT RETURNS

	Ret	FC	Yds	Avg	Lg	TD
Atlanta	18	19	292	16.2	56	0
Detroit	20	20	264	13.2	47t	1
San Francisco	33	21	356	10.8	35	0
Dallas	29	26	303	10.4	52	0
Tampa Bay	38	28	391	10.3	24	0
Philadelphia	35	18	323	9.2	27	0
Green Bay	35	16	316	9.0	24	0
New Orleans	27	37	243	9.0	42	0
Chicago	23	10	198	8.6	27	0
Arizona	35	11	289	8.3	28	0
Washington	44	26	336	7.6	19	0
L.A. Rams	25	19	183	7.3	22	0
Seattle	16	19	109	6.8	20	0
Minnesota	26	14	167	6.4	25	0
Carolina	34	15	216	6.4	22	0
N.Y. Giants	29	15	179	6.2	23	0
NFC Total	467	314	4165	8.9	56	1
NFC Average	29.2	19.6	260.3	8.9		0.1
	0=4		0.450			

League Total	951	607	8450		84t	3
League Average	29.7	19.0	264.1	8.9		0.1





# 2022 INDIVIDUAL STATISTICS—FUMBLES

FUMBL			AFC — TOUCHDOWNS ON F					
MOST FUN NFC:			Ward, Denzel, Cle					
AFC:	16 15	Justin Fields, Chicago Matt Ryan, Indianapolis	Burkhead, Rex, Hou					
711 0.	10	wat regard, malanapons	* Burks, Treylon, Ten					
MOST FUN	<b>JBLES</b>	S, GAME	Campbell, Tyson, Jac					
AFC:	4	Matt Ryan, Indianapolis at Houston, Sept. 11 -	Dugger, Kyle, N.E					
	4	(OT) Trevor Lawrence, Jacksonville at Philadelphia,	Hill, Tyreek, Mia					
	4	Oct. 2	Howard, Xavien, Mia Ingram, Melvin, Mia					
NFC:	4	Baker Mayfield, Carolina vs. Cleveland, Sept.	Jones, Chandler, L.V.					
		11	McMillan, Raekwon, N.E.					
	4	Justin Fields, Chicago at New England, Oct. 24	Ossai, Joseph, Cin				1	
	DLEC	RECOVERED	Robertson, Amik, L.V				1	
NFC:	8	Justin Fields, Chicago	NFC — TOUCHDOWNS ON F	IIMDIE	DECOL	EDIES		
AFC:	5	Josh Allen, Buffalo	Banjo, Chris, Ariz					
			Greenlaw, Dre, S.F.					
		RECOVERED, GAME	Hawkins, Jaylinn, Atl					
NFC:	4	Baker Mayfield, Carolina vs. Cleveland, Sept.	Haynes, Marquis, Car				1	
AFC:	2	11 (0 yards, 0 TD) Matt Ryan, Indianapolis at Houston, Sept. 11 (0	Hooker, Malik, Dal					
/ II O.	_	yards, 0 TD) - (OT)	Jordan, Mike, Car					
	2	A.J. Cann, Houston at Denver, Sept. 18 (0	Kendricks, Eric, Min Lawrence, DeMarcus, Dal.					
		yards, 0 TD)	Murphy, Byron, Ariz					
	2	Russell Wilson, Denver at Tennessee, Nov. 13	Parsons, Micah, Dal					
	2	(0 yards, 0 TD) Justin Herbert, L.A. Chargers at Las Vegas,	* Thibodeaux, Kayvon, NY-G				1	
	2	Dec. 4 (0 yards, 0 TD)	Toohill, Casey, Was				1	
	2	Devin Duvernay, Baltimore at Cleveland, Dec.	AFC—INDIVIDUAL FUMBLES					
		17 (0 yards, 0 TD)	AFC—INDIVIDUAL FUMBLES	Own	Орр	Tot		
		MADI EO DEGOVEDED		Fum	Rec		Yards	Re
OPPONEN AFC:	ITS' FU	JMBLES RECOVERED B.J. Hill, Cincinnati	Adams, Davante, L.V.	1	1	0	0	
, u o.	3	Chandler Jones, Las Vegas	Agholor, Nelson, N.E.	2	1	0	0	
NFC:	3	Yetur Gross-Matos, Carolina	Akins, Jordan, Hou.	1	1	0	0	
	3	Micah Parsons, Dallas	Alie-Cox, Mo, Ind.	1 0	0	0	0 38	
	3	Haason Reddick, Philadelphia	Allen, Josh, Jac. Allen, Josh, Buf.	13	5	0	38 -5	
	3	Devin White, Tampa Bay	Allen, Keenan, LA-C	1	0	0	-0	
	3	Sam Williams*, Dallas	Allen, Kyle, Hou.	4	1	0	-4	
PPONEN	ITS' FL	JMBLES RECOVERED, GAME	Andrews, David, N.E.	0	1	0	0	
AFC:	2	B.J. Hill, Cincinnati at N.Y. Jets, Sept. 25 (0	Andrews, Mark, Bal.	1	0	0	0	
NEC	_	yards, 0 TD)	* Avery, Tre, Ten.	0	1 1	0	0	
NFC:	2	Mike Jackson, Seattle vs. Denver, Sept. 12 (8	Bailey, Quinn, Den.  * Baker, Darrell, Ind.	0	1	0	7	
	2	yards, 0 TD) Haason Reddick, Philadelphia vs. Jacksonville,	Bandy, Michael, LA-C	0	1	0	0	
	۷	Oct. 2 (0 yards, 0 TD)	Basham Jr., Carlos, Buf.	0	0	1	1	
		· · · · · · · · · · · · · · · · · · ·	Bateman, Rashod, Bal.	1	0	0	0	
ARDS			Bates, Ryan, Buf.	0	1	0	0	
AFC: NFC:	68	Amik Robertson, Las Vegas	Bell, Vonn, Cin.	0	0	1	0	
	63	Quay Walker*, Green Bay	Bentley, Ja'Whaun, N.E.	U	U	0	0	
IVI C.	00		Berrios Braxton NY I	1	Λ		J	
			Berrios, Braxton, NYJ Blackmon, Julian, Ind.	1 0	0	1	34	
		Amik Robertson, Las Vegas vs. Denver, Oct. 2	Berrios, Braxton, NYJ Blackmon, Julian, Ind. Board, C.J., Ten.				34 0	
ONGEST AFC:	68	Amik Robertson, Las Vegas vs. Denver, Oct. 2 - TD	Blackmon, Julian, Ind. Board, C.J., Ten. Bourne, Kendrick, N.E.	0	0 1 1	1 0 0	0	
ONGEST		Amik Robertson, Las Vegas vs. Denver, Oct. 2 - TD - TD - TD - TD - TD - TD - TD - TD	Blackmon, Julian, Ind. Board, C.J., Ten. Bourne, Kendrick, N.E. Brissett, Jacoby, Cle.	0 1 2 6	0 1 1 1	1 0 0 0	0 0 -1	
ONGEST AFC:	68	Amik Robertson, Las Vegas vs. Denver, Oct. 2 - TD	Blackmon, Julian, Ind. Board, C.J., Ten. Bourne, Kendrick, N.E. Brissett, Jacoby, Cle. * Brown, Anthony, Bal.	0 1 2 6 1	0 1 1 1 0	1 0 0 0	0 0 -1 0	
ONGEST AFC:	68	Amik Robertson, Las Vegas vs. Denver, Oct. 2 - TD - TD - TD - TD - TD - TD - TD - TD	Blackmon, Julian, Ind. Board, C.J., Ten. Bourne, Kendrick, N.E. Brissett, Jacoby, Cle. Brown, Anthony, Bal. Brown, Jayon, L.V.	0 1 2 6 1 0	0 1 1 1 0 0	1 0 0 0 0	0 0 -1 0	
ONGEST AFC:	68	Amik Robertson, Las Vegas vs. Denver, Oct. 2 - TD - TD - TD - TD - TD - TD - TD - TD	Blackmon, Julian, Ind. Board, C.J., Ten. Bourne, Kendrick, N.E. Brissett, Jacoby, Cle. * Brown, Anthony, Bal. Brown, Jayon, L.V. Brown, Spencer, Buf.	0 1 2 6 1 0	0 1 1 1 0 0 2	1 0 0 0 0 1	0 0 -1 0 0	
ONGEST AFC:	68	Amik Robertson, Las Vegas vs. Denver, Oct. 2 - TD - TD - TD - TD - TD - TD - TD - TD	Blackmon, Julian, Ind. Board, C.J., Ten. Bourne, Kendrick, N.E. Brissett, Jacoby, Cle. * Brown, Anthony, Bal. Brown, Jayon, L.V. Brown, Spencer, Buf. Browning, Baron, Den.	0 1 2 6 1 0	0 1 1 1 0 0	1 0 0 0 0	0 0 -1 0	
ONGEST AFC:	68	Amik Robertson, Las Vegas vs. Denver, Oct. 2 - TD - TD - TD - TD - TD - TD - TD - TD	Blackmon, Julian, Ind. Board, C.J., Ten. Bourne, Kendrick, N.E. Brissett, Jacoby, Cle. * Brown, Anthony, Bal. Brown, Jayon, L.V. Brown, Spencer, Buf.	0 1 2 6 1 0 0	0 1 1 1 0 0 2 1	1 0 0 0 0 1 0	0 0 -1 0 0 0	
ONGEST AFC:	68	Amik Robertson, Las Vegas vs. Denver, Oct. 2 - TD - TD - TD - TD - TD - TD - TD - TD	Blackmon, Julian, Ind. Board, C.J., Ten. Bourne, Kendrick, N.E. Brissett, Jacoby, Cle. * Brown, Anthony, Bal. Brown, Jayon, L.V. Brown, Spencer, Buf. Browning, Baron, Den. Bryant, Myles, N.E. Buckner, DeForest, Ind. Burkhead, Rex, Hou.	0 1 2 6 1 0 0 1 1 0 0	0 1 1 1 0 0 2 1 1 0	1 0 0 0 0 0 1 0 0 0	0 0 -1 0 0 0 0 0	
ONGEST AFC:	68	Amik Robertson, Las Vegas vs. Denver, Oct. 2 - TD - TD - TD - TD - TD - TD - TD - TD	Blackmon, Julian, Ind. Board, C.J., Ten. Bourne, Kendrick, N.E. Brissett, Jacoby, Cle. Brown, Anthony, Bal. Brown, Jayon, L.V. Brown, Spencer, Buf. Browning, Baron, Den. Bryant, Myles, N.E. Buckner, DeForest, Ind. Burkhead, Rex, Hou. Burks, Treylon, Ten.	0 1 2 6 1 0 0 1 1 1 0 0	0 1 1 1 0 0 2 1 1 0 1	1 0 0 0 0 1 0 0 0 0 1 0 0	0 0 -1 0 0 0 0 0	
ONGEST AFC:	68	Amik Robertson, Las Vegas vs. Denver, Oct. 2 - TD - TD - TD - TD - TD - TD - TD - TD	Blackmon, Julian, Ind. Board, C.J., Ten. Bourne, Kendrick, N.E. Brissett, Jacoby, Cle. * Brown, Anthony, Bal. Brown, Jayon, L.V. Brown, Spencer, Buf. Browning, Baron, Den. Bryant, Myles, N.E. Buckner, DeForest, Ind. Burkhead, Rex, Hou. * Burks, Treylon, Ten. Burrow, Joe, Cin.	0 1 2 6 1 0 0 1 1 1 0 0	0 1 1 1 0 0 2 1 1 0 0 1 1	1 0 0 0 0 1 0 0 0 1 0 0	0 0 -1 0 0 0 0 0 0	
ONGEST AFC:	68	Amik Robertson, Las Vegas vs. Denver, Oct. 2 - TD - TD - TD - TD - TD - TD - TD - TD	Blackmon, Julian, Ind. Board, C.J., Ten. Bourne, Kendrick, N.E. Brissett, Jacoby, Cle. Brown, Anthony, Bal. Brown, Jayon, L.V. Brown, Spencer, Buf. Browning, Baron, Den. Bryant, Myles, N.E. Buckner, DeForest, Ind. Burkhead, Rex, Hou. Burrow, Joe, Cin. Campbell, Parris, Ind.	0 1 2 6 1 0 0 1 1 1 0 0 0 6 1 1 0 0 0 6	0 1 1 1 0 0 2 1 1 0 1 1 1	1 0 0 0 0 1 0 0 0 1 0 0 0	0 0 -1 0 0 0 0 0 0 0	
ONGEST AFC:	68	Amik Robertson, Las Vegas vs. Denver, Oct. 2 - TD - TD - TD - TD - TD - TD - TD - TD	Blackmon, Julian, Ind. Board, C.J., Ten. Bourne, Kendrick, N.E. Brissett, Jacoby, Cle. Brown, Anthony, Bal. Brown, Jayon, L.V. Brown, Spencer, Buf. Browning, Baron, Den. Bryant, Myles, N.E. Buckner, DeForest, Ind. Burkhead, Rex, Hou. Burks, Treylon, Ten. Burrow, Joe, Cin. Campbell, Parris, Ind. Campbell, Tyson, Jac.	0 1 2 6 1 0 0 1 1 1 0 0 0 6 1 0 0 6	0 1 1 1 0 0 2 1 1 0 1 1 1 0	1 0 0 0 0 1 0 0 0 1 0 0 0 0 0 0 0 0 0 0	0 0 0 -1 0 0 0 0 0 0 0 0 0 0 0 0 0	
ONGEST AFC:	68	Amik Robertson, Las Vegas vs. Denver, Oct. 2 - TD - TD - TD - TD - TD - TD - TD - TD	Blackmon, Julian, Ind. Board, C.J., Ten. Bourne, Kendrick, N.E. Brissett, Jacoby, Cle. Brown, Anthony, Bal. Brown, Jayon, L.V. Brown, Spencer, Buf. Browning, Baron, Den. Bryant, Myles, N.E. Buckner, DeForest, Ind. Burkhead, Rex, Hou. Burrow, Joe, Cin. Campbell, Parris, Ind.	0 1 2 6 1 0 0 1 1 1 0 0 0 6 1 1 0 0 0 6	0 1 1 1 0 0 2 1 1 0 1 1 1	1 0 0 0 0 1 0 0 0 1 0 0 0	0 0 -1 0 0 0 0 0 0 0	





2022 INDIVID	UAL	. ST	ATI	STI	CS-	-FUMBLES					
		Own	Орр	Tot			Own	Орр	Tot		
	Fum	Rec		Yards			Fum	Rec		Yards	
Carter, Michael, NYJ	2	0	0	0	0	Hobbs, Nate, L.V.	0	0	1	7	1
Cashman, Blake, Hou.	0	0	1	0	1	Holland, Jevon, Mia.	1	0	0	0	0
Chase, Ja'Marr, Cin.	2	0	0	0	0	Hooker, Amani, Ten.	1	0	1	0	1
Chubb, Nick, Cle.	1	0	0	0	0	Howard, Tytus, Hou.	0	1	0	0	1
Clark, Chuck, Bal.	0	0	1	-6	1	Howard, Xavien, Mia.	0	0	2	16	2
Clark, Frank, K.C.	0	0 1	1	0	1 1	Humphrey, Marlon, Bal.	0	0 1	2	0	2
Cleveland, Ben, Bal.	0	0	1	0	1	Hunt, Kareem, Cle. Hunt, Robert, Mia.	1 1	1	0	-6	1 1
Clowney, Jadeveon, Cle. Cole, Keelan, L.V.	1	1	0	0	1	Huntley, Tyler, Bal.	3	1	0	-4	1
Cole, Mason, Pit.	i	0	0	-13	0	Ingram, Melvin, Mia.	0	0	2	3	2
Conklin, Tyler, NYJ	2	0	0	0	0	Jackson, Deon, Ind.	1	0	0	0	0
*Cook, James, Buf.	1	0	0	0	0	Jackson, Josh, Pit.	0	0	1	0	1
Coutee, Keke, Ind.	4	1	0	0	1	Jackson, Kareem, Den.	0	0	2	2	2
Crosby, Maxx, L.V.	0	0	1	0	1	Jackson, Lamar, Bal.	5	2	0	-5	2
* Cross, Nick, Ind.	1	0	1	0	1	Jacobs, Josh, L.V.	3	1	0	0	1
Crowder, Jamison, Buf.	1	1	0	0	1	Jeudy, Jerry, Den.	0	1	0	0	1
Davis, Carl, N.E.	0	0	1	17	1	Jewell, Josey, Den.	0	0	2	5	2
Davis, Gabe, Buf.	1	0	0	0	0	* Johnson, Brandon, Den.	1	0	0	0	0
Davis, Jalen, Cin.	0	0	1	0	1	Johnson, Diontae, Pit.	1	1	0	0	1
Davis, Mike, Bal.	1	2	0	0	2	* Johnson, Eric, Ind.	0	0	1	0	1
Davis-Gaither, Akeem, Cin.	0 1	0 1	1	3	1 1	Johnson, Jaleel, Hou.	0	0	1	0	1 2
Diggs, Stefon, Buf. Dobbs, Joshua, Ten.	4	2	0	0	2	Johnson, John, Cle. Johnson, Taron, Buf.	0	0	1	0	1
Dodson, Tyrel, Buf.	0	0	1	0	1	Jones, Ben, Ten.	0	1	0	0	1
Dotson, Kevin, Pit.	0	1	0	0	1	Jones, Chandler, L.V.	0	0	3	48	3
Drake, Kenyan, Bal.	1	0	0	0	0	Jones, Chris, K.C.	0	0	1	2	1
Dugger, Kyle, N.E.	0	0	1	59	1	Jones, DaQuan, Buf.	0	0	1	0	1
Dupree, Bud, Ten.	0	0	2	2	2	* Jones, Jack, N.E.	0	0	1	0	1
Duvernay, Devin, Bal.	1	3	0	12	3	* Jones, Marcus, N.E.	1	0	1	0	1
Edwards, Gus, Bal.	1	0	0	0	0	Jones, Mac, N.E.	5	2	0	-5	2
Edwards-Helaire, Clyde, K.		1	0	0	1	Jones, Taiwan, Buf.	1	0	0	0	0
Ehlinger, Sam, Ind.	2	0	0	-2	0	Joseph-Day, Sebastian, LA-C	0	0	1	0	1
Ekeler, Austin, LA-C	5	1	0	0	1	Joyner, Lamarcus, NYJ	0	0	1	0	1
Epenesa, A.J., Buf.	0 5	0 1	1	0	1 1	Judon, Matt, N.E.	0	0	1	1	1 2
Etienne, Travis, Jac. Feiler, Matt, LA-C	0	0	1	0	1	* Karlaftis, George, K.C. Kelce, Travis, K.C.	1	0	0	0	0
Felton, Demetric, Cle.	1	0	0	0	0	Kelly, Ryan, Ind.	0	1	0	0	1
Fields II, Tony, Cle.	0	0	1	1	1	Key, Arden, Jac.	0	0	1	0	1
Flacco, Joe, NYJ	5	0	0	0	0	King, Desmond, Hou.	1	0	2	20	2
*Flowers, Dallis, Ind.	2	1	0	0	1	Kinsey, Mason, Ten.	1	1	0	0	1
Flowers, Tre, Cin.	0	1	0	0	1	Kirk, Čhristian, Jac.	1	2	0	-6	2
* Fortner, Luke, Jac.	0	1	0	0	1	Kirksey, Christian, Hou.	0	0	1	0	1
Fortson, Jody, K.C.	1	0	0	0	0	* Knight, Bam, NYJ	2	1	0	0	1
Freeman, Royce, Hou.	1	0	0	0	0	Lawrence, Trevor, Jac.	12	0	0	-17	0
Fries, Will, Ind.	0	1	0	0	1	Lawson, Carl, NYJ	0	0	1	2	1
Fulton, Kristian, Ten.	0	0	1	0	1 1	Lee, Elijah, K.C.  * Leonard, Deane, LA-C	0	0	1 1	0	1 1
Gay, Willie Jr., K.C. Gilman, Alohi, LA-C	0	0	2	0	2	* Linderbaum, Tyler, Bal.	1	0	0	0	0
Gordon, Melvin, Den.	5	1	0	0	1	* Lloyd, Devin, Jac.	0	0	2	28	2
Gotsis, Adam, Jac.	0	0	1	0	1	Mack, Khalil, LA-C	0	0	2	44	2
Granson, Kylen, Ind.	1		1	0	1	Mahomes, Patrick, K.C.	5	4	0	-6	
Greenard, Jonathan, Hou.	0	0	1	0	1	Mann, Braden, NYJ	1	1	0	0	1
* Hall, Breece, NYJ	1	0	0	0	0	McCourty, Devin, N.E.	0	0	1	0	1
Hamilton, DaVon, Jac.	0	0	1	0	1	McKinnon, Jerick, K.C.	1	0	0	0	0
* Hansen, Jake, Hou.	0	0	1	0	1	McKitty, Tre', LA-C	1	1	0	0	1
Hardman, Mecole, K.C.	1	1	0	0	1	McLeod, Rodney, Ind.	0	0	1	0	1
Harris, Darius, K.C.	0	0	1	0	1	McMillan, Raekwon, N.E.	0	0	1	23	1
Harris, Najee, Pit.	3	0	0	0	0	Meinerz, Quinn, Den.	0	1	0	0	1
Henne, Chad, K.C.	1	1	0	0	1	Meredith, Jordan, L.V.	0	1	0	0	1
Henry, Derrick, Ten.	6	1	0	-8 1	1	Meyers, Jakobi, N.E.	2	0	0	0	0
Herbert, Justin, LA-C Herndon, Tre, Jac.	8	4	0 1	-1 14	4 1	Milano, Matt, Buf. Miller, Herb, Cle.	0	0 1	2	0	2 1
Herring, Malik, K.C.	0	0	1	0	1	Miller, Kolton, L.V.	0	1	0	0	1
Heyward, Cameron, Pit.	0	0	1	0	1	Mills, Davis, Hou.	8	2	0	-1	2
Hill, B.J., Cin.	0	0	3	0	3	*Mitchell, Max, NYJ	0	1	0	0	1
Hill, Justice, Bal.	2	0	0	0	0	Mixon, Joe, Cin.	0	1	0	0	1
Hill, Tyreek, Mia.	1	1	0	57	1	Moore, Elijah, NYJ	1	0	0	0	0
Hines, Nyheim, IndBuf.	2	2	0	0	2	* Moore, Skyy, K.C.	3	0	0	0	0

2023 NFL Record & Fact Book



			202	22 II	NDI	VIDUAL STATISTICS—FUMBLES
	Own Fum	Opp Rec	Tot Rec	Yards	Rec	Own Opp Tot Fum Rec Rec Yards Rec
Moreau, Foster, L.V.	1	1	0	0	1	Sneed, L'Jarius, K.C. 0 0 1 5 1
Morris, Quintin, Buf.	1	0	1	0	1	Stevenson, Rhamondre, N.E. 4 2 0 0 2
Mosley, C.J., NYJ	0	0	1	0	1	Stewart, Grover, Ind. 0 0 1 0 1
Moss, Zack, Buf.	1	0	0	0	0	Stewart, M.J., Hou. 0 0 2 0 2
Mostert, Raheem, Mia.	1	0	0	0	0	Stidham, Jarrett, L.V. 3 1 0 -1 1
Murray, Latavius, Den.	1	0	0	-15	0	Stone, Geno, Bal. 0 0 1 0 1
Nelson, Quenton, Ind.	0 1	2	0	0	2	* Strange, Cole, N.E. 0 1 0 0 1 Streveler, Chris, NYJ 1 0 0 0 0
Njoku, David, Cle. Ogunbowale, Dare, Hou.	0	0	1	0	1	Streveler, Chris, NYJ 1 0 0 0 0 0 Swain, Freddie, Den. 1 0 0 0 0
Okereke, Bobby, Ind.	0	0	2	0	2	Tagovailoa, Tua, Mia. 6 3 0 -11 3
Okorafor, Chukwuma, Pit.	0	1	0	0	1	Tannehill, Ryan, Ten. 3 0 0 -1 0
Oliver, Ed, Buf.	0	0	1	0	1	Tart, Teair, Ten. 0 0 1 0 1
Olszewski, Gunner, Pit.	2	0	0	0	0	Taylor, J.J., N.E. 0 1 0 0 1
Oluokun, Foye, Jac.	0	0	2	0	2	Taylor, Jonathan, Ind. 3 1 0 0 1
Ossai, Joseph, Cin.	0	0	2	0	2	Taylor, Trent, Cin. 2 0 0 0 0
Oweh, Odafe, Bal.	0	0	1	0	1	* Thomas, Isaiah, Cle. 0 0 1 0 1
*Pacheco, Isiah, K.C.	4	2	0	0	2	* Thompson, Josh, Ten. 1 0 0 0 0
Palardy, Michael, N.E.	1	1	0	0	1	* Thompson, Skylar, Mia. 2 1 0 -1 1
Palmer, Josh, LA-C	1	0	0	0	0	Togiai, Tommy, Cle. 0 0 1 0 1
Paye, Kwity, Ind. Peoples-Jones, Donovan, (	0 Cle. 1	0	1	0	1 0	Toney, Kadarius, K.C. 1 0 0 0 0 Trubisky, Mitchell, Pit. 0 1 0 0 1
Peoples-Jones, Donovan, C Peppers, Jabrill, N.E.	Jie. 1 0	0	1	12	1	Trubisky, Mitchell, Pit. 0 1 0 0 1 Tunsil, Laremy, Hou. 0 1 0 -2 1
Perine, Samaje, Cin.	0	1	0	0	1	Turner, D.J., L.V. 1 1 0 0 1
Peters, Marcus, Bal.	0	0	2	0	2	* Turner-Yell, Delarrin, Den. 0 1 1 0 2
* Philips, Kyle, Ten.	2	0	0	0	0	Uzomah, C.J., NYJ 0 1 0 0 1
Phillips, Jaelan, Mia.	0	1	1	0	2	Van Noy, Kyle, LA-C 0 0 2 0 2
* Pickett, Kenny, Pit.	4	0	0	-7	0	Vera-Tucker, Alijah, NYJ 0 1 0 0 1
* Pierce, Alec, Ind.	1	1	0	0	1	* Virgil, Jalen, Den. 1 0 0 0 0
* Pierce, Dameon, Hou.	4	0	0	0	0	Waddle, Jaylen, Mia. 1 0 0 0 0
Pierre, James, Pit.	1	1	0	0	1	Ward, Denzel, Cle. 0 0 2 4 2
* Pitre, Jalen, Hou.	1	1	0	0	1	* Warren, Jaylen, Pit. 1 1 0 0 1
Pittman, Michael, Ind.	2	2	0	0	2	* Washington, Montrell, Den. 5 3 0 0 3
Pocic, Ethan, Cle.	1	1 1	0	0	1 1	Watkins, Sammy, Bal. 1 0 0 0 0 0 Watson, Deshaun, Cle. 1 1 0 0 1
Powers, Ben, Bal. Pratt, Germaine, Cin.	0	0	1	-7	1	Watson, Deshaun, Cle. 1 1 0 0 1 Weaver, Rashad, Ten. 0 0 1 0 1
Pryor, Matt, Ind.	0	1	0	0	1	Westbrook-Ikhine, Nick, Ten. 0 1 0 0 1
Purcell, Mike, Den.	0	0	1	0	1	White, Mike, NYJ 2 0 0 0 0
Queen, Patrick, Bal.	0	0	2	5	2	Wilkins, Christian, Mia. 0 0 1 2 1
Quessenberry, Scott, Hou.	1	0	0	0	0	Williams, Connor, Mia. 1 1 0 -23 1
Reader, D.J., Cin.	0	0	2	0	2	Williams, Javonte, Den. 1 0 0 0 0
Reeves-Maybin, Jalen, Hou	J. 0	0	1	0	1	Williams, Marcus, Bal. 0 0 1 0 1
Renfrow, Hunter, L.V.	3	1	0	0	1	Williams, Quinnen, NYJ 0 0 1 12 1
Robertson, Amik, L.V.	0	0	1	68	1	* Willis, Malik, Ten. 3 1 0 0 1
Robinson, Demarcus, Bal.	2	0	0	0	0	* Wilson, Garrett, NYJ 2 2 0 0 2
Robinson, James, Jac.	1	0 1	0	0	0 1	Wilson, Jeff, S.FMia. 3 1 0 0 1 Wilson, Logan, Cin. 1 0 0 0 0
Rodgers, Amari, G.BHou. Rodgers, Isaiah, Ind.	6 1	3	0	19	4	Wilson, Logan, Cin. 1 0 0 0 0 Wilson, Russell, Den. 6 4 0 -4 4
Rogers, Chester, Cle.	1	0	0	0	0	Wilson, Zach, NYJ 1 1 0 0 1
Ryan, Matt, Ind.	15	3	0	-11	3	* Woods, Jelani, Ind. 1 0 0 0 0
Rypien, Brett, Den.	4	3	0	-5	3	Woods, Robert, Ten. 1 0 0 0 0
* Salyer, Jamaree, LA-C	0	1	0	0	1	Wormley, Chris, Pit. 0 0 1 0 1
Samuel Jr., Asante, LA-C	0	0	1	3	1	* Wright, Alex, Cle. 0 0 1 0 1
* Sanders, Braylon, Mia.	1	0	0	0	0	* Zappe, Bailey, N.E. 4 0 0 -6 0
Saubert, Eric, Den.	0	0	1	0	1	
* Schooler, Brenden, N.E.	0	0	2	0	2	Yards includes aborted plays, own recoveries and opponents'
Schwartz, Anthony, Cle.	1	0	0	0	0	recoveries.
Settle, Tim, Buf.	0	0	1	0	1	
Seymour, Kevon, Bal.	0	0	1	0	1	
Shatley, Tyler, Jac.	0	1 0	0	0 17	1 1	
Simmons, Justin, Den. Simpson, John, L.V.	0	1	0	0	1	
Sims, Steven, Pit.	3	3	0	0	3	
Singletary, Devin, Buf.	3	0	0	0	0	
Smith, Braden, Ind.	0	1	0	0	1	
Smith, Jonnu, N.E.	1	i	0	0	1	
Smith-Schuster, JuJu, K.C.		0	0	0	0	
Smoot, Dawuane, Jac.	0	0	1	0	1	
Smythe, Durham, Mia.	0	1	0	0	1	

2023 NFL Record & Fact Book



FC—INDIVIDUAL FUMBLES						I					
II C—INDIVIDUAL I UNIBLES	Own Fum	Opp Rec	Tot	Yards	Rec		Own Fum	Opp Rec	Tot	Yards	F
Aiyuk, Brandon, S.F.	1	0	0	0	0	* Doubs, Romeo, G.B.	2	1	0	0	
Akers, Cam, LA-R	2	0	0	0	0	Douglas, Rasul, G.B.	1	0	0	0	
Allgeier, Tyler, Atl.	0	1	0	0	1	Dwelley, Ross, S.F.	0	1	1	0	
Al-Shaair, Azeez, S.F.	0	0	1	5	i	Dwumfour, Michael, S.F.	0	Ó	i	0	
Amos, Adrian, G.B.	0	1	0	-1	1	Dye, Troy, Min.	0	0	1	0	
Anderson, Robbie, Car.	1	0	0	0	0	* Ebner, Trestan, Chi.	2	4	0	1	
Anger, Bryan, Dal.	i	1	0	-13	1	Ebukam, Samson, S.F.	0	0	1	0	
Anzalone, Alex, Det.	0	0	1	0	1	Edwards, T.J., Phi.	0	0	1	0	
Armstrong, Dorance, Dal.	1	0	2	1	2	* Ekwonu, Ikem, Car.	0	1	0	0	
Asamoah, Brian, Min.	0	0	1	12	1	Elflein, Pat, Car.	1	0	0	0	
Ball, Josh, Dal.	0	1	0	0	1	Elliott, DeShon, Det.	0	0	1	0	
Banjo, Chris, Ariz	0	0	1	0	1	Evans, Rashaan, Atl.	0	0	2	8	
Barkley, Saquon, NY-G	1	0	0	0	0	Fields, Justin, Chi.	16	8	0	-20	
Barr, Anthony, Dal.	0	0	2	0	2	Floyd, Leonard, LA-R	0	0	1	-20	
Bates, John, Was.	1	1	0	0	1	Ford, Rudy, G.B.	0	0	1	1	
	0	1	0	0	1		1	0	0	0	
Beachum, Kelvin, Ariz	1	0	0	0	0	Foreman, D'Onta, Car.	0	0	1		
Bellinger, Daniel, NY-G						Forrest, Darrick, Was.				12	
Belton, Dane, NY-G	0	0	2	3	2 1	Fotu, Leki, Ariz	0	0	1	0	
Bernard, Giovani, T.B.	1	1	0	-10		Fox, Jack, Det.	0	1	0	0	
Biadasz, Tyler, Dal.	0	1	0	0	1	Gage, Russell, T.B.	1	0	0	0	
Blackshear, Raheem, Car.	1	0	0	0	0	Garoppolo, Jimmy, S.F.	3	0	0	0	
Blackwell, Josh, Chi.	0	0	1	0	1	Gary, Rashan, G.B.	0	0	1	0	
Blough, David, MinAriz	1	0	0	0	0	Gholston, William, T.B.	0	0	1	0	
Blount, Joey, Sea.	0	0	1	0	1	Gibson, Antonio, Was.	1	1	0	0	
Blythe, Austin, Sea.	0	1	0	0	1	Gifford, Luke, Dal.	0	1	0	0	
Boyd, Kris, Min.	0	0	1	0	1	* Gill, Trenton, Chi.	1	1	0	0	
Brady, Tom, T.B.	5	1	0	0	1	Gillan, Jamie, NY-G	1	0	0	0	
Brate, Cameron, T.B.	0	1	0	-3	1	Godwin, Chris, T.B.	2	1	0	0	
Brendel, Jake, S.F.	1	0	0	0	0	Goedert, Dallas, Phi.	1	0	0	0	
Brightwell, Gary, NY-G	0	0	1	0	1	Goff, Jared, Det.	7	2	0	-9	
Brisker, Jaquan, Chi.	0	0	1	0	1	* Gordon, Kyler, Chi.	0	0	1	12	
Brooks, Jordyn, Sea.	0	0	1	3	1	Graham, Ta'Quon, Atl.	1	0	1	19	
Brown, A.J., Phi.	2	0	0	0	0	Granderson, Carl, N.O.	0	0	1	0	
Brown, Marquise, Ariz	1	0	0	0	0	Grant, Richie, Atl.	0	0	1	0	
Brown, Noah, Dal.	1	0	0	0	0	Greenlaw, Dre, S.F.	0	0	2	23	
Butler, Percy, Was.	0	0	1	0	1	Thompson, Shaq, Car.	1	1	0	0	
Bynum, Camryn, Min.	0	0	2	55	2	Gross-Matos, Yetur, Car.	1	1	3	-2	
Carrie, T.J., Car.	0	0	1	0	1	Hainsey, Robert, T.B.	1	0	0	0	
Carter, Lorenzo, Atl.	0	0	1	0	1	Hall, Darren, Atl.	0	0	1	3	
Clark, Kenny, G.B.	0	0	1	0	1	Hargrave, Javon, Phi.	0	0	2	0	
Claypool, Chase, Chi.	1	0	0	0	0	Harlow, Sean, Ariz	1	0	0	0	
Cobb, Randall, G.B.	1	1	0	0	1	Harris, Will, Det.	0	0	1	0	
Conner, James, Ariz	3	4	0	0	4	Harty, Deonte, N.O.	1	0	0	0	
Cook, Dalvin, Min.	4	3	0	7	3	Havenstein, Rob, LA-R	0	1	0	-3	
Coughlin, Carter, NY-G	0	1	0	0	1	Hawkins, Jaylinn, Atl.	0	1	0	0	
Cousins, Kirk, Min.	7	0	0	-7	0	Haynes, Marquis, Car.	0	0	1	44	
Covey, Britain, Phi.	2	2	0	0	2	Heinicke, Taylor, Was.	7	2	0	-9	
Cox, Fletcher, Phi.	0	0	1	0	1	* Hendershot, Peyton, Dal.	1	0	0	0	
Crawford, Xavier, Sea.	1	0	0	0	0	Henderson, C.J., Car.	0	1	0	0	
Cross, Charles, Sea.	0	1	0	0	1	Henderson, Darrell, LA-R	0	1	0	0	
Dallas, DeeJay, Sea.	1	1	0	0	1	* Hicks, Elijah, Chi.	0	0	1	0	
Dalman, Drew, Atl.	1	0	0	-1	0	Higbee, Tyler, LA-R	0	1	0	0	
Dalton, Andy, N.O.	5	4	0	-4	4	Hill, Taysom, N.O.	2	2	0	0	
Daly, Scott, Det.	1	0	1	0	1	Hockenson, T.J., Min.	1	0	0	0	
Dantzler, Cameron, Min.	0	0	1	16	1	Hodgins, Isaiah, NY-G	1	0	0	0	
Darnold, Sam, Car.	6	3	0	-7	3	Hollins, Justin, LA-R	0	0	1	0	
David, Lavonte, T.B.	0	0	1	0	1	* Holmes, Christian, Was.	0	0	2	0	
Davis, Carlton, T.B.	0	0	1	0	1	Homer, Travis, Sea.	1	0	0	0	
Davis, Canton, 1.B. Davis, Demario, N.O.					1	Hooker, Malik, Dal.	0				
	0	0	1	0		Hooker, Malik, Dal. Hopkins, DeAndre, Ariz		0	1	38	
Davis, Jamin, Was.	0	0	2	0	2		2	1	0	0	
Delaney, Dee, T.B.	1	0	0	0	0	* Houston, James, Det.	0	1	0	0	
Dickson, Michael, Sea.	1	0	0	0	0	Hubbard, Chuba, Car.	2	0	0	0	
Diggs, Trevon, Dal.	0	0	1	17	1	Hudson, Rodney, Ariz	2	0	0	-8	
Dillon, AJ, G.B.	1	2	0	0	2	Huntley, Caleb, Atl.	1	1	0	0	
Dissly, Will, Sea.	0	0	1	0	1	Hurst, James, N.O.	0	1	0	0	
Donald, Aaron, LA-R	0	0	1	0	1	Hurts, Jalen, Phi.	9	2	0	-16	
Dortch, Greg, Ariz	1	0	0	0	0	* Hutchinson, Aidan, Det.	0	0	2	0	



			20	22 I	NDI	VIDUAL STATIS	rics	S—F	UM	BLE	S
	Own Fum	Opp Rec	Tot Rec	Yards	Rec		Own Fum	Opp Rec	Tot	Yards	Rec
Hyder, Kerry, S.F.	0	0	1	0	1	* Olave, Chris, N.O.	2	0	0	0	0
* Ingram, Ed, Min.	0	1	0	0	1	Onyemata, David, N.O.	0	0	1	0	1
Ingram, Mark, N.O.	2	0	0	0	0	Oruwariye, Amani, Det.	0	0	1	0	1
Jackson, Adoree', NY-G	0	0	2	1	2	Osborn, K.J., Min.	1	1	0	0	1
Jackson, Mike, Sea.	1	0	2	8	2	Parsons, Micah, Dal.	0	0	3	36	3
* Jackson, Theo, Min.	0	1	0	0	1	Patrick, Lucas, Chi.	0	2	0	-6	2
James, Richie, NY-G	3	0	0	0	0	Patterson, Cordarrelle, Atl.	1	0	0	0	0
Jefferson, Justin, Min. Jenkins, Elgton, G.B.	0	1 1	0	0	1 1	Payne, Daron, Was.	0	0	1 1	0	1
Jenkins, Eiglon, G.B. Jenkins, Teven, Chi.	1	0	0	-4	0	Pennel, Mike, Chi. Penny, Rashaad, Sea.	1	0	0	0	1
Jennings, Jauan, S.F.	i	0	0	0	0	Perriman, Breshad, T.B.	2	0	0	-9	0
Johnson, David, N.O.	i 1	0	0	0	0	Pettis, Dante, Chi.	1	1	0	0	1
Johnson, Jaylon, Chi.	0	0	1	17	1	Phillips, Harrison, Min.	0	0	1	0	1
Johnson, Patrick, Phi.	0	0	1	0	1	Pinnock, Jason, NY-G	1	0	1	0	1
Jones, Aaron, G.B.	5	2	0	0	2	Powell, Brandon, LA-R	1	2	0	-6	2
Jones, Daniel, NY-G	6	2	0	0	2	Prentice, Adam, N.O.	1	0	0	0	0
Jones, Josh, Sea.	0	0	1	0	1	Prescott, Dak, Dal.	4	1	0	-2	1
Jones, Justin, Chi.	0	0	1	0	1	Price, Billy, Ariz	1	0	0	-15	0
* Jones, Velus, Chi.	3	0	0	0	0	Ramsey, Jalen, LA-R	0	0	1	12	1
Jordan, Mike, Car.	0	1 0	0	0	1 1	Rapp, Taylor, LA-R	0	0 2	1	0	1
<ul> <li>Joseph, Kerby, Det. Kamara, Alvin, N.O.</li> </ul>	4	1	0	12	1	Raymond, Kalif, Det. Reagor, Jalen, Min.	3 4	3	0	0	3
Kearse, Jayron, Dal.	0	0	2	6	2	Reddick, Haason, Phi.	0	0	3	1	3
Kelce, Jason, Phi.	1	1	0	-7	1	Reed, Jarran, G.B.	0	0	2	0	2
Kendricks, Eric, Min.	0	0	1	0	1	Ricci, Giovanni, Car.	0	1	0	0	1
Kittle, George, S.F.	1	0	0	0	0	* Ridder, Desmond, Atl.	3	1	0	-1	1
Kmet, Cole, Chi.	1	1	0	0	1	Roberts, Andre, Car.	1	0	0	0	0
Kupp, Cooper, LA-R	2	0	0	7	0	* Robinson, Brian, Was.	2	0	0	0	0
Lance, Trey, S.F.	1	1	0	0	1	Roby, Bradley, N.O.	0	0	2	6	2
Landry, Jarvis, N.O.	1	1	0	-6	1	Rochell, Robert, LA-R	0	0	1	0	1
Larsen, Tyler, Was.	1	1	0	0	1	Rodgers, Aaron, G.B.  * Rodriguez Malcolm Det	8	0	0	6	0
Lawrence, DeMarcus, Dal. Leatherwood, Alex, Chi.	0	1 1	1	19 0	2 1	* Rodriguez, Malcolm, Det. Runyan, Jon, G.B.	0	0 1	1	2	1 1
Lockett, Tyler, Sea.	2	0	0	0	0	Rush, Cooper, Dal.	2	1	0	0	1
* London, Drake, Atl.	3	0	0	0	0	Ryan, Logan, T.B.	0	0	1	0	1
Love, Julian, NY-G	0	0	1	0	1	Samuel, Curtis, Was.	1	0	0	0	0
* Lucas, Abraham, Sea.	0	1	0	0	1	Samuel, Deebo, S.F.	3	1	0	0	1
Mack, Marlon, S.F.	0	1	0	0	1	* Sanborn, Jack, Chi.	0	0	1	0	1
Maddox, Avonte, Phi.	0	0	1	10	1	Sanders, Miles, Phi.	2	3	0	0	3
Mailata, Jordan, Phi.	0	1	0	0	1	<ul> <li>* Sanders, Myjai, Ariz</li> </ul>	0	0	1	0	1
Mariota, Marcus, Atl.	8	4	0	0	4	Savage, Darnell, G.B.	0	0	1	2	1
Marshall Jr., Terrace, Car.	2	1	0	-1	1	Schultz, Dalton, Dal.	1	0	0	0	0
Mathieu, Tyrann, N.O.	0	0 5	1	0 -19	1	* Shaheed, Rashid, N.O.	1 0	0	0 1	0	0
Mayfield, Baker, CarLA-R  * McBride, Trey, Ariz	1	5 1	0	-19	5 1	Simmons, Isaiah, Ariz Skowronek, Ben, LA-R	0	0	0	0 1	1
McCaffrey, Christian, CarS		1	0	28	1	Slayton, Darius, NY-G	2	1	0	0	1
McCloud, Ray-Ray, S.F.	2	2	0	0	2	Smith, DeVonta, Phi.	1	0	0	0	0
McCoy, Colt, Ariz	2	0	0	-2	0	Smith, Geno, Sea.	8	2	0	-4	2
McDuffie, Isaiah, G.B.	0	1	0	0	1	Smith, Irv, Min.	1	0	0	0	0
McGary, Kaleb, Atl.	0	1	0	0	1	Smith, Jaylon, NY-G	0	0	1	4	1
McKeon, Sean, Dal.	0	0	1	0	1	Smith, Shi, Car.	4	1	0	0	1
McLaurin, Terry, Was.	1	1	0	0	1	*Smith, Tyler, Dal.	0	1	0	0	1
McSorley, Trace, Ariz	2	1	0	-3	1	Smith-Marsette, Ihmir, Chi.	1	0	0	0	0
Metcalf, DK, Sea.	2	0	0	0	0	Stafford, Matthew, LA-R	. 5	2	0	-5	2
Milne, Dax, Was.	1	1	0	0	1	St. Brown, Equanimeous, Ch		0	0	8	0
Minshew, Gardner, Phi. Montgomery, David, Chi.	4	3 2	0	-3 0	3 2	Sullivan, Chandon, Min. Sullivan, Stephen, Car.	0	0 1	1	0	1 1
Moore, C.J., Det.	1	0	1	0	1	Swift, D'Andre, Det.	1	1	0	0	1
Murphy, Byron, Ariz	0	0	2	59	2	Taylor, Darrell, Sea.	0	0	1	21	1
Murray, Kyler, Ariz	8	6	0	-5	6	Taylor, Keith, Car.	1	2	0	0	2
Mustipher, Sam, Chi.	2	0	0	-7	0	Taylor, Tyrod, NY-G	2	0	0	0	0
Myers, Josh, G.B.	1	0	0	-13	0	Terrell, A.J., Atl.	1	0	1	21	1
Nassib, Carl, T.B.	0	0	1	0	1	* Thibodeaux, Kayvon, NY-G	0	0	2	1	2
*Neal, Evan, NY-G	0	1	0	0	1	Thomas, Joe, Chi.	0	0	1	0	1
Nelson, Anthony, T.B.	0	0	1	0	1	<ul> <li>* Thompkins, Deven, T.B.</li> </ul>	1	0	0	0	0
Niemann, Ben, Ariz	0	0	1	0	1	Thompson, Jalen, Ariz	0	0	1	0	1
Nwosu, Uchenna, Sea.	0	0	2	4	2	* Tom, Zach, G.B.	0	1	0	-2	1
Ojulari, Azeez, NY-G	0	1	0	0	1	Tomlinson, Dalvin, Min.	0	0	1	0	1

# 2022 INDIVIDUAL STATISTICS—FUMBLES

	Own Fum	Opp Rec	Tot Rec	Yards	Rec
Toohill, Casey, Was.	0	0	2	1	2
* Toure, Samori, G.B.	1	0	0	11	0
Trautman, Adam, N.O.	0	0	1	0	1
Tremble, Tommy, Car.	1	0	0	0	0
Tuipulotu, Marlon, Phi.	0	0	1	0	1
Turpin, KaVontae, Dal.	3	0	0	0	0
Vea, Vita, T.B.	0	0	1	0	1
* Walker, Quay, G.B.	0	0	1	63	1
Ward, Charvarius, S.F.	0	0	1	40	1
Watkins, Quez, Phi.	1	0	0	0	0
Watt, J.J., Ariz	0	0	1	0	1
Webster, Nsimba, Chi.	1	0	0	0	0
Wentz, Carson, Was.	6	4	0	-2	4
White, Devin, T.B.	0	0	3	26	3
<ul> <li>White, Rachaad, T.B.</li> </ul>	3	0	0	0	0
Williams, Avery, Atl.	1	0	0	0	0
Williams, Jamaal, Det.	3	0	0	0	0
Williams, Leonard, NY-G	0	0	2	0	2
<ul> <li>Williams, Sam, Dal.</li> </ul>	0	0	3	0	3
Willis, Jordan, S.F.	0	0	1	0	1
Wilson, Donovan, Dal.	0	0	1	0	1
Winston, Jameis, N.O.	3	2	0	-2	2
Wolford, John, LA-R	3	0	0	0	0
<ul> <li>Womack, Samuel, S.F.</li> </ul>	0	0	1	0	1
Woods, Xavier, Car.	0	0	2	30	2
<ul> <li>Woolen, Tariq, Sea.</li> </ul>	1	1	2	8	3
Wright, Brock, Det.	0	1	0	0	1
Ximines, Oshane, NY-G	1	0	1	1	1
Zaccheaus, Olamide, Atl.	1	0	0	0	0

Yards includes aborted plays, own recoveries and opponents' recoveries.





### **PUNTING**

AVERAGE YARDS PER PUNT

AFC: 53.1 Ryan Stonehouse\*, Tennessee NFC: 48.8 Jake Camarda\*, Tampa Bay

NET AVERAGE YARDS PER PUNT

45.6 Tommy Townsend, Kansas City 44.4 Michael Dickson, Seattle NFC:

LONGEST

NFC: 83 Bryan Anger, Dallas vs. Chicago, Oct. 30 AFC: Corey Bojorquez, Cleveland at Baltimore, Oct.

> Tommy Townsend, Kansas City at Denver, 76

Dec. 11

**PUNTS** 

AFC: Corliss Waitman, Denver NFC: 83 Tress Way, Washington

# AMERICAN FOOTBALL CONFERENCE—PUNTING

PUNTS, GAME

NFC:

AFC: 10 Corliss Waitman, Denver vs. San Francisco,

Sept. 25 (476 yards)

10 Braden Mann, N.Y. Jets at New England, Nov. 20 (458 yards) Ryan Wright\*, Minnesota at Miami, Oct. 16

(441 yards)

TEAM CHAMPION AFC: 53.1 Tennessee NFC: 48.8 Tampa Bay

10

	Total						Орр	Return	Inside	Net
	Punts	Yards	Long	Avg	TB	Blk	Ret	Yards		Avg
Tennessee	90	4779	74	53.1	9	0	59	636	30	44.0
Kansas City	53	2672	76	50.4	4	0	22	176	22	45.6
Jacksonville	58	2862	70	49.3	6	0	29	203	24	43.8
Las Vegas	59	2884	67	48.9	1	0	25	274	26	43.9
Cleveland	61	2959	76	48.5	7	0	26	319	23	41.0
Houston	88	4229	67	48.1	4	0	45	401	37	42.6
N.Y. Jets	83	3889	72	46.9	8	0	32	363	27	40.6
Buffalo	46	2146	67	46.7	5	1	16	145	16	41.3
Denver	96	4470	59	46.6	6	0	44	362	30	41.5
Miami	61	2828	66	46.4	2	0	30	312	28	40.6
Baltimore	57	2618	69	45.9	7	0	22	149	26	40.9
Cincinnati	59	2678	65	45.4	3	0	25	266	22	39.9
Pittsburgh	69	3072	69	44.5	5	0	24	137	20	41.1
Indianapolis	71	3133	70	44.1	3	1	26	192	28	40.6
L.A. Chargers	73	3186	60	43.6	5	0	19	58	28	41.5
New England	80	3338	62	41.7	10	1	34	267	22	35.9
AFC Total	1104	51743	76		85	3	478	4260	409	
AFC Average	69.0	3233.9		46.9	5.3	0.2	29.9	266.3	25.6	41.5

## NATIONAL FOOTBALL CONFERENCE—PUNTING

	Total Punts	Yards	Long	Avg	ТВ	Blk	Opp Ret	Return Yards	Inside the 20	Net Avg
Tampa Bay	79	3859	74	48.8	10	0	32	374	22	41.6
Detroit	52	2525	66	48.6	3	0	30	313	14	41.4
Seattle	66	3199	68	48.5	3	0	35	207	22	44.4
Carolina	81	3925	68	48.5	6	0	27	231	39	44.1
Dallas	68	3291	83	48.4	6	0	32	258	27	42.8
L.A. Rams	73	3434	67	47.0	4	2	36	372	19	40.8
Washington	83	3885	68	46.8	5	0	34	219	37	43.0
Minnesota	74	3457	73	46.7	1	1	38	293	32	42.5
Arizona	68	3157	65	46.4	4	1	37	337	18	40.3
New Orleans	77	3571	68	46.4	7	0	26	232	32	41.5
N.Y. Giants	75	3463	69	46.2	9	1	28	277	26	40.1
Atlanta	62	2845	73	45.9	2	0	25	250	23	41.2
Chicago	67	3038	63	45.3	3	1	31	281	20	40.3
San Francisco	61	2676	74	43.9	5	0	17	153	32	39.7
Philadelphia	56	2448	59	43.7	3	1	25	203	17	39.0
Green Bay	54	2313	72	42.8	1	2	20	190	24	38.9
NFC Total	1096	51086	83		72	9	473	4190	404	
NFC Average	68.5	3192.9		46.6	4.5	0.6	29.6	261.9	25.3	41.5
NFL Total	2200	102829	83		157	12	951	8450	813	
NFL Average	68.8	3213.4		46.7	4.9	0.4	29.7	264.1	25.4	41.5



### NFL TOP 10 PUNTERS

					iotai			Opp	Return	insiae	wet
	No	Yards	Long	Avg	Punts	TB	Blk	Ret	Yards	the 20	Avg
*Stonehouse, Ryan, Ten.	90	4779	74	53.1	90	9	0	59	636	30	44.0
Townsend, Tommy, K.C.	53	2672	76	50.4	53	4	0	22	176	22	45.6
Cooke, Logan, Jac.	58	2862	70	49.3	58	6	0	29	203	24	43.8
Cole, AJ, L.V.	59	2884	67	48.9	59	1	0	25	274	26	43.9
*Camarda, Jake, T.B.	79	3859	74	48.8	79	10	0	32	374	22	41.6
Fox, Jack, Det.	52	2525	66	48.6	52	3	0	30	313	14	41.4
Bojorquez, Corey, Cle.	61	2959	76	48.5	61	7	0	26	319	23	41.0
Dickson, Michael, Sea.	66	3199	68	48.5	66	3	0	35	207	22	44.4
Hekker, Johnny, Car.	81	3925	68	48.5	81	6	0	27	231	39	44.1
Anger, Bryan, Dal.	68	3291	83	48.4	68	6	0	32	258	27	42.8

### AFC-INDIVIDUAL PUNTERS

					Total			Opp	Return	Inside	Net
	No	Yards	Long	Avg	Punts	TB	Blk	Ret	Yards	the 20	Avg
*Stonehouse, Ryan, Ten.	90	4779	74	53.1	90	9	0	59	636	30	44.0
Townsend, Tommy, K.C.	53	2672	76	50.4	53	4	0	22	176	22	45.6
Cooke, Logan, Jac.	58	2862	70	49.3	58	6	0	29	203	24	43.8
Cole, AJ, L.V.	59	2884	67	48.9	59	1	0	25	274	26	43.9
Bojorquez, Corey, Cle.	61	2959	76	48.5	61	7	0	26	319	23	41.0
Johnston, Cameron, Hou.	88	4229	67	48.1	88	4	0	45	401	37	42.6
Martin, Sam, Buf.	45	2146	67	47.7	46	5	1	16	145	16	41.3
Mann, Braden, NYJ	83	3889	72	46.9	83	8	0	32	363	27	40.6
Waitman, Corliss, Den.	96	4470	59	46.6	96	6	0	44	362	30	41.5
Morstead, Thomas, Mia.	61	2828	66	46.4	61	2	0	30	312	28	40.6
*Stout, Jordan, Bal.	57	2618	69	45.9	57	7	0	22	149	26	40.9
Haack, Matt, Ind.	70	3133	70	44.8	71	3	1	26	192	28	40.6
Harvin, Pressley, Pit.	69	3072	69	44.5	69	5	0	24	137	20	41.1
Scott, J.K., LA-C	73	3186	60	43.6	73	5	0	19	58	28	41.5
Palardy, Michael, N.E.	42	1781	58	42.4	43	5	1	18	115	10	36.4
(Nonqualifiers)											
Bailey, Jake, N.E.	37	1557	62	42.1	37	5	0	16	152	12	35.3
Huber, Kevin, Cin.	31	1340	63	43.2	31	1	0	11	160	9	37.4
Chrisman, Drue, Cin.	28	1338	65	47.8	28	2	0	14	106	13	42.6

Leader based on average, minimum 40 punts; \*Player that was a rookie in 2022

# NFC—INDIVIDUAL PUNTERS

					Total			Opp	Return	Inside	Net
	No	Yards	Long	Avg	Punts	TB	Blk	Ret	Yards	the 20	Avg
*Camarda, Jake, T.B.	79	3859	74	48.8	79	10	0	32	374	22	41.6
Fox, Jack, Det.	52	2525	66	48.6	52	3	0	30	313	14	41.4
Dickson, Michael, Sea.	66	3199	68	48.5	66	3	0	35	207	22	44.4
Hekker, Johnny, Car.	81	3925	68	48.5	81	6	0	27	231	39	44.1
Anger, Bryan, Dal.	68	3291	83	48.4	68	6	0	32	258	27	42.8
Dixon, Riley, LA-R	71	3434	67	48.4	73	4	2	36	372	19	40.8
*Wright, Ryan, Min.	73	3457	73	47.4	74	1	1	38	293	32	42.5
Lee, Andy, Ariz	67	3157	65	47.1	68	4	1	37	337	18	40.3
Way, Tress, Was.	83	3885	68	46.8	83	5	0	34	219	37	43.0
Gillan, Jamie, NY-G	74	3463	69	46.8	75	9	1	28	277	26	40.1
Gillikin, Blake, N.O.	77	3571	68	46.4	77	7	0	26	232	32	41.5
*Gill, Trenton, Chi.	66	3038	63	46.0	67	3	1	31	281	20	40.3
Pinion, Bradley, Atl.	62	2845	73	45.9	62	2	0	25	250	23	41.2
Siposs, Arryn, Phi.	44	2005	59	45.6	45	3	1	20	161	16	39.6
O'Donnell, Pat, G.B.	52	2313	72	44.5	54	1	2	20	190	24	38.9
Wishnowsky, Mitch, S.F.	61	2676	74	43.9	61	5	0	17	153	32	39.7
(Nonqualifiers)											
Kern, Brett, Phi.	10	408	53	40.8	10	0	0	5	42	1	36.6
Elliott, Jake, Phi.	1	35	35	35.0	1	0	0	0	0	0	35.0

Leader based on average, minimum 40 punts; \*Player that was a rookie in 2022





# CHICAGO ALL-STAR GAME/PLAYOFF BOWL

### **CHICAGO ALL-STAR GAME**

Dro tooms won 21 lost 0 and		74	
Date	d tied 2. The game was discontinued after 19. Winner		Attendance
	Chicago Bears 0	Loser	Attendance
August 31, 1934		All-Stars 0 (tie) All-Stars 0	79,432 77,450
August 29, 1935	Chicago Bears 5		
September 3, 1936	Detroit Lions 7	All-Stars 7 (tie)	76,000
September 1, 1937	All-Stars 6	Green Bay Packers 0	84,560
August 31, 1938	All-Stars 28	Washington Redskins 16	74,250
August 30, 1939	N.Y. Giants 9	All-Stars 0	81,456
August 29, 1940	Green Bay Packers 45	All-Stars 28	84,567
August 28, 1941	Chicago Bears 37	All-Stars 13	98,203
August 28, 1942	Chicago Bears 21	All-Stars 0	101,100
August 25, 1943	All-Stars 27	Washington Redskins 7	48,471
August 30, 1944	Chicago Bears 24	All-Stars 21	48,769
August 30, 1945	Green Bay Packers 19	All-Stars 7	92,753
August 23, 1946	All-Stars 16	Los Angeles Rams 0	97,380
August 22, 1947	All-Stars 16	Chicago Bears 0	105,840
August 20, 1948	Chicago Cardinals 28	All-Stars 0	101,220
August 12, 1949	Philadelphia Eagles 38	All-Stars 0	93,780
August 11, 1950	All-Stars 17	Philadelphia Eagles 7	88,885
August 17, 1951	Cleveland Browns 33	All-Stars 0	92,180
August 15, 1952	Los Angeles Rams 10	All-Stars 7	88,316
August 14, 1953	Detroit Lions 24	All-Stars 10	93,818
August 13, 1954	Detroit Lions 31	All-Stars 6	93,470
August 12, 1955	All-Stars 30	Cleveland Browns 27	75,000
August 10, 1956	Cleveland Browns 26	All-Stars 0	75,000
August 9, 1957	N.Y. Giants 22	All-Stars 12	75,000
August 15, 1958	All-Stars 35	Detroit Lions 19	70,000
August 14, 1959	Baltimore Colts 29	All-Stars 0	70,000
August 12, 1960	Baltimore Colts 32	All-Stars 7	70,000
August 4, 1961	Philadelphia Eagles 28	All-Stars 14	66,000
August 3, 1962	Green Bay Packers 42	All-Stars 20	65,000
August 2, 1963	All-Stars 20	Green Bay Packers 17	65,000
August 7, 1964	Chicago Bears 28	All-Stars 17	65,000
August 6, 1965	Cleveland Browns 24	All-Stars 16	68,000
August 5, 1966	Green Bay Packers 38	All-Stars 0	72,000
August 4, 1967	Green Bay Packers 27	All-Stars 0	70,934
August 2, 1968	Green Bay Packers 34	All-Stars 17	69,917
August 1, 1969	N.Y. Jets 26	All-Stars 24	74,208
July 31, 1970	Kansas City Chiefs 24	All-Stars 3	69,940
July 30, 1971	Baltimore Colts 24	All-Stars 17	52,289
July 28, 1972	Dallas Cowboys 20	All-Stars 7	54.162
July 27, 1973	Miami Dolphins 14	All-Stars 3	54,103
1974	No game was played	All-Stars 3	54,105
August 1, 1975	Pittsburgh Steelers 21	All-Stars 14	54,103
July 23, 1976*	Pittsburgh Steelers 24	All-Stars 0	52,895
*Game shortened because of		All-Stats U	52,093
Game Shorteneu Decause Of	แนกนะเรเปที่กร.		

## NFL PLAYOFF BOWL

Consolation game that matched conference runners-up. Western Conference won 8, Eastern Conference won 2.

All games played at Miami's Orange Bowl.

January 7, 1961	Detroit Lions 17, Cleveland Browns 16
January 6, 1962	Detroit Lions 38, Philadelphia Eagles 10
January 6, 1963	Detroit Lions 17, Pittsburgh Steelers 10
January 5, 1964	Green Bay Packers 40, Cleveland Browns 23
January 3, 1965	St. Louis Cardinals 24, Green Bay Packers 17
January 9, 1966	Baltimore Colts 35, Dallas Cowboys 3
January 8, 1967	Baltimore Colts 20, Philadelphia Eagles 14
January 7, 1968	Los Angeles Rams 30, Cleveland Browns 6
January 5, 1969	Dallas Cowboys 17, Minnesota Vikings 13
January 3, 1970	Los Angeles Rams 31, Dallas Cowboys 0





NI E/IIAEE OI TAIV	IL GAMES		
NFL/HALL OF FAME GAMES	S (56)		
Date	Winning Team	Losing Team	Attendance
Aug. 11, 1962	New York Giants 21 (tie)	St. Louis Cardinals 21 (tie)	14,000
Sept. 8, 1963	Pittsburgh Steelers 16	Cleveland Browns 7	18,462
Sept. 6, 1964	Baltimore Colts 48	Pittsburgh Steelers 17	11,479
Sept. 12, 1965	Washington Redskins 20	Detroit Lions 3	14,416
1966	(No game was played)		
Aug. 5, 1967	Philadelphia Eagles 28	Cleveland Browns 13	17,304
Aug. 3, 1968	Chicago Bears 30	Dallas Cowboys 24	14,578
Sept. 13, 1969	Green Bay Packers 38	Atlanta Falcons 24	17,411
Aug. 8, 1970	New Orleans Saints 14	Minnesota Vikings 13	17,932
July 31, 1971	Los Angeles Rams (NFC) 17	Houston Oilers (AFC) 6	19,384
July 29, 1972	Kansas City Chiefs (AFC) 23	New York Giants (NFC) 17	19,304
July 28, 1973	San Francisco 49ers (NFC) 20	New England Patriots (AFC) 7	19,685
July 27, 1974	St. Louis Cardinals (NFC) 21	Buffalo Bills (AFC) 13	17,286
Aug. 2, 1975	Washington Redskins (NFC) 17	Cincinnati Bengals (AFC) 9	19,360
July 24, 1976	Denver Broncos (AFC) 10	Detroit Lions (NFC) 7	17,639
July 30, 1977	Chicago Bears (NFC) 20	New York Jets (AFC) 6	19,057
July 29, 1978	Philadelphia Eagles (NFC) 17	Miami Dolphins (AFC) 3	19,255
July 28, 1979	Oakland Raiders (AFC) 20	Dallas Cowboys (NFC) 13	20,648
Aug. 2, 1980*	San Diego Chargers (AFC) 0	Green Bay Packers (NFC) 0	19,972
Aug. 1, 1981	Cleveland Browns (AFC) 24	Atlanta Falcons (NFC) 10	23,921
Aug. 7, 1982	Minnesota Vikings (NFC) 30	Baltimore Colts (AFC) 14	23,379
July 30, 1983	Pittsburgh Steelers (AFC) 27	New Orleans Saints (NFC) 14	23,909
July 28, 1984	Seattle Seahawks (AFC) 38	Tampa Bay Buccaneers (NFC) 0	22,250
Aug. 3, 1985	New York Giants (NFC) 21	Houston Oilers (AFC) 20	23,940
Aug. 2, 1986	New England Patriots (AFC) 21	St. Louis Cardinals (NFC) 16	22,739
Aug. 8, 1987	San Francisco 49ers (NFC) 20	Kansas City Chiefs (AFC) 7	23,826
July 30, 1988	Cincinnati Bengals (AFC) 14	Los Angeles Rams (NFC) 7	23,801
Aug. 5, 1989	Washington Redskins (NFC) 31	Buffalo Bills (AFC) 6	23,948
Aug. 4, 1990	Chicago Bears (NFC) 13	Cleveland Browns (AFC) 0	23,952
July 27, 1991	Detroit Lions (NFC) 14	Denver Broncos (AFC) 3	23,815
Aug. 1, 1992	New York Jets (AFC) 41	Philadelphia Eagles (NFC) 14	23,853
July 31, 1993	Los Angeles Raiders (AFC) 19 Atlanta Falcons (NFC) 21	Green Bay Packers (NFC) 3	23,863
July 30, 1994 July 29, 1995	Carolina Panthers (NFC) 20	San Diego Chargers (AFC) 17	23,185 24,625
July 27, 1995	Indianapolis Colts (AFC) 10	Jacksonville Jaguars (AFC) 14 New Orleans Saints (NFC) 3	23,376
July 26, 1997	Minnesota Vikings (NFC) 28	Seattle Seahawks (AFC) 26	23,846
Aug. 1, 1998	Tampa Bay Buccaneers (NFC) 30	Pittsburgh Steelers (AFC) 6	23,875
Aug. 1, 1770 Aug. 9, 1999	Cleveland Browns (AFC) 20	Dallas Cowboys (NFC) 17 (OT)	25,156
July 31, 2000	New England Patriots (AFC) 20	San Francisco 49ers (NFC) 0	22,840
Aug. 6, 2001	St. Louis Rams (NFC) 17	Miami Dolphins (AFC) 10	22,736
Aug. 5, 2002	New York Giants (NFC) 34	Houston Texans (AFC) 17	22,461
Aug. 4, 2003**	Kansas City Chiefs (AFC) 9	Green Bay Packers (NFC) 0	22,385
Aug. 9, 2004	Washington Redskins (NFC) 20	Denver Broncos (AFC) 17	22,177
Aug. 8, 2005	Chicago Bears (NFC) 27	Miami Dolphins (AFC) 24	22,292
Aug. 6, 2006	Oakland Raiders (AFC) 16	Philadelphia Eagles (NFC) 10	22,200
Aug. 5, 2007	Pittsburgh Steelers (AFC) 20	New Orleans Saints (NFC) 7	22,302
Aug. 3, 2008	Washington Redskins (NFC) 30	Indianapolis Colts (AFC) 16	22,216
Aug. 9, 2009	Tennessee Titans (AFC) 21	Buffalo Bills (AFC) 18	22,153
Aug. 8, 2010	Dallas Cowboys (NFC) 16	Cincinnati Bengals (AFC) 7	22,364
2011	(No game was played)	3 ( ,	
Aug. 5, 2012	New Orleans Saints (NFC) 17	Arizona Cardinals (NFC) 10	18,100
Aug. 4, 2013	Dallas Cowboys (NFC) 24	Miami Dolphins (AFC) 20	22,364
Aug. 3, 2014	New York Giants (NFC) 17	Buffalo Bills 13 (AFC)	22,052
Aug. 9, 2015	Minnesota Vikings (NFC) 14	Pittsburgh Steelers (AFC) 3	22,364
2016	(No game was played)	· ·	
Aug. 3, 2017	Dallas Cowboys (NFC) 20	Arizona Cardinals (NFC) 18	21,126
Aug. 2, 2018	Baltimore Ravens (AFC) 17	Chicago Bears (NFC) 16	19,876
Aug. 1, 2019	Denver Broncos (AFC) 14	Atlanta Falcons (NFC) 10	20,802
2020	(No game was played)		
Aug. 5, 2021	Pittsburgh Steelers (AFC) 16	Dallas Cowboys (NFC) 3	20,113
Aug. 4, 2022	Las Vegas Raiders (AFC) 27	Jacksonville Jaguars (AFC) 11	17,129

<sup>\*</sup>Game called with 5:29 remaining in the fourth quarter because of severe thunder and lightning.
\*\*Game called with 5:49 remaining in the third quarter because of lightning and torrential rain.





#### **INSIDE THE NUMBERS** NFL INDIVIDUAL LEADERS OVER RECENT SEASONS Last Four Seasons Last Three Seasons **Points** Daniel Carlson 287 431 Daniel Carlson 550 Justin Tucker Daniel Carlson 279 Justin Tucker 409 Justin Tucker 522 405 Tyler Bass Grea Zuerlein 278 Nick Folk 496 Tyler Bass Nick Folk Harrison Butker 264 386 484 Matt Gay 384 Two tied 470 Jason Sanders 259 Touchdowns Derrick Henry 38 Austin Fkeler 43 Davante Adams 58 26 James Conner 41 Austin Ekeler 52 Austin Ekeler 40 Davante Adams 25 Davante Adams Derrick Henry 48 Joe Mixon Jonathan Taylor 25 36 47 Aaron Jones 24 Two tied 35 Tyreek Hill 46 Two tied Field Goals Daniel Carlson 107 Daniel Carlson 126 Daniel Carlson 74 72 Justin Tucker 98 Justin Tucker 126 Justin Tucker 68 Nick Folk 96 Younghoe Koo 119 Younghoe Koo 60 Matt Gay 94 Nick Folk Greg Zuerlein 117 59 Three tied 93 Greg Zuerlein 111 Brandon McManus Rushing Attempts Naiee Harris 579 946 Derrick Henry 1.249 Derrick Henry 568 Derrick Henry 830 Josh Jacobs 1,075 Dalvin Cook 557 Josh Jacobs 825 Dalvin Cook 1,072 Josh Jacobs 756 Jonathan Taylor 1,018 Nick Chubb 530 Nick Chubb 524 Jonathan Taylor 720 Nick Chubb 1,013 Ezekiel Elliott **Rushing Yards** 2,784 Nick Chubb 4,502 Derrick Henry 6,042 Derrick Henry Dalvin Cook 5.345 Nick Chubb 2,672 Jonathan Taylor 3,889 2,525 Josh Jacobs 3,851 Nick Chubb 5,024 Dalvin Cook Derrick Henry 2,475 3,841 Jonathan Taylor 4,740 Josh Jacobs 2,332 Dalvin Cook 3,590 Josh Jacobs 4,214 Ezekiel Elliott Rushing Touchdowns Austin Ekeler 40 Derrick Henry 56 Derrick Henry 33 23 Derrick Henry Josh Jacobs 43 Dalvin Cook 23 Jalen Hurts 33 Jonathan Taylor 40 Nick Chubb 22 Three tied 32 Nick Chubb 40 Ezekiel Elliott Dalvin Cook 30 40 Josh Jacobs Pass Attempts 1,452 Tom Brady 2,062 Tom Brady 2,675 Tom Brady Patrick Mahomes 1.371 Justin Herbert 1,966 Justin Herbert 2,378 Patrick Mahomes 1,306 Patrick Mahomes 1,894 2,263 Matt Ryan 1.213 Josh Allen 1.785 Josh Allen 2.259 Jared Goff 1.204 Kirk Cousins 1,729 Kirk Cousins 2,246 Josh Allen Completions 975 Tom Brady 1,376 Tom Brady 1,749 Tom Brady 920 Justin Herbert 1.316 Justin Herbert 1,580 Patrick Mahomes Patrick Mahomes Patrick Mahomes 1,499 Matt Ryan 871 1,261 Kirk Cousins Josh Allen Jared Goff 796 1,164 1,478 780 Joe Burrow 1,145 Kirk Cousins 1,452 Kirk Cousins Passing Yards 10,089 Patrick Mahomes 14,829 Patrick Mahomes 18,860 Patrick Mahomes 10,010 Tom Brady 14,643 Tom Brady 18,700 Tom Brady Justin Herbert 14,089 Justin Herbert 16,636 Kirk Cousins 9,753 9.086 Joe Burrow 13,234 Josh Allen 16,483 Derek Carr 8.768 Kirk Cousins 13,033 Kirk Cousins 16,323 Josh Allen





	o Seasons own Passes	Last Th	ree Seasons	Last Fo	ur Seasons
78	Patrick Mahomes	116	Patrick Mahomes	142	Patrick Mahomes
71	Josh Allen	111	Aaron Rodgers	137	Aaron Rodgers
59	Joe Burrow	108	Josh Allen	132	Tom Brady
8	Tom Brady	108	Tom Brady	128	Josh Allen
5	Two tied	97	Kirk Cousins	123	Kirk Cousins
ecepti		200	5	404	5
36	Justin Jefferson	338	Davante Adams	421	Davante Adams
230 223	Tyreek Hill Davante Adams	338	Stefon Diggs Justin Jefferson	406	Cooper Kupp
223	Cooper Kupp	324 317	Tyreek Hill	404 401	Travis Kelce Stefon Diggs
11	Stefon Diggs	312	Cooper Kupp	376	Keenan Allen
eceivi	ng Yards				
3,425	Justin Jefferson	4,825	Justin Jefferson	5,440	Davante Adams
3,069	Davante Adams	4,443	Davante Adams	5,319	Stefon Diggs
,949	Tyreek Hill	4,225	Tyreek Hill	5,108	Travis Kelce
2,759	Cooper Kupp	4,189	Stefon Diggs	5,085	Tyreek Hill
2,654	Stefon Diggs	3,879	Travis Kelce	4,894	Cooper Kupp
eceivi	ng Touchdowns				
25	Davante Adams	43	Davante Adams	48	Davante Adams
22	Ja'Marr Chase	33	Mike Evans	41	Mike Evans
22	Cooper Kupp	32	Travis Kelce	38	Tyreek Hill
21	Stefon Diggs	31	Tyreek Hill	37	Travis Kelce
1	Travis Kelce	30	Adam Thielen	36	Adam Thielen
ntercep	tions				
14	Trevon Diggs	17	Trevon Diggs	22	J.C. Jackson
11	Justin Simmons	17	J.C. Jackson	20	Justin Simmons
)	Five tied	16	Xavien Howard	17	Four tied
		16	Justin Simmons		
		14	Quandre Diggs		
acks					
34.0	Nick Bosa	44.0	Myles Garrett	57.5	T.J. Watt
32.0	Myles Garrett	43.0	T.J. Watt	54.0	Myles Garrett
8.0	Matt Judon	39.5	Hasson Reddick	44.0	Cameron Jordan
28.0	T.J. Watt	35.5	Trey Hendrickson	43.5	Aaron Donald
7.0	Hasson Reddick	34.0	Two tied	43.5	Matt Judon
	EAM LEADERS OVER R Won-Lost Percentage	ECENT SEASO	ONS		
ngnesi 765	Kansas City	.800	Kansas City	.788	Kansas City
727	Buffalo	.755	Buffalo	.723	Buffalo
706	Dallas	.680	Green Bay	.712	Green Bay
676	Philadelphia	.640	Tampa Bay	.652	Baltimore
576	San Francisco	.610	Pittsburgh	.636	San Francisco
lost Po					
97	Dallas	1,449	Kansas City	1,900	Kansas City
76	Kansas City	1,439	Buffalo	1,826	Dallas Tompo Dav
138 121	Buffalo Philadelphia	1,392 1,329	Dallas Green Bay	1,774 1,753	Tampa Bay Buffalo
178	Cincinnati	1,329	Tampa Bay	1,736	Baltimore
inst Tr	tal Yards				
03t 10 3,778		20,431	Kansas City	26,498	Kansas City
2,953	Dallas	19,197		25,806	,
12,854	Buffalo	18,940	Tampa Bay	25,306	Tampa Bay
	Tampa Bay	18,902			LA Chargers
	LA Chargers	18,855	LA Chargers	24,622	San Francisco
2,742	•				



asons g Yards adelphia more cago reland nessee g Yards sas City pa Bay chargers nesota cinnati covers en Bay adelphia nesota tttle oit ts Allowed	8,270 7,335 7,251 7,225 6,679 14,707 14,441 13,713 13,033 12,731	Baltimore Cleveland Philadelphia Tennessee Chicago  Kansas City Tampa Bay LA Chargers Buffalo Minnesota  Green Bay Seattle LA Chargers	11,566 9,448 9,236 9,190 8,720 19,286 19,205 18,139 17,448	Tennessee Cleveland Philadelphia San Francisco Tampa Bay Kansas City LA Chargers
adelphia more aago reland nessee g Yards sas City pa Bay Chargers nesota cinnati  covers en Bay adelphia nesota tttle oit s Allowed	7,335 7,251 7,225 6,679 14,707 14,441 13,713 13,033 12,731 46 54 57 57	Cleveland Philadelphia Tennessee Chicago  Kansas City Tampa Bay LA Chargers Buffalo Minnesota  Green Bay Seattle	9,448 9,236 9,190 8,720 19,286 19,205 18,139 17,448	Tennessee Cleveland Philadelphia San Francisco  Tampa Bay Kansas City LA Chargers Dallas
imore ago reland nessee g Yards sas City pa Bay Chargers nesota cinnati	7,335 7,251 7,225 6,679 14,707 14,441 13,713 13,033 12,731 46 54 57 57	Cleveland Philadelphia Tennessee Chicago  Kansas City Tampa Bay LA Chargers Buffalo Minnesota  Green Bay Seattle	9,448 9,236 9,190 8,720 19,286 19,205 18,139 17,448	Tennessee Cleveland Philadelphia San Francisco  Tampa Bay Kansas City LA Chargers Dallas
ago reland nessee g Yards sas City pa Bay Chargers nesota cinnati	7,251 7,225 6,679 14,707 14,441 13,713 13,033 12,731 46 54 57 57	Philadelphia Tennessee Chicago  Kansas City Tampa Bay LA Chargers Buffalo Minnesota  Green Bay Seattle	9,236 9,190 8,720 19,286 19,205 18,139 17,448	Cleveland Philadelphia San Francisco  Tampa Bay Kansas City LA Chargers Dallas
reland nessee g Yards sas City pa Bay chargers nesota innati overs en Bay adelphia nesota tttle oit	7,225 6,679 14,707 14,441 13,713 13,033 12,731 46 54 57 57	Tennessee Chicago  Kansas City Tampa Bay LA Chargers Buffalo Minnesota  Green Bay Seattle	9,190 8,720 19,286 19,205 18,139 17,448	Philadelphia San Francisco  Tampa Bay Kansas City LA Chargers Dallas
nessee g Yards sas City pa Bay Chargers nesota cinnati  covers en Bay adelphia nesota tttle oit s Allowed	6,679 14,707 14,441 13,713 13,033 12,731 46 54 57 57	Chicago  Kansas City Tampa Bay LA Chargers Buffalo Minnesota  Green Bay Seattle	8,720 19,286 19,205 18,139 17,448	San Francisco  Tampa Bay Kansas City LA Chargers Dallas
g Yards sas City pa Bay chargers nesota cinnati  covers en Bay adelphia nesota tttle oit s Allowed	14,707 14,441 13,713 13,033 12,731 46 54 57 57	Kansas City Tampa Bay LA Chargers Buffalo Minnesota Green Bay Seattle	19,286 19,205 18,139 17,448	Tampa Bay Kansas City LA Chargers Dallas
sas City pa Bay Chargers nesota innati  bvers en Bay adelphia nesota tttle oit  s Allowed	14,441 13,713 13,033 12,731 46 54 57 57	Tampa Bay LA Chargers Buffalo Minnesota  Green Bay Seattle	19,205 18,139 17,448	Kansas City LA Chargers Dallas
pa Bay Chargers nesota cinnati  covers en Bay adelphia nesota tttle oit us Allowed	14,441 13,713 13,033 12,731 46 54 57 57	Tampa Bay LA Chargers Buffalo Minnesota  Green Bay Seattle	19,205 18,139 17,448	Kansas City LA Chargers Dallas
Chargers nesota innati  overs en Bay adelphia nesota tttle oit ts Allowed	13,713 13,033 12,731 46 54 57 57	LA Chargers Buffalo Minnesota Green Bay Seattle	18,139 17,448	LA Chargers Dallas
nesola cinnati overs en Bay edelphia nesota tttle oit	13,033 12,731 46 54 57 57	Buffalo Minnesota Green Bay Seattle	17,448	Dallas
cinnati  povers en Bay adelphia nesota tttle oit  Is Allowed	12,731 46 54 57 57	Minnesota  Green Bay Seattle		
overs en Bay adelphia nesota tttle oit is Allowed	46 54 57 57	Green Bay Seattle	16,644	Las Vegas
en Bay adelphia nesota tttle oit ts <b>Allowed</b>	54 57 57	Seattle		
adelphia nesota ttle oit ts <b>Allow</b> ed	54 57 57	Seattle		
nesota ttle oit ts <b>Allow</b> ed	57 57		59	Green Bay
nesota ttle oit ts <b>Allow</b> ed	57		68	New Orleans
oit ts Allowed			74	Seattle
ts Allowed		Pittsburgh	77	Tennessee
	58	Tampa Bay	79	Three tied
alo	950	Buffalo	1,209	Buffalo
Francisco	1,003	New England	1,228	New England
England	1,003	Baltimore	1,292	Baltimore
Orleans	1,017	New Orleans	1,342	San Francisco
				New Orleans
VOI	1,002	our runosco	1,000	New Chicans
Yards Allowed				
alo	15 383	Buffalo	19 919	San Francisco
				New England
				New Orleans
Orleans				Pittsburgh
•		_		
				Tampa Bay
				Baltimore
				Tennessee
				San Francisco
a10	5,170	LA Rams	6,770	New Orleans
ing Vards Allowed				
•	9 930	Buffalo	13.053	Ruffalo
				New England
				San Francisco
				Pittsburgh
Orleans	10,611	Philadelphia		LA Chargers
ents' Turnovers				
	90	Dallas	110	New England
				Pittsburgh
				Dallas
				Buffalo
				Three tied
	alo Francisco adelphia England Orleans  ing Yards Allowed nessee more Francisco innati alo  ing Yards Allowed alo eland delephia	Yards Allowed  alo 15,383 Francisco 15,410 adelphia 15,736 Fengland 16,159 Orleans 16,172  ing Yards Allowed  lessee 4,678 more 4,742 Francisco 4,784 innati 4,914 alo 5,170  ing Yards Allowed  alo 9,930 eland 10,419 adelphia 10,427 Fengland 10,545 Orleans 10,611  ents' Turnovers  as 90 Fengland 83 alo 82 anapolis 79	Yards Allowed         15,383         Buffalo           Francisco         15,410         San Francisco           adelphia         15,736         New Orleans           tengland         16,159         Washington           torleans         16,172         LA Rams           ling Yards Allowed         LA Rams         Tennessee           more         4,742         Baltimore           Francisco         4,784         San Francisco           innati         4,914         Tampa Bay           alo         5,170         LA Rams           ing Yards Allowed         Journal         Journal           alo         9,930         Buffalo           eland         10,419         New England           adelphia         10,427         New Orleans           rengland         10,545         Pittsburgh           rorleans         10,611         Philadelphia           ents' Turnovers         3         Buffalo           alo         83         Buffalo           alo         82         New England           alo         10,419         Indianapolis	Yards Allowed           alo         15,383         Buffalo         19,919           Francisco         15,410         San Francisco         20,155           adelphia         15,736         New Orleans         20,832           tengland         16,159         Washington         21,065           vOrleans         16,172         LA Rams         21,515           ing Yards Allowed           tessee         4,678         Tennessee         6,095           more         4,742         Baltimore         6,236           Francisco         4,784         San Francisco         6,350           innati         4,914         Tampa Bay         6,586           alo         5,170         LA Rams         6,770           ing Yards Allowed         3         Buffalo         13,053           alo         9,930         Buffalo         13,053           eland         10,419         New England         13,305           adelphia         10,427         New Orleans         13,333           rEngland         10,545         Pittsburgh         13,658           rorleans         10,611         Philadelphia         13,949           <





# -

# **MONDAY NIGHT FOOTBALL**

#### MONDAY NIGHT FOOTBALL, 1970-2022

Home team in capitals, games listed in chronological order.

#### 2022

SEATTLE 17, Denver 16 BUFFALO 41. Tennessee 7 PHILADELPHIA 24, Minnesota 7 Dallas 23, N.Y. GIANTS 16 SAN FRANCISCO 24, L.A. Rams 9 KANSAS CITY 30, Las Vegas 29 L.A. CHARGERS 19, Denver 16 (OT) Chicago 33, NEW ENGLAND 14 CLEVELAND 32, Cincinnati 13 Bal. Ravens 27, NEW ORLEANS 13 Washington 32, PHILADELPHIA 21 San Francisco 38, ARIZONA 10 (Mexico Citv) Pittsburgh 24, INDIANAPOLIS 17 TAMPA BAY 17, New Orleans 16 New England 27, ARIZONA 13 GREEN BAY 24, L.A. Rams 12 L.A. Chargers 20, INDIANAPOLIS 3 Buffalo at CINCINNATI (cancelled)

#### 2021

LAS VEGAS 33, Bal. Ravens 27 (OT) GREEN BAY 35, Detroit 17 DALLAS 41, Philadelphia 21 L.A. CHARGERS 28, Las Vegas 14 BAL. RAVENS 31, Indianapolis 25 TENNESSEE 34, Buffalo 31 New Orleans 13, SEATTLE 10 KANSAS CITY 20, N.Y. Giants 17 PITTSBURGH 29, Chicago 27 SAN FRANCISCO 31, L.A. Rams 10 TAMPA BAY 30, N.Y. Giants 10 WASHINGTON 17, Seattle 15 New England 14, Buffalo 10 L.A. Rams 30, ARIZONA 23 Minnesota 17, CHICAGO 9 Miami 20. NEW ORLEANS 3 PITTSBURGH 26, Cleveland 14

#### 2020

Pittsburgh 26, N.Y. GIANTS 16 Tennessee 16. DENVER 14 LAS VEGAS 34, New Orleans 24 Kansas City 34, BAL. RAVENS 20 GREEN BAY 30, Atlanta 16 NEW ORLEANS 30, L.A. Chargers 27 (OT) Arizona 38, DALLAS 10 L.A. RAMS 24, Chicago 10 Tampa Bay 25, N.Y. GIANTS 23 New England 30, N.Y. JETS 27 Minnesota 19, CHICAGO 13 L.A. Rams 27, TAMPA BAY 24 Seattle 23, PHILADELPHIA 17 Buffalo 34, SAN FRANCISCO 24 Bal. Ravens 47, CLEVELAND 42 CINCINNATI 27, Pittsburgh 17 Buffalo 38, NEW ENGLAND 9

#### 2019

NEW ORLEANS 30, Hou. Texans 28 OAKLAND 24, Denver 16 Cleveland 23, N.Y. JETS 3 Chicago 31, WASHINGTON 15 PITTSBURGH 27, Cincinnati 3 SAN FRANCISCO 31, Cleveland 3 GREEN BAY 23, Detroit 22 New England 33, N.Y. JETS 0 PITTSBÜRGH 27, Miami 14 Dallas 37, N.Y. GIANTS 18 Seattle 27, SAN FRANCISCO 24 (OT) Kansas City 24, L.A. CHARGERS 17 (Mexico City) Bal. Ravens 45, L.A. RAMS 6 SEATTLE 37, Minnesota 30 PHILADELPHIA 23, N.Y. Giants 17 (OT) NEW ORLEANS 34, Indianapolis 7 Green Bay 23, MINNESOTA 10

#### 2019

N.Y. Jets 48, DETROIT 17 L.A. Rams 33, OAK. RAIDERS 13 CHICAGO 24, Seattle 17 Pittsburgh 30, TAMPA BAY 27 Kansas City 27, DENVER 23 NEW ORLEANS 43, Washington 19 GREEN BAY 33, San Francisco 30 ATLANTA 23, N.Y. Giants 20 New England 25, BUFFALO 6 Tennessee 28, DALLAS 14 N.Y. Giants 27, SAN FRANCISCO 23 L.A. RAMS 54, Kansas City 51 HOU. TEXANS 34, Tennessee 17 PHILADELPHIA 28, Washington 13 SEATTLE 21, Minnesota 7 New Orleans 12, CAROLINA 9 OAKLAND 27, Denver 14

#### 201

MINNESOTA 29, New Orleans 19 DENVER 24, L.A. Chargers 21 Detroit 24, N.Y. GIANTS 10 Dallas 28, ARIZONA 17 KANSAS CITY 29, Washington 20 Minnesota 20, CHICAGO 17 TENNESSEE 36, Indianapolis 22 PHILADELPHIA 34, Washington 24 KANSAS CITY 29, Denver 19 Detroit 30, GREEN BAY 17 CAROLINA 45, Miami 21 Atlanta 34, SEATTLE 31 BAL. RAVENS 23, Hou. Texans 16 Pittsburgh 23, CINCINNATI 20 MIAMI 27, New England 20 Atlanta 24, TAMPA BAY 21 Pittsburgh 34, HOU, TEXANS 6 PHILADELPHIA 19, Oakland 10

#### 2016

Pittsburgh 38, WASHINGTON 16 SAN FRANCISCO 28, L.A. Rams 0 Philadelphia 29, CHICAGO 14 Atlanta 45, NEW ORLEANS 32 MINNESOTA 24, N.Y. Giants 10 Tampa Bay 17, CAROLINA 14 ARIZONA 28, N.Y. Jets 3 DENVER 27, Hou. Texans 9 CHICAGO 20, Minnesota 10 SEATTLE 31, Buffalo 25 N.Y. GIANTS 21, Cincinnati 20 OAKLAND 27, Hou. Texans 20 (Mexico City) Green Bay 27, PHILADELPHIA 13 Indianapolis 41, N.Y. JETS 10 NEW ENGLAND 30, Bal. Ravens 23 Carolina 26. WASHINGTON 15 DALLAS 42, Detroit 21

#### 2010

ATLANTA 26, Philadelphia 24 SAN FRANCISCO 20, Minnesota 3 N.Y. Jets 20. INDIANAPOLIS 7 GREEN BAY 38, Kansas City 28 SEATTLE 13, Detroit 10 Pittsburgh 24, S.D. CHARGERS 20 PHILADELPHIA 27, N.Y. Giants 7 ARIZONA 26, Bal. Ravens 18 CAROLINA 29, Indianapolis 26 (OT) Chicago 22, S.D. CHARGERS 19 Hou. Texans 10, CINCINNATI 6 NEW ENGLAND 20. Buffalo 13 Bal. Ravens 33, CLEVELAND 27 Dallas 19, WASHINGTON 16 N.Y. Giants 31, MIAMI 24 Detroit 35, NEW ORLEANS 27 DENVER 20, Cincinnati 17 (OT)

#### 2014

DETROIT 35, N.Y. Giants 14 ARIZONA 18, S.D. Chargers 17 Philadelphia 30, INDIANAPOLIS 27 Chicago 27, N.Y. JETS 19 KANSAS CITY 41, New England 14 Seattle 27, WASHINGTON 17 San Francisco 31, ST.L. RAMS 17 PITTSBURGH 30, Hou. Texans 23 Washington 20, DALLAS 17 (OT) Indianapolis 40, N.Y. GIANTS 24 PHILADELPHIA 45, Carolina 21 Pittsburgh 27, TENNESSEE 24 Bal. Ravens 34, NEW ORLEANS 27 Miami 16, N.Y. JETS 13 GREEN BAY 43, Atlanta 37 New Orleans 31, CHICAGO 15 CINCINNATI 37. Denver 28





#### 2013

Philadelphia 33, WASHINGTON 27 Hou. Texans 31, S.D. CHARGERS 28 CINCINNATI 20. Pittsburgh 10 DENVER 37, Oakland 21 NEW ORLEANS 38, Miami 17 N.Y. Jets 30, ATLANTA 28 S.D. CHARGERS 19, Indianapolis 9 N.Y. GIANTS 23, Minnesota 7 Seattle 14, ST.L. RAMS 9 Chicago 27, GREEN BAY 20 TAMPA BAY 22, Miami 19 CAROLINA 24, New England 20 San Francisco 27, WASHINGTON 6 SEATTLE 34, New Orleans 7 CHICAGO 45. Dallas 28 Bal. Ravens 18, DETROIT 16 SAN FRANCISCO 34, Atlanta 24

#### 2012

BAL. RAVENS 44, Cincinnati 13 S.D. Chargers 22, OAKLAND 14 ATLANTA 27. Denver 21 SEATTLE 14, Green Bay 12 Chicago 34, DALLAS 18 Hou. Texans 23, N.Y. JETS 17 DENVER 35, S.D. Chargers 24 CHICAGO 13. Detroit 7 San Francisco 24, ARIZONA 3 NEW ORLEANS 28, Philadelphia 13 PITTSBURGH 16, Kansas City 13 (OT) SAN FRANCISCO 32, Chicago 7 Carolina 30, PHILADELPHIA 22 WASHINGTON 17, N.Y. Giants 16 NEW ENGLAND 42, Hou. Texans 14 TENNESSEE 14, N.Y. Jets 10

#### 201

New England 38, MIAMI 24 Oakland 23, DENVER 20 N.Y. GIANTS 28, St.L. Rams 16 DALLAS 18, Washington 16 TAMPA BAY 24, Indianapolis 17 DETROIT 24, Chicago 13 N.Y. JETS 24, Miami 6 JACKSONVILLE 12, Bal. Ravens 7 KANSAS CITY 23, S.D. Chargers 20 (OT) Chicago 30, PHILADELPHIA 24 GREEN BAY 45, Minnesota 7 NEW ENGLAND 34, Kansas City 3 NEW ORLEANS 49, N.Y. Giants 24 S.D. Chargers 38, JACKSONVILLE 14 SEATTLE 30, St.L. Rams 13 SAN FRANCISCO 20, Pittsburgh 3 NEW ORLEANS 45, Atlanta 16

#### 2010

Bal. Ravens 10, N.Y. JETS 9 KANSAS CITY 21, S.D. Chargers 14 New Orleans 25, SAN FRANCISCO 22 CHICAGO 20, Green Bay 17 New England 41, MIAMI 14 N.Y. JETS 29, Minnesota 20 Tennessee 30, JACKSONVILLE 3 N.Y. Giants 41, DALLAS 35 INDIANAPOLIS 30, Hou. Texans 17 Pittsburgh 27, CINCINNATI 21 Philadelphia 59, WASHINGTON 28 S.D. Chargers 35, Denver 14 San Francisco 27, ARIZONA 6 NEW ENGLAND 45, N.Y. Jets 3 N.Y. Giants 21, MINNESOTA 3 Bal. Ravens 34, HOU. TEXANS 28 (OT) Chicago 40, MINNESOTA 14 New Orleans 17, ATLANTA 14

#### 2009

NEW ENGLAND 25, Buffalo 24 S.D. Chargers 24, OAKLAND 20 Indianapolis 27, MIAMI 23 DALLAS 21, Carolina 7 MINNESOTA 30, Green Bay 23 MIAMI 31, N.Y. Jets 27 Denver 34, S.D. CHARGERS 23 Philadelphia 27, WASHINGTON 17 NEW ORLEANS 35, Atlanta 27 Pittsburgh 28, DENVER 10 Bal. Ravens 16, CLEVELAND 0 Tennessee 20, HOU. TEXANS 17 NEW ORLEANS 38, New England 17 GREEN BAY 27, Bal. Ravens 14 SAN FRANCISCO 24, Arizona 9 N.Y. Giants 45, WASHINGTON 12 CHICAGO 36, Minnesota 30 (OT)

#### 2008

GREEN BAY 24, Minnesota 19 Denver 41, OAKLAND 14 DALLAS 41, Philadelphia 37 S.D. CHARGERS 48, N.Y. Jets 29 PITTSBURGH 23, Bal. Ravens 20 Minnesota 30, NEW ORLEANS 27 CLEVELAND 35, N.Y. Giants 14 NEW ENGLAND 41, Denver 7 TENNESSEE 31, Indianapolis 21 Pittsburgh 23, WASHINGTON 6 ARIZONA 29, San Francisco 24 Cleveland 29, BUFFALO 27 NEW ORLEANS 51, Green Bay 29 HOU. TEXANS 30, Jacksonville 17 CAROLINA 28, Tampa Bay 23 PHILADELPHIA 30, Cleveland 10 CHICAGO 20, Green Bay 17

#### 2007

CINCINNATI 27, Bal. Ravens 20 SAN FRANCISCO 20, Arizona 17 Washington 20. PHILADELPHIA 12 Tennessee 31, NEW ORLEANS 14 New England 34, CINCINNATI 13 Dallas 25, BUFFALO 24 N.Y. Giants 31, ATLANTA 10 Indianapolis 29, JACKSONVILLE 7 Green Bay 19, DENVER 13 (OT) PITTSBURGH 38, Bal, Ravens 7 SEATTLE 24, San Francisco 0 DENVER 34, Tennessee 20 PITTSBURGH 3. Miami 0 New England 27, BAL. RAVENS 24 New Orleans 34, ATLANTA 14 MINNESOTA 13, Chicago 13 S.D. CHARGERS 23, Denver 3

#### 2006

Minnesota 19, WASHINGTON 16 S.D. Chargers 27, OAKLAND 0 JACKSONVILLE 9. Pittsburgh 0 NEW ORLEANS 23, Atlanta 3 PHILADELPHIA 31, Green Bay 9 DENVER 13, Bal. Ravens 3 Chicago 24, ARIZONA 23 N.Y. Giants 36, DALLAS 22 New England 31, MINNESOTA 7 SEATTLE 16, Oakland 0 CAROLINA 24, Tampa Bay 10 JACKSONVILLE 26, N.Y. Giants 10 SEATTLE 34, Green Bay 24 PHILADELPHIA 27, Carolina 24 Chicago 42, ST.L. RAMS 27 INDIANAPOLIS 34, Cincinnati 16 N.Y. Jets 13, MIAMI 10

#### 2005

ATLANTA 14, Philadelphia 10 N.Y. Giants 27, NEW ORLEANS 10 Washington 14, DALLAS 13 DENVER 30, Kansas City 10 CAROLINA 32, Green Bay 29 Pittsburgh 24, S.D. CHARGERS 22 INDIANAPOLIS 45, St.L. Rams 28 ATLANTA 27, N.Y. Jets 14 PITTSBURGH 20, Bal. Ravens 19 Indianapolis 40, NEW ENGLAND 21 Dallas 21, PHILADELPHIA 20 Minnesota 20, GREEN BAY 17 INDIANAPOLIS 26, Pittsburgh 7 Seattle 42, PHILADELPHIA 0 ATLANTA 36, New Orleans 17 BAL. RAVENS 48, Green Bay 3 New England 31, N.Y. JETS 21





#### 2004

Green Bay 24, CAROLINA 14 PHILADELPHIA 27, Minnesota 16 Dallas 21, WASHINGTON 18 Kansas City 27, BAL. RAVENS 24 Tennessee 48, GREEN BAY 27 ST.L. RAMS 28, Tampa Bay 21 CINCINNATI 23, Denver 10 N.Y. JETS 41, Miami 14 INDIANAPOLIS 31, Minnesota 28 Philadelphia 49, DALLAS 21 New England 27, KANSAS CITY 19 GREEN BAY 45, St.L. Rams 17 Dallas 43, SEATTLE 39 Kansas City 49, TENNESSEE 38 MIAMI 29, New England 28 ST.L. RAMS 20, Philadelphia 7

#### วบบร

Tampa Bay 17, Philadelphia 0 Dallas 35, N.Y. GIANTS 32 (OT) DENVER 31, Oakland 10 Green Bay 38, CHICAGO 23 Indianapolis 38, TAMPA BAY 35 (OT) ST.L. RAMS 36, Atlanta 0 Kansas City 17, OAKLAND 10 Miami 26, S.D. CHARGERS 10 New England 30, DENVER 26 Philadelphia 17, GREEN BAY 14 SAN FRANCISCO 30, Pittsburgh 14 TAMPA BAY 19, N.Y. Giants 13 N.Y. JETS 24, Tennessee 17 St.L. Rams 26. CLEVELAND 20 Philadelphia 34, MIAMI 27 Green Bay 41, OAKLAND 7

### 2002

NEW ENGLAND 30, Pittsburgh 14 Philadelphia 37, WASHINGTON 7 TAMPA BAY 26, St.L. Rams 14 BAL. RAVENS 34, Denver 23 Green Bay 34, CHICAGO 21 San Francisco 28, SEATTLE 21 PITTSBURGH 28, Indianapolis 10 PHILADELPHIA 17, N.Y. Giants 3 GREEN BAY 24, Miami 10 Oakland 34, DENVER 10 ST.L. RAMS 21, Chicago 16 Philadelphia 38, SAN FRANCISCO 17 OAKLAND 26, N.Y. Jets 20 MIAMI 27, Chicago 9 TENNESSEE 24, New England 7 Pittsburgh 17, TAMPA BAY 7 ST.L. RAMS 31, San Francisco 20

#### 2001

DENVER 31, N.Y. Giants 20
GREEN BAY 37, Washington 0
San Francisco 19, N.Y. JETS 17
St.L. Rams 35, DETROIT 0
DALLAS 9, Washington 7
Philadelphia 10, N.Y. GIANTS 9
PITTSBURGH 34, Tennessee 7
OAKLAND 38, Denver 28
Bal. Ravens 16, TENNESSEE 10
MINNESOTA 28, N.Y. Giants 16
Tampa Bay 24, ST.L. RAMS 17
Green Bay 28, JACKSONVILLE 21
MIAMI 41, Indianapolis 6
St.L. Rams 34, NEW ORLEANS 21
BAL. RAVENS 19, Minnesota 3

#### 2000

ST.L. RAMS 41, Denver 36 N.Y. JETS 20, New England 19 Dallas 27, WASHINGTON 21 INDIANAPOLIS 43, Jacksonville 14 KANSAS CITY 24, Seattle 17 MINNESOTA 30, Tampa Bay 23 TENNESSEE 27, Jacksonville 13 N.Y. JETS 40. Miami 37 (OT) Tennessee 27, WASHINGTON 21 GREEN BAY 26, Minnesota 20 (OT) DENVER 27, Oakland 24 Washington 33, ST.L. RAMS 20 CAROLINA 31, Green Bay 14 NEW ENGLAND 30, Kansas City 24 INDIANAPOLIS 44. Buffalo 20 TAMPA BAY 38, St.L. Rams 35 TENNESSEE 31, Dallas 0

#### 1990

Miami 38. DFNVFR 21 DALLAS 24, Atlanta 7 San Francisco 24, ARIZONA 10 Buffalo 23, MIAMI 18 Jacksonville 16, N.Y. JETS 6 N.Y. GIANTS 13, Dallas 10 PITTSBURGH 13, Atlanta 9 Seattle 27, GREEN BAY 7 MINNESOTA 27, Dallas 17 N.Y. Jets 24, NEW ENGLAND 17 DENVER 27, Oakland 21 (OT) Green Bay 20, SAN FRANCISCO 3 TAMPA BAY 24, Minnesota 17 JACKSONVILLE 27, Denver 24 MINNESOTA 24, Green Bay 20 N.Y. Jets 38, MIAMI 31 ATLANTA 34, San Francisco 29

#### 1998

DENVER 27, New England 21 San Francisco 45, WASHINGTON 10 Dallas 31, N.Y. GIANTS 7 DETROIT 27, Tampa Bay 6 Minnesota 37, GREEN BAY 24 JACKSONVILLE 28, Miami 21 N.Y. Jets 24, NEW ENGLAND 14 Pittsburgh 20, KANSAS CITY 13 Dallas 34, PHILADELPHIA 0 PITTSBURGH 27, Green Bay 20 Denver 30, KANSAS CITY 7 NEW ENGLAND 26, Miami 23 SAN FRANCISCO 31, N.Y. Giants 7 TAMPA BAY 24, Green Bay 22 SAN FRANCISCO 35, Detroit 13 MIAMI 31, Denver 21 JACKSONVILLE 21, Pittsburgh 3

#### 199

GREEN BAY 38, Chicago 24 Kansas City 28, OAKLAND 27 DALLAS 21, Philadelphia 20 JACKSONVILLE 30, Pittsburgh 21 San Francisco 34, CAROLINA 21 DENVER 34, New England 13 WASHINGTON 21, Dallas 16 Buffalo 9, INDIANAPOLIS 6 Green Bay 28, NEW ENGLAND 10 Chicago 36, MIAMI 33 (OT) KANSAS CITY 13, Pittsburgh 10 San Francisco 24, PHILADELPHIA 12 MIAMI 30. Buffalo 13 DENVER 31, Oakland 3 Green Bay 27, MINNESOTA 11 Carolina 23, DALLAS 13 SAN FRANCISCO 34, Denver 17 New England 14, MIAMI 12

#### 1996

Chicago 22, Dallas 6 GREEN BAY 39, Philadelphia 13 PITTSBURGH 24, Buffalo 6 INDIANAPOLIS 10, Miami 6 Dallas 23. PHILADELPHIA 19 Pittsburgh 17, KANSAS CITY 7 GREEN BAY 23, San Francisco 20 (OT) Oakland 23, S.D. CHARGERS 14 Chicago 15, MINNESOTA 13 Denver 22, OAKLAND 21 S.D. CHARGERS 27, Detroit 21 DALLAS 21, Green Bay 6 Pittsburgh 24, MIAMI 17 San Francisco 34, ATLANTA 10 OAKLAND 26, Kansas City 7 MIAMI 16, Buffalo 14 SAN FRANCISCO 24. Detroit 14





#### 1995

Dallas 35, N.Y. GIANTS 0 Green Bay 27, CHICAGO 24 MIAMI 23, Pittsburgh 10 DETROIT 27, San Francisco 24 Buffalo 22, CLEVELAND 19 KANSAS CITY 29, S.D. Chargers 23 (OT) DENVER 27, Oakland 0 NEW ENGLAND 27, Buffalo 14 Chicago 14, MINNESOTA 6 DALLAS 34, Philadelphia 12 PITTSBURGH 20, Cleveland 3 San Francisco 44, Miami 20 S.D. CHARGERS 12, Oakland 6 DETROIT 27, Chicago 7 MIAMI 13, Kansas City 6 SAN FRANCISCO 37, Minnesota 30 Dallas 37, ARIZONA 13

#### 1994

SAN FRANCISCO 44, L.A. Raiders 14 PHILADELPHIA 30, Chicago 22 Detroit 20, DALLAS 17 (OT) BUFFALO 27. Denver 20 PITTSBURGH 30, Hou. Oilers 14 Minnesota 27, N.Y. GIANTS 10 Kansas City 31, DENVER 28 PHILADELPHIA 21, Hou. Oilers 6 Green Bay 33, CHICAGO 6 DALLAS 38, N.Y. Giants 10 PITTSBURGH 23, Buffalo 10 N.Y. Giants 13, HOU. OILERS 10 San Francisco 35, NEW ORLEANS 14 L.A. Raiders 24, S.D. CHARGERS 17 MIAMI 45, Kansas City 28 Dallas 24, NEW ORLÉANS 16 MINNESOTA 21, San Francisco 14

#### 199

WASHINGTON 35, Dallas 16 CLEVELAND 23, San Francisco 13 KANSAS CITY 15, Denver 7 Pittsburgh 45, ATLANTA 17 MIAMI 17, Washington 10 BUFFALO 35, Hou. Oilers 7 L.A. Raiders 23, DENVER 20 Minnesota 19, CHICAGO 12 BUFFALO 24, Washington 10 KANSAS CITY 23, Green Bay 16 PITTSBURGH 23, Buffalo 0 SAN FRANCISCO 42, New Orleans 7 S.D. Chargers 31, INDIANAPOLIS 0 DALLAS 23, Philadelphia 17 Pittsburgh 21, MIAMI 20 N.Y. Giants 24, NEW ORLEANS 14 S.D. CHARGERS 45, Miami 20 Philadelphia 37, SAN FRANCISCO 34 (OT)

#### 1992

DALLAS 23, Washington 10 Miami 27, CLEVELAND 23 N.Y. Giants 27, CHICAGO 14 KANSAS CITY 27, L.A. Raiders 7 PHILADELPHIA 31, Dallas 7 WASHINGTON 34, Denver 3 PITTSBURGH 20, Cincinnati 0 Buffalo 24, N.Y. JETS 20 Minnesota 38, CHICAGO 10 San Francisco 41, ATLANTA 3 Buffalo 26, MIAMI 20 NEW ORLEANS 20, Washington 3 SEATTLE 16, Denver 13 (OT) HOU. OILERS 24, Chicago 7 MIAMI 20, L.A. Raiders 7 Dallas 41, ATLANTA 17 SAN FRANCISCO 24. Detroit 6

#### 1991

N.Y. GIANTS 16. San Francisco 14 Washington 33, DALLAS 31 HOU. OILERS 17, Kansas City 7 CHICAGO 19, N.Y. Jets 13 (OT) WASHINGTON 23, Philadelphia 0 KANSAS CITY 33. Buffalo 6 N.Y. Giants 23, PITTSBURGH 20 BUFFALO 35, Cincinnati 16 KANSAS CITY 24, L.A. Raiders 21 PHILADELPHIA 30, N.Y. Giants 7 Chicago 34, MINNESOTA 17 Buffalo 41, MIAMI 27 San Francisco 33, L.A. RAMS 10 Philadelphia 13, HOU. OILERS 6 MIAMI 37, Cincinnati 13 NEW ORLEANS 27, L.A. Raiders 0 SAN FRANCISCO 52, Chicago 14

#### 1990

San Francisco 13, NEW ORLEANS 12 DENVER 24, Kansas City 23 Buffalo 30, N.Y. JETS 7 SEATTLE 31, Cincinnati 16 Cleveland 30, DENVER 29 PHILADELPHIA 32. Minnesota 24 Cincinnati 34, CLEVELAND 13 PITTSBURGH 41, L.A. Rams 10 N.Y. Giants 24. INDIANAPOLIS 7 PHILADELPHIA 28, Washington 14 L.A. Raiders 13, MIAMI 10 HOU. OILERS 27, Buffalo 24 SAN FRANCISCO 7, N.Y. Giants 3 L.A. Raiders 38, DETROIT 31 San Francisco 26, L.A. RAMS 10 NEW ORLEANS 20, L.A. Rams 17

#### 1989

N.Y. Giants 27, WASHINGTON 24 Denver 28, BUFFALO 14 CINCINNATI 21, Cleveland 14 CHICAGO 27, Philadelphia 13 L.A. Raiders 14, N.Y. JETS 7 BUFFALO 23, L.A. Rams 20 CLEVELAND 27, Chicago 7 N.Y. GIANTS 24, Minnesota 14 SAN FRANCISCO 31, New Orleans 13 HOU. OILERS 26, Cincinnati 24 Denver 14, WASHINGTON 10 SAN FRANCISCO 34, N.Y. Giants 24 SEATTLE 17, Buffalo 16 San Francisco 30, L.A. RAMS 27 NEW ORLEANS 30, Philadelphia 20 MINNESOTA 29, Cincinnati 21

#### 198

N.Y. GIANTS 27, Washington 20 Dallas 17, PHOENIX 14 CLEVELAND 23, Indianapolis 17 L.A. Raiders 30, DENVER 27 (OT) NEW ORLEANS 20. Dallas 17 PHILADELPHIA 24, N.Y. Giants 13 Buffalo 37, N.Y. JFTS 14 CHICAGO 10, San Francisco 9 INDIANAPOLIS 55, Denver 23 HOU. OILERS 24, Cleveland 17 Buffalo 31, MIAMI 6 SAN FRANCISCO 37, Washington 21 SEATTLE 35, L.A. Raiders 27 L.A. RAMS 23. Chicago 3 MIAMI 38, Cleveland 31 MINNESOTA 28, Chicago 27

#### 1987

CHICAGO 34, N.Y. Giants 19 N.Y. JETS 43, New England 24 San Francisco 41, N.Y. GIANTS 21 DENVER 30, L.A. Raiders 14 Washington 13, DALLAS 7 CLEVELAND 30, L.A. Rams 17 MINNESOTA 34, Denver 27 DALLAS 33, N.Y. Giants 24 N.Y. JETS 30, Seattle 14 DENVER 31, Chicago 29 L.A. Rams 30, WASHINGTON 26 L.A. Raiders 37, SEATTLE 14 MIAMI 37, N.Y. Jets 28 SAN FRANCISCO 41, Chicago 0 Dallas 29, L.A. RAMS 21 New England 24, MIAMI 10







#### 1986

DALLAS 31, N.Y. Giants 28 Denver 21, PITTSBURGH 10 Chicago 25, GREEN BAY 12 Dallas 31, ST.L. CARDINALS 7 SEATTLE 33, S.D. Chargers 7 CINCINNATI 24, Pittsburgh 22 N.Y. JETS 22, Denver 10 N.Y. GIANTS 27, Washington 20 L.A. Rams 20, CHICAGO 17 CLEVELAND 26, Miami 16 WASHINGTON 14, San Francisco 6 MIAMI 45, N.Y. Jets 3 N.Y. Giants 21, SAN FRANCISCO 17 SEATTLE 37, L.A. Raiders 0 Chicago 16, DETROIT 13 New England 34, MIAMI 27

#### 1985

DALLAS 44, Washington 14 CLEVELAND 17. Pittsburgh 7 L.A. Rams 35, SEATTLE 24 Cincinnati 37, PITTSBURGH 24 WASHINGTON 27, St.L. Cardinals 10 N.Y. JETS 23, Miami 7 CHICAGO 23, Green Bay 7 L.A. RAIDERS 34, S.D. Chargers 21 ST.L. RAMS 21, Dallas 10 DENVER 17, San Francisco 16 WASHINGTON 23, N.Y. Giants 21 SAN FRANCISCO 19, Seattle 6 MIAMI 38, Chicago 24 L.A. Rams 27, SAN FRANCISCO 20 MIAMI 30, New England 27 L.A. Raiders 16, L.A. RAMS 6

#### 1984

Dallas 20, L.A. RAMS 13 SAN FRANCISCO 37, Washington 31 Miami 21, BUFFALO 17 L.A. RAIDERS 33, S.D. Chargers 30 PITTSBURGH 38, Cincinnati 17 San Francisco 31, N.Y. GIANTS 10 DENVER 17, Green Bay 14 L.A. Rams 24, ATLANTA 10 Seattle 24, S.D. CHARGERS 0 WASHINGTON 27, Atlanta 14 SEATTLE 17, L.A. Raiders 14 NEW ORLEANS 27, Pittsburgh 24 MIAMI 28, N.Y. Jets 17 S.D. CHARGERS 20, Chicago 7 L.A. Raiders 24, DETROIT 3 MIAMI 28, Dallas 21

#### 1983

Dallas 31, WASHINGTON 30 S.D. Chargers 17, KANSAS CITY 14 L.A. RAIDERS 27, Miami 14 N.Y. GIANTS 27, Green Bay 3 N.Y. Jets 34, BUFFALO 10 Pittsburgh 24, CINCINNATI 14 GREEN BAY 48, Washington 47 ST.L. CARDINALS 20, N.Y. Giants 20 (OT) Washington 27, S.D. CHARGERS 24 DETROIT 15, N.Y. Giants 9 L.A. Rams 36, ATLANTA 13 N.Y. Jets 31, NEW ORLEANS 28 MIAMI 38, Cincinnati 14 DETROIT 13, Minnesota 2 Green Bay 12, TAMPA BAY 9 (OT) SAN FRANCISCO 42, Dallas 17

#### 1982

Pittsburgh 36, DALLAS 28 Green Bay 27, N.Y. GIANTS 19 L.A. RAIDERS 28, S.D. Chargers 24 TAMPA BAY 23, Miami 17 N.Y. Jets 28, DETROIT 13 Dallas 37, HOU. OILERS 7 S.D. CHARGERS 50, Cincinnati 34 MIAMI 27, Buffalo 10 MINNESOTA 31, Dallas 27

#### 198

S.D. Chargers 44, CLEVELAND 14 Oakland 36, MINNESOTA 10 Dallas 35. NEW ENGLAND 21 L.A. Rams 24, CHICAGO 7 PHILADELPHIA 16, Atlanta 13 BUFFALO 31, Miami 21 DETROIT 48, Chicago 17 PITTSBURGH 26, Hou. Oilers 13 DENVER 19, Minnesota 17 DALLAS 27, Buffalo 14 SEATTLE 44, S.D. Chargers 23 ATLANTA 31, Minnesota 30 MIAMI 13, Philadelphia 10 OAKLAND 30, Pittsburgh 27 L.A. RAMS 21, Atlanta 16 S.D. CHARGERS 23, Oakland 10

#### 1980

Dallas 17, WASHINGTON 3 Hou. Oilers 16, CLEVELAND 7 PHILADELPHIA 35, N.Y. Giants 3 NEW ENGLAND 23, Denver 14 CHICAGO 23, Tampa Bay 0 DENVER 20, Washington 17 Oakland 45, PITTSBÜRGH 34 N.Y. JETS 17, Miami 14 CLEVELAND 27. Chicago 21 HOU. OILERS 38, New England 34 Oakland 19, SEATTLE 17 L.A. Rams 27, NEW ORLEANS 7 OAKLAND 9, Denver 3 MIAMI 16, New England 13 (OT) L.A. RAMS 38, Dallas 14 S.D. CHARGERS 26, Pittsburgh 17

#### 1979

Pittsburgh 16, NEW ENGLAND 13 (OT) Atlanta 14, PHILADELPHIA 10 WASHINGTON 27, N.Y. Giants 0 CLEVELAND 26, Dallas 7 GREEN BAY 27, New England 14 OAKLAND 13, Miami 3 N.Y. JETS 14, Minnesota 7 PITTSBURGH 42, Denver 7 Seattle 31, ATLANTA 28 Hou. Oilers 9, MIAMI 6 Philadelphia 31, DALLAS 21 L.A. RAMS 20, Atlanta 14 SEATTLE 30, N.Y. Jets 7 Oakland 42, NEW ORLEANS 35 HOU. OILERS 20, Pittsburgh 17 S.D. CHARGERS 17, Denver 7

#### 1978


DALLAS 38, Bal. Colts 0 MINNESOTA 12. Denver 9 (OT) Bal. Colts 34, NEW ENGLAND 27 Minnesota 24, CHICAGO 20 WASHINGTON 9, Dallas 5 MIAMI 21, Cincinnati 0 DENVER 16, Chicago 7 Hou. Oilers 24, PITTSBURGH 17 ATLANTA 15, L.A. Rams 7 BAL. COLTS 21, Washington 17 Oakland 34, CINCINNATI 21 HOU. OILERS 35, Miami 30 Pittsburgh 24, SAN FRANCISCO 7 S.D. CHARGERS 40, Chicago 7 Cincinnati 20, L.A. RAMS 19 MIAMI 23, New England 3

#### 1977

PITTSBURGH 27, San Francisco 0
CLEVELAND 30, New England 27 (OT)
Oakland 37, KANSAS CITY 28
CHICAGO 24, L.A. Rams 23
PITTSBURGH 20, Cincinnati 14
L.A. RAMS 35, Minnesota 3
ST.L. CARDINALS 28, N.Y. Giants 0
BAL. COLTS 10, Washington 3
St.L. Cardinals 24, DALLAS 17
WASHINGTON 10, Green Bay 9
OAKLAND 34, Buffalo 13
MIAMI 17, Bal. Colts 6
Dallas 42, SAN FRANCISCO 35

#### 197

Miami 30, BUFFALO 21
Oakland 24, KANSAS CITY 21
Washington 20, PHILADELPHIA 17 (OT)
MINNESOTA 17, Pİttsburgh 6
San Francisco 16, L.A. RAMS 0
NEW ENGLAND 41, N.Y. Jets 7
WASHINGTON 20, St.L. Cardinals 10
BAL. COLTS 38, Hou. Oilers 14
CINCINNATI 20, L.A. Rams 12
DALLAS 17, Buffalo 10
Bal. COlts 17, MIAMI 16
SAN FRANCISCO 20, Minnesota 16
OAKLAND 35, Cincinnati 20





#### 1975

Oakland 31, MIAMI 21
DENVER 23, Green Bay 13
Dallas 36, DETROIT 10
WASHINGTON 27, St.L. Cardinals 17
N.Y. Giants 17, BUFFALO 14
Minnesota 13, CHICAGO 9
L.A. Rams 42, PHILADELPHIA 3
Kansas City 34, DALLAS 31
CINCINNATI 33, Buffalo 24
Pittsburgh 32, HOU. OILERS 9
MIAMI 20, New England 7
OAKLAND 17, Denver 10
S.D. CHARGERS 24, N.Y. Jets 16

#### 1974

BUFFALO 21, Oakland 20 PHILADELPHIA 13, Dallas 10 WASHINGTON 30, Denver 3 MIAMI 21, N.Y. Jets 17 DETROIT 17, San Francisco 13 CHICAGO 10, Green Bay 9 PITTSBURGH 24, Atlanta 17 L.A. Rams 15, SAN FRANCISCO 13 Minnesota 28, ST.L. CARDINALS 24 Kansas City 42, DENVER 34 Pittsburgh 28, NEW ORLEANS 7 MIAMI 24, Cincinnati 3 Washington 23, L.A. RAMS 17

#### 1973

GREEN BAY 23, N.Y. Jets 7
DALLAS 40, New Orleans 3
DETROIT 31, Atlanta 6
WASHINGTON 14, Dallas 7
Miami 17, CLEVELAND 9
DENVER 23, Oakland 23
BUFFALO 23, Kansas City 14
PITTSBURGH 21, Washington 16
KANSAS CITY 19, Chicago 7
ATLANTA 20, Minnesota 14
SAN FRANCISCO 20, Green Bay 6
MIAMI 30, Pittsburgh 26
L.A. RAMS 40, N.Y. Giants 6

#### 1972

Washington 24, MINNESOTA 21 Kansas City 20, NEW ORLEANS 17 N.Y. Giants 27, PHILADELPHIA 12 Oakland 34, HOU. OILERS 0 Green Bay 24, DETROIT 23 CHICAGO 13, Minnesota 10 DALLAS 28, Detroit 24 Bal. Colts 24, NEW ENGLAND 17 Cleveland 21, S.D. CHARGERS 17 WASHINGTON 24, Atlanta 13 MIAMI 31, St.L. Cardinals 10 L.A. Rams 26, SAN FRANCISCO 16 OAKLAND 24, N.Y. Jets 16

#### 1971

Minnesota 16, DETROIT 13
ST.L. CARDINALS 17, N.Y. Jets 10
Oakland 34, CLEVELAND 20
DALLAS 20, N.Y. Giants 13
KANSAS CITY 38, Pittsburgh 16
MINNESOTA 10, Bal. Colts 3
GREEN BAY 14, Detroit 14
BAL. COLTS 24, L.A. Rams 17
S.D. CHARGERS 20, St.L. Cardinals 17
ATLANTA 28, Green Bay 21
MIAMI 34, Chicago 3
Kansas City 26, SAN FRANCISCO 17
Washington 38, L.A. RAMS 24

#### 1970

CLEVELAND 31, N.Y. Jets 21
Kansas City 44, BAL. COLTS 24
DETROIT 28, Chicago 14
Green Bay 22, S.D. CHARGERS 20
OAKLAND 34, Washington 20
MINNESOTA 13, L.A. Rams 3
PITTSBURGH 21, Cincinnati 10
Bal. Colts 13, GREEN BAY 10
St.L. Cardinals 38, DALLAS 0
PHILADELPHIA 23, N.Y. Giants 20
Miami 20, ATLANTA 7
Cleveland 21, HOU. OILERS 10
Detroit 28, L.A. RAMS 23







#### SUNDAY NIGHT FOOTBALL, 1978-2022

Home team in capitals; games listed in chronological order

#### 2022

Tampa Bay 19, DALLAS 3 GREEN BAY 27, Chicago 10 DENVER 11, San Francisco 10 Kansas City 41, TAMPA BAY 31 BAL. RAVENS 19, Cincinnati 17 PHILADELPHIA 26, Dallas 17 MIAMI 16, Pittsburgh 10 BUFFALO 27, Green Bay 17 KANSAS CITY 20, Tennéssee 17 (OT) SAN FRANCISCO 22, L.A. Chargers 16 Kansas City 30, L.A. CHARGERS 27 PHILADELPHIA 40, Green Bay 33 DALLAS 54, Indianapolis 19 L.A. CHARGERS 23, Miami 17 N.Y. Giants 20, WASHINGTON 12 Tampa Bay 19, ARIZONA 16 (OT) Pittsburgh 16, BAL. RAVENS 13 Detroit 20, GREEN BAY 16

#### 2021

L.A. RAMS 34, Chicago 14 BAL. RAVENS 36, Kansas City 35 Green Bay 30, SAN FRANCISCO 28 Tampa Bay 19, NEW ENGLAND 17 Buffalo 38, KANSAS CITY 20 PITTSBURGH 23, Seattle 20 (OT) Indianapolis 30, SAN FRANCISCO 18 Dallas 20, MINNESOTA 16 Tennessee 28, L.A. RAMS 16 Kansas City 41, LAS VEGAS 14 L.A. CHARGERS 41, Pittsburgh 37 BAL. RAVENS 16, Cleveland 10 KANSAS CITY 22, Denver 9 GREEN BAY 45, Chicago 30 New Orleans 9, TAMPA BAY 0 DALLAS 56, Washington 14 GREEN BAY 37, Minnesota 10 LAS VEGAS 35, L.A. Chargers 32 (OT)

#### 2020

L.A. RAMS 20, Dallas 17 SEATTLE 35, New England 30 Green Bay 37, NEW ORLEANS 30 Philadelphia 25, SAN FRANCISCO 20 SEATTLE 27, Minnesota 26 SAN FRANCISCO 24, L.A. Rams 16 ARIZONA 37, Seattle 34 (OT) PHILADELPHIA 23, Dallas 9 New Orleans 38, TAMPA BAY 3 NEW ENGLAND 23, Bal. Ravens 17 Kansas City 35, LAS VEGAS 31 GREEN BAY 41, Chicago 25 KANSAS CITY 22, Denver 16 BUFFALO 26, Pittsburgh 15 Cleveland 20, N.Y. GIANTS 6 GREEN BAY 40, Tennessee 14 Washington 20, PHILADELPHIA 14

#### 2019

ATLANTA 24, Philadelphia 20 L.A. Rams 20, CLEVELAND 13 NEW ORLEANS 12, Dallas 10 Indianapolis 19, KANSAS CITY 13 Pittsburgh 24, L.A. CHARGERS 17 DALLAS 37, Philadelphia 10 Green Bay 31, KANSAS CITY 24 BAL. RAVENS 37, New England 20 Minnesota 28, DALLAS 24 L.A. RAMS 17, Chicago 7 SAN FRANCISCO 37, Green Bay 8 HOU. TEXANS 28, New England 22 L.A. RAMS 28. Seattle 12 Buffalo 17, PITTSBURGH 10 Kansas City 26, CHICAGO 3 San Francisco 26, SEATTLE 21

#### 2018

GREEN BAY 24, Chicago 23 DALLAS 20, N.Y. Giants 13 DETROIT 26, New England 10 Bal. Ravens 26, PITTSBURGH 14 HOU. TEXANS 19, Dallas 16 (OT) NEW ENGLAND 43, Kansas City 40 KANSAS CITY 45, Cincinnati 10 New Orleans 30, MINNESOTA 20 NEW ENGLAND 31, Green Bay 17 Dallas 27. PHILADELPHIA 20 CHICAGO 25, Minnesota 20 MINNESOTA 24, Green Bay 17 L.A. Chargers 33, PITTSBURGH 30 CHICAGO 15, L.A. Rams 6 Philadelphia 30, L.A. RAMS 23 SEATTLE 38, Kansas City 31 Indianapolis 33, TENNESSEE 17

#### 2017

DALLAS 19, N.Y. Giants 3
ATLANTA 34, Green Bay 23
WASHINGTON 27, Oakland 10
SEATTLE 46, Indianapolis 18
Kansas City 42, HOU. TEXANS 34
N.Y. Giants 23, DENVER 10
NEW ENGLAND 23, Atlanta 7
Pittsburgh 20, DETROIT 15
Oakland 27, MIAMI 24
New England 41, DENVER 16
Philadelphia 37, DALLAS 9
PITTSBURGH 31, Green Bay 28
SEATTLE 24, Philadelphia 10
PITTSBURGH 39, Bal. Ravens 38
Dallas 20, OAKLAND 17

#### 2016

New England 23, ARIZONA 21 MINNESOTA 17, Green Bay 14 DALLAS 31, Chicago 17 PITTSBURGH 43, Kansas City 14 GREEN BAY 23, N.Y. Giants 16 HOU. TEXANS 26, Indianapolis 23 (OT) ARIZONA 6, Seattle 6 (OT) DALLAS 29, Philadelphia 23 (OT) OAKLAND 30, Denver 20 Seattle 31, NEW ENGLAND 24 WASHINGTON 42, Green Bay 24 Kansas City 30, DENVER 27 (OT) SEATTLE 40, Carolina 7 N.Y. GIANTS 10, Dallas 7 Pittsburgh 24, CINCINNATI 20 KANSAS CITY 33, Denver 10 Green Bay 31, DETROIT 24

#### 2015

DALLAS 27, N.Y. Giants 26 GREEN BAY 27, Seattle 17 Denver 24, DETROIT 12 NEW ORLEANS 26, Dallas 20 (OT) N.Y. GIANTS 30, San Francisco 27 New England 34, INDIANAPOLIS 27 CAROLINA 27, Philadelphia 16 DENVER 29, Green Bay 10 Philadelphia 33, DALLAS 27 (OT) Arizona 39, SEATTLE 32 ARIZONA 34, Cincinnati 31 DENVER 30, New England 24 (OT) PITTSBURGH 45, Indianapolis 10 New England 27, HOU. TEXANS 6 Arizona 40, PHILADELPHIA 17 MINNESOTA 49, N.Y. Giants 17 Minnesota 20, GREEN BAY 13

### 2014

DENVER 31, Indianapolis 24 Chicago 28, SAN FRANCISCO 20 Pittsburgh 37, CAROLINA 19 DALLAS 38, New Orleans 17 NEW ENGLAND 43. Cincinnati 17 PHILADELPHIA 27, N.Y. Giants 0 DENVER 42, San Francisco 17 NEW ORLEANS 44, Green Bay 23 PITTSBURGH 43, Bal. Ravens 23 GREEN BAY 55, Chicago 14 New England 42, INDIANAPOLIS 20 Dallas 31, N.Y. GIANTS 28 Denver 29, KANSAS CITY 16 New England 23, S.D. CHARGERS 14 Dallas 38, PHILADELPHIA 27 Seattle 35, ARIZONA 6 PITTSBURGH 27, Cincinnati 17





#### 2013

DALLAS 36, N.Y. Giants 31 SEATTLE 29, San Francisco 3 Chicago 40, PITTSBURGH 23 New England 30, ATLANTA 23 SAN FRANCISCO 34, Hou. Texans 3 OAKLAND 27, S.D. Chargers 17 Dallas 31, Washington 16 INDIANAPOLIS 39, Denver 33 Green Bay 44, MINNESOTA 31 Indianapolis 27, HOU. TEXANS 24 NEW ORLEANS 49, Dallas 17 N.Y. Giants 24, WASHINGTON 17 NEW ENGLAND 34, Denver 31 (OT) Denver 35, KANSAS CITY 28 NEW ORLEANS 31, Carolina 13 PITTSBURGH 30, Cincinnati 20 PHILADELPHIA 54, Chicago 11 Philadelphia 24, DALLAS 22

#### 2012

DENVER 31, Pittsburgh 19 SAN FRANCISCO 27, Detroit 19 BAL. RAVENS 31, New England 30 PHILADELPHIA 19, N.Y. Giants 17 NEW ORLEANS 31, S.D. Chargers 24 Green Bay 42, HOU. TEXANS 24 Pittsburgh 24, CINCINNATI 17 DENVER 34. New Orleans 14 ATLANTA 19, Dallas 13 Hou. Texans 13, CHICAGO 6 Bal. Ravens 13, PITTSBURGH 10 N.Y. GIANTS 38, Green Bay 10 DALLAS 38, Philadelphia 33 GREEN BAY 27, Detroit 20 San Francisco 41, NEW ENGLAND 34 SEATTLE 42, San Francisco 13 WASHINGTON 28, Dallas 18

#### 201

N.Y. JETS 27, Dallas 24 ATLANTA 35, Philadelphia 31 Pittsburgh 23, INDIANAPOLIS 20 BAL. RAVENS 34, N.Y. Jets 17 Green Bay 25, ATLANTA 14 CHICAGO 39, Minnesota 10 NEW ORLEANS 62, Indianapolis 7 PHILADELPHIA 34, Dallas 7 Bal. Ravens 23, PITTSBURGH 20 New England 37, N.Y. JETS 16 Philadelphia 17, N.Y. GIANTS 10 Pittsburgh 13, KANSAS CITY 9 NEW ORLEANS 31, Detroit 17 N.Y. Giants 37, DALLAS 34 S.D. CHARGERS 34, Bal. Ravens 14 GREEN BAY 35, Chicago 21 N.Y. GIANTS 31. Dallas 14

#### 2010

WASHINGTON 13, Dallas 7
INDIANAPOLIS 38, N.Y. Giants 14
N.Y. Jets 31, MIAMI 23
N.Y. GIANTS 17, Chicago 3
Philadelphia 27, SAN FRANCISCO 24
Indianapolis 27, WASHINGTON 24
GREEN BAY 28, Minnesota 24
NEW ORLEANS 20, Pittsburgh 10
GREEN BAY 45, Dallas 7
New England 39, PITTSBURGH 26
PHILADELPHIA 27, N.Y. Giants 17
S.D. Chargers 36, INDIANAPOLIS 14
Pittsburgh 13, BAL. RAVENS 10
Philadelphia 30, DALLAS 27
NEW ENGLAND 31, Green Bay 27
SEATTLE 16, St.L. Rams 6

#### 2009

GREEN BAY 21, Chicago 15 N.Y. Giants 33, DALLAŠ 31 Indianapolis 31, ARIZONA 10 PITTSBURGH 38, S.D. Chargers 28 Indianapolis 31, TENNESSEE 9 ATLANTA 21, Chicago 14 Arizona 24, N.Y. GIANTS 17 Dallas 20. PHILADELPHIA 16 INDIANAPOLIS 35, New England 34 Philadelphia 24, CHICAGO 20 BAL. RAVENS 20, Pittsburgh 17 (OT) ARIZONA 30, Minnesota 17 Philadelphia 45, N.Y. GIANTS 38 CAROLÍNA 26, Minnesota 7 Dallas 17, WASHINGTON 0 N.Y. JETS 37, Cincinnati 0

#### 2008

Chicago 29, INDIANAPOLIS 13 Pittsburgh 10, CLEVELAND 6 Dallas 27, GREEN BAY 16 CHICAGO 24, Philadelphia 20 Pittsburgh 26, JACKSONVILLE 21 S.D. CHARGERS 30, New England 10 TAMPA BAY 20, Seattle 10 INDIANAPOLIS 18, New England 15 N.Y. Giants 36, PHILADELPHIA 31 Dallas 14, WASHINGTON 10 Indianapolis 23, S.D. CHARGERS 20 MINNESOTA 34, Chicago 14 BAL. RAVENS 24, Washington 10 DALLAS 20, N.Y. Giants 8 N.Y. GIANTS 34, Carolina 28 (OT) S.D. CHARGERS 52, Denver 21

#### 2007

DALLAS 45, N.Y. Giants 35 NEW ENGLAND 38, S.D. Chargers 14 Dallas 34, CHICAGO 10 N.Y. GIANTS 16, Philadelphia 3 Chicago 27, GREEN BAY 20 New Orleans 28, SEATTLE 17 DENVER 31, Pittsburgh 28 Dallas 38, PHILADELPHIA 17 S.D. CHARGERS 23, Indianapolis 21 New England 56, BUFFALO 10 NEW ENGLAND 31, Philadelphia 28 PITTSBURGH 24, Cincinnati 10 Indianapolis 44, BAL. RAVENS 20 Washington 22, N.Y. GIANTS 10 Washington 32, MINNESOTA 21 Tennessee 16, INDIANAPOLIS 10

#### 2006

Indianapolis 26, N.Y. GIANTS 21
DALLAS 27, Washington 10
Denver 17, NEW ENGLAND 7
CHICAGO 37, Seattle 6
S.D. CHARGERS 23, Pittsburgh 13
DENVER 13, Oakland 3
Dallas 35, CAROLINA 14
Indianapolis 27, NEW ENGLAND 20
Chicago 38, N.Y. GIANTS 20
S.D. Chargers 35, DENVER 27
INDIANAPOLIS 45, Philadelphia 21
Seattle 23, DENVER 20
New Orleans 42, DALLAS 17
S.D. CHARGERS 20, Kansas City 9
Green Bay 26, CHICAGO 7

#### 2005

Indianapolis 24, BAL. RAVENS 7 Kansas City 23, OAKLAND 17 S.D. CHARGERS 45, N.Y. Giants 23 ARIZONA 31, San Francisco 14 JACKSONVILLE 23, Cincinnati 20 SEATTLE 42, Hou. Texans 10 NEW ENGLAND 21, Buffalo 16 WASHINGTON 17, Philadelphia 10 PITTSBURGH 34, Cleveland 21 Kansas City 45, HOU. TEXANS 17 New Orleans 21, N.Y. JETS 19 S.D. CHARGERS 34, Oakland 10 GREEN BAY 16, Detroit 13 (OT) CHICAGO 16, Atlanta 3 BAL. RAVENS 30, Minnesota 23 St.L. Rams 20, DALLAS 10

#### 2004

DENVER 34, Kansas City 24 CINCINNATI 16, Miami 13 OAKLAND 30, Tampa Bay 20 Pittsburgh 13, MIAMI 3 St.L. Rams 24, SAN FRANCISCO 14 Bal. Ravens 17, WASHINGTON 10 Minnesota 38, NEW ORLEANS 31 CHICAGO 23, San Francisco 13 BAL. RAVENS 27, Cleveland 13 NEW ENGLAND 29, Buffalo 6 Green Bay 16, HOU. TEXANS 13 Oakland 25, DENVER 24 Pittsburgh 17, JACKSONVILLE 16 Philadelphia 17, WASHINGTON 14 INDIANAPOLIS 20, Bal. Ravens 10 MIAMI 10, Cleveland 7 N.Y. GIANTS 28, Dallas 24

#### 2003

TENNESSEE 25, Oakland 20 MINNESOTA 24, Chicago 13 MIAMI 17, Buffalo 7 Indianapolis 55, NEW ORLEANS 21 Cleveland 33, PITTSBURGH 13 SEATTLE 20, San Francisco 19 KANSAS CITY 38, Buffalo 5 Green Bay 30, MINNESOTA 27 ST.L. RAMS 33, Bal. Ravens 22 NEW ENGLAND 12, Dallas 0 MIAMI 24, Washington 23 JACKSONVILLE 17, Tampa Bay 10 ATLANTA 20, Carolina 14 (OT) NEW ORLEANS 45, N.Y. Giants 7 Denver 31, INDIANAPOLIS 17 BAL. RAVENS 13, Pittsburgh 10 (OT)



# **-**(♦)

# **SUNDAY NIGHT FOOTBALL**

#### 2002

HOU. TEXANS 19, Dallas 10 Oakland 30, PITTSBURGH 17 ATLANTA 30, Cincinnati 3 SEATTLE 48, Minnesota 23 Bal. Ravens 26, CLEVELAND 21 Miami 24, DENVER 22 WASHINGTON 26, Indianapolis 21 N.Y. GIANTS 24, Jacksonville 17 N.Y. JETS 13, Miami 10 OAKLAND 27, New England 20 Indianapolis 23, DENVER 20 (OT) NEW ORLEANS 23, Tampa Bay 20 GREEN BAY 26, Minnesota 22 ST.L. RAMS 30, Arizona 28 N.Y. Jets 30, NEW ENGLAND 17 Tampa Bay 15, CHICAGO 0

#### 2001

Miami 31, TENNESSEE 23
Denver 38, ARIZONA 17
PHILADELPHIA 40, Dallas 18
SAN FRANCISCO 24, Carolina 14
Oakland 23, INDIANAPOLIS 18
N.Y. Jets 16, NEW ORLEANS 9
SEATTLE 34, Oakland 27
St.L. Rams 24, NEW ENGLAND 17
Chicago 13, MINNESOTA 6
SAN FRANCISCO 35, Buffalo 0
DENVER 20, Seattle 7
Pittsburgh 26, BAL. RAVENS 21
N.Y. Jets 29, INDIANAPOLIS 28
Washington 40, NEW ORLEANS 10
Philadelphia 17, TAMPA BAY 13

#### 2000

BUFFALO 16, Tennessee 13
ARIZONA 32, Dallas 31
MIAMI 19, Bal. Ravens 6
Washington 16, N.Y. GIANTS 6
PHILADELPHIA 38, Atlanta 10
Bal. Ravens 15, JACKSONVILLE 10
Minnesota 28, CHICAGO 16
Oakland 15, S.D. CHARGERS 13
Carolina 27, ST.L. RAMS 24
INDIANAPOLIS 23, N.Y. Jets 15
Jacksonville 34, PITTSBURGH 24
N.Y. Giants 31, ARIZONA 7
Green Bay 28, CHICAGO 6
OAKLAND 31, N.Y. Jets 7
N.Y. Giants 17, DALLAS 13

#### 1999

Pittsburgh 43, CLEVELAND 0 BUFFALO 17, N.Y. Jets 3 NEW ENGLAND 16, N.Y. Giants 14 SEATTLE 22, Oakland 21 GREEN BAY 26, Tampa Bay 23 Washington 24, ARIZONA 10 DETROIT 20, Tampa Bay 3 MIAMI 17, Tennessee 0 SEATTLE 20, Denver 17 JACKSONVILLE 41, New Orleans 23 CAROLINA 34, Atlanta 28 NEW ENGLAND 13, Dallas 6 KANSAS CITY 31, Minnesota 28 Buffalo 31, ARIZONA 21 Washington 26, SAN FRANCISCO 20 (OT)

#### 1998

KANSAS CITY 28, Oakland 8 NEW ENGLAND 29, Indianapolis 6 ARIZONA 17, Philadelphia 3 BAL. RAVENS 31, Cincinnati 24 KANSAS CITY 17, Seattle 6 Atlanta 34, N.Y. GIANTS 20 Buffalo 30, CAROLINA 14 Oakland 31, SEATTLE 18 Tennessee 31, TAMPA BAY 22 DETROIT 26, Chicago 3 SAN FRANCISCO 31, New Orleans 20 Denver 31, S.D. CHARGERS 16 MINNESOTA 48, Chicago 22 N.Y. Jets 21, MIAMI 16 MINNESOTA 50, Jacksonville 10 DALLAS 23, Washington 7

#### 1997

Washington 24, CAROLINA 10 ARIZOÑA 25, Dallas 22 (OT) NEW ENGLAND 27, N.Y. Jets 24 (OT) TAMPA BAY 31, Miami 21 MINNESOTA 28, Philadelphia 19 New Orleans 20, CHICAGO 17 PITTSBURGH 24, Indianapolis 22 CAROLINA 21, Atlanta 12 GREEN BAY 20, Detroit 10 PITTSBURGH 37, Bal, Ravens 0 Oakland 38, S.D. CHARGERS 13 WASHINGTON 7, N.Y. Giants 7 (OT) Denver 38, S.D. CHARGERS 28 MIAMI 33, Detroit 30 Chicago 13, ST.L. RAMS 10 SEATTLE 38, San Francisco 9

#### 1996

Buffalo 23, N.Y. GIANTS 20 (OT) Miami 38, ARIZONA 10 DENVER 27, Tampa Bay 23 Philadelphia 33, ATLANTA 18 WASHINGTON 31, N.Y. Jets 16 Hou. Oilers 30, CINCINNATI 27 (OT) INDIANAPOLIS 26, Bal. Ravens 21 NEW ENGLAND 28, Buffalo 25 San Francisco 24, NEW ORLEANS 17 CAROLINA 27, N.Y. Giants 17 Minnesota 16, OAKLAND 13 (OT) Green Bay 24, ST.L. RAMS 9 New England 45, S.D. CHARGERS 7 Minnesota 24, DETROIT 22 JACKSONVILLE 20, Seattle 13 S.D. CHARGERS 16, Denver 10

#### 1995

DENVER 22, Buffalo 7
Philadelphia 31, ARIZONA 19
Dallas 23, MINNESOTA 17 (OT)
Green Bay 24, JACKSONVILLE 14
Oakland 47, N.Y. JETS 10
Denver 37, NEW ENGLAND 3
N.Y. Giants 24, WASHINGTON 15
Miami 24, S.D. CHARGERS 14
PHILADELPHIA 31, Denver 13
KANSAS CITY 20, Hou. Oilers 13
NEW ORLEANS 34, Carolina 26
SAN FRANCISCO 27, Buffalo 17
TAMPA BAY 13, Green Bay 10 (OT)
SEATTLE 44, Oakland 10

#### 100/

S.D. Chargers 37, DENVER 34
N.Y. Giants 20, ARIZONA 17
Kansas City 30, ATLANTA 10
Chicago 19, N.Y. JETS 7
Miami 23, CINCINNATI 7
PHILADELPHIA 21, Washington 17
ARIZONA 20, Pittsburgh 17 (OT)
KANSAS CITY 13, L.A. Raiders 3
DETROIT 14, Tampa Bay 9
SAN FRANCISCO 31, L.A. Rams 27
New England 12, INDIANAPOLIS 10
Buffalo 42, MIAMI 31
New Orleans 29, ATLANTA 20
L.A. Raiders 17, SEATTLE 16
MIAMI 27, Detroit 20

#### 1993

NEW ORLEANS 33, Hou. Oilers 21 L.A. Raiders 17, SEATTLE 13 Dallas 17, PHOENIX 10 N.Y. JETS 45, New England 7 BUFFALO 17, N.Y. Giants 14 GREEN BAY 30, Denver 27 MIAMI 41, Indianapolis 27 Detroit 30, MINNESOTA 27 WASHINGTON 30, Indianapolis 24 Chicago 16, S.D. CHARGERS 13 TAMPA BAY 23. Minnesota 10 HOU. OILERS 23, Pittsburgh 3 SAN FRANCISCO 21, Cincinnati 8 Green Bay 20, S.D. CHARGERS 13 Philadelphia 20, INDIANAPOLIS 10 MINNESOTA 30, Kansas City 10 HOU. OILERS 24, N.Y. Jets 0

#### 1992

DENVER 17, L.A. Raiders 13 Philadelphia 31, PHOENIX 14 BUFFALO 38, Indianapolis 0 San Francisco 16, NEW ORLEANS 10 N.Y. JETS 30, New England 21 NEW ORLEANS 13, L.A. Rams 10 Pittsburgh 27, KANSAS CITY 3 N.Y. Giants 24, WASHINGTON 7 Cincinnati 31, CHICAGO 28 (OT) DENVER 27, N.Y. Giants 13 Kansas City 24, SEATTLE 14 S.D. CHARGERS 27, L.A. Raiders 3 L.A. Rams 31, TAMPA BAY 27 Green Bay 16, HOU. OILERS 14 MIAMI 19, N.Y. Jets 17 HOU. OILERS 27, Buffalo 3

#### 1991

WASHINGTON 45, Detroit 0 Hou. Oilers 30, CINCINNATI 7 NEW ORLEANS 24, L.A. Rams 7 Dallas 17, PHOENIX 9 Denver 13, MINNESOTA 6 Pittsburgh 21, INDIANAPOLIS 3 L.A. Raiders 23, SEATTLE 20 Washington 17, N.Y. GIANTS 13 DENVER 20, Pittsburgh 13 MIAMI 30, New England 20 HOU. OILERS 28, Cleveland 24 Atlanta 23, NEW ORLEANS 20 (OT) L.A. Raiders 9, S.D. CHARGERS 7 Minnesota 26, TAMPA BAY 24 Buffalo 35, INDIANAPOLIS 7 SEATTLE 23, L.A. Rams 9





#### 1990

N.Y. GIANTS 27, Philadelphia 20 PITTSBURGH 20, Hou. Oilers 9 TAMPA BAY 23, Detroit 20 Washington 38, PHOENIX 10 BUFFALO 38, L.A. Raiders 24 CHICAGO 38, L.A. Rams 9 ATLANTA 38, Cincinnati 17 MINNESOTA 27, Denver 22 San Francisco 24, DALLAS 6 CINCINNATI 27, Pittsburgh 3 Seattle 13, S.D. CHARGERS 10 MINNESOTA 23, Green Bay 7 MIAMI 23. Philadelphia 20 DETROIT 38, Chicago 21 SEATTLE 17, Denver 12 HOU. OILERS 34, Pittsburgh 14

#### 1989

Dallas 13, WASHINGTON 3 S.D. CHARGERS 14, L.A. Raiders 12 INDIANAPOLIS 27, N.Y. Jets 10 L.A. Rams 20, NEW ORLEANS 17 MINNESOTA 27, Chicago 16 MIAMI 31, New England 10 SEATTLE 23, L.A. Raiders 17

#### 1000

HOU. OILERS 41, Washington 17 L.A. Raiders 13, S.D. CHARGERS 3 Minnesota 43, DALLAS 3 New England 6, MIAMI 3 N.Y. Giants 13, NEW ORLEANS 12 Pittsburgh 37, HOU. OILERS 34 SEATTLE 42, Denver 14 L.A. Rams 38, SAN FRANCISCO 16

#### 198

N.Y. GIANTS 17, New England 10 S.D. CHARGERS 16, L.A. Raiders 14 Miami 20, DALLAS 14 SAN FRANCISCO 38, Cleveland 24 Chicago 30, MINNESOTA 24 SEATTLE 28, Denver 21 MIAMI 23, Washington 21 SAN FRANCISCO 48, L.A. Rams 0

#### 1986

L.A. RAMS 29, Dallas 10

#### 1985

Dallas 30, N.Y. GIANTS 29 S.D. CHARGERS 54, Pittsburgh 44

#### 1984

Denver 24, CLEVELAND 14 DALLAS 30, New Orleans 27 (OT)

#### 1983

L.A. Raiders 40, DALLAS 38

#### 1982

ATLANTA 17, San Francisco 7

#### 1981

DALLAS 29, L.A. Rams 17

#### 1980

DALLAS 42, S.D. Chargers 31

#### 1979

DALLAS 30, L.A. Rams 6

#### 1978

New England 21, OAKLAND 14 L.A. RAMS 10, Pittsburgh 7 Denver 21, OAKLAND 6







# THURSDAY, FRIDAY & SATURDAY NIGHT GAMES, 1974-2022

Home team in capitals; games listed in chronological order

#### 2022

Buffalo 31, L.A. RAMS 10 (Thu.) KANSAS CITY 27, L.A. Chargers 24 (Thu.) CLEVELAND 29, Pittsburgh 17 (Thu.) CINCINNATI 27, Miami 15 (Thu.) Indianapolis 12, DENVER 9 (Thu.) (OT) Washington 12, CHICAGO 7 (Thu.) ARIZONA 42, New Orleans 34 (Thu.) Bal. Ravens 27, TAMPA BAY 22 (Thu.) Philadelphia 29, HOUSTON 17 (Thu.) CAROLINA 25, Atlanta 15 (Thu.) Tennessee 27, GREEN BAY 17 (Thu.) MINNESOTA 33, New England 26 (Thu.) Buffalo 24, NEW ENGLAND 10 (Thu.) L.A. RAMS 17, Las Vegas 16 (Thu.) San Francisco 21, SEATTLE 13 (Thu.) BUFFALO 32, Miami 29 (Sat.) Jacksonville 19, N.Y. JETS 3 (Thu.) PITTSBURGH 13, Las Vegas 10 (Sat.) Dallas 27, TENNESSEE 13 (Thu.) JACKSONVILLE 20, Tennessee 16 (Sat.)

#### 202

TAMPA BAY 31, Dallas 29 (Thu.) WASHINGTON 30, N.Y. Giants 29 (Thu.) Carolina 24, HOU. TEXANS 9 (Thu.) CINCINNATI 24, Jacksonville 21 (Thu.) L.A. Rams 26, SEATTLE 17 (Thu.) Tampa Bay 28, PHILADELPHIA 22 (Thu.) CLEVELAND 17, Denver 14 (Thu.) Green Bay 24, ARIZONA 21 (Thu.) INDIANAPOLIS 45, N.Y. Jets 30 (Thu.) MIAMI 22, Bal. Ravens 10 (Thu.) New England 25, ATLANTA 0 (Thu.) Buffalo 31, NEW ORLEANS 6 (Thu.) Dallas 27, NEW ORLEANS 17 (Thu.) MINNESOTA 36, Pittsburgh 28 (Thu.) Kansas City 34, L.A. CHARGERS 28 (Thu.) (OT) INDIANAPOLIS 27, New England 17 (Sat.) TENNESSEE 20, San Francisco 17 (Thu.) INDIANAPOLIS 22, Arizona 16 (Sat.) Dallas 51, PHILADELPHIA 26 (Sat.)

#### 2020

KANSAS CITY 34, Hou. Texans 20 (Thu.) CLEVELAND 35, Cincinnati 30 (Thu.) Miami 31, JACKSONVILLE 13 (Thu.) Denver 37, N.Y. JETS 28 (Thu.) CHICAGO 20, Tampa Bay 19 (Thu.) PHILADELPHIA 22, N.Y. Giants 21 (Thu.) Atlanta 25, CAROLINA 17 (Thu.) Green Bay 34, SAN FRANCISCO 17 (Thu.) Indianapolis 34, TENNESSEE 17 (Thu.) SEATTLE 28, Arizona 21 (Thu.) L.A. RAMS 24, New England 3 (Thu.) L.A. Chargers 30, Las Vegas 27 (Thu.) GREEN BAY 24, Carolina 16 (Sat.) NEW ORLEANS 52, Minnesota 33 (Fri.) Miami 26, LAS VEGAS 25 (Sat.)

#### 2019

THURSDAY-SATURDAY NIGHT FOOTBALL

Green Bay 10, CHICAGO 3 (Thu.) Tampa Bay 20, CAROLINA 14 (Thu.) JACKSONVILLE 20, Tennessee 7 (Thu.) Philadelphia 34, GREEN BAY 27 (Thu.) SEATTLE 30, L.A. Rams 29 (Thu.) NEW ENGLAND 35, N.Y. Giants 14 (Thu.) Kansas City 30, DENVER 6 (Thu.) MINNESOTA 19, Washington 9 (Thu.) San Francisco 28, ARIZONA 25 (Thu.) OAKLAND 26, L.A. Chargers 24 (Thu.) CLEVELAND 21, Pittsburgh 7 (Thu.) HOU. TEXANS 20, Indianapolis 17 (Thu.) NEW ORLEANS 26, Atlanta 18 (Thu.) CHICAGO 31, Dallas 24 (Thu.) BAL. RAVENS 42, N.Y. Jets 21 (Thu.) SAN FRANCISCO 34, L.A. Rams 31 (Sat.)

#### 2018

PHILADELPHIA 18, Atlanta 12 (Thu.) CINCINNATI 34, Bal. Ravens 23 (Thu.) CLEVELAND 21, N.Y. Jets 17 (Thu.) L.A. RAMS 38, Minnesota 31 (Thu.) NEW ENGLAND 38, Indianapolis 24 (Thu.) Philadelphia 34, N.Y. GIANTS 13 (Thu.) Denver 45, ARIZONA 10 (Thu.) HOU. TEXANS 42, Miami 23 (Thu.) SAN FRANCISCO 34, Oakland 3 (Thu.) PITTSBURGH 52. Carolina 21 (Thu.) SEATTLE 27, Green Bay 24 (Thu.) NEW ORLEANS 31, Atlanta 17 (Thu.) DALLAS 13, New Orleans 10 (Thu.) TENNESSEE 30, Jacksonville 9 (Thu.) L.A. Chargers 29, KANSAS CITY 28 (Thu.) Cleveland 17, DENVER 16 (Sat.) Bal. Ravens 22, L.A. CHARGERS 10 (Sat.)

#### 2017

Kansas City 42, NEW ENGLAND 27 (Thu.) Hou. Texans 13, CINCINNATI 9 (Thu.) L.A. Rams 41, SAN FRANCISCO 39 (Thu.) GREEN BAY 35, Chicago 14 (Thu.) New England 19, TAMPA BAY 14 (Thu.) Philadelphia 28, CAROLINA 23 (Thu.) OAKLAND 31, Kansas City 30 (Thu.) BAL. RAVENS 40, Miami 0 (Thu.) N.Y. JETS 34, Buffalo 21 (Thu.) Seattle 22, ARIZONA 16 (Thu.) PITTSBURGH 40, Tennessee 17 (Thu.) WASHINGTON 20, N.Y. Giants 10 (Thu.) DALLAS 38, Washington 14 (Thu.) ATLANTA 20, New Orleans 17 (Thu.) Denver 25, INDIANAPOLIS 13 (Thu.) KANSAS CITY 30, L.A. Chargers 13 (Sat.) Minnesota 16, GREEN BAY 0 (Sat.)

#### 2016

DENVER 21, Carolina 20 (Thu.) N.Y. Jets 37, BUFFALO 31 (Thu.) NEW ENGLAND 27, Hou. Texans 0 (Thu.) CINCINNATI 22, Miami 7 (Thu.) Arizona 33, SAN FRANCISCO 21 (Thu.) S.D. CHARGERS 21, Denver 13 (Thu.) GREEN BAY 26, Chicago 10 (Thu.) TENNESSEE 36, Jacksonville 22 (Thu.) Atlanta 43, TAMPA BAY 28 (Thu.) BAL. RAVENS 28, Cleveland 7 (Thu.) CAROLINA 23. New Orleans 20 (Thu.) Pittsburgh 28, INDIANAPOLIS 7 (Thu.) Dallas 17, MINNESOTA 15 (Thu.) KANSAS CITY 21, Oakland 13 (Thu.) SEATTLE 24, L.A. 3 (Thu.) Miami 34, N.Y. JETS 13 (Sat.) PHILADELPHIA 24, N.Y. Giants 19 (Thu.)

#### 2015

NEW ENGLAND 28, Pittsburgh 21 (Thu.) Denver 31, KANSAS CITY 24 (Thu.) N.Y. GIANTS 32, Washington 21 (Thu.) Bal. Ravens 23, PITTSBURGH 20 (OT) (Thu.) Indianapolis 27, HOU. TEXANS 20 (Thu.) NEW ORLEANS 31, Atlanta 21 (Thu.) Seattle 20, SAN FRANCISCO 3 (Thu.) NEW ENGLAND 36, Miami 7 (Thu.) CINCINNATI 31, Cleveland 10 (Thu.) Buffalo 22, N.Y. JETS 17 (Thu.) JACKSONVILLE 19, Tennessee 13 (Thu.) Green Bay 27, DETROIT 23 (Thu.) ARIZONA 23, Minnesota 20 (Thu.) ST.L. RAMS 31, Tampa Bay 23 (Thu.) N.Y. Jets 19, DALLAS 16 (Sat.) OAKLAND 23, S.D. Chargers 20 (OT) (Thu.) Washington 38, PHILADELPHIA 24 (Sat.)

### 2014

SEATTLE 36, Green Bay 16 (Thu.) BAL. RAVENS 26, Pittsburgh 6 (Thu.) ATLANTA 56, Tampa Bay 14 (Thu.) N.Y. Giants 45, WASHINGTON 14 (Thu.) GREEN BAY 42, Minnesota 10 (Thu.) Indianapolis 33, HOU. TEXANS 28 (Thu.) NEW ENGLAND 27, N.Y. Jets 25 (Thu.) DENVER 35, S.D. Chargers 21 (Thu.) New Orleans 28, CAROLINA 10 (Thu.) Cleveland 24, CINCINNATI 3 (Thu.) MIAMI 22, Buffalo 9 (Thu.) OAKLAND 24, Kansas City 20 (Thu.) Dallas 41, CHICAGO 28 (Thu.) Arizona 12, ST.L. RAMS 6 (Thu.) JACKSONVILLE 21, Tennessee 13 (Thu.) WASHINGTON 27, Philadelphia 24 (Sat.) S.D. Chargers 38, SAN FRANCISCO 35 (OT) (Sat.)





# THURSDAY-SATURDAY NIGHT FOOTBALL

#### 2013

DENVER 49, Bal. Ravens 27 (Thu.)
NEW ENGLAND 13, N.Y. Jets 10 (Thu.)
Kansas City 26, PHILADELPHIA 16 (Thu.)
San Francisco 35, S.T.L. RAMS 11 (Thu.)
CLEVELAND 37, Buffalo 24 (Thu.)
CHICAGO 27, N.Y. Giants 21 (Thu.)
Carolina 31, TAMPA BAY 13 (Thu.)
MINAMI 22, Cincinnati 20 (Thu.)
MINNESOTA 34, Washington 27 (Thu.)
Indianapolis 30, TENNESSEE 27 (Thu.)
New Orleans 17, ATLANTA 13 (Thu.)
JACKSONVILLE 27, Hou. Texans 20 (Thu.)
S.D. CHARGERS 27, DENVER 20 (Thu.)

#### 2012

Dallas 24, N.Y. GIANTS 17 (Wed.)
GREEN BAY 23, Chicago 10 (Thu.)
N.Y. Giants 36, CAROLINA 7 (Thu.)
BAL. RAVENS 23, Cleveland 16 (Thu.)
ST.L. RAWS 17, Arizona 3 (Thu.)
TENNESSEE 26, Pittsburgh 23 (Thu.)
SAN FRANCISCO 13, Seattle 6 (Thu.)
Tampa Bay 36, MINNESOTA 17 (Thu.)
S.D. CHARGERS 31, Kansas City 13 (Thu.)
Indianapolis 27, JACKSONVILLE 10 (Thu.)
BUFFALO 19, Miami 14 (Thu.)
ATLANTA 23, New Orleans 13 (Thu.)
Denver 26, OAKLAND 13 (Thu.)
Cincinnati 34, PHILADELPHIA 13 (Thu.)
Atlanta 31, DETROIT 18 (Sat.)

#### 2011

GREEN BAY 42, New Orleans 34 (Thu.)
Oakland 24, S.D. CHARGERS 17 (Thu.)
DENVER 17, N.Y. Jets 13 (Thu.)
Green Bay 27, DETROIT 15 (Thu.)
DALLAS 20, Miami 19 (Thu.)
BAL. RAVENS 16, San Francisco 6 (Thu.)
SEATTLE 31, Philadelphia 14 (Thu.)
PITTSBURGH 14, Cleveland 3 (Thu.)
ATLANTA 41, Jacksonville 14 (Thu.)
Dallas 31, TAMPA BAY 15 (Sat.)
INDIANAPOLIS 19, Hou. Texans 16 (Thu.)

#### 2010

NEW ORLEANS 14, Minnesota 9 (Thu.)
ATLANTA 26, Bal. Ravens 21 (Thu.)
Chicago 16, MIAMI 0 (Thu.)
N.Y. JETS 26, Cincinnati 10 (Thu.)
PHILADELPHIA 34, Hou. Texans 24 (Thu.)
INDIANAPOLIS 30, Tennessee 28 (Thu.)
S.D. CHARGERS 34, San Francisco 7 (Thu.)
PITTSBURGH 27, Carolina 3 (Thu.)
ARIZONA 27, Dallas 26 (Sat.)

#### 2009

PITTSBURGH 13, Tennessee 10 (OT) (Thu.)
SAN FRANCISCO 10, Chicago 6 (Thu.)
Miami 24, CAROLINA 17 (Thu.)
DENVER 26, N.Y. Giants 6 (Thu.)
N.Y. Jets 19, BUFFALO 13 in Toronto (Thu.)
CLEVELAND 13, Pittsburgh 6 (Thu.)
Indianapolis 35, JACKSONVILLE 31 (Thu.)
Dallas 24, NEW ORLEANS 17 (Sat.)
S.D. Chargers 42, TENNESSEE 17 (Fri.)

#### 2008

N.Y. GIANTS 16, Washington 7 (Thu.) Denver 34, CLEVELAND 30 (Thu.) N.Y. Jets 34, NEW ENGLAND 31 (Thu.) PITTSBURGH 27, Cincinnati 10 (Thu.) PHILADELPHIA 48, Arizona 20 (Thu.) S.D. CHARGERS 34, Oakland 7 (Thu.) CHICAGO 27, New Orleans 24 (Thu.) Indianapolis 31, JACKSONVILLE 24 (Thu.) Bal. Ravens 33, DALLAS 24 (Sat.)

#### 2007

INDIANAPOLIS 41, New Orleans 10 (Thu.) Indianapolis 31, ATLANTA 13 (Thu.) DALLAS 37, Green Bay 27 (Thu.) WASHINGTON 24, Chicago 16 (Thu.) HOU. TEXANS 31, Denver 13 (Thu.) SAN FRANCISCO 20, Cincinnati 13 (Sat.) Pittsburgh 41, ST.L. RAMS 24 (Thu.) Dallas 20, CAROLINA 13 (Sat.) New England 38, N.Y. GIANTS 35 (Sat.)

#### 2006

PITTSBURGH 28, Miami 17 (Thu.)
KANSAS CITY 19, Denver 10 (Thu.)
CINCINNATI 13, Bal. Ravens 7 (Thu.)
PITTSBURGH 27, Cleveland 7 (Thu.)
San Francisco 24, SEATTLE 14 (Thu.)
Dallas 38, ATLANTA 28 (Sat.)
GREEN BAY 9, Minnesota 7 (Thu.)
Kansas City 20, OAKLAND 9 (Sat.)
N.Y. Giants 34, WASHINGTON 28 (Sat.)

#### 2005

NEW ENGLAND 30, Oakland 20 (Thu.) Kansas City 30, MIAMI 20 (Fri.) Denver 28, BUFFALO 17 (Sat.) N.Y. Giants 30, OAKLAND 21 (Sat.)

#### 200

NEW ENGLAND 27, Indianapolis 24 (Thu.) ATLANTA 34, Carolina 31 (OT) (Sat.) Denver 37, TENNESSEE 16 (Sat.)

#### 2003

WASHINGTON 16, N.Y. Jets 13 (Thu.) New England 21, N.Y. JETS 16 (Sat.) Philadelphia 31, WASHINGTON 7 (Sat.)

#### 2002

San Francisco 16, N.Y. GIANTS 13 (Thu.) Philadelphia 27, DALLAS 3 (Sat.)

#### 2001

Buffalo 13, JACKSONVILLE 10 (Thu.) Indianapolis 35, KANSAS CITY 28 (Thu.) Tennessee 13, OAKLAND 10 (Sat.) TAMPA BAY 22, Bal. Ravens 10 (Sat.)

#### 2000

Detroit 28, TAMPA BAY 14 (Thu.) MINNESOTA 24, Detroit 17 (Thu.) Buffalo 42, SEATTLE 23 (Sat.)

#### 1999

Kansas City 35, BAL. RAVENS 8 (Thu.) JACKSONVILLE 20, Pittsburgh 6 (Thu.) TENNESSEE 21, Oakland 14 (Thu.)

#### 1998

DETROIT 27, Green Bay 20 (Thu.) PHILADELPHIA 17, St.L. Rams 14 (Thu.)

#### 1997

KANSAS CITY 31, S.D. Chargers 3 (Thu.) CINCINNATI 41, Tennessee 14 (Thu.)

#### 1996

KANSAS CITY 34, Seattle 16 (Thu.) INDIANAPOLIS 37, Philadelphia 10 (Thu.)

#### 1005

ST.L. RAMS 21, Atlanta 19 (Thu.) Cincinnati 27, PITTSBURGH 9 (Thu.) N.Y. Giants 10, ARIZONA 6 (Thu.) Indianapolis 10, New England 7 (Sat.)

#### 1994

Cleveland 11, HOU. OILERS 8 (Thu.) MINNESOTA 13, Green Bay 10 (OT) (Thu.) MINNESOTA 33, Chicago 27 (OT) (Thu.)

#### 1003

ATLANTA 30, L.A. Rams 24 (Thu.)

#### 1992

MINNESOTA 31, Detroit 14 (Thu.) NEW ORLEANS 22, Atlanta 14 (Thu.)

#### 1991

Chicago 10, GREEN BAY 0 (Thu.)

#### 1990

MIAMI 17, New England 10 (Thu.) INDIANAPOLIS 35, Washington 28 (Sat.)

#### 1989

Cleveland 24, HOU. OILERS 20 (Sat.)

### 1987-88

None

#### 1006

New England 20, N.Y. JETS 6 (Thu.) Cincinnati 30, CLEVELAND 13 (Thu.) L.A. Raiders 37, S.D. CHARGERS 31 (OT) (Thu.) SAN FRANCISCO 24, L.A. Rams 14 (Fri.)

#### 1985

KANSAS CITY 36, L.A. Raiders 20 (Thu.) Chicago 33, MINNESOTA 24 (Thu.) Denver 27, SEATTLE 24 (Fri.)

#### 1984

Pittsburgh 23, N.Y. JETS 17 (Thu.) Washington 31, MINNESOTA 17 (Thu.) SAN FRANCISCO 19, L.A. Rams 16 (Fri.)

#### 1983

San Francisco 48, MINNESOTA 17 (Thu.) CLEVELAND 17, Cincinnati 7 (Thu.) L.A. Raiders 42, S.D. CHARGERS 10 (Thu.) MIAMI 34, N.Y. Jets 14 (Fri.)

#### 1982

BUFFALO 23, Minnesota 22 (Thu.) SAN FRANCISCO 30, L.A. Rams 24 (Thu.)





# -

# THURSDAY-SATURDAY NIGHT FOOTBALL

1981

MIAMI 30, Pittsburgh 10 (Thu.) Philadelphia 20, BUFFALO 14 (Thu.) HOU. OILERS 17, Cleveland 13 (Thu.)

1980

TAMPA BAY 10, L.A. Rams 9 (Thu.) S.D. Chargers 27, MIAMI 24 (OT) (Thu.) HOU. OILERS 6, Pittsburgh 0 (Thu.)

1979

L.A. Rams 13, DENVER 9 (Thu.) OAKLAND 45, S.D. Chargers 22 (Thu.) MIAMI 39, New England 24 (Thu.)

1978

Minnesota 21, DALLAS 10 (Thu.)

1977

Minnesota 30, DETROIT 21 (Sat.)

1976

L.A. Rams 20, DETROIT 17 (Sat.)

1975

L.A. RAMS 10, Pittsburgh 3 (Sat.)

1974

OAKLAND 27, Dallas 23 (Sat.)





THURSDAY-SATURDAY NIGHT FOOTBALL				



75TH ANNIVERSARY	ALL-TIME TEAM

	ANNIVERSARY AI				
Position		f media and league personnel in 1994.	LIŧ	\ <i>\\</i> /+	Collogo
OFFENS		Team(s)	Ht.	Wt.	College
QB	Sammy Baugh	Washington Redskins (1937-52)	6-2	180	Texas Christian
QB	Otto Graham	Cleveland Browns (1946-55)	6-1	195	Northwestern
QB	Joe Montana	San Francisco 49ers (1979-92), Kansas City Chiefs (1993-94)	6-2	195	Notre Dame
QB	Johnny Unitas	Baltimore Colts (1956-72), San Diego Chargers (1973)	6-1	195	Louisville
RB	Jim Brown	Cleveland Browns (1957-65)	6-2	232	Syracuse
RB	Marion Motley	Cleveland Browns (1946-53), Pittsburgh Steelers (1955)	6-1	238	Nevada-Reno
RB	Bronko Nagurski	Chicago Bears (1930-37, 1943)	6-2	225	Minnesota
RB	Walter Payton	Chicago Bears (1975-87)	5-10	202	Jackson State
RB	Gale Sayers	Chicago Bears (1965-71)	6-0	200	Kansas
RB	O.J. Simpson	Buffalo Bills (1969-77), San Francisco 49ers (1978-79)	6-1	212	Southern California
RB	Steve Van Buren	Philadelphia Eagles (1944-51)	6-1	200	Louisiana State
WR WR	Lance Alworth Raymond Berry	San Diego Chargers (1962-70), Dallas Cowboys (1971-72) Baltimore Colts (1955-67)	6-0 6-2	184 187	Arkansas Southern Methodist
WR	Don Hutson	Green Bay Packers (1935-45)	6-1	180	Alabama
WR	Jerry Rice	San Francisco 49ers (1985-2000),	6-2	200	Miss. Valley State
VVIX	Jerry Nice	Oakland Raiders (2001-04), Seattle Seahawks (2004)	0-2	200	iviiss. valley state
TE	Mike Ditka	Chicago Bears (1961-66), Philadelphia Eagles (1967-68),	6-3	225	Pittsburgh
'-	WINC DILIC	Dallas Cowboys (1969-72)	0 0	220	i itisburgii
TE	Kellen Winslow	San Diego Chargers (1979-87)	6-5	250	Missouri
T	Roosevelt Brown	New York Giants (1953-65)	6-3	255	Morgan State
Т	Forrest Gregg	Green Bay Packers (1956, 1958-70)	6-4	250	Southern Methodist
T	Anthony Muñoz	Cincinnati Bengals (1980-92)	6-6	285	Southern California
G	John Hannah	New England Patriots (1973-85)	6-3	265	Alabama
G	Jim Parker	Baltimore Colts (1957-67)	6-3	273	Ohio State
G	Gene Upshaw	Oakland Raiders (1967-81)	6-5	255	Texas A&I
С	Mel Hein	New York Giants (1931-45)	6-2	225	Washington State
С	Mike Webster	Pittsburgh Steelers (1974-88), Kansas City Chiefs (1989-90)	6-2	250	Wisconsin
DEFENC	г				
DEFENS DE	David (Deacon) Jones	Los Angeles Rams (1961-71), San Diego Chargers (1972-73),	6-5	250	Miss. Vocational-
DL	David (Deacoil) Jolles	Washington Redskins (1974)	0-5	230	South Carolina St.
DE	Gino Marchetti	Dallas Texans (1952), Baltimore Colts (1953-64, 1966)	6-4	245	San Francisco
DE	Reggie White	Philadelphia Eagles (1985-92),	6-5	290	Tennessee
52	rroggio rrinto	Green Bay Packers (1993-1998), Carolina Panthers (2000)	0 0	270	10111100000
DT	Joe Greene	Pittsburgh Steelers (1969-81)	6-4	260	North Texas State
DT	Bob Lilly	Dallas Cowboys (1961-74)	6-5	260	Texas Christian
DT	Merlin Ólsen	Los Angeles Rams (1962-76)	6-5	270	Utah State
LB	Dick Butkus	Chicago Bears (1965-73)	6-3	245	Illinois
LB	Jack Ham	Pittsburgh Steelers (1971-82)	6-1	225	Penn State
LB	Ted Hendricks	Baltimore Colts (1969-73), Green Bay Packers (1974),	6-7	235	Miami
		Oakland/L.A. Raiders (1975-83)			
LB	Jack Lambert	Pittsburgh Steelers (1974-84)	6-4	220	Kent State
LB	Willie Lanier	Kansas City Chiefs (1967-77)	6-1	245	Morgan State
LB	Ray Nitschke	Green Bay Packers (1958-72)	6-3	235	Illinois
LB CB	Lawrence Taylor	New York Giants (1981-93)	6-3 6-3	243 205	North Carolina Southern
CB	Mel Blount Mike Haynes	Pittsburgh Steelers (1970-83) New England Patriots (1976-82),	6-2	190	Arizona State
CB	wike Hayries	Los Angeles Raiders (1983-89)	0-2	170	Alizona State
СВ	Dick (Night Train) Lane	Los Angeles Rams (1952-53), Chicago Cardinals (1954-59),	6-2	210	Scottsbluff JC
00	Dick (riight fram) Lanc	Detroit Lions (1960-65)	0 2	210	Scottsbian 50
СВ	Rod Woodson	Pittsburgh Steelers (1987-96), San Francisco 49ers (1997),	6-0	200	Purdue
		Baltimore Ravens (1998-2001), Oakland Raiders (2002-2003)			
S	Ken Houston	Houston Oilers (1967-72), Washington Redskins (1973-80)	6-3	198	Prairie View A&M
S	Ronnie Lott	San Francisco 49ers (1981-90),	6-0	200	Southern California
		Los Angeles Raiders (1991-92), New York Jets (1993-94)			
S	Larry Wilson	St. Louis Cardinals (1960-72)	6-0	190	Utah
SPECIAL					
P	Ray Guy	Oakland/L.A. Raiders (1973-86)	6-3	190	Southern Mississippi
K	Jan Stenerud	Kansas City Chiefs (1967-79), Green Bay Packers (1980-83),	6-2	190	Montana State
PR	Dilly (Mhita Chase) Johnson	Minnesota Vikings (1984-85) Houston Oilers (1974-80), Atlanta Falcons (1982-87),	5-9	170	Widener
PK.	Billy (White Shoes) Johnson	Washington Redskins (1988)	3-4	170	vviueriei
KR	Gale Sayers	Chicago Bears (1965-71)	6-0	200	Kansas
,	,	J	- 0		1411045



## 75TH ANNIVERSARY ALL-TWO-WAY TEAM

Sammy Baugh B Center Chuck Bednarik В Earl (Dutch) Clark Tackle George Connor Guard Danny Fortmann Center Mel Hein Tackle Wilbur (Pete) Henry Bill Hewitt Clarke Hinkle

Fnd В Tackle Cal Hubbard Fnd Don Hutson Back George McAfee Marion Motley R Guard George Musso Bronko Nagurski В В Ernie Nevers End Pete Pihos Joe Stydahar Tackle

#### **50TH ANNIVERSARY TEAM**

Chosen by the Hall of Fame Selection Committee in 1969.

Offense

Split End Don Hutson Tight End John Mackey Tackle Cal Hubbard Guard Jerry Kramer Center Chuck Bednarik Flanker Elroy Hirsch Quarterback Johnny Unitas Jim Thorpe Halfback Halfback Gale Sayers Fullback Jim Brown Kicker Lou Groza

Defense

Gino Marchetti Fnd Tackle Leo Nomellini Linebacker Ray Nitschke Cornerback Dick (Night Train) Lane Safety Emlen Tunnell

### **50TH ANNIVERSARY TEAM RUNNERS UP**

Chosen by the Hall of Fame Selection Committee in 1969.

Offense

Split End Raymond Berry, Dante Lavelli Tight End Mike Ditka, Ron Kramer Tackle Forrest Gregg, Joe Stydahar Guard Danny Fortmann, Jim Parker Center Mel Hein, Alex Wojciechowicz Boyd Dowler, Lenny Moore Flanker Quarterback Sammy Baugh, Norm Van Brocklin Halfback Red Grange, Hugh McElhenny Fullback Bronko Nagurski, Joe Perry Kicker Ernie Nevers, Ken Strong

Defense

Fnd Len Ford, Deacon Jones Tackle Art Donovan, Ernie Stautner Joe Schmidt, Bulldog Turner Linebacker Cornerback Herb Adderley, Jack Butler Safety Jack Christiansen, Larry Wilson

#### SUPER BOWL SILVER ANNIVERSARY TEAM

Chosen by the fans in 1990 prior to Super Bowl XXV.

Head Coach Vince Lombardi

Offense Quarterback Joe Montana Running Back Franco Harris Running Back Larry Csonka Wide Receiver Lynn Swann Wide Receiver Jerry Rice Tight End Dave Casper Tackle Art Shell Forrest Gregg Tackle Guard Gene Upshaw Guard Jerry Kramer Mike Webster Center

Defense

Steve Van Buren

Defensive End L.C. Greenwood Defensive End Ed (Too Tall) Jones Defensive Tackle Joe Greene Defensive Tackle Randy White Inside Linebacker Jack Lambert Inside Linebacker Mike Singletary Jack Ham Outside Linebacker Ted Hendricks Outside Linebacker Ronnie Lott Cornerback Mel Blount Cornerback Safety Donnie Shell Safety Willie Wood

Special Teams

Punter Ray Guy Kicker Jan Stenerud Kick Returner John Taylor

# **SUPER BOWL 50 GOLDEN TEAM**

Chosen by the Hall of Fame Selection Committee prior to

Super Bowl 50.

Head Coach Chuck Noll

Offense Quarterback Joe Montana Running Back Franco Harris Running Back Emmitt Smith Wide Receiver Jerry Rice Wide Receiver Lynn Śwann Tight End Jay Novacek Tackle Art Shell Tackle Forrest Greaa Guard Gene Upshaw Guard Larry Allen Center Mike Webster

Defense

Defensive End Reggie White Defensive End Charles Haley Defensive Tackle Joe Greene Randy White Defensive Tackle Jack Lambert Inside Linebacker Inside Linebacker Ray Lewis Outside Linebacker Lawrence Taylor Outside Linebacker Jack Ham Cornerback Mel Blount Cornerback Deion Sanders Safety Ronnie Lott Jake Scott Safety

Special Teams

. Punter Ray Guy Kicker Adam Vinatieri Kick Returner Desmond Howard







All-Decade teams chosen by the Hall of Fame Selection Committee members.

1920s ALL-DECADE TEAM

17203 ALL	-DECADE I LAW
End	Guy Chamberlin
End	Lavern Dilweg
End	George Halas
Tackle	Ed Healey
Tackle	Wilbur (Pete) Henry
Tackle	Cal Hubbard
Tackle	Steve Owen
Guard	Hunk Anderson
Guard	Walt Kiesling
Guard	Mike Michalske
Center	George Trafton
Quarterback	Jimmy Conzelman
Quarterback	John (Paddy) Driscoll
Halfback	Harold (Red) Grange
Halfback	Joe Guyon
Halfback	Earl (Curly) Lambeau
Halfback	Jim Thorpe
Fullback	Ernie Nevers

1930s A	LL-DECADE TEAM
End	Bill Hewitt
End	Don Hutson
End	Wayne Millner
End	Gaynell Tinsley
Tackle	George Christensen
Tackle	Frank Cope
Tackle	Glen (Turk) Edwards
Tackle	Bill Lee
Tackle	Joe Stydahar
Guard	Grover (Ox) Emerson
Guard	Dan Fortmann
Guard	Charles (Buckets) Goldenberg
Guard	Russ Letlow
Center	Mel Hein
Center	George Svendsen
Quarterback	. ( ,
Quarterback	
Quarterback	
Halfback	Cliff Battles
Halfback	Johnny (Blood) McNally
Halfback	Beattie Feathers
Halfback	Alphonse (Tuffy) Leemans
Halfback	Ken Strong
Fullback	Clarke Hinkle
Fullback	Bronko Nagurski

## 1940s ALL-DECADE TEAM

End	Jim Benton
End	Jack Ferrante
End	Ken Kavanaugh
End	Dante Lavelli
End	Pete Pihos
End	Mac Speedie
End	Ed Sprinkle
Tackle	Al Blozis
Tackle	George Connor
Tackle	Frank (Bucko) Kilroy
Tackle	Buford (Baby) Ray
Tackle	Vic Sears
Tackle	Al Wistert
Guard	Bruno Banducci
Guard	Bill Edwards
Guard	Garrard (Buster) Ramsey
Guard	Bill Willis
Guard	Len Younce
Center	Charley Brock
Center	Clyde (Bulldog) Turner
Center	Alex Wojciechowicz
Quarterback	Sammy Baugh
Quarterback	Sid Luckman
Quarterback	Bob Waterfield
Halfback	Tony Canadeo
Halfback	Bill Dudley
Halfback	George McAfee
Halfback	Charley Trippi
Halfback	Steve Van Buren
Halfback	Byron (Whizzer) White
Fullback	Pat Harder
Fullback	Marion Motley
Fullback	Bill Osmanski

### 1950s ALL-DECADE TEAM

Offense	
End	Raymond Berry
End	Tom Fears
End	Bobby Walston
Halfback-End	Elroy (Crazylegs) Hirsch
Tackle	Roosevelt Brown
Tackle	Bob St. Clair
Guard	Dick Barwegan
Guard	Jim Parker
Guard	Dick Stanfel
Center	Chuck Bednarik
Quarterback	Otto Graham
Quarterback	Bobby Layne
Quarterback	Norm Van Brocklin
Halfback	Frank Gifford
Halfback	Ollie Matson
Halfback	Hugh McElhenny
Halfback	Lenny Moore
Fullback	Alan Ameche
Fullback	Joe Perry
Kicker	Lou Groza

## Defense

Derense	
End	Len Ford
End	Gino Marchetti
Tackle	Art Donovan
Tackle	Leo Nomellini
Tackle	Ernie Stautner
Linebacker	Joe Fortunato
Linebacker	Bill George
Linebacker	Sam Huff
Linebacker	Joe Schmidt
Halfback	Jack Butler
Halfback	Dick (Night Train) Lane
Safety	Jack Christiansen
Safety	Yale Lary
Safety	Emlen Tunnell





				LL-I IIVIL	INFL I LAIVIS	
1960s ALL-	DECADE TEAM	1970s ALL	-DECADE TEAM	1980s ALL-DECADE TEAM		
Offense		Offense		Offense		
Split End	Del Shofner	Wide Receiver	Harold Carmichael	Wide Receiver	Jerry Rice	
Split End	Charley Taylor	Wide Receiver	Drew Pearson	Wide Receiver	Steve Largent	
Flanker	Gary Collins	Wide Receiver	Lynn Swann	Wide Receiver	James Lofton	
Flanker	Boyd Dowler	Wide Receiver	Paul Warfield	Wide Receiver	Art Monk	
Tight End	John Mackey	Tight End	Dave Casper	Tight End	Kellen Winslow	
Tackle	Bob Brown	Tight End	Charlie Sanders	Tight End	Ozzie Newsome	
Tackle	Forrest Gregg	Tackle	Dan Dierdorf	Tackle	Anthony Munoz	
Tackle	Ralph Neely	Tackle	Art Shell	Tackle	Jim Covert	
Guard Guard	Gene Hickerson Jerry Kramer	Tackle Tackle	Rayfield Wright Ron Yary	Tackle Tackle	Gary Zimmerman Joe Jacoby	
Guard	Howard Mudd	Guard	Joe DeLamielleure	Guard	John Hannah	
Center	Jim Ringo	Guard	John Hannah	Guard	Russ Grimm	
Quarterback	Sonny Jurgensen	Guard	Larry Little	Guard	Bill Fralic	
Quarterback	Bart Starr	Guard	Gene Upshaw	Guard	Mike Munchak	
Quarterback	Johnny Unitas	Center	Jim Langer	Center	Dwight Stephenson	
Halfback	John David Crow	Center	Mike Webster	Center	Mike Webster	
Halfback	Paul Hornung	Quarterback	Terry Bradshaw	Quarterback	Joe Montana	
Halfback	Leroy Kelly	Quarterback	Ken Stabler	Quarterback	Dan Fouts	
Halfback	Gale Sayers	Quarterback	Roger Staubach	Running Back	Walter Payton	
Fullback	Jim Brown	Running Back	Earl Campbell	Running Back	Eric Dickerson	
Fullback	Jim Taylor	Running Back	Franco Harris	Running Back	Roger Craig	
Kicker	Jim Bakken	Running Back Running Back	Walter Payton O.J. Simpson	Running Back	John Riggins	
Defense		Kicker	Garo Yepremian	Defense		
End	Doug Atkins	KICKEI	Gaio Tepremian	End	Reggie White	
End	Willie Davis	Defense		End	Howie Long	
End	David (Deacon) Jones	End	Carl Eller	End	Lee Roy Selmon	
Tackle	Alex Karras	End	L.C. Greenwood	End	Bruce Smith	
Tackle	Bob Lilly	End	Harvey Martin	Tackle	Randy White	
Tackle	Merlin Olsen	End	Jack Youngblood	Tackle	Dan Hampton	
Linebacker	Dick Butkus	Tackle	Joe Greene	Tackle	Keith Millard	
Linebacker	Larry Morris	Tackle	Bob Lilly	Tackle	Dave Butz	
Linebacker	Ray Nitschke	Tackle	Merlin Olsen	Linebacker	Mike Singletary	
Linebacker	Tommy Nobis	Tackle	Alan Page	Linebacker	Lawrence Taylor	
Linebacker	Dave Robinson	Linebacker	Bobby Bell	Linebacker	Ted Hendricks	
Cornerback Cornerback	Herb Adderley Lem Barney	Linebacker Linebacker	Robert Brazile Dick Butkus	Linebacker Linebacker	Jack Lambert Andre Tippett	
Cornerback	Bobby Boyd	Linebacker	Jack Ham	Linebacker	John Anderson	
Safety	Eddie Meador	Linebacker	Ted Hendricks	Linebacker	Carl Banks	
Safety	Larry Wilson	Linebacker	Jack Lambert	Cornerback	Mike Haynes	
Safety	Willie Wood	Cornerback	Willie Brown	Cornerback	Mel Blount	
Punter	Don Chandler	Cornerback	Jimmy Johnson	Cornerback	Frank Minnifield	
		Cornerback	Roger Wehrli	Cornerback	Lester Hayes	
		Cornerback	Louis Wright	Safety	Ronnie Lott	
		Safety	Dick Anderson	Safety	Kenny Easley	
		Safety	Cliff Harris	Safety	Deron Cherry	
		Safety Safety	Ken Houston	Safety	Joey Browner Nolan Cromwell	
		Punter	Larry Wilson Ray Guy	Safety	Noian Cronwell	
		i unter	ivay Guy	Specialists		
		Specialists		Punter	Sean Landeta	
		Kick Returner	Rick Upchurch	Punter	Reggie Roby	
		Kick Returner	Billy (White Shoes) Johnson	Kicker	Morten Andersen	
			,	Kicker	Gary Anderson	
		Coach	Don Shula	Kicker	Eddie Murray	
		Coach	Chuck Noll	Punt Returner	Billy (White Shoes) Johnson	
				Punt Returner	John Taylor	
				Kick Returner	Mike Nelms	
				Kick Returner	Rick Upchurch	
				Coach	Bill Walsh	
				Coach	Chuck Noll	
					OTIGOR TVOII	





1990s ALL-DE Offense	CADE TEAM	2000s ALL-D Offense	ECADE TEAM	2010s ALL-D Offense	2010s ALL-DECADE TEAM	
	Cric Cortor		Dandy Mass		Antonio Drow	
Wide Receiver	Cris Carter	Wide Receiver	Randy Moss	Wide Receiver	Antonio Brow	
Nide Receiver	Jerry Rice	Wide Receiver	Marvin Harrison	Wide Receiver	Larry Fitzgeral	
Wide Receiver	Tim Brown	Wide Receiver	Terrell Owens	Wide Receiver	Calvin Johnso	
Wide Receiver	Michael Irvin	Wide Receiver	Torry Holt	Wide Receiver	Julio Jone	
Tight End	Shannon Sharpe	Tight End	Tony Gonzalez	Tight End	Rob Gronkows	
Tight End	Ben Coates	Tight End	Antonio Gates	Tight End	Travis Kelo	
Tackle	William Roaf	Tackle	Walter Jones	Tackle	Jason Peter	
Tackle	Gary Zimmerman	Tackle	Jonathan Ogden	Tackle	Tyron Smit	
Tackle	Tony Boselli	Tackle	Orlando Pace	Tackle	Joe Stale	
Tackle	Richmond Webb	Tackle	William Roaf	Tackle	Joe Thoma	
Guard	Bruce Matthews	Guard	Alan Faneca	Guard	Jahri Evar	
Guard	Randall McDaniel	Guard	Steve Hutchinson	Guard	Logan Mankir	
Guard	Larry Allen	Guard	Will Shields	Guard	Zack Mart	
Guard	Steve Wisniewski	Guard	Larry Allen	Guard	Marshal Yang	
Center	Dermontti Dawson	Center	Kevin Mawae	Center	Alex Mac	
Center	Mark Stepnoski	Center	Olin Kreutz	Center	Maurkice Pounce	
Quarterback		Quarterback	Tom Brady	Quarterback	Tom Brace	
	John Elway					
Quarterback	Brett Favre	Quarterback	Peyton Manning	Quarterback	Aaron Rodge	
Running Back	Barry Sanders	Running Back	LaDainian Tomlinson	Running Back	Frank Go	
Running Back	Emmitt Smith	Running Back	Edgerrin James	Running Back	Marshawn Lynd	
Running Back	Terrell Davis	Running Back	Jamal Lewis	Running Back	LeSean McC	
Running Back	Thurman Thomas	Running Back	Shaun Alexander	Running Back	Adrian Peters	
		Fullback	Lorenzo Neal	Flex	Darren Spol	
Defense						
End	Bruce Smith	Defense		Defense		
End	Reggie White	End	Dwight Freeney	End	Calais Campb	
End	Chris Doleman	End	Michael Strahan	End	Cameron Jorda	
End	Neil Smith	End	Jason Taylor	End	Julius Peppe	
Tackle	Cortez Kennedy	End	Julius Peppers	End	J.J. Wa	
Tackle	John Randle	Tackle	Richard Seymour	Tackle	Geno Atki	
Tackle	Warren Sapp	Tackle	Warren Sapp	Tackle	Fletcher Co	
Tackle	Bryant Young	Tackle	Kevin Williams	Tackle	Aaron Dona	
Linebacker	Kevin Greene	Tackle	La'Roi Glover	Tackle	Ndamukong Si	
Linebacker	Junior Seau	Linebacker	Ray Lewis	Linebacker	Chandler Jone	
Linebacker	Derrick Thomas	Linebacker	Derrick Brooks	Linebacker		
					Luke Kuech	
Linebacker	Cornelius Bennett	Linebacker	Brian Urlacher	Linebacker	Khalil Ma	
Linebacker	Hardy Nickerson	Linebacker	Joey Porter	Linebacker	Von Mill	
Linebacker	Levon Kirkland	Linebacker	Zach Thomas	Linebacker	Bobby Wagn	
Cornerback	Deion Sanders	Linebacker	DeMarcus Ware	Linebacker	Patrick Wil	
Cornerback	Rod Woodson	Cornerback	Champ Bailey	Cornerback	Patrick Peters	
Cornerback	Darrell Green	Cornerback	Charles Woodson	Cornerback	Darrelle Rev	
Cornerback	Aeneas Williams	Cornerback	Ronde Barber	Cornerback	Richard Sherma	
Safety	Steve Atwater	Cornerback	Ty Law	Safety	Eric Bei	
Safety	LeRoy Butler	Safety	Ed Reed	Safety	Earl Thom	
Safety	Carnell Lake	Safety	Brian Dawkins	Safety	Eric Wedo	
Safety	Ronnie Lott	Safety	Troy Polamalu	Defensive Back	Chris Har	
		Safety	Darren Sharper	Defensive Back	Tyrann Mathi	
Specialists						
Punter	Darren Bennett	Specialists		Specialists		
Punter	Sean Landeta	Punter	Shane Lechler	Punter	Johnny Hekk	
Kicker	Morten Andersen	Punter	Brian Moorman	Punter	Shane Lech	
Kicker	Gary Anderson	Kicker	Adam Vinatieri	Kicker	Stephen Gostkows	
Punt Returner	Deion Sanders	Kicker	David Akers	Kicker	Justin Tuck	
Punt Returner	Mel Gray	Punt Returner	Dante Hall	Punt Returner	Tyreek F	
Kick Returner	Michael Bates	Punt Returner	Devin Hester	Punt Returner	Darren Sprok	
Kick Returner		Kick Returner	Joshua Cribbs		Devin Hest	
NICK RETUITIE	Mel Gray			Kick Returner	Cordarrelle Patters	
0	Dill Dansella	Kick Returner	Dante Hall	Kick Returner	Cordanelle Patters	
Coach	Bill Parcells	0	DULD II I I	0	DUI DUI L	
Coach	Marv Levy	Coach	Bill Belichick	Coach	Bill Belichi	
		Coach	Tony Dungy	Coach	Pete Carro	





#### **ALL-TIME AFL TEAM**

Chosen by 1969 AFL Hall of Fame Selection Committee members.

Offense

Flanker Lance Alworth End Don Maynard Tight End Fred Arbanas Tackle Ron Mix Tackle Jim Tyrer Guard Ed Budde Billy Shaw Guard Center Jim Otto Quarterback Joe Namath Running Back Clem Daniels Running Back Paul Lowe

Defense

Jerry Mays End Gerry Philbin End Houston Antwine Tackle Tom Sestak Tackle Linebacker Bobby Bell Linebacker George Webster Linebacker Nick Buoniconti Cornerback Willie Brown Dave Grayson Cornerback Johnny Robinson Safety Safety George Saimes

Special Teams

Kicker George Blanda Punter Jerrel Wilson

#### ALL-TIME NFL TEAM

Chosen by members of the Hall of Fame Selection Committee in 2000 for the book NFL's Greatest.

Offense

Wide Receiver Don Hutson Wide Receiver Jerry Rice Tight End John Mackey Tackle Roosevelt Brown Tackle Anthony Muñoz Guard John Hannah Jim Parker Guard Mike Webster Center Quarterback Johnny Unitas Running Back Jim Brown Running Back Walter Payton

Defense

Deacon Jones End End Reggie White Tackle Joe Greene Tackle Bob Lilly Middle Linebacker Dick Butkus Outside Linebacker Jack Ham Outside Linebacker Lawrence Taylor Cornerback Mel Blount Cornerback Dick (Night Train) Lane Safety Ronnie Lott Larry Wilson Safety

Special Teams

 Kicker
 Jan Stenerud

 Punter
 Ray Guy

 kick Returner
 Gale Sayers

 Punt Returner
 Deion Sanders

 Special Teams
 Steve Tasker

#### AFL-NFL 1960-1984 ALL-STAR TEAM

Chosen by the Hall of Fame Selection Committee in 1985.

Offense

Quarterback Johnny Unitas Running Back Jim Brown O.J. Simpson Running Back Wide Receiver Lance Alworth Wide Receiver Raymond Berry Tight End Kellen Winslow Forrest Gregg Tackle Tackle Ron Mix Jim Parker Guard Guard John Hannah Center Jim Otto

Defense

End Gino Marchetti Willie Davis End Tackle Bob Lilly Tackle Merlin Olsen Linebacker Dick Butkus Linebacker Jack Lambert Linebacker Ray Nitschke Cornerback Willie Brown Dick (Night Train) Lane Cornerback Larry Wilson Safety Safety Yale Lary

Special Teams

Punter Ray Guy Kicker Jan Stenerud Kick Returner Gale Sayers Kick Returner Rick Upchurch

Coach Don Shula
Coach Vince Lombardi



# **OFFICIAL SIGNALS**

# Official Signals



TOUCHDOWN, FIELD GOAL, or SUCCESSFUL TRY Both arms extended above head.



SAFETY Palms together above head.



FIRST DOWN

Arms pointed toward defensive team's goal.



CROWD NOISE, DEAD BALL, or NEUTRAL ZONE ESTABLISHED
One arm above head with an open hand.
With fist closed: Fourth Down.



BALL ILLEGALLY
TOUCHED, KICKED,
OR BATTED
Fingertips tap both shoulders.



Hands crisscrossed above head. San signal followed by placing one hand c top of cap: Referee's Timeout.

Same signal followed by arm swung a side: Touchback.





NO TIMEOUT or TIME
IN WITH WHISTLE
Full arm circled to simulate moving clock.



DELAY OF GAME
OFFENSE/DEFENSE or
EXCESS TIMEOUT
Folded arms.



FALSE START, ILLEGAL
FORMATION, KICKOFF OR SAFETY
KICK OUT OF BOUNDS, or KICKING
TEAM PLAYER VOLUNTARILY
OUT OF BOUNDS DURING A PUNT
Forearms rotated over and over in front of bo



PERSONAL FOUL
One wrist striking the other above head.
Same signal followed by swinging leg:
Roughing Kicker.

Same signal followed by raised arm swinging forward: Roughing Passer.

Same signal followed by grasping facemask: MAJOR Facemask.



HOLDING
Grasping one wrist, the fist clenched, in front of chest.



ILLEGAL USE OF HANDS, ARMS, OR BODY Grasping one wrist, the hand open and facing forward, in front of chest.









PENALTY REFUSED, INCOMPLETE PASS, PLAY OVER, or MISSED GOAL Hands shifted in horizontal plane.



PASS BOBBLED INBOUNDS AND CAUGHT OUT OF BOUNDS Hands up and down in front of chest (following incomplete pass signal).



ILLEGAL FORWARD PASS
One hand waved behind back followed by loss of down signal (23) when appropriate.



INTENTIONAL GROUNDING OF PASS Parallel arms waved in a diagonal plane across body. Followed by loss of downsignal (23).



INTERFERENCE WITH FORWARD PASS or FAIR CATCH Hands open and extended forward from shoulders with hands vertical.



INVALID FAIR-CATCH SIGNAL One hand waved above head.







INELIGIBLE RECEIVER
or INELIGIBLE MEMBER
OF KICKING TEAM
DOWNFIELD
Right hand touching top of cap.




ILLEGAL CONTACT
One open hand extended forward.



21
OFFSIDE, ENCROACHMENT, OF
NEUTRAL ZONE INFRACTION
Hands on hips.



ILLEGAL MOTION AT SNAP Horizontal are with one hand.



LOSS OF DOWN
Both hands held behind head.




INTERLOCKING
INTERFERENCE, PUSHING,
or HELPING RUNNER
Pushing movement of hands to front wi
arms downward.



# **OFFICIAL SIGNALS**



25 TOUCHING A FORWARD PASS OR SCRIMMAGE KICK Diagonal motion of one hand across another



UNSPORTSMANLIKE CONDUCT Arms outstretched, palms down.



# ILLEGAL BLOCK BELOW THE

WAIST, ILLEGAL CUT

Both hands striking front of thigh preceded to personal foul signal (10).

CHOP BLOCK
Both hands striking side of thighs preceded l
personal foul signal (10).

### CLIPPING

One hand striking back of calf preceded by personal foul signal (10).



ILLEGAL CRACKBACK
Strike of an open right hand against the right mid thigh preceded by personal foul signal (10).



PLAYER DISQUALIFIED Ejection signal



TRIPPING Repeated action of right foot in back of left heel.







UNCATCHABLE FORWARD PASS Palm of right hand held parallel to ground above head and moved back and forth.



ILLEGAL SUBSTITUTION,
12 MEN IN OFFENSIVE HUDDLE, or
TOO MANY MEN ON THE FIELD
Both hands on top of head.



FACEMASK Grasping motion with one har near face.



ILLEGAL SHIFT
Horizontal arcs with two hands.



RESET PLAY CLOCK— 25 SECONDS Pump one arm vertically.



RESET PLAY CLOCK— 40 SECONDS Pump two arms vertically.





This Digest of Rules of the National Football League has been prepared to aid players, fans, and members of the press, radio and television media in their understanding of the game. It is not meant to be a substitute for the official rule book. In any case of conflict between these explanations and the official rules, the rules always have precedence. In order to coordinate the information in this digest, the topics discussed generally follow the order of the rule book.

# OFFICIALS' JURISDICTIONS, POSITIONS AND DUTIES

Referee—General oversight and administration of the game, the crew leader. Gives signals for all fouls and is final authority for rule interpretations. Takes position in backfield 15 yards behind line of scrimmage on the right side of the formation behind the normal tightend position. Determines legality of movement by the quarterback and running back(s) prior to and at the snap. On running plays, based on the flow observes the front or backside blocking primarily by the center, right guard and right tackle. On pass plays, has responsibility for blocking by the right side of the offensive line and backs to his side of the field. Transitions complete concentration on quarterback as defenders approach. Primarily responsibilities to rule on are offensive holding, roughing the passer, pass or fumble by the passer, and shares responsibility with Umpire, Down Judge and Line Judge on intentional grounding. During scrimmage kicks (punts, field goals and try-kicks), Referee's position is parallel to kicker and wide. Referee has primary responsibility to rule on kicker's actions and whether any subsequent contact (to the kicker or holder) by any defender is legal. Referee will announce on microphone when each period is ended, penalties, charged team timeout, plays under review, and when two-minute warning for each half is reached.

Umpire-Primary responsibilities are similar to that of the Referee; however, the Umpire controls the game-temperament ruling on players' conduct and actions, as well as checking on their equipment. Takes position in backfield 15 yards behind line of scrimmage (opposite the Referee) on the left side of the formation behind the normal tight-end position. Prior to the snap, looks for possible false start by offensive linemen. Observes legality of contact by both offensive linemen while blocking and by defensive players while they attempt to ward off blockers. Is prepared to call rule infractions if they occur on offense or defense. On running plays, based on the flow, observes the front or backside blocking primarily by the center, left guard and left tackle. On pass plays, has responsibility for blocking by the left side of the offensive line and backs to his side of the field. Transitions complete concentration on quarterback as defenders approach from his side of the field. Primarily responsibilities to rule are offensive holding and roughing the passer, and shares responsibility with Referee, Down Judge and Line Judge on intentional grounding. On field-goal and trykick attempts, works in tandem with the Side Judge on the defensive side of the ball judging legality of interior line play.

Down Judge—Primarily responsible for ruling on offside and encroachment, and actions pertaining to the line of scrimmage prior to or at snap. Takes position on the sideline straddling the line of scrimmage. On running plays, rules on legality of blockers and defenders on the "edge," whether it is entirely a running play, a combination pass and run, or a play involving a kick. On pass plays, based on the formation, usually takes the second receiver in from the sideline to their side of the field. Down Judge's responsibility is to rule on any illegal action (illegal contact, pass interference, defensive holding) taken by defenders on that receiver moving downfield. Has full responsibility for ruling on sideline plays, e.g., pass receiver or runner in or out of bounds. Together with Referee, Down Judge is responsible for keeping track of number of downs and is in charge of mechanics of chain crew in connection with its duties. Down Judge must be prepared to assist in determining forward progress by a runner on play directed toward middle or into near side zone, and then signal Referee or Umpire what forward point ball has reached. Also assists Referee with intentional grounding.

Line Judge-Near identical to that of the Down Judge, straddles line of scrimmage on the opposite side of the field. Primarily responsible for ruling on offside and encroachment, and actions pertaining to the line of scrimmage prior to or at snap. Takes position on the sideline straddling the line of scrimmage. On running plays, rules on legality of blockers and defenders on the "edge," whether it is entirely a running play, a combination pass and run, or a play involving a kick. On pass plays, based on the formation, usually takes the second receiver in from the sideline to their side of the field. Line Judge's responsibility is to rule on any illegal action (illegal contact, pass interference, defensive holding) taken by defenders on that receiver moving downfield. Has full responsibility for ruling on sideline plays, e.g., pass receiver or runner in or out of bounds. Line Judge must be prepared to assist in determining forward progress by a runner on play directed toward middle or into near side zone, and then signal Referee or Umpire what forward point ball has reached. Also assists Referee with intentional grounding. During punting situations, Line Judge remains at line of scrimmage to be sure that only end men move downfield until kick has been made. Also rules whether kick crossed line and then observes action by members of kicking team who are moving downfield to cover

Field Judge—Operates on same side of field as Line Judge, 25-plus yards deep. Keys on widest receiver on near side. Concentrates on path of this receiver, observing legality of his potential block(s) or of actions taken against him. Responsibility is to rule on any illegal action (illegal contact, pass interference, defensive holding) taken by defenders on that receiver moving downfield. Has full responsibility for ruling on sideline plays, e.g., pass receiver or runner in or out of bounds. Has primary responsibility to make decisions involving sideline on near side of field, e.g., pass receiver or runner in or out of bounds. Field Judge makes decisions involving catching, recovery or illegal touching of a loose ball beyond line of scrimmage. Rules on plays involving pass receiver, including legality of catch or pass interference. Assists in covering actions of runner, including blocks by teammates and that of defenders. Rules on blocking during punt returns and, together with Back Judge, rules whether field-goal and try-kick attempts are successful.

Side Judge—Operates on same side of field as Down Judge, 25-plus yards deep. Keeps time of game as backup for official clock operator. However, should official clock malfunction or be operated improperly, time kept by Side Judge is official. Keys on widest receiver on near side. Concentrates on path of this receiver, observing legality of his potential block(s) or of actions taken against him. Responsibility is to rule on any illegal action (illegal contact, pass interference, defensive holding) taken by defenders on that receiver moving downfield. Has primary responsibility to make decisions involving sideline on near side of field, e.g., pass receiver or runner in or out of bounds. Side Judge will advise Referee when time has expired at end of each period. Side Judge makes decisions involving catching, recovery or illegal touching of loose ball beyond line of scrimmage. Rules on plays involving pass receiver, including legality of catch or pass interference. Assists in covering actions of runner, including blocks by teammates and that of defenders, and rules on blocking during punt returns. On field goals and try-kick attempts, becomes second umpire.

Back Judge—Takes position 30 yards downfield. In general, stays between the hash marks. At the snap, starts on the interior-line play with emphasis on defensive holding at the line of scrimmage and offensive holding at or beyond when a running play is presented. On passing plays, depending on the formation, may have a running back through the line of scrimmage, the third receiver in from the sideline on multiple-receiver formations, or immediately transitioning to the greatest threat of action downfield with an inside-out look. Responsibility is to rule on any illegal action (illegal contact, pass interference, defensive holding) taken by defenders on an assigner receiver moving downfield. Makes decisions involving catching, recovery or illegal touching of loose ball beyond line of scrimmage. Is responsible to rule on plays involving end line. Calls kick-catch







interference, fair-catch infractions and blocking during kick returns. Also, together with Field Judge, rules whether field-goal and try-kick attempts are successful. Back Judge times interval between plays on 40/25-second clock as well as intermission between two periods of each half

#### **DEFINITIONS**

- Chucking: Warding off an opponent who is in front of a defender by contacting him with a quick extension of arm or arms, followed by the return of arm(s) to a flexed position, thereby breaking the original contact.
- Clipping: Throwing the body across the back of an opponent's leg or hitting him from the back below the waist after approaching him from behind unless the opponent is a runner or the contact is above the knee in close-line play.
- 3. Close-Line Play: The area between the positions normally occupied by the offensive tackles, extending 3 yards on each side of the line of scrimmage. It is legal to clip above the knee in close-line play, provided the blocker was not lined up more than one position from a defender who is responding to the flow of the play away from him.
- 4. Crackback: Offensive players who take or move to a position more than 2 yards laterally outside an offensive tackle, or a player who is in motion at the snap, may not block an opponent below the waist if the blocker is moving toward the position where the ball was snapped from. The recipient of a crackback block is also considered a defenseless player and is protected from hits to the body with the crown or forehead/hairline parts of the helmet and hits to the head or neck area.
- 5. Dead Ball: Ball not in play.
- 6. **Double Foul**: A foul by each team during the same down.
- Down: The period of action that starts when the ball is put in play and ends when it is dead.
- Encroachment: When a defensive player enters the neutral zone and makes contact with an opponent before the ball is snapped.
- Fair Catch: An unhindered catch of a kick by a member of the receiving team who must raise one arm a full length above his head and wave his arm from side to side while the kick is in flight.
- 10. Foul: Any violation of a playing rule.
- 11. Free Kick: A kickoff or safety kick that puts the ball in play to start a free-kick down. A kickoff puts the ball in play at the start of each half, after a try, and after a successful field goal. A dropkick or placekick may be used for a kickoff. A safety kick puts the ball in play after a safety. A placekick, dropkick or punt may be used for a safety kick. A tee cannot be used on a safety kick.
- 12. Fumble: The unintentional loss of player possession of the ball.
- Game Clock: Scoreboard game clock.
- 14. **Impetus**: The action of a player that gives momentum to the ball and sends it into the end zone.
- 15. Live Ball: A ball legally free-kicked or snapped. It continues in play until the down ends.
- 16. Loose Ball: A live ball not in possession of any player.
- 17. Muff: The touching of a loose ball by a player in an unsuccessful attempt to obtain possession.
- 18. Neutral Zone: The space between the forward and backward points of the ball. The offensive team and defensive team must remain behind the line of scrimmage. Exception: The offensive player who snaps the ball.
- Offside: A player is offside when any part of his body is beyond the scrimmage or free-kick line when the ball is snapped or kicked. Exception: Snapper, holder of placekick, or kicker.
- 20. Overtime: The continuation of a tied preseason, regular-season or postseason game in order to decide a winner. Each team must have the opportunity to possess the ball, unless a touchdown or safety is scored on the opening possession by either team in a regular-season game.
- 21. Own Goal: The goal a team is defending.

- 22. Play Clock: 40/25-second clock.
- 23. Pocket Area: Applies to the area normally occupied by the offensive tackles. Pocket extends longitudinally behind line back to offensive team's own end line. The definition of the pocket area is for every play that covers intentional grounding, illegal contact and an illegal cut block.
- 24. Possession of a Pass: To gain possession of a loose ball that has been caught, intercepted or recovered, a player (a) must have complete control of the ball with his hands or arms and (b) have both feet or any other part of his body, other than his hands, completely on the ground inbounds, and, after (a) and (b) have been fulfilled, perform any act common to the game (e.g., tuck the ball away, extend it toward or over the goal line or the line to gain, take an additional step, turn upfield or avoid or ward off an opponent). It is not necessary that he commit such act, provided that he maintains control of the ball long enough to do so. This rule applies in the field of play, at the sideline and in end zone.
- 25. Post-Possession Foul: A foul by the receiving team that occurs after a ball is legally kicked from scrimmage but before the receiving team establishes possession. The ball must cross the line of scrimmage and the receiving team must possess and keep the ball throughout the down.
- Punt: A kick made when a player drops the ball and kicks it while it is in flight.
- Safety: The situation in which the ball is dead on or behind a team's own goal line if the impetus comes from a player on that team. Two points are scored for the opposing team.
- 28. **Shift**: The movement of two or more offensive players at the same time before the snap.
- Striking: The act of swinging, clubbing or propelling the arm or forearm in contacting an opponent.
- 30. Touchback: When a ball is dead on or behind a team's own goal line, provided the impetus came from an opponent and provided it is not a touchdown or a missed field-goal attempt when the ball was kicked outside the 20-yard line.
- Touchdown: When any part of the ball, legally in possession of a player inbounds, breaks the plane of the opponent's goal line, provided it is not a touchback.
- Unsportsmanlike Conduct: Any act contrary to the generally understood principles of sportsmanship.

#### **SUMMARY OF PENALTIES**

#### Automatic First Down

Awarded to offensive team on all defensive fouls with these exceptions:

- (a) Offside
- (b) Encroachment
- (c) Delay of game
- (d) Illegal substitution
- (e) Excessive timeout(s)
- (f) Neutral-zone infraction
- (g) Running into the kicker
- (h) More than 11 players on the field at the snap or in the formation
- (i) Illegal formation—defense

### 5 Yards

- Defensive holding or defensive illegal use of hands (automatic first down)
- Delay of game (offense or defense)
- Delay of kickoff
- 4. Encroachment
- 5. Excessive timeouts
- 6. False start
- 7. Illegal formation (offense or defense)
- 3. Illegal shift
- 9. Illegal motion
- 10. Illegal substitution
- 11. Invalid fair-catch signal
- 12. More than 11 players on the field at the snap or in the formation for either team



## -

### **DIGEST OF RULES**

- Offside
- 14. Running into kicker
- 15. Player out of bounds at snap
- Ineligible member(s) of kicking team going beyond line of scrimmage before ball is kicked
- 17. Failure to report change of eligibility
- 18. Neutral-zone infraction
- 19. Ineligible player downfield during passing down
- 20. Forward pass touched intentionally or is caught by an originally ineligible player
- 21. Kicking-team player voluntarily out of bounds during a punt
- 22. Twelve men in huddle

#### 10 Yards

- 1. Offensive pass interference
- 2. Holding, illegal use of hands, arms or body by offense
- 3. Aiding the runner by pulling him forward
- 4. Illegal batting or punching a loose ball
- 5. Illegal block above the waist

#### 15 Yards

- 1. Chop block
- 2. Clipping
- Fair-catch interference
- 4. Illegal crackback block by offense
- Late hit
- 6. Roughing the kicker
- Roughing the passer
- Twisting, turning, pulling or controlling an opponent by facemask
- 9. Unnecessary roughness
- 10. Unsportsmanlike conduct
- 11. Delay of game at start of either half
- Illegal low block
- 13. Illegal hit on a defenseless player
- 14. Illegal use of helmet
- A punter, placekicker or holder who simulates being roughed by a defensive player
- Leaping
- 17. Leverage
- 18. Any player who removes his helmet after a play while on the
- 19. Taunting
- 20. Illegal peel-back block
- 21. Illegal cut
- 22. Illegal blindside block
- 23. Tripping by a member of either team

#### Loss of Down

Forward pass is first touched by eligible receiver who has gone out of bounds and returned.

### 5 Yards and Loss of Down (Combination Penalty)

- 1. Forward pass thrown from beyond line of scrimmage
- Second forward pass from behind the line
- Forward pass thrown from behind line of scrimmage after ball has been beyond it
- Punt, dropkick or placekick that is kicked from beyond the line
  of scrimmage or not from scrimmage, or for a second kick from
  behind the line after the ball has crossed the line
- Handing the ball forward beyond the line of scrimmage or to an ineligible receiver behind the line of scrimmage

### 10 Yards and Loss of Down (Combination Penalty)

- Intentional grounding of forward pass (safety if passer is in own end zone). If foul occurs more than 10 yards behind line or more than half the distance to the goal line, play results in a loss of down at spot of foul.
- 2. Illegally batting or kicking a loose ball.

#### 15 Yards and Loss of Coin Toss Option

- Team's late arrival on the field prior to scheduled kickoff
- Captains not appearing for coin toss

### 15 Yards (and disqualification if flagrant)

- 1. Striking an opponent with fist
- 2. Kicking or kneeing opponent
- Striking opponent to head or neck with forearm, elbow or hands, whether or not the initial contact is made below the neck area
- 4. Roughing kicker
- Roughing passer
- 6. Malicious unnecessary roughness
- 7. Unsportsmanlike conduct
- 8. Palpably unfair act (distance penalty determined by the Referee after consultation with other officials)

#### 15 Yards and Automatic Disqualification

- 1. Using a helmet (not worn) as a weapon
- 2. Striking or purposely shoving a game official

### Suspension from Game for One Down

Illegal equipment (player may return after one down when legally equipped)

### Touchdown Awarded (Palpably Unfair Act)

When Referee determines a palpably unfair act deprived a team of a touchdown (i.e., player comes off bench and tackles runner apparently en route to touchdown)

#### **FIELD**

- Sidelines and end lines are out of bounds. The goal line is actually in the end zone. A player with the ball in his possession scores when the ball breaks the plane of the opponent's goal line.
- 2. The field is rimmed by a white border, six feet wide, along the sidelines. All of this is out of bounds.
- The hash marks (inbound lines) are 70 feet, nine inches from each sideline.
- 4. Goal posts must be single-standard type, offset from the end line and painted saturn yellow or lime yellow. The goal posts must be 18 feet, six inches wide and the top face of the crossbar must be 10 feet above the ground. Vertical posts extend at least 30 feet above the crossbar. A ribbon 4-inches-by-42-inches long is to be attached to the top of each post. The actual goal is the plane extending indefinitely above the crossbar and between the outer edges of the posts.
- The field is 360 feet long and 160 feet wide. The end zones are 30 feet deep. The line used in try attempts is 2 yards out from the goal line.
- Chain crew members and ball crew must be uniformly identifiable.
- All clubs must use standardized sideline markers. Pylons must be used for goal-line and end-line markings.
- End-zone markers and club identification at 50-yard line must be approved by the Commissioner to avoid any confusion as to delineation of goal lines, sidelines and end lines.
- The playing surface must be a League-approved shade of green.

#### BAL

Each team will make 24 (12 primary and 12 backup) approved footballs available for all games. In addition, six (6) specially marked balls only for kicking plays will be available in all stadiums.

### **COIN TOSS**

 The toss of coin will take place within three minutes of kickoff in the center of the field. The toss will be called by the visiting captain before the coin is flipped. Unless the winner of the toss defers his choice to the second half, he must choose one of two

2023 NFL Record & Fact Book





privileges and the loser is given the other: The two privileges:

- (a) Receive or kick
- (b) Goal his team will defend
- Immediately prior to start of second half, the captains of both teams must inform the officials of their respective choices. The loser of the original coin toss gets first choice.

#### **TIMING**

- The stadium game clock is official. In case it stops or is operating incorrectly, Side Judge takes over the official timing on the field.
- Each period is 15 minutes. The intermission between the periods is two minutes. Halftime is 13 minutes, unless otherwise specified.
- On charged team timeouts, the Back Judge starts watch and blows whistle after two minutes and 20 seconds, unless television does not utilize the time for commercial. In this case the length of the timeout is reduced to 30 seconds.
- Referee may allow necessary time to attend to an injured player or repair legal player equipment.
- Each team is allowed three timeouts each half.
- Time between plays will be 40 seconds from the end of a given play until the snap of the ball for the next play, or a 25-second interval after certain administrative stoppages and game delays. If the Play Clock is stopped prior to the snap for any reason while time is in, after the stoppage has concluded, the time remaining on the Play Clock shall be the same as when it stopped, unless: (a) the stoppage has been for a charged team timeout, the two-minute warning, the expiration of a period or a penalty enforcement, in which case the play clock shall be reset to 25 seconds; (b) the stoppage has been for an Instant Replay review that results in a reversal, in which case the Play Clock shall be reset to 40 seconds, unless another rule requires otherwise; (c) the stoppage has been for an excess timeout while time is in that is charged to the defense, in which case the Play Clock shall be reset to 40 seconds; or (d) fewer than 10 seconds remain on the Play Clock, in which case it shall be reset to 10 seconds
- Clock will start running when ball is snapped following all changes of team possession.
- With the exception of the last two minutes of the first half and the last five minutes of the second half, the game clock will be restarted on the Referee's ready signal when a ball carrier goes out of bounds on a play from scrimmage or after enforcement of a penalty, if appropriate.
- Consecutive team timeouts can be taken by opposing teams but the length of the second timeout will be reduced to 30 seconds.

#### OVERTIME

If the score is tied at the end of the regulation playing time of all regularseason and postseason NFL games, a system of modified suddendeath overtime shall be in effect, pursuant to the following.

- At the end of regulation playing time, the Referee shall immediately toss a coin at the center of the field, in accordance with rules pertaining to a usual pregame toss. The visiting team captain is to again call the toss.
- Following an intermission of no more than three minutes after the end of the regular game, the extra period shall commence.
- All replay reviews will be initiated by the Replay Official. Coaches' challenges will not be allowed.

### Key overtime definitions:

- Possession: A player is in possession when he is in firm grip and control of the ball inbounds. The defense gains possession when it catches, intercepts or recovers a loose ball.
- Opportunity to Possess: The opportunity to possess applies only during kicking plays. A kickoff is the opportunity to possess for the receiving team. If the kicking team legally recovers the kick, the receiving team is considered to have had its

opportunity. A punt or field-goal attempt that crosses the line of scrimmage and is muffed by the receiving team is considered to be an opportunity to possess for the receiving team. Normal touching rules by the kicking team apply.

#### The following shall apply to overtime games in the regular season:

- There shall be a maximum of one 10-minute period, even if the second team has not had an opportunity to possess the ball or if its initial possession has not ended. If the score is tied at the end of the period, the game shall result in a tie.
- Each team shall be entitled to two timeouts, and if there is an excess timeout, the usual rules shall apply. The general provisions for the fourth quarter of a game, including timing, shall apply.
- 3. Both teams must have the opportunity to possess the ball once during the extra period, unless the team that receives the opening kickoff scores a touchdown on its initial possession, in which case it is the winner, or if the team kicking off to start the overtime period scores a safety on the receiving team's initial possession, in which case the team that kicked off is the winner.
- If the team that possesses the ball first does not score on its initial possession, the team next scoring by any method shall be the winner.
- If the team that possesses the ball first scores a field goal on its initial possession, the other team (the second team) shall have the opportunity to possess the ball.

#### The following shall apply to overtime games in the postseason:

- Both teams must have the opportunity to possess the ball at least once, unless the team kicking off to start the overtime period scores a safety on the receiving team's initial possession, in which case the team that kicked off is the winner.
- If the score is tied at the end of a 15-minute overtime period, or
  if the second team's initial possession has not ended, another
  overtime period will begin, and play will continue, regardless of
  how many 15-minute periods are necessary.
- Between each overtime period, there shall be a two-minute intermission, but there shall be no halfitime intermission after the second period. At the beginning of the third overtime period, the captain who lost the coin toss prior to the first overtime period shall have the first choice, unless the team that won the coin toss deferred.
- At the end of the first and third extra periods, teams must change goals.
- Each team is entitled to three timeouts during a half. If there is an excess timeout, the usual rules shall apply.
- At the end of a second overtime period, timing rules shall apply as at the end of the first half. At the end of a fourth overtime period, timing rules shall apply as at the end of the fourth quarter.

### Timing in Final Two Minutes of Each Half

- 1. A fourth timeout is granted for an injured player. If the clock was running and an excess timeout is charged against the team with possession of the ball, the ball will not be put in play until the time on the Game Clock has been reduced by 10 seconds, if the defense so chooses. All subsequent timeouts charged to the offense will be penalized 5 yards and, if the clock was running, 10 seconds will also be run off. The half or game will end if 10 seconds or less remain on the Game Clock when this rule is invoked. The defense is not subject to the 10-second-runoff rule, but all other rules regarding excess timeouts apply. In addition, if an excess timeout is charged to the defense, the Play Clock will be reset to 40 seconds.
- 2. If the offense commits a foul in an attempt to conserve time inside of two minutes of either half, the result is a 10-second runoff. If it is by the defense, the Play Clock is reset to 40 seconds. The offense could authorize an unused timeout and not have a 10-second runoff. If either team chooses to use a timeout, the clock starts on the snap.





- If the defensive team is out of timeouts and commits a foul prior to the snap while time is in during the final 40/25 seconds of either half, the half is over, unless the offense chooses to have the Game Clock start on the snap.
- Fouls that occur in the last five minutes of the fourth quarter as well as the last two minutes of the first half will result in the clock starting on the snap. Exception: Conserving-time fouls and actions in No. 2 above.

### **UNIFORM NUMBERS BY POSITION**

All players must wear numerals on their jerseys according to their positions: Quarterbacks 0-19; kickers and punters 0-49 and 90-99; defensive backs 0-49; running backs, fullbacks, tight ends, H-backs and wide receivers 0-49 and 80-89; offensive linemen 50-79; defensive linemen 50-79 and 90-99: linebackers 0-59 and 90-99.

### TRY

- After a touchdown, the scoring team is allowed a try during one scrimmage down. The ball may be spotted anywhere between the inbounds lines, 15 yards from the defensive team's goal line for a try-kick and 2 yards from the goal line for a try by pass or run. The successful conversion counts one point by kick or safety, two points for successful conversion by touchdown.
- Any distance penalty for fouls committed by the defense which prevent the try from being attempted can be enforced on the succeeding try or succeeding kickoff. Any foul committed on a successful try will result in a distance penalty being assessed on the ensuing kickoff.
- Only the fumbling player can recover and advance a fumble during a try.

#### **PLAYERS-SUBSTITUTIONS**

- Each team is permitted 11 men on the field at the snap or during any free kick.
- Unlimited substitution is permitted. However, players may enter the field only when the ball is dead. Players who have been substituted for are not permitted to linger on the field. Such lingering will be interpreted as unsportsmanlike conduct.
- Players leaving the game must be out of bounds on their own side, clearing the field between the end lines, before a snap or free kick. If player crosses end line leaving field, it is an illegal substitution (5-yard penalty).
- Offensive substitutes who remain in the game must move onto the field as far as the inside-of-the-field numerals before moving to a wide position.
- 5. With the exception of the last two minutes of either half, the offensive team, while in the process of substitution or simulated substitution, is prohibited from rushing quickly to the line and snapping the ball with the obvious attempt to cause a defensive foul; i.e., too many men on the field.
- 6. There never can be 12-or-more players in the offensive huddle.

### KICKOFF

- The kickoff shall be from the kicking team's 35-yard line at the start of each half and after a field goal and try. A kickoff is one type of free kick.
- A one-inch tee may be used (no tee permitted for field-goal or try-attempt kick) on a kickoff. The ball is put in play by a placekick.
- A kickoff may not score a field goal.
- 4. A kickoff is illegal unless it travels 10 yards or is first touched by the receiving team. Once the ball is touched by the receiving team or has gone 10 yards, it is a free ball. Receivers may recover and advance. Kicking team may recover but not advance unless receiver had possession and lost the ball.
- When a kickoff goes out of bounds between the goal lines without being touched by the receiving team, the ball belongs to the receivers 25 yards from the spot of the kick or at the out-ofbounds snot
- 5. When the kicking team illegally touches a kickoff, the receiving

- team may elect to take possession of the ball at the spot of illegal touch.
- When a kickoff goes out of bounds between the goal lines and is touched last by receiving team, it is receivers' ball at out-ofbounds spot.
- After the ball has been made ready for play, kicking-team players (Team A) other than the kicker must be lined up no more than 5 yards behind their restraining line.

#### **SAFETY KICK**

- In addition to a kickoff, the other free kick is a kick after a safety (safety kick). A punt may be used. (A punt may not be used on a kickoff.)
- On a safety kick, the team scored upon puts the ball in play by a punt or placekick without a tee. A field goal cannot be scored on a free kick following a safety, even if a series of penalties place team in position. (A field goal can be scored only on a play from scrimmage or a free kick after a fair catch.)

#### **FAIR-CATCH KICK**

After a fair catch is made, or is awarded as the result of fair-catch interference, the receiving team has the option of putting the ball in play by either a:

- Fair-catch kick (drop kick or placekick without a tee) from the spot of the catch (or the succeeding spot after enforcement of any applicable penalties or rule) (3-10 and 11-4-3), or
- Snap from the spot of the catch (or the succeeding spot after enforcement of any applicable penalties), unless a player on the receiving team makes a fair catch of a free kick behind the receiving team's 25-yard line, in which case the ball will be put in play at the receiving team's 25-yard line.

#### **FIELD GOAL**

All field goals attempted (kicked) and missed from beyond the 20-yard line will result in the defensive team taking possession of the ball at the spot of the kick provided that the ball is untouched by the receivers beyond the line of scrimmage. On any field goal attempted and missed from inside the 20-yard line, ball will revert to defensive team at the 20-yard line, again provided that the ball is untouched by the receivers beyond the line of scrimmage.

#### SAFETY

The important factor in a safety is impetus. Two points are scored for the opposing team when the ball is dead on or behind a team's own goal line if the impetus came from a player on that team.

#### Examples of Safety:

- (a) Blocked punt goes out of kicking team's end zone. Impetus was provided by punting team. The block only changes direction of ball, not impetus.
- (b) Ball carrier retreats from field of play into his own end zone and is downed. Ball carrier provides impetus.
- (c) Offensive team commits a foul and spot of enforcement is behind its own goal line.
- (d) Player on receiving team muffs punt and, trying to get ball, forces or illegally kicks (creating new impetus) it into end zone where it goes out of the end zone or is recovered and downed by a member of the receiving team in the end zone. (To create new impetus, the ball must be at rest or nearly at rest.)

### Examples of Non-Safety:

- (a) Player intercepts a pass or catches or recovers a fumble, backward pass, scrimmage kick or free kick with both feet inbounds in the field of play and his momentum carries him into his own end zone where he is downed. Ball is put in play at spot where the player gained possession, if the ball is declared dead in his team's possession in the end zone.
- (b) Player intercepts a pass in his own end zone and is downed in the end zone, even after running in the end zone. Impetus came from passing team, not from defense (touchback).

2023 NFL Record & Fact Book





(c) Player passes from behind his own goal line. Opponent bats down ball in end zone (incomplete pass).

#### **MEASURING**

The forward point of the ball is used when measuring.

### **POSITION OF PLAYERS AT SNAP**

- 1. Offensive team must have at least seven players on line.
- Offensive players, not on line, must be at least 1 yard back at snap. (Exception: player who takes snap.)
- No interior lineman may move abruptly after taking or simulating a three-point stance.
- 4. No player of either team may be in the neutral zone at the snap.
- No player of offensive team may charge or move abruptly after assuming set position.
- 6. If a player changes his eligibility, the Referee must alert the defensive captain after player has reported to him.
- All players of offensive team must be stationary at snap, except one back who may be in motion parallel to line of scrimmage or backward (not forward).
- After a shift or huddle all players on offensive team must come to an absolute stop for at least one second with no movement of hands, feet, head or swaying of body.
- 9. Offensive linemen are permitted to interlock legs.
- Quarterbacks, whether under center or in a shotgun formation, can be called for a false-start penalty (5 yards) if their actions are judged to be an obvious attempt to draw an opponent offside.

#### **USE OF HANDS, ARMS AND BODY**

- A player of either team may block (obstruct or impede) an opponent at any time, provided that the act is not:
  - (a) pass interference
  - (b) illegal contact
  - (c) fair-catch interference
  - (d) clipping against a non-runner
  - (e) an illegal chop block
  - (f) an illegal crackback block
  - (g) an illegal low block
  - (h) unnecessary roughness
  - (i) roughing a passer
  - (j) an illegal cut block
  - (k) roughing a kicker
  - (I) offensive or defensive holding
  - (m) illegal use of hands
  - (n) tripping (including the runner)
  - (o) an illegal block in the back above the waist
  - (p) an illegal peel-back block
  - (q) an illegal blindside block
- An offensive player cannot obstruct or impede an opponent by grasping him with his hands or encircling any part of a defender's body with his arms, except in the following situations:
  - If he is a runner. A runner may ward off opponents with his hands and arms. He also may lay his hand on a teammate or push him into an opponent, but he may not grasp or hold on to a teammate;
  - (b) During a loose ball. An offensive player may use his hands/arms legally to block or otherwise push or pull an opponent out of the way in a personal attempt to recover the ball. See specific fumble, pass or kick rules;
  - (c) During a kick. A kicking-team player may use his hands/arms to ward off or to push or pull aside a receiver who is legally or illegally attempting to obstruct his attempt to proceed downfield; or
  - (d) During a legal block.
- An offensive player is permitted to block an opponent by contacting him with his head, shoulders, hands and/or outer

- surface of the forearm, or with any other part of his body.
- 4. A blocker may use his arms, or open or closed hands, to contact an opponent on or outside the opponent's frame (the body of an opponent below the neck that is presented to the blocker). If a blocker's arms or hands are outside an opponent's frame, it is a foul if the blocker materially restricts him. The blocker immediately must work to bring his hands inside the opponent's frame and, as the play develops, the blocker is permitted to work for and maintain his position against an opponent, provided that he does not illegally clip or illegally push from behind
- An offensive blocker cannot:
  - (a) Thrust his hands forward above the frame of an opponent to contact him on the neck, face, or head (Note: contact in close line play that is not prolonged and sustained is not a foul):
  - (b) Charge or fall into the back of an opponent above the waist, or use his hands or arms to push an opponent from behind in a manner that affects his movement, except in close line play (the guideline for officials to use for illegal use of hands in the back above the waist is: if either hand is on the back, it is a foul; if both hands are on the opponent's side, it is not a foul); Note: The prohibition applies to a player of the kicking team while the ball is in flight during a scrimmage kick.
  - (c) Use his hands or arms to materially restrict an opponent or alter the defender's path or angle of pursuit. Material restrictions include but are not limited to:
    - (i) grabbing or tackling an opponent;
    - (ii) hooking, jerking, twisting or turning him; or
    - (iii) pulling him to the ground.
- 6. No offensive player may:
  - (a) Pull a runner in any direction at any time;
  - Use interlocking interference, by grasping a teammate or by using his hands or arms to encircle the body of a teammate;
  - (c) Trip an opponent; or
  - (d) Push or throw his body against a teammate to aid him in an attempt to obstruct an opponent or to recover a loose hall
- 7. Blocking Notes:
  - (a) When a defensive player is held by an offensive player during the following situations, Offensive Holding will not be called:
    - (i) If the runner is being tackled simultaneously by another defensive player;
    - (ii) If the runner simultaneously goes out of bounds;
    - (iii) If a fair catch is made simultaneously;
    - (iv) If the action clearly occurs after a forward pass has been thrown to a receiver beyond the line of scrimmage;
    - (v) If the action occurs away from the point of attack and is not within close line play;
    - (vi) If a free kick results in a touchback;
    - (vii) If a scrimmage kick simultaneously becomes a touchback;
    - (viii) If the action is part of a double-team block; Exception: Holding will be called if the opponent is pulled to the ground by one or both of the blockers. (ix) If, during a defensive charge, a defensive player uses a rip technique that puts an offensive player in a position that would normally be holding.
    - Exception: Holding will be called if the defender's feet are taken away from him by the offensive player's action.
  - (b) If a blocker falls on or pushes down a defender whose momentum is carrying him to the ground, Offensive Holding will not be called unless the blocker prevents





- the defender from rising from the ground.
- (c) If the official has not seen the entire action that sends a defender to the ground, Offensive Holding will not be called
- A defensive player may not tackle or hold any opponent other than a runner. Otherwise, he may use his hands, arms or body only:
  - To defend or protect himself against an obstructing opponent. Exception: An eligible receiver is considered to be an obstructing opponent ONLY to a point 5 yards beyond the line of scrimmage unless the player who receives the snap clearly demonstrates no further intention to pass the ball. Within this 5-yard zone, a defensive player may chuck an eligible player in front of him. A defensive player is allowed to maintain continuous and unbroken contact within the 5-yard zone until a point when the receiver is even with the defender. The defensive player cannot use his hands or arms to push from behind, hang onto or encircle an eligible receiver in a manner that restricts movement as the play develops. Beyond this 5-yard limitation, a defender may use his hands or arms only to defend or protect himself against impending contact caused by a receiver. In such reaction, the defender may not contact a receiver who attempts to take a path to evade him.
  - To push or pull opponent in actual attempt to get at or tackle runner;
  - To push or pull opponent out of the way in a legal attempt to recover a loose ball;
  - (d) During a legal block on an opponent who is not an eliqible pass receiver;
  - the When legally blocking an eligible pass receiver above the waist. Exception: Eligible receivers lined up within 2 yards of the tackle, whether on or immediately behind the line, may be blocked below the waist at or behind the line of scrimmage. NO eligible receiver may be blocked below the waist after he goes beyond the line (fillegal cut). Note: Once the quarterback hands off, is tackled, throws a forward or backward pass, loses possession of the ball by a fumble or mufithat hits the ground, or if the quarterback leaves the pocket area, the restrictions (illegal chuck, illegal cut) on the defensive team relative to offensive receivers will end.
- 9. An offensive player who lines up more than 2 yards outside his own tackle or a player who, at the snap, is in a backfield position and subsequently takes a position more than 2 yards outside a tackle may not contact an opponent below the waist if the blocker is moving toward the ball and if contact is made within an area 5 yards on either side of the line (crackback).
- 10. A defensive player may not contact an opponent above the shoulders with the palm of his hand except to ward him off on the line. This exception is permitted only if it is not a repeated act against the same opponent during any one contact. In all other cases the palms may be used on head, neck or face only to ward off or push an opponent in legal attempt to get at the ball.
- 11. Any offensive player who pretends to possess the ball or to whom a teammate pretends to give the ball may be tackled provided he is crossing the line of scrimmage between the tackles of a normal tight offensive line.
- 12. A player may not bat or punch:
  - A loose ball (in field of play) toward his opponent's goal line or in any direction in either end zone; or
  - (b) A ball in player possession. Note: If there is any question as to whether a defender is stripping or batting a ball in player possession, the official(s) will rule the action as a legal act (stripping the ball). Exception: To bat or punch rule (a forward pass may be batted, lipped or deflected

- in any direction by an eligible player at any time). Note: A pass in flight that is controlled or caught before receiver's two feet are down may only be thrown backward. If it is thrown forward, it's considered an illegal bat.
- No player may deliberately kick any ball except as a punt, dropkick or placekick.
- 14. Blocking below the waist—Blocks below the waist are prohibited in the following situations:
  - (a) By players of either team after a change of possession;
  - (b) By players of the kicking team after a free kick, safety kick, fair-catch kick, punt, field-goal attempt, or try kick;
  - (c) By players of the receiving team during a down in which there is a free kick, safety kick, fair-catch kick, punt, field-goal attempt, or try kick; or
  - (d) By players of either team during a scrimmage down prior to a change of possession unless the contact occurs in the tight-end box. Note: Players are prohibited from initiating contact below the waist of an opponent outside the tight-end box, except against a runner or a player who is attempting to catch a forward or backward pass. Note: The following blocking restrictions may result in a foul even if they occur in the tight-end box: Clipping, peel-back block, chop block, crackback block. Penalty for illegally blocking below the waist: Loss of 15 yards.

### FORWARD PASS

- 1. A forward pass may be touched or caught by any eligible receiver. All members of the defensive team are eligible. Eligible receivers on the offensive team are players on either end of line (provided they either have the numbers of eligible players or have legally reported) or players at least 1 yard behind the line at the snap. A T-formation quarterback is not eligible to receive a forward pass during a play from scrimmage. Exception: T-formation quarterback becomes eligible if pass is previously touched by an eligible player.
- An offensive team may make only one forward pass from behind the line of scrimmage during a scrimmage down (loss of 5 yards and loss of down).
- The passer must be behind the line of scrimmage (loss of down and 5 yards, enforced from the spot of pass).
- 4. Any eligible offensive player may catch a forward pass. If a pass is touched by one eligible offensive player and touched or caught by a second eligible offensive player, pass completion is legal. Further, all offensive players become eligible once a pass is touched by an eligible receiver or any defensive player.
- 5. The rules concerning a forward pass and ineligible receivers:

  (a) If hall is touched intentionally or caught by an original
  - (a) If ball is touched intentionally or caught by an originally ineligible player: Loss of 5 yards.
  - (b) If ineligible receiver is illegally downfield: Loss of 5 yards.
  - (c) If ball is first touched (intentionally or accidentally) or caught by eligible receiver who had gone out of bounds on his own or had been legally forced out of bounds beyond the line: Loss of down.
- The player who first controls and continues to maintain control of a pass will be awarded the ball even though his opponent later establishes joint control of the ball.
- Any forward pass becomes incomplete and ball is dead if:
  - (a) Pass hits the ground inbounds; or
  - (b) Pass hits out of bounds.
- 8. A forward pass is complete when a receiver (a) secures control of the ball, (b) clearly touches the ground inbounds with both feet or with any part of his body other than his hands and, after (a) and (b) have been fulfilled, perform any act common to the game (e.g., tuck the ball away, extend it toward or over the goal line or the line to gain, take an additional step, turn upfield, or





- avoid or ward off an opponent). It is not necessary that he commit such act, provided that he maintains control of the ball long enough to do so. This rule applies in the field of play, at the sideline and in end zone. If there is any doubt as to whether a pass is complete or incomplete, it is always incomplete.
- If an eligible receiver is forced out by a defender illegally and returns to first touch and catch a pass, the play is regarded as a completed pass (Foul against defense), provided the receiver makes an immediate attempt to return inbounds.
- 10. If a personal foul is committed by the defense prior to the completion of a pass, the penalty is 15 yards from the spot where ball becomes dead, or from the line of scrimmage if the receiver is downed behind the line of scrimmage.

#### Intentional Grounding of Forward Pass:

- 1. Intentional grounding of a forward pass is a foul when:
  - (a) Passer is in the field of play (loss of down and 10 yards from previous spot);
  - It occurs more than 10 yards behind line, or more than half the distance to the goal line (loss of down at spot of foul); or
  - (c) Passer is in his own end zone when ball is released (safety).
- Intentional grounding will be called when a passer, facing an imminent loss of yardage due to pressure from the defense, throws a forward pass without a realistic chance of completion.
- Intentional grounding will not be called when a passer, while out
  of the pocket and facing an imminent loss of yardage, throws a
  pass that lands at or beyond the line of scrimmage, even if no
  offensive player has a realistic chance to catch the ball
  (including if the ball lands out of bounds over the sideline or end
  line).

#### Protection of Passer:

- By interpretation, a pass begins when the passer—with possession of ball—starts to bring his hand forward. Once a player brings the ball back toward his body it is no longer a forward pass. If ball strikes ground after the hand starts forward, but before he starts to bring it back to his body, play is ruled as an incomplete forward pass. If passer loses control of ball prior to his bringing his hand forward, play is ruled a fumble.
- After the ball has left a passer's hand, no defensive player may run into him after the defensive player's second foot has touched the ground. The Referee must determine whether opponent had a reasonable chance to stop his momentum during an attempt to block the pass or tackle the passer while he still had the ball.
- A rushing defender is prohibited from forcibly hitting in the knee area or below a passer who has one or both feet on the ground, even if initial contact is above the knee. It is not a foul if the defender is blocked (or fouled) into the passer and has no opportunity to avoid him.
- Officials are to blow the play dead as soon as the quarterback is clearly in the grasp and control of any tackler and a second approaching player puts his safety in jeopardy.
- No defensive player may forcibly hit the passer in the head, face or neck.

### PASS INTERFERENCE

- There shall be no interference with a forward pass thrown from behind the line. The restriction for the passing team starts with the snap. The restriction on the defensive team starts when the ball leaves the passer's hand. Both restrictions end when the ball is touched by anyone.
- The penalty for defensive pass interference is an automatic first down at the spot of the foul. If interference is in the end zone, it is first down for the offense on the defense's 1-yard line. If previous spot was inside the defense's 2-yard line, penalty is half the distance to the goal line.

- The penalty for offensive pass interference is 10 yards from the previous spot.
- İt is pass interference by either team when any player movement more than 1 yard beyond the line of scrimmage significantly hinders the progress of an eligible player's opportunity to catch the ball.
- Actions that constitute defensive pass interference include but are not limited to:
  - (a) Contact by a defender who is not playing the ball and such contact restricts the receiver's opportunity to make
  - (b) Playing through the back of a receiver in an attempt to make a play on the ball;
  - (c) Grabbing a receiver's arm(s) in such a manner that restricts his opportunity to catch a pass;
  - (d) Extending an arm across the body of a receiver, thus restricting his ability to catch a pass, regardless of whether the defender is playing the ball;
  - (e) Cutting off the path of a receiver by making contact with him without playing the ball; or
  - (f) Hooking a receiver in an attempt to get to the ball in such a manner that it causes the receiver's body to turn prior to the ball arriving.
- Actions that do not constitute defensive pass interference include but are not limited to:
  - (a) Incidental contact by a defender's hands, arms or body when both players are competing for the ball or neither player is looking for the ball (if there is any question whether contact is incidental, the ruling shall be no interference):
  - (b) Inadvertent tangling of feet when both players are playing the ball or neither player is playing the ball;
  - (c) Contact that would normally be considered pass interference, but the pass is clearly uncatchable by the involved players;
  - Laying a hand on a receiver in an attempt to make a play on the ball that does not restrict the receiver; or
  - (e) Contact by a defender who has gained position on a receiver in an attempt to catch the ball.
- Actions that constitute offensive pass interference include but are not limited to:
  - Blocking downfield by an offensive player prior to the ball being touched;
  - Initiating contact with a defender by shoving or pushing off, thus creating separation; or
  - (c) Driving through a defender who has established a position on the field.
- Actions that do not constitute offensive pass interference include but are not limited to:
  - Incidental contact by a receiver's hands, arms or body when both players are competing for the ball or neither player is looking for the ball;
  - Inadvertent tangling of feet when both players are playing the ball or neither player is playing the ball; or
  - (c) Contact that would normally be considered pass interference, but the ball is clearly uncatchable by involved players.
- Note 1: If there is any question whether player contact is incidental, the ruling should be no interference.
- Note 2: Defensive players have as much right to the path of the ball as eliqible offensive players.
- Note 3: Pass interference for both teams ends when the pass is touched.
- Note 4: There can be no pass interference at or behind the line of scrimmage, but defensive actions such as tackling or holding a receiver can still result in a 5-yard penalty for defensive holding, if accepted.





Note 5: Whenever a team presents an apparent punting formation, defensive pass interference is not to be called for action on the end man on the line of scrimmage, or an eligible receiver behind the line of scrimmage who is aligned or in motion more than 1 yard outside the end man on the line. Defensive holding, such as tackling a receiver, still can be called and result in a 5-yard penalty from the previous spot, if accepted. Offensive pass interference rules still apply.

#### IMPERMISSIBLE USE OF THE HELMET

- It is a foul if a player lowers his head and makes forcible contact
  with his helmet against an opponent or uses any part of his
  helmet or facemask to butt or make forcible contact to an
  opponent's head or neck area. These provisions do not prohibit
  incidental contact by the mask or the helmet in the course of a
  conventional tackle or block on an opponent.
- 2. The penalty is a loss of 15 yards. If the foul is by the defense, it is also an automatic first down. The player may be disqualified.

#### **BACKWARD PASS**

- Any pass not forward is regarded as a backward pass. A pass parallel to the line is a backward pass. A runner may pass backward at any time.
- A backward pass that strikes the ground can be recovered and advanced by either team.
- A backward pass caught in the air can be advanced by either team.
- A backward pass in flight may not be batted forward by an offensive player.
- 5. A direct snap from center is a backward pass.
- Throwing a backward pass out of bounds after the two-minute warning of either half is considered an illegal act to conserve time

### **FUMBLE**

- The distinction between a fumble and a muff should be kept in mind in considering rules about fumbles. A fumble is the loss of possession of the ball. A muff is the touching of a loose ball by a player in an unsuccessful attempt to obtain possession.
- 2. A fumble may be advanced by any player on either team regardless of whether recovered before or after ball hits the ground. Exception: On a play from scrimmage, if an offensive player fumbles anywhere on the field during fourth down, only the fumbling player is permitted to recover and/or advance the ball. If any player fumbles after the two-minute warning in a half, only the fumbling player is permitted to recover and/or advance the ball. If recovered by any other offensive player, the ball is dead at the spot of the fumble unless it is recovered behind the spot of the fumble. In that case, the ball is dead at the spot of recovery. Any defensive player may recover and/or advance any fumble at any time.
- A fumble that goes forward and out of bounds will return to the fumbling team at the spot of the fumble (clock will start when ball is spotted) unless the ball goes out of bounds in the opponent's end zone. In this case, it is a touchback.
- A muffed hand-to-hand snap from center is treated as a backward pass.

### KICKS FROM SCRIMMAGE

- Any kick from scrimmage must be made at or behind the line of scrimmage to be legal.
- 2. Any punt that touches a goal post is dead.
- 3. During a kick from scrimmage, only the end men, as eligible receivers on the line of scrimmage at the time of the snap, are permitted to go beyond the line before the ball is kicked. Exception: An eligible receiver who, at the snap is aligned or in motion behind the line and more than 1 yard outside the end man on his side of the line, clearly making him the outside receiver, replaces that end man as the player eligible to go

- downfield after the snap. All other members of the kicking team must remain at the line of scrimmage until the ball has been kicked.
- Any punt that is blocked and does not cross the line of scrimmage can be recovered and advanced by either team. However, if the offensive team recovers, it must make the yardage necessary for its first down to retain possession if punt was on fourth down.
- The kicking team may possess but not advance its own kick even though legal recovery is made beyond the line of scrimmage.
- A member of the receiving team may not run into or rough a kicker who kicks from behind his line unless contact is:
  - (a) Incidental to and after he had touched ball in flight;
  - (b) Caused by kicker's own motions;
  - (c) During a quick kick or a kick made after a run behind the line or after kicker recovers loose ball on the ground; or
    - d) Caused by block into kicker. The penalty for running into the kicker is 5 yards. The penalty for roughing the kicker is 15 yards, an automatic first down, and disqualification if flagrant.
- If a member of the kicking team attempting to down the ball carries the ball directly into the end zone, it is a touchback. Note—It is also a touchback if a kicking-team member touches a kicked ball:
  - (a) While in contact with the end zone;
  - (b) After contact with the end zone, but before reestablishing a position (with two feet or any body part other than the hands) in the field of play; or
  - (c) If a kicking-team player illegally touches the ball inside the receiver's 5-yard line.
- 3. For any foul by the kicking team prior to the actual change of possession, the receiving team will have the option of accepting the penalty at the previous spot and replaying the down or adding the penalty yardage on to the end of the play. Exception: Fair-catch interference, invalid fair-catch signal, interference with the opportunity, or personal foul (blocking) after a fair catch signal. These are spot fouls.
- While the ball is in the air or rolling on the ground following a punt or field-goal attempt and receiving team commits a foul before gaining possession, receiving team will retain possession and will be penalized for its foul.
- 10. It will be illegal for a defensive player to jump on or stand on any player or be picked up by a teammate or to use a hand or hands on a teammate to gain additional height in an attempt to block a kick (penalty is 15 yards, unsportsmanlike conduct).
- A punted ball remains a kicked ball until it is declared dead or in possession of either team.
- 12. Any member of the punting team may down the ball anywhere in the field of play. However, if ball is not first touched by receivers, it is a first-touch violation. The receiving team can take possession of the ball at the spot of first touching, provided no penalty is accepted on the play.
- 13. If a member of the punting team goes out of bounds, he cannot return inbounds and be the first to touch the kick. When this occurs, it is a foul for illegal touching. If the illegal touching is inside the receiver's 5-yard line, the receiving team may elect to take a touchback.
- 14. Defensive team may advance all kicks from scrimmage (including unsuccessful field goal) except those that are untouched by a receiving-team member that touch the ground, or a kicking-team player in the end zone. Rules pertaining to kicks from scrimmage apply until defensive team gains possession.





#### **FAIR CATCH**

- The member of the receiving team must raise one arm full length above his head while kick is in flight and wave his arm from side to side (penalty for failure to give proper sign is receiver's ball 5 yards behind spot of signal). Note: It is legal for the receiver to shield his eyes from the sun by raising one hand no higher than the helmet.
- No opponent may interfere with the fair catcher, the ball or his path to the ball (penalty is 15 yards from spot of foul and fair catch is awarded).
- A player who signals for a fair catch is not required to catch the ball. However, if a player signals for a fair catch, he may not block or initiate contact with any player on the kicking team until the ball touches a player (the penalty is a snap 15 yards behind spot of foul).
- If time expires while ball is in play and a fair catch is signaled and made, receiving team may choose to extend the period with one fair-catch kick.

#### FOUL ON LAST PLAY OF HALF OR GAME

- On a live ball foul by the defense on last play of the half or game, the half/game is extended if penalty is accepted. If the defensive foul is a dead-ball personal foul or unsportsmanlike conduct following the end of the half or game, the half/game is not extended, and the foul is enforced on the kickoff to start the second half (or overtime period, if applicable).
- 2. On a live-ball foul by the offense on last play of the half or game, the half/game is not extended and the play in which the foul is committed is nullified. If the offensive foul is a dead-ball personal foul or unsportsmanlike conduct following the end of the half or game, the half/game is not extended, and the foul is enforced on the kickoff to start the second half (or overtime period, if applicable). Exception: Fair-catch interference, personal foul followed by an interception, illegal touching, a palpably unfair act, or kicking-team fouls prior to the actual change of possession. No score by offense counts.
- On double foul on last play of half or game, half/game is extended, if appropriate.

#### SPOT OF ENFORCEMENT OF FOUL

- There are seven basic spots at which a penalty for a foul is enforced:
  - (a) Previous spot: The spot where the ball was put in play.
  - (b) Spot of foul: The spot where the foul is committed.
  - (c) Spot of backward pass or fumble: The spot where possession was lost.
  - (d) Dead Ball Spot: The spot at which the ball became dead
  - (e) Succeeding spot: The spot where the ball next would be put in play (i.e., the spot after enforcement for a foul or, if there has been no foul, the spot at which the ball became dead). Exception: If foul occurs after a touchdown and before the whistle for a try, succeeding spot is spot of next kickoff.
  - (f) The Other Try Spot: The yard line of the other Try option, as determined by any previously enforced penalties, if applicable
  - (g) Change of Possession Spot: The spot at which possession is gained by, or awarded to, the opponent.
- All fouls committed by offensive team behind the line of scrimmage (except in the end zone or intentional grounding) shall be penalized from the previous spot. If the foul is in the end zone, it is a safety.

### Double Foul

 If there is a double foul during a down in which there is a change of possession, the team last gaining possession may keep the ball unless its foul was committed prior to the change of possession.

- If double foul occurs after a change of possession, the team gaining possession retains the ball at the spot where its foul would be enforced, if it was the only foul.
- If one of the fouls of a double foul involves disqualification, that player must be removed, regardless of whether the fouls offset.
- On kicking plays involving a double foul with a change of possession, the receiving team will have the option to retain the ball or replay at the previous spot, provided its foul was after the change of possession.

#### Penalty Enforced on Following Kickoff

When a team scores by touchdown, field goal, try or safety, and opponent commits a personal foul, unsportsmanlike conduct or palpably unfair act during the down, the penalty will be assessed on the following kickoff.

#### **EMERGENCIES**

The National Football League requires all League personnel, including game officials, Commissioner's office employees, players, coaches and other club employees, to use best efforts to see that each game—preseason, regular season and postseason—is played as scheduled to its conclusion. The League recognizes, however, that emergencies may arise that make a game's completion impossible or inadvisable. Such circumstances may include, but are not limited to, severely inclement weather, natural or man-made disaster, power failure and spectator interference.

Games should be suspended, cancelled, postponed or terminated (see definitions below) when circumstances exist such that commencement or continuation of play would pose a threat to the safety of participants or spectators, or would unduly affect the ability of a community to deal with the effects of a local catastrophe, or similarly disruptive event.

In determining whether a game should be rescheduled or relocated, public safety, community relations and competitive integrity should be key determining factors. Resources should not be diverted from a community that may need them for recovery and relief efforts.

### Authority of the Commissioner's Office

- Authority to cancel, postpone or terminate games is vested solely in the Commissioner (other Commissioner's office representatives and Referees may suspend play temporarily; see Point No. 3 under this section and Point No. 1 under "Authority of Referee" below). The following definitions apply:
  - (a) Cancel—To cancel a game is to nullify it either before or after it begins and to make no provision for rescheduling it or for including its score or other performance statistics in League records.
  - (b) Postpone—To postpone a game is to (a) defer its starting time to a later time or date, or (b) suspend it after play has begun and make provision to resume it at a later date/time with all scores and other performance statistics up to the point of postponement added to those achieved in the resumed portion of the game.
  - (c) Relocate—To relocate a game is to play a game at a different location than where it was originally scheduled to be played.
  - (d) Terminale—To terminate a game is to end it short of a full 60 minutes of play, officially record it as a completed game, and make no provision to resume it at a later date. The Commissioner may terminate a game in an emergency if, in his opinion, it is reasonable to project that its resumption (a) would not change its ultimate result or (b) would not adversely affect any other interteam competitive issue.
  - (e) Forfeit—The Commissioner (except in cases of disciplinary action; see section on "Removing Team from Field"), and his representatives, including Referees, are not authorized to unilaterally declare forfeits. A forfeit occurs only when a game is not played





because of the failure or refusal of one team to participate. In that event, the other team, if ready and willing to play, is the winner by a score of 2-0.

- 2. If an emergency arises that may require cancellation, postponement or termination (see above), the highest-ranking representative from the Commissioner's office working the game in a "control" capacity will consult with the Commissioner, or the designated NFL football operations executive (by telephone, if that person is not in attendance) concerning such decision. If circumstances warrant, the Commissioner's-office representative should also attempt to consult with the weather bureau or appropriate security personnel of the League, club, stadium and local authorities. If no representative from the Commissioner's office is working the game in a "control" capacity, the Referee will be in charge (see "Authority of Referee" below).
- 3. In circumstances in which safety is of immediate concern, the Commissioner's-office representative may, after consulting with the Referee, authorize a temporary suspension in play and, if warranted, removal of the participants from the playing field. The representative should be mindful of the safety of spectators, players, game officials, non-player personnel in the bench areas, and other field-level personnel such as photographers and cheerleaders.
- If possible, the Commissioner's-office representative should consult with authorized representatives of the two participating clubs before any decision involving cancellation, postponement or termination is made by the Commissioner.
- 5. If the Commissioner decides to cancel, postpone or terminate a game, his representative at the game or the designated NFL football operations executive will then determine the method(s) for announcing such decision, i.e., public-address announcement over Referee's wireless microphone; public-address announcement by home club; communication to radio, television and other news media.
- Unless determined otherwise by the Commissioner, in the event of an incident that causes an NFL game to be cancelled or postponed, all other games that week will be played as scheduled.
- 7. If there is an incident at a non-NFL domestic facility or one that affects the community in which a game is scheduled to be played, all efforts will be made to play the game as scheduled, unless the Commissioner, after consulting with the affected club's community leaders, law enforcement and stadium operators, as well as other relevant parties, determines that a game cannot be played. In such event, the game will be played at its scheduled location as close as possible to the originally scheduled time. If that is not possible, the game will either be (a) played at a later date at the original location, or (b) moved to another location in the affected club's home territory or as close to the affected club's home territory as possible.
- 8. The Commissioner has sole authority to determine when and where a game will be played, and will consider a number of factors including: (a) issues of competitive integrity (scheduling considerations, including the swap of divisional games, alternate-site advantages and disadvantages, NFL-quality venue); (b) community and fan relations for affected clubs and local governments; (c) broadcast and network issues; (d) economic projections for alternate sites from ticket sales, concessions, sponsorships, etc.; (e) insurance coverage for game cancellation, responsibility for deductibles, potential litigation; and (f) expenses and revenues to be shared and/or allocated between the affected clubs (travel, lodging, ticket sales, sponsorships, etc.).
- In the event of an incident that creates a national emergency, as defined by federal authorities, the League will consider postponement of all games that week.


#### Authority of the Referee

- 1. If the Referee determines that an emergency warrants immediate removal of participants from the playing field for safety reasons, the Referee may do so on his/her own authority. If, however, circumstances allow the Referee the time, the Referee must reach the highest-ranking Commissioner's-office representative working at the game in a "control" capacity or the designated NFL football operations executive (by telephone, if that person is not in attendance) and discuss the actual or potential emergency with such representative. That representative will then make the final decision on removal of participants from the field or obtain a decision from the Commissioner.
- If a Referee removes participants from the playing field due to an emergency, the Referee may order them to their respective bench areas or locker rooms, whichever is appropriate in the circumstances.
- After appropriate consultation the Referee must advise the two participating head coaches of the nature of the emergency and the action contemplated (if the decision has not yet been reached) or of the final decision.
- 4. The Referee must not, before a decision is reached, make an announcement on the microphone concerning the possibility of a cancellation, postponement or termination unless instructed to do so by an appropriate representative of the Commissioner's office.
- The Referee must not discuss a forfeit with head coaches or club personnel and must not use that term over the Referee's microphone (see definition of Forfeit under "Authority of Commissioner's Office" above).
- The Referee must not assess an unsportsmanlike-conduct penalty on the home team for actions of fans that cause or contribute to an emergency.
- The Referee should be mindful of the safety of players, game officials, spectators, and other non-participants.
- If an emergency involves spectator interference (e.g., nonparticipants on the field, or thrown objects), the Referee should immediately request from the appropriate club or Commissioner's-office representative additional security assistance, including, if applicable, involvement of the League's security representative(s) assigned to the game.
- 9. The Referee may order the resumption of play when the Referee deems conditions safe for all concerned and, if circumstances warrant, after consultation with appropriate representatives of the Commissioner's office. This may include starting or resuming a game with limited or unmanned network cameras only, after consultation with the NFL football operations department.
- Under no circumstances is the Referee authorized to unilaterally cancel, postpone, terminate or declare forfeiture of a game.

### **Procedures for Starting and Resuming Games**

Subject to the points of authority listed above, League personnel and Referees will be guided by the following procedures for starting and resuming games that are affected by emergencies:

- If, because of an emergency, a regular-season or postseason game is not started at its scheduled time and cannot be played at any later time that same day, the game nevertheless must be played on a subsequent date to be determined by the Commissioner.
- If an emergency threatens to occur during the playing of a game (e.g., an incoming tropical storm), the starting time of the game will not be moved to an earlier time unless there clearly is sufficient time to make an orderly change.
- All games that are temporarily suspended and resumed on the same day, and all suspended games that are postponed to a later date, will be resumed at the point of suspension. On suspension, the Referee will call timeout and make a record of the following: team possessing the ball; direction in which its







offense was headed; position of the ball on the field; down; distance; period; time remaining in the period; and any other pertinent information required for an orderly and equitable resumption of play. The Referee will confer with the head coaches to determine the length of time for warmups prior to resuming the game, with a maximum time of 10 minutes allotted for warmups. If suspension of play exceeds 30 minutes, however, the warm-up period may be exchended to a maximum of 15 minutes. A discretionary 10-minute period, as determined by NFL Football Operations, may be included in the resumption-of-play timeline if it would allow for additional network personnel to return to their camera positions and provide greater coverage for broadcast and instant-replay nursoss

- 4. For regular-season postponements, the Commissioner will make every effort to set the game for no later than two days after its originally scheduled date and at the same site. If unable to schedule at the same site, the Commissioner will select an appropriate alternative site (See 'Procedures for Rescheduling or Relocating a Game').
- For postseason postponements, the Commissioner will make every effort to set the game as soon as possible after its originally scheduled date and at the same site. If unable to schedule at the same site, the Commissioner will select an appropriate alternative site.
- Whenever postponement is attributable to negligence by a club, the negligent club is responsible for all home-club or visitor-club costs and expenses, including, subject to approval by the Commissioner, gate receipts and television-contract income. [See Section 19.11(C) of the NFL Constitution and Bylaws.]
- In the situation in which a game is postponed and resumed at a
  later time or date, it is the home club's responsibility to ensure
  the playing surface of its stadium is well-maintained and in
  compliance with NFL Mandatory Practices for the Maintenance
  of Infill and Natural Surfaces for NFL Games.

### Procedures for Rescheduling or Relocating a Game

Please note that these guidelines apply specifically to regular-season and postseason games, and generally to preseason games.

- Each season, within two weeks after the release of the NFL schedule, each NFL team will identify potential stadium conflicts in the 24-48 hours immediately preceding or following its scheduled contests. In addition, the League office, in conjunction with each NFL team, will identify alternative facilities.
- 2. If it is not possible to start or complete a game at its scheduled location and time, the game will be played at its scheduled location as close as possible to the originally scheduled time. If that is not possible, the game will either be (a) played at a later date at the original location or (b) moved to another location in the affected club's home territory or as close to the affected club's home territory as possible, as determined by the Commissioner.
- If the game cannot be concluded within a reasonable timeframe that same week, the Commissioner will have the discretion to determine whether:
  - (a) It should be concluded at a later date;
  - (b) A winner should be declared based on the score at the time the game was called; or
  - (c) The game should be suspended without a winner. If the game is suspended without a winner, the Commissioner has discretion to either treat the game as a tie or determine the clubs' records based on a 17-game schedule. Every effort will be made to complete the game. If it is impossible to schedule the game within 48 hours after its original date, the Commissioner will attempt to schedule it on the Wednesday of the next calendar week. The Commissioner will keep in mind the potential for competitive inequities if one or both of the involved clubs has already been scheduled for a game close to

the Wednesday of that week (for example, a Monday or Thursday game).

- 4. If the stadium will be unavailable for an extended period of time that is less than the remainder of the season, a home-andhome series may be "swapped," when feasible. Alternatively, the game may be relocated to another facility in the affected club's home territory or as close to the affected club's home territory as possible. At the Commissioner's election, the game may be played in the stadium of the road team or at a neutral citio.
- 5. If the stadium will be unavailable for the balance of the season, scheduled home games will be played at another facility in the affected club's home territory or as close to the affected club's home territory as possible. At the Commissioner's election, one or more games may be played in the stadium of the road team or at a neutral site.
- If an incident requires that a determination to postpone or relocate a game be made prior to game day, every effort shall be made to make such determination no later than the third day prior to the scheduled game.

### Competitive Policy for Cancelled Games

If a game is cancelled, a team's standing in its division or in its conference (e.g., qualification as a Wild Card in the playoffs or position in playoff seeding) shall be determined on the basis of its final record. When necessary, playoff tiebreakers shall be calculated according to per-game average for all teams.

### **Unfair Acts**

- Commissioner's Authority—The Commissioner has sole authority to investigate and take appropriate disciplinary or corrective measures if any club action, non-participant interference, or emergency occurs in an NFL game which he deems so unfair or outside the accepted tactics encountered in professional football that such action has a major effect on the result of the game.
- 2. No Club Protests The authority and measures provided for in this section (Unfair Acts) do not constitute a protest mechanism for NFL clubs to dispute the result of a game. The Commissioner will conduct an investigation under this section only to review an act or occurrence that he deems so unfair that the result of the game in question may be inequitable to one of the participating teams. The Commissioner will not apply his authority under this section when a club registers a complaint concerning a judgmental error or routine error of omission by game officials. Games involving such complaints will continue to stand as completed.
- 3. Penalties for Unfair Acts—The Commissioner's authority under this section (Unfair Acts) include the imposition of monetary fines and draft-choice forfeitures, suspension of persons involved and, if appropriate, the reversal of a game's result or the rescheduling of a game, either from the beginning or from the point at which the extraordinary act occurred. In the event of rescheduling a game, the Commissioner will be guided by the procedures specified above ("Procedures for Starting and Resuming Games" under Emergencies). In all cases, the Commissioner will conduct a full investigation, including the opportunity for hearings, use of game video, and any other procedures and materials he deems appropriate.
- 4. Removing Team from Field—No player, coach or other person affiliated with a club may remove that club's team from the field during the playing of any game, including preseason, except at the direction of the Referee. Any club violating this rule will be subject to disciplinary action by the Commissioner, including possible game forfeiture and sole liability for financial losses suffered by the opposing club and any other affected member clubs of the League. [See Section 9.1(E) of the NFL Constitution and Bylaws.]











**BUFFALO BILLS** 



MIAMI DOLPHINS



NEW ENGLAND PATRIOTS



NORTH



**BALTIMORE RAVENS** 





CLEVELAND BROWNS PITTSBURGH STEELERS



SOUTH



**HOUSTON TEXANS** 



INDIANAPOLIS COLTS



JACKSONVILLE JAGUARS TENNESSEE TITANS



**WEST** 



DENVER BRONCOS





KANSAS CITY CHIEFS LAS VEGAS RAIDERS LOS ANGELES CHARGERS





**EAST** 



DALLAS COWBOYS



**NEW YORK GIANTS** 



PHILADELPHIA EAGLES



COMMANDERS

**NORTH** 



**CHICAGO BEARS** 



**DETROIT LIONS** 



**GREEN BAY PACKERS** 



MINNESOTA VIKINGS

SOUTH



ATLANTA FALCONS



**CAROLINA PANTHERS** 





NEW ORLEANS SAINTS TAMPA BAY BUCCANEERS

WEST



ARIZONA CARDINALS



LOS ANGELES RAMS



SAN FRANCISCO 49ERS SEATTLE SEAHAWKS



